

Leaderboard (48)

FEATURES

WHICH? COMPUTER SHOW: Sir Clive's new Z88 portable steals the show. 8

COMIC STRIP: The Random Memory column begins a three part excursion into comic strip territory. 19

DISCIPLE: John Wase with more info on this exciting new add-on. 16

EXPERT SYSTEMS: How to turn your computer into an oracle. 24

RANDOM LANDSCAPE GRAPHICS: Alan Davis with a new approach to building adventure settings. 32

FIRST STEPS INTO MACHINE CODE: Alan Davis introduces you to machine code (Part 2). 41

IN-FLIGHT: The latest airborne epics including Top Gun and Ace of Aces. 53

MEMORY EXTENSION: Toni Baker pushing back the programming frontiers. 57

THE ZX CONTACTS DIRECTORY: Who to phone for repairs, software, hardware... 59

TECHNICAL GRAPHICS: Toni Baker with further thoughts on 3-D. 70

STREAMS AND CHANNELS: How to use the 128/+2's RAM disc facility. 76

WARGAMES: Gordon Hamlett goes to war. 82

PROGRAMMING PROJECTS

PROJECT X: The best solutions to the code breakers puzzle. 14

DISCOVERY COLUMN: Routines from Discover owners. 49

LINE RENUMBER: Machine code programming utility. 68

REGULARS


NEWS: The latest in soft and hardware. 4

CROSSWIRES: Your technical queries answered. 12

SHORTCUTS: Prizewinning readers' routines. 22

CROSSFIRE: Readers letters. 29

QL COLUMN: Brian Becket with the latest on the QL scene. 67



Little Computer People (45)

SOFTWARE REVIEWS

SPECTRUM: Elevator Action (31), Ranarama (46), Leader Board (48), Short reviews begin... (38)

MINDPLAY: Peter Sweasey casts his eye over Inheritance and Imagination. 84

ZX Computing Monthly · April 1987

IS

Gremlin '87

We're being swamped by news of all the planned releases from Gremlin; as well as the reappearance of Monty Mole, Jack The Nipper, and Thing on a Spring, Gremlin have also plunged into the licensing game and are working on games based on Death Wish III (which should be easy to program, since they won't have to animate the Charles Bronson sprite), Basil The Great Mouse Detective, and the comic strip character, Mask.

Also about to appear is Krakout, a sort of cross between Space Invaders and Breakout, then there's the Samural Trilogy (yet another martial arts game) and Star Games, a compilation tape that puts together Way of The Tiger, Beach Head 2, Barry McGuigan's Boxing and Rescue on Fractalus. These last three titles will all be available for £9.95.

Melbourne Mystery

Undeterred by the fact that they've just been gobbled up by Mastertronic, Melbourne House are carrying on as usual and are about to release The Mystery of Arkham Manor. The game casts you as an intrepid newshound attempting to uncover the uneartly mystery that surrounds the sleepy village of Arkham.

The literary trendies amongst you will of course remember that Arkham House was the company that published the stories of cosmic horror weirdy, H.P. Lovecraft, so you might well find yourself bumping into monster with lots of tentacles, eyeballs and names like Shegbag the Greebly. In addition to the eyeballs the game also features animated graphics, text, icons and pull-down menus and the adventure is so complex that it's had to be split into two parts. After a few disappointing releases it sounds as if Melbourne House may be back on form, but you'll have to wait until May before shelling out your £8.95 to find out.

Colour of Magic Winners

Thirty ZX readers carry off Piranha's spool adventure The Colour of Magic.

Colour of Magic. They are, Joanne Sidebottom, Hyde; Paul Oliver, Barton under Needwood; N. Owen, Prestwood; P. Luckham, Manchester; K. Rose, Oldbury; A. Brown, Northampton; A. Chodorowski, Krakow, Poland; J. Talbott, Bromsgrove; P. Underhill, Aldershot; M. Hattersley, Bushey; G. Peikner, Leitha, Austria; S. Ogleby, BFPO45; D. Riley, Spalding; K. Sagner, Bellflower, California, USA; D. Emmerson, Bridgenorth; A.G. Punchard, Farnborough; C. Renders, Farnham; K. Stephens, Hayes; H. Williamson, Moray; E. McIlwaine, Coole; T. Hoodless, Bedfore; H. Neilson, Edinburgh; M. Watson, Darwen; K. Solomon, Newcastle; C. Clennell, Blackpool; G. Deacon, Amersham; R. Verzlik, Amersfoort, Holland; K. Robertson, Harare, Zimbabwe; R. Douglaas, Mossfellssveit, Iceland; P. Lauf, Bad Vilbel, West Germany.

Disciple

In our review of the Disciple last month we gave an incorrect price. The Disciple costs £89.95 inc VAT.


Printed by Chase Web, Estover, Plymouth.


Advertisement Copy Controler: Andy Selwood

Distributed by: Argus Press Sales and Distribution Ltd, 12-18 Paul Street, London EC2A 4JS

ZX Computing Monthiy is published on the fourth Friday of each month. Subscription rates on be obtained from ZX Subscriptions, Infonet, Times House, 179 The Marlowes, Hernel Hempstead, Herts HPS1 188.

The contents of this publication, including all articles, designs, plans, drawings and other intellectual property rights herein belong to Argus Specialist Publications Limited. All rights conferred by the Law of Copyright and other intellectual property rights and by virtue of international copyright conventions are specifically reserved to Argus Specialist Publications Limited and any reproduction requires the prior written consent of the company. Argus Specialist Publications Limited. © 1987





The return of Monty Mole in Auf Wiedersehn Monty.

Editor: Bryan Ralph

Assistant Editor: Cliff Joseph

Consultant Editor: Ray Elder Advertising Manager: Peter Chandler

> Design: A.S.P. Design Studio A.S.P. Advertising and Editorial

No. 1 Golden Square, London W1R 3AB 01-437-0626

NEV


4

Power House

CRL's Alpha-Omega budget label hasn't exactly established itself at the front of the budget market, which probably explains why it's being relaunched as 'The Power House'. Starting off with Slingshot, by Steve Cargill (author of Melbourne House's Fighting Warrior), the new label aims to produce 'top quality games, with superb artwork at pocket money prices'. Now where have I heard that before?

CRL themselves, having brought Dracula back from the grave to the computer screen, are now busy assembling Frankenstein, a three part adventure with digitised graphics, price £9.95.

In the arcade department CRL have Sunstar due out soon, price £7.95.




Nemesis

Throb!

Pulsator is the next release planned by Martech, in which you have to rescue a number of 'pulsies' from mazes infested with deadly alien creatures. Due for a spring release, Pul-sator should also be accompanied by Nemesis the Warlock, based on the character of

the same name from 2000 AD. Nemesis has to take on his archenemy, Torquemada, and attempt to foil his plan to destroy all life in the galaxy. Apart from their letters page there can't be much of 2000 AD that hasn't been turned into a computer game.





Print and be damned

Yes, It's hardware time! Following on the success of the DMP 2000 (reviewed next month), Amstrad have gone and released the DMP 4000. Positively busting with features, like a speed of 200 cps, NLQ printing and over a hundred typeface combinations, the DMP 4000 will set you back about £400.

The Cruel Sea

Activision are hoping the afterglow of Americas Cup fever will draw people to their sailing game. Due out about now, and priced at £7.99, Sailing is a game of strategy and simulation designed to capture the thrill of competing in top-level sailing competition.



New Multiface

Romantic Robot have just released the follow up to the Multiface One. This new multi-purpose interface has been dubbed the Multiface 128 but despite the name it is compatible with all existing Spectrum versions. Improvements on the original include the ability to save to tape at two speeds and

a function to format microdrive

cartridges to over 100K. Multiface 128 works with tape microdrive and Discovery. Versions are being prepared for the Disciple and tentatively for Beta. The Muitiface 1 will retail at £44.95. Further information from Romantic Robot on 01-200-8870.

Hardball Winners


ive readers will doubtless be found in their local parks putting their new baseball kits to work. The winners of our Advance Software Hardball Competition are F. Bond,

Carrickfergus, Co Antrim; Gairdner, Learnington Spa; Anthony Smith, Little Neston, South Wirral; French, New Milton, Hants; D. Haffner, Redditch, Worcs.

NEW

Ultimate Return

The arrival of a new Ultimate game doesn't, sadly, create the excitement that it used to, but their games are still worth looking at. April should see the release of Martianoids, in which you have to protect a vast computer, known as The Brain of Markon from the aliens who are attacking it on board its space craft. Released in conjunction with U.S. Gold, Martianoids will cost £8.99.




Nosferatu Winners

Piranha's adventure among the undead, Nosferatu is on its way to thirty ZX readers. They are: L. Higgins, Nottingham; M. Nicholson, Plymouth; R. Finch, Southampton; S. Goodman, Middlesbrough; G. Irvine, Co Antrim; P. Vince, London W4; N. Brownlee, Galashiels; S. Yahn, Dudley; L. Hawker, Newcastle; C. Hill, Wakefield; R. Butt, Lahore, Pakistan; Lcpl Wagland, BFPO 20; M. Page, Bridgham; J. Knight,

6

Birmingham; M. Radley, Fife; A. James, Llanelli; D. Thompson, Runcorn; T. Woodward, Wigan; A. Lafeine, London N4; M. Suter, Bristol; M. O'Connor, Chesterfield; A. Motin, Leeds; I. McVicar, Clydebank; E. Chun, Galgate; M. Hensel, Neviges, West Germany; N. Owen, Gt Missenden; C. Thomas, Mablethorpe; J. Rimmer, Lliverpool; A. Saez, Madrid, Spain; S. Burnett, London N17.



Spectrum Games Top Ten


1 (1) Gauntlet U.S. Gold 2 (2) Footballer of The Year Gremlin 3 () Fist II **Melbourne House** 4 (5) Super Soccer Ocean Elite 5 (8) Paperboy () Konami's Golf Konami () Ace of Aces U.S. Gold 7 8 () Konami's Coin-Op Hits Konami 9 (6) The Great Escape Ocean 10 (4) Space Harrier Elite (Chart supplied by W.H. Smiths)

Saga Compliment Winner

We received a very large number of entires for this competition and everyone put forward valid reasons for why Saga's Compliment system should arrive on their doorstep. After careful deliberation we are awarding the Compliment system to Mr R. Scott of Stroud, Gloucestershire, a head master of a large primary school who sees the Compliment system as invaluable to "pioneer the unexplored opportunities for using computers to help my administration." We hope that computerisation via the Compliment assists Mr Scott and look forward to hearing about his progress with the system.

Codemasters' Brainache

Brainache, an arcade adventure, is the latest release on the Codemasters budget label, due to be followed by Transmuters, a straight arcade game featuring a combination of solid and vector graphics. Both games should be in the shops as you read this, priced £1.99.

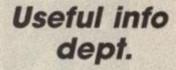


Gremlin Clock Winners


Five Anagram champions carry off Gremlin Clocks. Ingenious displays of letter juggling came from M. Summers, Morpeth; I. Rogers, Devizes; R. Wilkinson, Rugby; H. Williamson, Elgin; A. Spall, London SE7. Among the best entries were variations on Monty on the Run, such as Hunt Torn Money and Men on Tory Hunt. Ten runners up are R. Thrower, London; B. Carter, London E2; PCB Page, Liverpool; R. Laidlaw, Birmingham; D. Garbutt, Leeds; B. Taylor, Portsmouth; S. Losch, Essen, W. Germany; S. Wright, Ipswich; D. Morrison, Aberchirder and C. Fry, Coulsdon, who will receive a copy of Trailblazer.


Screenshots showing the graphic capabilities of Gilsoft's Professional Adventure Writer which is nearing completion as this issue went to press.





Buying new printer ribbons all the time can get a bit pricey, but if you get in touch with Nick Godwin of Aladdink you can get your existing ribbons re-inked more cheaply than having to buy a new one. Aladdink can arrange to have ribbons of several different colours re-inked, and also offer advice about suppliers etc. You can contact Aladdink on 08907-50965.





Obi-when? kenobi

Long, long ago, in a galaxy far, far away — Da-Da! Roll credits, cue Darth Vader (wheeze, gasp, hiss) — "Your powers are weak old man..." All this is just my way of letting you know that Domark

have gotten hold of the rights to convert the series of Slar Wars coin-op games for home com-puters. Lord knows when they'll appear, since they're not due for release until late '87 and programming hasn't even be-


0

gun yet, so you'll just have to

wait, "You haven't learnt much young Skywalker, but you are not a Jedi yet..." (wheeze, gasp, hiss).

NEWS

ENTER THE Z88



One year after the Amstrad buy-out, Clive Sinclair re-emerged with a new computer at the Which? Computer Show in Birmingham.

eing primarily a showcase for business computers the Which? show isn't the sort of event that would get a lot of coverage in ZX, but this year's show would include a Press conference at which Sir Clive Sinclair would announce his re-entry into the computer industry with the launch of the Z88 portable computer. So, notepad in hand, I headed north to witness the Second Coming.

After taking a wrong turn and finding myself in the Caravan and Boating Exhibition (that wind-powered disc drive turned out to be a 20ft yacht) I eventually found my way into Halls 4 and 5 of Birmingham's National Exhibition Centre.

As you'd expect at a business exhibition the hardware and software on show tended to be functional rather than entertaining. Everywhere you looked there were printers, from relatively cheap (under £500) dot-matrix jobs right up to top of the range laser printers that would be out of reach of all but the wealthiest home computer owners. Citizen were there with, among others, their LSP-10 and 120D models which were probably the cheapest machines on show at £275 and £189 each. Both of these got the thumbs-up in recent issues of ZX, and it seems that a lot of people like Citizen printers because the company claim to be selling a printer somewhere in the world every four minutes.

Printers apart, the main thrust of the show seemed to be into the field of desktop publishing. Amstrad, Commodore, Apple, Apricot, all the big names were there with desktop packages aimed at turning us all into mini Robert Maxwells. That sort of technology is slowly coming within reach of home computer owners (Softek's Artist II and Writer offer 'pagemaker' facilities of a sort), but I think we'll have to wait for the next generation of Spectrums before any daily newspapers start rolling out of our front rooms.

The closest that the various

exhibitors got to home computing was with a number of Amiga and Atari ST packages that were a bit boring anyway, although Psion's Chess is worth watching on any machine. Tatung were there plugging the Einstein 526, but nobody seemed to be paying much attention. Creative Sparks Distribution

Creative Sparks Distribution were there, announcing their new Status label. The first releases on the label are Quest For The Ring and Fortune Teller, two games for that most popular of home computers, the IBM, but a few Status games should eventually find their way onto the Spectrum.

The high spot of the morning though, was an advertising video produced by one company in which John Cleese attempts to run IBM software on a dead fish. Well, it was better than watching another load of printers churning out sales figures.

Come 1:30 it was off to the Press office for Sir Clive's great announcement. The new machine, it turned out, is called the Z88 and is produced by Cambridge Computer Ltd, a new company partly owned by Sinclair Research and with Sir Clive as chairman.

Lightweight division

We all knew that it was intended to be a portable business machine, since that had been announced even before last year's deal with Amstrad. Previous attempts at providing a decent amount of computing power in a portable machine had, according to Sir Clive, resulted in compromises in weight resulting in machines weighing in at about a full stone. The Z88 is smaller than a sheet of A4 paper (in other words it would fit onto this page), weighs under two pounds and will cost about £230 including VAT.

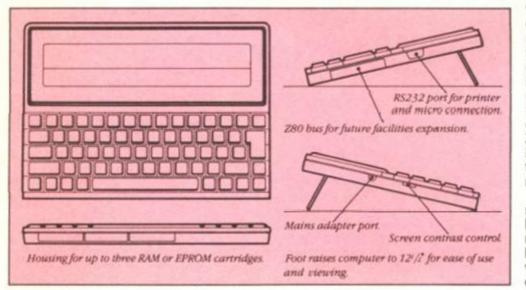
There were no machines available for bench testing, but the specs sounded interesting. It has a basic 32K RAM which can be expanded up to 3Mbytes with 32, 128 and 1Mbyte cartridges. The 128K ROM holds the operating system, wordprocessing and spreadsheet software, along with a few extra bits and pieces like a calculator, diary, and a clock/calendar.

The Z88 runs BBC Basic "because it's fast and widely known". The BBC machines are 6502 based while the Z88 is still Z80 based, but is comparable to the BBC's second processor according to Sir Clive, though BBC programs couldn't run on the machine because of differences in the display.

In addition, while the Z88 won't actually run IBM software (what do you expect for 200?) it does allow you to transfer data files, such as spreadsheets or wordprocessing files to and from IBM compatible machines. There is a built-in RS232 port, and a modem (£100) will soon be available.

The whole shebang runs on four penlight batteries, which give 20 hours of 'computing time'. This means 20 hours of actually using the machine for processing information, but when the machine is not actually in use the batteries will keep the contents of memory intact for about a year so you shouldn't have to worry about losing vital information when the batteries pack up (or for that matter when you take the batteries out to replace them, since there is a back-up which protects the memory while this is done).

The display is a form of LCD, called 'Supertwist' — which means that you don't have to stand upside down and look at the display from the right angle in order to see it clearly. The layout consists of a central display of eight lines of 80 characters, and on each side of this there is a window. The left hand window is a menu containing the various operating modes of the Z88, while on the right is an interesting feature — a minidisplay of the full 64-line page



which is updated as work is carried out. This is the sort of feature that is only available on some of the most expensive wordpro machines, so getting it onto a portable is quite clever.

After the Press conference I asked Sir Clive what happened to Sinclair Research's own flat screen technology. Had that ever been considered?

"We looked at it for a long time," he told me. "But we couldn't get 80 characters onto it, and everyone told us they wanted 80."


If the Z88 lives up to its aims then Cambridge Computer could have a success on their hands. The specifications are as good as you're likely to get from a portable machine and much cheaper than any of the competition. I doubt if it'll set the world alight the way the Spectrum once did or fail as spectacularly as the QL. On the whole it seems to be a fairly sound machine, sensibly aimed at a strong market and should provide Sir Clive with a much needed boost to his commercial credibility.

Silent keyboard

The only slightly dubious feature of the machine is that old Sinclair favourite, the keyboard. They wanted a keyboard which would be "virtually silent" so that it could be used in meetings without rattling away and getting on everyone's nerves. So they've opted for a keyboard moulded out of 'silicon rubber'. The whole thing is moulded out of a single sheet of this material, and while it's claimed to be good enough for touch typing it does bring back memories of the old rubbery Spectrum keyboard. That's a feature that a lot of people will probably be watching quite closely, though in the brief time that I got my hands on one it did seem to be better than the Spectrum board.

The machine is due for an April launch and will initially be available by mail order (which prompted one person to ask "does the 88 refer to the year when it will arrive"?). It will be aimed mainly at the business market, though Sir Clive added that there might be an educational use. It was priced, he said "so as not to give anyone a reason for not buying it." So does he see the Z88 creating its own market, as the ZX81 and Spectrum did, or does he simply hope to fill a gap in the already established business market?

"Well, you always aim at a market and we do have businesses and domestic use in mind, but you do get surprised. For instance the Spectrum went very games orientated." Which is about where I came in.



Commodore 64 available November 20th Spectrum & Amstrad available February



Sales dept., Castle Lodge, Castle Green, Taunton, Somerset TA1 4AB England Telephone (0823) 54489 & 54029

software getting harder

R.R.P. £9.95 .

Trade enquiries to **Centresoft** on 021 356 3388



SABOTEUR II Avenging Angel

Available on Spectrum, Amstrad & Commodore

DURELL sales dept., Castle Lodge, Castle Green, Taunton, Somerset, TA1 4AB Telephone (0823) 54489

R.R.P. £7.95



Ray Elder tackles more technical nightmares

Chip off the old block

Dear Sir. Please could you help me with a problem I am having with TASWORD 2. I have a Spectrum+ connected to a Centronics GLP 2 printer by a ZXprint 3 interface and when using Tasword 2 everything works perfectly except when I use block move or block copy commands.

Both of these commands work perfectly on the screen but when it comes to printing files in which they have been used all I get is a system crash. As I mentioned earlier it's only a minor problem but infuriating when I have a lot of repetitive text that has to be typed out every time. Have you or any of your readers come across this problem before? Any help would be gratefully appreciated. Yours faithfully,

Richard Boyles

I hardly use these functions but apart from having a LX86 printer in place of your GLP our systems are the same. As a test I used these move and copy functions several times and then tried a print, with no problems.

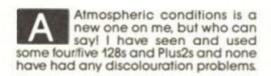
All I can suggest is that there may be a corrupted bit of code in your version of Tasword, if you are not using the original tape but a backup copy then try setting up a new backup copy and see if the problem persists. As a last resort send me a copy to try on my set up or try it with someone else's system and if it fails to work then your master tape has a fault.

Bright eyes


Dear Mr. Elder, I recently upgraded to a 128K Spectrum, and I seem to be having attribute problems. Even at power up the Sinclair Logo has unwanted yellow and blue aftributes, which also occur on the pull down menu.

I returned my first 128K to Comet who duly gave me a replacement. This ap-peared faulty as well. They obligingly tried out further 128s and plus 2 and all had the same problem. So did those in other shops locally. Could the current atmosphere conditions be causing the problem, have we swapped dot crawl for a more infuriating display? Please help

My old Spectrum works perfectly. Yours Sincerely Tony North



You do not say whether you have used the same TV for all these machines and if you have then it may be an unusual case of incompatability between the new machines and your set. If you have tried them out on different sets then it is possible that a faulty batch of machines was supplied to Rochester, but I can assure you that this does not seem to be a common problem.



Opus out of tune

have a Spectrum 128+2 and I have recently bought an Opus Discovery. I am unable to get commands into the Discovery. After five phone calls to Opus who gave me various checks to do, it still does not work.

I borrowed a Spectrum+ and the Discovery worked a treat. On informing Opus they suggested that I enter the command **PRINT USR 8**, which should give me 2.2 in the top left hand corner of the screen. What it gave was: 48K mode 5 M,0:1 128K mode B(*K/,0:1

Opus assured me that it should work on both models. It's been five weeks now and I'm still not up and working. Could it be a defective I/O port on the computer? I would appreciate it if you could come up with any ideas please. Yours faithfully, D.F. Hackney

You could be right with the defective I/O, but I doubt it. Opus produced a separate version of the Discovery for the 128, which essentially had a different ROM. The fact that it worked on a Plus and that it didn't produce the 2.2 result seems to indicate that it is the old, 48K only, ROM in the Discovery.

Unless you bought it secondhand I would return it to the shop and take along your computer so they can see for themselves that it won't work. If you did buy it secondhand then your only recourse may be to contact Opus yet again and either get them to look at it for you (unlikely in view of their pulling out of the market) or supplying a 128+2 ROM. Both of which might cost you some cash.



QL ERROR error?

Dear Sir. I'm afraid your QL error trapping routines won't work on mine! I tried them out but got the message "Not implemented at line. I hope this does not mean I have got some kind of obsolete ROM as my QL was bought only recently from Dixons. Yours sincerely, Mr. C. Hopkin

Actually ALL QLs are now technically obsolete! Seri-ously though there were seve-ral versions of the ROM, each having slightly different features. Unfortunately we do not have machines with all versions of the ROMs at our disposal so cannot speak for all of them. The one we used accepted the error trapping routines. As this was a non official routine (Sinclair did not claim it in the specs or acknowledge it in the manual) I'm afraid you will simply have to accept that it is not available to you. Sorry

DISKussion

Dear Sir,

At the present moment I own a Spectrum+, Multiface 1, Rotronics Wafadrive & Timex 2040 printer. Recently I discovered that Rotronics had gone into liquidation which prompted me to consider a new form of storage system. Due to some program incompatibility and the diffi-culty of using the operating commands I have been thinking of changing for some time. I decided the Opus system would suit me but now I hear that the range is being discontinued. The only option seems to be to buy a seperate disk drive interface and disk drive, but I know relatively little about either except that the one which seems to offer the most is the Disciple.

Could you please tell me which of the various interfaces and disk drives would be cheapest, most compatible with Spectrum commands and Multiface 1, and meet my storage needs.

Finally, as I do not know whether any disk drive and interface combination would be compatible with the Timex printer, it would seem a Centronics printer and interface may be needed. The Kempston E interface has been highly recommended and I was thinking of the Brother HR5 printer. Yours faithfully K.J. Bryan

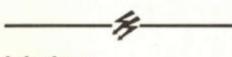
It sounds as though your needs mirror my own to a ably do a lot more wordprocessing, and I have been using the Technology Research Ltd. system for the past three years (the same as the Cumana system). The Beta+ interface has its own built-in multiface type "save program" option so you can sell your Multiface to offset the cost. It does work with the TRL though. The TRL also allows you to select the type of disk drive you want to use, it will support up to four 5.25 3.5 or 3" units or a combination of them. I use a 5.25, but would probably go for the 3.5 if buying nowadays.

The operating syntax is quite differ-ent to Sinclair's but once learnt is easy to remember. I converted and run TAS-





WORD 2. MASTERFILE and use the SAVE option to store several programs, al-though not all are compatible (around 80% are OK). The printer/interface combination sounds good, they are com-patible with the TRL, but then so is the 2040, it's worth the extra though if you do any serious writing. I use a Euro-electronics ZXLprint 3 and that also is a compatible device. Nothing will ever provide a perfect system; mine suits me, but may not be your cup of tea. Try and get demonstrations of the units you are interested in before buying and then you'll have some idea of what it can do. To try and discuss the whole range still available would take several pages of an article!



Interface



Dear Mr. Elder

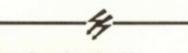
I would appreciate your advice on interfacing a Spectrum+2 with a Star SG-10 printer. The printer has been used by a friend who has a BBC and used it with View. I have just purchased Tasword 2 and find it a reasonably friendly wordprocessor. I have just purchased Tasword 2 and find it a reasonably friendly wordprocessor.

Having obtained the printer, my first idea was to purchase an interface from Tasman but, having read Alan Davis' article in the January issue, I am now not so sure. Would a Kempston E type interface be better? I find the whole idea of interfacing very difficult. I am please with the performance of the Plus

2 and find it a versatile machine. Thanking you in advance. Yours sincerely, David Muir

The idea of interfacing is actually quite simple, an interface simply allows instructions to be sent from one device to another in a form that it can understand. There are two main printer interfaces, Centronics which is a parallel signal sending device, transferring data in whole bytes (eight bits), and RS232 which is serial, transferring data one bit at a time.

As your printer was ex-BBC it is almost certainly Centronics and so a suitable interface is required. The Tasman one is very good provided you want to use it primarily with TASWORD, there are problems if you want to print any graphics, and separate software is needed. Both the Kempston E and the ZXLprint 3 interfaces have built-in software and can cope with nearly every printing situation you are likely to encounter. Both are reasonably easy to use and are highly recommended.



Spectramusical

Dear Mr. Elder, I read with great interest your review of the RAM ELEC-TRONICS MUSIC MACHINE and being in-terested in home recording I thought this was just what I'd been waiting for. Then I read the review of the Cheetah sound sampler and I am now in a

quandry as to which to buy, perhaps you would answer a few questions about the units.

- Cheetah have tune 1. Does the sequencer facilities like the Music Machine?
- 2 Would the Cheetah keyboard be compatible with the Music Machine or would the Cheetah MIDI interface be needed as well?
- With the keyboard attached could either be played polyphonically?

i would be grateful for your answers and if you would tell me which is the better buy.

Yours faithfully, Chris Avery

First of all it is only fair to say that personal preference has a lot to do with the choice and I stress that I am offering my own opinion and that others may not agree with me. 1. No

- The Cheetah keyboard will connect directly to the Music Machine without further interfaces, via the Machine's MIDI sockets.
- 3. No

In my opinion the Music Machine is a much more versatile unit and the Cheetah keyboard is excellent value for money, however I would suggest that you consider pruchasing a real synth if you want polyphonic capability and the CASIO CZ101 is a marvellous machine which can be interfaced to your computer by any MIDI unit including the Music Machine. It has very sophisti-cated MIDI implementation. You can buy a CZ new for around two hundred and fifty pounds or for much less secondhand.

MAIL ORDER ADVERTISING

British Code of Advertising Practice

Advertisements in this publication are required to conform to the British Code of Advertising Practice. In respect of mail order advertisements where money is paid in advance, the code requires advertisers to fulfil orders within 28 days, unless a longer delivery period is stated. Where goods are returned undamaged within seven days, the purchaser's money must be refunded. Please retain proof of postace/desnatch, as this may be needed. postage/despatch, as this may be needed.

Mail Order Protection Scheme

If you order goods from Mail Order advertisements in this magazine and pay by post in advance of delivery. Argus Specialist Publications Ltd will consider you for compensation if the Advertiser should become insolvent or bankrupt, provided:

- You have not received the goods or had your money returned; (1) and
- You write to the Publisher of this publication, summarising the (2) situation not earlier than 28 days from the day you sent your order and not later than two months from that day.

Please do not wait until the last moment to inform us. When you write, we will tell you how to make your claim and what evidence of payment is required

We guarantee to meet claims from readers made in accordance with the above procedure as soon as possible after the Advertiser has been declared bankrupt or insolvent (up to a limit of £2,000 per annum for any one Advertiser so affected and up to £6,000 per annum in respect of all insolvent Advertisers. Claims may be paid for higher amounts, or when the above procedure has not been complied with, at the discretion of this publication but we do not guarantee to do so in view of the need to set some limit to this commitment and to learn quickly of readers' difficulties).

This guarantee covers only advance payment sent in direct response to an advertisement in this magazine (not, for example, payment made in response to catalogues etc., received as a result of answering such advertisements). Classified advertisements are excluded.





Ray Elder presents readers' solutions to the first Project X programming challenge.

A hen I wrote the first of these articles neither I nor the Editor had any idea of the volume of response we would receive. In fact there were so many replies that it has taken me until now to read them all and write this follow-up article.

To refresh your memories, the project was to write a program to decode the kind of message which has been encoded by shifting the alphabet.

We had hundreds of solutions, all of which were valid, and the general standard of programming was so high that picking just one winner proved impossible. So my solution is to print a selection of the best and to mention those readers whose letters or programs I particularly noted. Please do not feel offended if I missed you out!

The solutions were essentially based on one of three ideas, a set of loops shifting the alphabet, resetting the 'chars' pointer and using the FN function. In between we had variations in style, user friendliness and even a reasonably successful attempt at artificial intelligence.

Project leaders

Camiel Devos lives in Belgium, has Hercule Poirot as a hero, and provided the program with some Al. His idea was to check each word decoded for impossible letter combinations and skip to the next shift if valid. The rule he uses is that there are never more than four consonants together and short words contain at least one vowel.

Ricky Han used the FN to help him produce a three line solution, **Chris Oliver** also used the FN to produce a coder and decoder, however, both his programs were identical except for the messages, perhaps the two could be combined, a code/decode option given and the messages presented depending on the option selected?

Tom Moore used the 'chars' pointer method in 14 lines, Kevin Oscroft took 9 lines and Charles Webb did it in 5 lines. Not that length matters (this isn't shortcuts!).

Talking of length **Ron Cavers**, of Chezron Software, sent in a one line solution, he also sent in an expanded version which was easier to understand. Even that could have been shortened by changing the third statement of the line to LET B\$=A\$.

Mr. R. J. Woodham created both coder and decoder programs controlled by menu selection and sent a pleasant message — coded of course — Rene Uittenbogaard included a printer option, Lee Corbin turned all the letters into their codes and manipulated them in a numerical array. P. S. Robson, along with many others, used POKE 23658,8 to set CAPS LOCK on and ensure all input was in capital letters then used the conversion to numerical value method. Norman Strong added to the discussion by pointing out that time could be saved by looking at a short selection of a long message, perhaps 15 letters, as this would be enough to see if it was unintelligible or not.

Mr. P. A. Edwards used seven lines and suggested that I was not really trying with my own 23 line effort, and Mark Moody used loads of REMs as we are told good programmers should. Mr. B. Rumbelow used an interesting two dimensional array with the FN function.

Finally, a mention for the following readers who produced programs of equal merit but I just couldn't get them all in, and a special thanks to **John E. Amphlett** who not only sent in an interesting letter pointing out that we were really discussing CYPHERS and not CODES (a rose by any other name etc. etc.), but also put forward an idea for a future Project X topic.

Mentions to: Steven Anthony, Ian Howie, S. M. Goodman, Sgt. Dave Brooks (I know RAF Bruggen well from around 10 years ago!), Claran Gultnieks and John Chamberlain.

Small tokens of appreciation are on their way to all who got their progs published and my thanks to all who wrote in to me.

Now I must away to start looking at the programs sent in for the last Project X and begin planning Project X Mk3!

Project X solutions

1 REM Camiel Devos 5 INPUT "Words to decode: ":i \$ 10 INPUT "Places to shift 1-25 or 0 for computer ch oice: ":s 15 IF s=0 THEN LET s=INT (1+R ND*25) 20 FOR n=1 TO LEN is 25 IF i\$(n)=" " THEN NEXT n 30 LET i\$(n)=CHR\$ (CODE i\$(n)+ S) 35 IF CODE is(n)>122 THEN LET i\$(n)=CHR\$ (CODE i\$(n)-26): GO TO 45 40 IF CODE i\$(n)>90 AND CODE i \$(n)-s<91 THEN LET i\$(n)=CHR\$ (CODE i # (n) -26) 45 NEXT n 50 LET e\$=i\$+" " 100 FOR n=1 TO LEN e\$ 110 IF e\$(n)<>" " THEN PRINT e \$(n): 120 NEXT n 130 PRINT AT 20,0; "Just wait. I 'll do my best.": LET s=1 140 IF s>25 THEN PRINT AT 20,0 : "This seems impossible to solve with this decoder.": PAUSE 0: CLS : GO TO 5 150 LET m=0: LET c=0: LET x#=e#

```
160 FOR n=1 TO LEN x$
 170 LET m=m+1: LET c=c+1
180 IF x$(n)=" " THEN GO TO 22
0
 190 LET x$(n)=CHR$ (CODE x$(n)+
5)
 200 IF CODE x$(n)>122 THEN LET
 x$(n)=CHR$ (CODE x$(n)-26): GO
TO 220
 210 IF CODE x#(n)>90 AND CODE x
$(n)-s<91 THEN LET x$(n)=CHR$ (
CODE x$(n)-26)
 220 IF x$(n)="a" OR x$(n)="A" O
R x$(n)="e" OR x$(n)="E" OR x$(n
)="i" OR x$(n)="I" OR x$(n)="o"
OR x$(n)="0" OR x$(n)="u" OR x$(
n)="U" OR x$(n)="y" OR x$(n)="Y"
 THEN LET C=0
 230 IF x$(n)=" " AND c=m OR c>4
 AND x$(n) <>" " THEN LET s=s+1:
 GO TO 140
 240 IF x$(n)=" " THEN LET m=0:
 LET C=0
 250 NEXT n
 260 PRINT AT 10,0;x$;AT 20,0;"I
s this alright ?
 270 INPUT "OK ? y/n ";o$
 280 IF o#="y" OR o#="Y" THEN G
0 TO 300
 290 PRINT AT 20,0; "Sorry, I'll
ry again. ": LET s=s+1
try again.
: GO TO 140
 300 PRINT AT 20,0; "You see, it's
                     Any key to r
 easy.
estart.": PAUSE 0: GD TO 5
   1 REM Ricky Han
  10 DEF FN b$(x)=CHR$ (n+x-26*(
n+x>90)): POKE 23658,8: INPUT "E
nter coded message.
:a$: FOR n=1 TO 26: FOR a=1 TO L
EN as: IF as(a)=" " THEN PRINT
 ":: GO TO 30
  20 PRINT FN b$(CODE a$(a));
  30 NEXT a: PRINT '"Press any k
ey.": PAUSE O: CLS : NEXT n: STO
   1 REM RON CAVERS
  10 INPUT "Please enter coded t
ext. ";M$: LET A$="ABCDEFGHIJKLM
NOPORSTUVWXYZ": LET B#="ABCDEFGH
IJKLMNOPORSTUVWXYZ": FOR H=1 TO
25: LET B$=B$(2 TO )+B$(1): FOR
F=1 TO LEN M#: FOR G=1 TO 26: PR
INT A#(G) AND M#(F)=B#(G):: NEXT
 G: NEXT F: PRINT : NEXT H
  1 REM LEE CORBIN
 10 POKE 23658,8: BORDER 0: PA
PER 0: INK 7: CLS : INPUT "YOUR
MESSAGE ? ",, LINE A$
 20 DIM Z(LEN A#): FOR B=1 TO 2
6
 30 FOR A=1 TO LEN A#
  40 IF A#(A)=" " THEN LET Z(A)
=32: NEXT A
 50 IF CODE A$(A)-B<65 THEN LE
T X=CODE A*(A)-65: LET Z(A)=91-(
B-X): GO TO 70
  60 LET Z(A)=CODE A#(A)-B
  70 NEXT A
 BO PRINT ,: FOR A≈1 TO LEN A$:
PRINT CHR$ Z(A);: NEXT A
  90 NEXT B
 100 PAUSE 0: GO TO 10
   1 REM MARK MOODY
  10 POKE 23658,8: REM CAPS LOCK
 20 CLS : INPUT "TYPE IN YOUR M
SAGE:- ";A$
ESSAGE: -
```

```
40 FOR F=1 TO 26: FOR N=1 TO L
  60 LET C=CODE A$(N): IF C=32 T
HEN NEXT N: REM SPACE=CHR# 32
 65 LET C=C+F: IF C>90 THEN LE
T C=C-26: REM WORD WRAP
  70 LET B#(N)=CHR# C
  80 NEXT N
  90 PRINT AT 10,0;8#
100 BEEP .1,0: PAUSE 50: NEXT F
   1 REM TOM MOORE
  10 FOR I=0 TO 207
  20 POKE 30216+1, PEEK (15880+1)
  30 POKE 30424+I, PEEK (15880+I)
  40 NEXT I
 50 INPUT "1. INPUT TEXT IN FUL
            2. USE ONLY CAPITALS
L.
AND SPACES 3. DECODED VERSION O
             IS SHOWN IN FULL,
F THE TEXT
OFFSET BY
               ONE LETTER AT A T
IME. 4. THE NEW LETTER FU
R 'A' IN THE ORIGINAL TEXT IS
GIVEN AT THE BOTTOM LEFT CORNE
           4. THE NEW LETTER FO
           5. PRESS ENTER TO GE
R.
T THE NEXT
               VERSION OF THE TE
            ":C$
XT.
 60 POKE 23607,116
  70 FOR N=25 TO 0 STEP -1
 80 CLS
  90 PRINT C$
 100 INPUT "A
           ":V$
110 POKE 23606,N*8
120 NEXT N
 130 POKE 23607,60
 140 STOP
   1 REM Mr.B.Rumbelow
   2 REM This program also tries
         to solve anagrams and
         even coded anagrams.
  10 POKE 23658,8: LET tot=0
  20 INPUT "Phrase is (NO SPACES
) ";A$: LET 1=LEN A$: DIM z$(4,2
6)
  30 LET z$(3)(1 TO )=A$
  40 FOR m=1 TO 2: FOR n=1 TO 26
: LET z$(m)(n TO n)=CHR$ (n+64):
 NEXT n: NEXT m
  50 DEF FN f#(A#, A, N) = (A#( TO N
-1) AND N>1)+A$(A+N-1)+A$(N TO A
+N-2)+A#(A+N TO )
  60 LET N=1: DIM A(1): DIM B#(1
-1,1); LET B$(N)=A$
  70 GO SUB 90
  80 PRINT "THATS IT FOR ";AS: G
0 TO 220
  90 LET A(N)=1
 100 IF 1-N+1>2 THEN LET N=N+1:
 LET B#(N)=FN f#(B#(N-1),A(N-1),
N-1): GO SUB 90: GO TO 130
 110 POKE 23692,255
 120 LET z#(3)(1 TO )=FN f#(B#(N
),A(N),N): GO SUB 160
 130 IF A(N)<1-N+1 THEN LET A(N
)=A(N)+1: GO TO 100
 140 IF N>1 THEN LET N=N-1
 150 RETURN
 160 PRINT INVERSE 1:2#(3)(1 TO
 1); INVERSE 0
 170 FOR g=1 TO 26
 180 LET z$(2)(1 TO )=z$(2)(2 TO
 )+z$(2)( TO 1)
 190 FOR k=1 TO 1: LET v=(CODE z
$(3)(k TO k))-64: LET z*(4)(k TO
 k)=z$(2)(v TO v): NEXT k
 200 PRINT z#(4)(1 TO 1),: LET t
ot=tot+1: NEXT g
 210 RETURN
 220 PRINT '': FOR n=1 TO 4: PRI
NT z#(n)(1 TO ): NEXT n: PRINT
tot: " Combinations": STOP
```

30 LET B#=A#: LET L=LEN A#

× DDO. IFCT

15



John Wase documents some new commands for the new interface.

relative newcomer on the scene, the Disciple, as you probably know is a disc interface/magic box. One of its features is that part of the software loads in from disc on booting up the system: don't worry, it doesn't corrupt your program but goes into paged RAM, a piece of memory which occupies the same location as the Spectrum ROM and can be "toggled" in and out just the same as Interface 1 (and that doesn't lose programs). The Disciple has a special command to enable you to get straight into that piece of paged RAM and alter directly the system variables that were fed in. It's the POKE @ command, and is extremely powerful. Those who already have Disciple will possibly not be aware of this command, so I have provided a full list in Figure 1. For those who already know about POKE @, there are some extra commands in this list. So make a photocopy of the table and keep it with your Disciple Manual.

Most of the instructions are self-explanatory; for instance, POKE @ 0,n cuts down the histrionic border-flash when the discs are in use to more bearable proportions. Some are a bit more subtle, though. POKE @ 1 or 2 are for drives 1 and 2: POKE @ with 40 or 80 for number of tracks on single sided discs, add 128 to each POKE for double sided discs. POKE @ 3 sets the step rate in milliseconds; what the table does not mention is that any figure you put in, either in the start-up program or by POKEing @ 3 has 6 auto-matically added to it. POKE @ 6,1 turns tokens off and is essential for setting up Tasword: the extra CHR\$ can then be omitted from printer control commands. POKE @ 12 and 13, (12 for the low order byte and 13 for the high order byte) alter the length of the snapshotting file, normally 49512 bytes. So if you just need to snapshot the screen, then POKEing with 6192 should do the trick.

Finally, if you already have a Disciple and would like to contribute useful routines or comments of general interest, please send them in to ZX Computing, marking your envelopes Disciple.

Figure 1

The Poke @ Command

This command allows a value between 0 and 255 to be stored in the variables area of the disc operating system (GDOS).

POKE @ 0,n (n=0 to 8) (RBCC) default 7 The border colour change is essentially the sector number when POKE @ 0,n reading and writing on the disc. This variable is ANDed with the sector value, then output to the screen border. If 0 is chosen, no border colour will occur. If 7 is chosen, all sectors will change the border colour.

(n = 40 or 80 + 128)(TRAKS1) default 208 POKE @ 1,n This variable holds the number of tracks and whether double or single sided for disc drive one.

POKE @ 2,n (n=40 or 80 + 128) (TRAKS2) default 208 This variable holds the number of tracks and whether double or single sided for disc drive two.

POKE @ 3,n (n=0 to 255) (STPRAT) default 6 This variable allows you to set the GDOS for the different step rates of drives (usually 12 to 30 milliseconds). The step rate is not allowed to go lower than six milliseconds.

POKE @ 4,n (n=0 or 1) (ZXPNT) default 0 If the setting is 0, then GDOS uses the centronics printer port. If 1, then the printer channel is unchanged by SDOS.

POKE @ 5,n (n=0 to 255)default 80 (WIDTH) This variable sets the number of characters allowed per line when using LPRINT and LLIST with the centronics printer port.

POKE @ 6,n (n=0 or 1) (PCODE) default 0 If the setting is 0, then the printer driver looks for attribute codes such as TAB and AT within LPRINT and LLIST commands. If the setting is 1, then the printer driver outputs directly to the printer the absolute value of the code 0 to 255. This is essential for sending control codes to the printer. E.g: POKE @ 6,1: LPRINT CHR\$ 27; CHR\$ 65: POKE @ 6,0

POKE @ 7,n (n=0 to 255) (LSPCE) default 12 This variable sets the printer line feed in increments of n/72 of an inch during graphics printing.

POKE @ 8,n (n=0 to 255) (LFEED) defau This variable sets the number of line feeds automatically default 1 executed by the printer driver after a carriage return.

POKE @ 9,n (n=0 to 255)(LMARG) default 0 This variable sets the number of spaces inserted automatically by the printer driver after a carriage return. It is used for left hand margin control.

POKE @ 10,n (n=0 or 1)(GRAPH) default 1 If the setting is 1, the printer driver generates the graphic representation of, and on LPRINT and LLIST statements. If the setting is 0, the normal printer character is output.

POKE @ 11,n (n = 1 to 64)(NSTAT) default 1 This variable sets the network station number. Be careful not to poke 0.

POKE @ 12,n (and POKE

(a) 13,n) (n=0 to 49152) (LSNAP) default 49152 This variable controls the length of file which the snapshot takes: POKE @ 12 with the low order 256 byte and POKE @ 13 with the high order 256 byte.

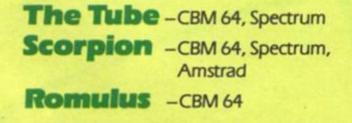
POKE @ 14,n (and POKE

@ 15,n) (n=0 to 65536) (ONERR) default 0 If the setting is 0, then GDOS returns to the Spectrum on errors which do not relate to hook codes or GDOS syntax statements. If an address is poked into these two locations, it makes a call indirectly to this address for further syntax checking. Necessary when adding extra commands to the syntax.




The R.R.P. of these 3 products is normally £19.89!





@ £9.95 (P&P Free)
Amstrad CPC 464
•
e ce, London W/C2H 7NB
Limited availability)





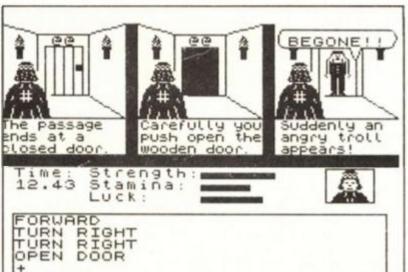


Figure 1

Clyde Bish begins a three part series showing how you can produce your own computerised cartoon strip.

he medium of the comic strip has always been a popular one. Hands up anyone who hasn't followed the exploits of Dennis the Menace, Batman, Judge Dredd, or, for more mature ZXC readers, that "strip" heroine, Jane! In fact, PhD's have been awarded on analyses of the exploits of Asterix and Co. It is also a medium which lends itself readily to the computer screen Melbourne House's Redhawk, for example - so let's switch on the machinery, and the grey matter, and see what facilities are required.

Obviously we need the strip itself, ideally scrolling right to left, with the new illustration being drawn in the space vacated screen right. In addition to the actual picture we will also need captions, and perhaps speech bubbles. We'll also need an on-screen input system to a vertically scrolling communications window, indications of strength, stamina etc. for an adventure (or profits, stocks held etc. for a strategy game) and perhaps a real-time clock and, in a "Superman"-type strip, a visual reminder of your persona at any given time. With these requirements I

With these requirements I came up with a screen display like that shown in Fig. 1. I emphasise that this is just a suggestion — you will be writing the program which uses the strip so you must decide on the final display format, and the purpose of this series is to show you how. (Later in the year I'll be showing you a way to convert adventures from the book/magazine format to the computer so if you're lacking ideas you'll get some help then).

Piccies

Let's start this month with the illustrations. Look at a strip cartoon and you'll see that it's made up of three 'layers'. Furthest back is, not surprisingly, the background. This is usually a fairly simple line drawing with various embellishments such as pictures on a wall or flaming torches as in Fig. 1. In front of this, often in a multi-layer format are the characters. (So we don't confuse these characters with the character symbols we'll be printing as embellishments I'll call the former "icons"). Finally comes the speech bubble.

Bearing this in mind we obviously need a similar system for a computer strip, each element taking up as little memory space as possible. Since a background or icon may be used more than once in a story line it would be uneconomic to store each complete illustration separately. Instead, we'll hold each element as a series of bytes in memory, and call them, more or less as subroutines, when needed by a driver routine.

Let's get the necessary machine code on board first. **CLEAR 64935,** type in the loader (Program 1), setting the *from* and *end* values to **64936** and **65375** respectively, then **RUN** and enter the numbers from Table A, reading across each line. Save the code with:

SAVE "drawCODE" CODE 64936, 440

and verify.

Table	e A				
			14 00 000000000000000000000000000000000	анно-червовенениченововенововеновоероверововсе о о о о о о о о о о о о о о о о о о о	47 50 475 4 9 0 0 54554500 5 4 564 75 4 10 4 1 090940940 659400 59 400405694866948654966 765 4 10 4 1 04119406640694086948654966 765 9400495640057 0654

RANDOM MEMORY

19

Comic Strip

Drawing

Let's begin with an explanation of the background drawing routine. This, remember, is made up of two elements, the line drawing, and the embellishments (torches and mystic symbols over the door in my example screen). The line drawing data is held as a series of PLOT or DRAW co-ordinates. Each set starts with a PLOT pair and continues with a number of DRAW pairs. The DRAW coordinates are absolute, i.e. the actual co-ordinates of the pixels you want to draw to, not offset values as in the Basic DRAW. This makes inputting values from a drawing on pixel paper much

of this type of element to be printed, so in Fig. 1 this would be '3' as there are two torches and the mystic symbol block to print. There then follows a series of numbers in blocks of three. The first of these is the length of that data block (maximum 255), which begins at the address given by the next two numbers. So the sequence:

3,7,80,195,10,180,195,6,200,195

would print three objects. The first is made up of 7 bytes of data beginning at 80+195*256= 50000. The remaining numbers would translate in a similar way. b) Icons — As before a starting 0 means miss out this element. Any



other number is the total number of icons to print. (For Fig. 1 this would be '2' - one for the troll and one for the foreground character). This number is followed by others in blocks of five. The first number in each block is the Print At row, the second the column, the third and fourth the address (held as before) and the fifth is the type of icon shape. There are three types of icon available. Type 0 is three character squares wide by four high, for small characters like the troll. Type 1 is four wide by five high, and type 2 is a 6x6 grid for close-ups (or two small



10 FOR f=from TO end: INPUT i: POKE f,i: PRINT f,i: NEXT f 20 REM alter from & end number as required

easier. When the routine finds a 1 then next pair starts a new PLOT position. A terminal 0 is needed to return from the routine.

To use this element, the data (PLOTs, DRAWs, 1s and 0s) are held in a series of bytes starting at a known address, say 50000, and the routine is called with a line such as:

10 POKE 23296, 80: POKE 23297, 195: RANDOMIZE USR 65197


The POKEs (into the first two bytes of the Printer Buffer) are the low and high values of the data start address (80+195*256=50000). Look at the beginning of Table B, the data we'll use for the demonstration at the end and you'll see the 1's which reset the PLOT position and the 0 to return.

The remainder of the elements are called with a single USR call. Don't try to link these routines with the background in one single call. The routine will crash! This call produces the embellishments, the icons and the speech bubble. The information to control the printing (but not the data itself) is held in a string of numbers as follows:—

a) Embellishments — A 0 to start means miss out this element. Any other number is the total number

1 13 25 37 49 61 73 85	2 14 26	3 15 27 39 51 63 75 87
4 16 28 40 52 64 76 88	5 17	6 18 30 42 54 66 78 90
7 19 31 43 55 67 79 91	8 20	9 21 33 45 57 69 81 93
10 22 34 46 58 70 82 94	11 23 95	12 24 36 48 60 72 84 96

Figure 2



characters which always appear together). Each is printed in such a way as not to obliterate the background where no icon pixels are being filled. The sequence:

2,1,4,80,195,0,2,10,180,195,2

would print two icons, the first a 3x4 block with top left corner at row 1, column 4, from data starting at 50000. I'll leave you to work out the second. Note that this mode only operates within the top third of the screen. If the bottom of a block comes below row 7 strange things will happen!

c) Speech Bubble — Again, 0 means miss out, otherwise the first (and only digit) refers to the column where the pointer V is printed. (In Fig. 1 it's at column 28). The start of such a control string is POKEd into 64942 (low byte) and 64943 (high byte) before calling the routine with **RANDOMIZE USR 64936**.

Data

Now to the actual data to which the control string refers.

a) Embellishments — This is held as:

22, row, column, codes of characters to be printed (see Appx. A of your Spectrum manual) resetting with 22, row, column whenever a new print position is required. So the data string:

22,1,0,48,49,50,22,2,5,65,66

(which, incidentally, has a length of 11 — you count the 22s as well), would print "012" at row 1, column 0 and "AB" at row 2, column 5. You can include block graphics or any userdesigned graphics you have made (20 are available as A is used for the bubble pointer). You can also include control characters (see p.183 in the manual), so 16, 2 would set INK to red, 17, 6 would print on yellow paper, 19, 1 would have the colours bright, and 18, 1 would have them flashing. (Try 22, row, column, 18, 1, 134, 137 for minor "animation"!)

ZX Computing Monthly · April 1987

b) Icon data — The data for these is the actual bit patterns for each screen byte to be used. Each character square on screen is made up of eight lines of eight pixels one below the other, but held in the computer's memory one after the other! To make matters worse they are held in a rather strange order. To see what I mean enter the line

FOR 1=16384 TO 18432: POKE 1, 255: PAUSE 20: NEXT 1

and watch the way the screen fills. What this amounts to is, apparently, nothing less than confusion! It isn't really. Refer to Fig. 2 and you'll see that you have to POKE in the bit pattern of each byte (using the BIN function) in the order given for a 3x4 icon. (If you're still confused wait until next month and I'll supply an editor program to do the job for you). To end, let's pull all the ideas

To end, let's pull all the ideas together with a grand demonstration of the facilities offered. We'll reproduce the top right picture from Fig. 1 but to save on typing we'll just use one icon, the troll, and the speech bubble will remain empty (we'll deal with how to fill that later).

Alter and RUN the loader program to enter the data from Table B from 50000 to 50131. Enter just the numbers, not the text lines, those are to help you find your way around. Now alter the loader again to enter the control string data (Table C) into addresses 60000 to 60010.

We're almost ready to roll, but we need a line to call up the routines. Type in Program 2 and RUN for the display. The REMs will explain what each part does. Now, what about that empty

Now, what about that empty speech bubble. There are eight character squares within it, so provided you only need that number of spaces as a maximum you could just **PRINT AT 1, 23; "text"** (like the "BEGONE!! in Fig. 1). That doesn't help if, as is more usual, you want to display more informaation. Program 3 will come to your aid. It is a basic routine for scrolling text through a window. Table B Background data

1761751991682321682321271991271991681233168255175123212725511211991271761120

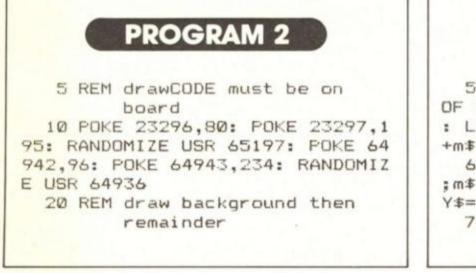
Embellishment data

22	2	23	138	22	2	30	133
Icor	n dat	ta					
Ø	Ø	Ø	68	17	Ø	95	125
Ø	15	120	Ø	Ø	Ø	Ø	84
21	Ø	95	253	Ø	15	120	Ø
7	240	Ø	95	253	Ø	143	248
128	15	120	Ø	7	240	Ø	95
253	Ø	79	249	Ø	15	120	Ø
8	8	Ø	95	125	Ø	15	120
Ø	15	120	Ø	9	72	Ø	95
253	Ø	15	120	Ø	7	112	Ø
16	132	Ø	95	125	Ø	15	120
Ø	15	120	Ø	37	210	Ø	95
253	Ø	15	120	Ø	29	92	Ø

It takes the message string m\$, adds eight blanks spaces to the front (to make the bubble start empty) then uses a loop, set to the original length of the string to print successive sections of the new string in the speech bubble. Pressing SPACE at any time during the scroll will restart it. Add to it your driver (Program 2) and try it out.

Well, that's stage one in the can. Watch this space for further developments.

Table C P_torch 1 8 108 195 P_icon 1 2 26 116 195 0 Bubble pointer 28




PROGRAM 3

50 LET m\$="THIS IS AN EXAMPLE OF SCROLLING IN A SPEECH BUBBLE" : LET m=LEN m\$: LET m\$=""" +m\$

60 FOR f=1 TO m: PRINT AT 1,23 ;m\$(f TO f+7): PAUSE 10: IF INKE Y\$=" " THEN GO TO 60 70 NEXT f

and the second second

RANDOM MEMORY



Another mixed bag of programs which prove the old saying about good things coming in small packages. This month we start with a program which will hopefully slightly ease the burden of ques-tions to Crosswires.

It is a program which will be

48K RS232

Chris Richards of Huddersfield supplies the solution to getting the printer to work in 48K mode and all you have to do is type in his listing and run it.

Provided no error report is produced, SAVE the code using SAVE "RS232" CODE 65000,113. To use it make sure you have reloaded it each time and type RANDOMIZE USR 65000 and all subsequent LPRINTING will be done via the RS232.

One problem is that no line feed is sent at the end of a line, so you will have to set your printer's DIP switches to produce an automatic line feed after a carriage return. If this is not possible then you are limited to hand cranking the machine at the end of each line and LLISTing is likely to become a little messy

The BAUD rate is automatically set to a default of 9600. If you require another setting then one way is to FORMAT as usual in 128 mode and make a note of the values at addresses 23391/2 by PEEKing them, and then in 48 mode POKE them into addresses 23728/9.

greeted warmly by all those who purchased a Dixons 128K/Printer package, there are still a lot of problems to solve but this is one less, and so it gets the coveted STAR CUT award.



1 REM 48K RS232 2

- 10 CLEAR 64999
- 20 LET c=0
- 30 FOR f=65000 TO 65112

40 READ a: LET c=c+a: POKE F,A 50 NEXT f

60 IF c<>14262 THEN PRINT AT 0.0: "ERROR in DATA": BEEP 3,-12

70 DATA 42,79,92,237,91,28,92, 25,43,17,254,253,115,35,114,33,1 1,0,34,176,92,201: REM End of pa rt 1!

80 DATA 245,14,253,22,255,30,1 91,66,62,14,237,121,205,75,254,2 37, 120, 230, 64, 32, 247, 42, 176, 92, 1 7,2,0,183,237,82,235,241,47,55,6 ,11,243,197

90 DATA 245,62,254,98,107,1,25 3,191,210,53,254,230,247,237,121 ,24,6,246,8,237,121,24,0,43,124, 181,32,251,0,0,0,241,193,183,31, 16,218,251,201 100 DATA 62,127,219,254,31,216,

62,254,219,254,31,216,207,12

Stripes

Barry Stuart, a resident of Liverpool, sent us one of those programs which falls into the "not-too-surewhat-l-can-use-it-for-but-it-mightcome-in-handy-one-day" category.

1 REM stripes

2
10 LET c=0: FOR 1=32768 TO 328
68: READ a: POKE 1.a: LET c=c+a:
NEXT i
20 IF c<>11633 THEN PRINT "da
ta error!": STOP
30 INPUT "Speed 1 TO 256 ";s:
POKE 32773,s-1
40 PAUSE 1: PAUSE 10: RANDOMIZ
E USR 32768
50 DATA 175,111,24,52,38,49,12
5,60,230,7,111,125,95,22,8,118

The program draws several broad stripes across the screen then revolves them vertically at a speed selected by yourself, very pretty and possibly of use to hypnotists.

60 DATA 211,254,1,2,226,16,254 ,13,32,251,21,40,23,123,60,230 70 DATA 7,95,1,3,30,16,254,13, 32,251,211,254,219,254,47,230 BO DATA 31,192,24,230,37,32,21 2,125,198,7,230,7,229,243,237,11 5 90 DATA 176,92,49,0,91,22,6,79 ,135,135,135,129,103,111,6,16

100 DATA 229,229,229,229,16,250 ,121,61,230,7,21,32,234,237,123,

110 DATA 92.225,251,24,159

176

Shadow Effect

Screen presentation is a common preoccupation and this routine produces an unusual and pleasing effect. Gary Franklin of Canvey Island wrote it and once the machine code listing has been entered, run and saved, then it will shadow anything on the screen printed with BRIGHT 1.

Experiment with the lines as suggested to produce your own individual effect.

1 REM SHADOW EFFECT

5 CLEAR 63999: RESTORE : LET tot=0

10 FDR x=64000 TD 64210: READ a: POKE x, a: LET tot=tot+PEEK x: NEXT x

20 IF tot<>27184 THEN PRINT t ot;" is wrong! Check data.": BEE P 1.01 STOP

30 SAVE "SHADOW"CODE 64000,210 30 SAVE "SHADOW"CODE 64000,210 S0 DATA 243,253,229,253,33,255 ,90,6,24,197,6,32,197,253,126,0, 254,64,56,15,253,126,1,254 60 DATA 64,220,82,250,253,126, 32,254,64,56,93,253,43,193,16,22 8,193,16,222,253,225,251,201,122 70 DATA 230,3,7,7,7,246,64,103 ,107,201,36,124,230,7,192,124,21 4,8,103,125,198,32,111,208 80 DATA 124,198,8,103,238,88,1 92,38,0,201,120,254,32,200,253,2 29,209,19,205,47,250,221,33,191

92,38,0,201,120,254,32,200,253,2 29,209,19,205,47,250,221,33,191 90 DATA 250,6,8,62,64,253,190, 33,56,9,6,10,253,190,32,48,2,6,1 2,221,126,0,182,119 100 DATA 221,35,205,58,250,16,2 44,201,225,241,245,229,254,24,21 0,35,250,253,229,209,235,1,32,0 110 DATA 9,235,14,2,221,33,203, 250,205,47,250,64,221,126,0,182

250,205,47,250,6,4,221,126,0,182 ,119,221,35,205,58,250,16

120 DATA 244,253,126,33,254,64, 210,35,250,241,245,254,32,210,35 ,250,19,13,32,220,195,35,250

124

- 125 REM Change shadow data
- below if desired. Vertical shade 8,10 or 12 pixels depth # 8

pixels width. 126

130 DATA 0,0,128,64,160,80,160, 80,160,80,160,80

134 135 REM Horizontal shading 4 pixels depth * 8 or 16 pixels depth.

136

140 DATA 42,21,10,5,128,64,160, 80

200 PRINT "Press key for demo": PAUSE O

210 BORDER 6: PAPER 6: INK 0: C LS : PRINT AT 10,5; BRIGHT 1; IN VERSE 1; ZX COMPUTING MONTHLY "

220 FOR X=0 TO 20 STEP 4: PRINT AT X,4; BRIGHT 1: PAPER RND=7; INK 9; FOR THE BEST PROGRAMS! " 250 RESTORE USR 64000

300 NEXT X: PAUSE 0

I

OPTCUTS

Biggies

This is a bit of a mystery which I thought I'd include as a challenge to computer sophisticates.

The program enlarges and prints characters to the screen in a 2x2 size. The documentation was non-existent but the program produced a pleasant and I can tell you that changing the DATA of line 110 changes the message. A=33, X=58.

Handy for fast, short headings but if you want to extend the message length or change the printed screen position then you'll have to get your disassemblers out!

Mini-label

A. Weish from Glasgow sent this small program to produce a small label strip on the printer which you then cut out and stick to the cassette or place between the edge of the cassette insert and the plastic case.

The S - - F prompt provides an easy way of formatting the layout of the output line.

1 REM mini label

10 BORDER 1: INK 7: PAPER 1: C LS : LET c#="-----

- 20 INPUT "S -
- - F": LINE a# 30 INPUT "S - -
- - . F"; LINE b\$
- 40 PRINT c\$: A\$: PRINT : PRINT b\$: PRINT c\$

SO PRINT AT 12,0; "PRESS P TO M AKE A PRINTER COPY PRESS R TO T RY AGAIN"

60 PAUSE 0 70 IF INKEY#="P" OR INKEY#="p"

THEN GO TO 90 BO IF INKEY\$<>"P" OR INKEY\$<>"

p" THEN GO TO 10 90 LPRINT c#;a#: LPRINT : LPRI NT b#: LPRINT c#: CLS : GO TO 20 testing zxc

Attributes

Another 128K specific program, this one from Settle programmer D.J. Walker changes the colours of the 128's edit screens. A useful program for those who find the defaults a bit eyestraining.

The code can be located anywhere except in the top page and the destination address for your code is required to be input at the start of the program.

1 REM 128 attributes

- 2
- 10 INPUT "Load Address? <49128 ":addr
- 40 INPUT "Main Paper ";mp,"Ink
- ";mi 50 INPUT "Aux Paper ";ap,"Ink ";ai
- 60 LET aux=ai+8#ap
- 70 LET main=mi+8*mp
- 110 RESTORE : FOR n=0 TO 23
- 120 READ as POKE (addr+n),a
- 170 DATA 243,62,23,1,253,127,23
- 7,121,33,15,236,54,aux,33,17,236
- ,54, main, 62, 16, 237, 121, 251, 201
- 180 RANDOMIZE USR addr

1 REM biggies

2

10 LET s=0: FOR f=50000 TO 500 93: READ a: POKE f,a: LET s=s+a: NEXT f

20 IF s<>9471 THEN PRINT "Dat a error": STOP

30 RANDOMIZE USR 50000

100 DATA 1,162,195,33,36,64,17, 0,61,229,10,38,0,111,41,41,41,25 ,235,225,197,229,6,2,197,6,4,197 ,205,138,195,36,205,138,195,36,1 9,193,16,243,1,224,7,237,66,193, 16,232,225,35,35,193,3,203,117,1 92,24,204,229,26,6,4,23,203,22,2 03,22,203,78,40,2,203,198,16,243 ,35,203,69,32,236,225,201 110 DATA 58,56,0,35,47,45,48,53 ,52,41,46,39

Feedback

A nice feature of this section is the lively correspondence we get in response to the programs we print. HEX/DEC in our February issue drew a reply from W.E. Thomson of Aldeburgh, who comments on the ingenuity of the previous program then offers his version at a third of the length!

DEC-HEX makes good use of the FN function, one calling the other and also employs the technique of splitting a program into simple steps.

Alan Knight of Bromley writes that Ben Stragnell's December routine for producing 64 columns to a line won't work in 128 mode, this is because UDG "u" is used and the 128 also needs it as a play token. He continues that the assumption that the UDG's are at the top of memory suffers when you use other code in this area and have perhaps relocated the UDGs. (Or even if you have a 16K machine).

Finally, should you attempt to print a character with a code of less than 32 (by mistake) then the program crashes. The test Ben made tended to disrupt the stack. However, not being one to merely offer negative criticism, Alan has provided a rewritten version which allows for all these things. We print it as HEX dump and you can replace the code in the December issue with it or enter it with a loader program to address 30000. It is 154 bytes long.

If you replace the old printed code then you will have to change line 130 to:

130 SAVE N\$ CODE 30000,154.

1 REM DEC-HEX

2 20 DEF FN h\$(n)="0123456789ABC DEF"(n+1)

- 30 DEF FN b\$(n)=FN h\$(INT (n/1
- 6))+FN h\$(n-16*INT (n/16))
 40 INPUT "Decimal value (0-655
 35):":d
- 50 IF d<>INT d OR d<0 OR d>655
- 35 THEN GO TO 40 60 LET hi=INT (d/256): LET 10=
- d-256*hi
 70 PRINT d;"(dec)=";lo;",";hi;

"(2-byte dec)="'FN b\$(hi);FN b\$(lo);"(hex)": GD TO 40

64 Revisited

2A 7B 5C 11 90 00 19 E5 DD E1 2A 4B 5C 7E FE D3 5E CO 01 06 00 09 56 23 23 7A FE 40 38 03 16 00 1C 7B FE 16 DO 7E FE 80 C8 FE 20 D8 E5 D5 18 05 D1 E1 14 18 E3 D6 20 26 00 6F 06 03 CB 25 CB 14 3D 19 DD 10 FA 11 00 E5 D1 01 08 00 ED BO DD E5 E1 06 08 7E 4F 17 B1 4F 3E 00 C5 04 CB 06 19 CB F9 19 1F 10 77 C1 23 10 EA D1 D5 7A CB 3A 30 13 7E BF 06 08 C5 DD E5 E1 77 3F C1 06 04 CB 10 FC 3E 3E 23 10 F3 15 D7 01 D7 3E 16 D7 7B D7 7A D7 3E 15 D7 3E 00 3E A2 D7 D7 18 95

SHORTCUTS

EXPERT SYSTEMS

Part 3: David Nowotnik shows how you can turn your computer into an 'expert'.

It's reassuring to know that most of us, in our own right, are experts. If you are working, and If you've been doing that job for some time, then you are an expert. Anyone starting to do the same job as you should regard you as an expert, and they should, if they have any sense, be tapping your experience to enable them to become experts too. And for those who are too young to be experts, then you are probably training to become skilled in one or more areas; you are the experts of the future.

If you've been following this series, then you are learning to become an 'expert' in expert systems. At present, I hope that you regard me as an expert in this area, because I am able to pass on to you experience and knowledge to allow you to gain some expertise in this area. But, expert systems are a long way from my principle area of expertise, and there are now many expert system professionals from whom I could learn a great deal.


All of which goes to show that expertise is relative; someone who knows a little about a subject will appear an expert to someone who knows nothing at all about that area. Experts should always be learning more about their subject, to become better experts. This is even true for 'high-powered' experts; rules and procedures will change, knowledge in any field is constantly expanding, and all experts, to maintain their expertise, must learn these new rules and knowledge.

The same is also true of computer expert systems. With the help of a human expert, they must be capable of learning new rules and knowledge to become better experts, and adjust to changing circumstances. How expert systems can learn is the subject of this, the third part of my expert system series.

Facts!

One of the principle ways in which we learn is simply to take in facts. Experts give us facts through books, TV, newspapers, (and ZX Computing, of course!) etc, as well as face-to-face as teachers, lecturers and tutors. Given facts in this way, our brain then files them away for future use.

In the expert systems I gave you last month, I gave those programs facts, as well as the means of storing and recalling those facts. I 'taught' the computer those facts by including that information in DATA lines in the BASIC programs. These expert systems could be taught more facts through a programmer adding more DATA lines containing



100 REMark Simple Expert System 110 REMark Learning new facts 120 REMark (Serial Decisions) 130 REMark 140 REMark David Nowotnik 150 REMark February, 1987 160 REMark 170 REMark Initialise 180 DIM q#(50,40): DIM 1(50) 190 DIM r(50,2): LET n=0: RESTORE 200 FDR i=1 TO 7 210 READ p\$: LET 1(i)=LEN (p\$): LET q\$(i)=p\$ 220 FDR j=1 TO 2 230 READ r (1, j) 240 NEXT j 250 LET n=n+1 250 LET n=n+1 260 NEXT i 270 DATA "Is it a home computer?",2,7 280 DATA "Does it have at least 128K of RAM?",3,6 290 DATA "Has it a built-in tape recorder?",5,4 300 DATA "Spectrum 128",0,0 310 DATA "Spectrum +2",0,0 320 DATA "Spectrum Plus",0,0 330 DATA "IBM PC",0,0 340 -340 : 400 CLS 410 PRINT " Expert System for Computer": PRINT " Selection" 420 PRINT: PRINT: PRINT " Select:": PRINT 430 PRINT " 1. Use the system" 440 PRINT " 2. Expand knowledge base" 450 PRINT " 3. Stop" 460 PRINT " ":: INPUT d\$ 470 IF d\$="1" THEN GO SUB 500: PRINT: GO TO 410 480 IF d\$="2" THEN GO SUB 500: PRINT: GO TO 410 485 IF d\$="3" THEN GO TO 2000 490 GO TO 450 500 REMark Use the expert system 340 1 490 GO TO 450 500 REMark Use the expert system 510 LET x=1: PRINT 520 LET as=q\$(x): LET as=a\$(1 TO 1(x)) 530 PRINT a\$; " :: INPUT k\$ 540 IF k\$="y" OR k\$="Y" THEN LET x=r(x,1): GO TO 560 550 LET x=r(x,2) 560 PRINT 570 IE r(x,1)=0 THEN GO TO 600 570 IF r(x,1)=0 THEN GO TO 600 580 GO TO 520 590 : 600 REMark Give the answer 610 PRINT "The answer is a ";q\$(x) 620 RETurn 670 800 REMark Teach the system new facts 810 PRINT: PRINT: IF n>48 THEN PRINT "Knowledge base full": BLO PRINT "First use the system until we get " B30 PRINT "First use the system until we get " B30 PRINT "to the end of a branch that you wish" B40 PRINT "to alter." 850 GO SUB 500 860 PRINT : PRINT "Do you want to add to this point? (y/n) ": 870 INPUT k# 880 IF NOT (ks="Y"OR ks="y") THEN RETURN 890 LET n=n+1 900 LET q\$(n)=q\$(x): LET 1(n)=1(x)

Fig 1. Learning Example in Serial Decision making

ng

ms

ng

910 LET r(n,1)=0: LET r(n,2)=0 920 PRINT : PRINT 930 'INPUT "Enter new question: ";t\$ 940 IF LEN (t\$)>40 THEN PRINT : PRINT " Too long ": PRINT: GO TO 930 950 IF t#="" THEN PRINT : GO TO 930 960 LET q#(x)=t#: LET 1(x)=LEN (t#) 970 PRINT 980 INPUT "Enter new answer: ";t\$ 990 IF LEN (t\$)>40 THEN PRINT: PRINT " Too long!": GD TO 970 1000 IF t\$="" THEN GD TD 970 1000 PRINT 1010 PRINT 1020 PRINT "Is ":t\$:" the yes or no answer to:" 1030 LET a\$=q\$(x): LET a\$=a\$(1 TO 1(x)): PRINT a\$ 1030 LET as=q\$(x): LET as=a\$(1 TO 1(x)): 1040 PRINT 1050 INPUT "Y or N ";k\$ 1060 IF ks="y" DR ks="Y" THEN GD TO 1100 1070 IF ks="n" OR ks="N" THEN GD TO 1110 1080 GD TO 1050 1080 60 TO 1050 1090 : 1100 LET r(x,1)=n+1: LET r(x,2)=n: 60 TO 1120 1110 LET r(x,1)=n: LET r(x,2)=n+11120 LET r(n,1)=0: LET r(n,2)=01130 LET n=n+11140 LET $q \notin (n)=t \notin t$: LET 1(n)=LEN (t#) 1150 LET r(n,1)=0: LET r(n,2)=01160 RETurn 1170 1170 : 2000 REMark Save Knowledge base 2010 PRINT 2010 PRINT 2020 PRINT "Do you want to save the knowledge base?" 2030 INPUT "(y or n) ";k\$ 2040 IF k\$="n" OR k\$="N" THEN STOP 2050 IF NDT (k\$="y" OR k\$="Y") THEN GO TO 2030 3000 REMark GL SAVE DATA routine 3010 DELETE mdv2_expert_base 3020 OPEN_NEW #4, mdv2_expert_base 3030 PRINT #4,n 3050 PRINT #4,0 3040 FOR i=1 TO n 3050 PRINT #4,q#(i): PRINT #4,1(i) 3060 PRINT #4,r(i,1): PRINT #4,r(i,2) 3070 END FOR i 3090 CLOSE #4 3100 STOP 3110 : 4000 REMark Spectrum SAVE routine 4010 SAVE "Expert1": GD TD 400 4020 : 4030 REMark QL LOAD procedure 4040 DEFine PROCedure LD 4050 DIM q\$(50,40),1(50),r(50,2) 4060 OPEN_IN #4, mdv2_expert_base 4070 INPUT #4,n 4080 FOR i=1 TD n 4090 INPUT 84,a\$,b,c,d 4100 q\$(i)=a\$: 1(i)=b 4110 r(i,1)=c: r(1,2)=d 4120 END FOR i 4130 CLOSE #4 4140 60 TO 400 4150 END DEFine LD

information and rules. This is not particularly convenient; it assumes that the expert teaching the system new knowledge is also a programmer. Not only has he to type in DATA lines containing facts, he has to understand how the program works, and the structure of the rules. He may even have to modify or update some of the existing rules or some program lines to allow the system to work with the new rules and knowledge.

So, why have a computer if it can't do things automatically for you. And that's what the first two programs this month will do. One for serial decisions (fig. 1) and one for parallel decisions (fig. 3). Like last month, they were written on the QL, but tested on both Spectrum and QL. They are a little light on the interrogation side; the theory and practise of that was covered last month. These programs aim to show you how to teach facts and rules to an expert system.

Let's start with the serial decision maker in fig. 1. Type in the listing as shown if you have a QL. If you are using a Spectrum, then omit lines 3000 to 3110 and 4030 to the end. All the expert systems this month deal with microcomputers. The idea is that you specify a set of features, and the expert system will select a computer for you which meets your specifications.

For the serial decision example, a small knowledge base is included, which allows you to select one of the Spectrum computers. The decision tree for this very small expert system is shown in fig. 2(a). When you RUN this program, the knowledge and rule arrays are created (line 180) and filled (lines 190 to 260). The questions and answer strings are entered into array q\$ (line 210). Numeric array 'r' (line 230) is the rule array which contains the pointers to positions in array q\$ depending on 'yes' or 'no' answers. A zero in the rule array indicates that an answer has been reached.

Rules

The rule and knowledge arrays are dimensioned to 50 rules and

question/answers, so allow for a reasonable expansion to the seven included (lines 270 to 330 and fig. 2(a)) in the program. On RUNning, once the arrays are set up, the program's basic menu is shown; a choice of interrogating the knowledge base (1), expanding the knowledge base (2) or stopping (3) is given. Using the knowledge base follows much the same idea as last month's program. You give yes/no answers to each question until an answer is given, then you go back to the menu. Before you try teaching the knowledge base anything new, try using the system a few times.

Once you have the feel of the system, press '2' on the main menu. Apart from the introductory message (lines 820 to 840), the first part of adding to the knowledge base is just like using it. The purpose is to get to the appropriate part of the knowledge base that you wish to expand.

If the diagram in fig. 2(a) looks like an upside-down tree to you, then that's exactly what it is – a decision tree. And something like a real tree, this one 'grows' by spreading new branches from its tips. Once you reach a tip (ie. an answer), you can replace that answer with a question. One answer to that question should be the answer you have just displaced; the other answer, for this expert system, another name of a computer. So the question should be carefully chosen (by you, the expert) to discriminate between the old answer (computer system) and the new one.

Fig. 2b gives you one example. Start from the main menu, press option '2', then select 'y",y",n' to the three questions. You'll end up being told that the answer is a Spectrum 128, and the questions "Do you want to add to this point?" A 'n' reply would take you back to the main menu (an escape route if you've taken the wrong branch); you should reply 'y'. So far we have a home computer, with 128K of RAM, which does not have a built-in cassette deck. This fits a Spectrum 128; it's also true for a QL, and that's the extra answer that I want to insert at this point. So, what yes/no question will differentiate between a QL and Spectrum 128? I've chosen 'Does

it have built-in microdrives?'.

So, when the message 'Enter new question' appears on the screen, type in the above question (with the question mark), then enter the new answer, 'QL', on request, and finally, tell the computer whether the answer given is the yes or no response to the new question. The program then sorts out the rule and knowledge base (lines 1100 to 1160) to insert the new question and two answers in the right place. When all that is done in an instant, the program returns you to the main menu.

Knowledge base

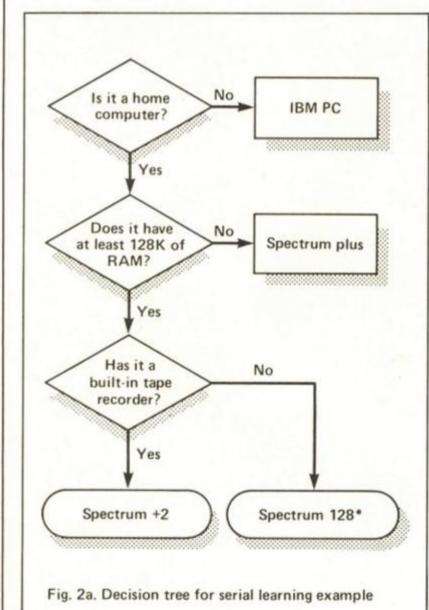
In the same way, you can add further knowledge and rules to the system, up to a maximum of 50. If you had answered 'n' to the first question "Is it a home computer?", you would get the response "IBM PC". Now, while that isn't too far from the truth, I'm sure that those computer experts amongst you would want to add a great deal more!

Once you've expanded the knowledge base, the last thing you'll want to do is lose all that work when you turn off your computer. So, when you select 'stop' from the main menu, you get the option to save the knowledge base. If you say yes, then, for the first time, there is a difference between QL and Spectrum versions.

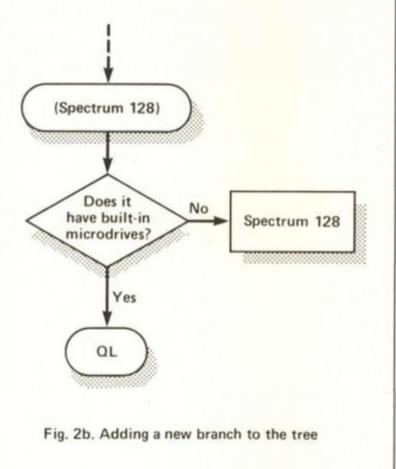
On the Spectrum, (lines 4000 to 4020), the program is simply SAVEd (with all its data), and set to autorun the next time you load, without re-dimensioning the variables.

You can't do that on the QL, so the routine (lines 3000 to 3100) is used instead. Place a cartridge in mdv2__ before saying 'y' to 'Do you want to save the knowledge base?'. A file called *expert_base* is saved on mdv2__ with all the data. Next time you want to use this knowledge base on the QL, load the program, and type in LD instead of RUN. This activates the routine (lines 4030 to 4150) to load in the data from expert_base, before you use the program.

It may have occured to you in using this program that a serial approach is probably not the best way to select a computer. You are more likely to have a list of features that you want, and match those against various computer profiles for the best fit — in other words, use a parallel approach to decide on your



EXPERT SYSTEMS



PROGRAMMING

preferred computer. So, the next teaching program does just that.

Fig.3. contains the listing for this program. The program can be entered as listed on the QL. On the Spectrum, do not type in lines 1060 to 1170 and 1220 to 1370. Also on the Spectrum, the string joining '&' in lines 2060 and 2070 should be '+'.

Just to remind you, in parallel decisions you are asked a series of questions, and your yes/no replies are coded '1' and '0', respectively. This string of zeros and ones is then matched against the zeros and ones in the rule base for all possible answers. If a perfect match is found, then the computer should report this. If the match isn't perfect, the computer should search for the closest match.

In RUNning this program,

Fig 3. Example Learning Program - Parallel Decisions

you'll see it has several features the same as the serial example. The menu is exactly the same. By selecting '1', you get to try out the system, which starts with only four Sinclair computers in its knowledge base though there is room for fifty.

This expert system will ask fifteen questions which I have selected to differentiate between various computers (lines 210 to 360). I'm sure you computer experts can think of many more, but mine should serve as a suitable example. So, you will always need 15 'y' or 'n' replies to elicit a response.

In teaching the expert system some new computers (option '2'), you are first asked to give the name of the new computer. A check is made to see that the name doesn't already exist (lines 800 to 840), then it will ask you to enter your yes/no replies to all fifteen questions (lines 850 to 860), checking to see that exactly the same profile doesn't already exist in the rule base array (r\$). If this is satisfied, then your expert rules are stored in the rule array and the name array (a\$).

Like the serial example, the knowledge base can be stored when the stop option (3) is selected. Storing (and reloading) work in exactly the same way as in the serial learning program example.

D.I.Y.

So far, you've had to help your expert system every step of the way. In the final example this month, we'll try and get the

100 REMark Simple Expert System 110 REMark Learning new facts 120 REMark (Parallel Decisions) 130 REMark 140 REMark David Nowotnik 150 REMark February, 1987 140 REMark David Nowotnik 150 REMark February, 1987 160 REMark February, 1987 160 REMark Initialise 180 DIM f\$(15,32): DIM a\$(50,14): DIM r\$(50,15) 190 LET n=0: RESTORE 200 REMark Features 210 DATA "128K of RAM or more" 220 DATA "Large selection of games" 240 DATA "280 processor" 250 DATA "Large selection of games" 240 DATA "280 processor" 250 DATA "Eight-bit processor" 260 DATA "Built-in cassette" 270 DATA "Built-in RS232 port" 290 DATA "Built-in RS232 port" 290 DATA "Built-in Sette" 300 DATA "Built-in Joystick port" 310 DATA "RGB output" 320 DATA "Supplied with a monitor" 330 DATA "Supplied with disc drive(s)" 340 DATA "Supplied with games" 350 DATA "Supplied with business programs" 360 DATA "Spectrum 48K", "001110000000100" 390 DATA "Spectrum 128", "1011101010000011" 400 DATA "Spectrum +2", "101111101000101" 420 : 430 FOR i=1 TO 15 430 FOR i=1 TO 15 440 READ b#: f#(1)=b# 450 NEXT 1 460 FOR i=1 TO 4 470 READ b\$,c\$: a\$(i)=b\$:r\$(i)=c\$: LET n=n+1 480 NEXT i 500 CLS 500 CLS 510 PRINT " Expert System for Computer Selection" 520 PRINT: PRINT: PRINT " Select:": PRINT 530 PRINT " 1. Use the system" 540 PRINT " 2. Expand knowledge base" 550 PRINT " 3. Stop" 560 PRINT " ":: INPUT d# 570 IF df="1" THEN GO TO 610: PRINT: GO TO 510 580 IF df="2" THEN GO TO 750: PRINT: GO TO 510 580 IF df="2" THEN GO TO 750: PRINT: GO TO 510 590 IF d#="3" THEN GO TO 1000 600 GO TO 550 600 G0 T0 550 610 REMark Use the expert system 620 G0 SUB 2000: PRINT: GD SUB 2120 630 IF p>0 THEN FRINT "Perfect Match found, the answer is:": PRINT a\$(p): PRINT : GD TO 510 640 LET t=0: LET high=0 650 FOR i=1 TO n 660 LET max=0 670 FOR j=1 TO 15 680 IF t\$(j]="1" AND r\$(i,j)="1" THEN LET max=max+1 690 NEXT j 700 IF max=high THEN LET high=max: t=1 700 IF max >high THEN LET high=max:: t=i 710 NEXT i 720 IF t=0 THEN PRINT "No match found": PRINT: 60 TO 510 730 PRINT "Best match is ";a#(t): PRINT: 60 TO 510 740 1 750 REMark Teach the system new facts 760 PRINT: PRINT: IF n>49 THEN PRINT "Knowledge base full": PRINT: 60 TO 510

770 INPUT "Enter computer name ":n# 780 IF n#="" THEN GO TO 770 790 LET p=0: LET 1= LEN(n#): IF 1>14 THEN PRINT "Name too long!": GO TO 770

1000 FOR 1=1 TO n 810 LET k\$=a\$(1): LET k\$=k\$(1 TO 1) 820 IF k\$=n\$ THEN LET p=1 830 NEXT i BIO NEXT : BAO PRINT: IF p>O THEN PRINT "That name already exists": PRINT: GO TO 510 BIO PRINT "For ":n#: GO SUB 2000 BIO GO SUB 2120 800 60 508 2120 870 PRINT : IF p>0 THEN PRINT "That profile already exists as:": PRINT a\$(p): PRINT: GO TO 510 880 LET n=n+1 890 LET n=t\$: LET a\$(n)=n\$ 900 PRINT "New item stored": PRINT 910 GO TO 510 920 ; 920 i 1000 REMark Save Knowledge Base 1010 PRINT 1020 PRINT "Do you want to save the knowledge base?" 1030 INPUT "(y or n) ";k\$ 1040 IF k\$="n" OR k\$="N" THEN STOP 1050 IF NOT (k\$="y" OR k\$="Y") THEN GO TD 1030 1060 REMark QL SAVE DATA routine 1070 DELETE mdv2_expert_base 1080 OPEN_NEW #4, mdv2_expert_base 1080 OPEN_NEW #4, mdv2_expert_base 1080 OPEN_NEW #4, ndv2_expert_base 1090 FRINT #4, f\$(1) 1100 FOR i=1 TO 15 1110 PRINT #4,4\$(1) 1120 END FOR i 1130 FOR i=1 TO n 1140 PRINT #4,4\$(i): PRINT #4,r\$(i) 1150 END FOR i 1160 CLOSE #4 920 1 1160 CLOSE #4 1170 STOP 1180 1190 REMark Spectrum SAVE routine 1200 SAVE "Expert1": GD TO 500 1210 : 1220 REMark DL LOAD procedure 1220 NEMARY OL LOND procedure 1230 DEFine PROCedure LD 1240 DIM #\$(15,32),a\$(50,14),r\$(50,15) 1250 OPEN_IN #4, mdv2_expert_base 1260 INPUT #4,n 1270 FOR i=1 TO 15 1280 INPUT #4,d\$ 1290 #\$(1)=d\$ f#(i)=d# 1290 1290 f#(1)=d# 1300 END FOR i 1310 FOR i=1 TO n 1320 INPUT #4,c#,d# 1330 a#(1)=c#: r#(1)=d# 1340 END FOR 1 1350 CLOSE #4 1360 60 TD 500 1370 END DEFine LD 2000 REMark Interrogate 2010 LET t#="" 2010 LET t#="" 2020 PRINT : PRINT "Reply 'y' or 'n' to each question ": 2030 FOR 1=1 TO 15 2030 FOR 1=1 TO 15 2040 PRINT #\$(1);" "; 2050 INFUT &\$ 2060 IF k\$="Y" OR k\$="Y" THEN LET t\$=t\$&"1"; GO TO 2090 2070 IF k\$="n" OR k\$="N" THEN LET t\$=t\$&"0"; GO TO 2090 2080 GO TO 2050 2090 NEXT 1 2100 RETurn 2110 : 2120 REMark Find a match 2130 LET p=0 2140 FOR i=1 TO n 2150 IF t#=r#(i) THEN LET p=1 2160 NEXT 1 2170 RETURN

27

ZX Computing Monthly · April 1987

expert system to do a bit more work for itself. The program for this example is in fig.4. It again uses the parallel decision approach, but this time, it tries to develop the rule base for itself. You'll find it's very inefficient, but the program coding will give you an idea how the expert system will automatically adjust its rules — well, almost automatically; it still needs a little help from us!

To keep things fairly simple, there are just five answers in this self-learning program, with seven features. Line 180 dimensions several arrays. As before, f\$ and a\$ contain the names of the features and answers, respectively. The rules are now in numeric arrays; array 'r' contains the rules stored in the program (the reason for this will become apparent in a moment), while the array 's' is the rule base which the computer will create by self-learning. Numeric array is used in decision making; it keeps the score of each possible answer when comparing entered features against the rule base.

When you RUN the program, you again get a Menu with three options. Option 1 just tests the self-learning rule base for you. It will go through each answer in turn, and enter the stored features from the correct rule array (r), then gets the computer to make a decision based on those features using the rule array it is developing (s). When you first RUN the program, and select the test option, you'll note that the rule array will always select 'Spectrum 48K' — it still has a lot to learn!

You can start teaching the system to allow it to adjust the rule array either manually or automatically. Option '2' is the manual approach. You will be asked five times (before returning to the main menu) to think of one of the five answers, and provide the correct yes/no response to each of the seven features. The computer will make a guess; if the guess is right, then the rules are not changed, but if the guess is wrong, then the rules are altered, and the updated rules are displayed.

At this point, some explanation is required as to what is happening during adjustment of the self-learning rule array (s). That array is initially filled with zeros (line 410), that's why the answer was always the same on the very first test. When you enter the profile of any one computer system (lines 2000 to 2090) a string of ones and zeros is set up, representing your sequence of yes/no answers. In lines 2200 to 2300 every element in that string is compared with the corresponding rule (in array 's') for each possible answer. If a match is found, then the score (q) is incremented (line 2260), and the total for each possible answer stored in numeric array y'. The highest score indicates the best fit of the entered profile and the rule base, and this is how the answer is selected (line 2410).

If the computer's answer is wrong, then you tell it the correct answer (lines 2420 to 2560), and the self-learning rule array is adjusted. Each rule element in the correct answer is incremented if a 'yes' response was given to a particular feature (lines 2770 to 2790). For the answer given incorrecity (and other possible answers which scored the same as the incorrect answer), the rule element is decremented by one for each feature given 'yes' in the profile supplied by you (lines 2710 to 2760).

All that may seem rather complicated, but if you work through it a few times, I hope you will start to see the logic of what is going on. When the rule array is printed out on the screen, you'll get strings of numbers; these are not just restricted to zeros and ones; you'll get higher numbers, and negative numbers too.

Typing in features time and time again is rather boring, so there is an automatic feature entry to speed things up; option 3 from the main menu. It selects a possible answer at random (lines 2100 to 2170 - please note the different structures in line 2110 depending on which machine, Spectrum or QL, you are using), and feeds the yes/no answers automatically into string t\$. The computer will then select an answer, as before, using its developing rule array (s). As the computer now knows the correct answer (as it selected this itself!), it tells you if the answer is right or wrong, and updates the rule array if it is wrong.

Whether you use the manual or automatic profile entry procedure, you may be surprised by the number of times this expert system has to 'practise' to pass the test (option 1) and get the answer right every time for every item. In teaching an expert system, it is always much easier to be able to give the computer the correct rules to enter into its rule base. But self modification of the rules may well be necessary sometimes; for example, a manufacturer may change some of the features of one or more of his computers. Self learning may be the easiest way a user, not familiar with the inner workings of the system, can update the rule base to adjust to these changes.

So far, we have considered all our examples as capable of dealing with yes/no responses only. What happens if the user doesn't know the answer? And what happens if the response cannot be as simple as yes or no? The mathematics of our experts systems get a little more complex as we consider these items in the next part of this series.

Fig 4. Example of Rule Learning/Modification	1 370 FOR i=1 TO 5
100 REMark Simple Expert System	380 READ b\$1 LET a\$(i)=b\$
110 REMark Learning new rules	390 FOR 1=1 TO 7
	400 READ c1 LET r (1, j) =c
120 REMark by iteration	410 LET 5(1, 1)=0
130 REMark	420 NEXT 3
140 REMark David Nowotnik	430 NEXT 1
150 REMark February, 1987	440 :
160 REMark	450 CLS
170 REMark Initialise	460 PRINT " Expert System - Learning Rules"
180 DIM ##(7,30): DIM a#(5,14): DIM r(5,7): DIM s(5,7): DIM	470 PRINT: PRINT: PRINT " Select:": PRINT
y (5)	480 PRINT " 1. Test the knowledge base"
190 RESTORE	
200 REMark Features	490 PRINT " 2. Enter profiles "
210 DATA "128K of RAM"	500 PRINT " 3. Auto-learning"
220 DATA "Large selection of games"	510 PRINT " "I: INPUT d#
230 DATA "ZBO processor"	520 IF d#="1" THEN PRINT : 60 TO 560
240 DATA "Built-in cassette"	530 IF d#="2" THEN GD TD 640
250 DATA "Built-in RS232 port"	540 IF d#="3" THEN GD TO 760
260 DATA "Comes with business programs"	550 GO TO 510
270 DATA "Proper keyboard"	560 REMark Test the knowledge base
280 REMark Answers	570 FOR k=1 TO 5
290 DATA "Spectrum 48K",0,1,1,0,0,0,0	580 LET 1=k: 60 SUB 2120: 60 SUB 2200
300 DATA "Spectrum Plus",0,1,1,0,0,0,1	590 PRINT: PRINT "My answer is ";a#(high)
310 DATA "Spectrum 128",1,1,1,0,0,0,1	600 PRINT: PRINT " Press ENTER to continue"
320 DATA "Spectrum +2",1,1,1,1,0,0,1	610 INPUT d#
330 DATA "QL",1,0,0,0,1,1,1	620 NEXT k
340 FOR 1=1 TO 7	630 G0 T0 450
350 READ b#: LET ##(1)=b#	640 REMark Manual entry of Profiles
360 NEXT i	650 FOR h=1 TO 5

PROGRAMMING

660 CLS
 BBO
 CLS

 670
 60
 SUB
 2000

 680
 60
 SUB
 2200

 690
 60
 SUB
 2200

 700
 60
 SUB
 2400

 710
 60
 SUB
 3000
 720 PRINT: PRINT " Press ENTER to continue" 730 INPUT d# 740 NEXT b 750 GO TO 450 760 REMark Auto select profiles 770 FOR h=1 TO 5 780 CLS: PRINT "Auto Select Profiles": PRINT 790 GO SUB 2100 800 GO SUB 2200 810 GO SUB 2200 820 JE ok THEN EO TO B40 820 IF ok THEN GD TO 860 830 GD SUB 2600 840 GD SUB 2700 850 GD SUB 3000 860 PRINT: PRINT " Press ENTER to continue" 870 INPUT d\$ BBO NEXT h 890 60 TO 450 BYO 50 TO 450
2000 REMark Enter profiles
2010 LET t#="": PRINT "Enter y or n to each question": PRINT
2020 FOR 1=1 TO 7
2030 PRINT f\$(i);" ":
2040 INPUT d\$: IF d\$="" THEN 60 TO 2040
2050 IF d\$(1)="Y" OR d\$(1)="y" THEN LET t\$=t\$&"1": GO TO 2080
2060 IF d\$(1)="N" OR d\$(1)="n" THEN LET t\$=t\$&"0": GO TO 2080
2070 GD TO 2040
2080 NEXT i 2080 NEXT i 2090 RETurn 2090 RETurn 2100 REMark Auto select profile 2110 LET i= 1+RND(4) [LET i= 1+ INT (RND *5) on Spectrum] 2120 PRINT: PRINT a*(i): selected." 2130 LET sl=i: LET t#="0000000" 2140 FDR j=1 TD 7 2150 IF r(sl,j)="1" THEN LET t#(j)="1" 2160 NEXT J 2170 RETurn 2200 REMark Guess! 2210 LET tot=0: LET high=1 2210 LET tot=01 LET high=1 2220 FOR i=1 TO 5 2230 LET g=0 2240 FOR j=1 TO 7 2260 IF t\$(j)="1" THEN LET q=q+s(1,j) 2270 NEXT j 2270 NEXT j 2280 LET y(1)=q; IF q>tot THEN LET tot=q; LET high=1 2290 NEXT i 2300 RETurn

2400 REMark Manual Correct 2410 PRINT: PRINT "My answer is "iat(high) 2420 PRINT " Is that right? (y/n) "; 2430 INPUT d\$: IF d\$="" THEN GO TO 2430 2440 IF d\$(1)="Y" OR d\$(1)="y" THEN LET ok=1: RETurn 2450 IF d\$(1)="N" OR d\$(1)="n" THEN GO TO 2470 2460 GD TO 2430 2470 LET ok=0 2460 GD TD 2430 2470 LET ok=0 2480 PRINT : PRINT "Which one should it be? ": PRINT 2490 FDR i=1 TO 5 2500 PRINT i; ";a#(i) 2510 NEXT i 2520 PRINT :PRINT "Which one is it? (1-5) "; 2530 INPUT d#: IF d#="" THEN GO TD 2530 2540 IF d#(1)<"1" OR d#(1)>"5" THEN GO TD 2530 2550 LET rt= CODE(d#)=48 2550 LET rt= CODE(d#)-48 2560 RETurn 2500 RETURN 2600 REMark Auto correct 2610 PRINT: PRINT "My answer is ":a#(high): 2620 IF high<>s1 THEN 60 TO 2650 2630 LET ok=1: PRINT ". That's right" 2640 RETurn 2650 LET ok=0: FRINT ". That's wrong' 2660 PRINT "I'm updating the rules" 2670 LET rt=s1 2680 RETurn 2700 REMark Update rules 2710 FOR i=1 TO 5 2720 IF i=rt OR y(i)<tot THEN GO TO 2760 2730 FOR j=1 TO 7 2740 IF t\$(j)="1" THEN LET s(i,j)=s(i,j)=1 2760 NEXT 1 2760 NEXT 1 2770 FOR j=1 TO 7 2780 IF t\$(j)="1" THEN LET s(rt,j)=s(rt,j)+1 2790 NEXT j 2800 RETurn 3000 REMark Print New Rules 3010 FOR i=1 TD 5 3020 LET x#=a#(i)&" ": LET x\$=x\$(1 TO 14): PRINT :\$1 3030 FOR j=1 TO 7 3040 IF s(i,j)>=0 THEN PRINT " "; 3050 PRINT s(i,j);" "; 3070 NEXT 30B0 PRINT 3100 RETurn Please note in line 2110; the line as written is the QL version; for the Spectrum, substitute the command in brackets version: for the Spectrum, subst (and bold print) in the listing.

Beta Plus



Could you please print an occasional article on the Beta Plus Interface? Since Ray

Elder's excellent review (Dec/Jan, 85/86) I am sure many readers must have bought this system. However I haven't heard any more about this interface until your review of the Hisoft Compiler mentioned that the compiler would not work with the Beta Interface. Even mentioning utilities which can be converted to work with Beta would be helpful.

The people at Print 'N Plotter (01-403-3622) have been very helpful, and I found their Paint Plus art utility converted easily to work with the Beta Plus and is well worth doing

Great magazine, could be perfect! No threats, I'll keep on buying it. Cyril Heywood, London.

V

Some popular pieces of hardware, such as the Discovery

disc drive, give rise to their own user groups which are often the main source of information for interested users, but as far as we know there aren't any groups for the Beta system so there's not much being written about it. Maybe there's someone out there who runs such a group and would like to get in touch with us?

'81 no more

Having read about PC. Allen's request for ZX81 hardware, I thought I'd drop you a line about the "Pine Marten" newsletter. I've enought replies to send out the second issue of the newsletter - and PM will include an offer for a joystick interface adaptor. The adaptor will enable Spectrum joystick interfaces to be used on the ZX81. The newsletter is totally free to contributors (ie. almost anyone who writes in to it). There is now a charge of 40p for the newsletter for those who can't think of anything to say. Overseas readers may send two IR coupons.

Since last writing to you I have decided not to produce any more software for the ZX81; the HiRes utility may still be released, work on it has been given very low priority so I can't say when it might be finished. I've sold only around 20 copies of "War Web" to date and this doesn't justify the cost of the mailers (96 on the mailing list) or the advertising.

I will no longer be advertising ZX81 games, but I would like to reassure your readers that I will continue to supply the current range of games for the ZX81 and "Pine Marten" will continue as long as people write in.

Gary Rowland (Pooter Games), Dagenham, Essex.

Views on products old and new in this month's post bag

Hi, Beta!

I was very interested in the review of the HiSoft Compiler in the February 1987 issue which arrived today. I bought the programme to speed up the calculations in the Multiple Linear Regression program from University Software which I use.

I think some of the points I found may be of interest to your readers. I tried to compile only the calculation section as the manual said one could move in and out of BASIC, but this does not apply if the parts left in BASIC use variables from the compiled section.

The original program used variables in DIM statements. I had to decide on maxima for these to use numbers in the DIM statements.

The other point is not to use byte sving ersions for the compiling. By replacing PI byte savers and VAL"number" with actual numbers the compiled code used about 1.5K less on my printer version of the program. The compiler version uses more bytes than the BASIC one as noted by your anonymous reviewer but the speed increase is worth this. With the BASIC version result calculation could take up to fifteen minutes with ten independent variables - the compiled version takes 30 seconds.

I have found the option of a Microdrive backup very useful. J.F. Osborne,

Huntingdon, Cambs.

thedisciple




Your chance to win the most exciting Spectrum add-on to appear for a very long time

The Disciple is an immensely versatile multi-purpose interface that functions as a disk, printer, dual joystick and network

interface for all computers in the Spectrum range.

Cunningly designed to resemble the Interface 1, the Disciple uses the same raised connector leaving the Spectrum's input and output ports free to use. With features such as snapshot button allowing up to 16 snapshot files to be saved when working with double density, the Disciple has found favour among serious Spectrum users since its recent introduction.

We are offering two Disciples in this competition. All you have to do is select the right answers to the questions below and ring



Plec	ise ring	the a	Disciple Competition opropriate letter
1.	A	В	C
2.	A	В	C
3.	A	В	С
4.	A	В	С
Add	ress:		
	d your	entries	to Disciple Competition, ZX Computing, No

them on the entry coupon. Clues to the answers can be found in John Wase's Disciple review in last month's ZX and perhaps on this page. Or, to avoid educated guesswork perhaps Rockfort Products will send you a brochure if you ring them on the number to be found elsewhere in this issue.

The first two correct entries picked out of the hat will receive a Disciple.

The Questions

1. How many 48K commercial games could save on a double sided double density disc using the Disciple with an 80 track disk drive?

- a) 8. b) 12.
- c) 16.

2. Loading a file from disc with the Disciple is approximately: a) 20 times b) 40 times c) 60 times faster than loading the same file from tape.

3. To copy a screen from a commercial program to your printer with the Disciple, you simply:

a) Press Cap Shift and the

- snapshot button.
- b) Enter LPRINT.

c) Press P and Snapshot button.

4. Which statement is incorrect? a) The Disciple uses hook codes similar to Interface 1. b) To transfer most commercial programs from tape or microdrives to disc press the snapshot button.

c) The joystick ports are Kempston, Interface II and Protek.

The competition is open to all ZX readers except employees of Argus Specialist Publications, Chase Web, Rockfort Products, and Miles Gordon Technology. The editors decision is final and no correspondence can be entered into.

Send your entries to: Disciple Competition, ZX Computing Monthly, No 1 Golden Square, London W1R 3AB.

Please remember to put your address on your entry envelope. The closing date for entries is May 1st 1987.



A game of ups and downs from Quicksilva

> Elevator Action Quicksilva £8.95

les

d

tter a series of pretty unexciting titles it looks like Quicksilva are finally starting to show signs of life again. Their recent Glider Rider wasn't earthshattering but it did have some nice touches, and now Quicksilva have joined the rest of the industry by turning to coversions of successful arcade games.

I've never played the original coin-op version of Elevator Action so I don't know how faithful a conversion this is, but after a slow start it did turn out to be simple, if undemanding, fun.

The game is set inside a tall building where all the floors are interconnected, both horizontally and vertically, by numerous lifts and escalators. On each floor there are a number of doors, painted either red or yellow, and behind the red doors are secret papers that you have to collect before you can leave the building through the basement. You enter through the roof and head downwards, though you might find that you have to do a bit of shuttling up and down as you go after all the papers.

Unlike our own secret service chaps who go up to complete strangers in the street and offer them bags full of official secrets, the owners of these papers have sensibly arranged for them to be protected by armed guards who prowl each floor and come popping out of the locked, yellow doors at the least convenient moment. When you come face to face with the guards you can either run for the nearest lift, or, if there isn't one around you can kick or fire at them with your own gun. The trouble here is that the guards often manage to get off a few shots of their own before they bite the dust, but if your timing's up to it you can jump or duck out of the line of fire.


At the top of the building there's just the one lift, and no guards to avoid, but the further down you go the more complicated the interconnections become and


the more guards there are wandering around. Fortunately, once you're in a lift you can control its movements with the joystick, and this allows you to go straight to the areas with the red doors, rather than having to shoot your way through each floor individually.

For some reason, when you get to the exit at the bottom of the building, there are some weird colour clashes, but these don't affect the game itself and you then go on to the start of the next game.

It's not the fastest, most action packed arcade game I've ever come across but for some reason it does seem to be a bit addictive (possibly because it is so simple for once — it makes a change not to have to read a great wodge of instructions before getting into the game). It would be even beter if the layout of the building changed at the end of each section, instead of using the same building with more doors and guards – as it stands I think the game's life is probably limited by the number of times that you're prepared to go over the same ground. The game is also a bit overpriced at £8.95, but if you want your collection of arcade conversions to be complete then Elevator Action is worth a look.







RANDOM LANDSCAPE GRAPHICS

Alan Davis presents a technique for creating random adventure backgrounds

espite the arrival of the 128K Spectrum, many of us are still trundling along with our old 48K machines, and are generally fairly content I suspect. Speaking purely personally, and confining my remarks to the adventure game genre, I don't believe that the potential of 48K has been exhausted yet (or anywhere near it). But having said that, I must admit that there's one aspect of adventure programming where the limitations of 48K are very evident. I'm talking about graphics, of course. They gobble memory mercilessly, and any adventure writer is always on the look-out for programming methods which can help to selve this problem.

One possible solution is to use some method of "streamlining"

the production of at least part of each garphic illustration, perhaps by using a small number of subroutines to set up a limited number of backgrounds onto which different shapes can be superimposed. In this way you could arrange for each location in your adventure to have some sort of illustration - though there's a price to pay of course. Inevitably there'd be a certain sameness about them, even though they might differ in detail

One program which used something like this technique was the immensely successful "Valhalla", which has been given a new lease of life recently by being released as a budget game. Again, speaking purely for myself, I always felt that the game itself was slightly less interesting than cold rice pudding, but I must admit that I do find the illustrations highly atmospheric. So the method clearly can work, and yet oddly enough nothing quite like it seems to have been attempted since. Shall we have a go?

Background work

I don't propose to do more in this article than to tackle the job of drawing backgrounds, because this alone generated quite enough interesting little problems to keep us occupied for a month! At the outset, decided it would be a rather neat idea to let the Spectrum's random generator take over the creation of the picture, and began (as I so often do) by trying out a few simple ideas in BASIC. **Listing 1** will show you the sort of thing I was aiming for, and if you type it in and run it you'll get some idea of the effects that can be achieved even with these simple routines (It's ridiculously slow of course, but that doesn't matter for the moment). The screen shot which should be lurking somewhere about these pages shows an application of the same principles, extended to use the entire screen, and with some graphics for buildings superimposed to show how the ideas could be used in practice. As you'll see, this little

program uses the RND function to determine the operation of the various PLOT and DRAW routines, and it's capable of producing some rather effective mountains, rippled water, reeds, and so on. But what makes the system of potential interest to the adventure programmer is the fact that, as you know, the RND function doesn't actually produce random numbers at all; it produces pseudo-random numbers. This means that we get a strictly predetermined sequence, which repeats itself only after 65536 numbers have been generated. The starting point of the sequence is set by using RANDOMIZE n, and you'll see this used at line 1000. Every time you press a key in response to the "Next picture?" prompt, the value of n is increased so that the sequence begins next time from a different point and produces a different picture. The changes are most noticeable in the mountain profiles mainly because these are the most complex shapes (being the ones I spent the most time tinkering with).

I think you'll see now what I'm getting at. If we let n represent the "location number" in our adventure, and precede every call to the graphics subroutines by "RANDOMIZE n", we'll always get the same set of background graphics for the same location, yet the background for each location will be different. Of course you could go much further than I've done here. Other subroutines can be added (and called conditionally on the value of n). Just by changing the ink and paper the lake in the middle distance can be made to turn into a marsh, an ice sheet, a sandy desert, or whatever.

Speed trap

Unfortunately we still have the problem of speed - or rather, lack of it! Aha, you say. No problem. PLOT, DRAW, and RND can easily be coped with in machine code by making suitable calls to the ROM. Half an hour's work with an assembler, and we're home and dry. Well, don't let me stop you, but I'm afraid you'll find the exercise very disappointing. The chief snag (there always is one, isn't there?) is that the normal Spectrum RND routine is horrendously slow, and using it from machine code doesn't actually make much difference. We'd better think again.

Strictly speaking, we don't actually need all the possible permutations in the RND sequence for the job in hand. Nor do we need 65536 different pictures, come to that. Wouldn't 256 be enough? Well then, why don't we simply stash away in


Listina 1 1 DEF FN r(x)=INT (RND*x) 2 BORDER Ø: INK Ø: LET n=1: GO TO 1000 7 REM 8 REM **DRAW RECTANGLE AND FILL WITH BACKGROUND PAPER** 9 REM 10 CLS : PLOT 0.95: DRAW 128.0: DRAW 0.80: PRINT AT 1.17; "PICT URE NUMBER*: AT 3,24:n: AT 0,0: 15 PRINT PAPER 5,',',',' PAPER 1,',' PAPER 6,',',': RETURN 17 REM 18 REM **DRAW MOUNTAINS** 19 REM 20 INK 0: LET ht=FN r(24): LET mx=23: LET mn=0: LET p=FN r(2) 20 INK 0: LET ht=FN r(24): LET mx=23: LET mn=0: LET p=FN r(2) 25 FOR i=0 TO 127: PLOT i, 136: DRAW 0,7+ht 30 IF p THEN LET ht=ht+FN r(2): IF ht>=mx THEN LET p=0: LET ht=mx: LET mn=1+FN r(7): GO TO 50 40 IF NOT p THEN LET ht=ht-FN r(2): IF ht<=mn THEN LET p=1: LET ht=mn: LET mx=8+FN r(16) 50 NEXT 1: RETURN 77 REM 78 REM **DRAW LAKE** 79 REM 80 INK 7: FOR i=0 TO 49 90 LET x=FN r(125): LET y=128+FN r(8): PLOT x,y 100 DRAW FN r(4),0: NEXT 1: RETURN 137 REM 138 REM **DRAW REEDS** 139 REM 140 INK 4: FOR i=0 TO 127: LET mn=FN r(2): LET mx=1+FN r(7) 150 PLOT i,119+mn: DRAW 0,mx-mn: NEXT i: RETURN 177 REM 178 REM **DRAW ROUGH GROUND SPECKLE** 179 REM 180 INK 0: FOR 1=0 TO 49 190 LET x=FN r(128): LET y=104+FN r(8): PLOT x,y: NEXT 1: RETUR N 237 REM 238 REM **DRAW FOREGROUND GRASS** 239 REM INK 4: FOR 1=0 TO 127: PLOT 1,96: DRAW 0, FN r(8): NEXT 1 240 250 RETURN 997 REM 998 REM **MAIN LOOP FOR DRAWING COMPLETE PICTURE** 999 REM 1000 CLS : RANDOMIZE n: GO SUB 10: REN ** CLEAR RECTANGLE 1005 GO SUB 20: REM ** DRAW MOUNTAINS 1010 GO SUB 80: REM ** DRAW LAKE 1015 GO SUB 140: REM ** DRAW REEDS 1020 GO SUB 180: REM ** DRAW GROUND 1025 GO SUB 240: REM ** DRAW GRASS 1030 INK 0: PRINT #1:AT 1.9: FLASH 1: "NEXT PICTURE?" 1040 PAUSE 0: LET n=n+1: GO TO 1000

memory a table of 256 pseudorandom integers, and then extract our random numbers from the tables as and when they're needed? Let me explain in a little more

this: detail. First, we reserve 256 bytes

of memory (in fact I used addresses 64744 to 64999 inclusive) and fill each of those bytes with a random integer like FOR I = 64744 TO 64999: POKE

I, INT(RND * 255): NEXT I



Just one landscape effect achieved with this utility

Now imagine that we have a pointer which can be moved along the table. Whenever we want a random number we just collect the entry in the table indicated by the current position of the pointer and move the pointer along one notch ready for the next random number collection (When the pointer gets to the end of the table, we simply arrange for it to move back to the start again). This way we can get 256 different pictures according to the initial position of the pointer. Of course you'll rightly point out that during the drawing of one complete picture the pointer will cycle many times through the table, repeating itself every time. Indeed if will - but oddly enough it doesn't matter much in practice. A hint of regularity in things like the "grass" or "reeds" graphics will hardly be obtrusive anyway and with more complicated shapes like mountains the use of the random numbers by the graphic routines is complex enough to mask almost completely the underlying repetitions. The techniques wouldn't suit a statistician - but it'll do for us.

Translation

We're now in a postiton to attempt what we set out to do that is, to "translate" the slow bits of our original BASIC program into machine code. In order to do so we need 4 essential subroutines, and these are given in **Listing 2**. The first two are just the well-known methods of using the ROM routines for drawing a line and plotting a point. To get the equivalent of PLOT x,y we load the C register with "x", the B register with 'y", and then CALL PLOT. To get the equivalent of DRAW x,y we load the B and C registers similarly and then CALL DRAW.

The interesting stuff comes with the third routine (labelled RAND in Listing 2). I've annotated this in some detail so that all I need to do here is explain how it's used. It produces the equivalent of INT (RND*x) using a table of 256 random integers as we discussed above. The routine is entered with the A register holding the value of "x", and on return you'll find the A register holding INT (RND*x). In other words, it does much the same job as the defined function in Listing 1. You'll need to fill the table from BASIC yourself of course as I described earlier - but once you've done that the table can be saved along with the rest of the code as a single block. You control the starting point of the RAND sequence by POKEing 65057 (POINT) with the current location number in your adventure - this is effectively the "pointer" we were talking about before.

		13.1	Listing 2
+#1001	-		
#1501		SPECTRU	SSEMBLER M
Conver			OFT 1983,4
		reserv	
Pase	erro	ors: 00	
1433 1	000000	16110 050	
		*C-	PLOT, and "RND" routines
	30	*D+	ibor, and and fourthes
65000	40	DRAW	ORG 65000
	60	the second second	is the equivalent of DRAW C.B
65000 65001	70		EXX PUSH HL
65002	90		EXX
65003 65006	100		LD DE.#0101 CALL #24BA
65009	120		EXX
65010 65011	130		POP HL EXX
65012	150		RET
	160 170		
	180	This	a equivalent to PLOT C P
8933	200	PLOT	is equivalent to PLOT C,B EQU #22E5
	210		
	230	RAND	
	240	This Note	replaces contents of A register by INT(RND*A) that addresses 64744 to 64999 must contain
	260	; rand	om integers between 0 and 254 inclusive
65013 65016	270 280		LD (VALUE),A: Store A in (VALUE) LD HL.64744; Start of random number table
65019	290		LD DE, (POINT); Current value of pointer
65023 65025	300		LD D, Ø ADD HL, DE
65026	320		LD A,E
65027 65028	330 340		INC A LD (POINT), A: Store next value of pointer
65031	350		LD A.(HL); Pick up random integer (r)
65032 65035	360 370		CALL #2D28; Stack it LD A.255
65037	380		CALL #2D28; Put 255 on stack
65040 65041	390		RST 40: Calculator on DEFB 5: Divide to leave "RND" on stack
65042 65043	410		DEFB 56; Calculator off
65046	430		LD A.(VALUE) CALL #2D28; Put (VALUE) on stack
65049 65050	440		RST 40; Calculator on
65051	460		DEFB 4: Multiply (VALUE) by "RND" DEFB 39; Effectively INT(VALUE*"RND")
65052 65053	470		DEFB 56; Calculator off CALL #2DD5; Result to A register
65056	490		RET
65057 65058		POINT	DEFB Ø DEFB Ø
0.50.50	520	TALUE	
	530	BKGRND	
	550	: This	draws the picture frame, and then prints
65059	560 570	i hori	LD A.2
65061	580		CALL #1601; Select screen for printing
65064 65066	590 600		LD B,95 LD C,0
65068	610		CALL PLOT
65071 65073	620 630		LD B,0 LD C,128
65075	640		CALL DRAW
65078 65080	650 660		LD B,60 LD C,0
65082	670		CALL DRAW
65085 65087	680 690		LD A, 17 RST 16
65088	700		LD A, (PAP1)
65091 65092	710 720		RST 16 LD B.5; Five rows of paper (PAP1)
65094	730	LOOP 1	LD A,6
65096 65097	740		RST 16 LD A.13
65099 65100	760 770		RST 16 DJNZ LOOP1
65102	780		LD A, 17
65104 65105	790 800		RST 16 LD A. (PAP2)
65108	810		RST 16
65109	820		LD B.2: Two rows of paper (PAP2)
		_	

"

VIIILAC LLC

3

65130 65131 65133 65134 65136 65137 65138 65139 Pass	840 850 860 870 880 990 910 920 930 LOOP3 940 950 950 960 970 980	LD A,6 RST 16 LD A,13 RST 16 DJNZ LOOP3 RET DEFB 5: Cyan DEFB 1: Blue DEFB 6: Yellow	rows of paper (P	AP3)	The final subroutine is the one labelled BKGRND. This is completely self-contained, and just clears out a rectangle on the screen, filling it with suitably coloured strips of paper, and drawing a line around it. In fact it does mainly the same job as lines 10/15 in Listing 1. There are just two points to make here. First I've arranged for the picture to take up roughly one quarter of the screen, so as to leave plenty of space for text. Secondly, you'll probably want to fiddle with the paper colours at some stage, either from within a program or just to try out different effects – and you can do this by poking different values into 65137/8/9 before calling the routine. For
	Listin	13	65258 1570 65261 1580	LD (HT), A LD A, 7	65391 2270 CALL DRAW 65394 2280 LD A.(II)
	LISIII	yu	65263 1590	CALL RAND	65397 2290 INC A
*HISOF	T GENSSM2 AS		65266 1600 65268 1610	ADD A.1 LD (HN),A	65398 2300 CP 128 65400 2310 RET Z
Conver	ZX SPECTRUM ght (C) HISO		65271 1620	XOR A	65401 2320 LD (II),A
	ghts reserve		65272 1630 65275 1640	LD (PP),A RET	65404 2330 JP LOOP6 2340
Pare	errors: 00		65276 1650 SWAP2 65279 1660	LD (HT),A	2350 2360 GROUND
			65281 1670	CALL RAND	65407 2370 CALL INIT
	10 #C- 20 :Pictur	re components	65284 1680 65286 1690	ADD A.8 LD (MX),A	65410 2380 LOOP7 LD A, 128 65412 2390 CALL RAND
	30 #D+		65289 1700	LD A,1	65415 2400 LD C.A
65140	40	ORG 65140	65291 1710 65294 1720	LD (PP),A RET	65416 2410 LD A,8 65418 2420 PUSH BC
	1030 MNTNS		65295 1730 II	DEFB Ø	65419 2430 CALL RAND
65140 65143	1050	CALL INIT LD A.24	65296 1740 PP 65297 1750 HT	DEFB Ø DEFB Ø	65422 2440 POP BC 65423 2450 ADD A,104
65145	1060	CALL RAND	65298 1760 MX	DEFB Ø	65425 2460 LD B.A
65148 65151	1080	LD (HT),A LD A,23	65299 1770 MN 1780	DEFB Ø	65426 2470 CALL PLOT 65429 2480 LD A.(11)
65153	1090	LD (MX), A	1790		65432 2490 INC A
65157	1110	LD (MN),A	65300 1810	CALL INIT	65433 2500 CP 50 65435 2510 RET Z
65160	1120	LD A,2 CALL RAND	65303 1820 LOOP5	LD A, 125 CALL PAND	65436 2520 LD (II),A
65165	1140	LD (PP),A	65308 1840	LD C.A	2540 JF LOUF/
65168	1150 LOOP4	LD C.A	65309 1850 65311 1860	LD A.8 PUSH BC	2550 2560 CRASS
65172	1170	LD B.136	65312 1870	CALL RAND	65442 2570 CALL INIT
65177	1190	XOE A	65315 1880 65316 1890	ADD A.128	65445 2580 LOOP8 LD A.(II) 65448 2590 LD C.A
65178	1200	LD C.A	65318 1900	LD B.A	65449 2600 LD B,96
65182	1220	ADD A.7	65322 1920	LD A.4	65451 2610 CALL PLOT 65454 2620 LD A.8
65184	1230	LD B.A CALL DRAW	65324 1930	CALL RAND	65456 2630 CALL RAND
65188	1250	LD A. (PP)	65328 1950	LD B.Ø	65460 2650 LD C.0
65191 65193	1260	CP Ø JP NZ, UP	65330 1960	CALL DRAW	65462 2660 CALL DRAW
65196	1280	LD A.2	65336 1980	INC A	65468 2680 INC A
65201	1300	LD B.A	65337 1990 65339 2000	CP 50 RET Z	65469 2690 CP 128 65471 2700 PFT 7
65202	1310	LD A. (HT)	65340 2010	LD (II),A	65472 2710 LD (II),A
65205	1320	LD (HT),A	65343 2020 2030	JP LOOP5	65475 2720 JP LOOP8
65209	1340	LD B.A	2040		2740
65210	1350	CP B	2050 REEDS 65346 2060	CALL INIT	2750 INIT 2760 ;Transparent paper
65214	1370	CALL NC, SWAP2	65349 2070 LOOP6	LD A.2	65425 2460 LD B.A 65426 2470 CALL PLOT 65429 2480 LD A.(II) 65432 2490 INC A 65433 2500 CP 50 65435 2510 RET Z 65435 2510 RET Z 65435 2510 ID (II).A 65435 2530 JP LOOP7 2540 2550 CALL INIT 65445 2580 LOP8 LD A.(II) 65445 2580 LOP8 LD A.8 65445 2640 LD B.96 65451 2610 CALL PLOT 65452 2630 CALL PLOT 65454 2620 LD A.8 65455 2640 LD B.96 65455 2670 LD C.0 65465 2670 LD A.(II) 65465 2670 LD A.(II) 65471 2700 RET
65220	1390	INC A	65354 2090	LD (MN), A	2790 ;Set counter to zer
65221	1400	CP 128 RET Z	65357 2100	LD A.7 CALL PAND	65483 2800 XOR A
65224	1420	LD (II),A	65362 2120	ADD A.1	65487 2820 RET
65227 65230	1430 1440 UP	LD A.2	65364 2130 65367 2140	LD (HX),A	23696 2830 HASKT EQU 23696
65232	1450	CALL RAND	65370 2150	LD C.A	65000 2850 DRAW EQU 65000
65235	1470	LD A.(HT)	65371 2160 65374 2170	ADD A. (HN)	
65239	1480	ADD A.B	65376 2180	LD B.A	
65240	1500	LD A. (HX)	65380 2200	XOR A	
65246	1510	LD B.A	65381 2210	LD C.A	
65250	1530	CP B	65382 2220	LD A. (MN) LD B.A	65013 2860 RAND EQU 65013
65251	1540	CALL NC, SWAP1	65386 2240	LD A. (MX)	Pass 2 errors: 00
65254	1550	JP CONT	05000 0050	OUR F	

(A)

•

÷

example, if you want your picture to appear as though night had fallen you could POKE 65137,1. This would change the paper for the top 5 strips (the "sky") from cyan to blue. To turn the "lake" into a "marsh" you might POKE 65138,4 — and so on.

All that now remains to be done is to "translate" each of the separate graphics routines into its assembly language equivalent, and I've done this in Listing 3. Although this isn't annotated (if it was it would take up far more space than it's worth) I've stuck as closely as I can to the BASIC in Listing 1 so that you should be able to follow it without too much difficulty. In any case you'll almost certainly want to tinker with these, adding your own extra routines and possibly making the existing ones look more interesting on screen. If you want to run the whole thing just as it stands, then simply assemble Listing 3 at the end of Listing 2, leaving out the ORG 65140 instruction and the PLOT, DRAW, and RAND label definitions at the end.

Picture demo

Once you've assembled the code and saved it (and don't forget that RND table, whatever you do!), you'll need a little BASIC program to drive it. Listing 4 will do a demonstration job, cycling through the 256 pictures as you press a key. You'll find that production of the pictures is now quite fast enough for the system to be useful — and very considerably faster, in fact, than we'd have managed if we'd stuck with the RND routine normally used. The price of this improvement in speed is just the 256 bytes needed to store the random number table, which I think you'll agree is a very acceptable bargain.

As you'll see, the graphics routines themselves take up very little memory, and you can afford to add to these without

much anxiety. Of course these backgrounds won't do on their own, but arranging a few subroutines to print up the shapes of castles, huts, and the like, in blocks of character squares isn't difficult. I have a little designer program to deal with this, which stores the graphics for buildings in an alternative character set so that they can be printed up using RST 16. But that might be a job for some future article, and in the meantime you'll doubtless have your own ideas about ways of using the random backgrounds. Coulds yours be the first adventure to use

'RANDSCAPING", perhaps ...?

	Listing 4
	REM **BASIC DRIVER PROGRAM** REM
_	BORDER 0: CLEAR 64743: LOAD ""CODE 65000
100	REM ***SET UP RANDOM NUMBER TABLE**
5	REN
6	FOR 1=64744 TO 64999: POKE 1, INT (255*RND): NEXT 1
7	LET n=0: REM **INITIALISE COUNTER
8	REM **MAIN LOOP**
9	REM
10	LET n=n+1: POKE 65057,n: REM **UPDATE PICTURE COUNTER
15	INK Ø: CLS : RANDOMIZE USR 65059: REM **BACKGROUND PAPER
	PRINT AT 1,17: "PICTURE NUMBER" ; AT 3,24:n
30	INK Ø: RANDOMIZE USR 65140: REM **MOUNTAINS
-	INK 7: RANDOMIZE USR 65300: REM **LAKE
	INK 4: RANDOMIZE USR 65346: REM **REEDS
	INK 0: RANDOMIZE USR 65407: REM **GROUND SPECKLE
50	INK 4: RANDOMIZE USR 65442: REM **GRASS
	PRINT #1;AT 1,9; FLASH 1; "NEXT PICTURE?": PAUSE Ø
70	GO TO 10

ARE YOU A BUDDING PROGRAMMER?

X is always looking for top quality games and utilities for publication. If you have a top notch game or a useful utility for the Spectrum or QL why not send it to us for appraisal on cassette or microdrive complete with a listing if possible.

There is also our new feature Short Cuts to showcase your practical, novel or imaginative short routines with cash prizes for published listings. For longer programs we pay competitive rates, and if you have an idea for an article or series for ZX drop us a line or phone Bryan or Cliff on 01-437 0626 to talk it over.

SPORTS SIMULATION OFFER

Three games for the price of one from Argus Press Software

Sports simulation fans can pick up three games for the special prive of £9.95 in this ZX readers offer organised in conjuction with Argus Press Software.


The most recent release is **Peter Shilton's Handball Maradona** a football simulation with a difference as it puts you in the boots of the goalkeeper with the challenge of keeping a clean sheet in practice games and league matches at a variety of skill levels.

Nick Faldo's Open gives you the run of 900 screens and 18 holes as you play round a faithful simulation of the course at Royal St George's. The package comes complete with a fully illustrated guide to the course.

American Football is an animated grid-iron simulation for one or two players featuring all the elements of the real game – passing offense, running, defence and kicking to create a blend of on field action and strategy.

Now these games are available by mail order for just £9.95 including postage and packing. Do not send your cheques or postal orders to the ZX address but to the address on the coupon on this page. Make cheques and postal orders payable to **Argus Press Software.**

But if sports simulations don't appeal to you don't despair this is just the first in a series of special offers featuring Argus Press Software games and forthcoming offers will feature war, space and arcade games.



3 TRON

Argus Press Software Sports Offer

Please send me Handball Maradona, Nick Faldo's Golf and American Football.

Name:....

Address:....

I enclose a cheque/postal order for £9.95 including p&p payable to Argus Press Software.

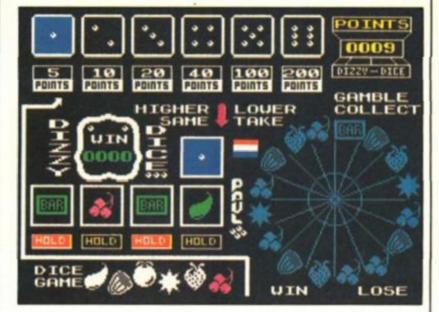
Send your remittance to: Argus Mail Order (ZX), Units 1&2, Conion Developments, Watery Lane, Darwen, Lancashire BB3 2ET.

DIZZY DICE Players \$1.99

Fruit machine simulations inevitably lack the excitement of the real thing. On the plus side you can't lose your shirt but on the other hand you're not going to walk away with your pockets bulging with loose change. Without the thrill of the gamble the simulation is ultimately - fruitless. That being said Dizzy Dice manages to be slightly better than most games of this kind so if you want a harmless imaginary flutter this might be worth a whirl especially at a budget price.

The presentation is bright and full of activity once the fruits are rolling. A touch of diversity is added to the usual game with the opportunity to gamble your winnings on a rou-lette wheel or on the throw of a dice (guessing whether it will be higher or lower than the

previous throw). Starting off with \$10 you must turn it into \$100 thus breaking the bank. You then move on to try breaking the bank at higher cash limits.



Dizzy Dice is about as good a game as you'll get in this unadventurous genre but purists will notice a glaring inaccur-acy. When they are about to run out of coins, the machine will suddenly turn benevolent and give you four fruits in a row and a hefty payout, just to keep you in the game.



to the mothercraft. That's about the extent of the gameplay -there's a little bit of everything but no highly addictive feature. Agent Orange is an interesting attempt to try an

try something a bit different but the idea of combining "life" with arcade action sounds a lot better than it plays in practice.



WIBSTARS A'n'F \$8.95

Somebody somewhere thought it would be a great idea to base a game on the trials and tribulations of a software distribution company. With such an inspired concept as a starting point this game was always going to face an uphill struggle to succeed. Nonetheless great games can spring out of lacklustre notions — unfortunately Wibstars isn't one of them.

Wibstars is three mini games tacked together. Firstly there's a very rudimentary game in which you must get your van under the right chute to receive the goods due for despatch. Secondly there's a brief arcade section, where your van is displayed from a birdseye view going along the road. In front is a van from a rival firm which jettisons debris into your path. All you have to do is avoid the junk thrown at you. The climax of the game is a platform and conveyor belt scene - manoeuvre your goods up the screen, avoid the hazards and you can finally get your goods to market. As a screen from a platform game it works reason-ably well but there's only one. Any platform game you could mention has far more screens of at least equal complexity.

Wibstars three games do not stand up either on their own or when thrown together in this order. A poor release which is below the standard of much budget software.

AGENT ORANGE A'n'F £8.95

This is the famous "life" program of multiplying cells trans-planted and grafted onto an arcade game. The result is a farmers in space foray with liberal doses of sowing, reaping

and zapping. The aim of the game is to establish plantations on alien planets. There are eight to conquer and the final planet

10

a forme for far former f

VESTEROCH

has vast supplies of weedkiller with which you can rid the galaxy of weeds. Apart from agriculture there's an element of trading - on returning to your home planet you can cash in your crops and buy a bigger ship. The main action however takes place on the uncultivated planets where you pilot your tiny ship out of the mother craft and set about seeding the surface. There are alien fighters to avoid and destroy and indigenous weeds that will choke your harvest. counteract these threats, harvest your crops and fly back

ġ,





GAME REVIEWS SPECTRUM



Released on yet another of Mastertronic's labels (Bulldog) Feud is a promising looking game that doesn't quite come up with the goods.

The plot has possibilities you play a wizard named Learic who is involved in a feud with his brother Leanoric, who also happens to be a wizard. Being wizards their feuding involves much turning of each other into frogs, blasting with firebalis and the like. But before the spell throwing you both have to collect the necessary herbs and ingredients to prepare the spells. Graphically the game is very slick. Learic is quite a large

ght to

Ind

strian

ing ays gle

ck-

ely

les

in

nc

veh. te is with

hh.

xdred

Ís

a

d

Graphically the game is very slick. Learic is quite a large figure, very well animated as he wanders around in his monk's habit, and on the whole the graphics compare well with quite a few full-price titles. The frouble is that the business of finding all those herbs and things goes on a bit too long, so that instead of getting down to the serious business of transmogrifying each other, you spend most of the time wandering around bits of forest and along dead-end pathways look ing for flashing flowers. Finding the herbs ought to be just the build-up to the big fight, but as it is it takes so long that the action gets slowed down and drawn out, making the game a lot less addictive than it could be.

Still, it is very nicely presented, and while it's not a budget classic it is a fairly respectable effort.

GOOD



An An Andrew Chesh Coold Coold

SCALEXTRIC Virgin/Leisure Genius \$9.95

Scalextric arrives on the Spectrum as a sophisticated construction set with almost limitless possibilities for designing your own tracks as well as 17 pre-set simulated Formula 1 circuits.

Constructing a circuit is simplicity itself with an icon driven system and there is the option to save the tracks you've built. Racing takes place on a split screen display where you have the option to race in two player mode or against a computer controlled car. There's also a plan view of the whole circuit which plots your position during a lap — a useful aid when trying to anticipate sharp bends.

This computer simulation offers plenty of variety as far as tracks are concerned but because every race is just a two car race the racing action can become stale very quickly. It may have been an idea to change the Scalextric formula and include a larger field of cars, weaving your way through back markers can be just as satisfying as winning.

satisfying as winning. One area of racing that has at last got some attention is crashing. In most simulations whatever happens in one player mode it's always your fault and you are eliminated, whereas in Scalextric the rule is that the car approaching from behind is always the loser, but if the difference in speed between the two colliding cars is less than 20 miles an hour there's no crash — the front car is just shunted along the track.

A good value package only lacking the competitive edge that comes from having a grid full of cars racing round the track.



so addictive that I particularly

wanted to.



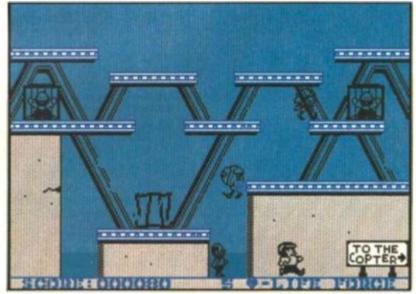
It's wild: It's wacky! It's, no it isn't, yes it is... It's a platform game.

Butch Hard Guy is, believe it or not, a spoof of the recent spate of Rambo, Commando, Cobra types of game — in other words it's just another combat game with a few funny names thrown in. Spoofs are meant to be funny, but in this case the hilarity begins and ends with the names of Butch himself and his opponent, the evil Dr. Tie Fu (that'll have 'em rolling in the aisles). Once you've recovered from the rib-splitting uproariousness of all that you've got nothing left to do but play the game.

Butch is an old war veteran whose task is to rescue a number of other vets who have been captured by Tie Fu and locked up in his castle in the south Pacific. The cages that they've been locked in are situated n platforms on each of the games 20 screens, and, as Butch, you have to leap from platform to platform, kicking the cage doors open and enabling the prisoners to escape to Butch's helicopter (see, I told you it was a platform game). Once all the prisoners have

Once all the prisoners have escaped from a screen you can then start on the next one, but there is of course a slight snag. Each screen is patrolled by Dr. Fu's robot guards, which are coated in a poison which kills on contact. Not only can these robots kill Butch, they can also recapture the prisoners which means that he'll have to go back and rescue them again unless he's very fast. You can defend yourself from the robots by either punching them, which just makes them sit still for a second or two, or kicking them, which can blow them up (but you'll have to get out of the way or be caught in the blast).

The movement of the robots isn't predictable, and I found that you could attempt to hit one of them and still end up



dying, which made the game a little irritating at times. The twenty screens are arranged in a fixed order and you'd have to be amazingly quick-fingered to get to the end (and the game won't accept Sinclair interfaces, so if you've got one, or a +2 then you'll have to use the keyboard), but the game wasn't SDECTDIIM GAME DEVIEWS



TERRA CRESTA

Another arcade conversion from Imagine, this time of a space shoot 'em up that reminds me a bit of Gargoyle's Lightforce. You control a spaceship flying over the scrolling surface of a planet guarded (stop me if you've heard this one before) by wave upon wave of aliens who will swoop out of the sky and try to blow you all over the place. Plus, at the same time as dodging and firing back at the aliens you've also got to destroy the weapons silos on the ground which are adding to the fun by lobbing bombs into the sky.

Needless to say, all this skyborne action keeps you very busy, but as you pick off the silos you are rewarded with additional weaponry that helps you blast your way through to the final stages of the game where you'll probably be trashed by a huge robot-ship.

huge robot-ship. It's all fairly standard shoot 'em up action, professionally presented but not exactly oozing with originality. For some reason (probably to keep the conversion as faithful as possible to the arcade original) the playing area occupies only the right-hand side of the screen, while the rest is occupied by the Terra Cresta logo and score



tables. As a result the graphics in the small playing area, though reasonably well drawn, are pretty small and require close attention to keep an eye on what's happening. I know it might mean a less faithful conversion, but it might have made a slightly better game if the programmers had used the whole of the screen for playing it — as it stands it looks a bit like you're only getting half a game since one half of the screen is virtually useless.

There are no major faults in Terra Cresta but without a bit more originality it's not likely to take over as anyone's favourite shoot 'em up.







When it comes to sports simulations, authenticity can be a drawback. This ten pin bowling game replicates the tedious features of the game while failing to exploit the excitement of the actual game. Tedious realistic features include a painfully

INICHOLAS

long wait while the machine at the end of the lane sweeps away knocked over pins. Authenticity could certainly have been sacrificed to avoid the pauses especially as even during the action this game is still in the slow lane.

Controls are keyboard only and there is no computer opponent so you've either got to be content on improving your own score over the three difficulty levels or strongarm some friends into joining in (up to eight players).

The skill factor comes in during the aiming and throwing of the ball, direction is selected with a cursor and speed and accuracy by testing your reactions on a moving bar diagram at the bottom left of the screen. This indicator also determines the amount of "hook" you put on the ball. A bad error of judgement means that the ball will generally spin into the gutter about a third of the way down the alley.

Mastering the refinements of the game takes some time but once you've accomplished that it becomes very much like top level darts, it's more of a surprise when you miss than when you hit the target. Even when you get a strike it's very low key — no flashing lights or whistles.

The animation, such as it is, is good and the graphics are fair and although it will suit those who are ten pin bowling fanatics the impulse buyer may find it repetitious and overpriced.



PECTRUM GAME REVIEWS

S

FIRST STEPS INTO

BY ALAN DAVIS

Last month I described what I hoped was a painless method of making the often traumatic transition from BASIC to machine code programming. If you've had a go at it, then I hope it proved successful for you — but I must confess that I'd feel a little guilty if we just left it at that. Those who are left scratching their heads and wondering "How do I get from here to 3D sprite graphics?" might, with some justification, feel somewhat dismayed! So here goes with a second instalment. The 3D sprite graphics are still a bit far off, but I hope we can get a few steps nearer without offending the purists too badly.

Screen routine

65376

What I want to do in this article is to build upon the ground that we cleared in the first one and introduce a few new concepts (but not too many). In so doing, we'll actually be able to write a rather useful little screen manipulating routine. The

	Listing 1
	REM *** BASIC "WASH" ROUTINE *** REM
	REM *** DRAW PATTERN ***
	REM
10	CLS : FOR i=1 TO 96
20	PLOT 127,87: DRAW 80*SIN (PI*1/48),80*COS (PI*1/48)
30	NEXT 1
37	REM
	REM *** PICK UP INK AND PAPER COLOURS ***
	REM
	PRINT #1:AT 0.0: "Paper colour? (0-7)"
	GO SUB 200: LET paper=VAL 1\$
	PRINT #1:AT 0,0:"Ink colour? (0-7)"
	GO SUB 200: LET ink=VAL is: IF ink=paper THEN GO TO 70
	REM
	REM *** NOW "WASH" THE SCREEN IN THE CHOSEN COLOURS ***
	REM
	FOR $i=0$ TO 767
	POKE 22528+1, ink+8*paper
	NEXT i
	BORDER paper
	GO TO 40
	REN ATT DION UP & PRUBBECC ATT
	REM *** PICK UP A KEYPRESS *** REM
	PAUSE 0: LET i\$=INKEY\$: IF i\$<"0" OR i\$>"7" THEN GO TO 20 PRINT #1:AT 0.0.,
	RETURN

			Listing 2	
Use of to "po	the int"	HL to	register pair an address.	
65368	10		ORG 65368	
65368	20		LD HL, 22528	
65371	30		LD A, (COLOUR)	
65374	40		LD (HL), A	
65375	50		RET	

Listing 3

DEFB 7

60 COLOUR

05000			000 05000
65368	10		ORG 65368
65368	20		LD A,Ø
65370	30		LD (COUNT), A
65373	40	LOOP	LD A, (COUNT)
65376	50		CP 255
65378	60		RET Z
65379	70		INC A
65380	80		LD (COUNT), A
65383	90		JP LOOP
65386	100	COUNT	DEFB Ø

programming won't be elegant, it won't be economical, and it'll give Toni Baker hysterics – but it'll be simple (very), and it will work pretty well. Just to whet your appetite, take a look at Listing 1 – or, better still, drag the old Spectrum out of its corner and spend a couple of minutes typing it in. When you RUN it, the program will draw a pattern on the screen and ask you to set the PAPER and INK values. If you respond in each case with a number between 0 and 7, the screen will be coloured in from top to bottom in the new PAPER and INK colours, leaving the original pattern completely intact. You've probably seen this sort of thing before - it's often called a "wash" routine, and it would be a useful addition to any graphics designing program since the Spectrum doesn't have an inbuilt BASIC command to do it. The trouble is that, as you may have noticed, it's very s-I-o-w!!

We don't have to look far to find the reason for this snail's pace. It lies in lines 80, 90 and 100, where the program loops all the way through the screen attributes area of memory, poking into each address the appropriate value for the current choice of INK and PAPER. Since there are 768 character squares to be coloured, it's not surprising that this takes a bit of time. Wouldn't it be nice if we could replace lines 80 to 100 with a AAAAA

<

C

C

CDECTDINA

ZIL

FIRST STEPS INTO

machine code routine to do the same job instantly? After all, the Spectrum's screen attributes area is just a section of memory like any other (it occupies the 768 bytes from address 22528 onwards), and as we know, shoving numbers around like this is something that the Z80 is very good at. So this is what we're going to attempt.

Registers

In the previous article we dealt with the Z80's registers only one at a time, but a single register can hold only numbers up to 255, and to write our "wash" routine we'll need to be able to handle numbers larger than this. Fortunately there's a simple solution. We can store larger numbers by using TWO registers, and the Z80 has a large set of instructions for handling pairs of registers for just this purpose. Two registers which are paired together are the H and L registers (other common pairings are D/E and B/C), and an instruction for loading the HL pair with a number takes the form:

LD HL,515

What's actually happening here? Well, the number 515 is in fact being split into two separate bytes. One of these - the "H"igh byte - stores multiples of 256, and the other - the "L"ow byte stores whatever remain. So in this case the H register stores the number 2 (2x256=512) and the L register stores 3 (i.e. 515-2x256). It's easy to discover the biggest number that can be stored in this way: if both registers contain 255, then we have 255+255x256=65535. However, we don't really need to cope with this in detail at present; it's enough just to appreciate that any number of 65535 can be loaded into the HL register pair.

We're now in a position to take a look at Listing 2, which is an assembly program for changing the attributes of the first character square on the screen (top left hand corner). We'll be storing the machine code in the user defined graphics area, and the ORG directive at line 10 tells the assembler to do this. Line 20 loads the number 22528 (which is the address for the start of the attributes area, remember) into the HL register pair, and line 30 loads the A register with the contents of the byte labelled COLOUR (see line 60, where the defined value of 7 corresponds to white INK and black PAPER). This much is fairly obvious - but now comes the clever bit, and a new Z80 instruction: LD (HL),A. This means "put the number held in the A register into the byte of memory whose address is held in the HL register pair." In our case, this results in the number 7 being stored in address 22528. Then, finally, line 50 returns us to BASIC

Now you might be thinking "but why don't we just use the instruction LD (22528),A instead of all this messing about with HL?". But don't worry about that for now - all will be revealed in due course. Meanwhile, you might like to try out this little routine for yourself. To do so, assemble the code and return to BASIC. NEW the Spectrum (which will still leave the machine code intact in the UDG area) and enter the command PRINT AT 0,0!'A" to get the letter "A" in the top left character square. Now type RANDOMIZE USR 65368, and abracadabra - the "A" will still be there, but in white INK on black PAPER. Try poking a different value (8xPAPER+INK) into 65376 (COLOUR), and do RANDOMIZE USR 65368 again. It really does work, doesn't it? So all we need now is to repeat the process 768 times to change the colours for the whole of the screen; in other words, we need a program loop.

Loops

Forget our present problem for the moment, and let's consider a simpler one. How can we make the Z80 simply count a specific number of cycles (say 256) and then "return to BASIC"? In other words, can we write the equivalent of something like:

FOR I=0 TO 255: NEXT I

Well yes we can. There are several ways of doing it, in fact and Listing 3 is one of them. There are better methods than this one, but this method perhaps sticks closer to the concepts we already know; actually, a better equivalent as a BASIC subroutine would be:

10 LET COUNT=0 20 IF COUNT-25=0 THEN RETURN 30 LET COUNT=COUNT+1 40 GOTO 20

What I've done in Listing 3 is to set up a single byte (COUNT) which will serve the same purpose as the counting variable in the little BASIC loop above. The program proper starts at line 20, by clearing out the contents of the A register, and line 30 then dumps the result (zero) into the address labelled

COUNT. This is just to make sure that the counting of the loops does actually start at zero. At line 40 we enter the loop itself and I've used the label LOOP to mark this point in the program; we'll see why in a moment. Here we put the current contents of the COUNT byte into the A register (zero on this first pass, of course), and line 50 then confronts us with another new instruction: CP 255. Think of this as meaning "ComPare the number in the A register with 255". Now obviously the Z80 can't actually "compare" two numbers in any intelligent sense, but it can do a simple subtraction of one from the other - and if the result of the subtraction is zero, then clearly the numbers are the same. So the outcome of the CP 255 instruction will be "remembered" by the Z80 as either ZERO or NOT ZERO. (Incidentally, this result is stored in a single bit of the F register called the "zero flag", but you don't really need to worry about that here). The contents of the A register are unchanged by all this.

I think you'll see that here we have the possibility of conditional actions. We can make the program perform one action in the event of a ZERO result, and another if we get NOT ZERO. Which brings us to line 60 and you can probably guess what "RET Z" means: "RETurn if the result is Zero". In other words, if the number held in the byte COUNT turns out to be equal to 255, the program will return to BASIC. On this first pass, of course, COUNT contains zero - it isn't equal to 255. So the program moves on to the next instruction, line 70. Here the A register is increased by 1 (we dealt with INC A last month), and then line 80 causes this new number to be deposited in COUNT. After the first pass, then, COUNT will no longer contain zero, but 1. Finally, at line 90, we encounter a "jump" instruction: JP LOOP. This tells the Z80 to go back to the instruction labelled "LOOP" and carry on from there. I think you can follow the rest yourself. The program will cycle round and round, increasing the contents of COUNT by one each time, until eventually it contains 255. When this happens, line 60 will cause a return to BASIC

This is the most complicated bit of programming we've attempted so far, and it's worth making sure that you understand just what's going on before proceeding further. If you get lost, refer back to the little 4-line

BASIC loop counter for help. The parallel between that and the assembler program is very close. Happy? Good – because

we're now very nearly home and dry. If we combine Listing 2 and Listing 3, with just a very slight (but crucial) addition, we have a routine (Listing 4) which will perform a "wash" over the first 256 character squares of the screen. Lines 20 to 40 set up the initial conditions (put first address of attributes area into HL, and zero the counter) and then the loop is entered. The A register picks up the "colour" (line 50) and transfers it to the address which HL points to (line 60) Then we check the counter (lines 70 to 90) increase it by one (line 100) and store the new count (line 110). Now comes the crucial addition I mentioned. It's a new instruction, but you'll know exactly what it means: INC HL (line 120). This increases the number held in HL by 1 – so that HL now "points" to the next address in the attributes file. Line 130 causes a jump back to the instruction labelled LOOP, and the whole process is repeated over and over again until 256 cycles have been completed, causing a return to BASIC at line 90.

Can you see now why we used the apparently roundabout routine in Listing 2? By storing the current attribute address in HL, we can simply "point" the routine to the next address by using the INC HL instruction repeatedly as we go round the loop.

Listing 4 will indeed work but of course it will only wash the top third of the screen. What about the other two thirds? No problem. All we need to do is to

use the routine three times in succession, with HL initially containing 22528 for the first run, 22784 (22528+256) for the second, and 23040 (22784+256) for the third and final run. But we don't need to type in the whole thing three times, because the Z80 allows us to use the equivalent of a BASIC subroutine using the CALL instruction. Listing 5 - which is, at last, our ultimate goal - shows how it can be done fairly painlessly. What I've done here is to take the whole of Listing 4 (with the initialisation of HL removed), and attach the label "WASH" to it - as you can see at line 90 of Listing 5. This now forms a subroutine which can be called using CALL WASH.

The main assembler program then becomes the sequence of instructions from lines 20 to 80, in which HL is given the appropriate initial value, and the subroutine WASH called three times before the return to BASIC is made at line 80. Just one further point may puzzle you here: why is it that previously the RET Z instruction has caused a return to BASIC, whereas now it no longer does? The short answer - which is all we have space for - is that in this case it was preceded by a CALL instruction, and the Z80 'remembers" where to carry on from after it returns from a subroutine. Incidentally, just as every BASIC subroutine must end with a RETURN sooner or later, so every machine code subroutine must somewhere terminate with a RET.

Run

Now let's make it all work. Assemble Listing 5, and if you

-			y-	
"Washi	ing"	the top	p third of the	
screen	1.			
65368	10		ORG 65368	
65368	20		LD HL,22528	
65371	30		LD A,Ø	
65373	40		LD A,0 LD (COUNT),A	
65376	50	LOOP	LD A. (COLOUR)	
65379	60		LD (HL),A	
65380	70		LD A, (COUNT)	
65383	80		CP 255	
65385	90		CP 255 RET Z	
65386	100		INC A	
65387	110		LD (COUNT), A	
65390	120		INC HL	
65391	130		JP LOOP	
			DEFB 7	
65395	150	COUNT	DEFB Ø	

lieting A

like, save the machine code bytes thus produced (SAVE "wash" CODE 65368,44). NEW the Spectrum (which leaves the machine code still intact in the UDG area), type in Listing 1 again — and just for fun, run it once more to remind yourself what life used to be like before you were a machine code wizard. Tedious, eh? Now BREAK, delete lines 80, 90, and 100, and add the following BASIC lines:

80 POKE 65410,ink+8 + paper 90 RANDOMIZE USR 65368

Now RUN the program. Wait for the pattern to be drawn; choose your paper colour; hold your breath ... then choose the ink ... Magic.

			List	ingo			
Comple	te s	creen	"wash".	1			
				65392	110	LOOP	LD A, (COLOUR)
65368	10		ORG 65368	65395	120		LD (HL),A
65368	20		LD HL,22528	65396	130		LD A, (COUNT)
65371	30		CALL WASH	65399	140		CP 255
65374	40		LD HL,22784	65401	150		RET Z
65377	50		CALL WASH	65402	160		INC A
65380	60		LD HL,23040	65403	170		LD (COUNT), A
65383	70		CALL WASH	65406	180		INC HL
65386	80		RET	65407	190		JP LOOP
65387	90	WASH	LD A,Ø	65410	200	COLOUR	DEFB 7
65389	100		LD (COUNT), A			COUNT	DEFB Ø

SPECTRUM PROGRAMMING

ZX Computing Monthly · April 1987

Activision's latest casts the hacker as hero.

DUR AGENTS HAVE BEEN ABLE TO PLACE 3 MOBILE REMOTE UNITS CHRU'S) WITHIN THE MILITARY COMPLEX. EACH MRU HAS BEEN EQUIPPED WITH A REMOTE OPTICAL AMALVZER CROAD FOR THE EXPRESS PURPOSE OF GATHERING INTELLIGENCE.

REMOVE A COPY OF THE DOCUMENT MARKED 'CLRSSIFIED' FROM THE VAULT AND DELIVER IT TO DUR AGENT WAITING AT THE EMTRANCE. PIECES OF THE VAULT'S COMBINATION ARE HIDDEN IN 4 FILING CABIMETS. THE ACCESS CODE TO DME OF THE CABIMETS IS 'RED 7'. CRETURNON

Hacker 2: The Doomsday Papers Activision £9.99

V V3

cassette labelled Actisource, an incomprehensible technical manual and no instructions would not seem the obvious beginnings for a great game. But to my great surprise, these ingredients make Hacker 2 one of the most sophisticated releases I have played for ages. It's American, of course.

In this game's prequel, you hacked your way through numerous obstacles to prove yourself one of the world's finest hackers, but your endeavours did not go unnoticed. Loading the Actisource tape, you log on to what seems a normal enough Micronet style service - until the menu is interrupted by a message from the CIAI As the leading expert on breaking security systems, they have a mission for you. The Russians have developed a simple but devastating plan to topple the US government (trust those scheming commies). The details are enclosed in a document – "The Doomsday Paper" (sort of thing the Ruskies would call such devious plans). Your task is to retrieve these papers from the military complex in Siberia (where else? As you may have guessed, I do not entirely approve of the typically paranoid American scenario). How can you do this, if you're sitting in front of a screen back home? Via the miracles of modern technology, that's how. Hidden within the base are three Mobile Remote Units (MRUs, droids at your disposal), and the Multi-Function-Switching Matrix (MFSM), which controls the MRUs.

The MFSM is linked by satellite to CIA's central computer, which is connected by modem to your computer. On your screen you see a mock-up of the MFSM.

O E O

SALE REAL

Security at the base is not so slack that MRUs can wander around undetected. Guards patrol the corridors, and there are thirty-eight security cameras scattered around. Two electronic monitors flick through these successively, checking that no unidentified objects are in the picture. With the MFSM, you can view what any of the 38 cameras see, what either monitor is registering, or a plan of the immediate area surrounding the MRU. The clever bit is, the MFSM also includes 38 video channels. If you synchronise correctly, you can bypass a camera with a recording of what it should be


seeing, and sneak your MRU in unnoticed. You have to check several things at once, so the MFSM has four screens.

HACKER 2

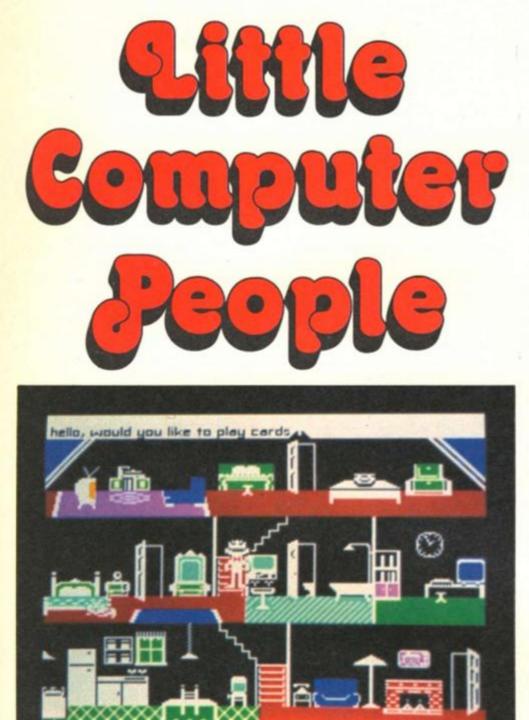
Sounds complicated? I've simplified it considerably! Hacker 2 is an extremely complex piece of software; it's difficult too, and challenging, though not especially intellectual. Quick thinking and intelligent mapping are required. What makes it so unusual is the incredible attention to detail. For example, you have to set the vertical hold on each of the TV screens. The video simulation is so authentic you even get noise bars when you fast forward. And the CIA manual is convincingly confusing (not that I've ever seen a CIA manual). Real efforts have been made with this game to create realism: something very rare with British software.

The few animated graphics are adequate rather than stunning (slightly chunky); otherwise Hacker 2 is perfectly executed. Patience is required, but it does pay off. Lastability is questionable, but I reckon this will provide value for money for most people. Activision's Spectrum conversions are usually lacklustre affairs (remember the lamentable Ghostbusters?), so congratulations are in order; at last they have created a winner!

ons are in order; at last they ave created a winner!







Little Computer People Activision £9.95 (128 only)

riginally sighted inside the Commodore 64 it now appears that the Little Computer People have started to crop up in other places as well, namely 128K versions of the Spectrum (apparently there's not enough room inside the 48K models – they may be Little Computer People, but they're not that little).

But what are these little beings (LCPs as they are sometimes called?). The first LCPs were observed by American programmer, David Crane, who had suspected the presence of tiny human beings within his computer for some time when he created what he called a 'house on a cassette'. Loading this cassette into the machine created a small home inside it, empty and just waiting for someone to come along and live inside.

When you load your own 'house' into your 128 or Plus Two you are first of all presented with a notepad into which you enter your name, the date, and time of day. This, and other information about your LCP is continually updated and carried over from session to session.

Once we had gotten our own Plus Two loaded up, we all found ourselves sitting in front of the Spectrum, staring at the empty house on the screen. After a couple of minutes a small head stuck its way around the front door, then an LCP entered to give the place the once over.

This was Drew, a cool looking LCP sporting sunglasses and bow tie, who proceeded to take up residence (accompanied by his Little Computer Dog). Once your LCP is in, you've got a choice: you can sit back and Now you can invite Little Computer People to take up residence in your 128.

do nothing and just watch him (yes, him, I've yet to hear of any sightings of LCP-esses which, by implication, gives rise to all sorts of interesting questions) wander around, or you can send messages or perform various actions via the keyboard.

Left to himself, Drew seemed perfectly happy to go about the house cooking, listening to his stereo, tinkering with his computer or even doing aerobics. You can sit and watch for ages and your LCP will get on with things on his own. Watching this is a bit like playing with worry beads ultimately pointless, but quite calming somehow.

However, like all intelligent beings, your LCP has certain needs which have to be met food and drink have to be supplied by you, via the keyboard, and when he gets a bit or lonely it's up to you to cheer him up as best you can (perhaps by playing cards or anagrams with him).

There are certain actions which you can always rely upon, such as giving him a new book or record to play, but there is enough scope within the program to allow you to experiment and discover how best to get on with your LCP just as you would do with any other person.

Remember though, that if you neglect your LCP he's likely to go green and take to his bead with a terminal cause of the sulks, so it's your responsibility to look after him.

Little Computer People is thoroughly ingenious and a genuine oddity. It's an entertainment of sorts, though it's not a game. In a way it can almost be described as the computer equivalent of background music, except that it offers you the opportunity to get involved with what's going on. It can't be recommended to a specific audience in the same way that an adventure or arcade game can be, but if you've got a 128 or Plus 2 why not say hello to a Little Computer Person sometime. Who knows, it could be the start of a beautiful friendship.



Amphibian daring in the dungeon as Hewson unveil a sprawling magical epic

> Ranarama Hewson £7.95

anarama follows the exploits of a rather luckless sorcerer's apprentice whose experiments with the polions have transformed him into a frog. The one advantage of his new found form is that he avoids being destroyed by an invasion of evil warlocks. As Mervyn you must try to wreak revenge on the warlocks and sieal their magic. One each of eight levels ther are 12 wizards to confront in combat. Once you've located a warlock and hopped in his path you are transferred to a sub game where battle commences. Adding sub games as an extra to the main action has become something of a Hewson trademark in such games as Paradroid, Quazatron and Firelord and here we are faced with an anagram game where you must rearrange the scrambled letters of "Ranarama" back to the original word. This is a reflex test that calls for a keen eye and good co-ordination with the joystick. On each successive level the time limit is lessened. The style of lettering can make it difficult to distinguish the letters at first but one quickly gets accustomed. If you are in any way dyslexic however this part of the game could present an insoluble puzzle.


If you succeed in sorting out the letters in time, the action reverts to the main screen where the warlock has disappeared to be replaced by hovering runes which you must collect quickly before they vanish. Amassing these runes is essential as they can be converted into magic powers. Inserted in the floors of chambers are hieroglyphs with a variety of functions — head for the "Glyph of Sorcery" and once activated you can scroll through the spells which are available to you with the runes you have. Some spells offer powers that won't come into effect until a later level. At you only have two lives it's best to concentrate on obtaining spells that will get you beyond your present level


Seeing the light

Each of the eight levels contains between 50 to 100 rooms and a very simple but effective system makes the usual meandering round a lot more enjoyable. At the start of each game you are placed randomly somewhere on a level — go through a door and the room you enter lights up. As you progress round, locate a "glyph of seeing" which will enable you to get a view of the entire level (but only those rooms you've been in will show up). On this map you may be able to locate hidden doors. In the dungeons themselves hidden doors can be found by taking advantage of a neat visual touch — figures peek their heads through the walls for a fraction of a second revealing where a door is placed. As you would expect the

As you would expect the dungeons are packed with various nasties like serpents, dwarf warriors and hideous insects which require different levels of firepower to be destroyed. These will all drain your energy but there is a floor glyph which can be activated to clear a room of creatures. This glyph is disposable so you can only use it once. Perhaps a greater problem, are the magical weapons like spinning swords and munching mouthes which make life especially difficult as they are impervious to attack. You can however destroy the generators that create them.

Even if you have managed to light up all the rooms on a level you may not have found all the wizards, defeating all twelve is essential to progress and as they pop up where they feel like it





'n

you will need to save some of your runes to purchase the spell that will reveal their location. Ranarama is a highly accomplished example of games programming with just the right degree of zapping and strategy. There are obvious comparisons with Gauntlet and other arcade adventures but Ranarama has a character all its own as well as having all the necessities — it's fast and furious with a vast area and most importantly it's very playable importantly it's very playable and once you've got your bearings, very addictive indeed.



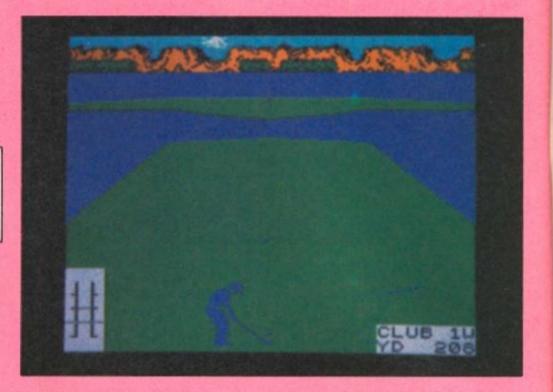



LEADER BOARD

The most authentic golf simulation the Spectrum has ever seen.

Leaderboard US Gold £9.95

Sports simulations have been in the doldrums recently so the arrival of Leaderboard (a charttopping Commodore game) on the Spectrum is cause for celebration especially as it's in a different league to any existing golf game.





authentic touch familiar to poor putters occurs when you putt too hard but on the right line and the ball hops over the rim of the hole.

Graphically, Leaderboard is excellent with 'fill-in' block colours and a smoothly animated playing figure. The perspective of the ball in flight as it swings through the air is most convincing and golf buffs will uncover a lot of small details that have been overlooked by previous golfing games - such as hitting the flag in the hole from an approach shot.

Leaderboard is an exceptionally good simulation which will be lapped up by anyone with an interest in golf and by those who enjoy a well put together game.

The ultimate accolade for a sporting simulation would be that it was preferable to playing the game itself and although Leaderboard can't quite manage that, it's a very close thing.

The list of options is undoubtedly impressive — there are four 18 hole courses to play on plus a practice driving range. Up to four players can take part in a round and there are three levels of difficulty, novice, amateur and professional (where subtle shifts in wind direction affect the flight of the ball). Each player has a choice of club (from an available 14) and can adjust the power, slice and hook in his shot by timing the drive against a moving bar display. The joy of the game is the high responsiveness to subtle changes in your play. Select the wrong club or apply too much slice and you pay dearly as your score threatens to expand off the scoreboard. On a lot of holes, water hazards dominate and if this was real life you'd be spending a fortune in lost balls. Pinpoint accuracy is essential all the way down to the hole. You are kept up to date with the exact distance to the hole, even down to the last few inches so that even a tap in can be a problem especially as most greens have a vicious slope. An

REVIEW GAME SPECTRUM

THE DISCOVE COLUMN

John Wase presents another selection of useful routines for Discovery owners.

Some months ago, a correspondent was asking about random access files and how to handle them. He thought that perhaps the best solution was to set up a relatively short file of key numbers to be used as an index to manipulate larger files. When I wrote back, I pointed out that this was a general disc filing problem rather than a Discovery problem, but that he was on the right track. Now here's a short program that illustrates the principle perfectly.

The Dreaded Telephone List!

Yes it is; once again I've got a telephone list. This is by Chris Oliver of Barton-under-Needwood, and took my eye because it illustrated beautifully random access filing. It was clear, it had clear accompanying noted and it came with a disc. So let's look at the program. Chris uses two random access files, a main record file holding names, addresses and numbers, and a file of key numbers, used as an index. The index number-keys must be filed as string arrays dimensioned so that, as in all random access files, each entry in a particular file is the same length as the others.

Is

Listing 1 This program creates and reserves space on the disc

for two files. Line 2 creates a random access file with a record length of four: that is three digits, plus one for the ENTER used as a separator and automatically inserted each time we print # to the file. This gives 999 of these records plus an extra two at the end which are used as slots for storing counters. Line 3 creates a further file of record lenght 63 (plus one for the separator): because -1 is stipulated for the file size, it uses one half of the space available on the disc, which is why the index file was created first. Next, the positions used for storing the counters are primed (lines 5-8). As Chris says, this is a good illustration of the method Discovery uses to write to a random access file. This part of the program is then no longer needed.

Listing 2

The first thing this program must do is fetch the current values of the counters before manipulating or adding further records, and this is done in lines 70-90 which illustrate clearly the method of reading from a random access file. And this now covers the basis of the program; the rest is merely manipulation.

As Chris says, there are one or two things mentioned only briefly in the Opus manual which are worth emphasizing. Firstly, you cannot get a stream to flow in two ways at once.



Since there are plenty of streams available, Chris finds it sensible to reserve some for writing to and others for reading from files. Chris also warns, too, of using **CLEAR**#: whilst useful on occasions for closing all streams, it does what it says. Thus, it clears out everything in all open streams, doing a Paul Daniels on the record you were trying to send to the file. So in routine "find", line 690, **CLEAR**# could be used, but in the "delete record" routine which moves key-numbers in the index file, each stream must be closed (line 760) to send the latest r\$ to the file.

The manual does not mention that if you **POINT** # **n;x** and "x" is not a valid number, you get the "nonsense in Basic" report. And unless you are a very fast reader, you will need to control the scrolling when printing the contents of a file to the screen. A simple variable is used in the "list-all" and "scroll" routines of the example program.

Improvements

The example program has been deliberately kept simple. Improvements could include use of subroutines for reading from or writing to random access files and use of an "inserting search" routine instead of the simple progressive search could speed things up. In addition, the crude "change record" routine could be replaced with an editing routine, and an "Add-More? option in the add item routine would be helpful. Use of machine code insert and find routines and/or the RAM disc (particularly the big 128K one) would also make things run faster. Finally, I had a glitch in the discs (which got an attack of perpetual motion) or something while the program was running: all innocent, I RAN it again. That loses the files; this could be avoided by having listing 1 as an autorunning subroutine

DISCOVERY

jumped over in later program repeats. Nevertheless, the program works, works satisfactorily and illustrates well random access files.

An Alternative

Chris writes that he has used machine code to reduce the six minutes of John Bennett's BASIC screen dump, but does not know how to pass non-characters to the printer without returning to a BASIC LPRINT statement. He would also like to know the addresses of the ports used and how to initialise them. Can anyone help him?

Several other readers' comments might also be of interest. For instance, David Calow of Worksop mentions that if he SAVEs a program to disc as follows:

SAVE * 1;"name??" LINE 10

and when he gets to the question marks, changes the ink to 7 and adds, instead, a couple of letters before changing the ink back to 0, then this protects the program. He says that you must have line 10 autorun or the computer won't accept it. If you try and load by typing in the visible name after a CAT, you merely get the "file not found" error. It also prevents accidental erasure, perhaps even more important. Oh, and if you suffer from amnesia, then just change paper to another colour before you CAT, and all is revealed.

RAM Chip

A query from a computer club concerned 5.25 inch drives. Is it possible to run two of these drives from a Discovery unit, and what is the RAM chip? The answr is that the RAM chip is pretty standard and not difficult to get; it is an IC 6116 chip, and yes, you can run two 5.25 inch drives if you so wish; don't forget to unplug the 3.5" original Discovery drive from the printed circuit board. Mr D. D. M. Cherry of Fort Gale, Umtata, Rep. of Transkei, asks similar questions and also asks about disc drive specifications. Almost any modern disc drive will do, but it needs to be Schugartcompatible and you need to add a power supply unit if it hasn't got one.

Errors

B. Domb of Wettingen, Switzerland, mentioned that he had read my comments about disc I/O errors in the December issue. He had had continual errors of this sort, and noticed that they often appeared through interference from other peripherals, for instance switching off a printer. He recommends that if you are

Listing 2 10 CLS : PRINT 'LOADING 'TELEPHONE DIRECTORY''' 20 DEF FN C\$(i\$)=CHR\$ (CODE i\$-(32*(CODE i\$)90)): REM Fool the computer into thinking that you are entering CAPITALS, whether you are or not. 30 DIM f\$(63): DIM r\$(3): REM for 1 to 999 records, up to 63 characters each. 40 LET retmen=380: LET find=600: LET insert=900: LET limit=999: LET duff=2100 50 GO SUB 10000: REM load message strings. 60 REM Fetch record-total and end-of-file values. "rectot" (stored at 1000 on the index file) = No. of valid records in index. 'filend" (stored at 1001 on index file) = No. of records on the file, includ of delated ones! "filend" (stored at 1001 on index file) - No. of the store of the stor ing (7Ø GO TO 210 99 REM 100 REM CONTROL LOOP 1@1 REM 200 REM ADD-ITEM ROUTINE 201 REM 201 REM 205 CLS : PRINT AT 5,2:x\$ 210 DIM f\$(63): INPUT "Enter Name : ":t\$""Phone No. ";n\$: REM : DIM folears f\$ for new input 212 LET lt=LEN t\$: LET ln=LEN n\$: IF lt<1 OR ln<1 THEN GO TO 210 214 IF lt>31 OR ln>21 THEN GO TO duff 216 IF CODE t\$(1)<65 OR CODE t\$(1)>122 OR n\$(1)=" THEN LET error=1: GO TO duf ff
218 FOR n=1 TO lt: LET f\$(n)=t\$(n): NEXT n
220 IF CODE n\$(1)<47 OR CODE n\$(1)>58 OR n\$(1)=" " THEN LET error=2: GO TO duff
225 CLS : PRINT s\$: REM Saving message.
230 FOR n=42 TO 41+LEN n\$: LET f\$(n)=n\$(n-41): NEXT n
240 LET f\$(33 TO 41)="Tel. No. "
250 LET q\$=f\$: LET q\$(lt+1 TO lt+1)="\$": LET q\$(ln+42 TO ln+42)="\$"
260 GO SUB insert
265 OPEN #5;"m";1;"directory"RND64: REM Using streams 4 & 6 for reading FROM
 files and odd numbered streams 5 & 7 for writing TO files.
270 FOINT #5;filend: FRINT #5;f\$
275 CLOSE #5
260 OFEN #7;"m";1;"index"RND4
285 POINT #7;10000: PRINT #7;STR\$ reotot: REM Update pointers
290 POINT #7;1001: PRINT #7;STR\$ filend: REM see Line 69
295 CLOSE #7: GO TO 110
290 REM 299 REM REM LIST-ALL ROUTINE 400 REM SEARCH ROUTINES 410 INPUT AT 22,0;AT 5,0;"Please type in name OR number"' that you are looking or ? "'';i\$ for ? 420 LET pntr=1: GO SUB find 440 LET pntr=pntr+1 450 IF pntr<rectot+1 THEN GO SUB find+25: GO TO 440 460 IF found=0 THEN CLS : PRINT k\$;a\$'' BRIGHT 1;i\$: REM kan't find message 470 PRINT ''e\$: REM end of search message. 480 GO TO retmen 499 REM 500 REM CHANGE-RECORD ROUTINE 500 REM 501 REM 505 LET d\$="Change": INFUT AT 22.0;AT 5.0;"Please type in name OR number"" that you wish to change ? "':1\$ 510 LET pntr=1: GO SUB find 515 IF found=0 THEN GO TO 535 517 PRINT AT 5.0; Do you wish to:-"'TAB 14:d\$;" this ?"'TAB 14: Look for simi iar ?"
520 LET w\$=FN o\$(INKEY\$)
525 IF v\$<>"C" AND w\$<>"D" AND w\$<>"L" THEN GO TO 520
530 IF v\$<>"L" THEN GO TO 720: REM ...so slip into the Delete routine!
532 LET found=0
535 LET potr=potr+1
550 IF a\$="another " THEN CLS : PRINT BRIGHT 1;1\$;a\$;i\$
555 IF potr>rectot THEN GO TO 460: REM end of search
560 GO SUB find+25
570 GO TO 515
599 REM
600 REM SUBroutine "find"
601 REM
600 CLS : LET offset=0: LET found=0
610 CLS : LET offset=0
610 CLS 601 REM 610 CLS : LET offset=0: LET found=0 615 PRINT BRIGHT 1;1;1; REM looking ...message 619 REM test char/num Input 620 IF i\$(1)<": THEN LET offset=41 625 OPEN #4;"m";1;"directory"RND64: OPEN #6;"m";1;"index"RND4 630 POINT #6;phtr: INPUT #6;r\$: POINT #4;VAL r\$ 635 INPUT #4;f\$ 640 FOR q=1 TO LEN i\$ 640 FOR q=1 TO LEN i\$ 645 IF FN c\$(f\$(q+offset))<>FN c\$(i\$(q)) THEN CLEAR #: RETURN 650 NEXT q 660 LET found=1: LET a\$="another "

DISCOVERY



plagued like he was, and sending your Discovery to Opus merely costs you postage but does not alleviate the problem, try switching on Discovery last.

often get rid of this error by FORMAIting an empty disc, but warns you to make sure that it is empty, because "destroy?" will

Figure 1. UDG Search and replace.

IO CLEAR USR "a"-61: LET a-USR "a"-60: PRINT "Code located at address "la"""Use by RANDOMI2E USR "Ia 20 FOR I=a TO a+55: READ as: 20 FOR I=a TO a+55: READ as:

A*, *53*, *5C*, *18*, *17*, *7E*, *FE*, 'OE*, *28*, *10*, *FE*, *0D*, *28*, * OD*, *FE*, *22*, *28*, *0F*, *23*, *A7 *, *ED*, *42*, *D0*, *09*, *16*, *EB* 110 DATA *23*, *23*, *23*, *23*, *2 3*, *18*, *F1*, *23*, *7E*, *FE*, *22* ,*28*, *EB*, *D6*, *90*, *38*, *F6*, * D6*, *15*, *30*, *F2*, *C6*, *56*, *77 *, *19*, *ED*

He also mentions that he can

not appear, and valuable information could be lost.

Alphacom problem

Sgt McMenzie of BFPO 42 says he has trouble with an Alphacom printer and Discovery, and asks if this is due to Discovery's port being non-standard. The answer is that the Alphacom is non-standard, some models more than others, but that they all contain their own comic way of interpreting the signals from the Spectrum and the Discovery interferes with this. So, you can't use both effectively together.

Figure 2.

1	REM AMSTRAD DMP 20001	graphic	dumper
10	REM first, load screen	for	dump
350	OPEN #3:"B"		
360	LET 1#=CHR# 27+"J"+CHR# 20		
370	INPUT "double strike? Y/N:":S#		
380	LET st=1+(s#="Y")+(S#="y")		
400	INPUT "width (1 to 7) "iw		
410	INPUT "height (1,2,4,8)"ih		
420	PDKE 23259,h		
430	FOKE 23250.W		
440	FOR #=175 TO 0 STEP -8/h		
450	LPRINT 1#+CHR# 13:		
460	FOR t=1 TO st		
470	LPRINT CHR\$ 27+"J"+CHR\$ 2+CHR\$	13:	
480	POKE 23261.4		
490	LPRINT CHR\$ 27+"2"+CHR\$ 0+CHR\$	wi I	
500	RANDOMIZE USR 60245		
510	NEXT 1		
520	NEXT 4		
530	STOP		
560	SAVE #11"dumper" LINE 9999		
570	SAVE *1; "dumperCODE *CODE &0245	.93	
580	STOP		
600	CLEAR 60244: LOAD #1: "dumperCOD	E "CODE	60245.9

LLISTing UDGs

An anonymous reader from New Milton, Hants, mentions that Discovery's printer port has an irritating habit, namely that of sending question marks instead of user-defined graphics: he points out that a program by our own Ray Elder (ZX, Apr/May 1984, p53), originally written for the old Kempston interface works equally well with Discovery. Here it is, again (Figure 1); it merely replacs all the user defined graphics with appropriate letters, A to U.

Dump to an Amstrad

Tim Andrews of Bromley has sent in a program to send a dump to an Amstrad DMP 2000, In the BASIC listing (Figure 2), line 360 sets up the line feed, and line 470 increments this by a small amount. Line 490 sets the printer for quadruple density graphics and also to prepare to print 256* w the number of graphic lines. The code is shown in Figure 3. Tim says that due to his relative inexperience, he only used the BC, HL and A registers; it could perhaps have been shorter otherwise. He also asks about peripherals, being scared to use his SPECDRUM in case everything blew up. It should be

nto

100

dex

elud

'x\$:

duf

duff

DM

ad.

ing

that.

simi

Figure 3. Assembly listing for screen dumps.

all right, particularly if one is using a 48K Spectrum, as the power supply is ample even for a 128 and most peripherals, provided that there is no clash, particularly over the NMI line which is not continued through the Opus port.

Auto-run select

And last, I shall break my rule of not publishing any more CAT routines, because this is one with a difference. You remember Mr. Nutting's program, Supercat, in last October's ZX Computing? Well, by using his "catc" CODE and modifying the BASIC, Alan Harper has made a loader so simple that even his child of five can use it. The BASIC, listed in Figure 4, is saved as "run" LINE 9999. When run, the program automatically lists all the BASIC programs on the disc and assigns a number to each: entering the number of the required program then loads it. Neat and effective.

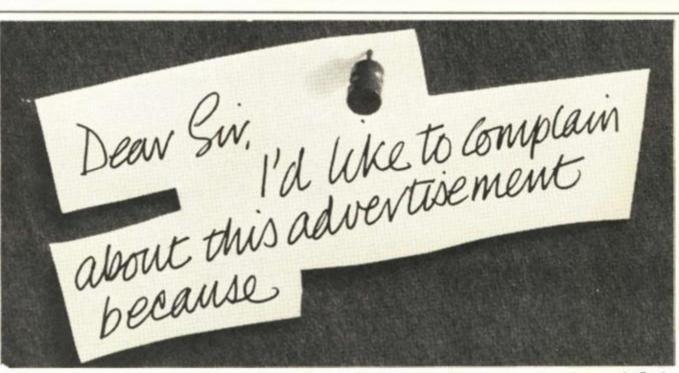
Tailpiece

Opus have clearly abandoned the Discovery, but we will continue to keep this column going as long as there is sufficient interest. Keep the programs coming. See you next month.

1 REM 2 REM AU	TO RUN SEL	FCT	170 I 1 LET		0 THEN	LET n#(n)
4. Auto-run	program.					
60290 07	RLCA		90239	C9	RET	and the second second
60289 7E	LD	A, (HL)	60334		JR	NZ.60250
60288 04	INC	9	60333	34	INC	(HL.)
60287 47	LD	B,A	60330	21DC5A	LD	HL,23260
60284 CDAA			60328		DJNZ	60322
60283 4E	LD	C, (HL)	60327	and the second s	POP	BC
60280 21DC		HL,23260	60326	D7	RST	016
60279 47	LD	B,A	60323	JADESA	LD	A. (23262)
60278 90	SUB	B	60322	C5	PUSH	BC
60277 7E	ED	A, (HL)	60321	46	LD	B. (HL)
60274 21DD		HL,23261	60318	21DASA	LD	HL,23258
60273 C5	PUSH	BC	60315	CD0116	CALL	05633
60272 41	L.D	B.C	60313	3E03	LD	A,003
60270 18F7		60263	60311	1008	DJNZ	60273
60268 CB08		8	60310	C1	POP	BC
60266 2804	JR	Z,60272	6030B	10FB	DJNZ	60302
60265 BB	CP	B	60307	F1	POP	AF
60263 CB09	RRC	C	60305	CBOE	RRC	(HL)
60261 OE10		C,016	60304	77	LD	(HL),A
60260 46	LD	B, (HL)	60303	86	ADD	A. (HL)
60257 21DE	SA LD	HL,23259	60302	F5	PUSH	AF
60255 3E01	LD	A,001	60299	21DE5A	LD	HL,23262
60253 3600	LD	(HL),000	60298	46	LD	B. (HL)
60250 21DE	5A LD	HL,23262	60295	21D85A	LD	HL,23259
60248 3600	LD	HL,23260 (HL),000	60293	E601	DJNZ	001

3 REM	220
4 REM BY ALAN HARPER	1+10:
5 REM	300
6 DIM n#(50,10)	FOR
	GHT 1
10 LET d=1: POKE 64990,d	T : P
20 RANDOMIZE-USR 64900	305
30 DEF FN a(x)=PEEK (x+a)+256*	310
PEEK (a+x+1)	ER 7:
40 CLS : PRINT AT 10,9;"PLEASE	
HAIT *	320 1
50 LET a=62016: LET 1=63800	330
55 LET n=1	331
80 LET e=FN a(4)	335
95 LET m#=**	340
100 IF e=65535 THEN GO TO 300	9000
110 FOR p=a+6 TO a+15: LET ms=m	9100
S+CHRS PEEK DI NEXT D	0
130 LET tmai LET ami: LET type=	9110
PEEK a	9998
	9999
140 IF m#(1 TO 3)="run" THEN GO	CODE
TO 220	*CODE
	Property.

_	
	170 IF type=0 THEN LET n\$(n)=m\$
	: LET n=n+1
	220 LET a=t: LET a=a+16: LET i=
	1+10: GO TO 60
	300 CLS : PRINT "DISC NAME =" ; :
	FOR a=62006 TO 62015: PRINT BR!
	GHT 1; CHR& PEEK a: NEXT a: PRIN
	T : PRINT : PRINT
	305 FOR q=1 TO n-1
	310 PRINT PAPER 1; INK 6:0: PAP
	ER 7; INK 0;*= *;n\$(q),
	320 NEXT q
	330 INPUT "RUN which one ? "10
	331 IF u)(n-1) THEN GO TO 330
	335 CLS
	340 LOAD *1;n*(u)
	9000 STOP
	9100 SAVE #11"Catc"CODE 64900.10
	0
	9110 SAVE *1; "run" LINE 9999
	9998 STOP
	9999 CLEAR 61999: PRINT "MACHINE
	CODE IS LOADING": LOAD #1:"cate "CODE : GO TO 1



Most advertisements are legal, decent, honest and truthful. A few are not, and, like you, we want them stopped.

If you would like to know more about how to make complaints, please send for our booklet: 'The Do's and Don'ts of Complaining.' It's free.

The Advertising Standards Authority. We're here to put it right.

ASA Ltd., Dept. Z. Brook House, Torrington Place, London WCIE 7HN. This space is donated in the interests of high standards of advertising.

IN-FLIGHT

Tony Hetherington takes a spin in four of the latest Spectrum flight simulators.

TOP GUN Ocean \$7.95

Games based on top films have often been top flops but this high flyer is set to reverse the trend and is soaring up the chart as a game in its own right.

chart as a game in its own right. You star in the game that pits you in a high speed aerial duel against either a human opponent or a series of computer opponents. The action takes place on a vertical split screen display with vector graphics representing the F14 Tomcat fighters. I found the vertical split screen displays worked exceptionally well and made the game a lot easier than the normal horizontal display (one player's screen on top of the other's), particularly for players hunched either side of the keyboard. You can of course use joysticks if you have them but single stick owners may opt for the keyboard to make the battles fair. If you're up against the computer you'll need all the help you can get.

Control of the F14s is a mixture of the standard climb, bank and dive controls with additional keys to control the throttle and change weapons while reading the instruments that report your speed, altitude, attitude (climbing or descending) and plot your opponents position on your radar. Luckily, these displays are easy to read even when travelling at speed as that's the way this game's played.


The contest begins as both fighters take-off from their respective carriers and head straight for each other. Thanks to the simple flight controls you can concentrate on the combat and decisions on whether to atfack with your machine guns or fire a sidewinder homing missile. A missile will wipe out your opponent in a single shot but you will have to keep him in your sights while your missile systems lock on. To add to your problems and also your chances of survival you can also fire a flare to distract enemy fire but since you can only select one system at a time you have to anticipate your opponent's actions almost before he knows them himself. Even the simple

machine guns can cause you problems as they can overheat and jam before you can score enough hits to destroy him.

The two player game is a simple head to head contest where both players have a stock of three planes. The last plane flying wins the contest.

Against the computer your three planes (or lives) must tackle a series of computer pilots that increase in skill. You don't score any points, just survive to fight the next level or group of three fighters. The first two levels are relatively easy as the enemy mainly attacks with it's machine guns and fall easy prey to your sidewinders but from then on it gets a lot harder as you face a succession of missile firing goes. To win you will really have to be Top Gun.






IN-FLIGHT

ACE OF ACES







"No British aircraft will ever bomb Berlin" was the claim of Luftwaffe chief Herman Goering. Now, thanks to US Gold, you can join the ranks of RAF Mosquito pilots that not only bombed Berlin but also trounced trains, pummelled planes, sank submarines and even scored victories against the dreaded V-1 buzz bombs.

Your game begins in the briefing room with your possible targets marked on the Squadron Leader's blackboard. You choose whichever ones you like, go on a practise mission or attempt the Ace of Aces grandslam and go for the lot. However before you can bomb submarines and trains while fighting Me109s, London bound bombers and V-1s you'll need to learn how to fly this highly versatile fighter bomber.

The mechanics of flying are similar to those experienced by Lancaster bomber pilots in the excellent Dambusters game and consists of a series of screens each with their own set of controls. The plane is steered from the pilot's screen that shows the view through the front of the aircraft as well as instruments to monitor the plane's height, speed and course and direction and height of any enemy "bandits". The Mosquito has two Rolls Royce engines that are controlled directly from the port and starboard engineer controls. These monitor the throttle and boost given to each engine and also contain a fire extinguisher in case the engines overheat. There are also flaps and landing gear controls that can be used in evasive tactics as they'll cause a sudden loss of speed although you don't need them to land or take-off as the computer does that for you.

On course

Selecting the navigator's screen

punches up the mission's tactical map that plots the relative positons of you, the target(s), any bad weather that can make flying even more hazardous and, of course, the dangerous Me109 fighters. Once you reach your target (on a bombing mission) it's all up to the skill, accuracy and timing of the bombardier. Opening the bomb doors will hopefully reveal the target that can be destroyed by your bombs. This screen is also used to dump empty fuel tanks to lighten the load and to switch the forward gunner (pilot screen) from cannon to rockets.

Naturally each mission is different and requires specialist tools, so you can customise your weapons load before you set off adding extra bombs, rockets or cannon ammunition and extra fuel tanks for longer flights.

To finish your training you should fly a few practise missions to tune up your timing as you bomb the train (taking care to hit only the carriages that don't contain POWs) and submarines before they dive to safety.


In the real bombing mission it is vital that you get everything right as you only get one chance. The ideal approach is at 100mph at anything under 1,000 feet but this might not be always possible if you've been damaged by Me109 attack.

After the raid get back to blighty in time for another mission. Your performance is based on a points system with high scores awarded for getting back as well as for targets hit and even bombs, fuel and rockets saved.

After a few successful sorties you'll be ready for a double mission, perhaps defending London against V-1 and bomber attacks until finally you go for the grandslam and become one of the Ace of Aces.







More high flying antics as man and machine are again driven to their limits, only this time it's a battle against the clock since you're competing in an airbourne decathlon - ten events that require supreme control of your BD5-J 200mph jet aircraft if you are to take the championship and enter the hall of fame. Before you write your name into the record books you'll have to learn how to fly.

crojer

This is undoubtedly the most difficult of this month's simulators to keep off the ground let alone trying to compete in the acrobatic events. This isn't made any easier when you consider that the instructions were written for the Commodore 64 with a brief and extremely vague errata sheet to explain the Spectrum keys! "Use joystick with Interface 2 or keys 6,7,8,9,0 for controlling plane" guarantees initial disaster flights as you sort out the controls, and it also rules out the most popular joystick interfaces.

The screen display is custom built for sport flying and contains a bank of instruments and a 3D view that also includes your aircraft as it swoops and banks around the circuit. A plan of the course which also doubles as a radar combines with a compass to keep you on course as you navigate your way around the hazards.

The first event is a relatively simple task to circle four pylons before returning to the landing/take-off strip. In the Slalom race things are a little trickler as you have to circle the same pylons but in a set order and in the correct direction.

FLP 00 ENGINE 050 EATHER 00.0 100 00 If flying is still more luck than your engine you lose points but

judgement then you should guit now and be grateful for the points you've already got because the next event involves cutting a 3" ribbon strung between two poles. To show that wasn't a fluke you have to cut more ribbons while flying upside down, then in the ribbon roll you must cut one ribbon, roll over and cut another without catching your wings on the ground. If that was too easy why not try the under ribbon low level race, the loop and cuban eight which contains everything you've risked so far and the insane spot landing in which you must deliberately stall your engine at 2000ft then land with pinpoint accuracy. If you turn on

if you don't you might lose your plane.

ACROJET

Luckily you're awarded points even if you don't finish the course so even beginners can compete with each other.

Up to now I've perfected my own events including the crashat-the-end-of-the-runway, the smash-into-the-pylon and freestyle-plummet. It'll take a lot more practise before I can take on Microprose's own Major Bill Stealey.



DEEP STRIKE Durell £9.95

World War I doglights were extremely hazardous with planes often shooting off their own propellers in the heat of the action. Add to that the unreliability of such flimsy aircraft and you realise the danger of the mission you've been sent on. Your mission is to fight off hordes of Red Barons, Black Barons and Blue Maxes to protect the bombers that fly in front of you.

This aerial convoy has its own problems in that you have to drop the bombs while trying not to shoot the bomber that spends most of the game in front of your gunsights!

The screen shows your view over the scrolling landscape and your controls that are dominated by two propellers which show the deteriorating condition of your plane and your bomber, and a pointer that keeps you on course.

The best results seem to be achieved if you fly so that you fire just below the bomber's undercarriage but be prepared to move out to intercept enemy fighters and gun down barrage balloons before they destroy your bomber. As each bomber is destroyed another takes its place until you either get a chance to bomb your main target (the enemy fuel dump) or you're left on your own to take out as many of their planes as you can before they get you.





MEMORY EXPANSION PROGRAM

Toni Baker shows how to squeeze some extra memory out of 16 and 48K Spectrums.

PROGRAM

11

nts

bt

e

10 CLEAR 32767 20 LET X=32768 30 FOR I=0 TO 14 40 LET C=0 50 FOR J=1 TO 6 60 READ A 70 POKE X.A 80 LET X=X+1 90 LET C=C+A 100 NEXT J 110 READ A 120 IF A<>C THEN PRINT "ERROR N LINE ": 10*I+160: STOP 130 NEXT I 140 RANDOMIZE USR 32786 150 STOP 160 DATA 22,0,0,17,7,16,62 170 DATA 3,65,80,82,73,76,379 180 DATA 32,70,79,79,76,32,368 190 DATA 62,2,205,1,22,1,293 200 DATA 7,0,17,0,128,205,357 210 DATA 60, 32, 6, 64, 197, 1, 360 220 DATA 11,0,17,7,128,205,368 230 DATA 60,32,193,16,243,17,56 240 DATA 3,7,205,84,31,210,540 250 DATA 123,27,118,118,20,203, 09 260 DATA 154,28,203,155,213,122 875 270 DATA 205,155,34,230,248,179 1051 280 DATA 33,0,88,17,1,88,227 290 DATA 1,255,2,119,237,176,79 300 DATA 209,24,219,0,0,0,452

nce upon a time, when I was a lot younger than I am now, I was privileged enough to own a calculator. It wasn't anything flash, you understand, because calculators had only just come onto the market — but it was good enough for me at the time. It did add and subtract, multiply and divide. All very simple stuff, I grant you, but fun at the time.

A friend of mine also had a calculator. This was a more expensive version. It was made by the same company, but was the next one up in the range. It had an extra column of buttons on the right, and was coloured black instead of white. The extra buttons were things like M+, M-, MR and so on - all memory functions, allowing you to store and recall numbers and so on. Then, one day, while we were playing a casual game of throwingcalculators-around-the-room (as children do), the case of my prized calculator came apart, revealing a panel of little rubber buttons on one half. and a grid of wires on the other half. It became immediately apparent to me that pushing down one of the rubber buttons would make contact between a vertical wire and a horizontal wire, and hence register the key depression. It was then that I noticed an inconsistency there were more vertical wires than there were columns of keys, giving an extra six possible contacts.

Surprise surprise!

Imagine my surprise when, with the case still open, I pressed on the extra contacts to see what happened — only to find that they performed the M+, M-, MR (etc) functions of the more expensive version. It seemed that the internal hardware of the two calculators was identical, but they were put into two different external cases so that they could sell at two different prices for differing sections of the market. I suppose it must have been cheaper for them to do that than to produce two entirely different machines.

With that little anecdote in mind, we return to the present. Calculators have long gone out of fashion — today, computers are in thing. I began to wonder, however, whether what was true of calculators in the early days, might also be true of computers now. Could it be possible that inside the various different boxes there was basically one, and only one, type of Spectrum?

Literally speaking, of course, this cannot be true. The IN ports seem to give different results for different issues of Spectrum, but the central problem remains. It is not possible that the advanced features of the Spectrum 128 (extra memory, full screen editor, and so on) are, and have always been, available on the old 48K and 16K Spectrums?

It turns out that is in fact the case. Both 16K and 48K machines, have in fact already got 128K of RAM built in though accessing it has not been easy. On the Spectrum 128, outputting a byte to port 7FFD was sufficient to page in the extra memory. On the 48K and 16K machines this is not so.

It is possible, however, to devise a machine code program which will give genuine access to the extra

RAM and ROM memory. Such a program is included in this article. It is a BASIC program with the machine code held in DATA statements. The BASIC program - essentially a machine code loader, will POKE the machine code into memory and then, by means of a USR statement, run the machine code itself. The last item in each DATA statement is a checksum to ensure that the line has been typed in correctly. If the checksum does not match with the rest of the row then an error message is generated, indicating the line number at which the DATA was incorrect.

Once the program has been typed in, with each DATA statement error free, then the program may be RUN. There will be a short delay whilst the machine code is loaded into memory, and then the computer will, effectively, turn itself into a Spectrum 128, and will remain so until the power is switched off.

Reset

The effect of running this program is equivalent to pressing the RESET button on a normal Spectrum 128. The screen goes black with a white border for a few seconds before you are presented with the main 128 menu. A cyan bar outlines the first item on the menu, TAPE LOADER. Ignore this for the moment. Using the CURSOR DOWN function (CAPS-SHIFT/6 if you don't have a Spectrum+ with a separate CURSOR-DOWN key) move the cyan bar to the second item, 128 BASIC, and your machine is every bit as good as the 128 itself.

I would like to stress at this point that the program will convert a Spectrum to a Spectrum 128 by software means alone! This is important, because it means that the guarantee is not invalidated!

Of course the main problem with converting a Spectrum by this means, is that it doesn't supply an instruction book. It is not within the scope of this article to give detailed information on 128 BASIC, and furthermore, neither Sinclair nor Amstrad will provide an instruction book without supplying a computer as well. The only thing I can suggest is that you find a friend who's got a Spectrum 128, and borrow their instruction book. If you don't know anyone who owns a Spectrum 128 then it might be worth your while joining a local computer club. Most of the extra memory in a

Spectrum 128 is locked up in a software data-storage system called silicon disc, or RAMdisc. It is worthwhile getting hold of an instruction book, for the simple reason that without it you won't know how to access the extra memory in 128 BASIC.

M/C

How the machine code program works is surprisingly simple. As has been previously stated, an output to port 7FFD alone is not sufficient. The Spectrum contains two new registers, which to my knowledge have never been properly exploited. They are referred to as "Alternative Programming Registers", and it is the first of these (APR1 for short) which discriminates between the various different hardware models of the Spectrum. Access to the chip is by a complex sequence of OUT instructions. This sequence is performed automatically by all Spectrums whenever the machine is either switched on or reset, so that the machine knows what kind of Spectrum it's supposed to be.

I'll leave it to you now to actually load in the program and try it out. Good luck, and I'll see you again next month.

It's easy to complain about advertisements. But which ones?

Every week millions of advertisements appear in print, on posters or in the cinema.

Most of them comply with the rules contained in the British Code of Advertising Practice.

But some of them break the rules and warrant your complaints.

If you're not sure about which ones they are, however, drop us a line and we'll send you an abridged copy of the Advertising Code.

Then, if an advertisement bothers you, you'll be justified in bothering us.

The Advertising Standards Authority. If an advertisement is wrong, we're here to put it right. ASA Ltd, Dept 2 Brook House, Torrington Place, London WC1E 7HN

TIDYBINDERS SIMPLE, SMART AND TIDY £5.20 (including postage and packing) Build up you Which Video reference library and be sure of laying your hand quickly on your back issues of Which Video by filing them in a Tidybinder, designed to hold 12 issues and smartly blocked with the Which Video logo. ASP Readers Services, PO Box 35, Wolsey House, Wolsey Road, Hemel Hempstead, Herts HP24SS (0442-41221) Order Form ZX Computing Please supply binder(s) for year(s) I enclose £ (please make cheque payable to ASP Ltd) Name Address Date. Please charge my Access/Barclaycard* Account No Delete as appropriat

p in a tem Mdisc. old of e it it cess MASIC

gly Jusly FFD en re

hd it

Int lip is OUT is y all

on e m m

1

nd h.

of the former bi-monthly issues are stricly limited. Infonet: 0442 48435

Back Issues

Subscriptions

All matters relating to subscriptions are handled by Infonet. If you want to subscribe at a special discount price (£3 off the usual annual sub price) refer to the subscriptions savings department at the end of this directory, but hurry as this offer ends on April 30th 1987.

Who to call if you want

repaired... the latest

peripheral... it's all in

telephone numbers a brief word

about the services which are

available through ZX. We try to

provide as full a service to our

readers as possible and to get

the most from us follow the

here.

guidelines that are outlined

Back issues are handled by a

company called Infonet, Times House, 179 The Marlowes, Hemel

Hempstead, Herts HP1 1BB. If you

have missed an issue, copies may still be available from Infonet, price £1.50+50p towards

postage and packing. Copies

are still available for all ZX Computing Monthlies but copies

your Spectrum

game... a new

contacts guide

Esefore we start talking

this indispensable

Photocopies

If you want to get hold of an article from a past ZX there is a photocopy service available, price £1.50 per article. Send requests to the Golden Square address marking your envelope clearly "Photocopy service". Cheques payable to ASP Limited.

Binders

ZX Binders are available, price £5.20 inc p&p from ASP Readers Services, PO Box 35, Wolsey House, Wolsey Road, Hemel Hempstead, Herts HP2 4SS, 0442 41221. Cheques payable to ASP Limited.

ZXCONTACTS DIRECTORY

OMPU

text boto **Inchnical** Graphics

REATE OUR OWN

PECWORD,

48/128 5

NISTER HITSI & TH

tos # Infil

WINIMA

-4 4.17

Initial Revisited

re Knights Win: Feathall Far Death or Glory:

Monster Hirs: Storplider: Allens

etist HiRevis

MENU

Advant

Listing problems, etc...

Although we attempt to be as accurate as possible mistakes do periodically occur. If you have a problem with a listing or an article please write to us rather than phoning. If a mistake has been spotted then we will send you a correction sheet, if not we'll do our best to help. If you wish to correspond with a contributor over a problem with an article, write c/o ZX Computing, marking your envelope clearly with the contributors name. In all cases please enclose a SAE and mark your envelope clearly with an indication of it's content, ie the title of the listing. It's simply easier to process that way and you will receive a reply sooner. We try to be prompt in responding to letters but please understand if you suffer a delay in receiving a reply.

Future services

In the near future we hope to launch a Software Service offering ZX readers the chance to purchase tapes of series that have appeared in ZX. This is still in planning stage but if there are listings or series from ZX that you would particularly like to buy in tape form drop us a line, we'd like to hear from you - it could help to decide the first few releases.

Bryan Ralph, Editor,

ZX Computing Monthly, No1 Golden Square, London W1R 3AB (01 437 0626).

REPAIRS

When your Spectrum decides to go on the blink who do you turn to? ZX focuses on professional repair companies.

I you're one of the people who got a Spectrum this Christmas then it's quite likely that you're still at the stage where you're totally infatuated with the thing. Well it's time I put a stop to that.

It's one of those inevitable facts of life that your home computer, like any other household gadget, may one day blow a gasket and leave you in the lurch just when you need it. That's why we've listed all those repair companies in this issue. But just what are the frailties that the Spectrum is heir to?

We spoke to some repair services and it seems that all sorts of things have happened to machines at one time or another, from the fairly common cup of coffee getting knocked over them, to a TV aerial getting struck by lightning and the shock going right through the Spectrum where it blew out every circuit in the machine.

Self-inflicted problems

However, acts of God apart, it does seem that a lot of what goes with Spectrums is, as one company told us, "mostly self-inflicted". There are certain problems, such as keys ceasing to function, that just crop up from time to time and they're plain bad luck, but there is one cardinal sin that you can and should always avoid. Never plug anything into, or remove anything from, the Spectrum's peripheral port while the power is switched on.

I know that sounds a bit obvious but everyone we spoke to agreed that 'misuse of the edge connector' is still the number one cause of dead Spectrums. Barry Clayton of Microfare in Bristol told us:

"There are some problems that are very Spectrum specific. They're caused mainly because the Spectrum was built down a low-cost specification. It's often things that could be avoided by having a fuse here or there, as



on the C64." As a result, the Spectrum doesn't have some of the safeguards that are built into more expensive computers and other types of electrical appliance, and there are no 'buffers' protecting the chips, which are the heart of any computer, from the raw electrical supply. On the other hand, as Barry Clayton added, "because it's a low-cost machine it's that much easier to repair, so it's a case of swings and roundabouts."

Another similar problem that can be avoided is when the alignment key on an interface talls out, causing a bad connection when the interface is plugged in (if you look at the Spectrum's edge connector you'll see a little notch cut out of

the left-hand side, this matches up with a little bar on any interface that is designed for use with the machine. This is the alignment key, a fairly cheap way of ensuring that the proper electrical connection is made when using any peripherals).

Having a go

Then there is what's known as "amateurs having a go." The Quantum repair service told us that quite a lot of things go wrong the moment people start to take the cover off the machine. "Don't touch it computer in complexity is 5/6 times more complex than a car engine and there's very few people who could take one apart."

DIRECTORY

Specialist

REPAIR Guide

Contact Nicola Baty on 01-437 0699




REPAIRS

Keyboard problems crop up from time to time, and the quality of the keyboard was always one of the things that Sinclair machines were criticsed for in the past. Instead of using 'proper' typewriter style keyboards, Sinclair opted for a cheaper, pressure sensitive membrane. The trouble with that was that if you constantly chose a particular key that got used more than the others (if, for example, you always chose the same key as the 'fire' key in arcade shoot 'em ups) then you could literally wear the membrane out. This led to the large market in add-on keyboards. When people getting their machines repaired decided that for a few pounds extra they might as well go the whole hog and buy themselves an entirely new board.

That about covers the problems to which the Spectrum is especially prone. Peripherals like the microdrive and Interface 1 are a different kettle of fish altogether, although some of you might be surprised to hear that repair services don't seem to have too much trouble with these, the general view being that they're OK "if treated properly."

So, despite the poor reputation that Sinclair machines had for reliability in their early days, the repair companies seem to agree with Sir Clive's own claims that much of the problem was due to the wear and tear inflicted on the machines by their owners ("butchered" was the word one company used), rather than poor quality control. The Spectrum may not have that many safeguards built into it, and any mass produced item will throw up faulty units from time to time, but as long as you don't blow it up yourself your Spectrum should stand you in good stead for years to come.



The edge connector: the most vulnerable part of your Spectrum

UK Repair Services	GATWICK COMPUTER	s 0293-26240	NORTH DEVON MICRO	O CENTRE 0271-44260
AB COMPUTERS AND ELECTRONICS 01-568-7149	GAZTEK COMPUTERS	0379-52327	VIC ODENS	01-403-1988
ACE SURE 0613-398266	H.S. COMPUTER SERVI	CES 0772-632686	VIDEO VAULT	061-236-0376
ACE SURE 0013-390200	I.T. WESTERN ELECTRO	NICS	ONE STEP BEYOND	0603-663796
BULLRING COMPUTERS 0746-266839	WEDIERIY EEEOIROI	0225-705017	PEAK	0429-233199
	MANCOMP LTD.	0612-241888	PROMPT	01-836-7166
G. BUNCE AND SON 0628-661696	M.C.E. SERVICES	0623-31202	QUANTUM	0203-24632
CAPITAL COMPUTER SERVICES 0222-461801	MICROCITY	0203-382049	R.A. ELECTRONICS	0502-66289
CHILTERN COMPUTER CENTRE	MICROFARE	0272-46575	SCREEN SCENE	0242-528979
0582-455684	MICROMEND	0733-241718	SPEAKEASY COMPUTE	RS0698-53609
COMPUTER HOSPITAL 0964-43354	MICRO POWER LTD.	0532-458800	SPECTRUM HOSPITAL	0602-751153
DIMENSION COMPUTERS	MICROSEN	0236-737110	TECHNIFORM SERVICE	S 0934-843460
0533-57479	MICRO SERV	0236-737110	THETFORD MICROS	0276-66266
FIRST BYTE 0332-365280	MICROTRIX	0204-398176	TV SERVICES OF CAM	BRIDGE 0223-311371
4MAT COMPUTING 0772-561952	MICROWORKSHOP	0612-054974	ZEDEM COMPUTERS	0234-213645

ZX Computing Monthly · April 1987

HARDWARE & PERIPHERALS

Where to find the right add-ons and

accessories.

n

ith ich Ð 0

he

ou

104

260

288

376

196

199

66

32

89

79

09

53

60

66

71

45

37

ADAPT ELECTRONICS 01-504-2840 Ordinary 48K versions of the Spectrum don't have an RGB output that allows you to plug it into a monitor, so if you want to use one you'll need Adapt's RGB interface.

ADVANCED MEMORY SYSTEMS 0925-413502

Makers of the AMX Mouse.

CHEETAH

0222-777337 Joysticks, interfaces, connectors, you name it, Cheetah make it. But they are best known for their range of musical add-ons such as the SpecDrum, Sound Sampler and their new MK5 Midi Keyboard.

CLASSIFIED PRODUCTS 0325-313131

Suppliers of all sorts of cables and extension leads.

DEAN ELECTRONICS 0344-885661 Probably the only suppliers of thermal paper for the Aphacom 32 printer.

KEMPSTON DATA 0908-690018 As well as producing just about every sort of interface that your Spectrum is ever likely to need, they also do a neat little mouse.


RAM ELECTRONICS 0252-850031 Ram started out by making joy-stick interfaces but they've recently branched out with the **impressive** RamWrite printer interface (with built-in wordprocessor) and the Music Machine Midi interface that doubles as a sound sampler and drum synth.

ROCKFORD PRODUCTS 01-203-0191

Newcomers to the Spectrum market with their Disciple unit which is a combination disc. joystick and networking interface.

ROMANTIC ROBOT 01-200-8870 Producers of the Multiface One unit and now the Mutiface 128.

SAGA SYSTEMS 04862-22978 Have the add-on keyboard market cornered with a whole range of keyboards at different prices. They also do a nice line in printers and wordprocessing equipment.



Sir Clive's new 288 portable

TECHNOLOGY RESEARCH 01-816-3547

TRANSFORM 01-658-6350 Transform don't actually produce anything themselves, but they are one of the best suppliers of printers, monitors, utilities and such like, and they are also one of the few places that can still supply microdrive cartridges.

TROJAN 0792-205491 Makers of one of the better Spectrum lightpens.

VIDEO VAULT 061-236-0376 General repairs company, who also supply the Sinclair's Spectrum+ upgrade kit and the old DK'tronics keyboard neither of which are generally available these days.

Where are they now?

AMSTRAD CONSUMER

ELECTRONICS 0277-228888 They changed the face of the Spectrum with the 128+2, will they change direction with the +3?

CAMBRIDGE COMPUTERS 0223-312216

Followers of Sir Clive will undoubtedly want this number now that he's re-emerged with the new 288 portable which will initially be available by mail order only.



The Spectrum 128+2

DIRECTOR

SOFTWARE

A directory of British software house contact numbers.

ACTIVISION 01-431-1101

The UK offshoot of a large American outfilt, so most of their stuff is conversions of C64 games such as Ballblazer, Hacker and their all-time biggy, Ghostbusters.

ADDICTIVE 0202-296404

ALLIGATA 0742-755796

ADVANCE SOFTWARE

0279-412441 New software house made impressive debut with Hardball

ARGUS PRESS SOFTWARE

0742-755796 Software conglomerate that makes a habit out of swallowing up smaller companies. Quicksilva, Lothlorien, Bug Byte and A 'n F are all members of the APS stable.

ARIOLASOFT

01-836-3411 0732-355962

BUBBLEBUS

01-858-0763

CASSETTE 48/19

115

CCS Strategy/Wargames aren't particularly big business in the UK market, but CCS have managed to specialise in them without going bust. Their latest release, Vulcan is reviewed elsewhere this issue.



SPECTRUM 48K - 128K

CODEMASTERS 0295-68426 Promising new budget label formed by ex Mastertronic programmers.

COMBAN

e paci

CSD

THE EDGE

ELITE

more to come.

FTL

CRL		01-985-2391
Emerged last		
good quality		
the Boggit an	Id Draci	ula.

0252-522200

R.R.P. 09.9

DOMARK 01-947-5626 Masters of the licencing deal, Domark have been responsible for such software classics as Friday The 13th, View To A Kill and the Christmas success, Trivial Pursuit.

DURELL	0823-54489

ELECTRIC DREAMS 0703-229694

01-831-1801

Another outfit that's fond of licencing deals, Electric Dreams tend to concentrate on film tieins (Back To The Future, Howard The Duck, etc), though only the recent Aliens really did justice to the original film.

0922-55852

021-5572981 The arcade label launched by Gargoyle Games who had previously concentrated on adventure games. There's only been one FTL release so far, the cracking Lightforce, but there's

ZX Computing Monthly · April 1987



GARGOYLE GAMES 0215-572981

GILSOFT

0446-732765 Gilsoft's entire reputation and business is based on the success of their adventure creating system, The Quill, which has spawned a whole mini-industry of budget adventures. The Quill's getting a bit old now, so watch out for the arrival of the new Professional Writing System.

0742-753423 **GREMLIN** The software house that Monty Mole built

0235-832939 HEWSON Andrew Hewson's outfit has built up a solid reputation based on good games. The latest is Steve Turner's Runarama.

HI SOFT 0525-718181 Latest product is the ZX Basic Compiler.

INCENTIVE 0734-591678 Makers of the Graphic Adventure Creator.

LEVEL 9 0734-595759 With no competition in sight, Level 9 are our top adventure company. Their Middle Earth and Silicon Dream trilogies are landmarks in the field. These days they're spreading their wings by doing link-ups with other companies, such as Knight Orc, due from Rainbird in April.

Endurance

SPECTRUM 4



MASTERTRONIC 01-377-6880 The UK's top budget software house, so successful in fact that they've just gone and bought out the once proud ...

MELBOURNE HOUSE	01-943-3911
MIKROGEN	0344-427317
MICROSPHERE	01-883-9411
MIRRORSOFT	01-377-4837
OCEAN	0619-803488

High output of coin op conversions and spin-offs. Notable games recently, Cobra and Great Escape.

Bored Joo

PALACE

01-278-0751 A subsidiary of the Palace Films/ Video outfit, Palace have tended to stick to a small number of good releases such as the Cauldron games and the recent Antiriad, though they may be expanding in the future.

PIRANHA

PSS

01-836-6633 An offshoot of the MacMillans publishing company. Best game to date is the quirky Trapdoor.

020-3667556

SOFTWARE PROJECTS

051-4289393 Since making Matthew Smith's fortune with Manic Miner and Jet Set Willy, they've had what is kindly referred to as a 'low profile,' though their Dragon Lair conversions show that there's life in them yet. TASMAN

0532-438301

Makers of multifarious Tas utilities such as Tas Copy, Tas Print, but most notably Tasword now in its third incarnation.

01-240-8838 TELECOMSOFT

Telecomsoft is the little bit of British Telecom that owns or markets Odin, Beyond, Firebird and Rainbird (who are con-veniently profiled in this issue).

021-3563388

Close runners to Ocean in the big league, U.S. Gold have got a variety of labels under their wing, including marketing deals with Vortex, Ultimate and Adventuresoft, as well as a seemingly endless store of U.S. software waiting to be converted onto the Spectrum.

VIRGIN

01-834-8341 The software arm of the Branson empire. Last year snapped up Leisure Genius and thereby the rights to titles such as Scrabble, Monopoly and Scalextric.

DIRECTORY

U.S. GOLD

SUBSCRIPTION SAVINGS FOR YOU!

Take advantage of these fantastic money saving subscription offers to these magazines. Hurry, this amazing offer is for a limited period only.

	UNITED KINGDOM			OVERSEAS (Accelerated surface post)			
	Normal Price	Sale Price	Please Tick	Normal Price	Sale Price	Please Tick	
A&B Computing	£21.80	£18.00		£26.00	£20.80		
Computer Gamer	£16.00	£13.00		£21.50	£17.20		
Your Commodore	£16.00	£13.00		£21.50	£17.20		
ZX Computing Monthly	£15.00	£12.00		£18.00	£14.40		
Citizens' Band	£16.90	£13.52		£22.00	£17.60		
Ham Radio Today	£17.30	£14.40		£21.00	£16.80		
Electronics Digest	£11.30	£ 8.30		£14.00	£11.20		
Electronics Today International	£18.10	£14.40		£22.50	£18.00		
Video Today	£16.90	£13.52		£21.00	£16.80		
Which Video?	£16.90	£13.52		£21.00	£16.80		
Photography	£16.00	£12.00		£21.50	£16.00		
Photoplay	£17.90	£14.32		£21.50	£17.20		
Clocks	£30.80	£24.64		£35.00	£28.00		
Woodworker	£16.90	£13.52		£21.00	£16.80		
Popular Crafts	£17.90	£14.32		£21.50	£17.20		
Winemaker & Brewer	£13.70	£10.96		£17.00	£13.60		
Aeromodeller	£25.10	£20.08		£29.00	£23.20		
Military Modelling	£16.90	£13.00		£21.00	£16.80		
Model Boats	£16.10	£13.00		£20.00	£16.00		
Radio Control Model Cars	£19.10	£14.00		£21.50	£17.20		
Model Engineer	£27.40	£22.00		£32.50	£26.00		
Radio Control Boat Modeller	£ 8.50	£ 7.50		£11.50	£ 9.20		
RCM&E	£15.80	£12.00		£20.00	£16.00		
Radio Control Scale Aircraft Quarterly	£ 8.70	£ 8.00		£11.50	£ 9.20		
Radio Modeller	£16.10	£13.00		£20.00	£16.00		
Sea Classic International	£10.30	£ 9.00		£12.50	£10.00		
Scale Models International	£18.00	£13.00		£20.00	£16.00		
Your Model Railway	£16.00	£12.00		£25.00	£10.00		
Contractional In the second second	and the second						

(Offer ends 30th April 1987)

Please commence my subscription(s) with the issue.
I enclose my cheque/postal order for £ made payable to Argus Specialist Publications Ltd.
or debit £ from my Access/Barclaycard No.
valid from to
Name
Address
Send this form with your remittance to: Subscriptions Savings Offer (S.O87)
INFONET LTD., Times House, 179 The Marlowes, Hemel Hempstead, Herts. HP1 1BB.

Brian Becket looks at the latest QL software.

X Microfairs continue to showcase new products although it seems as if there are less visitors each time. The only advantage to come out of this is the relative ease of walking around to see what's on offer without all the pushing and shoving through hordes of games nuts. There wasn't much new in the way of the QL either at the most recent Microfair, but any news is good news these days and it is impressive how new products keeping coming despite Amstrad having officially sealed the coffin.

Digital Precision worked all night and had the long-awaited **Turbo-charge**, son-of-Supercharge mega-compiler out on the day. Although my review copy arrived a day or so after the show, I am sadly unable to say much more about Turbo than I said last month as unfortunately I was sent the wrong size disc.

I did, however, get Digital's final benchmarks for Turbo and can pass them on as hot-off-thepresses news. According to Digital, average speed-up factors for compiled code are: (1) Integer benchmarks x84 for Turbo compared to x41 for Supercharge, (2) floating point benchmarks x11.7 for Turbo compared to x7.2 for Supercharge. Digital's estimates for its competitor QLiberator are x11.2 and x4.1 respectively. For a "Superbasic long program (Project Planner)", Digital's estimates are QLiberator x7, Supercharge x12 and Turbo-charge x45. For comparing compiler speeds, Digital takes QLiberator as x1 and puts Supercharge at x1.7 and Turbo at x2.3. Digital was over the moon about the results and up to the last minute - the programmers and designers didn't know how good a product they had developed. They expected Turbo to be as fast or faster then Supercharge but confessed to pure delight when the results came in. Turbo looks an excellent piece of software and the company deserves every success with it.

Making headlines

The Front Page is not just the title of a classic play and a good movie but also a package of QL software offering desk-top publishing for a mere £22.50. Produced by GAP Software, the Front Page is a no-frills program that is fully menu-driven and enables the user to produce text and graphic layouts freely and easily. It comes on one microdrive and works with an unexpanded QL but is designed to take advantage of disc, RAM discs, and so on if you have the facilities. The Front Page is designed to offer a reasonably powerful desk-top publishing at a bargain basement price to those who want to produce their own news letters, handouts or whatever.

GAP's MD had read my QL obituary a few months back and told me that — while he would defend to the death my right to say it — I ought to be taken out and shot. He had noted a growing QL enthusiasm among church groups, school groups and such like and I pointed out that this could be due to the fact that the QL had reached rock-bottom prices in the last few months. This combined with some of the truly excellent

wires plus the typewriter-like keyboard. You just take off the old QL top, slot in the new LED wires (the keyboard comes with a clear instruction sheet) and the new keyboard tails. After replacing the screws, you're ready to go. It's an impressive product and a good bargain. There's no soldering to worry about - the only tool you need is a small Phillips-head screwdriver - and the result gives you a QL with a keyboard of professional quality. The main drawback I found with Sir Clive's keyboard was the tendency to hit two keys at the same time but Schön's replacement avoids this and you can type with an ease that's a pleasure by comparison. The board's layout is exactly the same (the function keys are in red but the rest is in the black that we all know and love) and



software available (including the Front Page) makes the QL an attractive proposition to lowbudget groups and others outside the IBM life-style. At the end of the day, he forgave me (I think) for being a journalist – especially after I said that I was fully behind all small QL companies and users - and we parted as friends. But the QL is dead and - unless somebody pulls off a minor miracle with Amstrad, it's going to stay that way. This doesn't mean that the machine won't be useful to a lot of people for a long time or that it's pointless to produce any more new QL products but only that it's out of the race in the marketplace.

Speaking of new products, the keyboard stakes are getting hotter. There was one selling for around £50 at the Microfair. It just gives the old keys a better feel and frankly I don't think it's worth £50 so I don't plan to say any more about it. Schön has won the race to get their first and its replacement boards are now available. They sell for just over £40 and you get a new QL housing with a new set of LED the board is compatible with all peripherals and software.

QL casino

If you fancy running a small casino for your family, neighbours and anybody with a few quid to lose, Pyramid has just released Super Croupler at £15. You play against the QL but there's nothing stopping you from letting the computer be the House backed up by your cash but this would be illegal and as QL owners are an honest lot the point is of academic interest only. There are six games on the program: roulette, blackjack, baccarat, carta + alta, poker and slot machine. Personally, I like the Poker and the Baccarat because I've never had any luck with Blackjack or Roulette in real casinos. Baccarat is a very enjoyable game (it can also be a costly one) and it's nice to have a computer program to play against. It's a very good package (you even get Snoopy running around the screen to help out) and well worth the money.

OL COLUMN

🕰 good Line Renumber program is, without doubt, one of the most useful programs that anyone could wish to add to their collection. However, the problem with most utilities is that they demand a fixed position in memory, and usually require a small BASIC program to operate them. This is not the case with this program - because it can be loaded to any convenient position in memory at any time: it also contains routines to tell itself where it is located in memory, and to renumber its own variables accordingly. It also has its own input routines, dispensing with the need for a BASIC control program.

The routines in the main part of the program have been designed to cater for every imaginable situation: all forms of GOTO, GOSUB, RUN, RESTORE and SAVE ... LINE statements can be renumbered (including microdrive), even when in complex conditional form.

Add to this the data for

various captions, and the original renumber routine, which is a mere thirty-three bytes in length, grows into a somewhat larger 1140 bytes!

Before we can go any further, however, it will be necessary to enter the HEX LOADER program and the machine code. The LOADER program has been designed to ensure that the process of entering the machine code is error-free, rejecting any lines that are not correctly entered, or in the wrong order.

The HEX CODE is arranged in 127 lines of eleven pairs. The first nine pairs represent the actual machine code instructions, whilst the last two pairs contain a checksum of the values in the particular line. If any other method of input is used you should remember to ignore these last two pairs.

Each line of eleven pairs should be entered as a continuous string, with one space between each pair. The lines are listed in convenient blocks to assist with their location during input. The address to be inserted in Line 4 of the hex loader must be the location at which you have decided to enter the machine code, say 60000 for 48K machines. Line 5 sets RAMTOP to one less than this address. When loading has finished the program should be saved on tape by using: SAVE "renumber" CODE 60000, 1140.

You can now experiment with the program by renumbering th HEX LOADER program. Use RANDOMIZE USR 60000 (or whatever address you have

10 REM ************************
20 REM ** HEX LOADER **
4Ø REM ******************
5Ø CLEAR 59999
60 FOR F=60000 TO 61140 STEP 8
70 PRINT F;
80 LET CHECK=0
90 INPUT "Enter bytes:"; LINE
H\$
100 IF LEN H\$<>16 THEN PRINT "
Error in length": BEEP .2,0: GO
TO 7Ø
110 PRINT TAB 8:Hs:

A programming utility from Kenneth Baker.

chosen) and, if everything is in order, a prompt will appear in the lower part of the screen requesting you to: ENTER STARTING LINE, STEP SIZE

This requires you to enter two values separated by a comma, followed by ENTER. The values entered must be such that the STEP SIZE is not greater than the STARTING LINE, although the two can be equal. Otherwise you can enter any values you like -1,1 - 999,99 - 9000,2 etc. If you type in rubbish, illegal values, or ENTER with no values at all, the system will automatically use the values 10.10.

Directly the renumbering process has been completed (in a fraction of a second with an average program) the program title will appear on the screen, where it will remain until a key is pressed. The only restrictions concerning the use of the program are that the first line of a program to be renumbered must contain a REM statement, and corresponding addresses must exist for any commands involving line numbers: a statement like GOTO 100 would be ignored if Line 100 does not exist.

Normally, assuming that the program is safely stored on cassette, it can be loaded to any position in memory by using the following sequence:

- Choose a suitable address
- CLEAR address LOAD "" CODE address 3 Make sure that first line of
- program is a REM **RANDOMIZE USR address** 5.
- 6. ENTER STARTING LINE, STEP SIZE

Machine code buffs will detect

instantly that the same address has been used for all three commands: this is permissible in this case because the first instruction in the program has the same code as the RAMTOP marker, LD, A,N. RAMTOP can of course be set at any address you desire, provided that it is somewhere below the concerned.

Ine

Display file

It was mentioned earlier that this program could be entered anywhere - it can also be stored in the Display File (at address 19000) in cases where renumbering is an afterthought, or where you only intend to use the program once. You will not need to use the CLEAR command with this method, but you must use CLS first, so try:

LOAD "" CODE 19000 **RANDOMIZE USR 19000**

and the program will execute in the normal way. You will have to reload the program each time you use this method, as the program will vanish directly you enter a command, but the method does have many advantages - principally that, because CLEAR is not used, all of the variables are left intact, and you are not left with the unwanted renumber program in the computer once it has performed its brief task.

If you do ever wish to remove the code from the computer, the following command is suggested:

FOR N=address TO

address+1140: POKE n,0: NEXT n

48
U
\leq
Z
-
-
\leq
-
2
1
-
02
SRA
G
Ä
0
2
-
a
Σ
-
L.K.
-
1
0
ш
SP
4.0
5

	140 POKE F-1+G, BYTE					23Ø NEXT F				
15Ø LET CHECK=CHECK+BYTE*G			240	240 PRINT FLASH 1; "READY TAPE						
160 LET H\$=H\$(3 TO)				FOR S	FOR SAVING"					
170 NEXT G					250 SAVE "renumber"CODE 60000,1					
					140					
18Ø INPUT "Enter check digit:";										
	INE CS			26Ø	CLS					
190 IF LEN C\$<>1 THEN GO TO 18				0 18 270 1	PRINT	FLAS	H 1; "READY TA	PE		
ø					RIFY"					
20	Ø PRINT TAB 2	7: * 3	1:05	280	VERTEN	ren	umber*CODE 60	aaa		
	Ø LET DIGIT=C						amber done do	~~~		
21	D LET DIGIT-C	HECK-71	citai (,1140						
						A DESCRIPTION		State of the local division of the local div		
									COLUMN TWO IS NOT	
			a second						A PROPERTY AND	
									7	
1										
680	100 3FFF21005836E1	23) 2	68384	23180036FCE17FFF) 3	60768	288E20FC232323D5) 0		
688			68.192	FC28391682818888	3 4	68776	5E2356E5EB160059) 8		
688			68488	7FFFFC281505F568	2. 6	60784	A7ED525819EBE172) 5		
600	924 000000000000000000000000000000000000	5A) 6	A8488	A058507070107086) (3	68792	2B73D1E123232323	3 1		
688			69416	884F89444DF1D123	1 2	68888	23237EFE2AC24AEC) 5		
688			68474	18F623152886FD43	18	60808	237EFE2B280CFE0D) 0		
688			68432	PCEC18D9ED43DEEC 2ADCECED5BDEECA2	18	68816	CA46ECFE3ACA4AEC 18EE237EFEØECA84) 7		
688			68448	ED52301221DCEC11	12	60832	ECFEØDCA46ECFE3A	2 1		
600			68456	DFFC3E0A77231213	3 6	60840	CA4AEC18ED2A535C) 2		
600	887 0001A000819900	68) 2	68464	3E00771718E222DC) 5	69848	ED4BDCECED5BDFEC) 7		
688		66) 3	68472	EC2ADFECAF8E28E4) 4	60856	EBØ9EB424B7Ø2371) 7		
	196 8012000060080		68488	2A535C1802232323 2323237FF5FD5R4R	12	68864	235E23562319ED5B 4B5CA7ED52300319) Ø		
601			68496	SCAZEDSZE1DZADED	3 6	60880	18E2C90808080808) 8		
681			68584	FEØD28EAFEØE28E5	3 5	68888	8888888888888888888888) 0		
601	128 E13E1CF5D5ØA57	62) 3	68512	FEEC281@FEED28@C	3 68	68896	300000000000000000000000000000000000000) 6	().	
601			60520	FEF72808FECA2804) 4	68984	***************) 8		
601			68528	FEE520D6237EFE0E	13	68912	00000040100007C	> 5		
601			68536	280AFE0D28C8FE3A 28C818F0232323E5) 7	68928	6866866828868888 42183C3C88684468) 7		
601			60552	5E2356D5D5E1181E) 2	68936	88888891848887088) 1		
681	176 FD7EFEFA282A18		68568	3EØ4A711ØAØØED52) 7	68944	2000004000783842) 2		
601			68568	3810115A00ED5238) Ø	68952	387844682Ø381CØØ) 6		
681			68576	ØA1184Ø3ED5238Ø4) 6	68968	9928424218884838	3 3		
602			68584	18033D3D3DC9CD90 EC08D12A535C0100) 1	68968	7878383840004238 28381C4030444442) 2		
687	THE THE TELED						2000104000444442			
602	216 IC7ED7231ØFB183		68688	00037E23BA20047E) Ø	68984	44444543C442000) 2		
10000		3A) 7	68688	BB281823D55E2356) 8	68984	444444543C442000 A108423C28007044) 2		
602 602 602	224 Ø8F5CD9CEBF1Ø8 232 D3ED11CØ5ØØ6Ø2	3A) 7 21) 7 C5) 2	68688 68616	BB281823D55E2356 2319E5A7ED5B4B5C) 8) 4) 1		
602 602 602 602	224 Ø8F5CD9CEBF1Ø8 232 D3ED11C05006020 240 D506604C5D50620	3A) 7 21) 7 C5) 2 7E) 1	68688 68616 68624	BB281823D55E2356 2319E5A7ED5B4B5C ED52E1D138E3Ø8E1) 8) 4) 1	68992 61888 61888	A108423C28007044 444441078007C04 304420401044787C) 1) 1) 3		
602 602 602 602 602	224 Ø8F5CD9CEBF1082 232 D3ED11C05006020 240 D506604C5D50620 248 12D51412D11323	3A) 7 21) 7 C5) 2 7E) 1 10) 2	68688 68616 68624 68632	BB281823D55E2356 2319E5A7ED5B4B5C ED52E1D138E3Ø8E1 C34AEC21ØØØØ11ØA) 8) 4) 1) 5	68992 61888 61888 61816	A108423C28007044 444441078007C04 304420401044787C 7844445422782000) 1) 1) 3) 2	-	
602 602 602 602 602 602 602	224 ØØF5CD9CEBF108: 232 D3ED11C0500602: 248 D506044C5D50620: 248 12D51412D11323 256 F6D11414C110EC	3A) 7 21) 7 C5) 2 7E) 1 10) 2 D1) 5	68688 68616 68624 68632 68648	BB281823D55E2356 2319E5A7ED5B4B5C ED52E1D138E3Ø8E1 C34AEC21ØØØØ11ØA ØØ19ØB78B12ØFAAF) 8) 4) 1) 5) 2	68992 61888 61888 61816 61824	A108423C28007044 444441078007C04 304420401044787C 7844445422782000 A1083E4248004878) 1) 1) 3) 2) 3		
602 602 602 602 602 602 602 602	224 Ø8F5CD9CEBF1082 232 D3ED11C05006020 240 D506604C5D50620 248 12D51412D11323	3A) 7 21) 7 C5) 2 7E) 1 100) 2 D1) 5 DF) 1	68688 68616 68624 68632	BB281823D55E2356 2319E5A7ED5B4B5C ED52E1D138E3Ø8E1 C34AEC21ØØØØ11ØA) 8) 4) 1) 5	68992 61888 61888 61816	A108423C28007044 444441078007C04 304420401044787C 7844445422782000) 1) 1) 3) 2		
602 602 602 602 602 602 602 602	224 ØØF5CD9CEBF1Ø8: 232 D3ED11CØ5ØØ6Ø20 248 D5Ø6Ø4C5D5Ø62Ø 248 12D51412D11323 256 F6D11414C11ØEC 264 Ø62Ø131ØFDC11Ø	3A) 7 21) 7 C5) 2 7E) 1 10) 2 D1) 5 DF) 1 23) 3	68688 68616 68624 68632 68648 68648	BB281823D55E2356 2319E5A7ED5B4B5C ED52E1D138E3Ø8E1 C34AEC21ØØØØ11ØA ØØ19ØB78B12ØFAAF EBE1732372D5E5EB) 8) 4) 1) 5) 2) 3	68992 61888 61888 61816 61824 61832	A108423C28007044 444441078007C04 304420401044787C 7844445422782000 A1083E4248004878 444478104400423C) 1) 3) 2) 3) 2		
602 602 602 602 602 602 602 602 602 602	224 ØØF5CD9CEBF1Ø8: 232 D3ED11CØ5ØØ6Ø20 240 D5Ø6Ø4C5D5Ø620 248 12D51412D11323 256 F6D11414C11ØEC 264 Ø62Ø131ØFDC11Ø 272 21CØ5AØ64Ø3672 280 1ØF8Ø1ØØØØC33D 288 494E5Ø55542Ø53	3A) 7 21) 7 C5) 2 7E) 1 10) 2 D1) 5 DF) 1 23) 3 1F) 8 54) 1	68688 68616 68624 68632 68648 68648 68656 68664 68664	BB281823D55E2356 2319E5A7ED5B4B5C ED52E1D138E3Ø8E1 C34AEC218ØØØ11ØA ØØ19ØB78B12ØFAAF EBE1732372D5E5EB CD9ØECE1D12B2B2B 2B47Ø84FB8281AD5 C516ØØ59A7ED5242) 8) 4) 1) 5) 2) 3) 8) 7) 5	68992 61888 61888 61816 61824 61832 61848 61848 61856	A108423C28007044 444441078007C04 304420401044787C 7844445422782000 A1083E4248004878 444478104400423C 3078204010444044 4044445422402000 990802427E004440) 1) 3) 2) 3) 2) 3) 2) 3) 2) 5) 6) 5		
682 682 682 682 682 682 682 682 683 683 683	224 ØØF5CD9CEBF1Ø8: 232 D3ED11CØ5ØØ6Ø20 240 D5Ø6Ø4C5D5Ø620 248 12D51412D11323 256 F6D11414C11ØEC 264 Ø62Ø131ØFDC11Ø 272 21CØ5AØ64Ø3672 288 1ØFBØ1ØØØC33D 288 494E5Ø55542Ø53 296 4152542D4C494E	3A) 7 21) 7 C5) 2 7E) 1 10) 2 D1) 5 DF) 1 23) 3 1F) 8 54) 1 45) 3	68688 68616 68624 68632 68648 68648 68656 68664 68656 68664 68672 68688	BB281823D55E2356 2319E5A7ED5B4B5C ED52E1D138E3Ø8E1 C34AEC21ØØØØ11ØA ØØ19ØB78B12ØFAAF EBE1732372D5E5EB CD9ØECE1D12B2B2B 2B47Ø84FB8281AD5 C516ØØ39A7ED5242 CDE819C1D1C5D548) 8) 4) 1) 5) 2) 3) 8) 7) 8) 7) 5) 5	68992 61888 61888 61816 61824 61832 61848 61856 61864	A188423C28887844 444441878887C84 384428481844787C 7844445422782888 A1883E4248884878 444478184488423C 387828481844844 4844445422482888 998882427E884448 444481844884244) 1) 3) 2) 3) 2) 3) 2) 3) 2) 5) 6) 5) 6		
602 607 607 607 607 607 607 607 607 607 607	224 ØØF5CD9CEBF1Ø8: 232 D3ED11CØ5ØØ6Ø20 240 D5Ø6Ø4C5D5Ø620 248 12D51412D11323 256 F6D11414C11ØEC 264 Ø62Ø131ØFDC11Ø 272 21CØ5AØ64Ø3672 288 1ØFBØ1ØØØC33D 288 494E5Ø55542Ø53 296 4152542D4C494E 304 2C2Ø5354455Ø2Ø	3A) 7 21) 7 C5) 2 7E) 1 10) 2 D1) 5 DF) 1 23) 3 1F) 8 54) 1 45) 3 53) 3	68688 68616 68624 68632 68648 68648 68656 68664 68656 68664 68652 68688	BB281823D55E2356 2319E5A7ED5B4B5C ED52E1D138E3Ø8E1 C34AEC21ØØØØ11ØA ØØ19ØB78B12ØFAAF EBE1732372D5E5EB CD9ØECE1D12B2B2B 2B47Ø84FB8281AD5 C516ØØ39A7ED5242 CDE819C1D1C5D548 Ø6ØØCD5516EB23D1) 8) 4) 1) 5) 2) 3) 7) 8) 7) 5) 5) 5) 6	68992 61888 61888 61816 61824 61832 61848 61856 61864 61872	A108423C28007044 444441078007C04 304420401044787C 7844445422782000 A1083E4248004878 444478104400423C 3078204010444044 4044445422402000 990802427E004440 4444401044004244 2840207E38443C42) 1) 3) 2) 2) 2) 2) 2) 2) 2) 2) 2) 5) 6) 5) 6) 1		
602 602 602 602 602 602 602 602 602 602	224 ØØF5CD9CEBF1Ø8: 232 D3ED11CØ5ØØ6Ø20 240 D5Ø6Ø4C5D5Ø620 248 12D51412D11323 256 F6D11414C11ØEC 264 Ø62Ø131ØFDC11Ø 272 21CØ5AØ64Ø3672 288 1ØFBØ1ØØØC33D 288 494E5Ø55542Ø53 296 4152542D4C494E 304 2C2Ø5354455Ø2Ø 312 495A45ØD218ØEB	3A) 7 21) 7 C5) 2 7E) 1 10) 2 D1) 5 DF) 1 23) 3 1F) 8 54) 1 45) 3 53) 3 86) 6	68688 68616 68624 68632 68648 68648 68656 68664 68664 68688 68688 68696	BB281823D55E2356 2319E5A7ED5B4B5C ED52E1D138E3Ø8E1 C34AEC21ØØØØ11ØA ØØ19ØB78B12ØFAAF EBE1732372D5E5EB CD9ØECE1D12B2B2B 2B47Ø84FB8281AD5 C516ØØ59A7ED5242 CDE819C1D1C5D548 Ø6ØØCD5516EB23D1 C1C5782B1ØFDE5C1) 8) 4) 1) 5) 2) 3) 7) 8) 7) 5) 5) 5) 5) 5	68992 61888 61888 61816 61824 61832 61848 61848 61856 61864 61872 61888	A188423C28887844 444441878887C84 304420401844787C 7844445422782808 A1083E4248804878 444478184400423C 30782848184400423C 307828481844844 4044445422482808 998882427E804448 4444481844884244 2848207E38443C42 3C4438543C3C2000) 1) 3) 2) 3) 2) 3) 2) 5) 6) 5) 6) 5) 6) 1) 8		
602 607 607 607 607 607 607 607 607 607 607	224 ØØF5CD9CEBF1Ø8: 232 D3ED11CØ5ØØ6Ø20 240 D5Ø6Ø4C5D5Ø620 248 12D51412D11323 256 F6D11414C11ØEC 264 Ø62Ø131ØFDC11Ø 272 21CØ5AØ64Ø3672 288 1ØFBØ1ØØØC33D 288 494E5Ø55542Ø53 296 4152542D4C494E 304 2C2Ø5354455Ø2Ø	3A) 7 21) 7 C5) 2 7E) 1 10) 2 D1) 5 DF) 1 23) 3 1F) 8 54) 1 45) 3 53) 3 06) 6 06) 2	68688 68616 68624 68632 68648 68648 68656 68664 68656 68664 68652 68688	BB281823D55E2356 2319E5A7ED5B4B5C ED52E1D138E3Ø8E1 C34AEC21ØØØØ11ØA ØØ19ØB78B12ØFAAF EBE1732372D5E5EB CD9ØECE1D12B2B2B 2B47Ø84FB8281AD5 C516ØØ39A7ED5242 CDE819C1D1C5D548 Ø6ØØCD5516EB23D1) 8) 4) 1) 5) 2) 3) 7) 8) 7) 5) 5) 5) 6	68992 61888 61888 61816 61824 61832 61848 61856 61864 61872	A108423C28007044 444441078007C04 304420401044787C 7844445422782000 A1083E4248004878 444478104400423C 3078204010444044 4044445422402000 990802427E004440 4444401044004244 2840207E38443C42) 1) 3) 2) 2) 2) 2) 2) 2) 2) 2) 2) 5) 6) 5) 6) 1		
602 607 607 607 607 607 607 607 607 607 607	224 ØØF5CD9CEBF1Ø8: 232 D3ED11CØ5ØØ6Ø20 240 D5Ø6Ø4C5D5Ø620 248 12D51412D11323 256 F6D11414C11ØEC 264 Ø62Ø131ØFDC11Ø 272 21CØ5AØ64Ø3672 288 1ØFBØ1ØØØC33D 288 494E5Ø55542Ø53 296 4152542D4C494E 304 2C2Ø5354455Ø2Ø 312 495A45ØD218ØEB 320 1C7ED7231ØF8216	3A) 7 21) 7 C5) 2 7E) 1 10) 2 D1) 5 DF) 1 23) 3 1F) 8 54) 1 45) 3 66) 6 06) 2 23) 1	68688 68616 68624 68632 68648 68648 68656 68664 68664 68688 68688 68696 68784	BB281823D55E2356 2319E5A7ED5B4B5C ED52E1D138E3Ø8E1 C34AEC21ØØØØ11ØA ØØ19ØB78B12ØFAAF EBE1732372D5E5EB CD9ØECE1D12B2B2B 2B47Ø84FB8281AD5 C516ØØ59A7ED5242 CDE819C1D1C5D548 Ø6ØØCD5516EB23D1 C1C5782B1ØFDE5C1 D5E1E5FEØ428ØAFE) 8) 4) 1) 5) 2) 3) 7) 7) 5) 5) 5) 5) 5) 5) 5) 5) 5) 5	68992 61888 61888 61816 61824 61832 61848 61856 61864 61872 61888	A188423C28887844 444441878887C84 304420401844787C 7844445422782808 A1083E4248804878 444478184400423C 3078204010444044 4044445422482808 990802427E804448 4444401044804244 2848207E38443C42 3C4438543C3C2000 423E3C3C08800423C) 1) 1) 3) 2) 3) 2) 3) 2) 3) 5) 6) 5) 6) 5) 6) 1) 0 0) 0 0) 0 0 0 0 0 0 0 0 0 0 0 0 0		
602 602 602 602 602 602 602 602 602 602	224 ØØF5CD9CEBF1Ø8: 232 D3ED11CØ5ØØ6Ø20 240 D5Ø6Ø4C5D5Ø620 248 12D51412D11323 256 F6D11414C11ØEC 264 Ø62Ø131ØFDC11Ø 272 21CØ5AØ64Ø3672 288 1ØFBØ1ØØØC33D 288 494E5Ø55542Ø53 296 4152542D4C494E 304 2C2Ø5354455Ø20 312 495A45ØD218ØEB 328 1C7ED7231ØFB214 328 SBE5E5Ø6ØØ3AØØ 336 1ØFBF1CDDE153A 344 SCFEØD28ØCFF2C	3A) 7 21) 7 25) 2 7E) 1 10) 2 D1) 5 DF) 1 23) 3 1F) 8 54) 1 45) 3 66) 6 600) 2 23) 1 45) 3 96) 2 23) 1 98) 2 23) 1 98) 2 23) 1 98) 2 28) 5	68688 68616 68624 68632 68648 68648 68656 68664 68688 68688 68688 68696 68784 68712 68728 68728	BB281823D55E2356 2319E5A7ED5B4B5C ED52E1D138E3Ø8E1 C34AEC21ØØØØ11ØA ØØ19ØB78B12ØFAAF EBE1732372D5E5EB CD9ØECE1D12B2B2B 2B47Ø84FB8281AD5 C516ØØ59A7ED5242 CDE819C1D1C5D548 Ø6ØØCD5516EB23D1 C1C5782B1ØFDE5C1 D5E1E5FEØ428ØAFE Ø328ØCFEØ228ØE18) 8) 1) 2) 2) 3) 7) 5) 7) 5) 5) 5) 5) 5) 5) 5) 5	68992 61888 61888 61816 61824 61832 61848 61856 61864 61872 61888 61898 61896	A188423C28887844 444441878887C84 384428481844787C 7844445422782888 A1883E4248884878 44447818448844878 444478184488423C 387828481844844 4844445422482888 998882427E88448 4444481844884244 2848287E38443C42 3C4438543C3C2888 423E3C3C8888423C 44443C8C44887C3C) 1) 3) 2) 3) 2) 3) 2) 3) 5) 6) 5) 6) 1) 8) 8) 5		
602 602 602 602 602 602 602 602 602 602	224 ØØF5CD9CEBF1Ø8: 232 D3ED11CØ5ØØ6Ø20 240 D5Ø6Ø4C5D5Ø620 248 12D51412D11323 256 F6D11414C11ØEC 264 Ø62Ø131ØFDC11Ø 272 21CØ5AØ64Ø3672 288 1ØFBØ1ØØØC33D 288 494E5Ø55542Ø53 296 4152542D4C494E 304 2C2Ø5354455Ø20 312 495A45ØD218ØEB 320 1C7ED7231ØFB211 328 SBE5E5Ø6ØØ3AØØ 336 1ØFBF1CDDE153A 344 SCFEØD28ØCFF2C 352 ØRFF3Ø3BEFFE3A	3A) 7 21) 7 C5) 2 7E) 1 10) 2 D1) 5 DF) 1 23) 3 1F) 8 53) 3 06) 45 08) 2 23) 1 45) 3 06) 2 23) 1 45) 3 066) 2 23) 1 088) 2 278) 5 339) 5	68688 68616 68624 68632 68648 68648 68656 68664 68688 68688 68688 68696 68784 68712 68728 68728 68736	BB281823D55E2356 2319E5A7ED5B4B5C ED52E1D138E388E1 C34AEC218888128 88198B78B128FAAF EBE1732372D5E5EB CD98ECE1D12B2B2B 2B47884FB8281AD5 C5168859A7ED5242 CDE819C1D1C5D548 8688CD5516EB23D1 C1C5782B18FDE5C1 D5E1E5FE84288AFE 83288CFE82288E18 1211E883CD4BED11 6488CD4BED118A88 CD4BED118188CD4B) 8 4) 1) 2 3 3 7 5 4) 2 3 7 5 4 5 3 1 7 5 6 5 3 1 7 5 6 5 3 1 7 5 6 5 3 1 7 5 6 5 3 1 7 5 6 5 5 5 5 6 5 5 5 6 5 5 5 5 6 5 5 5 5 5 5 5 5 5 5 5 5 5	68992 61888 61888 61816 61824 61832 61848 61856 61864 61872 61888 61896 61896 61184 61112 61128	A188423C28887844 444441878887C84 384428481844787C 7844445422782888 A1883E4248884878 444478184488423C 38782848184488423C 38782848184488423C 387828481844884288 4844445422482888 998882427E88448 4444481844884244 2848287E38443C42 3C4438543C3C2888 423E3C3C8888423C 44443C8C44897C3C 243C288888888888888888888888888888888888) 1) 3) 2) 3) 2) 3) 2) 3) 5) 6) 1) 8) 8) 8) 9) 9) 8) 9) 9) 9) 9) 9) 9) 9) 9		
602 602 602 602 602 602 602 602 602 602	224 ØØF5CD9CEBF1Ø8: 232 D3ED11CØ5ØØ6Ø20 240 D5Ø6Ø4C5D5Ø620 248 12D51412D11323 256 F6D11414C11ØEC 244 Ø62Ø131ØFDC11Ø 225 21CØ5AØ64Ø3672 288 1ØFBØ1ØØØC33D 288 494E5Ø55542Ø53 296 4152542D4C494E 304 2C2Ø5354455Ø20 312 495A45ØD218ØEB 328 SBE5E5Ø6ØØ36ØØ 312 495A45ØD218ØEB 328 SBE5E5Ø6ØØ36ØØ 336 1ØFBF1CDDE153A 344 SCFEØD28ØCFF2C 352 GREF3Ø38EEFE3A 36Ø FAF5E521Ø101111	3A) 7 21) 7 25) 2 7E) 1 10) 2 D1) 5 DF) 1 23) 3 1F) 8 54) 1 45) 3 96) 2 23) 1 98) 2 23) 1 98) 2 23) 1 98) 2 23) 1 98) 2 23) 1 98) 2 33 5 5 91) 5 93) 5 941) 7	68688 68616 68624 68632 68648 68648 68656 68664 68688 68688 68696 68784 68728 68728 68728 68736 68744	BB281823D55E2356 2319E5A7ED5B4B5C ED52E1D138E388E1 C34AEC218888128 88198B78B128FAAF EBE1732372D5E5EB CD98ECE1D12B2B2B 2B47884FB8281AD5 C5168859A7ED5242 CDE819C1D1C5D548 8688CD5516EB23D1 C1C5782B18FDE5C1 D5E1E5FE84288AFE 83288CFE82288E18 1211E883CD4BED11 6488CD4BED118A88 CD4BED118188CD4B ED188EAFED523883) 8 4) 1 5 2 3 8 7 5 6 5 3 1 7 5 6 6	68992 61888 61888 61816 61824 61832 61848 61856 61864 61872 61888 61896 61888 61896 61184 61112 61128	A188423C28887844 444441878887C84 384428481844787C 7844445422782888 A1883E4248884878 444478184488423C 38782848184488423C 38782848184488448 4844445422482888 998882427E88448 4444481844884244 2848287E38443C42 3C4438543C3C2888 423E3C3C8888423C 44443C8C44887C3C 243C288888888888888888888888888888888888) 1) 1) 3) 2) 3) 2) 3) 5) 6) 5) 6) 1) 8) 8) 8) 8) 8) 8) 8) 8		
602 602 602 602 602 602 603 603 603 603 603 603 603 603 603 603	224 ØØF5CD9CEBF1Ø8: 232 D3ED11CØ5ØØ6Ø20 240 D5Ø6Ø4C5D5Ø620 248 12D51412D11323 256 F6D11414C11ØEC 264 Ø62Ø131ØFDC11Ø 272 21CØ5AØ64Ø3672 288 1ØFBØ1ØØØC33D 288 494E5Ø55542Ø53 296 4152542D4C494E 304 2C2Ø5354455Ø20 312 495A45ØD218ØEB 320 1C7ED7231ØFB211 328 SBE5E5Ø6ØØ3AØØ 336 1ØFBF1CDDE153A 344 SCFEØD28ØCFF2C 352 ØRFF3Ø3BEFFE3A	3A) 7 21) 7 221) 2 7C5) 2 7E) 1 10) 5 D1) 5 DF) 1 23) 3 660) 2 978) 2 978) 5 971) 5 972) 7 970) 8	68688 68616 68624 68632 68648 68648 68656 68664 68688 68688 68688 68696 68784 68712 68728 68728 68736	BB281823D55E2356 2319E5A7ED5B4B5C ED52E1D138E388E1 C34AEC218888128 88198B78B128FAAF EBE1732372D5E5EB CD98ECE1D12B2B2B 2B47884FB8281AD5 C5168859A7ED5242 CDE819C1D1C5D548 8688CD5516EB23D1 C1C5782B18FDE5C1 D5E1E5FE84288AFE 83288CFE82288E18 1211E883CD4BED11 6488CD4BED118A88 CD4BED118188CD4B ED188EAFED523883 3C18F919C6388283) 8 4) 1) 2 3 8 7 5 6 5 3 1 7 5 6 6 3) 3 3 3 3 3 3 3 3 3 3 3 3 3 3 3 3 3 3	68992 61888 61888 61816 61824 61832 61848 61856 61864 61872 61888 61896 61896 61184 61112 61128	A188423C28887844 444441878887C84 384428481844787C 7844445422782888 A1883E4248884878 444478184488423C 38782848184488423C 38782848184488423C 387828481844884288 4844445422482888 998882427E88448 4444481844884244 2848287E38443C42 3C4438543C3C2888 423E3C3C8888423C 44443C8C44897C3C 243C288888888888888888888888888888888888) 1) 3) 2) 3) 2) 3) 2) 3) 5) 6) 1) 8) 8) 8) 9) 9) 8) 9) 9) 9) 9) 9) 9) 9) 9		
602 602 602 602 602 602 603 603 603 603 603 603 603 603 603 603	224 ØØF5CD9CEBF1Ø8: 232 D3ED11CØ5ØØ6Ø20 240 D5Ø6Ø4C5D5Ø620 248 12D51412D11323 256 F6D11414C11ØEC 244 Ø62Ø131ØFDC11Ø 222 21CØ5AØ64Ø3672 288 1ØFBØ1ØØØC33D 288 494E5Ø55542Ø53 296 4152542D4C494E 304 2C2Ø5354455Ø20 312 495A45ØD218ØEB 328 SBE5E5Ø6ØØ36ØØ 312 495A45ØD218ØEB 328 SBE5E5Ø6ØØ36ØØ 336 1ØFBF1CDDE153A 344 SCFEØD28ØCFF2C 352 ØRFF3Ø38EFFE3A 36Ø FAFSE521Ø101110 36Ø FAFSE521Ø101110	3A) 7 21) 7 25) 2 7E) 1 10) 2 D1) 5 DF) 1 23) 3 45) 3 66) 2 98) 2 98) 2 98) 2 98) 2 98) 2 98) 2 98) 2 98) 2 98) 2 98) 2 98) 2 98) 5 91 3 5 91 3 5 91 3 7 92 3 7 91 3 7 92 3 7 93 3	68688 68616 68624 68632 68648 68648 68656 68664 68688 68688 68688 68784 68728 68728 68728 68736 68744 68752	BB281823D55E2356 2319E5A7ED5B4B5C ED52E1D138E388E1 C34AEC218888128 88198B78B128FAAF EBE1732372D5E5EB CD98ECE1D12B2B2B 2B47884FB8281AD5 C5168859A7ED5242 CDE819C1D1C5D548 8688CD5516EB23D1 C1C5782B18FDE5C1 D5E1E5FE84288AFE 83288CFE82288E18 1211E883CD4BED11 6488CD4BED118A88 CD4BED118188CD4B ED188EAFED523883) 8 4) 1 5 2 3 8 7 5 6 5 3 1 7 5 6 6	68992 61888 61888 61816 61824 61832 61848 61856 61864 61872 61888 61896 61888 61896 61184 61112 61128	A188423C28887844 444441878887C84 384428481844787C 7844445422782888 A1883E4248884878 444478184488423C 38782848184488423C 38782848184488448 4844445422482888 998882427E88448 4444481844884244 2848287E38443C42 3C4438543C3C2888 423E3C3C8888423C 44443C8C44887C3C 243C288888888888888888888888888888888888) 1) 1) 3) 2) 3) 2) 3) 5) 6) 5) 6) 1) 8) 8) 8) 8) 8) 8) 8) 8		

K/9)

220 IF DIGIT >VAL C\$ THEN

": BEEP .2,-12: GO TO 70

T "Error in string - input again

PRIN

120 FOR G=1 TO 8

8-(7 AND H\$(2))"9"))

130 LET BYTE=16*(CODE H\$(1)-48-

(7 AND H\$(1)>"9"))+(CODE H\$(2)-4

**

*

8

69



this is just one possible output of the program listed here. As you can see, it has a number of interesting properties. Firstly, it is a three-dimensional graph. Specifically it is a graph of the function.

Z= SIN(R)Where R = SQR(X²+Y²)

The function, as well as the boundaries and scales of the graph, can be easily changed. The program is therefore capable of handling almost any three-dimentional graph. There are of course restrictions on what is possible. The function must be of the form Z=f(X,Y) — that is to say, there must exist an algorithm to convert given values of X and Y to a single value of Z.

But notice something else about the graph. Hidden detail really is hidden. Anything which falls behind a peak or ridge is hidden from view, and is not drawn on the screen. Of course – this isn't a *true* hidden line algorithm. It cannot draw solid figures – it is restricted to drawing one very special kind of three dimensional landscape, a graph of a function of X and Y.

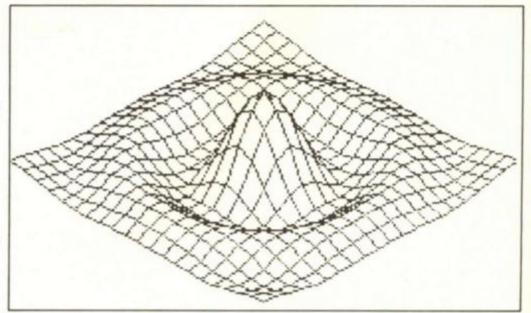
The last subroutine in the machine code listing (the part labelled DEMO__FN at address 827A) is not actually part of the main program at all. It is merely the algorithm for calculating Z, given X and Y, for the function Z= 3 SIN(R)/R (with $R = SQR(X^2Y^2)$). You can replace, or supplement, this subroutine with similar functions of your own, providing you follow the RULES, which I shall now explain:

Rule one — the subroutine must assume that on entry the calculator stack is empty, containing no entries whatsoever.


- Rule two you are allowed to make use of calculator memories M0 to M3, but memories M4 upwards are strictly out of bounds, and must not be corrupted.
- Rule three sixteen memories altogether are used by the main program, numbered M0 to MF. You will need to read at least two of them memory ME contains the variable X, and memory MF contains the variable Y. Your algorithm must read these memories whenever X and Y are required.

Such a subroutine may be placed at any address, and therefore it is possible to contain a library of such functions in memory simultaneously. Once such a function

Once such a function subroutine exists in memory, it is then easy to draw the graph of it. Figure One shows the BASIC program required to draw the screen image shown. More generally, Figure Two shows the BASIC line required to draw any graph; it is a use of the BASIC function FN G, requiring eight parameters. The last of these parameters must be the address of the machine code subroutine for calculating the Z values, Figure Two explains the purpose of each of the eight parameters, with reference to Figure Three,



An example of the 3D landscapes that the program generates.



				13.		807 28	
		I I aller		8.1	G_DR_CONT_1	recall #1	drawT
	660	Listin		24		abs	AB5(drawf)
		LISTIN		50		recall MO	ATC(drawT), drawE
	-			24		ate	Alti(drawT), Alti(drawK)
				03		subtract	ATO(drawT)-ABO(drawK)
				- 56		15 sers +	ABS(drawl) < ANS(drawl)1
							-HV, may.
				31		duplicate	19 4 , 197
		CRG 9100		0000		jump true,G_DB_CONT_2	Jump if line horizontal-ish.
5	G_FLOT	807 28	Switch calculator on.	80		recall MD	MV, drawk
6		recall M	rlotz.	81		recall F1	NV.drawK.drawT
5		recall P5	Flots, plots	00		store 20	(MOI= rumber of points to plot).
8		endcals	Switch calculator off.				(-we if line goes
00523		CALL 2005.FP_70_A	As= plot I coordinate.	07		delete	HV, drawk
5		POLE AF	Diack this value.	C1 .		store MT	(Fis contains transverse dimp).
30523		CALL 2005.FT_TO_A	As= plot X coordinate.	0.0		delete	NA.
819		TENLIN, C.S. M. C. P.	Jump if X court too hig.	82		renall 92	W,lineX
057		78 SI,0_PL_3317	Jump if R courd negative.	83		recall #5	NV,lineX,lineY
*		LD L.A	Lie plot X coordinate.	63		store 72	(P2r- forward coord of last plot).
640		15 8,80	HEs points to entry in column table.	02		delete	HV,linsX
1		FOP AF	Ais plot Y coordinate.	03		store 23	(F3:= transverse coord of last plot)
0		KET NI	Return if T courd negative.	07		delete	17V
804		JR C.C.PL_MAX	Jump if Y coord much too hig.	81	0_06_0087_2	recall M1	W, diapT
600		CP 30		ND		recall PD	WW.dispT.dispF
602		JR C.C_FL_CK	Jusp unless Y coord too big.	05		divide	W.dingC/ding@
137	G_PL_MAX	LD A.FF	Are FF to signal "above screen".	C1		store Ft	() TI= (9710).
	G_PL_CK	CP (HL)		02		delete	
10		NET C	Neturn if point to be plotted	SED .		recall ND endcalc	W.dispT Switch calculater off.
-		and the base	is "hidden".	59 00		SCP	Switch calculater off.
7		LD-(HL),A	Store new value for this column.	C30525		CALL 2305, #7_70_A	Ale mumber of points to plot.
7		LD B.A		15	5_30_L00P	THER AD	Stack marber and direction.
5		LD C.L	C, Bre plot coordinates.	2009	- al mor	JR RI,C_DE_RES	Jump if line to be drawn backwards.
C		INC A	Bars with the state of the state	1009		337 28	Switch calculator on.
48522		CALL NZ, 2285, FLOT_BUB	Flot point unless above screen. Naturn.	12		recall P2	W.lineF
9		POP AV	Balance the stack.	A1		const one	W.lineF.1
9	C_PE_BX17	RET	Delacce the stack.	1 2			
7		1-51	nerourn-	OF		a55	SV,linsF+1
		GRG 8128		85-		recall 7.5 recall F1	W,lineF+1,lineT W,lineF+1,lineT,ratio
2	G_DRAWTO	RIT 28	to-I, to-F	OF		a00	NV.lineF+1.lineT+ratio
5	o postere	recall 25	to-f, to-T, plotY	5508		3uap G_08_0087_3	(Jump forward).
3		store X3	(F3 stores lineT, =plotY).	17	C_DR_NES	KUT 20	Switch calculator on.
15		subtract	to-X,drawY	12	of the state	recall #2	W.lineF
1		store 21	(M1 stores drawT, = T disp (or DRAW).	A1		const me	NV.lineF.1
		exchange	drawT, to-K	03		multract	W.lineF-1
4		recall M4	drawY, to-X, plotX	83		recall N5	HV,lineF-1,lineT
2		atore H2	(M2 stores lineX, splotX).	81		recall 81	W.lineF-1,lineT.ratio
3		subtract	trawy, drawn	05		subtract	HV.lineF-1.lineT-ratio
0		store PD	(HO stores drawk, = X disp for DRAW).	03	G_IN_CONT_S	store F5	(N31+ new transverse plot position).
7		ir .	drawi00 dl drawi00 /	05		store 15	()5:= new transverse plot position).
004		jump true,G_SR_COM7_1	Jump unless both displacements zero,	02		delete	W.lineFal
18		endcale	and more and eventuate still?	62		store 12	(M2:= new forward plot position).
						and the second s	the new concerned brack beauty out to

1

delets 31 duplicate junp true,G_18_CONT_4 0007 14 recall M 15 recall #5 C4 store Hit 07 delets 05 store 75 02 delete 58 0_38_0097_4 endcale. cbookt CALL \$100,0_FLOT 05 POP NO 175 240.3 C5 FULL IC JH 2.0_18_3217 2025 21 100 A 1822 JH 0_3H_LOOP 15 0_30_0011 107 26 02 delete 58 sindow]e = POP AT 09 9.87 DIC S163 210080 12_01308 13 15,0000 110100 13 26,6001 15 10,0005 10 (15),8 1100 LDIN 09 117 01G (1198 15 HL, (MINGOT) 249250 C_CONVISIT 000016 CALL NERC, CALL_JIMP 12 101 26 vecall MC 10 0.8 sultiply 18 recall PS 15 recall by ndd 08 13 recall ME 17 retall HV or 444 05 rottract. 13 Ct Llaves 14 multiply 08 415 1.7 const half -4.64 27 115 10 recall PS 1.7 recall P7 01 subtract. 13. recall 73 15 pecali 19 05 auttract. 05 mittract. 34715283 2745 atk data 32(3) (41 50 35 07 45) 64 rultinly 10 rerail PD 04 sultiply 12 const half -07 27 int 01 eschange 38 entcale 09 117 CHG H1C4 C09881 0_20.07_30 CALL RIDO, CONVERT 17 807 28 05 store 15 02 Seleta 50 store M4 82 delete 1.0 entcale 030061 JP 8100,G_PLOT CMG 0120 CALL 8198.5_CONVENT CD9881 C_DIAMO_33 CD0981 CALL B128,G_DRAWTO CALL 1F54, BREAK ART C25419 JP NC, 1979, HEFORT_1. 597312 09 xer CHC 8100 15 G GRED P158 KL

877 - 117
(Jump if line borizontal-isb).
W, platF
W, plotF, plotT
(Fdi= new plot X coordinate). NV.plotF
(PS:= new plot T coordinate).
17
witch calculator off.
Flot next point on line.
Br- no of remaining points to plot.
Manual Contractor
Jump if all points plotted. Nero flags= direction of line.
Loop back to draw all points.
Balance the stack.
Return.
Es pts to let byte of column table.
No pts to 2nd byte of column table. No:= length of col table, lene one.
least first byte.
least remaining bytes.
leturn.
El- address of function subporting.
Call this subroutine.
. Iscale
1 («S*Escale).
1* ,X2
0, x2,72 0, x2+72
1*,80+YD,X
1*,X2+Y2,X,Y
(*,X2+Y2,X+Y (*,(X2+Y2)-(X+Y)
P,(82+Y2)-(8+Y),XYecale
2*,((X2+T2)-(X+Y))*XTmomle
1*+((X2*Y2)-(X*T))*XYscale 1*+((X2*Y2)-(X*T))*XYscale,1/2
('+((X2+Y2)-(X+Y))*KYscale+1/2
letT
lotT.#2 lotT.#2.Y1
11051,82,11 11017,82-73
Loty, X2-T1, I
slotT.X2-T1,X,Y
lotf,#2-71,1-7 lotf,(X2-Y1)-(X-Y)
1041,(X2-73)-(X-7),508(5)
lotT_((X7-71)-(X-7))*SQ0(3)
lot7.((X7-T1)-(X-T))*SQB(3).XTscale
dot7_((X2-Y1)-(X-Y))*3Q8(3)*KYmomle
(1617, (12-T1)-(1-7))*EQN(5)*RYscale
1/2
plotY,((#2-T1)-(#-T))*548(3)*XYecale +1/2
plotY, plots
plots, plots
lwitch calculator nff. Neturn.
Calculate FLOT scortinates.
plotX,plotY (M5): contains plotY).
plotX
(Md: contains plotX).
witch calculator off.
fump to plot point.
Calculate DRAW_70 coordinates.
Faculate DAX_TO convEinates. Draw the line.
in BREAK key pressed?
in 1982X key pressel? Senerate 1962X report if so. 'therwise return.

CD8bit1		CALL SINS, C_CLEAR
015000		LD BC,0050
147		RST 30
121		XX DE,ML
226850		LD (MRH), ML
0841		LD C.41 ADD HL.NC
129		XX DE.HL
0824		10 C.24
246550		LD ML. (STREND)
1000		LDOR
23		THC HL
226550		LD (STREAD), HL
81		POP NL
229250		L5 (MSM007), ML
17		BUT 20
54P9150	P	atk data 256/008(5
2440		(86 13 CD 54 2C)
80		retall 78
35		recall Mi
05		subtract
89		recall 29
87		recall M7
03		Partfus
OF		bbe
05		divide
CD		store PD
62		delete
89 CF		recall M9 store MF
02		delete
10	G_100P_T1	recall MS
CE		store ME
02		delete
58		endcalc
000481		CALL BICA,G_FLOT_S
IF		R07 28
100	G_\$00P_X1	recall ME
RA.		recall MA
03		subtract
CS		atore ME
85		recall M6
36		subtract lt sere
0008		Jump true,G_IXIT_1
38		endcalc
CEDOB1		CALL 0100,C_DRAWTO
12		RUT 28
558.1		Jump G_LCOP_K1
13	G_93(14-4	recall MV
102		recall 928
03		subtract
C7		store PF
47		recall 27
56		lt sero
50		not
CODF		jump true G_LOOP_T
58		endcale
CD8361		CALL BIER,G_CLEAR
15		B27 28
128		recall 20
CE		store ME
02	Contraction and	delete
19	C_LOCH_17	recall M9
02		store My delete
58		endeale
CDC481		CALL NICA,G_PLOT_SI
17		NOT 28
10	G_LOOP_TZ	recall NV
82		recall #2
03		subtract
CF		store HV
87		recall M7
05		subtract
36		lt seys
0006		jump true,G_RMIT_2
58 C10081		call 0100,G_DRAWTO
107		RUT 26
1581		jump G_LOOF_T2
130	0_10117_2	recall ME
TA.		recall MA
05		subtract
CE		store MS
16		recall 76

05

-

CD

CE

02

CY

02

CDC

03

CT

05

03

CR

Stack subrouting address.

sc,0050 50 M.R. 760x), HL .41 HL. HC 18, 12 1.24 E. (STREND) HL. STAND), HL iα. HENDOT), HE 28 data 256/048(5) 13 CD 34 2C) 11 78 11 16 ract 411 199 11 17 ract de -2.0 11 10 ne 19 te 11 76 * 12 1.0 ale 8104,0_PLOT_5D 28 11 10 11 24 ract * 7% 11 76 ract true,G_BRIT_1 a1c B150,C_BRANTO_50 28 G LCOP X1 11 19 11 978 ract. a 19 11 87 ract true G_LOOP_T1 BIER,G_CLEAR 18 11.90 . 10 11 19 * 19 ... 10 #1C4,G_PLOT_50 28 11.11 11 12 ract a 10' 12 17 That true,G_MIT_2 110 8100,0_DRAMT0_3D 28 G_LOOF_12 11 ME 11 PA rant 30 . 11 76

Clear column table. New no of bytes reqt for memories. Create room for memories. IL: points to senory sero. Store in evates variable. BC1+ 0041. HL: points to sweary MD. lEx points to memory MD.

His points beyond salgulator stack. Copy top seven items from calculator stack into menories M6 to MC.

Remove these items from cale stack. HLI= subroutine address. Store in (NEMONT) temporarily. Dwitch on the calculator.

256/048(3)

256/048(5),82 256/048(5),\$2,\$1 256/048(5),32-81 256/048(5),82-81,92 256/308(3),12-11,12,11 256/068(5),82-81,92-91 256/028(5),(X2-X1)+(Y2-Y1) 256/(SQR(3)*((X2-X1)+(Y2-Y1))) (Newery MD contains XTECALE). 12

(Memory NY contains T. w72). 82

(Fenory FE contains X, wE?).

Switch calculator off. Flot first point on curve. Switch calculator on.

T.TH 3-23 (Decrement X walue by XH). X.X1 I-11 2 4 3 17 Jump if X now less than X1. Dwitch calculator off. Draw next segment of curve. Dwitch calculator on. Jusp back to continue drawing curve. T,TH T-TH. (Decrement Y value by TH). 1.11 T-T1 75717 T 2+T17

(Loop back if Y still in range). Dwitch calculator off. Clear column table again. Switch calculator on. 3.2

(Nemory ME contains X, aX2). 12

(Memory My containe 1, -T2).

Switch calculator off. Flot first point on curve Dwitch calculator on. T.YR Y-TH

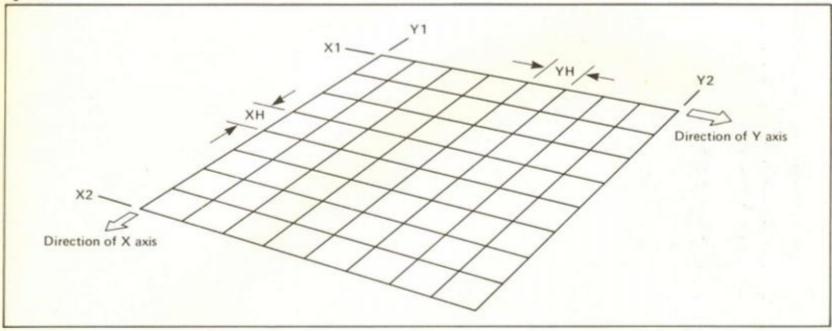
(Decrement T value by TH). 1,71 1-11 T < T 17 (Jump if T now less than T1). Switch calculator off. Draw next segment of curve. Switch calculator on. Junp back to continue drawing curve. X,XH L-II (Decrement X value by XH). 1,11

PROGRAMMING CTRUM ш 0 S

72

23		subtract	X-81	12	010YO_FN	807 28	Switch calculator un.
36		1t sere	X < X17	18		recall PE	x
30 -		not	X > -X 17	51		duplicate	х.х
000		jump true,G_LOOP_X2	(Loop back if X still in range	04		multiply	x ²
			ts draw next X surve).	12		recall MF	x ² .1
38		endcale	Dwitch salculator off.	51		duplicate	x ² ,T,T
219250		LD HL. MEMBOT		04		multiply	x ² , 7 ²
226850		1.5 (HEMG.HL	Restore calculator memories.	OF		ald	X ² *Y ²
09		RET	Felum.	20		807	$R = (+ OQR(\chi^2 + \chi^2)).$
				51		duplicate	2,2
		010 0264		50		eg sero	R.R+07
24085C	FN_DRID	LD HL. (DEPADD)	HL: pts to user defined FN records.	0008		jump true, SF_IIBO	(Jump if B+0).
25	FN_G_LOOP	INC HL		.31		duplicate	8.8
25		INC HL	ML: points to next argument.	17		mim	R.DIN(R)
000435		CALL 33D4.STACK_NOM	Push argument onto calculator stack,	01		exchange	SIN(R),R
78.		LD X. (HL)		- 05		divide	SIN(N)/R
25		INC ML	HE: points to next record.	58		endcale	Switch calculator off.
FERC		CF 20	Chemister - Carlotta Cookord	09		RET	Return.
2485		JE I, FN_G_LOOP	loop back until all args on calc sik.	10'		337 28	
009918		CALL 1899.FIND_IMTP	BCre function subroutine address.	07	DP_23200	delete	
68		LD N.R		A7		const one	1
49.		LD L.C	Hire function subroutine address.				(-limit of SIN(R)/H as R 0).
19002		JP 8100,6_0810	Jump to draw grid.	50		endcals	Switch calculator off.
		CRG H27A		C9.		5.377	Beturn.

Figure 3.



which explains six of them diagramatically.

Figure Three in fact shows a bare grid, without a function imposed on it. (You could argue of course that it shows a graph of the function Z = 0, but that would be trivial). This grid is converted into a 3D graph (such as the one whose screen dump is shown) by elevating (or perhaps lowering) each point on the grid by the Z value calculated for that point. The grid will therefore "warp" into a three dimensional graph.

Although the scale for the Z axis must be included by hand as one of the parameters for FN G, the scales for the X and Y axes are worked out automatically by the program. The scales are chosen so that the graph fits exactly across the full width of the screen ensuring maximum possible resolution.

All you actually have to worry about is the range of values allowed by X, and the range of values allowed by Y. In this program the X values range from X1 to X2, in steps of XH, while the Y values range from Y1 to Y2 in steps of YH, so you don't necessarily have to start at the origin (although of course you can if you want to).

Algorithms

Let's have a look at the main program itself, and see how its algorithm works. The first thing to note is that the graph is drawn in two passes. In pass one the lines parallel to the X axis are drawn, and in pass two the lines parallel to the Y axis are drawn. In each case the lines (or to be more precise, curves) are drawn from front to back. It is *because* the curves are drawn in this order that the elimination of hidden detail is possible.

If any part of a line falls behind already existing detail, then the hidden part must not be drawn. By working from front to back this decision is easy to make. If a line is intended to be drawn *above* all other parallel lines, then the line will be visible, and must be drawn. On the other hand, if a line is intended to be drawn *below* any of the parallel lines, then it is hidden and must not be drawn.

In practice, however, whole lines are not always either completely above, or completely below, other detail. In practice



only part of a line must be drawn. this means that the DRAW algorithm in the ROM is no good to us, and we must rewrite one of our own. The decision process of whether an individual dot composing part of a line is to be plotted or not is still, however, tremendously easy.

What we do is to construct a table, at address 8000h, of 100h bytes. Each entry in the table corresponds to a pixel-column from the screen. Whenever we plot, or attempt to plot, a point in the screen, then we must examine the table entry corresponding to the column number of the point. The table contains the height, in pixels, of the uppermost plotted point on the screen in the given column. If the point to be plotted lies above this point then it may be safely plotted and the table entry updated. If the point to be plotted lies below this point then it is hidden, and should not be plotted. If we now take a look at the machine code itself, we shall see this algorithm in detail. I shall explain the workings of each subroutine as we come to

Routines

The first subroutine is called G_PLOT (address 8100). This is the subroutine which attempts to PLOT a point (whose screen

Figure Four

These are the calculator memories used by the program. Note that the first six of these variables are multi-purpose, so that different variables are stored there at different times.

Any line-segment drawn by the program is defined as being either "horizontal-ish" or "vertical-ish", depending on its slope, for "horizontalish" lines, the FORWARD coordinate is always the X coordinate, and the TRANSVERSE coordinate is always the Y coordinate. For "vertical-ish" lines the reverse is true, with the FORWARD coordinate being the Y coordinate, and the TRANSVERSE coordinate being the X coordinate.

MO	drawX dispF	DRAW displacement in X direction. DRAW displacement in forward direction.
M1	drawY	DRAW displacement in Y direction.
INIT	dispT	DRAW displacement in transverse direction.
	ratio	The ration displ/dispF.
M2		
MZ		X coordinate of next point on line.
112	lineF	Forward coordinate of nex point on line.
M3	lineY	Y coordinate of next point on line.
	lineT	Transverse coordinate of next point on line.
M4	plotX	X coordinate of point to PLOT.
	plotF	Forward coordinate of point to PLOT.
M5	plotY	Y coordinate of point to PLOT.
	plotT	Transverse coordinate of point to PLOT.
M6	X1	Lower bound for X (see Figure 3).
M7	Y1	Lower bound for Y (see Figure 3).
M8	X2	Upper bound for X (see Figure 3).
M9	Y2	Upper bound for Y (see Figure 3).
MA	HX	Step size dividing X axis (see Figure 3).
MB	YH	Step size dividing Y axis (see Figure 3).
MC	Zscale	Amount by which Z coords must be multiplied.
MD	XYscale	Half of amount by which X and Y
		coordinates must be multiplied.
ME	х	General X coordinate (3D).
MF	Ŷ	General Y coordinate (3D).

coordinates are held in memories M4 and M5). It compares the coordinates given with the column table, in the manner described above, and PLOIs the point only if it is not hidden.

The second subroutine is G_DRAWTO (address 8128). This is my own version of the DRAW algorithm. It will draw a line beginning at the point whose screen coordinates are held in memories M4 and M5, and ending at the point whose screen coordinates are at the top of the calculator stack, in the order X,Y. Instead of actually plotting each point on the line, however, it will subject each point to the G_PLOT algorithm above, to decide whether or not it is hidden.

Next we have a nice easy subroutine, G_CLEAR (address 818B). All this does is to empty the column table ready for each pass.

The next subroutine is called G_CONVERT (address 8189). Its purpose is to convert threedimensional graph coordinates to two-dimentional screen coordinates. It takes the graph coordinates X and Y from memories ME and MF respectively, calculates the graph coordinate Z using the subroutine provided by the user, and will then proceed to calculate the screen coordinates *plotX* and *plotY* from the graph coordinates X, Y and Z, using an isometric projection algorithm similar to that in Part Two of this series. On exit, the screen coordinates *plotX*, *plotY*, are left on the calculator stack, in that order.

Then we have the subroutine G_PLOT_3D (address 81C4), which is used to plot the endpoints of the lines. On entry the graph coordinates X,Y must be stored in memories ME and MF. The subroutine will convert these to screen coordinates before attempting to plot the point.

DRAWTO_3D (address G 81DO) is very similar. It takes the graph coordinates X and Y from memories ME and MF, and converts them to screen coordinates, and then proceeds to draw a line from sceen coordinates M4,M5 to the point calculated, hiding any points which need to be hidden. The subroutine also tests whether or not BREAK is pressed, so that you can break out the program before it's finished by pressing BREAK or CAPS-SHIFT/SPACE.

The subroutine G_GRID (address 81DD) is the main algorithm for drawing the grid. It is in three parts. The first part is concerned with initialisation. It creates the sixteen memories required by the program and initialises memories M6 to MD. The values for M6 to MC are taken from the calculator stack, and are the first seven parameters supplied by FN G. The value for MD has to be calculated, and this is done here. The final two parts are the first and second pass of grid drawing. On each pass an outer loop varies Y (or X) for each curve, whilst an inner loop varies X (or Y) for different point along that curve. Finally, the calculator memories are restored to normal. Note that on entry HL must contain the function subroutine address.

The final subroutine in the program is called FN_GRID (address 8264), and it is this subroutine which transfers the parameters supplies by FN G onto the calculator stack (and the last one into HL) before leaping into G_GRID to draw the actual graph.

The subroutine DEMO_FN (address 827A7 is not a part of the main program. It is, rather, an example program, intended to be replaced by your own efforts, as described earlier.

This program concludes the TECHNICAL GRAPHICS series. We shall give graphics a break, for a while, but graphics enthusiasts have no fear. A new series entitled 3D-GRAPHICS is planned for the not-too-distant future. Until then, there'll be some surprises. Good programming everyone.

Lettahead+/Dumpy Bradway Software £8.50/£9.00

rom

nd nrt

YY,

k,

e

st

1

A

m

is

U

It

Recently, Carol Brooksbank gave some beautiful examples of screen dumps, posters and tickets, with hints on how to produce them (ZX, Feb 87). One of the difficulties of this sort of thing is that you need a good collection of dump routines to fit your printer/interface combination. As there are lots of interfaces and printers, you can be left with quite a problem to get your masterpiece printed, sometimes soluble, it's true, but only if you are prepared to spend a lot of time.

Bradway Software have been producing programs that are, literally, just the ticket. Two programs, in particular, sort out virtually all these sorts of problems, enabling you to product a variety of machine code dumps in an enormous range of printer/interface combinations.

Letta-head plus is designed primarily to allow you to print letterheads. labels or small tickets. A special feature lets you produce labels, three in a row if necessary, and a variant of this gives you ready-outlined cassette labels.

Cassette, microdrive or Opus disc versions of the programs are available for an additional £1.50. Typical of the care taken to cover all combinations is the inclusion of a Wafadrive version on side B of the cassette; this is because the Wafadrive uses much more of the Spectrum RAM for its system variables, buffers and directories than a microdrive, and it was therefore impossible to include the Wafadrive printer interface version within the main program.

The program itself comes with a choice of five assorted print styles already available, and a further twenty replacements which can be selected from a menu and loaded: or you can load in your own favourite fonts or use a font-editing/designing program (also supplied) to create your own designs. The program enables you to print to any part of the screen in one of these fonts, put a box round it, invert an area, scroll any part of the screen in any direction (grand if you want to centre things), invert or erase an area and put in a grid to help planning. The art subroutines are pretty rudimentary (plot, draw, arc, circle and rapid fill); this is not a substitute for a graphics program, nor was it intended to be so. Any SCREEN\$ from such a program can, however, be loaded, edited and used as part of the display: a scratchpad/memory is provided to help

ZX Computing Monthly · April 1987

you with this and allow you to merge one SCREEN\$ with another.

A strength and a weakness of the program is that a large amount is in BASIC, which means that it is very user friendly (although system errors have not been trapped), readily adapted, and, most important of all, can be restarted on crashing without losing the picture. It also means that cursor movement, erasing and printing to the screen are all fairly slow, and one would not want to use this program for printing out many pages of fancy text.

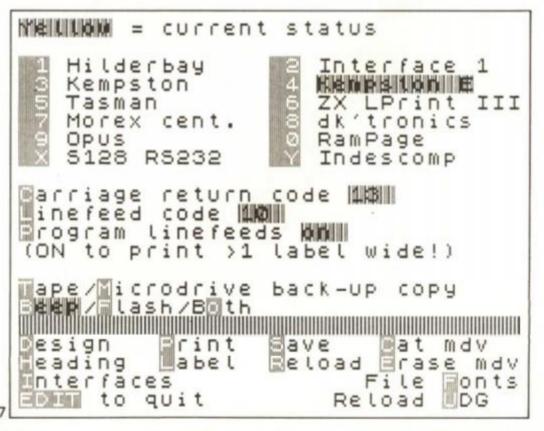
The best feature is the way the program will deal with a huge range of printer/interface combinations. In addition there are hints and tips for dealing with "not quite Epson-standard" printers including the Brother and Centronics GLP, and even the "not nearly Epson-standard" Smith Corona Fastext 80, for which a special machine code patch is included. All in all, I found this to be a utility program which has had a great deal of thought put into it, is very well documented and, within its limitations, does what it was intended to do with a minimum of user-hassle, and I would recommend it.

Unlike lettahead, Dumpy does not have built-in type fonts and design capabilities. What it does is to assemble from its comprehensive library of short routines a range of stand-alone, relocatable machine-code screendump programs which will suit your printer/interface combination. Dumpy allows you to choose between normal or sideways dumps, plain or shaded dumps, and there is a whole range of widths, heights and printer densities to choose from. In addition, one can specify an area of screen and use an auto-start to skip over blank lines at the start or finish of the picture.

If you have done something silly like trying to locate the machine code in the middle of the BASIC program area, a large black warning appears on screen, but you are still allowed to proceed: in other words it is designed both for the nincompoop and those who blind us with science. Finally, you get the option of saving the code and/or testing it, for which a coloured screen is loaded.

Again, this program has been carefully put together with a comprehensive 12-page handbook neatly printed in stiff card covers and including a helpline for those in need.

Both programs are available from Bradway Software on cassette at £8.50 for Dumpy 3 and £9.00 for lettahead+, microdrive cartridges or Opus discs £1.50 extra, including post and packing.



UTILITIES



This month, Toni Baker opens up a new channel to the 128's RAMdisc facility.

his is the final part in the Streams and Channels series, and this is an article for people who own either a Spectrum 128 or a Spectrum 128 +2. This month's new channel introduces SERIAL FILES to the 128K machines.

People who have Interface Ones and Microdrives will already be used to serial files on microdrive cartridge. In this case you open a microdrive file either as a READ file (if the file already exists on microdrive) or a WRITE file (in which case the file must be created on microdrive). You can print text to a WRITE file, and then CLOSE and OPEN it (so that it becomes a READ file) and you may then input your text as either strings or numbers into a BASIC variable.

RAMdisc

RAMdisc files work in exactly the same way, except that you don't need an Interface One. When you first OPEN a RAMdisc file for writing, a file with a given name is created on the Spectrum's so-called 'silicon disc'. Text or numbers may then be printed into this file. Once the channel is closed no more printing to the file is possible. The file may, however, be re-OPENed as a read-file, in which case whatever is in the file may be input into a BASIC variable. As with microdrive files, RAMdisc files must be CLOSEd once all the data has been printed to, or input from, the file. If a WRITE file is not closed then some or all of the data may be lost, as it will not be cleared from a special buffer. If a READ file is not closed then the consequences are less serious, however, each RAMdisc channel requires more than ½K, which may only be reclaimed by closing the file. You should always close such a file once you have finished with it.

Once a file has been opened, it will appear in the RAMdisc catalogue, which you can verify by typing CAT! in BASIC. It is impossible to LOAD a RAMdisc serial file using a LOAD command, however it is possible to ERASE a RAMdisc serial file in the usual manner, by entering ERASE! "filename". You should never ERASE a RAMdisc serial file which is still in use (ie. which still has a stream attached to it). The machine code program does in fact protect itself from this eventually, so such an error would not be fatal, however you will certainly get spurious results if you break this rule.

Silicon disc

The key to how the machine code program works is the manipulation of the memory organisation known as the silicon disc, or RAMdisc, which is normally used to save programs, data, or machine code for as long as the machine is switched on. RAMdisc files are much faster than microdrive files, but the whole of RAMdisc is erased when the machine is switched off. RAMdisc serial files will, of course, suffer from precisely these advantages and disadvantages.

The RAMdisc memory itself is primarily organised by the CATALOGUE, which is an index to all files saved in RAMdisc. The CATALOGUE resides in RAM page seven. It is effectively a stack which begins at address 7EBFF and grows downwards, with each entry taking twenty bytes. Figure Two shows the meanings of these twenty bytes, with IX pointing to the first of these bytes. At the end of the catalogue stack is a twenty byte "End-of-catalogue" marker, only three bytes of which are used. The system variable (SFNEXT) points to this marker, and is effectively the stack-pointer for this catalogue stack.

So long as we keep the catalogue in its required format, we can manipulate the RAMdisc organisation itself from machine code. This is the aim of this issue's program.

issue's program. The RAMdisc files themselves begin in RAM page 1, and grow upwards through RAM pages 3, 4, 6 and 7 (care is taken to ensure that RAMdisc files do not collide with the catalogue stack). To avoid any problems with this strange pagenumbering, all addresses in RAMdisc are "page-coded". This means that one register will hold a page-code, while another register-pair will hold an actual physical address. These page codes are 0, 1, 2, 3 and 4 sequentially for RAMdisc files, with page-code 5 being the conventional notation for normal (48K) RAM.

Channel 'R'

We shall call our new channel "R", which stands for RAMdisc serial-file. This is not to be confused with the ROM's internal "R" channel, which is used for inserting bytes into normal (48K) dynamic RAM.

R CHANNEL INFORMATION BLOCK

IX	+	1B:	R_BUFFER	Buffer storing current record.
IX	+	19:	R_RECLEN	Length of record within buffer.
		Bit O:		Reset for a READ file; set for a WRITE file.
		Bit 1:		Set if End-Of-File at end of record, reset otherwise.
		Bits 7 to	2:	Not used.
X	+	18:	R_CHFLAG	Various flags, defined as follows:
IX	+	OE:	R_CHNAME	Filename.
IX	+	OD:	R_CHREC	Record number within file.
IX	+	OB:	R_CHBYTE	Pointer into buffer.
IX	+	09:	R_LEN	Length of channel information block (= 021B).
IX	+	07:	R_CLOSE	Address of RAMdisc file close routine (= B960).
IX	+	05:	R_IDEN	New channel identifier (= 1234h).
IX	+	04:	R_NAME	Name of channel (= "R").
IX	+	02:	R_IN	Address of RAMdisc file input routine (=B7D4).
IX	+	00:	R_OUT	Address of RAMdisc file output routine (=B92B).

Figure 1

to

ge

\$

te

Ŷ

It.

SC

e

W

)t

ld

2

1

Internal-channel[:]R" is quite interesting in fact. It is permanently attached to stream minus-once, so to use it from machine code all you have to do is select stream minus-one as the current stream (by loading A with FF and calling address 1601h). It is impossible to use from BASIC. Prior to selecting stream minus-one the system variable K_CUR must be made to point somewhere into dynamic RAM. Printing to stream FF will then insert characters into dynamic memory at the point indicated by (K_CUR).

Our new channel is also called "R", but its use is much more exciting — and of course it MAY be used from BASIC.

We require a channel Information block over ½K in size. Most of this is in fact a huge 0200h byte buffer. For reasons of speed, the buffer is used most of the time, with RAMdisc itself only being accessed once the end of the buffer is reached. It is of course important to realise that

CATALOGUE INDEX INFORMATION

the location of a RAMdisc file is not constant — it may move either if another file is erased, or if more bytes are inserted into another RAMdisc serial file. This means that the file has to be relocated every time we wish to read or write into it. To save time we make use of a temporary buffer virtually all of the time.

Figure One shows the actual organisation of the channel information block for our R channel. Note that R_CHREC, R_RECLEN, and bit one of R_CHFLAG are used only if the file is a READ file. The remaining variables are used for both types of file.

To interface with BASIC, an example machine code program is appended to the end. Essentially, a RAMdisc serial file may be opened by loading the A register with the stream number of the stream to be opened, whilst the actual filename is stored in the system variable N_STR1 at address 5B67, and then calling the label R_OPEN. Four additional entry points are included, labelled OPEN_4, OPEN_5, CLOSE_4 and CLOSE_5. Calling OPEN_4 will open a RAMdisc serial file called "FILE1" and attach it to stream four. Similarly, calling OPEN_5 will open a RAMdisc serial file called "FILE2" and attach it to stream five. The routines CLOSE_4 and CLOSE_5 will of course close these new channels.

This means that the new channel may easily be used in BASIC. Take a look at Figure Three. It contains a BASIC program which demonstrates the RAMdisc serial files at work, first as WRITE files, then as READ files. Try it — you may be surprised at how fast it all works.

Of course you won't always want your files to be called "FILE1" or "FILE2", and you won't always want to use streams four or five. That is why the more general entry point R_OPEN is included, which, as has already been stated, requires that A

IX + 00:	SF_NAME	Filename.
IX + OA:	SF_START	Page-coded address of start of file.
IX + OD:	SF_LEN	Total number of bytes in file, including header info.
IX + 10:	SF_END	Page-coded address of byte beyond end of file.
IX + 13:	SF_FLAG	Reset unless catalogue information incomplete,
		(ie reset normally).

Figure 2

SPECTRUM PROGRAMMING

TREAMS	1000 REM WRITE FILE DEMO
	1010 RANDOMIZE USR 47713: REM OPEN #4."R FILE1"
AND	1020 RANDOMIZE USR 47720: REM OPEN #5,"R_FILE2"
	1030 FOR I = 1 TO 512
133131210	1040 INPUT "": PRINT I
ANNELS	1050 PRINT #4;2*I
	1060 PRINT #5;I*I
	1070 NEXT I
contains the stream number,	1080 RANDOMIZE USR 47736: REM CLOSE #4
and (N_STR1) contains the filename (with trailing spaces if	1090 RANDOMIZE USR 47740: REM CLOSE #5
required). You will have to write your own machine code to	1100 REM READ FILE DEMO
patch any other combination	1110 RANDOMIZE USR 47713: REM OPEN #4, "R_FILE1"
into BASIC, utilising this routine. The potential for streams and	1120 RANDOMIZE USR 47720: REM OPEN #5, "R_FILE2"
channels is limitless. It is theoretically possible, for	1130 FOR I = 1 TO 512
instance, to have a channel which utilises a RANDOM	1140 INPUT #4;A
ACCESS FILE, or INDEXED FILE, in	1150 INPUT #5;B
RAMdisc – though the program would have to be much more	1160 PRINT A,B
complicated. I have shown you enough of the potential use for	1170 NEXT I
streams and channels to whet your appetite a little, and there I	1180 RANDOMIZE USR 47736: REM CLOSE #4
shall leave you. If demand is	1190 RANDOMIZE USR 47740: REM CLOSE #5
high enough, I may return with more. Good programming everyone, and may the force be	1200 STOP
with you.	

Figure 3

ERRATUM

In OPEN_NEW at address BO6D (Streams and Channels Part Two, January Issue, page 68) there is an instruction missing. The instruction is POP BC (hex code C1). It should be the eleventh instruction of the routine, occurring between OR C and JR Z,OPEN_NEW_2. Sorry about that.

Figure 4

The full	lowing are year	tored routines in the 3	pectrum's ROM C. Notice that there are two	CB		NRT Z	Heturn if using standard RAM.
alternat	tive such vecto	or tables, one for the	Spectrum 128 and one for the 128+2. This is	C174		307 6.8	
because	the two machine	nes have different HOP	. If the RON of the 120+2 is changed at some	00		KET NI	Neturn unless HL has crossed
indefina	ate point in th	he future, then it will	be necessary to rewrite this table further.				a page boundry.
				CHF4		uar 6.M	Correct aliress in ML.
		ORD 36PC (Spectrum	120 only)	05		180 5	Decrement page code.
C 54005	V_SRRCH	JF 05AC	Generate an error report.	09		1.82	Beturn.
036410	V_FAIE	JP 1064	Change current R&M page.				
C3971C	V_NEWCAT	JF 1097	Create new entry in catalogue.	The foll	wing subroull	ne works a bit like a glor	ified LUDR instruction, which works in
039310	V_SPACE	JP SCF3	Ensure enough space in RAMilso area.	RAMBLES (tres as well a	s in standard senory. Its	action is threefold: (1) Decrement BHL
031210	V_FIND	JF 1012	Fild catalogue entry for filenane.	and HEA	(2) Lost one	hrie from address (NEL) t	o address (BHL*); (5) If BHL is not
C5561D	V_CATION	312 1056	Tidy up last catalogue entry.		CDE then go b	1.	
		ONG BEFC (Spectrum	128 + 2 only)			CRG 171A	
030305	V_ERROR	JE 05CB	Generate an error report.	CD0837	R TRANSFER	CALL BTOR, DEC BEL	Secrement page-coded address in BHL.
038350	V_PAGE	JP 1083	Change current RAM page.	29		NOX	and the set of the second second second
C5361C	V_NEWCAT	JF 1036	Create new entry in catalogue.	CDOK97		CALL B7OK, DEC_DEL	Decrement sage-coded address in BHL*
C3121D	V_SFACE	JP 1012	Ensure enough space in RAMInc area.	19		IDX	Contraction and Contraction and Contraction
033110	V_FIND	JP 1231	Find catalogue entry for filename.	70		LD A.B	Al= paging code of FRCM address.
C3751D	V_CATEND	J.F 1075	Tidy up last catalogue entry.	CDFF 16		CALL MOT, V PAGE	Page in the FROM memory page.
			Strate of other second second of	76		10 A. (ML)	Are byte to load.
The rest	of the progra	in will be the name, wi	ichever version of the Spectrum you have.	75		FUCH AF	Stack this Syte.
The foll	lowing subrouts	ine will decrement a pu	ge-coded address held in register-triplet INL.	29		HDX	
				78		LD A, B	As paging code of TO address.
120		CEG BITCHE		COFP36		CALL MOFF.V PAGE	Fage in the 70 senory page.
28	DHE_BHL	DEC HL	Decrement ML.	F1		POF AF	Are byte to load.
78		LD A.B	At- page code.	77		LD (RL),A	Load byte into memory as required.
F805		CP 05		29		HXX.	the second

	S_TRANS EL_2		At- paging code of FROM address.	Di		POP DE	DE'se length of record.
9		CPC		C1		PCP DC	IC'1s 2008 * record number + 1.
0305		JR NZ.R_THANSFER	Loop back if not equal to the	00801		FOF IX	IX: points to channel info area.
			paging code of the limiting address.	107519		LD (1_HECLEN),E	
15.2		SBC HL, DE	Set zero flag if address = limit.	00721A		LD (R_SECLEN+1), D	Store length of record.
4		ADD HL, DE	(ADD HL,DE does not affect zero flag)	D085		PADR IN	
101		JR NU, R_TRANSFER	Loop back unless limit has been	81		FOF NL	ML's points to channel information
			reached.	011800		15 80,0018	
÷ .		8.87	Beturn.	09		ADD HL. DC	HL's points to
2				1 C		and online	the R-channel buffer.
-	automation will	coloulate the inconcoled	address which is 3C bytes further	19		ADD HE., DE	NL's points to byte following
		that IC is always less than					current record.
C I FOR	Antes 14 monument	cost to the standa take cost	4000014	and and		10.0.01	
				0605		LD B.05	D' I= 05. signalling "standard RAM
		CRG B75A		D9		X.CI	Use normal registers.
•	ASD_ARL, NC	ADD ML, BC	Increment HL by HC bytes.	20C31948		RES 1, (R_CHFLAG)	Signal "Not end of file block".
105		CF 05		08		IX AF, AD .	
8		ANT Z	Return if using standard RAY.	30		NET NO	Beturn unless end of file block.
174		BIT 6.W		IDC918CK		SHT 1.(N_CHFLAG)	Signal "Red of file block".
1		NET ML	Neturn unless page boundry crossed.	09		B.HT	Return.
10 T		SHT 7.8					
EF 4		207 6.8	Correct address in HL.	This subr	couting actually	y measigns the R-channel buf	fer in preparation for use with a
		ENG A	Increment page code.	READ char	nel. Note that	it calls the B_TRANSFER out	broutine from label R_TRANSFER_? in
		1.177	Beturn.	order to	deal with the	zero case, when the buffer	is to be considered appty.
the walk	endine will an	urch for the file whose name	is specified in the channel			ORG 8705	
				CD5DR7	#_ABEDGW	CALL BUSD, B_MATCH	Match Buffer with RANLinc segment.
			an error if the file does not exist.	CD5087		CALL M750, B_TRANSFER_2	Copy bytes into buffer.
serve 3	it will point to	o the catalogue entry.		8407	R_HOY_SKIT	LD (R_CHINTH).00	
		and share		10360000		LD (R_CHENTE).00	Reset pointer into buffer.
		ORC BTAT		09		NET CHERTRY, OU	Return.
85	FIND_FILS	DOUGH IX		16			
		POP NL	His points to channel information.	-	faller to a	NUT IN A STATE OF A STATE OF A STATE	It inclutes that can be at
00800		1.D MC.COOR		100000000			It isolates INPOT from INERTS and
1		ADD HL, BC	HL: points to filemane.	deals wit	h each accordi	ngly.	
EA.		LD C. CA	BC:= length of filename (ten).				
1758		LD 18, 5967, N_UTR1	DEs points to system variable.			ORG 8724	
80		LUER	Copy filename into mystem variable.	2A3050	B_INPUT	10 HL. (MRR_0P)	HIs points to error return address
0897		CALL STOR, V_FIND	Find catalogue entry for this mase,	58		LD R.(HL)	
		NIT BE	Return if file exists, with IX	25		INC SL	
		757 Pa		56		LD D. (11.)	lifts error return address.
		ALL & RATES IN CONTRACT	pointing to catalogue entry.	217910		LD HL, 107F, KD MOHOR	
2 C 36		CALL DEFC, V_ERDER	Generate error neanage	47		AND A	
1		26270 23	"h File does not exist".	1052		SINC HE. DE	
						TOTAL CONTRACTOR OF THE PROPERTY OF	ALCO DE ACIENCIA CONTRA ANNO 11
		and sould be made on the budd	the first the state of the state of the	2021		10 NZ.0 INCRY	Jusp if dealing with INCHYS.
e nest	supporting 18 :	marilines of workey of risk peri-	fer for R-channel with the			and the second second	
				10783050		1D SF, (AMM_SF)	Clear machine stack as far as
orrespo	nding Trailon of	RANGING MEMORY. The subrout	ine will leave NHL pointing to the	10735050		10 09,(000_09)	Clear machine stack as far as return from EDITOR routine.
crrespo Lest by	nding region of te beyond the N	RANGING Memory, The subrout D'Elec segment, CDE pointing	ine will leave BHL pointing to the to the start of the Märdine segment,	10783050 81		LD SP,(KMR_SP) POP NL	
creaport Lost lyt of 342.*	nding region of te beyond the 30 pointing to the	RAMAise nemory. The subrout D'disc segment, CDE pointing + first byte beyond the corr	ine will leave HE pointing to the to the start of the NAMilec segment, exponding region in the R-channel				
irst lyt d HL* dfer.	nding region of te beyond the 30 pointing to the 1t will also ely	MANDies memory. The subroat Dilas segment, CDS pointing first byte beyond the corr pal whether or not this is	ine will leave NEL pointing to the to the start of the NAPHine segment, exponding region in the R-channel an end-of-file block. It requires	87		POP NL	return from KDITCH routine.
irst lyt d HL* dfer.	nding region of te beyond the 30 pointing to the 1t will also ely	RAMAise nemory. The subrout D'disc segment, CDE pointing + first byte beyond the corr	ine will leave NEL pointing to the to the start of the NAPHine segment, exponding region in the R-channel an end-of-file block. It requires	81 81	B_INNUT_LOOP	POP HL FOP HL	return from KDITCH routine.
irst lyt d HL* dfer.	nding region of te beyond the 30 pointing to the 1t will also ely	SUMMiss memory. The subroat Diffic segment, CDE pointing first byte beyond the corr pail whether or not this is a to the charged information	ine will leave NEL pointing to the to the start of the NAPHine segment, exponding region in the R-channel an end-of-file block. It requires	81 81 223050	N_INVO7_LOOP	POP NL POP HL LD (100_SP), NL	return from KDITCH routine. Restore cornal error return addres
orrespon trat byt of DHL* dfer. 1 wt IX	nding region of te beyond the 30 pointing to the 1t will also significantly points	SUMMiss memory. The subroat Dilas segment, CDE pointing first byte beyond the corr pail whether or not this is a to the charged information ONG \$750	ine will leave HE, pointing to the to the start of the NAUMine segment, exponding region in the N-champel an end-of-file block. It requires block.	81 81 225550 005300 F805	9_13047_LOOP	POP NL POP HL LD (190_SP),HL CALL R005,R_INGR CP OD	return from EDITOR routine. Restore normal error return addres Input a single character into A.
orrespon trat byt of DHL* offer. 1 wt IX 1	nding region of te beyond the 30 pointing to the 1t will also ely	RANGING MEMORY. The subroat DELEG Segment, CDE pointing first byte beyond the corr pail whether or not this is a to the channel information CRE MTSD FUGH IX	ine will leave NEL pointing to the to the start of the NAPHine segment, exponding region in the R-channel an end-of-file block. It requires	E1 E1 225050 C00508 FR00 C8	9_13047_LOOP	POF NL PCP HL LS (199_SF), ML CALL D005, R_INGAY CP OD NUT 2	return from KDITCH routine. Restore cornal error return addres
orrespon not lot of DEL ¹ offer, 1 wt IX : R5 RED	nding region of te beyond the 30 pointing to the 1t will also significantly points	RANGING memory. The subroat Dilac segment, CDE pointing first byte beyond the corr pail whether or not this is a to the channel information ORG BT5D FULH IX LD A.(8_CMPAC)	ine will leave HEL pointing to the to the start of the Maining segment, exponding region in the R-channel an end-of-file block. It requires block. Stack channel info address.	81 81 223550 670336 F802 C8 F30283778	8_13047_LOGP	POF NL POF HL LD (120_SF),ML CALL D005,R_INGY CP OD NUT Z SIT 7,(91AG_K)	return from EDITOR routine. Restore normal error return addres Input a single character into A. Return if character is "enter".
errespon not byt d 302* dfer. 1 at IX : 05 0500	nding region of te beyond the 30 pointing to the 1t will also significantly points	RANGING memory. The subroat Dilac segment, CDE pointing first byte beyond the corr mal whether or not this is a to the channel information CDE 3750 FULH IX LD A.(8_C1918C) FULH AS	ine will leave HEL pointing to the to the start of the Madding segment, exponding region in the R-channel an emd-of-file block. It requires block. Stack channel info address. Stack record number to match.	81 81 223590 CD0386 FR03 C8 F30283778 2007	9_13347_LOOP	POF ML PCP HL LD (120_SF),ML CALL D005,R_INGX CP OD NUT Z DIT 7,(91AG_K) JN NZ,R_INPV7_P	return from EDITOR routine. Restore normal error return addres Input a single character into A.
errespon not byt d 302* dfer. 1 at IX : 05 0500	nding region of te beyond the 30 pointing to the 1t will also significantly points	RANGING memory. The subroat Dilac segment, CDE pointing first byte beyond the corr pail whether or not this is a to the channel information ORG BT5D FULH IX LD A.(8_CMPAC)	ine will leave HEL pointing to the to the start of the Madding segment, exponding region in the R-channel an emd-of-file block. It requires block. Stack channel info address. Stack record number to match. IX: points to catalogue entry.	81 81 223550 CD0356 F805 C8 F3058778 2007 F522	#_INH#_LOOP	POF ML PCP HL LD (120_SF),ML CALL D003,R_INGAT CP OD NUT Z hIT Z hIT 7,(91AG_K) JN N2,R_INGAT_P CP 22	return from EDITOR routine. Restore cornal error return addres Input a single character into A. Return if character is "enter". Jump if doing INGUT LINE.
arrespo inst by d HE. dfer. wt IX H5 fH05 df37	nding region of te beyond the 30 pointing to the 1t will also significantly points	RANGING memory. The subroat Dilac segment, CDE pointing first byte beyond the corr mal whether or not this is a to the channel information CDE 3750 FULH IX LD A.(8_C1918C) FULH AS	ine will leave HEL pointing to the to the start of the Madding segment, exponding region in the R-channel an emd-of-file block. It requires block. Stack channel info address. Stack record number to match.	81 81 225550 CD0536 F803 C8 F8035778 2007 F522 2005	#_INHT_LOOP	POF ML POF ML LD (120_SF),ML CALL 1003,R_INGAT CF OD NET Z hIT 7.(11AG_K) JB N2.R_INFVT_F CF 22 JB N2.R_INFVT_F	return from EDITOR routine. Restore cornal error return addres Input a single character into A. Return if character is "enter". Jump if doing INJUT LINE. Jump unless chr is "quotes".
errespon erst byt of 302.° dfer. 1 wt 12 05 07800 0 4737	nding region of te beyond the 30 pointing to the 1t will also significantly points	RANGING memory. The subroat Dilac segment, CDS pointing first byte beyond the corr mal whether or not this is a to the channel information CDG 9750 FULH IX LD A.(R_CD980C) FULH AF CALL 8747.FIND_FILE	ine will leave HEL pointing to the to the start of the Madding segment, exponding region in the R-channel an emd-of-file block. It requires block. Stack channel info address. Stack record number to match. IX: points to catalogue entry.	81 81 223550 CD0356 F805 C8 F3058778 2007 F522		POF ML PCP HL LD (M20_SF),ML CALL D003,R_INGAY CP OD NET Z M2T 7,(MLAG_K) JB N2,R_INFV7_F CP 22 JR N2,R_INFV7_F CALL CF05,ADQ_CHOM_1	return from EDITOR routine. Restore cornal error return addres Input a single character into A. Return if character is "enter". Jump if doing INJUT LINE. Jump unless chr is "quotes". Segister quotes twice.
arreapon inst byt dist. dist. dist. dist. arreapon arrea arrea arrea arreapon arrea are	nding region of te beyond the 30 pointing to the 1t will also significantly points	RANGING memory. The subroat Dilac segment, CDS pointing first byte beyond the corr pai whether or not this is a to the channel information CDG 9750 FULH IX LD A.(R_CHERC) FULH AS CALL 8747.FIND_FILE FOF NC	ine will leave HEL pointing to the to the start of the Maining segment, exponding region in the R-channel an emd-of-file block. It requires block. Stack channel info address. Stack record masher to match. IX: points to catalogue entry. Eve record masher.	81 81 225550 CD0536 F803 C8 F8035778 2007 F522 2005	9-12544-5 9-12544-root	POF ML POF ML LD (120_SF),ML CALL 1003,R_INGAT CF OD NET Z hIT 7.(11AG_K) JB N2.R_INFVT_F CF 22 JB N2.R_INFVT_F	return from EDITOR routine. Restore cornal error return addres Input a single character into A. Return if character is "enter". Jump if doing INJUT LINE. Jump unless chr is "quotes".
errespon inst byt d HEL* dfer. 1 wt IX HSS HHSS HSSS HSSS HSSS HSSS HSSS HSS	nding region of te beyond the 30 pointing to the 1t will also significantly points	RANGING memory. The subroat Dilac segment, CDS pointing first byte beyond the corr pal whether or not this is a to the channel information CDG 9750 FULH IX LD A.(R_CHERC) FULH AS CALL 8747.FIND_FILE FOF RC LLA B	ine will leave HEL pointing to the to the start of the Maining segment, exponding region in the R-channel an emd-of-file block. It requires block. Stack channel info address. Stack record number to match. EX: points to catalogue entry. Ex: record number. Bis record number.	81 81 223550 CD0336 F803 C8 F3025778 2007 F522 2005 CD050F		POF ML PCP HL LD (M20_SF),ML CALL D003,R_INGAY CP OD NET Z M2T 7,(MLAG_K) JB N2,R_INFV7_F CP 22 JR N2,R_INFV7_F CALL CF05,ADQ_CHOM_1	return from EDITOR routine. Restore cornal error return addres Input a single character into A. Return if character is "enter". Jump if doing INDUT LINE. Jump unless chr is "quotes". Register quotes twice. Insert character into INDUT area.
17785poi 191 191 d 192.* dfer. 1 wt 18 05 07800 4737	nding region of te beyond the 30 pointing to the 1t will also significantly points	RANGING memory. The subroat Dilac segment, CDS pointing first byte beyond the corr pal whether or not this is a to the channel information CDG 975D FULH IX 10 A.(S_CORRC) FULH AS CALL 2747.FIND_FILE FOF RC ULA B 15 C.O1 SCP	<pre>ine will leave HEL pointing to the to the start of the Maining segment, exponding region in the R-channel an emb-of-file block. It requires block. Stack shannel info address. Stack record number to match. IX: points to catalogue entry. Bis record number. Bis record number. Bis record number x2. BCis 2005 * record matter + 1.</pre>	81 81 223590 CD0338 F803 C6 F3039778 2007 F222 2005 CD050F CD050F CD050F 1938	3_15397_2	POP NC. POP NC. POP HL LD (1990_NP, NL CALL 9005, R_INGOX CP 00 NNT Z SIT 7,(31AG_X) JB NL, R_INFOT_2 CP 22 JN NC, R_INFOT_2 CALL OP05, AD0_CNAM_1 CALL OP05, AD0_CNAM_1 JN R_INFOT_LOOP	return from EDITOR routine. Restore normal error return addres Input a single character into A. Return if character is "enter". Juep if doing INUUT LINE. Juep unless chr is "quotes". Register quotes twice. Insert character into INDUT area. Loop back to input rest of string.
17463po ret 197 d 302* dfer. 1 et 18 : 475 f800 d737	nding region of te beyond the 30 pointing to the 1t will also significantly points	SANdise memory. The subroat DELse segment, CDE pointing first byte beyond the corr pal whether or not Unie is a to the charcel information CDE FTSD FULH IX LD A.(F.CORBEC) FULH AS CALL STAT.FIND_FILE FOF BC ELA B LD C.OI SCF IX AF.AF'	ine will leave HEL pointing to the to the start of the Maining segment, exponding region in the R-channel an emd-of-file block. It requires block. Stack channel info address. Stack record number to match. EX: points to catalogue entry. Ex: record number. Bis record number.	81 81 223590 CD0338 F803 C6 F3039778 2007 F222 2005 CD050F CD050F CD050F 1938	3_15397_2	POP NC. POP NC. POP HL LD (1990_NP, NL CALL 9005, R_INGOX CP 00 NNT Z SIT 7,(31AG_X) JB NL, R_INFOT_2 CP 22 JN NC, R_INFOT_2 CALL OP05, AD0_CNAM_1 CALL OP05, AD0_CNAM_1 JN R_INFOT_LOOP	return from EDITOR routine. Restore cornal error return addres Input a single character into A. Return if character is "enter". Jump if doing INDUT LINE. Jump unless chr is "quotes". Register quotes twice. Insert character into INDUT area.
17463po ret 197 d 302* dfer. 1 dfer. 1 et 18 f ffer. 4737 e0 01 6300	nding region of te beyond the 30 pointing to the 1t will also significantly points	SANdise memory. The subroat DELse segment, CDE pointing first byte beyond the corr pal whether or not this is a to the channel information CDE 9755 FULH IX ID A.(P_CDEHC) FULH AS CALL 9747.FIND_FILE FOF BC BLA B ID C.(D SCF IX AF.AF' ID L.(SF_ISN)	<pre>ine will leave HEL pointing to the to the start of the Maining segment, exponding region in the R-channel an emb-of-file block. It requires block. Stack shannel info address. Stack record number to match. IX: points to catalogue entry. Bis record number. Bis record number. Bis record number x2. BCis 2005 * record matter + 1.</pre>	81 81 223590 CD0338 F803 C6 F3039778 2007 F222 2005 CD050F CD050F CD050F 1938	3_15307_2 rwing routine i	POP NC. POP NC. POP HL LD (1990_NP, NL CALL 9005, R_INGOX CP 00 NNT Z SIT 7,(31AG_X) JB NL, R_INFOT_2 CP 22 JN NC, R_INFOT_2 CALL OP05, AD0_CNAM_1 CALL OP05, AD0_CNAM_1 JN R_INFOT_LOOP	return from EDITOR routine. Restore normal error return addres Input a single character into A. Return if character is "enter". Jump if doing INDUT LINE. Jump unless chr is "quotes". Register quotes twice. Insert character into INDUT area. Loop back to input rest of string.
4727 6 382* 4 382* 4 382* 4 382* 4 382* 4 382* 6 4 4 4 4 4 4 4 4 4 4 4 4 4 4 4 4 4 4 4	nding region of te beyond the 30 pointing to the 1t will also significantly points	SANdise memory. The subroat DELse segment, CDE pointing first byte beyond the corr pal whether or not this is a to the channel information ORG FT5D FULH IX ID A.(P_COREC) FULH AS CALL B747.FIND_FILE FOF BC ELL B ID 0.01 SCF EX AF.AF. ID L.(SF_LEN) ID B.(SF_LEN) ID B.(SF_LEN)	<pre>ine will leave NEL pointing to the to the start of the NAMine segment, expanding region in the R-channel an emt-of-file block. It requires block. Stack channel info address. Stack record number to match. IX: points to catalogue entry. Bis record number x2. BC:= 2005 * record number + 1. Signal *Hnd of file block*.</pre>	81 81 223590 CD0330 F802 C6 F30285778 2007 F222 2005 CD050F CD050F CD050F S320 7be fel30	3_15307_2 rwing routine i	POP NC. POP NC. POP HL LD (1990_NP, NL CALL 9005, R_INGOX CP 00 NNT Z SIT 7,(31AG_X) JB NL, R_INFOT_2 CP 22 JN NC, R_INFOT_2 CALL OP05, AD0_CNAM_1 CALL OP05, AD0_CNAM_1 JN R_INFOT_LOOP	return from EDITOR routine. Restore normal error return addres Input a single character into A. Return if character is "enter". Jump if doing INDUT LINE. Jump unless chr is "quotes". Register quotes twice. Insert character into INDUT area. Loop back to input rest of string.
17745200 rat 107 d 3H2* dffer, 1 wit IX 1 4757 7000 00 00 00 00 00 00 00 00 00 00 00	nding region of te beyond the 30 pointing to the 1t will also significantly points	SANdise memory. The subroat DELEC segment, CDE pointing first byte beyond the corr pal whether or not this is a to the characel information ONG FTDD FULH IX LD A.(P_CONBC) FULH AS CALL 2747.FIND_FILE FOP BC HLA B 15 0.01 SCF EX AF.AF' LD L.(SF_LEN) 10 H.(SF_LEN) 10 A.(D_LEN-1) 10 A.(D_LEN-1)	<pre>ine will leave HEL pointing to the to the start of the Maining segment, exponding region in the R-channel an emb-of-file block. It requires block. Stack shannel info address. Stack record number to match. IX: points to catalogue entry. Bis record number. Bis record number. Bis record number x2. BCis 2005 * record mather + 1.</pre>	81 81 223590 CD0330 F802 C6 F30285778 2007 F222 2005 CD050F CD050F CD050F S320 7be fel30	3_15307_2 rwing routine i	POP NL POP NL LD (1905,R_INRA CALL 1005,R_INRA CP OD NUT 2 SIT 7,(S1AG_K) JB NL,R_INRAC_S CP 22 JB NL,R_INRAC_S CALL OP55,ADQ_CAR_1 CALL OP55,ADQ_CAR_1 JR R_INFAT_LOOP mpute a single character fr	return from EDITOR routine. Restore normal error return addres Input a single character into A. Return if character is "enter". Jump if doing INDUT LINE. Jump unless chr is "quotes". Register quotes twice. Insert character into INDUT area. Loop back to input rest of string.
verespon net by d BHL* dfer. 1 H5 H5 H5 H5 H5 H5 H5 H5 H5 H5	nding region of te beyond the 30 pointing to the 1t will also significantly points	SANdise memory. The subroat DELse segment, CDE pointing first byte beyond the corr pal whether or not this is a to the characel information ORS FTDD FULH IX LD A.(B_CONBC) FULH AS CALL B747.FIND_FILE FOP BC HILA B 15 C.01 SCF BX AF.AF' LD L.(SF_LEN) LD B.(SF_LEN-1) LD A.(DS_LEN-1) AND A	<pre>ine will leave NEL pointing to the to the start of the NAMine segment, expanding region in the R-channel an emt-of-file block. It requires block. Stack channel info address. Stack record number to match. IX: points to catalogue entry. Bis record number x2. BC:= 2005 * record number + 1. Signal *Hnd of file block*.</pre>	81 81 223590 CD0330 FR03 C8 FR03 C8 FR03 C8 FR03 C8 FR03 C0 507 FE22 2003 CD050F CD050F 1938 The fello A registo	3_15307_2 wing routine i er.	POP NL POP NL POP NL LD (100_NP,NL CALL R005,R_INGAY CP OD NUT 2 RIT 2 RIT 7,(SLAG_K) JB NL,R_INFOT_P CALL OP05,ADQ_CAR_1 CALL OP05,ADQ_CAR_1 JB R_INFOT_LOOP mpute a single character fr ONG Beo5	return from EDITCH routine. Restore normal error return addres Input a single character into A. Return if character is "enter". Jump if doing INUUT LINE, Jump unless chr is "quotes". Register quotes twice. Insert character into INUUT area. Loop back to input rest of string. We an R-channel and returne it in the
rrespon net by d 102* dfer. 1 65 65 60 64 60 66 60 66 60 7 1 4 7 2 7 1 4 7 2 7 1 1 1 1 1 1 1 1 1 1 1 1 1 1 1 1 1	nding region of te beyond the 30 pointing to the 1t will also significantly points	SANdise memory. The subrast DELse segment, CDE pointing first byte beyond the corr pal whether or not this is a to the characel information CDE FTSD FUER AS CALL STAT.FIND_FILE FOF NC HILA B 15 C.01 SCF 15 L.(SF_LEN-1) 15 L.(SF_LEN-1) 15 A.(H_LEN-1) AND A HDC FL.9C	<pre>ine will leave HEL pointing to the to the start of the MANDING segment, exponding region in the R-channel an end-of-file block. It requires block. Stack channel info address. Stack record masher to match. IX: points to catalogue entry. Bis record number. Bis record number. Bis record number x2. BCi= 200m * record masher + 1. Signal *Hnd of file block*. AUE:= length of file (17 bit).</pre>	81 81 81 223590 CD0330 FR03 C8 FR03 C8 FR03 C8 FR03 C0 5 C0 5 C0 5 C0 5 C0 5 C0 5 C0 5 CF C0 5 CF C0 5 CF C0330 FR03 C8 FR03 C8 FR03 C0 FR03 C0 FR0 FR03 C0 FR05 C0 FR05 C0 FR05 C0 FR05 C0 FR05 FR05 C0 F C0 C0 F C0 C0 F C0 F C0 C0 F C0 C0 F C C0 F C F C	3_15307_2 wing routine i er.	POP NL POP NL POP HL LD (1905,R_INGY CP OD NUT 2 EIT 7,(\$1AG_K) JB N2,B_INFVT_2 CF 22 JB N2,B_INFVT_2 CALL OP95,ADQ_CAAB_1 CALL OP95,ADQ_CAAB_1 JB B_INFVT_LOOP spute a single character fr CBC BE05 CALL 5B00,BMAF	return from EDITCH routine. Restore normal error return addres Input a single character into A. Return if character is "enter". Jump if doing INUUT LINE, Jump unless chr is "quotes". Register quotes twice. Insert character into INUUT area. Loop back to input rest of string. We an R-channel and returne it in the
rrespon net by d HE- ffer. 1 e5 e5 e5 e5 e5 e5 e5 e5 e5 e5 e5 e5 e5	nding region of te beyond the 30 pointing to the 1t will also significantly points	RANGING memory. The subrast DELEG segment, CDE pointing first byte beyond the corr pal whether or not this is a to the characel information CDE ETSD FUER AS CALL STAT.FIND_FILE FOF NC SLA S 15 C.01 SCP NK AF.AF. 15 R.(SF_1ES-1) 15 R.(SF_1ES-1) 15 A.(SG_1ES-1) ASD A EDC EL.SC SDC A.CO	<pre>ine will leave NEL pointing to the to the start of the NAMine segment, expanding region in the R-channel an emt-of-file block. It requires block. Stack channel info address. Stack record number to match. IX: points to catalogue entry. Bis record number x2. BC:= 2005 * record number + 1. Signal *Hnd of file block*.</pre>	81 81 81 223590 CD0330 FR03 C8 FR03 C0 FR03 C8 FR03 C0 FR03 C8 FR03 C0 FR03 C0 FR03 C0 FR03 C0 FR03 C0 FR03 C0 FR03 C0 FR03 C0 FR03 C0 C0 S0 C0 S0 C0 S0 C0 S0 C0 S0 C0 S0 C0 S0 C0 S0 C0 S0 C0 S0 C0 S0 C0 S0 C0 S0 C0 S0 C0 S0 C0 FR03 C0 C0 S0 C0 FR03 C0 C0 S0 C0 FR03 C0 FR03 C0 FR03 C0 FR03 C0 C0 S0 C0 FR03 C0 FR03 C0 C0 S0 FR03 C0 FR05 C0 FR05 FR05 C0 FR0 FR05 C0 FR05 FR05 C0 FR05 C0 FR05 C0 FR05 C0 FR05 C0 FR05 C0 FR05 C C0 FR05 C FR05 C C0 FR05 C C0 FR05 C C C0 FR05 C C C C0 FR05 C C0 FR05 C C C C C C C C C C C C C C C C C C C	3_15307_2 wing routine i er.	POP NL POP NL POP HL LD (1905,R_INGX CP OD NUT 2 EIT 7,(\$1AG_K) JB N2,B_INFVT_2 CF 22 JB N2,B_INFVT_3 CALL OP95,ADQ_CAAB_1 CALL OP95,ADQ_CAAB_1 JB B_INFVT_LOOP mpute a single character fr CHC B803 CALL 5B00,BWAF LD HL,(RETAIDE)	return from EDITOR routine. Restore normal error return addres Input a single character into A. Return if character is "enter". Jump if doing INGUT LINE. Jump unless chr is "quotes". Register quotes twice. Insert character into INGUT area. Loop back to input rest of string. om an R-channel and returne it in the Page in ROM 0.
rrespon net by d HE- ffer. 1 85 85 85 85 85 85 85 85 85 85 85 85 85	nding region of te beyond the 30 pointing to the 1t will also significantly points	SANdise memory. The subrast DELse segment, CDE pointing first byte beyond the corr pal whether or not this is a to the characel information CDE FTSD FUSH IX 10 A.(S_CDENC) FUSH AS CALL STAT.FIND_FILE FOP NC HIA B 15 C.OI 500 M. AF.AF. 15 J.(SF_1EN-1) 15 A.(SF_1EN-1) 15	<pre>ine will leave HEL pointing to the to the start of the MANdisc segment, exponding region in the N-channel an end-of-file block. It requires block. Stack channel info address. Stack record masher to match. IX: points to catalogue entry. Bis record number. Bis record number x2. BC1= 200h * record masher + 1. Uignal "Ned of file block". AUE:= length of file block". AUE:= length of remainder of file.</pre>	81 81 81 223590 CD0330 FR03 C8 FR03 FR03 C8 C8 FR03 C8 FR03 C8 FR03 C8 FR03 C8 FR03 C8 FR03 C8	3_15307_2 wing routine i er.	POF ML POF ML POF HL LD (1905,R_INGX CF OD NUT 2 EIT 7,(\$1AG_K) JN N2,B_INFVT_2 CF 22 JN N2,B_INFVT_2 CALL OF95,ADQ_CMAR_1 CALL OF95,ADQ_CMAR_1 JR R_INFVT_LOOP mpute a single character fr CHC B803 CALL 5B00,DWAF LD HL,(RETAIDE) FURH HL	return from EDITOR routine. Restore normal error return addres Input a single character into A. Return if character is "enter". Jump if doing INGUT LINE. Jump unless chr is "quotes". Register quotes twice. Insert character into INGUT area. Loop back to input rest of string. om an R-channel and returne it in the Page in ROM 0.
verespon net by d BHL* dfer. 1 K5 K5 K5 K5 K5 K5 K5 K5 K5 K5 K5 K5 K5	nding region of te beyond the 30 pointing to the 1t will also significantly points	RANGING memory. The subrast DELEG segment, CDE pointing first byte beyond the corr pal whether or not this is a to the characel information CDE ETSD FUER AS CALL STAT.FIND_FILE FOF NC SLA S 15 C.01 SCP NK AF.AF. 15 R.(SF_1ES-1) 15 R.(SF_1ES-1) 15 A.(SG_1ES-1) ASD A EDC EL.SC SDC A.CO	<pre>ine will leave HEL pointing to the to the start of the MANDING segment, exponding region in the R-channel an end-of-file block. It requires block. Stack channel info address. Stack record masher to match. IX: points to catalogue entry. Bis record number. Bis record number. Bis record number x2. BCi= 200m * record masher + 1. Signal *Hnd of file block*. AUE:= length of file (17 bit).</pre>	81 81 81 223590 CD0330 F803 C8 F30285778 2007 F522 2005 CD050F CD050F CD050F CD050F CD050F CD0558 ZA5A58 85 D9 C5	3_15307_2 wing routine i er.	POF NL POF NL POF HL LD (120_SF, ML CALL D005, R_IDENY CP OD NUT Z DIT 7,(91AG_K) JN N2, R_INPV7_2 CF 22 JN N2, R_INPV7_2 CALL OF95, ADQ_CNAM_3 CALL OF95, ADQ_CNAM_3 CALL OF95, ADQ_CNAM_3 JN R_INPV7_LOOP mpute a single character fr CHC D005 CALL 5B00, SWAF LD HL, (RETAIDE) FURH HL BOX PEEN BC	return from EDITOR routine. Restore normal error return addres Input a single character into A. Return if character is "enter". Jump if doing INGUT LINE. Jump unless chr is "quotes". Register quotes twice. Insert character into INGUT area. Loop back to input rest of string. om an R-channel and returne it in the Page in ROM 0.
rrespon net by d HE- ffer. 1 85 85 85 85 85 85 85 85 85 85 85 85 85	nding region of te beyond the 30 pointing to the 1t will also significantly points	SANdise memory. The subrast DELse segment, CDE pointing first byte beyond the corr pal whether or not this is a to the characel information CDE FTSD FUSH IX 10 A.(S_CDENC) FUSH AS CALL STAT.FIND_FILE FOP NC HIA B 15 C.OI 500 M. AF.AF. 15 J.(SF_1EN-1) 15 A.(SF_1EN-1) 15	<pre>ine will leave HEL pointing to the to the start of the MANdisc segment, exponding region in the N-channel an end-of-file block. It requires block. Stack channel info address. Stack record masher to match. IX: points to catalogue entry. Bis record number. Bis record number x2. BC1= 200h * record masher + 1. Uignal "Ned of file block". AUE:= length of file block". AUE:= length of remainder of file.</pre>	81 81 81 223590 CD0330 F803 C8 F30285778 2007 F522 2005 CD050F CD050F CD050F CD050F CD050F 1838 7be fellu A registi CD005B 2A5A5B 85 D9 C5 25	3_15307_2 wing routine i er.	POF ML POF ML POF HL LD (120_HF),ML CALL D005,R_IDGAY CP OD NUT Z D2T 7,(91AG_K) JN N2,R_INPV7_2 CP 22 JN M2,R_INPV7_2 CALL CF05,ADQ_CMAD_1 CALL OF95,ADQ_CMAD_1 JR R_INPV7_LOOP mpute a single character fr CMC D005 CALL 5B00,HWAF LD ML,(NETADDR) FUDH HL BOX PUDM DE	return from EDITOR routine. Restore cormal error return addres Input a single character into A. Return if character is "enter". Jump if doing INJUT LINE. Jump unless chr is "quotes". Segleter quotes twice. Insert character into INHUT area. Loop hack to input rest of string. om an R-channel and returns it in the Page in NOM O. Stack return address in NOM 0.
rrespon net by ffer. 1 ffer. 1	nding region of te beyond the 30 pointing to the 1t will also significantly points	SAMALes memory. The subrast DELse segment, CDE pointing first byte beyond the corr pal whether or not this is a to the characel information CDE STOD FUER AS CALL STAT.FIND_FILE FOF NC SLA S 15 C.01 SCP NK AF.AF. 15 R.(SF_LES) 15 R.(SF_LES) 15 R.(SF_LES) 15 R.(SF_LES) 15 A.(SS_LES+1) 15	<pre>ine will leave HEL pointing to the to the start of the MANdisc segment, exponding region in the N-channel an end-of-file block. It requires block. Stack channel info address. Stack record masher to match. IX: points to catalogue entry. Bis record number. Bis record number x2. BC1= 200h * record masher + 1. Uignal "Ned of file block". AUE:= length of file block". AUE:= length of remainder of file.</pre>	81 81 81 223590 CD0330 F803 C8 F30285778 2007 F522 2005 CD050F CD050F CD050F CD050F CD050F 1838 7he fell/ A registi CD0058 2A5A58 85 D9 C5 25 85	3_15307_2 wing routine i er.	POP NL POP NL POP NL LD (1990_SP, NL CALL 10005, R_IIRON CF 0D NAT 2 DIT 7, (P1AG_K) JB NL, R_INPOT_P CALL CP05, ADQ_CHAR_1 JE F_ISPOT_LOOP ADV E e eingle character fr CHC DH05 CALL 5B00, DWAF LD NL, (NETADDR) FUDH NL NX PUDH NL NX PUDH NL	return from EDITOR routine. Restore cornal error return addres Input a single character into A. Return if character is "enter". Jump if doing INJUT LINE. Jump unless chr is "quotes". Segleter quotes twice. Insert character into INHUT area. Loop back to input rest of string. om an R-channel and returns it in the Page in NGM O. Stack return address in NGM O.
rrespon nat kyr d BHE* df HE* ffer. 1 e5 e5 e5 e7 e7 e7 e7 e7 e7 e7 e7 e7 e7 e7 e7 e7	nding region of te beyond the 30 pointing to the 1t will also significantly points	RANGING Removery. The subroat DELEG segment, CDE pointing first byte beyond the corr pal whether or not this is a to the characel information DELE STAT. FUER AS CALL STAT.FIND_FILE POP BC SLA S 15 C,01 SCP SK AF,AF' ID L.(SF_LES) ID S.(SF_LES+1) ID A.(SF_LES+1) ID A.(SF_LES+1) AND A SDC A.CO AND A JH NC.F_F_SO_ECF ID DELCTON	<pre>ine will leave HEL pointing to the to the start of the MANdisc segment, exponding region in the N-channel an end-of-file block. It requires block. Stack channel info address. Stack record masher to match. IX: points to catalogue entry. Bis record number. Bis record number x2. BC1= 200h * record masher + 1. Uignal "Ned of file block". AUE:= length of file block". AUE:= length of remainder of file.</pre>	81 81 81 223560 CD05300 FR03 C6 FBCB5778 2007 FE22 2005 CD050F CD050F CD050F CD050F CD050F CD050F The fell/ A registi CD0058 245458 85 200258 255 255 85 20025150	3_15307_2 wing routine i er.	POP NL POP NL POP NL LD (1990_SP, NL CALL PROS, R_INCOX CF OD NNT 2 BIT 7,(91AG_X) JB NL, R_INPOT_2 CF 22 JR NL, R_INPOT_2 CALL CF05, ADQ_CHAR_1 JR F_INPOT_LOOP spute a eingle character fr CHC BROS CALL SHOO, SWAF LD NL,(NETADER) FUDH HL SXX PUDH HL SXX PUDH HL LD X.(CURCHL)	return from EDITOR routine. Restore cornal error return addres Input a single character into A. Return if character is "enter". Jump if doing INJUT LINE. Jump unless chr is "quotes". Segleter quotes twice. Insert character into INHUT area. Loop back to input rest of string. om an R-channel and returns it in the Page in NGM O. Stack return address in NGM O.
rrespon rst by d BE- 475 100 101 100 100 100 100 100 10	nding region of te beyond the 30 pointing to the 1t will also significantly points	RANGING Remotry. The subrast Diles segment, CDE pointing first byte beyond the corr pal whether or not this is a to the charged information ONG BTSD FURH AS LD A. (R_CORNE) FURH AS CALL BYAT.FIND_FILE FOF NC SLA B 15 C.01 SCF IL A.(SP_LIN) LD A.(SP_LIN) LD A.(SP_LIN) LD A.(SP_LIN) LD A.(SP_LIN) LD A.(SP_LIN) LD A.(SP_LIN) LD A.(SP_LIN) LD A.(SP_LIN) SCC A.CO AND A IN NC.P.F.NO_BEF LD DE.COC ALD NL.SE	<pre>ine will leave HEL pointing to the to the start of the MANdisc segment, exponding region in the N-channel an end-of-file block. It requires block. Stack channel info address. Stack record masher to match. IX: points to catalogue entry. Bis record number. Bis record number x2. BC1= 200h * record masher + 1. Uignal "Ned of file block". AUE:= length of file block". AUE:= length of remainder of file.</pre>	81 81 81 223590 CD05300 F803 C6 F30285778 2007 F802 2005 CD050F CD050F CD050F CD050F CD050F CD050F CD050F CD050F CD0558 245458 85 20058 255 255 85 20025150 20021046	3_15307_2 wing routine i er.	POP NL POP NL POP NL LD (1990_SP, NL CALL H005, R_INGN CF 00 NNT Z HIT Z HIT 7,(11AG_X) JB NL, R_INFVT_P CALL CP05, ADQ_CHAR_1 JR M_INFVT_LOOP ADV CP05, ADQ_CHAR_1 JR M_INFVT_LOOP ADV BAL SHOT HL HIT 0,(NCTADER) PUDH HL HIX PUDH HL HIX PUDH HL HIX PUDH HL HIX PUDH HL HIX (CUNCHL) HIT 0,(N_CHPLAC)	return from EDITOR routine. Restore normal error return addred Input a single character into A. Return if character is "enter". Jump of doing INNUT LINE. Jump unless chr is "quotes". Segister quotes twice. Insert character into INDUT area. Loop back to input rest of string. See an R-channel and returne it in the Page in ROM O. Stack return address in BOM O. Stack alternative register set. Its pointe to channel information.
rrespon nat kyr ff 182,* ff er, ff er	nding vertion of te beyond the 70 pointing to the It will also sk initially points R_FATCH	SANdise memory. The subroat Delies segment, CDE pointing first byte beyond the corr pal whether or not this is a to the charcel information CHG 9755 FULH IX LD A.(9_CH9HC) FULH AS CALL 9747.FIND_FILE FOF HC ELA B LD 0.01 SCF HX AF.AF. LD L.(SF_LEN) LD A.(CD_LEN-1) LD A.(CD_LEN-	<pre>ine will leave NEL pointing to the to the start of the NAVdice segment, expanding region in the R-channel an emt-of-file block. It requires block. Stack channel info address. Stack record number to match. It: points to catalogue entry. Bis record number x2. BCI= 200h * record number * 1. Uignal "Hed of file block". AUE:= length of file block". AUE:= length of file (17 bit). AUE:= length of remainder of file. Jump if high part of ANE is non-zero. Jump if AEE leas than 020th.</pre>	81 81 81 223590 CD05300 F803 C6 F30295778 2007 F822 2005 CD050F CD050F CD050F CD050F CD050F CD050F CD050F CD050F CD050F CD050F CD050F CD050F CD0558 ZA5A58 85 D9 C5 25 25 85 20245150 C5 2004	3_15307_2 eving routine i er. 8_15803	POP NL POP NL POP NL LD (100_SP, NL CALL H005, R_INGX CF 00 NUT Z HIT Z HIT 7,(11AG_X) JB NL, R_INFVT_P CALL CP05, ADQ_CHAB_1 JR F_INFVT_LOOP ADV COP5, ADQ_CHAB_1 JR F_INFVT_LOOP ADV BL CALL SP00, DWAF LD HL, (RTADDR) FUDH HL NX PUDH HL PUDH	return from EDITOR routine. Restore cornal error return addres Input a single character into A. Return if character is "enter". Jump if doing INDUT LINE. Jump unless chr is "quotes". Segleter quotes twice. Insert character into INDUT area. Loop back to input rest of string. om an R-channel and returns it in the Page in NGM O. Stack return address in NGM O.
rrespon nat ky d 192,* ffer, f	nding region of te beyond the 30 pointing to the 1t will also significantly points	NAMALINE NEMERTY. The multiput DELEC memory. The multiput DELEC memory. The multiput of irst byte beyond the corr pal whether or not this is a to the characel information (DG 9755 FULH IX 10 A.(S_CONEC) PULH AS CALL 9747.FIND_FILE FOF HC ELA B 15 C.O1 SCF HX AF.AF' 15 L.(SF_LEN) 15 M.(SF_LEN) 15 M.(SF_LEN) 15 M.(SF_LEN) 15 A.(CO AND A HDC HL.OE ADD HL.OE ADD HL.OE ADD HL.OE IN C.E_F_ECF 15 HL.OEO	<pre>ine will leave NEL pointing to the to the start of the NAMALE exponding region in the R-channel an emb-of-file block. It requires block. Stack channel info address. Gtack record number to match. IX: points to catalogue entry. Bis record number x2. BC:= 200h * record number * 1. Signal *Hed of file block*. AUE:= length of file block*. AUE:= length of file (17 bit). AUE:= length of remainder of file. Jump if AUE leas than 020th. RE:= length of record (0200h max).</pre>	81 81 81 223590 CD05300 F803 C6 F30285778 2007 F802 2005 CD050F CD050F CD050F CD050F CD050F CD050F CD050F CD050F CD0558 245458 85 20058 255 255 85 20025150 20021046	3_15307_2 wing routine i er.	POP NL POP NL POP NL LD (1990_SP, NL CALL H005, R_INGN CF 00 NNT Z HIT Z HIT 7,(11AG_X) JB NL, R_INFVT_P CALL CP05, ADQ_CHAR_1 JR M_INFVT_LOOP ADV CP05, ADQ_CHAR_1 JR M_INFVT_LOOP ADV BAL SHOT HL HIT 0,(NCTADER) PUDH HL HIX PUDH HL HIX PUDH HL HIX PUDH HL HIX PUDH HL HIX (CUNCHL) HIT 0,(N_CHPLAC)	return from EDITOR routine. Restore normal error return addred Input a single character into A. Return if character is "enter". Jump of doing INNUT LINE. Jump unless chr is "quotes". Segister quotes twice. Insert character into INDUT area. Loop back to input rest of string. See an R-channel and returne it in the Page in ROM O. Stack return address in BOM O. Stack alternative register set. Its pointe to channel information.
rrespon nat ky d 192,* ffer, f	nding vertion of te beyond the 70 pointing to the It will also sk initially points R_FATCH	SANdise memory. The subroat Delies segment, CDE pointing first byte beyond the corr pal whether or not this is a to the charcel information CHG 9755 FULH IX LD A.(9_CH9HC) FULH AS CALL 9747.FIND_FILE FOF HC ELA B LD 0.01 SCF HX AF.AF. LD L.(SF_LEN) LD A.(CD_LEN-1) LD A.(CD_LEN-	<pre>ine will leave NEL pointing to the to the start of the NAVdice segment, expanding region in the R-channel an emt-of-file block. It requires block. Stack channel info address. Stack record number to match. It: points to catalogue entry. Bis record number x2. BCI= 200h * record number * 1. Uignal "Hed of file block". AUE:= length of file block". AUE:= length of file (17 bit). AUE:= length of remainder of file. Jump if high part of ANE is non-zero. Jump if AEE leas than 020th.</pre>	81 81 81 223590 CD05300 F803 C6 F30295778 2007 F822 2005 CD050F CD050F CD050F CD050F CD050F CD050F CD050F CD050F CD050F CD050F CD050F CD050F CD0558 ZA5A58 85 D9 C5 25 25 85 20245150 C5 2004	3_15307_2 eving routine i er. 8_15803	POP NL POP NL POP NL LD (100_SP,NL CALL H005,R_INGN CF 00 NUT Z HIT Z HIT 7,(11AG_K) JB NLP_INFVT_P CALL CP05,ADQ_CHAB_1 JR F_INFVT_LOOP ANAL SHOOS CALL SHOOS CALL SHOOS CALL SHOOS,HWAP LD HL,(NTADDR) PUDH HL HXX PUDH HX HXX PUDH HXX PUDH H	return from EDITOR routine. Restore normal error return addred Input a single character into A. Return if character is "enter". Jump if doing INUUT LICE. Jump unless chr is "quotes". Register quotes twice. Insert character into INDUT area. Loop back to input rest of string. See an R-channel and returne it in the Page in NOM O. Stack return address in NOM O. Stack alternative register set. Its pointe to channel information. Jump if this is a NEAD file.
rrespon nat kyr d 1912 * ffer. 1 e5 fferb d737 20 01 d737 20 0 0 0 0 0 0 0 0 0 0 0 0 0 0 0 0 0 0	nding vertion of te beyond the 30 pointing to the it will also significantly points R_MATCH R_MATCH	NAMALINE NEMERTY. The multiput DELEC memory. The multiput DELEC memory. The multiput of irst byte beyond the corr pal whether or not this is a to the characel information (DG 9755 FULH IX 10 A.(S_CONEC) PULH AS CALL 9747.FIND_FILE FOF HC ELA B 15 C.O1 SCF HX AF.AF' 15 L.(SF_LEN) 15 M.(SF_LEN) 15 M.(SF_LEN) 15 M.(SF_LEN) 15 A.(CO AND A HDC HL.OE ADD HL.OE ADD HL.OE ADD HL.OE IN C.E_F_ECF 15 HL.OEO	<pre>ine will leave NEL pointing to the to the start of the MANdisc segment, exponding region in the R-channel an emt-of-file block. It requires block. Stack channel info address. Stack record masher to match. IX: points to catalogue entry. B:= record masher x2. BC:= 200m * record masher + 1. Signal *Ned of file block*. ANE.:= length of file block*. ANE.:= length of remainder of file. Jump if high part of ANE is nom-zero. Jump if AEE less than 020th. RL:= length of record (G20cm max). Signal *Not end of file block*.</pre>	81 81 81 223590 CD05300 F802 C6 E100530 F802 C005 CD050F CD050F CD050F CD050F CD050F CD050F CD050F CD050F CD053B 2A5A53B 85 D9 C5 C5 25 85 D05 200310 85 D05 200310 85 D05 200310 85 D05 200310 85 D05 200310 85 D05 200310 85 D05 200310 85 D05 200310 85 D05 85 0 85 D05 85 0 85 0	3_15307_2 eving routine i er. 8_15803	POP NL POP NL POP NL LD (100_HP),HL CALL H005,R_INKRY CF 00 NHT Z HIT 7,(FLAG_K) JB NL,R_INFVT_P CALL CP05,ADQ_CHAR_1 CALL CP05,ADQ_CHAR_1 JR R_INFVT_LOOP ADDATE a single character fr CHC B005 CALL 5B00,HWAP LD HL,(RETAIDE) PUDH HL NOX PUDH HL NOX	return from EDITOR routine. Restore normal error return addres Input a single character into A. Return if character is "enter". Jump if doing INDUT LIGE. Jump unless chr is "quotes". Register quotes twice. Insert character into INDUT area. Loop back to input rest of string. om an R-channel and returne it in the Page in NGM 0. Stack return address in NGM 0. Stack alternative register set. It: points to channel information. Jump if this is a NEAD file. Generate report code.
rrespon net by d 3H2* dfer. 1 e5 fferb 4737 20 01 4737 20 01 6600 6600 1 6600 1 6600 1 6600 1 7 800 1 9 8004 100002 8 8 8	nding vertion of te beyond the 70 pointing to the It will also sk initially points R_FATCH	RANGING Remotry. The subtrast DELEG segment, CDE pointing first byte beyond the corr pal whether or set this is a to the characel information CHG STOD TUDE IX 10 A. (S_CHENC) PUBE AS CALE STAT.FIND_FILE POP NC HLA B 10 A. (S_CHENC) DD H. (SF_LEN) 10 A. (SF_LEN) 10 D. A. (SS_LEN) 10 DEL SE ADD HL. SE IN AD. AD' CALM. AL	<pre>ine will leave NEL pointing to the to the start of the NAMALE exponding region in the R-channel an emb-of-file block. It requires block. Stack channel info address. Gtack record number to match. IX: points to catalogue entry. Bis record number x2. BC:= 200h * record number * 1. Signal *Hed of file block*. AUE:= length of file block*. AUE:= length of file (17 bit). AUE:= length of remainder of file. Jump if AUE leas than 020th. RE:= length of record (0200h max).</pre>	81 81 81 223590 CD05300 F802 C6 E10055775 D007 F222 2005 CD050F CD050F CD050F CD050F CD050F CD050F CD050F CD0558 245458 85 D9 C5 25 85 20245150 200231846 2004 CD0036 1D	<pre>% ISPOT_2 % ISPOT_2 % ISPOT_2 % ISPOT % I</pre>	POP NL POP NL POP NL LD (100_HP),HL CALL H005,R_INGX CF 00 NHT Z HIT 7,(FLAC_X) JD NL,R_INFVT_P CALL OPD5,ADQ_CHAR_1 CALL OPD5,ADQ_CHAR_1 JR F_INFVT_LOOP ADD B005 CALL SHOO, SWAF LD HL,(RETAINEN) PUDH HL NOX PUDH HL NOX PUDH HL NOX PUDH HL NOX PUDH HL LD X.(CURCHL) NIT 0,(S_CHFLAC) JB Z,R_INGEY_P CALL DEFC,T_HENCH DEFT 1D	return from EDITOR routine. Restore normal error return addres Input a single character into A. Return if character is "enter". Jump if doing INDUT LINE. Jump unless ohr is "quotes". Register quotes twice. Insert character into INDUT area. Loop back to input rest of string. om an R-channel and returns it in the Page in NOM O. Stack return address in NOM O. Stack alternative register set. It's pointe to channel information. Jump if this is a NEAD file. Generate report cole. "b Wrong file type".
rrespon nat kyr d 302,* ffer, 1 e5 ffer, 1 e ffer, 1 e ffer, 1 e ffer, 1 e ffer, 1 e ffer, 1 e ffer, 1 e ffer,	nding vertion of te beyond the 30 pointing to the it will also significantly points R_MATCH R_MATCH	RANNIAG Remotry. The subtrast DELag segment, CDE pointing first byte beyond the corr pal whether or set this is a to the characel information CRG STOD FLSH IX LD A. (S_CDENC) FUER AD CALL STAT.FIND_FILE POP NC HLA B LD G. (SF_LENC) LD H. (SF_LENC) LD H. (SF_LENC) LD A. (SF_LENC) LD B. (SF_LENC) AND A SEC A. (SO AND A JN NL.P. FLNC_ENC JN C. F. FLENC LD D. (SF_LENC) JN A. AD' AD A. (SF_LENC) JN A. AD' AD A. (SF_LENC) JN A. AD' A DA. (SF_LENC) JN A. (SF_LENC)	<pre>ine will leave NEL pointing to the to the start of the MANdisc segment, exponding region in the R-channel an emt-of-file block. It requires block. Stack channel info address. Stack record masher to match. IX: points to catalogue entry. B:= record masher x2. BC:= 200m * record masher + 1. Signal *Ned of file block*. ANE.:= length of file block*. ANE.:= length of remainder of file. Jump if high part of ANE is nom-zero. Jump if AEE less than 020th. RL:= length of record (G20cm max). Signal *Not end of file block*.</pre>	81 81 81 223590 CD05300 F802 C8 812C85778 2007 F822 2005 CD050F CD050F CD050F CD050F CD050F CD050F S02058 245458 85 D9 C5 85 D9 C5 85 D9 C5 85 D0245150 D0281846 2004 CDPC36 1D D058028	<pre>% ISPOT_2 % ISPOT_2 % ISPOT_2 % ISPOT % I</pre>	POP NL POP NL POP NL LD (190_HP),HL CALL H005,R_INGX CP 00 NHT 2 HIT 7,(FLAC_K) JD NL,R_INFVT_P CALL OP5,AND_CHAR_1 CALL OP55,AND_CHAR_1 CALL OP55,AND_CHAR_1 JR F_INFVT_LOOP mpute a single character fr CHC B005 CALL 5B00,HWAF LD HL,(RETAIDEN) PUDH HL SOX PUDH HL SOX PUDH HL SOX PUDH HL LD K.(CURCHL) HIT 0,(S_CHFLAC) JR 2,R_INKEY_2 CALL M6PC,T_BEROR DMFM ID LD K.(S_CHFLAC)	return from EDITOR routine. Restore normal error return addres Input a single character into A. Return if character is "enter". Jump if doing INDUT LINE. Jump unless ohr is "quotes". Register quotes twice. Insert character into INDUT area. Loop back to input rest of string. om an R-channel and returns it in the Page in NOM O. Stack return address in NOM O. Stack alternative register set. It's pointe to channel information. Jump if this is a NEAD file. Generate report cole. "b Wrong file type".
rrespon nat 50 4 302 * ffer. 1 55 1805 4737 20 01 4737 20 01 4737 20 01 4737 20 01 4737 20 01 4737 20 01 4737 20 01 4737 20 01 4737 20 01 4737 20 01 4737 20 01 20 10 20 20 20 20 20 20 20 20 20 20 20 20 20	nding vertion of te beyond the 30 pointing to the it will also significantly points R_MATCH R_MATCH	RANNIAG REMOTER, The subtract DELag segment, CDE pointing first byte beyond the corr pal whether or set this is a to the characel information CRG STOD FUSH IX 10 A. (S_COREC) FUSH AS CALL STAT.FIND_FILE FOP NC HLA B 10 G. (SF_LEN) 10 H. (SF_LEN) 10 A. (SF_LEN) 10 B. (SF_LEN) 10 S. (SF_	<pre>ine will leave NEL pointing to the to the start of the Maining region in the R-channel an end-of-file block. It requires block. Stack channel info address. Stack record masher to match. Thi points to catalogue entry. Bis record number x2. Bis record number x2. Bis record number x2. Bis record number x2. Bis 2000 * record masher + 1. Uignal "Med of file block". AUE:= length of file block". AUE:= length of file (17 bit). AUE:= length of remainder of file. Jump if high part of ADE is non-zero. Jump if AUE less than 0701h. RL:= length of record (0200h max). Signal "Not end of file block". bis= reagth of record.</pre>	81 81 223590 CD05300 FR03 C6 FR03 C0 FR03 C0 FR03 C0 FR03 C0 CD050F CD050F CD050F CD050F CD050F S0053 ZA5A53 85 D9 C5 S5 S5 S5 S5 S5 S5 S5 S5 S5 S5 S5 S5 S5	<pre>3_13707_2 wing routine 1 er. 8_INEEY A_GREECE 9_INEEY .</pre>	POP NL POP NL POP NL LD (100_HP),NL CALL H005,R_INGX CP 00 NHT 2 NL 7,(11AG_K) JD NL,R_INFVT_P CALL OP05,ADQ_CHAR_1 CALL OP05,ADQ_CHAR_1 CALL OP05,ADQ_CHAR_1 JR F_INFVT_LOOP mpute a single character fr CHC B005 CALL 5B00,NMAF LD NL,(NETADER) PUDH HL SOX PUDH HL SOX PUDH HL SOX PUDH HL LD K.(CURCHL) HT 0.(S_CHFLAG) JR 2,R_INKEY_P CALL M6PC,T_BEROR DMFP 1D LD K.(S_CHFTE-1)	return from EDITOR routine. Restore normal error return addres Input a single character into A. Return if character is "enter". Jump if doing INDUT LINE. Jump unless ohr is "quotes". Register quotes twice. Insert character into INDUT area. Loop back to input rest of string. om an R-channel and returns it in the Page in NOM O. Stack return address in NOM O. Stack alternative register set. It's pointe to channel information. Jump if this is a NEAD file. Generate report cole. "b Wrong file type".
47945poo mat kgr d 302,* 4737 65 17805 4737 60 01 4737 60 01 17 66 10 10 10 10 10 10 10 10 10 10	nding vertion of te beyond the 30 pointing to the it will also significantly points R_MATCH R_MATCH	<pre>XANAise memory. The subroat Delies segment, CDE pointing first byte beyond the corr pal whether or not this is a to the characel information CDE FTSD FULH IX LD A.(S_CONHE) FULH AS CALL STAT.FIND_FILE FOF HC ELA B LD C.(OI SOF HX AF.AF' LD L.(SF_LEN) LD A.(SF_LEN) LD A.(SF_LEN-1) LD A.(SF_LEN-1) LD A.(SF_LEN-1) LD A.(SF_LEN-1) LD A.(SF_LEN-1) LD A.(SF_LEN-1) LD A.(SF_LEN-1) LD A.(SF_LEN-1) LD A.(SF_LEN-1) LD B.(SOC) SEC A.CO AND A DEC HE.SE ALD HE</pre>	<pre>ine will leave NEL pointing to the to the start of the NAMALE exponding region in the R-channel an emt-of-file block. It requires block. Stack channel info address. Stack record number is match. It: points to catalogue entry. Bis record number x2. Bis record number x2. Bis record number x1. Uignal "Hed of file block". AUE:= length of file block". AUE:= length of file (17 bit). AUE:= length of remainder of file. Jump if high part of ANE is non-zero. Jump if AEE less than 0201h. His length of record (6200n max). Signal "Not end of file block". Dois length of record. Lit:= codel address of start of file.</pre>	81 81 81 225590 CD05509 F803 C8 812C85778 2005 F802 2005 CD050F CD050F CD050F CD050F CD050F CD050F CD050F CD050F CD050F CD050F 245458 85 D9 C5 25 85 D9 C5 25 85 D0245150 D0281046 2004 CDPC36 1D D058028 D0560C	<pre>3_13707_2 wing routine 1 er. 8_INEEY A_GREECE 9_INEEY .</pre>	POP NL POP NL POP NL LD (190_SP, NL CALL HOOS, R_INGX CP OD NUT 2 NIT 2 NIT 7,(\$1AG_K) JB NL, R_INFVT_P CALL OPOS, ADQ_CHAM_1 CALL OPOS, ADQ_CHAM_1 CALL OPOS, ADQ_CHAM_1 CALL OPOS, ADQ_CHAM_1 JR F_INFVT_LOOP mpute a single character fr CHC BOOS CALL SBOO, MAAF LD HL, (NETADER) PUEM HL NOX PUEM HL NOX PUEM HL LD KL, (CHCOL) NIT 0, (S_CHFIAS) JB Z, R_INKEY_2 CALL DEPC, T_HEROR DEFE 1D LD K, (S_CHFIAS) JB Z, R_INKEY_2 CALL DEPC, T_HEROR DEFE 1D LD K, (S_CHFIAS) JB Z, R_INKEY_2	return from EDITOR routine. Restore normal error return addres Input a single character into A. Return if character is "enter". Jump if doing HEUT LINE, Jump unless chr is "quotes". Register quotes twice. Insert character into HEUT area. Loop back to input rest of string. Om an R-channel and returne it in the Page in NOM O. Stack return address in NOM O. Stack alternative register set. It's pointe to channel information. Jump if this is a NEAD file. Generate report cole. "b Wrong file type". HEIS position of next byte to read
47985poo mat kgr d 302,* 4737 65 17805 4737 60 01 4737 60 01 6305 6405 6405 6405 6405 6405 6405 7 10 00 10 10 10 10 10 10 10 10 10 10 10	nding vertion of te beyond the 30 pointing to the it will also significantly points R_MATCH R_MATCH	<pre>XANAise memory. The subroat DELse segment, CDE pointing first byte beyond the corr pal whether or not this is a to the characel information CDE FTSD FULH IX LD A.(S_CONHEC) FULH AS CALL STAT.FIND_FILE FOF HC ELA B LD C.(D) DOF HX AF.AF. LD L.(SF_LEN) LD A.(SF_LEN) LD A.(SF_LEN) LD A.(SF_LEN) LD A.(SF_LEN) LD A.(SF_LEN) LD A.(SF_LEN) LD A.(SF_LEN) LD DEC.SE ADD HL.OS AND A LD C.S_F_ECF LD DEC.SE ADD HL.OS AN AA.AN. A DA.AN. A DA.AN.AN. A DA.AN. A DA.AN. A DA.AN. A DA.AN. A DA.AN. A DA.AN. A DA.AN. A DA.AN. A DA.AN.AN.AN.AN.AN.AN.AN. A DA.AN.AN. A DA.AN.AN.AN.AN.AN.AN.AN. A DA.AN.AN.AN.AN.AN.AN.AN.AN.AN.AN.AN.AN.AN</pre>	<pre>ine will leave NEL pointing to the to the start of the NAMALE exponding region in the R-channel an emb-of-file block. It requires block. Stack channel info address. Stack record number is match. It: points to catalogue entry. It: record number x2. Bi: record number x2. Bi: 200h * record number * 1. Signal "Hed of file block". AUE:= length of file block". AUE:= length of file (17 bit). AUE:= length of remainder of file. Jump if high part of ANE is non-zero. Jump if AEE less than 020th. El:= length of record (6200h max). Eignal "Not end of file block". Dois :emgth of record. AUE:= coded address of MATHING segment</pre>	81 81 81 225590 CD05300 F8030 C8 F30295778 2007 F222 2005 CD050F CD050F CD050F CD050F 19380 The fells A regista CD0058 245458 85 D9 C5 25 85 20251642 2004 CD0051642 2005	<pre>3_13707_2 wing routine 1 er. 8_INEEY A_GREECE 9_INEEY .</pre>	POP NL POP NL POP NL DO (100_SP, NL CALL HOOS, R_INGX CP OD NUT 2 EIT 7, (\$1AG_K) JB NL, R_INFVT_P CALL OPOS, ADD_CHAM_1 CALL OPOS, ADD_CHAM_1 CALL OPOS, ADD_CHAM_1 CALL OPOS, ADD_CHAM_1 IN R_INFVT_LOOP mpute a single character fr CHC BOOS CALL SECO, IMAP LD HL, (SETAIDE) PUEM HL NOX PUEM HL NOX PUEM HL LD K. (CURCHL) HIT 0. (%_CHFLAS) JB Z.M_INKEY_SEAD EIT 1. (%_CHFLAS) JB Z.M_INKEY_SEAD	return from EDITOR routine. Restore normal error return addres Input a single character into A. Return if character is "enter". Jump if doing HEUT LINE, Jump unless chr is "quotes". Register quotes twice. Insert character into HEUT area. Loop back to input rest of string. Om an R-channel and returne it in the Page in NOM O. Stack return address in NOM O. Stack alternative register set. It's pointe to channel information. Jump if this is a NEAD file. Generate report cole. "b Wrong file type". HEIS position of next byte to read
VTYERPOOL (1977) 1077) 10770) 10770) 10770 10770 10770 10770 10770 10770 10	nding vertion of te beyond the 30 pointing to the it will also significantly points R_MATCH R_MATCH	<pre>SAMAise memory. The subroat DELse segment, CDE pointing first byte beyond the corr pal whether or not this is a to the channel information CDE FTSD FULH IX ID A.(S_COPHE) PULH AS CALL STAT.FIND_FILE FOF HE DLA B ID C.(D_LENC) DCF HX AF.AF' ID L.(SF_LENC) ID A.(SF_LENC) ID A.(SF_LENC) ID A.(SF_LENC) ID A.(SF_LENC) ID C.A.CO AND A IN NUR_FLENC ID C.A.CO AND A IN NUR_FLENC ID C.E.F_LENF ID HL.OS IN C.E.F_LEN</pre>	<pre>ine will leave NEL pointing to the to the start of the MANdisc segment, expanding region in the R-channel an emb-of-file block. It requires block. Stack channel info address. Stack record number to match. It: points to catalogue entry. Bis record number x2. BCI= 2005 * record number + 1. Signal *Hed of file block*. AEL:= length of file block*. AEL:= length of file (17 bit). AEL:= length of remainder of file. Jump if high part of ADE is non-zero. Jump if AEL less than 020th. RL:= length of record (020ch max). Signal *Not end of file block*. bits length of record. Signal *Not end of file block*. bits length of record. Signal *Sot end of file block*. bits length of record . Signal *Sot end of file block*. bits length of record . Signal *Sot end of file block*. bits length of record . Signal *Sot end of file block*. bits length of record . Signal *Sot end of file block*. bits length of record . Signal *Sot end of file block*. bits length of record . Signal *Sot end of file block*. Signal *Sot end of file block*. bits length of record . Signal *Sot end of file block*. bits length of record . Signal *Sot end of file block*. Signal *Sot end of file block*.</pre>	81 81 81 223590 CD05300 FR030 C8 FR030 C8 FR030 C0 FR030 C0 CD050F CD050F CD050F CD050F CD050F CD050F CD050F CD050F CD0550F C	<pre>3_13707_2 wing routine 1 er. 8_INEEY A_GREECE 9_INEEY .</pre>	POP NL POP NL POP NL DO (100_SP, NL CALL HOOS, R_INGNY CP OD NUT 2 EIT 7,(11AG_K) JB NL, R_INFVT_P CALL OPOS, ADQ_CARM_1 CALL OPOS, ADQ_CARM_1 CALL OPOS, ADQ_CARM_1 CALL OPOS, ADQ_CARM_1 CALL OPOS, ADQ_CARM_1 JB M_INFVT_LOOP mpute a single character fr CHC BOOS CALL SBOO, BWAP LD HL, (NETAIDEN) FUEH HL NOX PUEM HE LD DE PUEM HE LD DE PUEM HE LD DE PUEM HE LD DE PUEM HE LD DE PUEM HE LD DE PUEM HE LD DE, (S_CHEPTE-1) DE Z, N_INFVT_SEAD LD L, (N_ENELAD) JH Z, N_INFVT_SEAD LD L, (N_ENELAD) JH Z, N_INFVT_SEAD LD L, (N_ENELAD)	return from EDITOR routine. Restore normal error return addres Input a single character into A. Return if character is "enter". Jump if doing HEUT LINE, Jump unless chr is "quotes". Register quotes twice. Insert character into INHT area. Loop back to input rest of string. ON an R-channel and returns it in the Page in NON O. Stack return address in NON O. Stack siternative register set. IN: pointe to channel information. Jump if this is a NEM file. Generate report code. "h wrong file type". IN: position of next byte to read Jump unless this is an NEF block.
VTYERPOOL (1977) 1077) 10770) 10770) 10770 10770 10770 10770 10770 10770 10	nding vertion of te beyond the 30 pointing to the it will also significantly points R_MATCH R_MATCH	<pre>XANAise memory. The subroat DELse segment, CDE pointing first byte beyond the corr pal whether or not this is a to the characel information CDE FTSD FULH IX LD A.(S_CONHEC) FULH AS CALL STAT.FIND_FILE FOF HC ELA B LD C.(D) DOF HX AF.AF. LD L.(SF_LEN) LD A.(SF_LEN) LD A.(SF_LEN) LD A.(SF_LEN) LD A.(SF_LEN) LD A.(SF_LEN) LD A.(SF_LEN) LD A.(SF_LEN) LD DEC.SE ADD HL.OS AND A LD C.S_F_ECF LD DEC.SE ADD HL.OS AN AA.AN. A DA.AN. A DA.AN.AN. A DA.AN. A DA.AN. A DA.AN. A DA.AN. A DA.AN. A DA.AN. A DA.AN. A DA.AN. A DA.AN.AN.AN.AN.AN.AN.AN. A DA.AN.AN. A DA.AN.AN.AN.AN.AN.AN.AN. A DA.AN.AN.AN.AN.AN.AN.AN.AN.AN.AN.AN.AN.AN</pre>	<pre>ine will leave NEL pointing to the to the start of the NAMALE exponding region in the R-channel an emb-of-file block. It requires block. Stack channel info address. Stack record number is match. It: points to catalogue entry. It: record number x2. Bi: record number x2. Bi: 200h * record number * 1. Uignal "Hed of file block". AUE:= length of file block". AUE:= length of file (17 bit). AUE:= length of remainder of file. Jump if high part of ANE is non-zero. Jump if AEE less than 020th. Els: length of record (6200h max). Eignal "Not end of file block". Dois :ength of record. AUE:= coded address of MATHING segment</pre>	81 81 81 225590 CD05300 F8030 C8 F30295778 2007 F222 2005 CD050F CD050F CD050F CD050F 19380 The fells A regista CD0058 245458 85 D9 C5 25 85 20251642 2004 CD0051642 2005	<pre>3_13707_2 wing routine 1 er. 8_INEEY A_GREECE 9_INEEY .</pre>	POP NL POP NL POP NL DO (100_SP, NL CALL HOOS, R_INGX CP OD NUT 2 EIT 7, (\$1AG_K) JB NL, R_INFVT_P CALL OPOS, ADD_CHAM_1 CALL OPOS, ADD_CHAM_1 CALL OPOS, ADD_CHAM_1 CALL OPOS, ADD_CHAM_1 IN R_INFVT_LOOP mpute a single character fr CHC BOOS CALL SECO, IMAP LD HL, (SETAIDE) PUEM HL NOX PUEM HL NOX PUEM HL LD K. (CURCHL) HIT 0. (%_CHFLAS) JB Z.M_INKEY_SEAD EIT 1. (%_CHFLAS) JB Z.M_INKEY_SEAD	return from EDITOR routine. Restore normal error return addres Input a single character into A. Return if character is "enter". Jump if doing HEUT LINE, Jump unless chr is "quotes". Register quotes twice. Insert character into HEUT area. Loop back to input rest of string. Om an R-channel and returne it in the Page in NOM O. Stack return address in NOM O. Stack alternative register set. It's pointe to channel information. Jump if this is a NEAD file. Generate report cole. "b Wrong file type". HEIS position of next byte to read
VTVESPOO (INT SQU INT SQU I	nding vertion of te beyond the 30 pointing to the it will also significantly points R_MATCH R_MATCH	<pre>SAMAise memory. The subroat DELse segment, CDE pointing first byte beyond the corr pal whether or not this is a to the channel information CDE FTSD FULH IX ID A.(S_COPHE) PULH AS CALL STAT.FIND_FILE FOF HE DLA B ID C.(D_LENC) DCF HX AF.AF' ID L.(SF_LENC) ID A.(SF_LENC) ID A.(SF_LENC) ID A.(SF_LENC) ID A.(SF_LENC) ID C.A.CO AND A IN NUR_FLENC ID C.A.CO AND A IN NUR_FLENC ID C.E.F_LENF ID HL.OS IN C.E.F_LEN</pre>	<pre>ine will leave NEL pointing to the to the start of the MANdisc segment, expanding region in the R-channel an emb-of-file block. It requires block. Stack channel info address. Stack record number to match. It: points to catalogue entry. Bis record number x2. BCI= 2005 * record number + 1. Signal *Hed of file block*. AEL:= length of file block*. AEL:= length of file (17 bit). AEL:= length of remainder of file. Jump if high part of ADE is non-zero. Jump if AEL less than 020th. RL:= length of record (020ch max). Signal *Not end of file block*. bits length of record. Signal *Not end of file block*. bits length of record (150ch max). Signal *Not end of file block*. bits length of record (150ch max). Signal *Not end of file block*. bits length of record (150ch max). Signal *Not end of file block*. bits length of record . Signal *Store of start of file. AEL:= coded address of MANdisc segment Black 2006 * record number + 1.</pre>	81 81 81 223590 CD05300 FR030 C8 FR030 C8 FR030 C0 FR030 C0 CD050F CD050F CD050F CD050F CD050F CD050F CD050F CD050F CD0550F C	<pre>3_13707_2 wing routine 1 er. 8_INEEY A_GREECE 9_INEEY .</pre>	POP NL POP NL POP NL DO (100_SP, NL CALL HOOS, R_INGNY CP OD NUT 2 EIT 7,(11AG_K) JB NL, R_INFVT_P CALL OPOS, ADQ_CARM_1 CALL OPOS, ADQ_CARM_1 CALL OPOS, ADQ_CARM_1 CALL OPOS, ADQ_CARM_1 CALL OPOS, ADQ_CARM_1 JB M_INFVT_LOOP mpute a single character fr CHC BOOS CALL SBOO, BWAP LD HL, (NETAIDEN) FUEH HL NOX PUEM HE LD DE PUEM HE LD DE PUEM HE LD DE PUEM HE LD DE PUEM HE LD DE PUEM HE LD DE PUEM HE LD DE, (S_CHEPTE-1) DE Z, N_INFVT_SEAD LD L, (N_ENELAD) JH Z, N_INFVT_SEAD LD L, (N_ENELAD) JH Z, N_INFVT_SEAD LD L, (N_ENELAD)	return from EDITOR routine. Restore normal error return addres Input a single character into A. Return if character is "enter". Jump if doing HEUT LINE, Jump unless chr is "quotes". Register quotes twice. Insert character into INHT area. Loop back to input rest of string. Om an R-channel and returns it in the Page in ROM O. Stack return address in BOM O. Stack siternative register set. IN: pointe to channel information. Jump if this is a REM file. Generate report code. "b wrong file type". IN: position of next byte to read Jump unless this is an REF block.
rrespon rst kyr d 1812* df er. 1 e5 ffbcb 4737 e0 b1 4737 e0 b1 4737 e0 b1 4737 e0 b1 4737 e0 b1 4737 e0 b1 4737 e0 b1 1 4737 e0 b1 1 4737 e0 b1 1 4737 e0 b1 1 4737 e0 b1 1 1 1 1 1 1 1 1 1 1 1 1 1	nding vertion of te beyond the 30 pointing to the it will also significantly points R_MATCH R_MATCH	SANAise memory. The subroat Delies segment, CDE pointing first byte beyond the corr pal whether or not this is a to the channel information CHG 9755 FULH IX 10 A.(S_COPHC) PULH AS CALL 9747.FIND_FILE FOF NC HLA B 15 0.01 SCF NX AF.AF. 10 L.(SF_LEN) 10 S.(SF_LEN+1) 10 A.(SF_LEN+1) 10 B.C.(SF_LEN+1) 10 B.C.(SF_LEN+1) 10 B.C.(SF_LEN+1) 10 B.C.(SF_LEN+1) 10 B.C.(SF_LEN+1) 10 B.C.(SF_LEN+1) 10 B.C.(SF_LEN+1) 10 B.C.(SF_LEN+1) 10 A.(SF_LEN+1) 10 A.(SF_LEN+1	<pre>ine will leave NEL pointing to the to the start of the NAMALE emponent, expanding region in the R-channel an emb-of-file block. It requires block. Stack channel info address. Stack record number to match. Exis points to catalogue entry. Exis record number x2. Exis record number x2. Exis record number x2. Exis 2008 * record number * 1. Signal *Hed of file block*. AEL:= length of file (17 bit). AEL:= length of file (17 bit). AEL:= length of remainder of file. Jump if high part of ANE is non-sero. Jump if AEE leas than 0701h. EL:= length of record (0200h max). Signal *Not end of file block*. Date length of record. Signal *Not end of file block*. Size codes address of start of file. AEL:= codes address of start of file. AEL:= codes address of NAMALE emponent Stack 200b * record number * 1. Stack length of record.</pre>	81 81 81 223590 CD05300 FR030 C8 FR030 C0 FR030 C8 FR030 C0 FR030 C0 CD050F CD050F CD050F CD050F CD050F CD050F CD050F CD050F CD050F CD0558 2855 2004 C5 C5 C5 C5 C5 C5 C5 C5 C5 C5 C5 C5 C5	<pre>3_13707_2 wing routine 1 er. 8_INEEY A_GREECE 9_INEEY .</pre>	POP NL POP NL POP NL DO (100_SP, NL CALL HOOS, R_INGNY CP OD NUT 2 EIT 7, (\$146_K) JB NL, R_INFVT_P CF 22 JB NL, R_INFVT_P CALL OPOS, ADQ_CHAR_1 CALL OPOS, ADQ_CHAR_1 CALL OPOS, ADQ_CHAR_1 JB P_INFVT_LOOP mpute a single character fr CHC BHOS CALL SHOS, SWAP LD HL, (SETADDR) FUDH HL NX PUDH HC NT 0, (S_CHPIAC) JB Z, R_INGNY_SHAD LD K, (SUPTE) LD K, (SCINTE) LD K, (S_CHPIAC) JB Z, R_INGNY_SHAD LD L, (N_CHPIAC) JB Z, R_INGNY_SHAD LD L, (N_CHPIAC) LD L, (N_CH	return from EDITOR routine. Restore normal error return addres Input a single character into A. Return if character is "enter". Jump if doing INUUT LINE, Jump unless chr in "quotes". Register quotes twice. Insert character into INUUT area. Loop back to input rest of string. ON an R-channel and returns it in the Page in ROM O. Stack return address in BOM O. Stack alternative register set. IN: points to channel information. Jump if this is a REM file. Generate report code. "h wrong file type". IN: position of next byte to read Jump unless this is an REF block.
Virespon Inst Syn d 1912 * 4 1912 * 4 1912 * 4 1912 * 1912 * 19	nding vertion of te beyond the 30 pointing to the it will also significantly points R_MATCH R_MATCH	SAMALES Remove, The subroat DELse segment, CDE pointing first byte beyond the corr pal whether or not this is a to the characel information CHE 9755 FULH IX LD A.(S_CHENC) FULH AS CALL 9747.FIND_FILE FOF NC LLA S IS 0.01 SCF IX AF.AF. ID L.(SF_IEN) ID A.(SF_IEN) ID A.(SF_IE	<pre>ine will leave NEL pointing to the to the start of the MANdisc segment, expanding region in the R-channel an emb-of-file block. It requires block. Stack channel info address. Stack record number to match. It: points to catalogue entry. Bis record number x2. BCI= 2005 * record number + 1. Signal *Hed of file block*. AEL:= length of file block*. AEL:= length of file (17 bit). AEL:= length of remainder of file. Jump if high part of ADE is non-zero. Jump if AEL less than 020th. RL:= length of record (020ch max). Signal *Not end of file block*. bits length of record. Signal *Not end of file block*. bits length of record (150ch max). Signal *Not end of file block*. bits length of record (150ch max). Signal *Not end of file block*. bits length of record (150ch max). Signal *Not end of file block*. bits length of record . Signal *Store of start of file. AEL:= coded address of MANdisc segment Black 2006 * record number + 1.</pre>	81 81 81 223590 CD05300 FR030 CB FR030 CB FR030 CB FR030 FR0	<pre>3_13707_2 wing routine 1 er. 8_INEEY A_GREECE 9_INEEY .</pre>	POP NL POP NL POP NL LD (1990_SP, NL CALL PROS, R_INCX CF 0D NNT 2 PIT 7,(PLAC_X) JB NL, R_INPUT_P CALL GPOS, ADQ_CHAR_1 JE R_INPUT_P CALL GPOS, ADQ_CHAR_1 JE R_INPUT_P CALL GPOS, ADQ_CHAR_1 JE R_INFUT_LOOP mpute a single character fr CHC BROS CALL SHOO, SWAF LD HL, (SETADER) PUDH HL BXX PUDH HL BXX PUDH HL DX. (CURCHL) HT 0,(S_CHFLAS) JH Z,R_INKSY_P CALL HAFC, _NEMOR DAFE 1D LD K.(SCHFTE-1) FIT 1,(S_CHFTE-1) FIT 1,(S_CHFLAS) JH Z,R_INKSY_SAD LD L,(N_NECLEN) JD L,(N_NECLEN) LD M,(N_NECLEN) LD M,(N_NECLEN) L	return from EDITOR routine. Restore normal error return addres Input a single character into A. Return If character is "enter". Jump of doing INUT LINE. Jump unless chr is "quotes". Segister quotes twice. Insert character into INUT area. Loop back to input rest of string. om en R-channel and returne it in the Page in ROM 0. Stack return address in BOM 0. Stack return address in BOM 0. Stack alternative register set. Its pointe to channel information. Jump if this is a READ file. Generate report code. "b Wrong file type". INI:= position of next byte to read Jump unless this is an REF block. Hise length of current record.
Virespon Inst Syn inst Syn if 382,* if 382	nding vertion of te beyond the 30 pointing to the it will also significantly points R_MATCH R_MATCH	SAMALES Removery. The subroat DELse segment, CDE pointing first byte beyond the corr pal whether or set this is a to the characel information ORG FT5D FULH IX 10 A.(9_CORBC) FULH IX 10 A.(9_CORBC) FULH AS CALL 2747.FIND_FILE FOP BC ELA S 15 0.01 SCF EX AF.AF* 10 L.(SF_ISS) 10 H.(SF_ISS) 10 H.(SF_ISS) 10 A.(00_ISS) 10 A.(00_ISS) 10 B.(00_ISS) 10 B.(00_ISS) 10 B.(00_ISS) 10 B.(00_ISS) 10 B.(00_ISS) 10 A.(00_ISS) 10 A.(00_ISS)	<pre>ine will leave NEL pointing to the to the start of the MANdies septent, expending region in the R-channel an emb-of-file block. It requires block. Stack channel info address. Stack record number is match. Exi points to catalogue entry. Exis record number x2. Exis record number x2. Exis record number x2. Exis 2005 * record number + 1. Signal *Hed of file block*. AUE:= length of file (17 bit). AUE:= length of file (17 bit). AUE:= length of remainder of file. Jump if high part of ANE is non-zero. Jump if AUE leas than CFOTH. His:= length of record (CCOON max). Signal *Not end of file block*. Dis= sength of record. Signal *Not end of file block*. Signal *Not end of signal segnent. Signal *Not end of record. Signal segnented address of MANDIAS segnent Signal *Not end of record. Signal segnented address of segnent.</pre>	81 81 81 223590 CD05300 FR030 C8 F10285778 2007 F222 2005 CD050F CD050F CD050F CD050F CD050F CD050F CD050F CD050F CD050F CD050F CD050F CD050F CD050F CD0558 245458 85 D9 C5 25 25 25 25 25 25 25 25 25 2004 CD0281845 D0580808 D05808 D05808 D05808 D0580808 D0580808 D0580808 D05808 D058	<pre>3_13707_2 wing routine 1 er. 8_INEEY A_GREECE 9_INEEY .</pre>	POP NL POP NL POP NL LD (1990_SP, NL CALL PROS, R_INCON CF OD NAT 2 DIT 7,(PLAC,K) JB NL,R_INFVT_P CALL CPOS,ADQ_CHAR_1 CALL CPOS,ADQ_CHAR_1 JE F_INFVT_PC CALL SPOS,ADQ_CHAR_1 JE F_INFVT_LOOP mpute a single character fr CHC PROS CALL SHOO, DWAF LD NL,(NETAIDE) FUGH NL NX PUGH NL NX PUGH NL NX PUGH NL LD L,(NCTAIDE) STT 0,(S_CHFLAS) JB Z,R_INKEY_P CALL PAPC, TEROR DMFP ID LD K.(SCHCHAS) JB Z,R_INKEY_SAD LD L,(S_CHFLAS) JB Z,S_INKEY_SKAD LD L,(S_NECLEN+1) AND A	return from EDITOR routine. Restore normal error return addres Input a single character into A. Return If character is "enter". Jump if doing INUT LINE. Jump unless chr is "quotes". Segister quotes twice. Insert character into INUT area. Loop back to input rest of string. om an R-channel and returne it in the Page in NOM 0. Stack return address in NOM 0. Stack return address in NOM 0. Stack alternative register set. Its pointe to channel information. Jump if this is a NEAD file. Generate report code. "h wrong file type". INU: position of next byte to read Jump unless this is an NEF block. ML:= length of current record. Jump unless we have reached the
Virespon (not ky) d 1912 * d 1912 * d 1912 * 1910	nding vertion of te beyond the 30 pointing to the it will also significantly points R_MATCH R_MATCH	SAMALES Removery. The subroat DELse segment, CDE pointing first byte beyond the corr pal whether or not this is a to the characel information CDE F155 FULH IX 10 A.(9_CDENC) FULH IX 10 A.(9_CDENC) FULH AS CALL 2747.FIND_FILE FOP NC HLA B 15 0.01 SCF NX AF.AF* 10 L.(SF_IEN) 10 H.(SF_IEN) 10 H.(SF_IEN) 10 A.(00_IEN+1) AND A HNC.F_IEN 10 A.(00_IEN+1) AND A HN NC.F_IEN 10 B.(00_IEN ADD H.(00_IEN ADD H.(00_IEN ADD H.(00_IEN ADD H.(00_IEN ADD H.(00_IEN+1) 10 A.(00_IEN+1) 10 A.(00_IEN+	<pre>ine will leave NEL pointing to the to the start of the MANdies septent, expending region in the R-channel an emb-of-file block. It requires block. Stack channel info address. Stack record masher to match. Ex points to catalogue entry. Ex record masher 12. Exist record masher 12. Exist 2008 * record masher + 1. Signal *End of file block*. AEL:= length of file (17 bit). AEL:= length of file (17 bit). AEL:= length of remainder of file. Jump if high part of AEL is non-sero. Jump if AEL less than 6701h. Exist length of record (6200h max). Signal *Not end of file block*. Dist length of record. AEL:= coded address of MANdies aspent Stack 2006 * record number + 1, itsek length of record. Dist length of record. Exist page-toded address of ascent. Dist length of record.</pre>	81 81 81 223590 CB05300 F803 C6 F30285778 2007 F222 2005 CD050F CD050F CD050F CD050F CD050F CD050F CD055F CD055F 20053 245458 85 2005 255 255 255 255 205 205 2	<pre>3_13707_2 wing routine 1 er. 8_INEEY A_GREECE 9_INEEY .</pre>	POP NL POP NL POP NL LD (1990_HP), NL CALL H005, R_INGN CF 00 NUT 2 HIT 7, (FLAG_K) JB NL, R_INFVT_P CALL OF05, ADQ_CHAB_1 JR R_INFVT_P CALL OF05, ADQ_CHAB_1 JR R_INFVT_LOOP spute a single character fr CHC B005 CALL SHOO, DWAF LD NL, (STADER) FUDH HL HXX PUDH HL HXX PUDH HL HXX PUDH HL HXX PUDH HL HXX PUDH HL DX, (CUNCHL) NIT 0, (S_CHFLAC) JR L, R_INKEY_SKAD LD N, (N_NECLEN) LD N, (N_NECLEN)	return from EDITOR routine. Restore normal error return addres Input a single character into A. Return If character is "enter". Jump if doing INUVT LIGE. Jump unless chr is "quotes". Register quotes twice. Insert character into INUVT area. Loop back to input rest of string. The in HOM 0. Stack return address in HOM 0. Stack return address in HOM 0. Stack return address in HOM 0. Stack alternative register set. Its points to channel information. Jump if this is a HEAD file. Generate report code. "b Wrong file type". INI:= position of next byte to read Jump unless this is an HOF block. Hise length of current record. Jump unless we have reached the end of the (HOF) record.
Virespon (not ky) d 1912 * d 1912 * d 1912 * 1910	nding vertion of te beyond the 30 pointing to the it will also significantly points R_MATCH R_MATCH	SAMALES Removery. The subroat DELse segment, CDE pointing first byte beyond the corr pal whether or set this is a to the characel information ORG FT5D FULH IX 10 A.(9_CORBC) FULH IX 10 A.(9_CORBC) FULH AS CALL 2747.FIND_FILE FOP BC ELA S 15 0.01 SCF EX AF.AF* 10 L.(SF_ISS) 10 H.(SF_ISS) 10 H.(SF_ISS) 10 A.(00_ISS) 10 A.(00_ISS) 10 B.(00_ISS) 10 B.(00_ISS) 10 B.(00_ISS) 10 B.(00_ISS) 10 B.(00_ISS) 10 A.(00_ISS) 10 A.(00_ISS)	<pre>ine will leave NEL pointing to the to the start of the MANdies septent, expending region in the R-channel an emb-of-file block. It requires block. Stack second masher to match. Ex points to catalogue entry. Ex record masher 10 Mission encoded masher 10. Signal "End of file block". AEL:= length of file (17 bit). AEL:= length of file (17 bit). AEL:= length of remainder of file. Jump if MEL less than G70th. EL:= length of record (G200h max). Signal "Not end of file block". Date length of record (G200h max). Signal "Not end of file block". Date length of record (G200h max). Signal "Not end of file block". Date length of record (G200h max). Signal "Not end of file block". Date length of record. AEL:= coded address of MADdies septent. AEL:= length of record. AEL:= length of record. AEL:= length of record. AEL:= length af record. AEL:= page-coded address of byte</pre>	81 81 81 223595 CD05300 FR030 CB FR030 CB FR030 CB FR030 CB FR030 FR050F CD00538 ZA5A538 FS 2004 CDR036 FD02 FR030 FD02 FR030	<pre>3_13707_2 wing routine 1 er. 8_INEEY A_GREECE 9_INEEY .</pre>	POP NL POP NL POP NL DO (100_SP, NL CALL H005, R_INGN CF 00 NUT Z SIT 7,(11AG_K) JB NL, R_INFVT_P CALL OPD5, ADQ_CHAR_1 CALL OPD5, ADQ_CHAR_1 CALL OPD5, ADQ_CHAR_1 JR F_INFVT_LOOP Appute a single character fr CHC B805 CALL SB00, SWAP LD HL, (RTADDR) FUDH HL NXX PUDH HL NXX PUDH HL NXX PUDH HL DX, (CUNCHL) NIT 0,(S_CHFIAS) JH L, R_INKNY_P CALL MOFC, Y_BENOR DSFS 1D LD K,(S_CHFIAS) JH L, (N_CONFLAS) JH L, (N_ENDINN) LD D,(S_CHFIAS) JH L, (N_ENDINN) LD D, (S_CHFIAS) JH L, (N_ENDINN) LD D, (S_CHFIAS) JH L, (N_ENDINN) LD D, (S_CHFIAS) JH L, (N_ENDINN) LD D, (S_CHFIAS) JH L, (S_CHFIAS) JH L, (S_CHFIAS) JH L, (S_CHFIAS) JH L, (S_CHFIAS) JH L, (S_CHFIAS) JH L, (S_CHFIAS) CALL MOFC, Y_HEAD CALL MOFC, Y_HEAD CALL MOFC, Y_HEAD	return from EDITOR routine. Restore normal error return addres Input a single character into A. Return If character is "enter". Jump if doing INUVT LIGE. Jump unless chr is "quotes". Megister quotes twice. Insert character into INUVT area. Loop back to input rest of string. Stack to input rest of string. Stack return address in HOM 0. Stack return address in HOM 0. Stack alternative register set. Its points to channel information. Jump if this is a HEAD file. Generate report code. "h Wrong file type". INI:= position of next byte to read Jump unless this is an HOF block. Hise length of current record. Jump unless we have reached the soil of the (HOF) record. Generate error report
4798900 mit 197 d 1982* df 1982* df 184 185 195 195 195 195 195 195 195 19	nding vertion of te beyond the 30 pointing to the it will also significantly points R_MATCH R_MATCH	SAMALES Removery. The subroat DELse segment, CDE pointing first byte beyond the corr pal whether or not this is a to the characel information CDE F155 FULH IX 10 A.(9_CDENC) FULH IX 10 A.(9_CDENC) FULH AS CALL 2747.FIND_FILE FOP NC HLA B 15 0.01 SCF NX AF.AF* 10 L.(SF_IEN) 10 H.(SF_IEN) 10 H.(SF_IEN) 10 A.(00_IEN+1) AND A HNC.F_IEN 10 A.(00_IEN+1) AND A HN NC.F_IEN 10 B.(00_IEN ADD H.(00_IEN ADD H.(00_IEN ADD H.(00_IEN ADD H.(00_IEN ADD H.(00_IEN+1) 10 A.(00_IEN+1) 10 A.(00_IEN+	<pre>ine will leave NEL pointing to the to the start of the MANdies septent, expending region in the R-channel an emb-of-file block. It requires block. Stack channel info address. Stack record masher to match. Ex points to catalogue entry. Ex record masher 12. Exist record masher 12. Exist 2008 * record masher + 1. Signal *End of file block*. AEL:= length of file (17 bit). AEL:= length of file (17 bit). AEL:= length of remainder of file. Jump if high part of AEL is non-sero. Jump if AEL less than 6701h. Exist length of record (6200h max). Signal *Not end of file block*. Dist length of record. AEL:= coded address of MANdies aspent Stack 2006 * record number + 1, itsek length of record. Dist length of record. Exist page-toded address of ascent. Dist length of record.</pre>	81 81 81 223590 CB05300 F803 C6 F30285778 2007 F222 2005 CD050F CD050F CD050F CD050F CD050F CD050F CD055F CD055F 20053 245458 85 2005 255 255 255 255 205 205 2	<pre>3_13707_2 wing routine 1 er. 8_INEEY A_GREECE 9_INEEY .</pre>	POP NL POP NL POP NL LD (1990_HP), NL CALL H005, R_INGN CF 00 NUT 2 HIT 7, (FLAG_K) JB NL, R_INFVT_P CALL OF05, ADQ_CHAB_1 JR R_INFVT_P CALL OF05, ADQ_CHAB_1 JR R_INFVT_LOOP spute a single character fr CHC B005 CALL SHOO, DWAF LD NL, (STADER) FUDH HL HXX PUDH HL HXX PUDH HL HXX PUDH HL HXX PUDH HL HXX PUDH HL DX, (CUNCHL) NIT 0, (S_CHFLAC) JR L, R_INKEY_SKAD LD N, (N_NECLEN) LD N, (N_NECLEN)	return from EDITOR routine. Restore normal error return addres Input a single character into A. Return If character is "enter". Jump if doing INUVT LIGE. Jump unless chr is "quotes". Register quotes twice. Insert character into INUVT area. Loop back to input rest of string. The in HOM 0. Stack return address in HOM 0. Stack return address in HOM 0. Stack return address in HOM 0. Stack alternative register set. Its points to channel information. Jump if this is a HEAD file. Generate report code. "b Wrong file type". INI:= position of next byte to read Jump unless this is an HOF block. Hise length of current record. Jump unless we have reached the end of the (HOF) record.
rrespon rst 107 d 102, d 102, d 102, d 102, d 102, d 100, d 100,	nding vertion of te beyond the 30 pointing to the it will also significantly points R_MATCH R_MATCH	SAMALES Removery. The subroat DELse segment, CDE pointing first byte beyond the corr pal whether or set this is a to the characel information ORG FT5D FULH IX 10 A.(9_CORBC) FULH IX 10 A.(9_CORBC) FULH AS CALL 2747.FIND_FILE FOP BC ELA S 10 D.(07_CORBC) FULH AS 10 L.(07_LEN) 10 A.(00_LEN+1) AND A ENC H.,00 AND A. IN NC.9_F_NO_EEF 10 D.(00_LEN+1) AND A ENC H.,00 AND A. IN NC.9_F_NO_EEF 10 D.(00_LEN+1) AND A. IN NC.9_F_NO_EEF 10 D.(00_LEN+1) AND A. IN NC.9_F_NO_EEF 10 D.(00_LEN+1) AND A. IN NC.9_F_NO_EEF 10 D.(00_LEN+1) ADD A. ADD A. IN NC.9_F_NO_EEF 10 D.(00_LEN+1) 10 A.(00_LEN+1) 10 A.(<pre>ine will leave NEL pointing to the to the start of the MANdies septent, expending region in the R-channel an emb-of-file block. It requires block. Stack second masher to match. Ex points to catalogue entry. Ex record masher 10 Mission encoded masher 10. Signal "End of file block". AEL:= length of file (17 bit). AEL:= length of file (17 bit). AEL:= length of remainder of file. Jump if MEL less than G70th. EL:= length of record (G200h max). Signal "Not end of file block". Date length of record (G200h max). Signal "Not end of file block". Date length of record (G200h max). Signal "Not end of file block". Date length of record (G200h max). Signal "Not end of file block". Date length of record. AEL:= coded address of MADdies septent. AEL:= length of record. AEL:= length of record. AEL:= length of record. AEL:= length af record. AEL:= page-coded address of byte</pre>	81 81 81 223595 CD05300 FR030 CB FR030 CB FR030 CB FR030 CB FR030 FR050F CD00538 ZA5A538 FS 2004 CDR036 FD02 FR030 FD02 FR030	<pre>3_13707_2 wing routine 1 er. 8_INEEY A_GREECE 9_INEEY .</pre>	POP NL POP NL POP NL DO (100_SP, NL CALL H005, R_INGN CF 00 NUT Z SIT 7,(11AG_K) JB NL, R_INFVT_P CALL OPD5, ADQ_CHAR_1 CALL OPD5, ADQ_CHAR_1 CALL OPD5, ADQ_CHAR_1 JR F_INFVT_LOOP Appute a single character fr CHC B805 CALL SB00, SWAP LD HL, (RTADDR) FUDH HL NXX PUDH HL NXX PUDH HL NXX PUDH HL DX, (CUNCHL) NIT 0,(S_CHFIAS) JH L, R_INKNY_P CALL MOFC, Y_BENOR DSFS 1D LD K,(S_CHFIAS) JH L, (N_CONFLAS) JH L, (N_ENDINN) LD D,(S_CHFIAS) JH L, (N_ENDINN) LD D, (S_CHFIAS) JH L, (N_ENDINN) LD D, (S_CHFIAS) JH L, (N_ENDINN) LD D, (S_CHFIAS) JH L, (N_ENDINN) LD D, (S_CHFIAS) JH L, (S_CHFIAS) JH L, (S_CHFIAS) JH L, (S_CHFIAS) JH L, (S_CHFIAS) JH L, (S_CHFIAS) JH L, (S_CHFIAS) CALL MOFC, Y_HEAD CALL MOFC, Y_HEAD CALL MOFC, Y_HEAD	return from EDITOR routine. Restore normal error return addres Input a single character into A. Return if character is "enter". Jump if doing INDUT LINE. Jump unless chr is "quotes". Megister quotes twice. Insert character into INDUT area. Loop back to input rest of string. om an R-channel and returne it in the Page in NOM O. Stack return address in NOM O. Stack return address in NOM O. Stack alternative register set. Its pointe to channel information. Jump if this is a NEM file. Generate report code. "b Wrong file type". INDUT unless this is an NEP block. NL:s length of current record. Jump unless we have reached the end of the (DOF) record. Generate error report
rrespon rst syn d 382, df 382, df 382, df 473, e 100, 413, 100,	nding vertion of te beyond the 30 pointing to the it will also significantly points R_MATCH R_MATCH	SAMAise memory. The subrant Delse segment, CDE pointing first byte beyond the corr pal whether or not this is a to the characel information ORG FTDD FUER IX ID A.(9_CDRHC) FUER AS CALL B747.FTND_FTLE FOP BC HIA B ID C.(01 DOF NX AF.AF' ID L.(SF_LIN) ID A.(10_LIN+1) AND A HIG HL.NC ID C.(01 DOC A.(00 AND A HIG HL.NC ID D.(.02_LIN+1) AND A HIG HL.NC ID D.(.02_LIN+1) AND A HIG HL.NC ID D.(.02_LIN+1) AND A HIG HL.NC ADD HL.OS AID HL.OS	<pre>ine will leave NEL pointing to the to the start of the Maining regions in the R-channel an emb-of-file block. It requires block. Stack second masher to match. IX: points to catalogue entry. E:s record number. B:s record number x2. BC:= 200m * record number + 1. Signal *End of file block*. AEL:= length of file block*. AEL:= length of remainder of file. Jump if high part of AEL is nom-sero. Jump if high part of AEL is nom-sero. Jump if AEL less than G20th. El:= length of record (s20cm max). Eignal *Not end of file block*. bis: sength of record (s20cm max). Eignal *Not end of file block*. bis: sength of record. AEL:= coled address of MAINING segment Dack 2006 * record number + 1. itack length of record. Dis: length of record. AEL:= negth of record. AEL:= page-coled address of hyte following TAMN:me segment.</pre>	81 81 81 223590 CD05300 FR030 CB FR030 CB FR030 CB FR030 CD050F CD050F CD050F CD050F CD050F CD050F CD050F CD050F CD050F CD050F CD055F CD05F	<pre>% ISPOT_2 % ISPOT_2 % ISPOT_2 % ISPOT % I</pre>	POP NL POP NL POP NL DO (100_SP, NL CALL HOOS, R_INGN CP 00 NUT 2 SIT 7.(11AG_K) JB NL, R_INFVT_P CALL OPOS, ADQ_CHAR_1 CALL OPOS, ADQ_CHAR_1 CALL OPOS, ADQ_CHAR_1 JR F_INFVT_LOOP Aquate a single character fr CHC BHOS CALL SBOO, SWAP LD HL.(STADDR) PUDH HL NXX PUDH HL NXX PUDH HL NXX PUDH HL NXX PUDH HL DX.(CURCHL) HIT 0.(S_CHPIAG) JB Z.R_INGNY_P LD K.(CURCHL) HIT 1.(S_CHPIAG) JB Z.R_INGNY_P LD K.(S_CHPIAG) JB Z.R_INGNY_P LD K.(S_CHPIAG) JB Z.R_INGNY_P LD K.(S_CHPIAG) JB Z.R_INGNY_P LD LD X.(CURCHL) HIT 1.(S_CHPIAG) JB Z.R_INGNY_P LD L.(N_RECLEN+1) AND A SHO ML, IM JB NZ, S_INGNY_NAD CALL HOPC, Y_HEROR DATE OT	return from EDITUM routine. Restore normal error return addres Input a single character into A. Return if character is "enter". Jump if doing HEWT LINE. Jump unless chr is "quotes". Negister quotes twice. Insert character into HEWT area. Loop back to input rest of string. On an R-channel and returns it in the Page in HOM O. Stack return address in HOM O. Stack return address in HOM O. Stack alternative register set. It's points to channel information. Jump if this is a HEMD file. Generate report cole. "b Wrong file type". Hile position of next byte to read Jump unless this is an HEF block. Hive length of current record. Jump unless we have reached the exd of the (HOF) record. Cenerate error report "B Hod of file".
rrespon rrstpon rrstpon dill2* dill2* dill2* dill2* r so dill2* so dill2* r so dill2* dill2* d	nding vertion of te beyond the 30 pointing to the it will also significantly points R_MATCH R_MATCH	SAMALES REMOVES, The subrant DELse segment, CDE pointing first byte beyond the corr pal whether or set this is a to the characel information ORG FTDD FUER AS CALL STAT.FTND_FTLE FOP NC HIA B 150 C.01 50C MA AS 150 C.02 150 C.03 150	<pre>ine will leave NEL pointing to the to the start of the Maining regions in the R-channel an emb-of-file block. It requires block. Stack second masher to match. IX: points to catalogue entry. E:s record number. B:s record number x2. BC:= 200m * record number + 1. Signal *End of file block*. AEL:= length of file block*. AEL:= length of remainder of file. Jump if high part of AEL is nom-sero. Jump if high part of AEL is nom-sero. Jump if AEL less than G20th. El:= length of record (s20cm max). Eignal *Not end of file block*. bis: sength of record (s20cm max). Eignal *Not end of file block*. bis: sength of record. AEL:= coled address of MAINING segment Dack 2006 * record number + 1. itack length of record. Dis: length of record. AEL:= negth of record. AEL:= page-coled address of hyte following TAMN:me segment.</pre>	81 81 81 223595 CD05300 F8020 CS F3020 F8020 CS F3020 F8020 CD0530 F8020 CD0550F CD050F CD050F CD050F CD050F CD050F CD0558 2454538 85 D9 C5 255 255 255 255 2004 CD02104E 2004 CD02104E 2004 CD02104E 2004 CD02104E 2005 200	<pre>% ISPOT_2 % ISPOT_2 % ISPOT_2 % ISPOT % I</pre>	POP NL POP NL POP NL DO (100_SP, NL CALL HOOS, R_INGN CP 00 NUT 2 SIT 7,(FLAG_K) JB NL, R_INFVT_P CALL OPOS, ADG_CHAR_1 CALL OPOS, ADG_CHAR_1 CALL OPOS, ADG_CHAR_1 JR F_INFVT_LOOP Aquate a single character for CHC BOOS CALL SHOO, SWAP LD HL, (NETAIDEN) PUDH HL NOX PUDH HL PUDH HL	return from EDITUM routine. Restore normal error return addres Input a single character into A. Return if character is "enter". Jump if doing HEWT LINE. Jump unless chr is "quotes". Negister quotes twice. Insert character into HEWT area. Loop back to input rest of string. On an R-channel and returns it in the Page in HOM O. Stack return address in HOM O. Stack return address in HOM O. Stack alternative register set. It's points to channel information. Jump if this is a HEMD file. Generate report cole. "b Wrong file type". Hile position of next byte to read Jump unless this is an HEF block. Hive length of current record. Jump unless we have reached the exd of the (HOF) record. Cenerate error report "B Hod of file".
creapo Lest byt of BHL* offer.	nding vertion of te beyond the 30 pointing to the it will also significantly points R_MATCH R_MATCH	RANALISE Descript, The subtrast Deline segment, CDE pointing first byte beyond the corr pail whether or not this is a to the characel information ORG FT3D FUER AS CALL PT47.FTND_FTLE POP NC HLA B 15 C.01 50CP HLA B 15 S.01 50CP HLA B 15 S.02 15 S.	<pre>ine will leave NEL pointing to the to the start of the Maining regions in the R-channel an emb-of-file block. It requires block. Stack second masher to match. IX: points to catalogue entry. E:s record number. B:s record number x2. BC:= 200m * record number + 1. Signal *End of file block*. AEL:= length of file block*. AEL:= length of remainder of file. Jump if high part of AEL is nom-sero. Jump if high part of AEL is nom-sero. Jump if AEL less than G20th. El:= length of record (G20ch max). Signal *Not end of file block*. bis: sength of record. AEL:= coled address of MAINING segment Dack 20Ch * record number + 1. itack length of record. AEL:= length of record. AEL:= coled address of MAINING segment. BEL:= length of record. AEL:= coled address of segment. Else length of record. AEL:= page-coled address of byte following SAMine segment.</pre>	81 81 81 223590 CB 5205300 F8030 CB 5300 F8030 CD 5007 F222 2005 CD 50F CD 5	<pre>% ISPOT_2 % ISPOT_2 % ISPOT_2 % ISPOT % I</pre>	POP NL POP NL POP NL DO (100_SP, NL CALL HOOS, R_INGN CP 00 NUT 2 SIT 7,(FLAG_K) JB NL, R_INFVT_P CALL GPOS, ADG_CHAR_1 CALL GPOS, ADG_CHAR_1 CALL GPOS, ADG_CHAR_1 JR F_INFVT_LOOP Aquate a single character fr CHC BHOS CALL SHOO, SWAP LD HL, (NETAIDEN) PUDH HL NOX PUDH HL PUDH HL P	return from EDITOR routine. Restore normal error return addree Input a single character into A. Return if character is "enter". Jump if doing INDUT LINE. Jump unless chr is "quotes". Segister quotes twice. Insert character into INDUT area. Loop back to input rest of string. om an R-channel and returne it in the Page in NOM O. Stack return address in NOM O. Stack return address in NOM O. Stack alternative register set. It: pointe to channel information. Jump if this is a NEAD file. Generate report code. "b brong file type". INDUE position of next byte to read Jump unless this is an NOF block. NL:s length of current record. Jump unless we have reached the end of the (NOF) record. Generate error report

		The second s	in the second				
78		LD A. (HL) FUEH AF	At- byte which 19027\$ must return.	10750A		LD (SF_START),L LD (SF_START+1),H	
13		INC DE	Increment pointer.	ID770C		LD (SF_START+2).A	Store new start address of file
107308		LD (R_CNHTE).E	surfamile painter.	05		POSH BC	
00720C		LD (R_CHEV7E+1),D	Store incremented pointer.	011400		LD BC,0014	
15		DBC D		1009		ADD IX, NO	IX: points to index for next fi
15		DHC D		C1		POP BC	BDEr= position of insertion.
1006		JR MZ,R_INKEY_EKIT	Jump unless buffer to be reneved.	107510		LD (SF_RMD),L	
005400		INC (R_CHRAC)	Increment record number.	307411		LD (SF_XND+1), H	
000537	the second second	CALL M7C5,R_ASSIGN	Annign and reset buffer.	107712		LD (SF_EMD+2),A	Store new end address for next
F1	N_INKEY_BK 17		Are byte just read from buffer.	1806	-	JE N_MB_LOOP	Loop back to deal with this fil
57		SCF	Set carry, so that DEErs * works	DD680D	N.M. FOORD	LD L. (SV_LEM)	
		100 H	properly.	10660E		LD H. (SF_LEN+1)	ANL:= previous length of file.
E1	B_INCOT_EXIT	FOF HL FOF DE		KB .		LD A.(SF_LEB+2) NK DR.HL	Antis previous length of file,
C 9		POP IC		13		EX (SP), FL	
69		BXX	Restore alternative registers.	13		NK DE, HL	DE:= number of bytes inserted.
E1	8,88.17	POP HL	HLI- return address into NOM 0.	19		ADD ML.DE	
225458	-	LD (RETADDE), HL	Store in system variable.	CEOO		ADC A. OO	ANLIS new length of file.
03005B		JP 5800, SWAP	Page in ROM 1 and return.	20750D		LD (SF_LHON),L	
				20740E		LD (89_188+1),H	
The next	subroutine in a	seeigned to insert additional	1 bytes into an already existing	10770F		LD (IF_189+2),A	Store new length of file.
file stor	red in HAMMisc.	Any files which need to be	moved in order to make room for these	78		LD A,B	At= page-code of point of inser
			omodate. The subroutine should be	42		LD B,D	
			at which to insert the bytes, and	43		LD C.E	Reasonable of bytes incerted.
N contai	ning the number	r of bytes to insert.		E1		FOF ML	ANLIS page-coded address of pol
		ORC 20537		-		100	at which bytes were inserted.
15	R_MARSHOOM	PUBLIC INC	Stack maker of bytes to insert.	09		8.87	Return.
85	- ALARTON	PUSH ML	Stack manual of shire to reserve	The Colli	owing mitrout	ine will transfer the contents	s of the R channel buffer into the
15		PUSH AP	Stack page-coled address at		nding RAMisc		
			which to insert.				
KP		XOR A	At= 00; Carry flag reset.		-	CRG INF?	
67 (#		LD H.A.	All in sero.	DD4805	R_STORE -	LD C. (R_CHHTTE) LD B. (N_CHHTTE-1)	Here number of bytes in buffer.
ED42		59C HL, 9C	ALL IN BRED.	10460C		POSH IX	Stack address of B channel info
SP		SBC A.A	ANLI- minus no. of bytes to insert.	05		PUSH IC	Stack number of bytes in buffer
100537		CALL B705, V_SPACE	Ensure stough room for extra bytes.	CDATE?		CALL B747, FIND_FILE	IX: points to file entry in cal
FS		POP AP		C1		HOP IC	Hose mumber of bytes in buffer.
85		POP RL	AHLI- address at which to insert.	D06810		LD L. (SF_END)	
C 9		POP IC	3C:= number of bytes to insert.	DD6611		LD N. (SF_END+1)	
05		POSH NC		DOTE12		LD A. (SF_END+2)	AHLI- page coded address of fir
15		POSH NL		10000000			byte beyond and of file.
15		PUCH AF		C 2/5# 20		CALL 2057 . R_MAXIBOOM	Insert enough room for contents
5804		LD 4.04					of buffer.
COPY 36		CALL BOFF, V_PAGE	Select page containing catalogue. IX points to "Red of cat" index.	DDET		POP IX	It points to channel informati
002A0358 00680A		LD IX.(SF_NEXT) LD L.(SF_START)	Withornes to "and of out" Thomas.	CD5AB7		CALL N75A, ADD_AML, BC	ANE: points one byte beyond the
806608		LD B. (SF_START+1)					last of the new bytes.
DOTIOC		LD A. (SF_START+2)	AHLI- page-coded address of first	05		PUSH BC	Stack number of bytes in buffer
			spare byte in RAMiler area.	47		L3 3,4	HEI= addr of last new byte + 1
P5		PULK AF		109		POSE IX	BEL' := addr of last new byte -
15		PUBH ML	Stack this address.	R1		FOP HL	HLI- address of channel inform
CD5AH7		CALL MYSA, ADD_AHL, BC	ANC.I= page-colet address of first	011800		LD SC. 001B	
			RAMilso byts which will remain spare	09		ADD HL, HC	ML: points to start of buffer.
			after more bytes are inserted.	C1		POP BC	Mr number of bytes in buffer.
47		LD B.A	BEI- this address.	85		PUSH ML.	Stack address of start of buffe
109		REX	NG.' := this address.	09		ADD HL, BC	HL: points to byte beyond buffe
E1		POP HL		D1		FOP DE	DE: points to start of buffer.
01		POP BC	HEL: pts to 1st spars byte (old).	010505		LB 30,0505	MIL and CDE now page-coded adds
F1		FOF AF	ADE:- address at which to insert.	CD5087		CALL N750,R_TRANSFER_2	Copy buffer into RAMiles area.
107		POP DE LD C.A	ADE:= address at which to insert. CDE:= address at which to insert.	76		LD A, B	At= 05.
25		PUSH DE		CDFF 16		CALL MOPP, V_PAGE JF NYCH, N_MOPP_SKIT	Fage in normal RAM. Reset pointer into buffer and n
15		PUSH AF	Stack this address.	C5CB87		AL PLOOP MARY MARY	prover and entire and i
CD3087	,	CALL B750,R_TRANSFER_2	Move bytes which need to be moved.	Now come	s the output	routine, whose job it is to p	rint the character stored in the A
5804		LD 4.04			Color Color Color		n the buffer, and ultimately in a
CIPPIN		CALL BOFF, V_PACE	Select page containing catalogue.	RAMING	file).		and a result of the star of the start of the
C1		POP NC				ORG 3923	
51		POF DE	NDE:= position of insertion.	C00058	8_191197	CALL 5800, SWAP	Fage in NOM 0.
TER BOA	R_MB_LOOP	LD L. (SF_START)	ANL:s previous (page-coded) addr of	285458		LD HL. (RETADOR)	A DESCRIPTION OF A DESC
106608		LD H.(SF_START+1)	a RAMiles file (or next spare byte)	85		PUSH NL	Stack return address into RCM (
DD7ROC		LD A. (SF_START+2)	which may have been arwed.	19		NX.	
385 582%		CP B	Jump if file address preceeds	C5 25		PUIN BC	
, and the		TR C.R_HR_FOOND	point of insertion.	10		PUSH DE PUSH HL	Black alternative register set.
KD52		SINC ML. DE		102A5150		LD IX. (CUBCHL)	IX: points to channel informati
19		ADD HL, DE		IDC 91846		HIT O. (R_CHPIAG)	and pointer to company's internet.
5829		JR C.R.ME_FOUND	Jump if file address precessa	CA1020		JP 2, Bete, R_XEROR	Error if this is a READ file.
		and the second	point of insertion.	105808		LD E. (R_CHENTE)	
10		HK DH, HL		205600		LD D. (R_CHENTE+1)	DE:- number of bytes in buffer.
85		MX (SF),HL		1085		FURN IX	
82		SX DE, HL	DE:= number of bytes inserted.	E1		FOP HL	ML: points to channel informati
19		ADD HL.DE		011300		LD BC,001B	
5005		JH HC,R_MM_ADDR		09		ADD HL, BC	HL: points to start of buffer.
CHEC		SRT 7.H		19		ADD HL, DE	HL: points to next spare byte.
		SET 6.H		77		LD (HL),A	Store byte in buffer.
			And a second				
CEF/4 3C	-3767777	INC A	AHLI- new address of file.	13		INC DE	DEss new no. of hytes in buffer
	N_MR_ADDR	INC A RX IE.HL RX (SP).HL	AHLI= new address of file.	13 107508 107200		INC DE LD (R_CHERTE),E LD (R_CHERTE+1),D	DE:= new no. of bytee in buffer Store new no. of chus in buffer

SPECTRUM PROGRAMMING

1

		DHC D		P1	POP AF
CCF236		CALL 2, BSP2, H_STORE	If buffer is now full, then empty	08	ME AF, AF
AT		AND A	contents into RAMise file. Reset carry.	25	FORM AF
035430		JP 1854.8_INCOT_MAIT	Jump to exit routine.	100000	
		and the second second		5852	LD A. "R"
fert ve	have the rout	oe to CLODE an N channel. A	ill that is necessary here is that the	011202	LD 30,0213 LD 36,8754,8_18907
uffer a	contents be ign	cored (READ file) or stored	in RAMAINC (WRITE file).	212899	LD HL, 9928, 8_98197
				10216089	LD IX, M960, R_CLOBE
		ONG 19960		896380	BST 26/DERW BOED, OPEN_KEW
CD005B	#_CLOSE	CALL SBOO, SWAP	Page in BOM 0.	30.85	PUSH IX
45452		LD HL. (BETADIR) PUBH HL	Stack return address into BOM C.	81	POP HL
5		PUSH IX	Stack ptr to channel information.	010800	LD BC, OOOB
24325C		LD ML. (MRS_SF)	HL: pis to error return address.	09	ADD HL, BC
5		PUSH HL	Stack this pointer.	70 23	LD (HL), B INC HL
17127		LD HL, FFFE	and the pointer.	70	LD (HL).3
9		ADD HL, SP	HLI- SP aims two.	25	INC HL
23050		LD (MRR_SP), ML	Set new error return address.	70	15 (HL).3
0021846		BIT O, (R_CHPLAG)		23	THC HL
Ø738		CALL NL, BEF2, R_STORE	If this is a WHITE file, then	83	MA DR. HL
			empty buffer contents into RAMBLec.	216758	LD HL, 5867, M_DTR1
		POP HL	NOTE: this is also the return point	CEDA	LD C, CA
			from any errors that may have	KEBO	LDDR
			occurred during R_STORE.	P1	POP AF
23050		LD (NRR_SP). HL	Sectors error pointer to normal.	2009	JE Z.E_OP_WRITE
15827	R_OC_BEIT	POP IX LD HL, 2758	Eastors channel info pointer.	2DCB1/866 CDC537	NME O, (R_CHFLAG) CALL 19705, R_AUNIGN
13027	"Warnen	XXX.	HL' 1= 2758 to prevent crash.	1640	JR R_OP_MXIT
55838		JP 1056,R_BX11	Jusp to exit routine.	DDCD1006 R_OP_VRITE	SHT O. (R_CHPLAG)
1.527.07.				CD02377	CALL BTO2, V_NEWCAT
t last	we have the ro	utine to OFEN an R channel.	On entry the A register must contain	217777	15 11,7777
he stre	an number to w	bich the channel is to be a	tlached, and the ten-byte system	7C	LD A,H
ariable	M_RTR1 mint o	ontain the filename of the	NEAD or WRITE file to be opened. If the	CD0537	CALL 3705, V_SPACE
ilenare	is less than	ten characters long then it	should be followed by trailing spaces.	3804	1D A.04
				C19736	CALL BOPY, V_PAGE
	-	CRC 3988		DOBDA	LD L, (SF_START)
30053	8_0958	CALL SHOD, SWAP	Fage in HOM C.	106603	LD H. (SY_DTART+1)
A5A58		LD H .(HETADDR) JUDH HL	Stack return address into REM 0.	107MOC	LD A. (SP_START+2)
5		PODI AF	Stack stream number.	25	PERK AF
152		LD A. "R"	Ale name of this channel ("B").	C19736	CALL BOYS . V PAGE
19415		CALL 1594	Search for an existing B shannel.		
81F		JR C.R_CP_OK	Jump Lf none found.		
085	H_OP_LOOP	PUSH IX		51	POP AP
1		POP ML	ML: points to channel information	3604	10 (HL).04
			for already existing R channel.	010100 CD3A87	LD BC,0001 CALL B734,ADD_AHL, NC
10800		LD BC, ODOE		Cableat	care silveranter
9		ADD HL, NC	HL: points to filename for	9	LD E.A
1675.0		LD DR. 8_9791	already existing R channel.	3804	LD A.04
10130		10 M. A. 218.1	IM: points to intended filename for this channel.	C1#976	CALL BOFF, V_PAGE
ina.		LD B.OA	Br= length of filenames.	207510	LD (SF_KND),L
	R_CP_NAME	LD A. (DE)		307411	LD (SF_XXD=1),H
5		INC DE		207512	LD (SP_END+2), H
		CF (HL)		C20387	CALL B708, V_CATEND
5		INC HL		5805	LD A.05
06		JR NI,R_OP_REINY	Jump if filenamee are different.	CDF716	CALL MOPP, V_PAGE
F5		DINE R_OP_MANE	Test all ten charactere of filename.	C501D9 B_OP_8X17	JP 1981,8_00_MIT
			If filenames are identical then		
		and a second sec	Cenerate error report		
	N_CD_XXXXXXX	CALL MOPC, V_MPRICH		And Classifier and have at	
0	200	2623 20	". File already exists".		
152	N_OD_NEERL	TD P*.8.	"e File already exists". Di- mame of this channel ("R").	only example routines,	and you may of course rewrite
0 652 DAAB5	200	DEFB 20 LD D."R" CALL B5AA	"s File already exists". Dis mame of this channel ("R"). Search for next existing R channel.	only example routines, 07525_4 will open stream	and you may of course rewrite a four to a serial file called
0 652 54435 081	N_OF_KEENT	INFS 20 LD D."N" CALL PSAA JR MC.R_GP_LOOP	"e File already exists". Di= name of this channel ("R"). Search for next existing R channel. Loop back if one found.	only example routines, 07525_4 will open stream	he routines which integrate to and you may of course rewrite a four to a serial file called & FILEP; CLOSE_4 will close at
) 152 184.85 281	200	DEFB 20 LD D."R" CALL B5AA	"s File already exists". Dis mame of this channel ("R"). Search for next existing R channel.	only example routines, OPDE_4 will open stream to a serial file calle	and you may of course rewrite a four to a serial file called
0 652 58.835 58.1 50.637	N_OF_KEENT	INFS 20 LD D."N" CALL PSAA JR MC.R_GP_LOOP	"e File already exists". Dis mame of this channel ("R"). Search for next existing R channel. Loop back if one found. Search for RAMMiso file with	only example routines, OPDE_4 will open stream to a serial file calle	and you may of course rewrite a four to a serial file called & FILEP; CLOSE_4 will close at
0 652 081 0637 5	N_OF_KEENT	DEFS 20 LD D."R" CALL F5AA JR MC.R_OF_LOOP CALL B700.V_FIED	"e File already exists". Die name of this channel ("R"). Search for next existing R channel. Loop back if one found. Search for RAMBiec file with given name.	only example routines, CPED_4 will open stream to a serial file calle stream five.	and you may of course rewrite a four to a serial file called & FILEP; CLOSE_4 will close at CRC RA4D
0 152 081 06837 5	N_OF_KEENT	INFS 20 LD D."R" CALL B5AA JR MC.R_CP_LOOP CALL B700.V_FIND FOUN AF	"e File already exists". Dis mame of this channel ("N"), Search for next existing B channel. Loop back if one found. Search for BANBiec file with given mame. Stack the tero flag.	only example routines, OFEM_4 will open stream to a serial file calles stream five. 46494C4531 FILE_1 2020202020 46494C4532 FILE_2	and you may of course rewrite a four to a serial file called 5 FILE?; CLOSE_4 will close at CRC BA4D DMFW FILE1 DMFW FILE1 DMFW FILE2
0 152 081 00837 5 111 0630A	N_OF_KEENT	DEFS 20 LD D. "R" CALL P5AA JR MC.R_CP_LOOP CALL B708.V_FIED FOUR AF JR L.R_OP_CONT LD L.(SP_START)	"e File already exists". Die name of this channel ("N"). Search for next existing B channel. Loop back if one found. Search for BANMiso file with given name. Stack the tero flag. Jump if no file found (ie if this	only example routines, OFEM_4 will open stream to a serial file calles stream five. 46494C4531 FILE_1 2020202020 46494C4532 FILE_2 2020202020	and you may of course rewrits a four to a serial file called 5 FILEP; CLOSE_4 will close at CRG BA4D DEFM FILE1 DEFM FILE2 DEFM FILE2 DEFM FILE2 DEFM five spaces
0 152 04435 081 00637 5 111 06304 06603	N_OF_KEENT	INF 3 20 LD D, "R" CALL B5AA JR MC,R_CP_LOOP CALL BTOB,V_FIND FOUN AF JR L,R_OP_CONT LD L,(SP_START) LD R,(SP_START)	"e File already exists". Die name of this channel ("N"), Search for next existing B channel. Loop back if one found. Search for BANNING file with given mame. Stack the sero flag. Jump if no file found (ie if this is to be a WRITE file).	only example routines, OFES_4 will open stream to a serial file calles stream five. 46494C4531 FILE_1 2020202020 46494C4532 FILE_2 2020202020 3MD4 OFES_4	and you may of course rewrits a four to a serial file called 5 FILEP; CLOSE_4 will close at CRG BA4D DEFM FILE1 DEFM FILE1 DEFM FILE2 DEFM FILE2 DEFM FILE2 DEFM five spaces LD A,04
0 (52 04435 081 00637 5 111 06304 06603	N_OF_KEENT	DEFS 20 LD D. "R" CALL P5AA JR MC.R_CP_LOOP CALL B708.V_FIED FOUR AF JR L.R_OP_CONT LD L.(SP_START)	"e File already exists". Die name of this channel ("N"), Search for next existing B channel. Loop back if one found. Search for BANNING file with given mame. Black the sero flag. Jump if no file found (ie if this is to be a WRITE file). AMLie page-coded address of file	only example routines, OFES_4 will open stream to a serial file calles stream five. 46494C4531 FILE_1 2020202020 46494C4532 FILE_2 2020202020 3MD4 OFES_4 214258a	and you may of course rewrits a four to a serial file called 5 FILEP; CLOSE_4 will close at CRG BA4D DEFM FILE1 DEFM FILE1 DEFM FILE2 DEFM FILE2 DEFM FILE2 DEFM FILE2 DEFM FILE2 DEFM FILE2 DEFM FILE2 DEFM FILE2
0 152 152 152 152 153 155 111 155 111 156 166 1780 15 1780 15	N_OF_KEENT	DEFS 20 LD D, "R" CALL P5AA JR MC,R_GP_LOOP CALL BTOB,V_FIED FOUR AF JR L,R_OP_CONT LD L, (SP_START) LD R, (SP_START+1) LD A, (SP_START+2)	"e File already exists". Dis mame of this channel ("N"), Search for next existing B channel. Loop back if one found. Search for RANNING file with given mame. Dtack the sero flag. Jump if no file found (ie if this is to be a WRITE file). AME is page-coded address of file with given mame.	only example routines, OFDS_4 will open stream to a serial file calles stream five. 46494C4531 FILE_1 2020202020 46494C4532 FILE_2 2020202020 5004 OFDS_4 214250A 1005	and you may of course rewrite a four to a serial file called 5 FILEP; CLOSE_4 will close at CRG BA4D DEFM FILE1 DEFM FILE2 DEFM FILE2 DEFM FILE2 DEFM five spaces LD 4.04 LD HE,FILE_1 JR CPES_4_5
) (52 084,825 (81 006,827 5 (11) 06,800 06,603 07,800 8	N_OF_KEENT	INF 3 20 LD D, "R" CALL B5AA JR MC,R_CP_LOOP CALL BTOB,V_FIND FOUN AF JR L,R_OP_CONT LD L,(SP_START) LD R,(SP_START)	". File already exists". Dis mame of this channel ("N"), Search for next existing B channel. Loop back if one found. Search for RANNING file with given mame. Dtack the sero flag. Jump if no file found (ie if this is to be a WRITE file). AME is page-coded address of file with given mame. Select page containing first byte	only example routines, OFDS_4 will open stream to a serial file calle stream five. 46494C4531 FILE_1 2020202020 46494C4532 FILE_2 2020202020 5MD4 OFDS_4 214250A 1005 3MD5 OFDS_5	and you may of course rewrite a four to a serial file called 5 FILEP; CLOSE_4 will close at CRG BA4D DEFM FILE1 DEFM FILE2 DEFM FILE2 DEFM FILE2 DEFM five spaces LD 4.04 LD HL,FILE_1 JR CPES_4_5 LD 4.05
52 52 52 53 55 55 55 55 55 55 55 55 55 55 55 55	N_OF_KEENT	DEFS 20 LD D, "R" CALL P5AA JR MC,R_GP_LOOP CALL BTOB,V_FIED FOUR AF JR L,R_OP_CONT LD L, (IF_START) LD R, (IF_START+1) LD R, (IF_START+2) CALL MFF,V_PAGE	". File already exists". Dis mame of this channel ("N"), Search for next existing B channel. Loop back if one found. Search for RANNING file with given mame. Dtack the sero flag. Jump if no file found (ie if this is to be a WRITE file). AME is page-coded address of file with given mame. Select page containing first byte of this file.	only example routines, OFDS_4 will open stream to a serial file calle stream five. 46494C4531 FILE_1 2020202020 46494C4532 FILE_2 2020020200 3MD4 OFDS_4 2142554 1005 3MD5 OFDS_5 215726	and you may of course rewrite a four to a serial file called 5 FILE?; CLOSE_4 will close at CRG BA4D DEFM FILE1 DEFM FILE2 DEFM FILE2 DEFM FILE2 DEFM File2 DEFM five spaces LD A.04 LD HE.FILE_1 JR CPES_4_5 LD A.05 LD HE.FILE_2
0 152 164,255 161 100837 5 111 106305A 1066039 1730038 1977365 1	N_OF_KEENT	DEF 3 20 LD D. "R" CALL P5AA JR MC.R_OF_LOOP CALL B708.V_FIED FOUR AF JR Z.R_OF_CONT LD L.(SF_START) LD R.(SF_START+1) LD A.(SF_START+2) CALL MOFF.V_FACE LD A.(RL)	". File already exists". Dis mame of this channel ("N"), Search for next existing B channel. Loop back if one found. Search for RANNING file with given mame. Dtack the sero flag. Jump if no file found (ie if this is to be a WRITE file). AME is page-coded address of file with given mame. Select page containing first byte	only example routines, OFDS_4 will open stream to a serial file calle stream five. 46494C4531 FILE_1 2020202020 46494C4532 FILE_2 2020020200 3MD4 OFDS_4 2142554 1005 3MD5 OFDS_5 215726	and you may of course rewrite a four to a serial file called 5 FILEP; CLOSE_4 will close at CRG BA4D DEFM FILE1 DEFM FILE2 DEFM FILE2 DEFM FILE2 DEFM five spaces LD 4.04 LD HL,FILE_1 JR CPES_4_5 LD 4.05
9 552 34435 381 30637 5 111 96304 96603 37903 99736 1 104	N_OF_KEENT	DEFS 20 LD D, "R" CALL P5AA JR MC,R_GP_LOOP CALL BTOB,V_FIED FOUR AF JR L,R_OP_CONT LD L, (IF_START) LD R, (IF_START+1) LD R, (IF_START+2) CALL MFF,V_PAGE	". File already exists". Dis mame of this channel ("N"), Search for next existing B channel. Loop back if one found. Search for RANNING file with given mame. Dtack the sero flag. Jump if no file found (ie if this is to be a WRITE file). AME is page-coded address of file with given mame. Select page containing first byte of this file.	only example routines, OFUSE_4 will open stream to a serial file calle stream five. 46494C4531 FILE_1 2020202020 46494C4532 FILE_2 2020020200 3MD4 OFUSE_4 2142DA 1005 3MD5 OFUSE_5 2157DA 116758 OFUSE_4_5	and you may of course rewrite a four to a serial file called 5 FILE?; CLOSE_4 will close at CRG BA4D DEFM FILE1 DEFM FILE2 DEFM FILE2 DEFM FILE2 DEFM File2 DEFM five spaces LD A.04 LD HE.FILE_1 JR CFES_4_5 LD A.05 LD HE.FILE_2 LD DE.E_STR1
0 152 164,25 165 166,37 10 10 10 10 10 10 10 10 10 10	N_OF_KEENT	DEF 3 20 LD D. "R" CALL P5AA JR MC.R_OF_LOOP CALL B700.V_FIED FUEN AF JR Z.R_OF_CONT LD I.(IF_STANT) LD R.(IF_STANT+1) LD R.(IF_STANT+2) CALL NOFF.V_PACE LD A.(RL) CF 04	"e File already exists". Die name of this channel ("N"). Search for next existing R channel. Loop back if one found. Search for RANMiso file with given mame. Black the sero flag. Jump if no file found (le if this is to be a WRITE file). AHLie page-coded address of file with given mame. Select page containing first byte of this file. A:= type-of-file code.	only smasple routines, CPES_4 will open stream to a serial file calls stream five. 46694C4551 FILE_1 2020202020 46494C4552 FILE_2 2020202020 5804 CPES_4 2142584 1805 5805 OFES_5 21578A 116753 OFES_5 010400	and you may of course rewrits a four to a serial file called # FILE?; CLOSE_4 will close at ORC BA4D DEFN FILE: DEFN FILE
0 (52 54,855 081 00637 5 5111 06500A 06603 079808 87736 8 804 108	N_OF_KEENT	DEF 3 20 LD D. "R" CALL P5AA JR MC.R_OF_LOOP CALL B700.V_FIED FUEN AF JR Z.R_OF_CONT LD I.(IF_STANT) LD R.(IF_STANT+1) LD R.(IF_STANT+2) CALL NOFF.V_PACE LD A.(RL) CF 04	"e File already exists". Die name of this channel ("N"). Search for next existing R channel. Loop back if one found. Search for RANMiso file with given mame. Black the sero flag. Jump if no file found (le if this is to be a WRITH file). AMLie page-coded address of file with given mame. Select page containing first byte of this file. A:= type-of-file code.	only example routines, OPDS_4 vill open stream to a serial file calls stream five. 46494C4551 FILE_1 2000020200 46494C4552 FILE_2 2020020200 3804 OPDS_4 21425A 1005 3805 OPDS_5 21575A 11675B OPDS_4_5 010400 EDD0 C30839 3804 CLOSE_4	and you may of course rewrite a four to a serial file called a FILE?; CLOSE_4 will close at CRC BA4D DMFN FILE? DMFN FILE? INFN five spaces INFN five spaces ID A.04 ID HL.FILE_1 JR CPEN_A_5 ID A.05 ID ML.FILE_2 ID DE.FILE_2 ID DE.FILE_2 ID DE.FILE_1 JR CPEN_A_5 ID A.05 ID ML.FILE_2 ID DE.FILE_2 ID DE.FILE_2 ID DE.FILE_2 ID DE.FILE_2 ID DE.FILE_2 ID DE.FILE_2 ID DE.FILE_2 ID DE.FILE_2 ID A.04
UPC26 0 652 DAA35 0051 200337 5 5111 06300A 064008 079008 079008 079008 005 099306	N_COP_COR	DEFS 20 LD D. "R" CALL P5AA JR SC.R_OF_LOOP CALL BTOR.V_FIED FUSH AF JR Z.R_OF_CONT LD L.(IF_START) LD R.(IF_START+1) LD R.(IF_START+2) CALL MOFF.V_PACE LD A.(RL) CF 04 JR ME.R_OF_MEMOR	"e File already exists". Die name of this channel ("N"). Search for next existing R channel. Loop back if one found. Search for RANMiso file with given mame. Black the sero flag. Jump if no file found (le if this is to be a WRITH file). AMLie page-coded address of file with given mame. Select page containing first byte of this file. A:= type-of-file code.	only smasple routines, CPES_4 vill open stream to a serial file calls stream five. 46494C4551 FILE_1 2000202020 46494C4552 FILE_2 2020020200 5805 OFES_5 21578A 116753 OFES_5 21578A 116753 OFES_4_5 010400 EDDO	and you may of course rewrits a four to a serial file called f FILE2; CLOSE_4 will close at ORC BA4D DEFN FILE1 DEFN FILE2 DEFN FILE2 DEFN FILE2 DEFN FILE2 DEFN FILE2 DEFN FILE3 DE A.04 LD HL.FILE_1 JR OFEE_5 LD A.05 LD HL.FILE2 LD DE.E_STR1 LD FC.00CA LDIR JP 5900.E_CFNM

Are stream number. A' := stream number. Stack the zero flag, which determines whether this is a READ or WRITE file. As= name of this channel ("R"). BC := length of channel info block. DE:- address of input routine. RL:= address of output routine. IX is address of close routine. Create channel information block. ML: points to channel information, HL: points to variable R_CHETE. Reset R_CENTE.

Reset N_CHRSC.

DEs pointe to R_CHDAME. RL: points to filename given. BC:= length of filename (ten). Copy filename into shannel info. Betrieve sero flag. Jump if this is to be a WRITE file. Signal "This is a READ file". Assign buffer from RAMAisc file. Jump to exit routine. Signal "This is a WRITE file". Create new catalogue entry.

AHL:- sime oos. Resure enough room for one byte.

Select page containing catalogue.

AHL:- page coded address of first spare byte in RAMilet. Stack page-code. Select page containing first spare byts in RAMilso.

ARL: points to ist spare byte. Store 04 as type-of-file code.

ARL:- page-coded address of new first spare byte in MAPdisc. Milts this address.

Select page containing catalogue.

Store address of end of file. Tidy up catalogue entry.

Select normal NAM. Jump to exit routine.

integrate the R channel with BASIC. These are ares rewrite them to your own specifications.

file called FILE1; OFEN_5 will open stream five ill close stream four; and CLODE 5 will close

Name of first file. Name of second file. Are stream number. HL: points to filename. Jump to open stream. At- stream number. HL: points to filename. DE: points to system variable. BC:= length of filename (ten). Copy filename into system variable. Jump to open channel. Ar- stream number.

> At= stream number. Jump to close channel.

STREAMS AND CHANNELS

٢

Gordon Hamlett reports

from the front ...

The number of wargames available for the home computer has escalated considerably over the last couple of years. There are several reasons why the micro version of a game is succeeding whereas its traditional 'boxed game' counterpart had only limited appeal.

The obvious benefit that a micro offers is that you don't need a second person if you want to play a game. Then, there is no need to set up thousands of counters on a board or work out combat results from a set of complicated tables. The drudgery is all handled for you. On the debit side, computer wargames are not yet as sophisticated as their original counterparts although the balance is shifting and, as I will point out later, there are certain advantages in playability to be gained on the micro.

Three games have appeared for the Spectrum in recent weeks and all three offer the budding strategist something different. The first of these games is **Samurai** from CRL (£9.95). This is a one player game with three different scenarios and three difficulty levels.

You take the side of a small band of warriors, trying to wipe out an enemy force of assorted temple guards. The game is icon driven and starts with you selecting your initial forces. You have so many points to 'spend' and each type of warrior costs a varying amount. There are four types to choose from – Ashigari or lightly armoured troops, the traditional Japanese warrior the Samurai, a mounted Samurai and the deadly Ninja.

The mechanics of the game are very simple and are basically move and fight. Ninjas must be carefully managed as



they are the only troops who can attack from a distance and should be used very much in hitand-run tactics.

Samurai is by far the simplest of the three games and will appeal more to the novice. Beware though! To all intents and purposes, Samurai is the same game as Swords of Bane from CCS and it is probably not worth getting both.

Battle of Britain



NARGAMES

Moving forward a few hundred years brings us to 1940 and PSS's Battle of Britain (£8.95). Hitler had commanded Goering, his head of the Luftwaffe, to destroy the RAF prior to a planned invasion of Britain. Due to the RAF's meagre resources, just about any tactic would have worked provided the Germans had maintained it. In practice, Goering decided that his methods weren't working and so switched his forces to night bombing major cities. Horrendous though the blitz was, there was no way it was ever going to destroy the British planes for the simple reason that the Spitfires and Hurricanes never flew at night!

D

There are three main scenarios for you to try. The training game gets you used to commanding the forces at your disposal by simulating a light raid. In Blitzkrieg, the Germans throw everything they have at you but only for a period of one day. Finally, there is the much longer campaign which is played over thirty days. There are also optional arcade sequences in which you can try shooting down Messerschmidts from the comfort of your own mess room. If you choose this option, how well you do in your own personal combat directly affects the outcome of a particular battle. This is fine for arcade fans but those of you only interested in the strategy elements should leave well alone.

The gameplay depends on you making a lot of very fast decisions. As the German forces start to appear, you must scramble squadrons to intercept them. After combat or a prolonged patrol, a squadron must be landed in order that it can refuel and reload. Failure to monitor the status of your squadrons will result in them becoming dispersed and unavailable to you for a period of time. Airfields closing because of the weather add to your problems.

Again, a fairly simple game to play but as any one who has ever tried to juggle will tell you, it is very easy to throw a lot of balls up into the air at once. It is a different matter to keep them there.


The final game this month is **Vuican** (£8.95) from CCS. This simulates the Tunisian campaign of 1942-43 and is by far the most detailed of the three games on offer. Control however remains straightforward and is all menu driven.

There are five different scenarios designed to last anywhere from half an hour to sixteen hours. You can choose to play either the Axis or the Allied forces and the game can be played against either a computer or human opponent. The 128 version offers several other options including a debriefing mode, several historical 'what-if' variations and no need to reload any data after every game (necessary on the 48K Spectrum due to memory restrictions).

One feature not available on board war games for obvious reasons is that of hidden movement by the enemy. Enemy units are only discovered literally when you bump into them. There are several ways of moving your troops. Normal movement, assault and travel. Assault means that a unit will go all out to gain its objective whereas travel is very defensive — you can move only along roads (at double speed) but are very vulnerable to attack. You can also choose to hold a position or fortify it.


Terrain plays an important part in the game. Not only does it affect the rate of movement, but also how well a unit can attack from or defend a position. Combat is decided by many factors including the strength of a unit, how well it is supplied and the weather. Supplying your units is a vital element in your strategy and you should also make good use of any air power that you have, either to deliver an air strike or reconnoitre as you try to discover the enemy's positions.

Vulcan is very well presented with an excellent instruction booklet giving players hints and the historical background to the campaign. Highly recommended to serious strategists.












NARGAME



Peter Sweasey having some problems pigeon holing this month's unusual adventures.

Funny old month: none of the games for review is entirely conventional. Imagination another cheaple from prolific author Peter Torrance — is four mini-games in one — yet is the closest to conventional.

The Growing Pains Of Adrian Mole is another Level 9 multichoice adventure. In the past these have been bought to us from Mosaic, but this time the game comes courtesy of Richard Branson's Virgin Games — Mosaic billed as "producers". I hope this continues as a partnership; while Mosaic have been responsible for some commendably unusual licencing deals over the past few years, their advertising has been far too subtle for the games to achieve the high sales they deserved.

Third curiosity is The Inheritance from the cross-Channel software invaders at Infogrames. It is so hard to classify, I almost reviewed it elsewhere in the magazine. But while it's not straight adventure (no text input, nor much to read), nor is it really an arcade game (no fingerreactions needed). In the end, I decided categorising games is a bit futile anyway — so I reviewed it here.

Talking of France's finest, Infogrames have a very interesting product lined up for release soon. Murder On The High Seas is a complex adventure featuring 40 characters, including suspects to question, but what especially appeals to me is the packaging. Included with the game will be evidence – such as cartridge cases, hair, newspaper cuttings, ink – which you can examine when it's referred to in the game. Such packaging adds greatly to the atmosphere of an adventure, and is standard with games from Infocom (the world's leading adventure writers – unfortunately only for disc based machines), and quite common among American companies. But Spectrum adventures have virtually never seen anything like it. The closest attempt was the original release of Valkyrie 17, where you were given some documents, a stylish badge and audio messages, containing information vital to the game's completion. Runestone has a

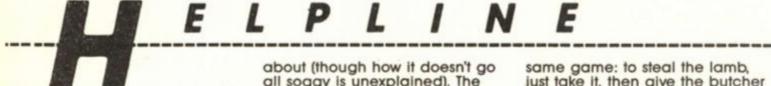


Infogrames: providing the clues

map and short story, while Rainbird's recent adventures included short novels, but these are nowhere near as exciting as what infocom normally offers (with their recent release Leather Goddesses of Phobos, for example, a scratch and sniff card was enclosed, for reference at certain points in the game, along with 3D glasses to read a special comic). Let's hope Infogrames set a trend ...

Users of the Graphic Adventure Creator will be interested to learn that Incentive has published "The GAC Adventure Writers Handbook" as a supplement to the manual. It resembles a club fanzine, but contains useful information: there are clearer explanations of the program's more complicated functions, guides on how to use the program best and notes on some of its foibles.

There's also a short but excellent introduction on how to write a good adventure, covering similar points to the ones I often expound on these very pages. The handbook costs £1.25 from the Incentive address.



Starting this month with RamJam's highly recommended but tricky Terrors of Trantoss. Both Mike Pulpher and Keith White are being foxed by the Fanglizard. Simply follow your country code: CLOSE GATE behind you. To catch the dog, Keith, you must PART the brothers. Make one take the sack to the side of the Temple, and PUT SACK INTO HOLE. Then make the other enter the temple, CLOSE DOOR and attempt to CATCH DOG. The mutt should run through the hole in the wall straight into the sack! As for the well, SHINE LANTERN down it to see the rungs. Get Lobo to fetch the Temple door, and drop it down the well. When Scarn climbs down he will find it has broken into planks, which can be used to build a bridge across the river.

Zzzz is not the sort of noise you should make when reading this column, but it is the title of a somewhat unplayable Mastertronic cheapie. Miss L. V. Burton from Clapton cannot board the bus having passed the crocodile, even though she has the bus stop sign. A question of precision vocabulary, I suspect. ERECT SIGN, STOP BUS and GIVE MONEY.

Stephen Lawrence cannot find the magic soissors or the key in part three of **Bored Of The Rings.** ENTER FORGES to find the latter, while the former are found in the bar, W from the headless statue (you'll have to kill the Kremlins first).

Dead End Quest

Neil Talbott is flummoxed by Melbourne House's rather good Mordon's Quest (or is it Mastertronic's now?). In the deserted beach he wants to stay underwater. Head out and CLIMB INTO boat, go down and, as you suspected, you'll find an aqualung. Then, to prevent suffocation, N,N,N,SE,U,SE,D,N,E and FILL AQUALUNG. Progress in this sector will find you the spray paint you need in the future: you'll also find someone who wants that newspaper you asked about (though how it doesn't go all soggy is unexplained). The keypad combination, incidentally, is 8875. There's no need to unlock the doors in the Roman villa, indeed there's no need to enter it, at least not to complete the game.

Andrew McMaster wishes to pass the television camera in Seabase Delta. You need to throw a pancake at it! How do you make a pancake, you cry? You'll need the hen's egg (blow a chewing gum bubble to wake the poultry), and the bowl, which is on the conveyor belt if I remember rightly. Examine the kitchen shelf and take the flour from it, then open the fridge to find the milk. MAKE PANCAKE, COOK PANCAKE, GET PANCAKE (how you manage to carry it around without it falling to bits or sticking to your hands is not explained – realism is not a strong point in this game)

Marcus Beer wishes to kill Stripe in that anarchic adventure, **Gremlins**, having already blown up the store. As the gas exploded, the not-socute one should have rushed away and knocked you over. So FOLLOW STRIPE and he'll lead you to the swimming pool. You should have drained this earlier, so when Stripe dived in to reproduce he will have knocked himself out. GET the unconscious fiend, head UP then go east. Dawn will break — and you know how gremlins hate light

To rescue Antman in The Hulk, first PLUG EARS, HOLD NOSE and CLOSE EYES. Then GET ANTS, north twice to the underground room, go through the crack and they will attack Ultron. As for Valkyrie 17, if you go to the Carpathians in the taxi, you won't be able to pass the guard. However, where to really go in the taxi, is answered by solving the other problem Marcus asks about - how to use the telescope. You need to INSERT **RINGPULL** in the slot, then TURN TELESCOPE for your destination. (The ringpull comes from the can in the fountain - kill the fish with the liquid).

Gremlin Gripes

Help for Simon Fuller with the

just take it, then give the butcher that small lead box from the bedroom safe (you know, the one with the glowing stuff in it). Simon also asks for help with about a squillion other adventures, so here we go. In Project X, The Microman he cannot escape the car: CLIMB SEAT BELT, WIND HANDLE and OUT (take the lighter first). In Dracula Part Two (I hope you're over 15, Simon) progress from the first location is obtained like this: LOOK AROUND, LOOK OLD WOMAN and LOOK EYES. Take what she offers you, but hide it. In The Final Mission, Simon wants to avoid the slime. In fact, dealing with the green stuff will solve you another problem if you prepare properly. Take the straw (from the northern corner of the large cell) and use it to fill the one inch gap at the bottom of the door. Making sure you have the soap (from south of the great pillared hall), go to the chamber with the rising, damp breeze, and head up, into the cubby hole. Wait until you hear a splintering sound, then DROP SOAP. Not only will the slime have been cleaned up, but it will have smashed the door for you! As for the native woman in Espionage Island (a game banned by W.H. Smith for one of its responses!), you must give her the beads.

Simon asks many more questions, but space is running out, so we'll save those for next time.

Peter Sweasey for Poet Laureate

"If you're stuck in a game And your hair's all torn out Then remember my name; Just give me a shout! Fill in the coupon It's as easy as pie Send it to Mindplay (well you try thinking of a rhyme for 'coupon') And to solve I will try."

(Er, I think you better stick to reviewing, Sweasey – Ed). Philistine! A few rules: British correspondents, please enclose a stamped, addressed envelope if you want a personal reply rather than wait some months for

the magazine to come out. If you are writing from abroad, just enclose an envelope - I'll add the postage. I try to respond within two months but I can take longer (on the other hand, you might receive an immediate reply). I ONLY DEAL WITH ADVENTURES. Not arcade games; nor technical problems (write to Crosswires about those); nor arcade adventures (Gargoyle games included, not even Heavy on The Magick). Please put the name of the game you're writing about on the back of the envelope. And PLEASE don't write letters asking for general solutions - I just don't have time to write these out for everyone. (They can be obtained, however, from good adventure clubs). Finally, I don't advise you write to me with Level 9 problems. Their hintsheets are really much better than anything I could offer, so any Level 9 questions come way down my list of priorities.

The address for problems, critical appreciations and offers

7				
Title:			5)5)5000000000000000000000000000000000	
Comp	any:			
Proble	em:	******		

I can	help solve	r		
Name				
Addres	ss:	*****		

for publishing rights is: Mindplay, ZX Computing, No 1 Golden Square, London W1R 3AB. How many other magazines solve your problems like this AND keep you culturally entertained?

THE GROWING PAINS OF ADRIAN MOLE

Like the first Mole game (published some time ago), this has been programmed by Level 9 and is in a very similar style (the one also used for The Archers). Just in case you've been spending the past few years with your head in a bucket, Adrian Mole is an angst-ridden teenager who thinks he's a trendy intellectual (in fact he's naive and, frankly, square), has squabbling, unemployed parents and loves precocious Pandora. The phenomenally successful books (which spawned high-rating television series) were in diary format (which the game retains). The Growing Pains sees Adrian with 'O' Levels approaching, and is set around 1982-3, the time of the Falklands war.

C

The game is in four loads, each dealing with several months of Ade's life. Excerpts from his diary scroll up (there are some graphics, but they're well down to Level 9's abominable standard, abstract beyond belief and best turned off) until, after certain situations, you must choose one of three options as to what Adrian can do. This may well have the effect of causing more options to appear, as a whole sub-plot is pursued. The aim is to make Adrian as popular as possible (there's a percentage score and a



the opposite! I don't think you'll understand this game if you know

rating); or you could try to do

stand this game if you know nothing about Adrian Mole, as there's no explanation in the instructions about who the characters you'll encounter are. You don't have to be a Mole fanatic to appreciate the game though; I'm certainly not, yet I enjoyed it.

I think fans of the book will enjoy the game due to the chance to make Adrian act differently from the way he does on page. However, this means programmer Pete Austin has had to add totally new situ-ations (the results of different choices); unfortunately some of these are not at all in the style the book. What really annoyed me was his total disregard for the book's scrupulous period setting (it is a diary, after all). I wasn't very far from Adrian's age in 1982, so I was quite nostalgic at Sue Towns end's references to events such as the start of breakfast television (setting the alarm extra early!). Then it's ruined with a reference to Dirty Den (East-Enders began in 1985 for goodness sakel); or giving the option to see Jaws or Superman at the cinema (both were films of the seventies that wouldn't have been playing in 1982). Mr Austin should have done what all good authors do - research what he's writing about. I was also puzzled at some of the changes he made to Sue Townsend's original text. While tight memory obviously prevents the computer version being identical, in some instances Pete Austin has changed little details – like who said what, or a person's reactions - yet not made the diary entry noticeably shorter. Why? What gives Mr Austin the right to tamper with what many feel is a modern classic?


As I just hinted, the major problem with the transition from book to game is that due to memory restrictions, the text is severely pruned. This means many of the little observations are lost, along with much of the detail (such as letters); yet it was this detail which I liked so much with the book. You could read the book while playing the game, but that seems a pointless exercise. I can't help feeling this project should never have been attempted on cassette disc should have been used (even if a Spectrum version was thus made impossible), and the complete book transferred. One of the problems with

One of the problems with The Archers game was contradicting storylines — a character you had sent away would immediately reappear. This doesn't happen with Adrian Mole, mostly because few of the decisions are of long term importance. If this game was more sophisticated, one decision could utterly alter the rest of the adventure, parts of the plot being made completely unfeasible. Again, a possibility if disc had been used.

As with The Archers, Growing Pains has questionable durability, since after playing several times you'll have seen all it has to offer. The game is a fun extension of the books, and should offer some entertainment. But I feel that because it was impossible to do full justice to the original text (ie print it all), the project should not have been attempted.



ADVENTUR



With a title like that, Firebird are setting themselves up for criticism. Indeed, I was going to start this review by telling you how utterly devoid this product is of any original and creative thought – but then I discovered an endearing and unique feature, which made the title a little more justified than I first thought.

0

IMAGINATION

The game starts with you sitting in front of your computer; you insert an unlabelled disc (somewhat unlikely with the Spectrum but never mind) purchased from a bargain box and are presented with a choice of four games. Choosing one of these — a space adventure, war game ("Raid Over Margate"), a fantasy adventure ("Lords of Half Past Nine") and a platform arcade game — draws you into the screen. (A recap for the confused: this is four mini-adventures in one). Pinching your arm brings you back to reality.

In an age where single games are using several loads in order to provide more gameplay, several games in a single load seemed a strange idea. Necessity of memory means each has only a handful of locations. What prevents me from utterly slating Imagination is that you are not supposed to play each game as an individual adventure, rather move constantly between them, taking objects from one 'game' to another. This gives the problem solving an engaging new angle.

angle. Otherwise, Imagination is unsatisfactory. It's WRITTEN by Peter TORRANCE (Seabase Delta etc) which means the return OF those IRRITATINGLY random CAPITAL letters in the TEXT. It bears all the other hallmarks of his adventures, most notably a sort of childish feel, as if were written by a twelve year old: simplistic text, laughably unsubtle clues, generally weak humour. But Imagination also features the other Torrance trademark; entertaining and sometimes ingenious puzzles. Then again, this plus point may be outweighed for you by a number of further faults. The vocabulary seems painfully small (and there are no single letter abbreviations for LOOK or

INVENTORY — virtually inexcusable), and what you can do is limited — largely, only those actions necessary to complete the game emote a response, which I've said countless times before is poor adventuring. But not only are you unable to do much, the messages which tell you so are aggravating and long winded, along the lines of "Well you can IMAGINE that ... but you can't do it."

Like Torrance's Apache Gold, reviewed last month, this is GACed — and I still think Quilled games are far superior. The graphics are mostly dull and do not enhance the game in the least. Of course they might seem better if the presentation was not so dire. Glaring white background with black, normal Spectrum lettering (so the CAPITALS stand out even more), and sloppy looking input lines. GACed games also have more sluggish response times and scrolling.

Imagination is cheap and fun to solve – but it's truly primitive. Surely Spectrum adventures can be more sophisticated than this – even at budget price?



required to sit there and do nothing for over a minute. The game system (ie the roving cursor) has great potential – but sadly The Inheritance doesn't use it. Nice try.



Things are looking bleak for penniless Peter when suddenly, a letter arrives; his aunt has made him sole heir to her vast fortune. However, to gain it, he must make a million dollars in Las Vegas in a single night. In game one of this three-parter, you must escape your apartment block, having first satisfied the numerous fellow inhabitants who want the return of items you borrowed from them. Part two is set at the airport, while part three is in Las Vegas itself, where you can participate in several gambling games (fruit machines, craps, etc) in your quest for the magic million.

Control is via a roving (and sometimes flickering) cursor. With this you can pick up objects, open doors and move. This gives an endearing sense of real exploration. The graphics are large, colourful and generally rather good. You encounter various characters, all well drawn in cartoon style, who utter stilled dialogue (the translation from French shows, unfortunately); their mouths are animated — impressively — to show this. There's very little text except their captions.

The Inheritance has many genuinely original touches, and is cleverly designed. Unfortunately, the gameplay is weak. The characters' mouths take ages to recite speeches you've already read countless times before, so you become bored. The tasks are mostly repetitive and tedious – especially making the money in the final part (the gambling machines are entirely based on luck – hardly enthralling tests of skill). At some points you are



8



ADVENTURE

ZX COMPUTING

FULL CREDIT FACILITIES FOR ACCESS AND BARCLAYCARD.

VISA

Lineage: 48p per word. (VAT inclusive)

Semi display: £9.50 per single column centimetre + VAT. Ring for information on series bookings/ discounts (minimum 2.5cm).

All advertisements in this section must be prepaid. Advertisements are accepted subject to the terms and conditions printed on the advertisement rate card (available on request).



NICOLA BATY ASP Ltd., 1 Golden Square,

01 - 437 0699

Send your requirements to:

108 George Street

Edinburgh EH2 4LH.

London W1

UTILITIES



01-437 0699

33 Conalan Avenue, Sheffield S17 4PG

WARNING NOTICE

Advertisements placed in this magazine are to be in strict compliance with our standard conditions (copies of which conditions are available on request) and on the clear understanding that the advertiser warrants that his advertisement(s) does not infringe any copyright or condition of sale of any interested party in the advertised product.

Further, the advertiser indemnifies the proprietors of this magazine in respect of costs, damages, or any other claims brought against them as a result of legal action arising from the publication of the advertisement.

Any breach of these terms or the said conditions may result in prosecution of the advertiser by the proprietors.

SOFTWARE

WD Software FOR THE QL:

base £13

base £4

base £3

Forget that tedious, time-consuming syntax! Just move the cursor and press SPACE for all your file commands. Cursor keys or your joystick allow you to access microdrives (up to 8) and floppy discs (as many as our interface allows) with up to 150 files on each! Scroll and print directories, COPY, DELETE or PRINT any file, select TV or Monitor mode before LOADing or RUNning any program. You only use the keyboard to set the DATE or label a device when FORMATting. Easy to use with Psion and other software. No silly icons to learn - JOSS will TELL you what it's going to do! Programmer's toolkit and mass copying/ printing utilities also supplied. Specify microdrive-only, Microperipheral or CST-compatible disc versions. e disc versions. Ref QL7 base £7

1300 useful QL references with ARCHIVE 2 search/print program Too long for just one cartridge, so if you have RefQL5 just pay 2 and extra media cost to update.

Mdv Extension Cable £5.50 Eight inches long, allows addition of extra microdrives to your QL. Twist it to put their slots facing you.

FOR THE QL: SPECTRUM; BBC; ELECTRON WD 'orse Tutor

Written to teach amateurs, now used by professionals tool Absolute beginner, or stretching your speed to 18 wpm, you won't find anything with more helpful features. What else can offer 100 random sentences as well as all the basics? Disc version unsuitable for BBC B+.

FOR THE SPECTRUM:

WorDfinder (Microdrive/disc only) base £8 For CHEATING at crosswords. Finds m-ss-ng letters, solves, anagrms, 13,000 word vocabulary, so to long to share a cartridge. 10-letter word ending in ATE? No problem. Tradewind base £3

Sailing/trading strategy game with graphic surprises.

Jersey Quest

e in time. Background of Jersey folklore from Stone Age to Bergerac. Text adv For export:

are and software from many sources. Ask for list/quotation ORDERING ADD COST OF MEDIUM, POSTAGE £1 OUTSIDE EUROPE. Mdv or 5.25" floppy = £2 3.5" floppy = £4 Cassette = £0

Payment

JOSS

rocard/MasterCard or STERLING (UK bank cheques, Eurocheques, drafts (GIRO), To: By ACCESS/Euro WD Software (ZX), Hilltop, St. Mary, Jersery, C.I. tel: (0534) 81392

FORTRAN 77S COMPILER for 48K Spectrum for just £15. Send cheque to Mira Software, 24 Home Close, Kibworth, Leics LE8 0JT. Or write for further information.

TERMS & CONDITIONS

CLASSIFIED ADVERTISING **TERMS & CONDITIONS**

Our terms for new advertisers (semi-display and lineagel are strictly pro-forms payments unit satisfactory reference can be taken up (excluding recognised advertising agencies) Cheques and P.O.'s should be crossed and made payable to ARGUS SPECIALIST PUBLICATIONS LTD, and sent together with the advertisement to:

made payable to ARGUS SPECIALIST PUBLICATIONS LTD. and sent together with the advertisement to: "The Classified Dept., No. 1 Golden Square, London WTR 3AB. There are no reimbursements for can-cellations. Advertisements arriving too late for a particular issue will be inserted in the following issue unless accompanied by instructions to the contrary. It is the res-ponsability of the advertiser to ensure that the first insertion of every series is published correctly, and corrections must be notified in time for the second insertion, otherwise the publishers will not accept any liability or offer any reduction in charges. All advertising sales are subject to Govern-ment Regulations concerning VAT. Advertisers are responsible for complying with the various legal requirements in force eg. The trade Description Act, sexificarimination act& the business advertisements (disclosure) order 1977. Full Terms & Conditions of Advertising available on request.

All ads must be pre-paid. Write your advert in BLOCK CAPITALS in the grid be YOUR NAME AND ADDRESS IN THE WORD C DEPARTMENT, NO: 1 GOLDEN SQUARE, LONDON	AT. Minimum size 2cm. No reimbursements for cancellations. low, ticking the section you wish it to appear under, INCLUDING OUNT and send it to: ZX COMPUTING, ADVERTISEMENT
CLASSIFIED ADVERTISEMENTS MUST BE PRE-PAID. ALL CLASSIFIED ADVERTISEMENTS MUST BE PRE-PAID. THERE ARE NO REIMBURSEMENTS FOR CANCELLATIONS. I enclose my Cheque/Postal Order for £ insertions, made payable to Argus Specialist Publications. (Delete as necessary) PLEASE DEBIT MY ACCESS/BARCLAYCARD NO £ FOR INSERTIONS	Name

IF YOU DO NOT WISH TO CUT YOUR MAGAZINE, PHOTOCOPY THIS FORM

SUPER HANDICAP: The connoisseur racing program that will pay for itself. Full instructions and recommendations. Components ships before he gets yours, but watch out for the mines! One or two players, many features. ONLY £3.99 SPECIAL OFFER BOTH PROGRAMS AT ONLY £11.95 INCL.

HUMPHREY SOFTWARE

TWO PROGRAMS

HUMPHREY SOFTWARE 8 Richard Andersen Court, Monson Road, London SE14 5EJ.

CHEZRON SOFTWARE (Dept. 303) 605 Loughborough Roed Birstall LEICESTER LE4 4NJ

BONABANNER - Programmersl Unleash the power of string graphics on your Spectrum. Create title pages, text adven-ture graphics, program headers etc. that print instantly from Basic or machine

At just £3.50 why hesitate! — if our demo program doesn't convince that BONA-BANNER is useful to you, JUST RETURN THE WHOLE PACKAGE FOR A FULL REFUND!!

QL/SPECTRUM UTILITIES!

Wide range of business/practical programs available. SAE/IRC for details (state Micro). S.D. Micro-systems (ZX) PO Box 24, Hitchin, Herts.



When you've crammed a whole planet into 48K what more can you do for the 128 version?

u Ceti (The Special ition only

waited in vain for the torrent of games that were going to take advantage of all that extra memory. Games for the 128 only have been few and far between and "enhanced" versions of 48K games have often been disappointing, applying cosmetic graphic touches but not really exploiting the memory increase. With Tau Ceti, a game that

seemed to cram an enormous amount into 48K, the potential

was obviously there to produce an upgraded version appropriate to the wide open spaces of the 128's memory. It's pleasing to report that CRL have done a good job in upgrading the original with a bigger gameplay area on the planet surface, improved graphics, more atmospheric pictures of building interiors and a lot more information available at sites like the library and time vault.

For those unfamiliar with the 48K version, Tau Ceti is a sophisticated shoot-em-up of great complexity calling for a degree of strategy along with some determined zapping. The plot centres on Gal Corps efforts to recolonise Tau Ceti III. You as pilot of a "skimmer" spacecraft must shut down the fusion reactor in the capital city Centralis. Pitted against you are all manner of robot controlled

defence systems. The action takes place on and above the planet surface. If you can successfully dock with a building you can gain access to valuable information; flying your craft through an airlock to

reach a docking bay requires a steady hand on the joystick. Tau Ceti requires dedication to be enjoyed to the full, but the shoot-em-up element supplies enough instant gratification to pull you into the game proper. If you like games that you can become thoroughly absorbed in, Tau Ceti fits the bill and if you are a new Spectrum 128 owner it's a must. Whether the enhancements make it worthwhile buying a 128 version if you already have the 48K game is already have the 48K game is debatable and depends mainly on how enthralled you were by the original. Tau Ceti, The Special Edition, more than justifies its £9.95 price tag and gives a foretaste of what this withcelly unexplored machine virtually unexplored machine may be able to do when pushed to its limits.







THE OFFICIAL

FACUD87

This new up-dated version of last season's best selling official FA Cup Football incorporates every league club's form for the 1986 season as well as new manager's questions to test your judgement.

FOOTBALL

FA Cup Football 87 is a text based simulation of the FA Competition that allows you to take 10 teams to success. You make decisions about tactics during play and answer which contribute to your teams victories.

The game has been developed with the full endorsement of the Football Association and the form that gives such realistic results has been provided by sports writer Tony Williams (author of the Official FA League and Non-League Directories).

Available for Spectrum 48/128, Commodore 64/128, and Amstrad CPC computers. All versions are on cassette only and cost £7.95. Available from all good software shops from 24 February 1987 or directly from Virgin Games.

Spectrum 48/128	£7.95	
Commodore 64/128	£7.95	
Amstrad CPC	£7.95	

Please tick the version you require and send this tear-off to: Virgin Games Mail Order, 2/4 Vernon Yard, Portobello Road, London W112DX. Make cheques or crossed postal orders payable to Virgin Games Limited. Please do not post notes or coins.



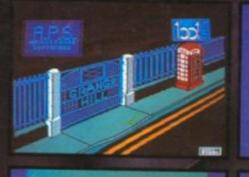
NEC

NAME____

ADDRESS

MONEY ENCLOSED





CONTRACTOR IN THE SCHOOL 'S



GRANGE HILL-THE GAME



Victory House, Leicester Place, London, WC2H 7NB. Telephone 01-439 0666 Available for Spectrum, Commodore 64 and Amstrad: £9.95

Grange Hill (C) Phil Redmond Enterprises Ltd.