THE WORLD'S BIGGEST SELLING ST MAGAZINE





INCORPORATING ATARIST

RAINBOW 2

Discover multimedia on the Falcon with this superb graphics package Plus: NeoN 3D and MagiCMac previews

HARD DRIVES: THE SPACE THE SOLUT

Shorter access times and masses of disk space – we lift the lid on Hard Drives to reveal how they work and why you need one...

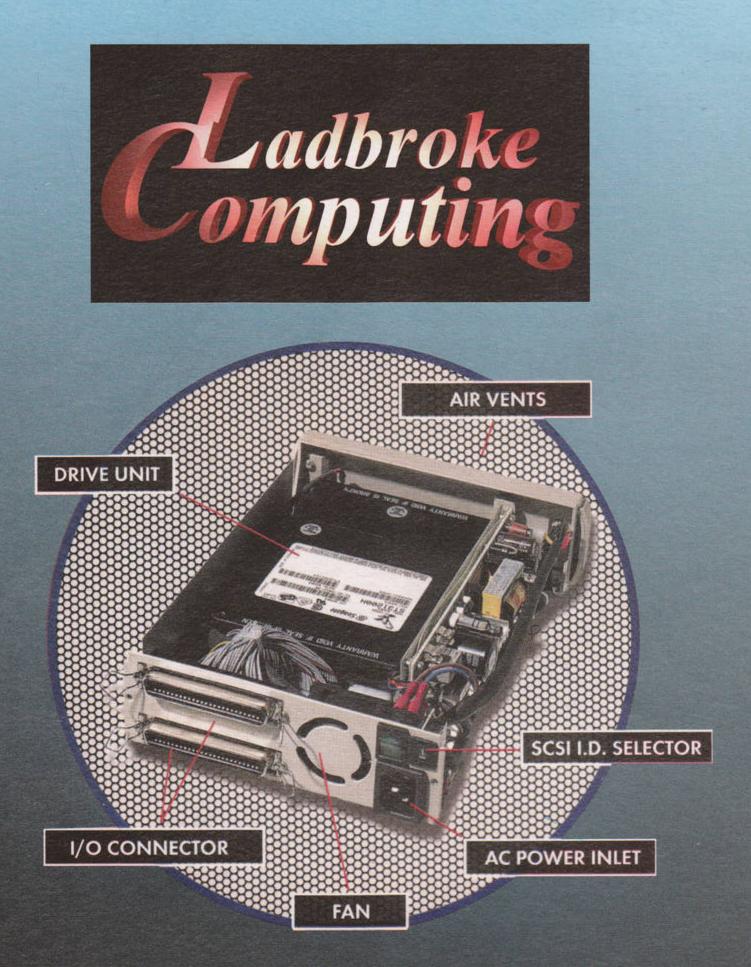
REVIEWED THIS MONTH:

MAGICMAC PREVIEW • NEON PREVIEW • CUBASE SCORE 2 • CUBASE AUDIO 16 • MUSICOM 2 • TRAKCOM • RAINBOW 2 • SPEEDCOM+ MODEMS • HL-630 PRINTER • ATARI A TO Z • VECTOR GRAPHICS XCHANGE • STEEL TALONS • MOON SPEEDER • CATACOMBS OF THE UNDEAD SORCEROR • PLUS THE BEST PD


MIDI & Music Extravaganza!

Start sequencing with our Sweet Sixteen demo, and read about the latest music software – including Cubase Score 2 and Audio 16





Datapulse Micra 353Mb



£269.99 includes ICD LINK 2

Other models available. Please call for details



33, Ormskirk Road, Preston, Lancashire PR1 2QP TEL 01772 203166 FAX 01772 561071



- 144400 Baud FAX/MODEM
- Fully BT Approved
- 5 year Manufacturers Warranty
- Includes ST/Falcon Cables
- Includes Shareware FAX and COMM's Software
- Compatible with straight FAX
- Auto answer/Auto Dial/Class 2 compatible FAX/MNP 5 & V42bis compression.

Now Only £109.99

Ladbroke Computing International are one of the longest established home computer dealers in the UK. We have developed an extensive customer service policy which involves testing of all hardware prior to despatch, to ensure that goods arrive in working order. Offering free advice and support over the phone and keeping customers informed. Although our prices are not always the cheapest, we do endeavour to offer consistently good service and backup.

All prices/specifications are correct at copy date 25/5/95 (While stocks last) and are subject to change without prior notice.

Repair Services

Our Atari trained technicians can repair ST's in minimum time at competitive rates. We can arrange for fully insured courier pickup and return delivery of your machine to ensure it's safety. We even have a same day service which will ensure your machine is given priority and, subject to fault completed the same day.

We can fit memory upgrades, PC Emulators, ROM upgrades etc.

We offer a quotation service for £15 for which we will examine your machine and report back with an exact cost for repair. If you do not wish to go ahead with the repairs then just pay the £15. However if you do go ahead then the quotation fee is included in the minimum charge.

Please note: the minimum charge covers labour, any extra parts are chargeable.

Ouotation	£15
Minimum Repair charge	£35.
Same Day Service	£15
Courier Pickup	£11
Coursier Poture	£7

25

Marpet upgrades for the STF(M) are plug in and require no soldering providing MMU and Shifter chips are socketed (phone for details).

The Marpet board allows connection of standa	ard Simm memo
ry boards (see prices below).	
Unpopulated Marget	£22.00



Picture shown is of PC screen display, ST displays borders. Actual screen size 10.75 inches

- Fully compatible true high resolution monitor
- 14" Flat screen SVGA Monitor
- Tilt Swivel Stand
- .28 Dot pitch
- Includes ST Adaptor with built in sound 3.5mm Line out jack included
- When connecting to an STE we recommend using amplified speakers as STE monitor sound output is very quiet.

Only £99.99



33, Ormskirk Road, Preston, Lancashire PR1 2QP TEL 01772 203166 FAX 01772 561071

Disk Drives

Zydec External 3.5"£57.99Includes own external power supply unit.ST internal drive£19.99Double sided double density mechanism forupgrade or replacement. Case may needmodification. Phone for details.

Eklipse Mouse £8.99 290 dpi switchable ST/Amiga mouse. 2 microswitched buttons. Free mouse mat.

"SIMM" Memory modules

All SIMM upgrades come complete with test disk and instructions. Most STE's are compatible with SIMM's however please check existing boards before ordering (phone for details)

£4.99
£44.99
£89.98
£3.00



£134.99 Star LC240 24 Pin Mono £149.99 Star LC240C 24Pin Col Citizen ABC 24Pin Colour £169.99 £189.99 Cannon BJ10SX Mono Inkjet £229.99 HP DJ320 Colour capable inkjet £269.99 HP DJ540 Colour capable inkjet £26.00 HP Colour cartridge £3.00 Centronics Printer cable Many other Printer peripherals/consumables available. Phone for details.

How to Pay

You can order by Mail, Cheques/Postal orders made payable to Ladbroke Computing. Or give your credit card details to one of our telesales staff.

Delivery

Postal delivery is available on small items valued less than £40 (Normally £3), phone for details. For orders above the value of £40 this will be charged at £7 for insured courier. Saturday Delivery £20. All the above prices are for mainland U.K. **All Prices Include VAT**

Memory Upgrades

Marpet upgrades for the STF(M) are plug in and require no soldering providing MMU and Shifter chips are socketed (phone for details).


The Marpet board allows connection of standard "SIMM" memory boards (see prices below).

Unpopulated Marpet

£22.00

Multisync Monitor

- Microvitec 1438 Monitor
- Displays Low/Medium and high resolutionson one monitor.
- Includes ST Switchbox.
- 14" Colour monitor with tilt swivel stand













ABC

RMAT

Jul – Dec 1994

Member of the Audit Bureau of Circulations



REVIEWS

- 22 MAGICMAC PREVIEW Clive Parker tests out an Apple Mac operating system that runs TOS software.
- 23 NEON 3D PREVIEW Compo's new 3D renderer looks set to scorch Falcons everywhere. Prepared to be amazed.



- 24 CUBASE SCORE 2 The ST's premier sequencing package has been given a complete overhaul. Should you upgrade?
- 26 CUBASE AUDIO 16 The Falcon's premier sequencing package has been... hang on, didn't we just do this line?
- 28 MUSICOM A full, direct-to-disk, sound editing suite for £79.
- 29 TRAKCOM We check out Compo's new eight-channel soundtracker for the home user.
- 32 RAINBOW 2 A top-notch graphics package, sample processor, sprite and slideshow editor – this one's got the lot.



Create a multimedia masterpiece with this exciting new graphics package from Addiction.

- 34 HL-630 PRINTER Peter Crush pulls out his stop watch and clocks Brother's latest low-cost laser writer.
- **35** SPEEDCOM+ MODEMS The Taiwanese put in their bid for the comms hardware crown. Frank Charlton adjudicates.

36 GRAPHIX THE EASY WAY

Silly Software want to teach the world to draw, but is a disk tutorial the best approach?


LEADERS OF MEN (AND WOMEN)

LEADERS OF MEN (AND WOMEN) 30 Monmouth St, Bath, Avon BA1 28W ≠ 01225 442244 Fax: 01225 465982, AdLib B8S ≈ 0191 370 2659 Internet: klevell@futurenet.co.uk ST FCRMAT is also online on the Internet as part of FutureNet. To access it, just point your Net browser software at http://www.futurenet.co.uk/ Editor Karen 'Queen Victoria' Levell Art Editor Andy 'Mahatma Gandhi' Quristed

Production Editor Mary 'Joan of Arc' Lojkine Disk Editor Nick 'William Pitt the Younger' Peers Reviews Editor Frank 'Karl Marx' Charlton Contributors Clive 'Winston Churchill' Parker, Don 'Kaiser Bill' Maple, Andy 'Henry VII' Curtis, Mac 'George II' Marsden, Peter 'Jimmy Carter' Crush, Simon 'Genghis Khan' Forrester, Photography Rob Scott, Rick Buettner

ADVERTISING

Alison 'Nancy Reagan' Morton # 01225 442244 Darran 'Ronald Reagan' Ward # 01225 442244



37 ATARI A-Z

Covering everything from Abaq Transputers to Zoom boxes, this book is the ultimate jargon buster.

37 VECTOR GRAPHICS XCHANGE Now you can convert PC and Mac vector graphics into a format your DTP package understands.

38 STEEL TALONS

Climb into your whirlybird as Frank Charlton reviews this new airborne blaster.

39 MOON SPEEDER

CompoScan France attempts to speed past the craters with its new racer, but will it succeed?

38 CATACOMBS OF THE UNDEAD SORCEROR

The title is long, the price is right... but does Merlin's budget RPG deliver the goods?

REGULARS

6 COVER DISK

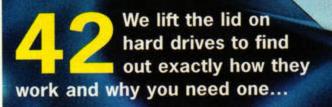
Nick Peers takes you on a guided tour of this month's Cover Disk.

- 10 NEWS Twist 3, the new Zip drive and Papyrus vie for your attention in this month's packed news section.
- 13 EURO NEWS Don Maple returns with news of Arabesque 2, MagiCMac on the PowerMac and Disk Cake.
- 51 PD ACTION/CHOICE Nick treks once more through the ftp sites of the world in search of superlative ST software.
- 56 ST ANSWERS Clive Parker and his band of merry men set about righting more computer injustices.
- 64 THE SCORE This month Andy Curtis raves on about the M04, Logic 2.5 and his Twiddly Bits – no, don't ask...
- 72 READER ADS
- **73 ST DIRECTORY**
- 74 MAIL ORDER/BACK ISSUES
- **76 SUBSCRIPTIONS**
- **78 GAMEBUSTERS**
- 80 FEEDBACK Pixel Painting, Marpet MByte and Cinematographicatory winners, a sneak preview of issue 74... and a letter or three.



DISTRIBUTION UK and Overseas Newsstand Distribution – Future Publishing Ltd = 01225 442244 SUBSCRIPTIONS/MAIL ORDER FUTURE PUBLISHING, Somerton, Somerset TA11 6TB = 01225 442244 Fax 01458 274378 Subscriptions = 01225 822511 Customer Services = 01225 822510 PRODUCTION fax 01225 337530 Group profin manager Judith 'Elizabeth I' Middleton Production coordinator Emma 'Lady Godiva' Woodward

ARD DRIVES:



FEATURES

- 14 SPOTLIGHT SHOW REPORT Peter Crush reports from the Spotlight show, where he took lots of silly photos of the ST FORMAT team.
- **16 DOWN IN THE DUNGEON** Al Horton of The Computer Dungeon reveals what prompted him to open his Atari-based store.
- **18 LIGHTS, VIDEO, MUSIC** We take a look behind the scenes at the people and STs responsible for the recent Systeme concert.
- 27 WIN! CUBASE SCORE 2 Compose an original music piece and win yourself a copy of Steinberg's £449 sequencer.
- 42 HARD DRIVES: THE SPACE & TIME SOLUTION

We reveal the best hard drives, find out how they are put together and explain why you need one.



There were plenty of bargains for Atari users at Gasteiner's Spotlight show - page 14.

STs helped out behind the scenes at the recent Jean Michel Jarre extravaganza in Birmingham - read all about it on page 18.

0

- **KIVI TUTORIAL** 67 Frank Charlton reveals the secrets of last month's Cover-Disk offering, the KIVI offline reader.
- **DISK OPUS TUTORIAL** 68 Nick Peers explains how to get the most out of the versatile Disk Opus from Cover Disk 71.
- **70 SPEED OF LIGHT TUTORIAL** Learn how to warp your favourite image with last month's Cover Disk star, Speed of Light.

71 BOOT DISK TUTORIAL Make the most of your ST with this practical new series. This month, we explain how to create boot disks with all the Accessories you need.



This magazine comes from Future Publishing, a company

COVER DISK 73 HIS MONTH ...



HOLLYWOOD HUSTLER: Try your hand at the ST's first interactive video game - It plays a mean game of poker! 1MByte required. Uncompressed size: 461K

SWEET SIXTEEN: Check out this MIDI sequencer. There are two versions on the disk, one of which enables you to record and save your own songs! Uncompressed size: 387K

QUADRIX: Play 3D noughts and crosses against your ST or a friend in this challenging game. Falcon and TOS 2.06 compatible with STOSFix. Uncompressed size: 90K

RENDEZVOUS: An exclusive collection of images from the successful Jean Michel Jarre convention, Rendez-vous '95. Includes DSlide picture viewer. Uncompressed size: 163K

CURTAINS II: Protect your data from unwanted intrusion with this handy accessory. It will even alert you to any attempts to illegally bypass the program! Essential. Size: 30K

FALCON QUARTET PLAYER: Now Falcon owners can discover just how groovy Quartet tunes sound in 50KHz 16-bit stereo. Size: 14K

TABBER: Handy utility that enables you to import text files into Calamus SL without losing the tabulation. Size: 14K

OBSESSION HI-SCORE UTILITY: Combine high score tables from the STF Gold-winning pinball king. Size: 1K

BACKUP: Prevent 'damaged Cover Disk blues' with our back-up utility. Size: 12K



explanatory features, written by the very best in the business. We have a cast-iron policy of editorial independence and our reviews give clear recomm IN. You need solid information fast. So our designers highlight key elements by using charts, diagrams, summary boxes, annotated photographs, and so on...

At Future, editors operate under two golden rules: III Understand your readers' needs III Satisfy them

ORE READER INTERACTION. We draw on readers contributions, resulting in the liveliest letters pages and the best reader tips. Buying one of our magazines is like joining a nationwide user group. More pages, more intelligent staff, better quality – magazines you can trust.

Publisher Simon 'Josef Stalin' Stansfield Managing Director Greg 'Benito Mussolini' Ingham Chairman Nick 'Vladimir Lenin' Alexander al subscription rate: UK £45, Europe £59,88, Rest of World £69.83

Print Service Co-ordinator Janet 'Queen Mary' Anderson

The Lino Lads 'Hannibal's Elephants' Mark Glover, Simon

Printed by TPL, nr Kidderminster, Worcestershire

Circulation Manager Pete 'Napoleon' Walker

01225 442244

Windsor, Jon Moore, Chris Stocker, Jason Titley, Ollie Gibbs

Paper controller Fiona 'Queen Anne' Deane

COPYRIGHT NOTICE ST FORMAT recognises all copyrights in this issue. Where possible we have acknowledged the copyright holder. Please contact us if we have failed to credit your copyright - we'll be happy to correct oversights We assume all submissions are for publication unless otherwise stated. and ST FORMAT reserves the right to edit contributo If you contribute, full copyright comes to Future Publishing

We cannot reply to any letters personally, even if you include an SAE. ST FORMAT © 1995 Future Publishing No part of ST FORMAT may be reproduced or resold without the

ST FORMAT cannot be held responsible for any mistakes/misprints

Your guarantee of value

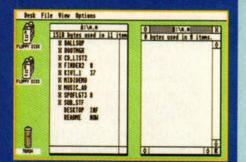
ST FORMAT & Aniga Format # PC Format # Aniga Power # Sega Power # PC Plus # GamesMaster #

founded just nine years ago but now setting more computer magazines than any other publisher in Britain. We offer: BETTER ADVICE. Our titles are packed with tips, suggestions and

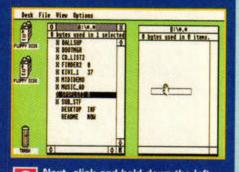
START



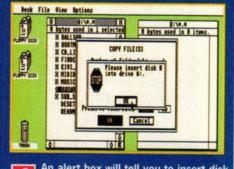
Assuming you have a single-drive system, insert your Cover Disk back-up into drive A. Double-click on the drive A icon to access it. Next, doubleclick on the drive B icon.



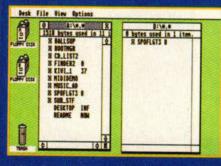
When prompted, remove the Cover Disk and insert your blank disk into drive A. Click on OK and a separate window should appear with the contents of the disk within it.



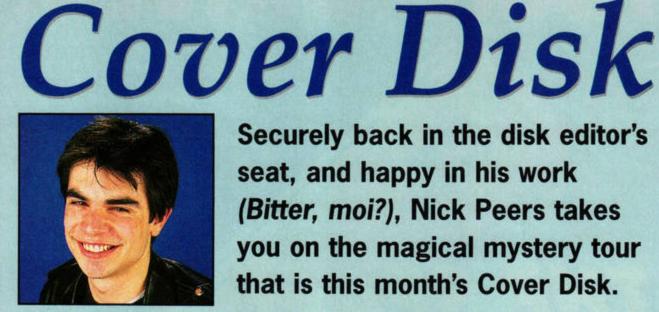
Next, click and hold down the left 3 mouse button on the file or folder you wish to copy across to your blank disk. Drag the file over to the drive B window before releasing the button.



An alert box will tell you to insert disk 4 A (your Cover Disk). Do so, click on OK and follow the on-screen instructions. You may have to swap disks several times during this process.



Just follow the instructions on the 5 screen until the file or folder you wished to copy has been transferred - it'll be displayed in drive B's window.



HOLLYWOOD HUSTLER

By: Desert Star Software **Machines: All Ataris** (joystick required) Falcon compatible: yes (with Backwards) Memory required: 1MByte **Resolutions:** any colour (VGA or RGB) Uncompressed size: 461K

Getting started

Open up the HOLLYWD folder and copy all the files on to a blank disk. Double-click on HOLLYWD.TOS to dearchive


its contents, then delete it. Re-boot the machine with the Hollywood Hustler disk in drive A. The game will automatically load and run (Falcon owners must run Backwards first version 1.43 appeared on Cover Disk 55).

About Hustler Hollywood Hustler lays an excellent claim to

Securely back in the disk editor's seat, and happy in his work (Bitter, moi?), Nick Peers takes you on the magical mystery tour that is this month's Cover Disk.

being the 'first fully digitised game for the ST'. Beneath the flashy exterior lies a mean game of poker between you and three computercontrolled opponents, each with his own personality, strengths and weaknesses. No wonder it scored a solid 75% in issue 69.

This demo enables you to play six rounds of poker before your character does a runner. Note that each round is played with preset hands, so after a few games you'll be



The full game of Hollywood Hustler includes an intriguing little plot to explain your presence in the game. And no, I'm not going to comment on the contents of this letter (I've seen it somewhere before, though).

INING HANDS

Most hands aren't worth the cardboard they're printed on. Here's what you need to win, in ascending order:

High card only: whoever has the highest card wins.

Pair: two cards of the same value (for example, two of diamonds and two of spades).

Two pair: two pairs (see above).

ee of a kind: three cards of the same value.

Straight/run: five cards running from one value to another (such as two through to six), regardless of suite.

Flush: five cards from the same suite (such as hearts or clubs). Full House: a pair and three of a kind.

Four of a kind: four cards of the same value.

Straight flush: a five-card run in the same suite (so for example, the nine, ten, jack, queen and king of hearts).

A pair would beat a high card, three of a kind beats a pair and so on. If two players have the same hand, the person whose cards have the greater value wins (a pair of kings beats a pair of threes).

Can you defeat these three poker players? Can you stand their bodily odour? And by the way, Isn't that what's-his-name from Twin Peaks?

able to predict what's going to happen. In the full game the cards come up at random.

Poker face


The game is controlled entirely with the joystick. When the first round begins you'll need to put in a five-dollar stake to begin - push the joystick forward to do this. The cards are dealt, and you start betting. You can raise the current stake, match it or drop out. Dropping out means you lose whatever you've bid, but you don't risk further losses.

Once everybody has matched one person's bid, each player can elect to swap up to three of his/her cards. This could produce the combination you're looking for, or leave you even worse off.

Your opponents bet on the strength of their hands, but it's possible that one or more of them is bluffing. This involves trying to frighten the other players into dropping their hands, even though yours is weak or non-existent.

You want more?

The full game features three levels of difficulty, and you can play up to 25 rounds. Full details can be found inside the HUSTLER.INF folder. Hollywood Hustler costs £24.95 and can be ordered directly from Desert Star Software on ☎ 01482 871210.



SWEET SIXTEEN LITE/DEMO

By: RONI Music/Rolf Nilsson Machines: All Ataris Memory required: 512K Resolution: Medium or high Uncompressed size: 387K

Getting started

Transfer SW16.TOS to a blank disk and double-click on it to dearchive the contents. Run either S16_LITE.PRG or S16_DEMO.PRG (see below).

About Sweet 16

Sweet Sixteen is a Swedish MIDI sequencer. Enclosed in the archived file are two



Sweet Sixteen is a budget sequencer that runs on all Ataris and on a colour or monochrome screen. Two versions are on this month's Cover Disk.

RENDEZ-VOUS '95

By: Rendez-vous '95 Machines: All STs Falcon compatible: yes (no animation) Memory required: 512K Resolution: Low Uncompressed size: 186K

Getting started

"Al the st

Copy RENDEZVS.TOS to a blank disk and double-click on

Desk File	Functions Extra Options Flags
0	SWEET STATEEN 2.36 LITE
BMR 4 24 TEN	PISITIN REAT IN LENTE
	TRATES OF TRATES TO TATE TO TATE
SIDWITURE GROOVE	ATTACK ATTACK ATTACK
THE COLOR	200 1
21 1 1 1	
REALIZED FORCE	
37 1 1 1	
100 M	· · ·
1041 188.88	
STORE THE REPORT OF	
127 1313	
and set	RECORD CC CONT >> STOP PLAY EDIT UNDO
	house and here a second s

Although you can access Sweet Sixteen Lite's Grid Edit screen, you can't do anything when you get there. Try the demo version instead.

versions of the program – Sweet Sixteen Lite, and a demo version of the full program.

Sweet Sixteen Lite enables you to record, playback and save original compositions, but its editing facilities are very limited – you can view the Grid Edit page, for example, but you can't use it. The demo version, on the other hand, enables you to tour the entire program, but you can't save anything.


What's it got?

Sweet Sixteen runs on basic 512K machines with no problems, something few other sequencers do.

it to dearchive its contents. Run DSLIDE.PRG to display the images.

About Rendez-vous

Enclosed in the TOS file are five *Degas* PI1 pictures that were used during the *Systeme* Concert at the Rendez-vous '95 convention in Birmingham in April. Also included is *DSlide 2*, a displayer for viewing them with. A detailed report on the concert can be found on page 18.



Just one of the many stunning visuals used at Rendez-vous '95. Five STFMs helped provide both audio and visual accompaniment to the band Systeme's excellent concert.

It's capable of handling all MIDI events, which means you can create songs on your favourite synthesizer without losing any important data (such as volume or instrument changes). Perhaps most importantly of all, it's capable of importing and exporting MIDI file

format data, which makes it compatible with a wide range of other sequencers, be they software or hardware based.

Fade... to edit

Once Sweet Sixteen Lite has loaded, just click on the record icon and play away on your MIDI instrument to record the first part of your song.

After recording, you would normally enter either the Grid or Event edit pages to amend any mistakes.

QUADRIX

By: Dr Christopher Walters Machines: All STs (TOS 2.06 with STOSFix 3.0) Falcon compatible: yes (with STOSFix 3.0) Memory required: 512K Resolution: Medium/high Uncompressed size: 90K

Getting started

Copy QUADRIX.TOS to a blank disk and double-click on it to dearchive its contents, then run QUADRIX.PRG to boot the program. Falcon and TOS 2.06 owners need to run STOSFix 3.0 first.

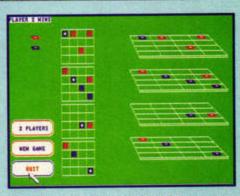
About Quadrix

Quadrix is a 3D noughts and crosses program for one or two players. You take it in turns to place counters on the grid, and the first person to lay four in a row wins the game. As the game takes place on a 3D grid, the strategic element is all important – a momentary lapse of concentration can easily let your opponent in with a cleverly hidden run.

Place your counters on the right-hand grid using the mouse, then click again for the move to be registered. Play continues until someone wins, or the entire grid is filled (resulting in a draw). Quadrix is shareware, and costs just £2 to register – a bargain! Unfortunately, Sweet Sixteen Lite doesn't allow editing, so you need to save your work, quit the program and run S16_DEMO.PRG. Now you can tour around the program's versatile editing functions – but remember, you can't save any of your edits.

The Grid edit page enables you to pick up any note (represented by a black line) and place it somewhere else. The Event edit page is more technical, and enables you to insert, amend or delete control changes as well as notes.

Sweet Sixteen employs similar principles to other sequencers, so dig out issue 69 for a more comprehensive look at MIDI and music. At £49.95 for the full version, Sweet Sixteen is an economical choice if you're just getting started in MIDI. It can be obtained from Hands On MIDI Software Ltd – see the information box in either version for more details.



Quadrix adds an extra dimension to noughts and crosses, resulting in a playable twist on an old, but popular, genre.

REMEMBER

Write-protect your Cover Disk. Slide the black tab so you can see through the hole.

Make a backup using the Back Up program on the Disk. Never ever run any software except Back Up directly from the Cover Disk.

Many Cover Disk programs are compressed to fit them on the Disk. Follow the step-by-step instructions on page 6 to decompress them.

Read the instructions in these pages and in any document file that is on the disk.

If you have problems with your ST, consult your manual. If you're still stuck write to: ST Answers, ST FORMAT, Future Publishing, 30 Monmouth St, Bath, BA1 2BW, and Clive will do his best to help you out.

FALCON OUARTET PLAYER

By: Alex Johnson Machines: Falcon only Memory required: 1MByte (4MByte recommended) **Resolution: all** Size: 14K

TABBER

By: Ian Hancock Machines: All Ataris Memory required: 512K **Resolution:** any Size: 14K

Getting started

Just click on FALCONQP.PRG to run the program. Note that the program is not compatible with multi-tasking software such as MultiTOS.

About FQ Player

Quartet, a marvellous sequencing package that uses samples rather than MIDI, appeared on Cover Disk 58. Unfortunately, Quartet isn't compatible with

Getting started

Have your ASCII or First Word Plus document ready, then run TABBER.PRG from inside the TABBER folder.

About Tabber

If you've ever imported a document into Calamus SL, from

the Falcon, and until now Falcon owners haven't even been able to listen to Quartet compositions.

But wait, change is afoot. Falcon Quartet Player enables you to listen to Quartet tunes just select the file and voice-set from the file selector. What's more, playback is in super 50KHz 16-bit stereo, so they sound great. So, dig out that old Quartet disk and turn up your speakers.

whatever source, you'll be aware of some of its limitations. One of these is its inability to implement tabulation correctly, leaving you with the arduous task of going through your document and reformatting it line by line.

Tabber helps you out by

URTA

By: F10 Software Machines: All Ataris Memory required: 512K **Resolution: Medium/high** Size: 30K

Getting started

Copy the contents of CUR-TAINS to the root directory of your boot disk or drive, then re-boot the machine to install Curtains as an accessory.

About Curtains

Curtains enables you to secure your machine from prying eyes and inquisitive fingers without switching it off. This is useful if, for example, you are running a demonstration and sometimes need to leave the machine unattended.

Once it is installed, the only way to leave

I

I

I

BACK UP

Just when you thought it was safe to ignore our frequent warnings about backing up your Cover Disks, here comes another one... Stop slacking, back up the disk and congratulate yourself on a job well done. Now if anything goes horrendously wrong, you won't be left crying into your keyboard.

converting certain characters into tabs that will be recognised in Calamus SL. Just press [Space][[^]] for a left tab, and [^] for a right tab, then use Tabber to create a TAB file ready for importing. See STFORMAT.DOC for more information.

Curtains II is to enter a pass-

defaults to f10, but you can

ter). If anyone attempts to

customise it when you regis-

touch the machine an alert will

flash, and your ST will give off a siren-like sound. The file

AUTOCURT.PR prevents real-

Full details of how to reg-

ly meddlesome people from

ister the program, as well as

the CURTAINS.DOC file.

how it works, can be found in

bypassing Curtains by re-

setting your computer.

word (the unregistered version

OBSESSION HI-SCORE TABLE UTILITY

By: Unique Developments Sweden Machines: STE, Falcon Memory required: 1MByte **Resolution: Low/medium** Size: 1K

Getting started

Ensure the two disks with your separate high score tables are close at hand, and format a third disk to copy the combined table on to. Double-click on HISCADD.PRG (in the HIS-CADD folder) to run the utility and combine the two high score tables.

WE WANT YOUR PROGRAMS

We pay for your software - so if you have anything that's good, original and preferably short that you think really deserves to go on ST FORMAT's Cover Disk, send it with this form and full documentation to Nick Peers, ST FORMAT, Cover Disk, Future Publishing, 30 Monmouth Street, Bath, Avon BA1 2BW

Name	and the second
Address	
Daytime phone	Program title
and the second	Total size in K
On a separate sheet, expla	in concisely what the program does and why it's so brilliant.
Remember to: ■ Include on-disi ■ Use a virus-free disk ■ Keep	k and paper documentation Write your name and address on the disk a copy of your program, contributions are non-returnable Enclose an s would be nice Not that it makes a difference.
Please sign the following declar	ation: This program is submitted for publication in ST FORMAT. It is y agree to indemnify Future Publishing against any legal action should

Date

Signed



Obsession. A stonking game from a brilliant company. What more can be said? Oh yeah, it's a pinball game. And it's great.

About Hi-Score

You've got Obsession. Your mate's got Obsession. Some days you play round at his house, and some days you play at yours. By now you've got two high score tables reflecting your respective competitions, and you'd like to combine them to find the overall champ. This unfeasibly tiny utility does the job.

PROBLEMS?

If you can't load, copy or back up your Cover Disk, it may be faulty. If you think it is, send the disk and a padded self-addressed envelope to: ST FORMAT August Disk Returns, PO Box 21, Daventry, NN1 5BU. We pay the return postage for you.

Please don't send faulty disks to our Bath or Somerton offices. We don't keep stocks of Cover Disks.

If you are having problems with a Cover Disk program, re-read the instructions and any DOC files. If you still have problems, call the ST FORMAT Cover Disk Hotline on # 01225 442244 on Wednesdays between 2pm and 6pm only.


Cover Disks are double-sided. If you have an old STFM and can't read the Cover Disk then you need to upgrade your ST to a double-sided drive.

If you have other hardware or software queries, contact the manufacturer or publisher, or ring the official Atari Helpline on = 0131 332 93233 between 6pm and 11pm Monday to Saturday, or 8pm and 11pm on Sundays.



when you need to leave your machine unattended in a public place.






STF News...

Keep up-to-date with all the latest developments in the world of the Atari. Your host is Nick Peers.

HiSoft highlights



SNIPPETS

Requiem have been released on CD-ROM in France. Both titles featured more detailed, textured graphics, including smart movielike opening sequences. They cost Fr379 (£50) each and can be obtained from Turtle Bay, 90 rue Massena, 69006 Lyon, France.

Awesome Animations is a new CD-ROM from It's All Relative. It contains 197 rendered CAD animations in FLI format, plus a clip-art image from each animation in both GIF and BMP formats. The CD-ROM retails at \$19.99 in the US. For more details, contact It's All Relative at: 2233 Keeven Lane, Florissant, MO 63031 USA, or browse CompuServe in the News/ Reviews/Shows message section.

Everglade has opened its first shop. Located in Inverness, it's open from 9.30am to 7pm Monday to Friday, and 10am to 4pm Saturday and Sunday. For more detalls, contact Everglade on \pm 01463 240168.

Sprite Works, the sprite generator for GFA Basic 3 (or later), has just been updated by Terry King of Ninth Wave Software. As well as generating sprites, it can be configured to play samples. Sprite Works comes with two complete games, plus a few demos and partially completed games, and costs just £7. It's available from all good PD libraries, or direct from the author himself at: 172 Spencers Croft, Harlow, Essex, CM18 6JR. You can also get an optional A4 manual with an extra disk for another £8. Look out for the full review next month.

Arriving just too late for review this month are two new ST games. The Ultimate Arena (STeam, BP 100, F-68220, Hegenheim, France) runs on 1MByte STEs and Falcons, while STarioland (Top Byte Software, = 01622 763056) runs on all STs. We'll be reviewing them both next month. H iSoft is planning three releases for the summer of 1995, all major updates of current products. The first, *Twist 3* is nearly upon us.

The original release of this powerful and easy-to-use database (*Twist 2*) scored 83% back in issue 65. It has now received a major update, and is already available in Germany. HiSoft held back the UK version, though, because it wanted to make further additions to the program.

Twist 3 is a fully relational database – which means you can link two separate data-



Twist 3 was coded on an Apple Macintosh running MagiCMac. Consequently, the time it took to compile the program was cut from two hours to five minutes.

bases together if they have at least one common field. For example, a list of PD reviews and Cover Disk software could be combined by program name, enabling you to find out when a Cover Disk program was reviewed.

Twist and shout

The built-in text editor has been fully updated and now supports *Papyrus*-like paragraph tabs. Changes have also been made to the indexing: in 'List' mode you can locate records quickly by entering the word you're looking for. For example, to search for a Smith, choose the surname field and press [S] to display only records beginning with 'S', then Press [M] to restrict the display to records beginning 'Sm', and so on. The update

is SpeedoGDOScompatible and supports full GDOS graphics printing, so if

you've got *SpeedoGDOS 5* (*STF* 63, 73%), you can use TrueType and Postscript fonts in your database.

Twist 3 runs on all Ataris with 1MByte of RAM and will cost £89.95. There will also be an attractive upgrade option for users of the previous version. It is looking good for a July release, so look out for a review and Cover Disk demo soon.

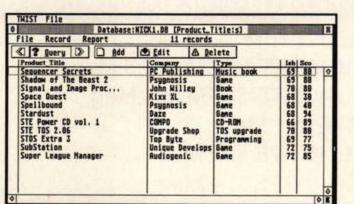
Also due for release in July or

August are *Papyrus Gold 4*, a major rewrite of HiSoft's superb document processor (*STF* 63, 91%), and *Diamond Edge 2*, an upgraded version of its hard drive utility.

Papyrus 4 has many new

features (see News, STF 71), including colour picture support and enhanced display functions. The price is unconfirmed as yet, but will probably be around £130. Diamond

Edge 2 is com-



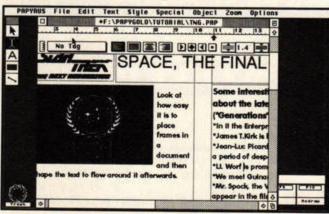
To search for that elusive entry, just type in the first few letters of the word you're looking for.

patible with all Ataris and multi-tasking systems. It enables you to diagnose, repair, recover and edit data from any drive, making it an invaluable aid in avoiding catastrophic data loss. *Diamond Edge* 2 will cost just £49.95 – a lot less than you'd pay on other platforms. Sounds like another good reason for sticking with your Atari.

Zip drives

HiSoft will also be distributing the Zip Drive, a new form of data storage which enables you to store 25 or 100MByte of files on a single floppy-sized disk. The drive itself is small enough to be carried around in your rucksack or briefcase. At just £179, it sounds like a real bargain

Contact HiSoft on **a** 01525 718181 for more details about all these products.



Papyrus Gold was quick enough in its original incarnation, but a complete re-write looks set to make it even quicker.

Atari news

Atari UK's marketing manager, Darryl Still, recently commented on the report that Atari Benelux (based in the Netherlands) had been closed down. Closure would leave Atari UK as the company's only administrative presence in Europe.

Explaining that the Benelux office had been a warehousing operation for the past few years, with Atari UK handling administrative details, Mr Still said that the

Benelux operation will continue. The building will be contracted out rather than owned, but many of the core Benelux staff will remain in their current positions. This move follows the final distribution of all STs and Falcons from the Benelux office.

The move is consistent with Atari's recent cutbacks following the decision to concentrate all their resources on the Jaguar (see News, STF 72 for more details).



Atari's decision to concentrate on the Jaguar means that C-Lab is the now only company distributing new Falcons.

PD AND SHAREWARE NEWS

MUNSKE NOW - Disk-a-zine COMMENTS NSIDE this issue: ASTRODIA Screen shots from our latest games Information about our new releases. STUGROFT FRANTICE Hints and codes SEAMOLF eawolf scrapped, released as freeware MUNDE on the WORLD WIDE WEB Where YOU can register our software Future development And more goodles inside

CROPLETE HEGASPAC THTERMET HINTS HISC


One of the many pages of information in Dave Munsie's disk magazine, which can be downloaded from his World Wide Web site.

Fans of Dave Munsie will be pleased to know that he's got his own Web page, enabling you to find out about all his current projects while you're downloading the latest shareware versions of his games. You can also register any of his games from here, and even download a disk magazine packed with information about his recent and forthcoming releases. Drool over Choplifter '95 - it looks a stormer - or check out our reviews of Square Off and Seawolf on page 51 of this issue.

To access Dave's Web page, just point vour browser at http://www.iadfw.net/ munsie/index.html. If you haven't found out what this 'Internet fuss' is all about yet, turn to page 54 for a review of the latest incarnation of AtariNOS - Oasis, no less.

Merlin PD has become the official UK registration source for ProTracker ST 2.1. The program has been tweaked to make it Falcon-compatible, and you can register through Merlin for just £8. Merlin is also distributing SubStation, Team, Obsession and other recent ST and Falcon releases. Contact Merlin on # 01452 770133.

Parents with young children will be glad to know that ASCIIIum PD is distributing three disks of educational software compiled by Impact UK. These include From Picts to Parliament, 1900s USA, Chunnel (a French-English word game), Big Top Type, Spider Spell, Magic Spell and Kid Puzzle, among a host of others. Aimed at the younger child, these compilations looks like the ideal introduction to education on the ST. ASCIllum can be contacted on = 0181 550 5572, and its disks start from as little as £1.25 each. For a complete list of PD libraries, see the Directory on page 73.



From Picts to Parliament takes you on a detailed tour of British history since prehistoric times. There are maps, text and occasional pictures.

TwiLight

JCA Europe has obtained the UK distribution rights for the TwiLight screen-saver. It runs in any resolution on all Ataris (except TOS 1.0 machines), but works best with 1MByte of RAM and a hard drive.

TwiLight enables you to display a pattern or animated image (chosen from a selection of modules) while your ST is inactive. A demo appears on this month's Subscribers' Wonder Disk; the full version

is available for £29.95. JCA Europe is on = 01734 452416.




Alien Thing

Power PD has gained exclusive distribution rights to 999 Software's Alien Thing. The game will run on all 1MByte Ataris, but is enhanced on the STE and Falcon. Extra levels are being added, and it will retail for £19.99. Alien Thing should be available as this issue hits the streets.

ST FORMAT readers ordering the game before 31st July can get it for the reduced price of just £14.99 (including

post and packing). Contact Power PD on = 01622 763056.



ST FORMAT readers can get Alien Thing for the bargain price of just £14.99.

SUMMER FUN



Due in late summer, the Falcon version of Obsession features re-worked graphics and multiball. Take an exclusive peek at the Aquatic Adventure table, and prepare to be gobsmacked.

TOTAL FOOTIE SHOCKER

August 1 is an important date for Team and Super League Manager fanatics, because that's when Future Publishing, home of ST FORMAT no less, launches Total Football, the

magazine that will cover all things to do with the round ball game loved by millions. But will it feature Birmingham City, we ask ourselves? (No, you ask yourself - Karen.)

More addresses

The Dynamic Address database from Martin Balmer - now **Kestrel Multimedia** Applications – has been updated. It has a completely new interface, and now runs in any Atari resolution except low res. It will receive commercial distribution when it is completed later this year.

Dynamic Address 2.0a is fully relational - it enables you to link documents and files together in a similar manner to HiSoft's Twist. Other features include the ability to sort each entry as it is entered, and to split an address book into different sections. You can also create different user statuses to make the book accessible to a number of people, but in

varying degrees (so, for example, your children could access family numbers, but not your business contacts).

Also in the program's favour is its non-modal interface, which enables you to have more than one dialog open. Dynamic Address 2.0a also has its own Desktop, designed to make file manipulation straightforward.

Dynamic Address 2.0a will run on all Ataris (1MByte and a hard drive are recommended). The price has yet to be fixed - watch this space for developments, or write to **Kestrel Multimedia** Applications, 9 Manor Close, Thanington, Canterbury, Kent CT1 3XA.

Game bloopers

The Gremlins have been at it again (look out for Gremlins 3: Invasion of ST FORMAT). A couple of mistakes crept into last month's issue, but we're only too happy to put the record straight.

First up, SubStation. The retail price is £24.95, not £19.95 as incorrectly stated last issue. We also failed to mention that it's fully compatible with the Jaguar PowerPad. Finally, both Merlin PD and JCA Europe are distributing the game in the UK. Call Merlin on = 01452 770133 and JCA Europe on **a** 01734 452416.

Secondly, we said that you can't switch off the music in Team. Ralph Lovesy of Impact informs us that new versions of Team do include an option to turn it off - just press [M]. Meanwhile, Ralph is hard at work on the Falcon version, and you can order Team for the STE directly from Impact. Just call = 01280 850450 - you won't regret it!



Nick and his mate Steven have quite a contest going in Team. As football games go, it's the best by far.

NET NEWS


DanSoft BBS is a bulletin board dedicated to all things Atari. It runs from 9pm until midnight every day and supports speeds of up to 19,200bps. Call Dansoft on = 01524 732 957.

Look out for Future Publishing's new bi-monthly, The .net Directory. It's a guide to what's where on the Net, and will be divided into eight subsections to help you find what you're looking for.

The .net Directory will also contain reviews and features, and some of the material will be available on CD-ROM and as part of .net's Web site. Issue one will be out on 29th July, but it remains to be seen whether the A-ha, Queen, Roxette and Birmingham City Web pages will get a mention.

ST FORMAT's Web pages have expanded dramatically over the last month, with many features from recent issues finding their way on to the Information Supersomething. These include the recent Mix It Up feature, as well as a sneak preview of the latest issue. You might also be interested to discover that the team members will be getting their own pages to wax lyrical on what makes them tick. Just point your browser at http://www.futurenet.co.uk/, where you can also find the latest worldwide news and sports updates.

We reported that Darryl Still appeared on Ad.Lib BBS last month clarifying Atari's position with regard to the ST, TT and Falcon. In actual fact, the message originated from FolkSTone BBS (# 01303 249306) and not Ad.Lib (although it also appeared on the latter). Our apologies for the mis-credit.



The ST FORMAT Web page as seen on an Apple Mac - you can download the images with your Atari, but as yet there's no way to see them 'live'.



Films, TV, Books, Comics, Video, Models and more ...



EuroNews...

Euro guru Don Maple brings you the latest installment in the 'MagiCMac for PowerMacs' saga, and takes a first look at the updated Arabesque 2 graphics program.

Arabesque 2: new and improved

G erman company No Software is one of the major software developers still bringing new products to the Atari market. Its latest release, *Arabesque* 2,

Arabesque Zwei - Vektorgrafikeditor

une Designil

a milde vant

Paul Lente

E-sess Pro-

no

BLADOSTOUTSMENT

Ograma und Kangesti

Linie:

8.8 6ras

Arobasque Datei Bearbeiten Fenster Seite Objekt Optionen

Neve Scafik

Deckend

UK .

Arabesque/

has been completely rewritten, and is only loosely based on the original program.

Arabesque 2 is a vector drawing package, which means that the images are

stored as objects rather than collections of pixels. These objects are mathematical representations of image components. Vector graph-

A brand new - and completely rewritten - Arabesque 2 is now available in Germany. ics make for smaller files, and images can be created in layers, which can be removed or added at will. The main advantage, however, is that vector graphics do not suffer quality loss when enlarged. Instead, the mathematical formulae representing the objects are used to calculate the optimum result for any given resolution, be that on screen or on the printer.

Arabesque 2 runs in colour on all available graphic cards, and colour images can even be processed on a monochrome monitor. It runs under GEM and is compatible with all multitasking GEM extensions, including MultiTOS, MagiC and the new MagiCMac.

Arabesque 2 also uses a swap file, so even images bigger that the available memory can be processed. GDOS is fully supported, so using SpeedoGDOS 5, for example, opens up the full range of scalable fonts. Finally, a wide array of different file formats can be both imported and exported for an easy exchange of files with Windows and Macintosh programs.

Arabesque 2 sells in Germany for DM249 (about £115). An upgrade from any

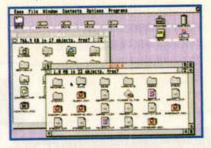
older version costs DM99 (about £45). Watch out for more details next month.



The power of MagiCMac

MagiCMac is the GEMcompatible operating system which runs on Motorola 68030- and 68040-based Macs. When we spoke to Thomas Tempelman (the author of MagiCMac) at the recent CeBit show, he considered the chances of MagiCMac for the PowerMac to be minimal (News, STF 72).

This was mainly because such a port would require massive support from Apple. That support would include many low level – that is, hard-



MagiCMac running under MacOS (System 7.5.1) on an LC475.

ware – details which Apple itself did not know at the time, and has never liked to reveal.

However, rumour has it that Thomas is currently in the States at Apple headquarters, being instructed in the finer points of PowerMac hacking. This has not been officially confirmed but, if it is true, it would be a giant boost for *MagiCMac* fans. They were, until now, limited to the 680x0-based Macs which Apple will be discontinuing before the year is out.

One caveat though: the socalled PowerPC 'standard' is in a state of flux (some would say, mess), and Apple alone plans three incompatible

PowerMac ranges. Nevertheless, at least the *MagiCMac* development is continuing.



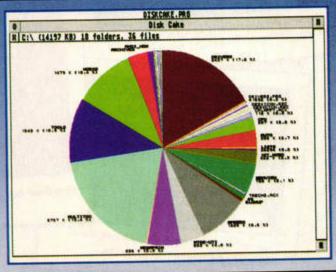
PD OF THE MONTH

Disk Cake is an ingenius way to view the contents of any directory or disk. Normally, a Desktop window shows file sizes, but not directory sizes. Disk Cake shows both, and goes a step further by displaying disk or directory contents as a colourful pie chart. The size of a directory segment corresponds to the combined size of all files within that directory, giving you a much better overview.

Clicking on any directory segment shows the contents of that directory, while clicking on a segment representing a file shows the info for that file. Finally, segments representing directories are coloured with solid colours while file segments are shaded. The program can also run as an Accessory, which makes it very easy to use, and is completely resolution independent.

Although there is no explicit request for money, a small donation from regular users is certainly in order. The latest version of *Disk Cake* is 1.9, and the author, Christoph Zwerschke, can be reached at the following address: Am Steinfeld 4, 59379 Selm-Cappenberg, Germany.

Disk Cake shows the contents of your disk as a pie chart. Segments correspond to file and directory sizes.



The Spotlight Show

Last month ST FORMAT tripped the light fantastic at Gasteiner's Spotlight Show. Happy snapper Peter Crush took notes.

here hasn't really been a major Atari event since Compo's show (Christmas '94), so everyone was looking forward to the Spotlight Show. Organised by Gasteiner and supported by ST FORMAT, it was held in the Novatel Hotel in West London, just a stone's throw from the 'scenic' Hammersmith flyover.

An estimated 3,800 Atari and Amiga users attended the show, which was held on Saturday 10 and Sunday 11 June 1995. There were 21 stands with a good range of items on sale or on show. ST FORMAT also had a booth, staffed by celebrities from the writing team. Well, Karen Levell, Nick Peers, Andy Curtis and Frank Charlton,

actually, plus a mysterious blond girl who was eating fish and chips.

The show had a family feel about it, not only because Vas Shah of Gasteiner had roped in all his family to help, but also because the Atari fraternity is a bit like a big friendly family nowadays. There was no hard sell anywhere, and the word had obviously gone out that PCs

were banned. Everyone had time to talk and answer queries - you don't get that at most of the big computer shows.

It was a shame that not all the major ST dealers and suppliers could make it - System

Solutions wasn't present, and there wasn't an



An estimated 3,800 Atari and Amiga users flocked to Gasteiner's Spotlight Show.

outlet for FaST Club products. However, all the other major people were there, so let's look round the show.

Gasteiner

For those who like messing around with circuit boards, the Gasteiner stand was an Aladdin's cave of bits and pieces. A pile of motherboards

> and mice was picked over by the soldering iron fraternity, and there were plenty of finished products, too. The Gasteiner lads

entered into jolly banter with everybody, and nobody took things too seriously. Even the non-appearance of the

Eagle, the German TT

clone, didn't cause too much distress. Gasteiner is on ■ 0181 3456000.

Digital Awareness

Digital Awareness is the British end of C-Lab, the German manufacturer of the Falcon Mk2 (reviewed in STF 72). One of the new Falcons was demonstrating multitrack direct-to-disk sequencing with Cubase Audio software. Associated hardware accessories, such as the MM1 multiple-output MIDI interface, were also on show. A remote controller pad for the ST or Falcon called The K..AT took Andy Curtis' fancy watch out for a review when





Titan was demonstrating its video hardware and software by grabbing and 'editing' images



The Atari fraternity

is a bit like a big

friendly family

nowadays





Vas Shah had roped in all his family - including Sharmila Shah (right), who manages Gasteiner.

ST FORMAT AUGUST ISSUE 73

he's finished playing.

At over £3,500, you don't expect to sell many sequencing systems at a non-music show, but Digital Awareness was pleased with reactions and its products are available from many specialised music shops throughout the country. Digital Awareness is on ☎ 0181 5988081.

Titan Designs

Titan's Exposé video hardware and software for The Falcon attracted a lot of attention. Hook up a video camera to the Exposé box of tricks and you can grab colour stills in real time using APEX Media. You can then apply all kinds of morphing, animation and painting effects.

There was always a crowd enjoying the distortion of some poor innocent passerby's face into a cartoon character. It's all dead easy to do, and it's fast too, due to DSP machine code processing. For more details, contact Titan on ☎ 0121 4141630.

Compo

Neal O'nions has lots of major products in the pipeline, but wasn't showing anything that he couldn't actually sell, which isn't a bad idea. There was certainly no shortage of stuff, although all the Falcons were gone by Saturday lunchtime. Bargains included Hyperchart for under a tenner, and big stocks of ST games were changing hands for a couple of quid. All the regular Compo lines like That's Write, Geneva and NeoDesk were also

art-looking HiSoft stand was busy all

through the show.

available. Contact Compo on ☎ 01487 773582.

16/32 Systems

16/32 isn't just a PD library it supplies a large range of commercial stuff, too, including games. New releases, including Steel Talons for the Falcon (see page 38), were on sale at special show prices.

A new software product called SARA enables you to use PC CD-ROMs on your ST or Falcon (for the lowdown on the CD revolution, see STF 72). Other products on sale or being previewed included

inkjet refills and Gemulator 4, an emulator system for running ST software on PCs. mation, contact 16/32 Systems

on = 01634 710788.

ST FORMAT

The intrepid ST FORMAT team spent the two days liaising with their delighted readers. Karen received plaudits, chatted up all the blokes and flogged back issues, while Nick flitted about with the team's lottery tickets. Northerners Andy and Frank were on hand to answer questions, and you could even take out Elite membership of Ad.Lib, ST FORMAT's official and most excellent BBS.

HiSoft

The most professional-looking stand belonged to HiSoft. Although some of its new releases weren't quite ready, a colourful newsletter gave details of the

Squirrel hard drives, CD-ROM drive and Zip drive - a new interchangeable cartridge data storage device. The new versions of Papyrus and Twist are still not ready, but all existing software was on show.

The stand was packed with customers waving their wallets about, proving that there is still plenty of life in the more serious end of the ST market. Contact HiSoft on ☎ 01525 718181.

Power Computing

Power's usual range of ST products was on sale, but

Credit should be given to Gasteiner for investing so For more infor- much in this event there were no new releases. However, products like their Power Drives and Blitz are universally used, and Power

continues to support the ST market. Call = 01234 273000 for more information.

Simon Smith

Simon was offering a range of Falcon music products, including a complete set-up comprising a 14MByte Falcon Mk1, Cubase Audio 2.03, FA8 Expander, FDI digital interface, MOR MIDI expander and 1GByte hard drive for a mere £2,700.

Simon is no mean artist, and his self-penned and produced CD Entitled was voted 'Album of the Year 1994' by The Big Issue magazine certainly a good advert for using your ST or Falcon to produce professional recordings and packaging. Call ☎ 0171 3856989 for details.

Merlin

Merlin was selling its range of software, which includes both PD software and commercial games. New from Unique Developments of Sweden was SubStation, which was in evidence on many monitors around the show (if you'd like to try it, a demo version appeared on the STF 72 Cover Disk). Team and Obsession were also available. Call 01452 770133 for details.

Golden Image

Another branch of the Gasteiner empire, Golden Image is run by Vas' big brother, Navin Shah. His range includes floppy drives, scanners and clocks, and show bargains included a hand scanner with Touch-Up 2.5 software for just £119. Golden Image is on = 0181 9009291.

Last bus home

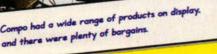
Apart from the major players there were plenty of other exhibitors, many offering floppy disks, storage boxes, printer consumables, leads, connectors and sundry items of the usual computer show variety. All in all, The Spotlight '95 Show was well worth going to, and credit should be given to Gasteiner for investing so much time and money in this event. The organisers were so pleased that the next show has already been announced. Here's a date for your diary, then: Winter Spotlight '95, 25 and 26 November 1995, The Novatel Hotel, Hammersmith, London. See you there. stf

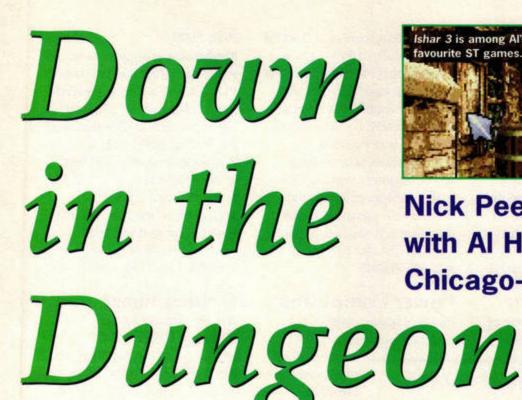






Karen was completely in control of the ST FORMATstand at all times_







Nick Peers discusses the Atari scene with Al Horton, owner-manager of the Chicago-based Computer Dungeon.

> To get hold of the Computer Dungeon's excellent 24-page catalogue, just send Al your name and address.



runs The Computer Dungeon, a Chicagobased store dedicated to all things Atari. stf: How long have you been

ong-standing Atari

enthusiast Al Horton

associated with Atari products? Al: I purchased an Atari 2600 system in the '70s and enjoyed it beyond measure. About 1981 a good friend of mine introduced me to the Atari 800 home computer and it was love at first sight.



This is Al Horton, who's in charge of The Computer Dungeon. The Mini Eggs are a red herring, by the way.

stf: What do you use your ST for? Al: I'm a avid gamer and I play a tremendous amount of games. I also do a lot of word processing, desktop publishing, and BBSing on my ST. stf: When, and why, did you start up the Computer Dungeon? Al: It was a spur of the moment thing. In late 1991 my good friend Tom Denison and I were talking about how tired we were of having to make a four-hour round trip drive to the closest Atari dealer. We were upset that we didn't have a local dealer and threw suggestions back and forth about what we thought would make a good dealership. Tom finally said that I should open an Atari support business. stf: Why did you resurrect the business recently?

Al: The Computer Dungeon was a great success almost as soon at it opened in 1991. Things were going great when, about six months after we opened, my wife became ill and was diagnosed with cancer. We kept the Dungeon open as we fought the disease, but in 1992 she passed away.

Trying to hold a job and raise a family became a total job so I closed the Dungeon and sold all our computers and inventory. We moved to Illinois and for the next two and a half years didn't do much computing of any kind. Then in the fall of 1994 my three boys and I returned to our former home to visit friends. I went to visit Tom and spent seven hours in his computer room playing with his new Falcon.

Driving back to Illinois from Tom's house I realised how much I missed having an Atari computer and decided to buy one. The memories of The Dungeon came back and I remembered how much fun I had had running it and the friendships I had made. I called Tom and he advised me to re-open the shop. stf: What do you see as the future for the ST and Falcon? Al: Even without the support of Atari, I think the ST and Falcon will be around for many, many, years.

How much commercial and shareware support it gets will depend on how active the Atari users are. If they buy the new products that are released and register their shareware titles I'm positive new software and hardware items will continue to appear. stf: Have you been asked enough questions yet? Al: No way, I'm just getting warmed up! Let me tell you about the many nights I stayed up typing Basic programs into my Atari 800XL from Antic and Analog magazines...

THE COMPUTER DUNGEON

What's on offer in The Dungeon's impressive 24-page catalogue? Al Horton shows us around.

"We offer many services. We buy and sell new and used software and hardware, as well as Jaguar and Lynx cartridges. We have a catalogue of PD/shareware programs – the customer selects just the programs they want and we put them on a disk for them.

"We offer a monthly newsletter, 'The Dungeon Sojourn' that comes with a Disk of the Month much like ST FORMAT does. We offer a full line of accessories like mice, joysticks, extender cables, the ICD Catbox and much more. And we're working on adding a support BBS and Atari 8-bit support to our list of services."

You can contact AI at the Computer Dungeon in a number of ways. Firstly you can write to 1440 Spencer Avenue, Berkley, Illinois 60163, USA. Secondly, you can e-mail AI via the Internet at Isis@Interaccess.com. Thirdly, The Computer Dungeon will soon have its own BBS with the latest news and PD software for downloading.

Al is keen to hear from anyone in Europe and says, "I would be more than happy to make special arrangements with any ST FORMAT reader with regards to purchasing, selling, or trading software titles. I know the cost of shipping overseas can be a problem, but helping each other out is what makes using an Atari so much fun. I've found that the Atari user is one of the most (if not the most) friendly and supportive users on any format."

LOWEST PRICED TOP QUALITY **RIBBONS, INKJETS, TONERS & DISKS**

Printer Ribbons

	rimer	RIDDOIIS	
BLACK Amstrad DMP 2000/3000 Amstrad DMP 4000 Amstrad PCW8256/8512/LQ3500 Brother M1009/1024/1109/1209 Citizen 120D/LSP10/Swift 24/9 Commodore MPS1220/1230 Epson LQ100 Epson LQ400/500/800/850 Epson FX/MX/RX80/FX/LX800 Epson FX/MX/RX100/FX/MX 1000 Epson FX/MX/RX100/FX/MX 1000 Epson LX80/86/90 Mannesmann Tally 80/81 NEC Pinwriter P2200 OKI ML182/183/192/193/195	1 off 2+ 5+ 10+ 2.80 2.65 2.45 2.25 3.66 3.51 3.31 3.11 2.85 2.70 2.50 2.30 3.90 3.75 3.55 3.35 2.85 2.70 2.50 2.30 4.50 4.35 4.15 3.95 4.10 3.95 3.75 3.55 3.45 3.30 3.10 2.90 2.90 2.75 2.55 2.35 3.36 3.21 3.01 2.81 2.12 1.97 1.77 1.67 3.03 3.28 2.68 2.48 3.17 3.02 2.82 2.62	BLACK Panasonic KXP1123/1124/1140 Panasonic KXP1080/1180/90/1592 Panasonic KXP2123/2180 Seikosha SL90/92/95 Star LC10/20/100 Star LC200 Star LC24-10/200 Taxan Kaga KP810/815/910/915 <u>COLOUR</u> Citizen Swift 24 Panasonic KXP2123/2180 Star LC10/20/100 Star LC200 Star LC200 Star LC200 Star LC200	1 off 2± 5± 10± 3.46 3.31 3.11 2.91 2.89 2.74 2.54 2.34 4.95 4.80 4.60 4.40 5.70 5.55 5.35 5.15 2.29 2.14 1.94 1.84 3.00 2.85 2.65 2.45 2.86 2.71 2.51 2.31 3.14 2.99 2.79 2.59 1.9ff 2± 5± 10± 1.95 11.80 11.60 11.20 10.63 10.48 11.60 9.88 6.00 5.85 5.65 5.25 9.78 9.63 9.43 9.03 9.63 9.48 9.28 8.88
		ons Not Listed.	9.63 9.48 9.28 8.88
Ring us and W 31/2" Disks & Di	Section and the section of the secti	AT all other Ribb Inkjets, Ink Refi	SERVICE CONTRACTOR
Ds/DD Ds/H 10 Disks \$5 \$6 25 Disks \$10 \$11 50 Disks \$16 \$18 100 Disks \$29 \$33 250 Disks \$65 \$76		Canon Bj-10/20 Cartridge Commodore MPS1270 Cartridge HP Deskjet Cartridge (Double Cap) HP Deskjet Tri-Colour Cartridge HP Thinkjet/Quietjet Cartridge Inkjet Refills (Twin Packs) for Ca Deskjet. Available in Black, Cyar Blue, Brown, Light Green, Dark	non BJ-10/20, BJ300, HI n, Magenta, Yellow, Red
500 Disks £125 £148 Preformatted (MS-DOS) disks ava All Disks Certified 100 and INCLUDE FR	0% Error Free	1 Pack £11.00, 2+Packs £10.60 e HP Laserjet II/III Toner Cartrid HP Laserjet IIP/IIIP Toner Cart Ring For Inkjets & To	a, 5+ Packs £9.95 ea. ge 44.51 each ridge 53.14 each
Miscellaneous Roll 1000 31/2 ^s Disk Labels 31/2 ^s Disk Cleaning Kit Parallel Printer Cable (1.8m) Mouse Mat	8.99 2.99 3.99 2.99	CPU & Monitor Dust Cover Monitor Dust Cover 80 Column Printer Dust Cover Amiga 500 Dust Cover Amiga 600 Dust Cover Amiga 1200 Dust Cover	6.49 4.99 3.99 3.99 3.99 3.99 3.99
All Prices INCI	LUDE VAT (@ 171/2%) & UK I	DELIVERY
All Prices INCLUDE VAT (@ 171/2%) & UK DELIVERY 01543 250377 Ring us or send cheques to: 01543 250377 Owl Associates Ltd, Dept 357, Owl House, 5 The Brambles, Lichfield, Staffs WS14 9SE Official Government & Educational orders welcome			





Calamus 1.09n

1Mb Ram, Hi-Res Monitor & Double Sided Disk Drive Calamus 1.09n is the only choice for those who want to get into serious desktop publishing on a budget. Other programs have come and gone but

Calamus 1.09n still remains to be the market leader. Calarnus 1.09n will create professional documents using a multitude of construction tools. A

rast text editor contained in its own window simplifies the inputting and editing of documents, placing Calamus 1.09n in a class of its own. Calamus 1.09n is easy to learn and use with its pull down menus, icons and on-line help functions, plus a complete and easy to follow manual

Calamus SL

£199.00

£99.00

£24.95

£69.00

2Mb RAM, Hi-Res Monitor, Double Sided Disk Drive & Hard Disk Calamus SL allows you to expand your Dir commands, create a more flexible working environment for your ideas.

Outline Art v3

2Mb RAM, Hi-Res Monitor & Double Sided Disk Drive Another addition to complement the Calamus family is Outline Art v3 which is a vector graphics package with which you can add tinted shades to fonts and also create your own graphic objects for inclusion into Calamus.

SubStation

ST-E & Falcon 1Mb Ram & Colour Monitor An incredible 3D action game with fast moving graphics and amazing sound.

Rainbow II Multimedia

Falcon with Colour TV/Monitor The best of Falcon art package has just got better. Features: Picture Studio, Sound Studio, Photo Studio, Slideshow Studio, Sprite Studio and even a built in game.



30a School Road

Tilehurst, Reading Berkshire RG31 5AN

Telephone +44 (0)1734-452416

Fax +44 (0)1734-451239

£29.95

£29.95

TwiLight

9am-noon Saturday

EUROPE

LIMITED

Stereo CAD

Any Atari A modular screensaver which includes animations, MOD file player, Password protection and even a playable screensaver

All prices include VAT & Delivery within the UK. VAT Regd. No: 363437155 If you require further details then please telephone, fax or write with an SAE. Please make all Cheques/Postal Orders payable to "JCA EUROPE LTD"

PUBLIC DOMAIN & SHAREWARE for the Atari ST series of computers including the Falcon. Send a blank disk and S.A.E. for our catalogue on disk which contains text files in detail of all our pd/shareware disks.

music.

Lights, video,

What connects the ST with hundreds of Jean Michel Jarre fans? ST FORMAT reveals all in this exclusive backstage report...

The hard drive was

psychedelic fractals were six live

Sound...

bursting with

animations and

URE JARRE CONCERT

00

unday, 23 April was a big day for the nation's Jean Michel Jarre fans: it was the date of their second annual convention, Rendez-vous '95. And while Jarre himself was

unable to attend, his absence didn't stop the event's organisers from pulling out all the stops. Dave Knight

and the staff of Revolution (the Jarre fanzine) produced a show worthy of the French maestro himself.

Aside from the inevitable

Who is MONSIEUR JARRE? Jean Michel Jarre boasts a

Jean Michel Jarre uses Ataris in

the creation of his music.

Jean Michel Jarre is a French composer and performer who has

had several hits, most notably with the single Oxygene 4. He has also been responsible for some recordbreaking live concerts: 1.3 million turned up for his groundbreaking laser show in Houston, and 2.5 million crowded the streets of Paris in 1990 for his La Defense concert. His first tour of Europe, in 1993, cost \$20,000,000.

Later this year Jarre will be undertaking a World tour on behalf of UNESCO, for whom he is a goodwill ambassador. The first date of the tour, 14 July 1995 (Bastille day) in Paris, was announced as we went to press.

long association with STs. He fractal-music generator for

did the donkey work.

Two of the STFMs helped out

in the music department. The

exhibitions, merchandis-

fancy dress competitions that

meeting of fans, Rendez-vous

'95 also featured the spectacu-

more, like their

hero, the team

used STs to run

the whole

thing. Oh, all

right, so there

musicians, but

the five STFMs

characterise any large-scale

lar Systeme Concert. What's

ing, video shows and

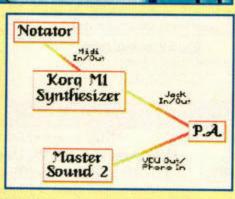
Waiting for Cousteau, an 'ambient' 47-minute track that was created as background music to accompany a French exhibition of his work in 1989. He has also made heavy use of Notator - look out for the Mega-STs in his La Defense video from 1990.

Jarre's last CD, Chronologie, was recorded with the help of a special instrument called the Digi-Sequencer, which is built around a 1040ST. This was constructed with the help of Michel Geiss, who has worked with Jarre since 1978, and Atari France.

first ran the MIDI sequencer Notator (£199, from Sound Technology, = 01462 480000) to supplement the live rendition of each track - often using sequences laid down in advance using issue 39's Cover Disk offering, Pro 12. Notator served a double purpose, though, as its score was displayed on the screen, providing yet another visual for the impressive displays.

The second STFM, with 2.5MByte of memory on board, ran Master Sound 2 to produce the sample sequences for the show. These sequences, built around a recitation by a young French mademoiselle, even included a futuristic shopping list.


The samples were produced on a PC, which meant they needed to be converted before they could be used



This diagram shows how the two STFMs helping out in the sound department were linked together at the Systeme Concert.

with Master Sound. Enter Sound Lab, issue 69's Cover Disk star. Crackles were edited out and the samples were speeded up, giving a more childlike ambience.


Once converted, the samples were loaded into Master Sound and sequenced together to provide an introduction for each song. As the STFM has no audio out sockets, Dave's



Try carrying this beatbox through the streets - but don't bring it anywhere near us.

used an ST and





A selection of the colourful cartoony animals used in one of the show's animations. They were jazzed up in *Deluxe Paint*, then incorporated into a STOS program.

team used a special lead to connects the computer directly to the main PA, via the monitor port (see *STF* 62, page 78, for more details).

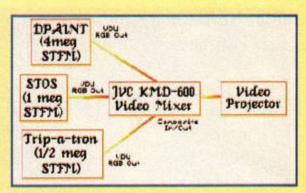
... and vision

The stunning visual backdrop was provided by the other three STFMs, with the help of some familiar programs: *Deluxe Paint, STOS* and *Trip-A-Tron.* The STs were first linked together through the JVC KMD-600 video mixer (hire one from Piccadilly Audio-Visual Systems, = 0121 2362102, for £141 per day), which made it easy to wipe and fade between all the sources. This is a relatively painless process – once you've got the equipment, all you need to get a pin-sharp picture on the video projector is a set of leads (again, see STF 62) to connect the STs to the composite inputs on the mixer.

The first STFM, with a beefy 4MByte of RAM, a 234MByte hard drive and a copy of *Deluxe Paint*, was under the control of Dave Knight. The hard drive was bursting with various animations of men running and jumping, and psychedelic fractals, created by Dave over the preceding six months. As he needed to store all these sequences in memory for live mixing, the 4MByte RAM upgrade proved essential.

Of course, as Dave himself remarks, "In hindsight I shouldn't have done this live, I should've laid down all the sequences on video tape. The way I did it, I was constantly having to load in the next song's animations as soon as the previous song ended,

which took up to a minute to do. Thankfully, the other two STs were running different visuals and the video mixer was able to fade out my signal while loading took place." The second STFM,




The STFMs that produced the visual accompaniment to Systeme's music were linked together through a versatile video mixer before reaching the main projector.

with a more humble 1MByte of RAM, ran a selection of compiled *STOS* programs (subscribers will find one of them on this month's Wonder Disk). Each program echoed the beat and structure of the track it accompanied as it cut between various *Degas* low-res pictures. For example, in one



Just one of the many attractively drawn images on show at Systeme.



Another STOS program concentrated on watches - not that anyone was watching the clock, of course.



Clever use of palette switching helps accentuate this image's rippling contours. Crumbs, that sounded a bit professional, didn't it? (Shut up Nick - Karen)

program trees, mountains and other scenery were shown in rotation with the Jurassic Park logo, before cutting to a sequence of dinosaurs. As the music's pace increased, so too did the rate of rotation.

As with the samples, the pictures were brought into the electronic world via a PC. They were scanned as 24-bit images (16.7 million colours), then imported on to the ST with PicSwitch 0.7, where they were converted and dithered down to just 16 colours. Surprisingly, Dave was able to do this without losing too much detail. And while it might seem that the STE with its 4,096-colour palette or the Falcon its 256-colour display would be the more obvious choices, Dave disagrees.

Challenges

"I personally think having limits makes you more creative, and besides there's no way I could have had so many images and animations on the PC. There is nothing like



Systeme in "stock raytacing animation" shocker!

STOS on the PC - how could you write something so flexible in DOS or Windows? I would need a gigabyte of disk space at least ... and a second mortgage!"

Swirly bits

The final STFM, which had just 512K of memory, ran Trip-A-Tron. According to Dave, you can't run a light show without Jeff Minter's groundbreaking light synthesizer. Unfortunately, the memory constraints meant the team could only use it for swirly effects, like rotating a starfield. However, it did add a degree of depth to the Deluxe Paint animations and STOS stills when they were mixed on the projector screen.

The STs stood up very well to the rigours of the show. Dave admits that his machine crashed once in Deluxe Paint, "but the other two compensated admirably, and with the fast SCSI drive I was up and running within 30 seconds with the crowd of fans blissfully unaware of the whole thing."


> So there you have it. A whole show supported and produced on the ST even the musical excerpts from Jarre's albums that were playing through the stands owe thanks to the old faithful. It's obvious from the Rendez-vous convention that the ST is still very much in demand for graphics as well as sound work. stf


> > 73

Another Jarre day is planned for 1996. To get involved, contact Tony Dines at 122 Moor Lane, Cranham, Upminster, Essex, RM14 1ET or e-mail him at md94daf@brunel.ac.uk. That's also the address for Revolution, the fanzine for Jean Michel Jarre fans.

MAKING MOVIES


Deluxe Paint is used for editing the monochrome images (from an old PD clip-art disk) that are to be included in the animation. Note that the palette has been selected for its psychedelic qualities!






Ah! Look what a lick of paint (and a purple background) can do. The spider's newly highlighted eyes stand out well, and the gradient fill in the corner will be used later on.


3 The majority of the Cartoon images fit perfectly into the 160x100 blocks required by the STOS program, so the images are split into quarter screens ready for inclusion.





With animations, the background is all important. The music's psychedelic nature brings Batman to mind, so the overemphasised 'blam' and 'aarrgghh!' are sketched out - Adam West has a lot to answer for.





And finally, the result. The cartoon animals jump up and down on the screen over a constantly changing backdrop. Subscribers can take a peek at the finished product themselves it's on this month's Wonder Disk.

Want to make music with your Atari ST?





Exclusive! 3 of the best budget sequencers for the Atari ST on test in our head-to-head.

Mag plus audio and CD-ROM all for just £3.95 July issue out 27th June. From the publishers of



www.stformat.com

PREVIEW OPERATING SYSTEM

D: Drive D E: AHDI-Partition F: AHDI-Partition G: AHDI-Partition D: Drive D E: Drive D D: Drive D E: Children D D: Drive D D: Driv MagiC, the alternative operating
system for the ST, is now availableEss File Hinder Content
TOOL

for Apple Macs. Clive Parker sneaks

a peek at the pre-release version.

hen Atari decided to stop developing TOS-based computers after devoting almost ten years to the ST, TT and Falcon, the Germans came to the rescue. GeSoft's Eagle, C-Lab's Falcon Mk2 and Application Systems Heidelberg's MagiCMac for the Apple Macintosh all offer an upgrade path for ST users wishing to move to a more powerful TOS-based machine.

All systems go

MagiC is a multitasking operating system for the ST. TOS is completely bypassed when it is running – your programs run in the MagiC environment.

MagiCMac is the MagiC multitasking operating system, re-developed for the

Assign	Orives
Long File Names 3	
t Internal Drive	I: ANDI-Pertition
External Orive	J: RHDI-Partition
MINGIC_C Ø	K: RHD1-Pertition
e Orive D 🛛	L: BHDI-Partition
L: ANDI-Pertition	M: MIDI-Pertition
RHDI-Partition	N: ANDI-Pertition
AHOI-Partition	0: ANDI-Pertition
RHDI-Pertition	P: AHOI-Pertition
Boot drive: C: -	Concel OK

Assign up to 16 drives under MagiCMac. All TOS software used under MagiCMac is stored in normal MacOS folders.

Ca MagiCMac 🔻	🗢 Gigehalfbyte
Drive B	Eject
Drive E	Desktop
C MMU-Test Templemon f	Cancel
	o Open
Choose "Drive E"	AHDI

It's dead easy to choose a Mac folder to use a 'virtual' ST hard drive.

Apple Macintosh. It looks and feels the same as *MagiC* on the ST, and operates in the same way. It's important to remember that *MagiCMac* is not an ST emulator, it's an operating system for the Mac that can run TOS software.

Requirements

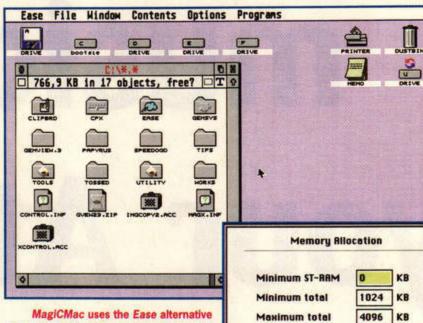
MagiCMac requires an Apple Macintosh with a 68030 or 68040 processor, System 7.0 or higher and at least 8MByte of RAM. While 8MByte sounds quite a lot of memory from an Atari point of view, it's quite a common configuration for the Mac. MagiCMac does not work with virtual

MagiCMac

also needs a minimum of 2MByte of hard disk space to install itself. At the moment, *MagiCMac* does not run on the PowerMac (see this month's Euro News on page 13 for the latest developments).

Data transfer

MagicMac reads floppy disks formatted to the standard Atari 9-sector, 80-track format, MS-DOS 720K disks and MS-DOS 1.44MByte disks. At the moment, it does not recognise extended formats like the 10sector, 80-track disk we use for the ST FORMAT Cover Disks, although this may be rectified in later releases. Consequently



desktop, which looks remarkably like the Falcon030 desktop.

you have to transfer all of your software using slightly lower capacity disks than normal – unless you have a high density 1.44MByte drive for your ST setup. This is a bit of a nuisance if you have made the 10-sector format your standard formatting method.

You can use ST hard drives connected to the SCSI port of the Macintosh, but the hard drive must be formatted using the Atari AHDI formatting software. If the drive has been formatted using any other software, such as the ICD hard

> drive utilities, MagiCMac is unable to read it. MagiCMac works very well indeed. I've transferred

a huge amount of software from my vast hoard of ST disks, and most of Changes will be active after restart of MagiCMac. Cancel OK You can only assign as much memory as is

physically present in the Mac you are using.

Minimum Mac free

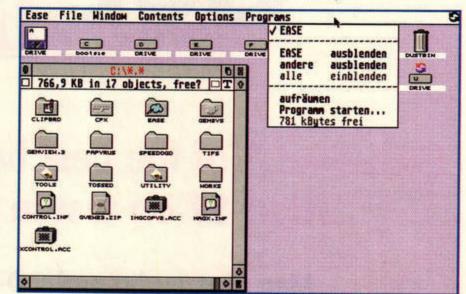
4096

KB

it works without any problems. Of course, PD and shareware programs that don't work under TOS 2.06 and *MagiC* on the ST also fail under *MagiCMac* on the Mac, but this is to be expected.

All correctly-written TOS software runs without problems. We'll be including a table of compatible software in the review next month, but so far we've had no difficulty using Calamus, Calamus SL, SpeedoGDOS, Papyrus Gold and Atari Works under MagiCMac.

MagiCMac is available from System Solutions (= 01753 832212) for £149. We'll be reviewing MagiCMac 1.1.0 in depth in next month's ST FORMAT. stf



In MagiCMac 1.0.5, some parts of the Ease alternative desktop are still in German.

NeoN 3D

preview

Create your own spaceships, Babylon 5-style, with this exciting new package. Frank Charlton raytraces and renders with glee.

f you've seen Babylon 5 on television, you'll know how breathtaking raytraced computer graphics can be. We've seen lots of raytracing and rendering systems over the years, but most have failed to provide everything you need. Team Computer and Compo hope to change all that with NeoN 3D, a fully-featured object design, rendering and animation system.

NeoN runs on the Falcon030, and requires a maths co-processor. It needs a bare minimum of 4MByte of RAM, although 14MByte would be more realistic. You'll need a large hard drive, too.

Babylon and on...


NeoN has four basic parts: a toolkit for tweaking images, a converter for importing designs and objects in other raytracer formats, an object modeller for creating individual objects, and a scene editor for creating and rendering the final frames.

NeoN's Object designer looks like CAD-3D dragged into the '90s - a four-window system offers views of your objects from the top, front and side, as well as an isometric 3D display in colour. The views can be switched to suit your preferences, and any window can be expanded to full size for a

clearer view. system enables you to define an object's colour, transparency and reflectivity.

However, the real power lies in NeoN's ability to create textures for real-world surfaces like stone or rippling water. TrueColour TGA images can also be mapped on to the surface of an object, so creating textures like wood, marble or cloth is as simple as finding a good image.

Although other systems offer image-mapping, NeoN produced the fastest and



mapping at its best, with wall painting and textured surfa

smoothest results we've yet seen on an Atari. We mapped a leopardskin pattern across a sphere, and the results were very convincing. Even when rendering small preview images, the image-maps were silky smooth, with none of the distortion sometimes encountered in other programs.

The Scene designer looks very similar to the other modules, forgoing GEM menus in favour of easy-to-use buttonbars. Clicking a button replaces the bar with a new


> one, and the bars are often nested several levels deep. Despite this, the interface is uncluttered and simple to use. Creating a

scene involves loading and positioning objects, then choosing the position and type of cameras and lighting. Light source design is excellent, and much less of a pain than most other systems. Defining the colour and intensity of a light is as simple as adjusting some sliders.

NeoN can render images using either full raytracing or a faster but less lifelike Z-Buffer method. Z-Buffering is very fast - small quarterscreen images using the simplest settings are generated in less than two minutes. Rendering full-scale pictures seems very speedy too, although we didn't have time to give it a really thorough going-over.

In living colour

Rendering is fully userdefinable and you can specify the size and colour resolution either 256 colours or




The Scene designer in full flow, with the 3D view expanded to full size.

TrueColour. Individual effects like transparency and shadows can be switched off to speed up render times, and NeoN can also anti-alias images before saving to disk.

Rendered images can be displayed on the screen as they're built up, but toggling any advanced functions like anti-alias means you're forced to save to disk instead.


Rendered images are of excellent quality, as you can see from the examples on this page. These are only small 320x200 pictures too, so you can imagine the increased clarity at larger sizes. We didn't have time to do more than dabble with the animation facilities, but if the demo supplied - the NeoN logo over a superbly animated rippling lake - is anything to go by, it's an impressive system.

Compo is currently translating manuals - the software is already fully anglicised but couldn't give us a release date or price. We'll bring you more news as we get it. stf



NeoN's intuitive Object designer at work on the USS Enterprise. Gosh, another gratuitous Star Trek shot.

The Matter NeoN produced the fastest and smoothest results we've seen so far



Cubase Score has been rewritten, upgraded, polished and packed up ready for sale. Is it worth a big wodge of dosh?

he latest version of Cubase Score ST represents a significant reworking of the famous Cubase sequencing package. There has been a fundamental rewrite of the score editing and printout functions, and there are many minor additions and cosmetic changes. These, together with some other refinements, represent Steinberg's attempt to keep Cubase as the premier ST sequencing package.

Installation

The installation program assumes, as always, that it is being run from your internal floppy drive, and setting the path and folder for the files to be installed to is less than elegant. Once this is done, just click on the Install button and follow the on-screen prompts. The HP DeskJet printer driver is installed by default, but you can select your optimum driver instead.

The two manuals are of a good standard, and quite readable, although several of the new features were only described in text files on the program disk.

What's new?

When you launch the program it will look very much like Cubase 3.1 - the layout and screen display are virtually identical. Don't be fooled by first impressions, though.

Probably the first changes you will notice are the alterations to the

It has features

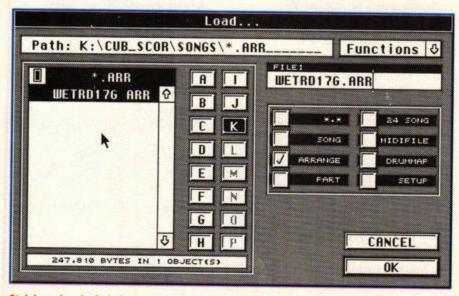
everywhere you

look and, behind


file selector used to open new arrangements. The new file selector enables you them, more features to delete and

copy files as well as selecting them. If you don't already use a replacement file selector, this one is sure to please.

The selection of parts has



Steinberg has included an upgraded file selector, enabling you to copy, move and delete files as well as select them. File selection has also been made easier.



Just play in a chord and let Cubase do the rest. Standard and Customised arpeggios can be created and pasted into your arrangements.

been made easier. It has always been possible to Select all, but now you can do some

> more creative selecting - for example, Invert deselects everything that is selected and selects everything else. You can also select

the parts outside the locator range, or within it.


The number of tracks in each arrange window has been increased to 128, and Steinberg claims that the window scrolling and screen updates have been speeded up. The arrange window will also scroll along, even if you are working in one of the other MIDI editors. By careful window sizing you can keep an eye on the context of a part as well as the detail.

The setting up of grooves for Grooves quantize has changed to enable you to import rhythms from the List, Key or Drum edit pages. All you have to do is play and edit the groove you

Piano 🗸	Acoustic Grand Piano
Percu	Bright Acoustic Piano
Organ	Electric Grand Piano
Guitar	Honky-tonk Piano
Bass	Electric Piano 1
Strings	Electric Piano 2
Ensemble	Harpsichord
Brass	Clavi
Reed 5	
Pipe 💠	
Lead Syn 💠	
Pad Syn 💠	
Eff.Syn Ø	
Ethnic Ø	
Percusiv 🏼 🕹	
Effects Ø	South Contract of the Contract
Drum Sets 💠	

You can now work quickly and effectively with GM MIDI modules. Simply select the sound you need and Cubase sets up the module and the track.

want to use, then import it as a groove quantize value. Another bonus is that your groove is not limited in length. Steinberg has included an



Cubase can translate your MIDI input in real time. This flexible box enables you to transpose, change velocity, and so on as you input the notes.

REMOTE NEW		C6	ON I	1	QUANTIZE	D5	Note	5
STOP		B5	Note	8	UNDO QUANTIZE	€#5	Note	\$
PLAY	•	A¥5	Note	3	NET SUBTRACK	C5	Note	3
RECORD	>1	A5	Note	\$	DEL EVETRACK	A#4	Note	\$
FORMARD	>>	G # 5	Note	3	DELETE LAZT	B4	Note	5
RENTHD	**	65	Note	3	QUANTIZE LAST	84	Note	5
FOLO		D ∦ 5	Note	3	NEXT TRACK	F#5	Note	8
CVOLE		E5	Note	3	LAST TRACK	F5	Note	3

If you are not near the computer, Cubase can be operated on a simple level from your MIDI keyboard. Simply assign a key note and set up the functions as required.

arpeggio generator for your added delight. Simply play in a chord and have it arpeggiated to your heart's content. We are told that there are many very serious and important uses for this feature. Regrettably, we cannot bring any to mind, but it was great fun to play with.

Steinberg has reacted to the increasing importance of GM compatibility with a GM menu module. The module assumes that your sequencer is hooked up to a GM MIDIcompatible module, and you simply select the sounds you wish to work with from a pop-up menu. Cubase then sets the program change number and the channel number, where necessary. Writing General MIDI files from within Cubase has never been so quick and easy.

Score editing

There are so many changes in the Score edit section that Steinberg found it necessary to write a substantial book about them. We certainly haven't got that kind of space here, but the screen grabs on this page should give you a flavour of what's on offer.

Even in *Cubase 3.1* the Score editor was slow, cum-

bersome and ultimately a little unstable. All that has changed in version 2: re-written from the ground up, *Cubase's* Score editor has truly come of age. It presents itself as a fullyfledged score design and printout package, with a world-beating MIDI sequencer thrown in for good measure.



Setting up the Score Edit Page is vital. Here you can specify all the basic parameters to ensure the smooth running of your score writing sessions.

In action

In use, *Cubase* is still very much the same program you may have grown to know and trust – the changes don't intrude on the way you work. However, if you want to get the best value from your upgrade, spend some time experimenting with all the new functions.

Many people avoid Groove quantize because of its complexity. However, the new system is incredibly easy to



Score edit is the jewel in the crown of Score 2, and its features are too numerous to mention. Write your own score or convert a MIDI sequence – it's all in the manual.

use. Simply play in your favourite drum pattern and use it as a quantize value. Complex rhythms can now be pulled into shape at the click of a button.

The new selection controls are great, but would be more usable if they had keyboard shortcuts. If you want to be sure, however, that you have selected everything between the two locator points, it's well worth a mouse ride up to the Edit menu. We didn't find the screen updates significantly faster than in the previous version – if there are speed increases, they are not dramatic ones.

The Score editor is, at first sight, a little daunting. It has features everywhere you look and, behind them, more features. If you want to use it effectively, there is no alterna-

> tive to reading through the manual, which is set out as a tutorial. It is particularly well written and gradually takes you through the range of powerful options available.

The printing of scores on a standard HP DeskJet 520 is still very slow – in our tests it took over five minutes to print one page. The print quality, however, is excellent.

Compatibility

Steinberg seems to have left the compatibility problems of the past behind. *Cubase* is now quite happy running alongside *NVDI*, and runs without difficulty on accelerated machines, even machines fitted with the super-fast PAK 030 upgrade. The program is also fully Falcon-compatible, making it suitable for Falcon owners who do not wish to take the *Cubase Audio* option.

•	OFF	OFF	0
-	OFF	OFF	
٨	OFF	OFF	
>	OFF	OFF	
0	OFF	OFF	
٧	OFF	OFF	
•	OFF	OFF	ō

Composers use these symbols to show musicians how to interpret their work. Score 2 enables you to give them MIDI meanings, so that the sequencer can follow the instructions.

EH, WHAT?

If you're wondering how Cubase Score 2 can follow version 3.1, the answer is that when the product changed from Cubase to Cubase Score, Steinberg started again at 1. Simple, eh?

Quids in

Even without the enhancements to the Score edit page, this upgrade is well worth having because of the many improvements to the basic engine of the sequencer. Once the new Score edit page is added into the equation, this upgrade becomes a necessity.

Steinberg has generously kept the upgrade costs as low as possible. A reasonablypriced upgrade path has even been provided from *Cubase* 2, making this new version easily within the reach of all registered *Cubase* users. *stf* **ANDY CURTIS**

staff Settin	ngs piano De3 Edit
CELEFAN' GUNNIZE	Upper Staff
	Store Presets 0
Staff Options	Cancel OK

This dialog enables you to edit every tiny detail of the music staff.

Product: Cubase Score 2 ST Price: £449 (Upgrades from v3.1 £59, from v2 £149) Contact: Harman Audio Tel: 0181 2075050 Min system: All STs, 1MByte required (2MByte recommended)

Cubase Score 2 ST HIGHS Superb score editor Modular design, packed with features Reasonably-priced upgrade paths

LOWS Poor documentation for

STF VERDIC

0

ERDIC

some new features

In short...

Another feature-packed winner from Steinberg – upgrade, you won't 90%



Cubase Audio 16 combines a digital recorder, mixing desk, effects unit and sequencer – but can it make music?

igital audio recording has been little more than a pipe dream for home musicians until now. With the advent of *Cubase Audio 16*, professional directto-disk (D2D) recording in the home studio becomes a reality.

Getting started

Once installed on to your hard drive via the easy install program, *Cubase Audio 16* is ready to go. The Falcon Digital Interface (FDI, see the External hardware panel) needs to be connected before the power is switched on, otherwise it will not be correctly initialised.

Cubase runs in two-colour mode on the Falcon and



Use this dialog box to set the input source of your audio. The FDI is your best bet for sound quality.

presents you with the standard *Cubase* arrange screen. Apart from the audio dropdown menu, the display and features are exactly the same as for *Cubase Score 2 ST*.

To make a recording, create an empty track by double-clicking in the track list. Next, you must change the track's type to audio. From here on *Cubase*

sees the channel number as an audio channel number, not a MIDI channel number. If you hit record at

this point, Cubase prompts you for a filename and location for

storing the sample. After this you can record your audio section.

If the input is from the FDI you have no control over the incoming volume level, except to change it at source. The quality of the recorded sound at 48KHz and 44.1KHz is excellent. Playback

EXTERNAL HARDWARE

The FDI: The Falcon Digital Interface (FDI) provides a digital link between your Falcon and your DAT machine. This link can be utilised in three main ways:

 As a means of delivering high quality audio to your computer via a DAT machine.
 For mix-down of finished songs. The only analogue conversion then done is by your DAT machine. • For backing up songs from hard drive. The FDI can be used to pass data to your DAT machine via a back-up program (which is provided).

The FA8: The Falcon Analogue 8 is simply eight digital-toanalogue convertors which intercept the digital signal and provide eight analogue outputs. The signal then progresses to the FDI as usual.
 Image: Second Second

The Cubase Audio sample editor is characteristically simple to use. Cut, copy, paste and delete samples or sample segments quickly and easily.

through the FDI was completely neutral and uncoloured. If you call up the mixer map from a mixer channel, it is possible to control and record volume, pan and effects changes in real time. If you are using the digital effects from within Cubase you will be limited to eight audio tracks as the DSP (Digital Signal Processor) has to be shared between applications.

Remember this

As well as recording direct to hard disk, you can record

samples into your Falcon's memory for extra flexibility (or if you have run out of room on your drive). You can also load or record short samples into memory


for use as virtual instruments. They can then be played from your MIDI keyboard.

Brace yourself...

If you have an Atari Falcon, bear the following in mind: • You really need 14MByte of memory for sampling and disk write caching. • A SCSI hard drive is required. A 500Mbyte drive will give you around 12 minutes of eight-track recording. • You will need a DAT machine with optical or coaxial digital inputs and outputs.



The FDI links the Falcon's DSP output with your DAT machine. Use it for dropping your mix on to DAT and for backing up your tracks.



If you want to work through a conventional mixer, the FA8 provides eight individual analogue outputs.

C-Lab Falcon owners need not worry about all this, as your machine is guaranteed *Cubase Audio*-compatible.

If you like working in the *Cubase* environment and need to use hard disk-based audio in your music, it's impossible to find a more cost-effective solution. The C-Lab Falcon (reviewed in *STF* 72) coupled with *Cubase Audio* 16 is a polished and professional tool for audio recording and MIDI sequencing. *stf*

ANDY CURTIS

Product: Cubase Audio 16 Price: £799 (£1,089 with FDI) Contact: Harman Audio Tel: 0181 2075050 Min system: C-Lab Falcon Mk2, or Atari Falcon with FDI, 4MByte required, 14MByte recommended



Playback through the FDI was completely neutral and uncoloured

ST FORMAT AUGUST ISSUE 73

Win a copy of Cubase Score 2!

(bane

CUBASE

UBASE

1. 3 4 4

Win a superb sequencing package, worth £449, in this month's exciting competition. All you have to do is create an original tune on your ST...

> teinberg has long had a reputation for quality musical software, and the latest update to its Cubase sequencing package only strengthens its position. Of course, quality software doesn't come cheap, and if you're not part of the Cubase upgrade chain, the £449 price tag can be a little daunting. What could be better then, than a chance to win your very own copy of this ST FORMAT Gold-winning sequencing package?

Yep, thanks to Harman Audio, the UK distributors of all Steinberg products, we



have a full version of *Cubase Score* 2 to give away. All you have to do is create an original MIDI composition of three minutes or less, save it on to a floppy in MIDI file format and post it off to: Sounds of Success ST FORMAT Future Publishing 30 Monmouth St Bath, Avon BA1 2BW

CUBASE

We'll listen to all the entries and make a wholly subjective decision about which one we like best (hint: there are no ravers on the team). Please

UBASE



keep a copy of your work, as disks cannot be returned.

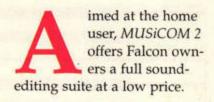
All entries must be here by Monday 7 August 1995, employees of Future Publishing and Harman Audio are not eligible to enter, and the editor's decision is final. For more information about Steinberg products, including Cubase, call Harman Audio on ☎ 0181 2075050.



SOLO OVERDUB	1.1.0	44	\rightarrow	1.1.0	7/8	CLICK
EDSOLO REC MODE	LEFT LOCATOR			SONG POSITION	SIGN I	MASTER
	10.2.0			U: U: U: U	90.000 TEMPO 0	SYNC

MUSiCOM 2

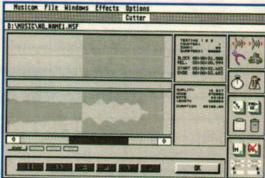
The Falcon030 has the technology to record stunning digital sound, but does it have the software? We take a look at one possibility...



Free samples

Unlike professional direct-todisk (D2D) recording systems, MUSiCOM doesn't need any special partitions to be installed on your hard drive. Samples are stored as standard (albeit very big) GEM-DOS files, so you can copy and delete them from the Desktop. As with all D2D packages though, you'll need a relatively fast hard drive.

MUSiCOM can't handle the compressed DVS sample format, so drive usage also becomes an issue. Sampling at the top rate of 49kHz in stereo



The Cutter window is the main sound editing suite. Here you can zoom into individual sections and manipulate them as much as you like.

Musicon File Hindows Effects Options DI VHUSICING, HAMEL.HSP Equaliza Si Left = riph

The excellent Stereo Equaliser can help transform a dodgy sample into a smart piece of digital audio.

will fill up your hard drive at a rate of knots, so make sure you have plenty of free space.

Sampling is easy - simply configure MUSiCOM for the sample rate you want to use, and open the Cutter Window. A panel of controls enables you to record and playback samples, while the Eject button loads a previous sample

from disk. Hook up your audio source to the Falcon's minijack port, and away you go.

MUSiCOM offers a good peak-level meter, and you can dampen overloading signals in the software for audio sources without a hardware volume control. Left and right input channels can be boosted or cut, as can the output level.

parameter dialogs without opening and closing them all the time. There's also a

MUSICOM's fully non-modal interface means you can switch between

Spectrum Analyser for examining the incoming sound. Once you've

recorded your sample, you can make use of the editing tools. Marking blocks is as simple as dragging the mouse over the required portion, and a smooth zoom lets you nip in for a closer look. It's easy to remove spurious clicks or edit out patches of silence.

File formats

Samples are stored in yet another new format - MSF (MUSiCOM Sample Format). However, marked blocks - or the entire sample - can be exported as standard AVR files. A word of warning, though - always keep your MSF sample, as MUSiCOM can't re-load AVR files.

A powerful re-sampler can convert existing samples to different playback rates, and it does a good job of it too. If you've got the drive space, sample at 49kHz and re-sample down later - you'll get a cleaner sound than you would sampling at the lower rate in the first place.

MUSiCOM 2 provides a full digital effects studio (see the Special effects panel). Effects can be applied 'on-thefly' as you listen to the incoming sound, and you can tweak the effect parameters as you go for best results. Once a sample is in the can you can post-process it with any of the effects as well, but this alters the sample irretrievably. In general, the effects are great

fun, and the Harmoniser can produce some truly bizarre effects. With a little practice, the Graphic EQ is a very powerful tool, and it can clean up bad recordings no end.

MUSiCOM 2 is great fun the ability to add effects to incoming audio without actually recording is a source of endless amusement. When compared to the old 8-bit mono sampling software available for the ST, it really shines, and it takes full advantage of the wonderful Falcon hardware hiding behind that innocuous jack socket. stf

FRANK CHARLTON

Product: MUSiCOM 2 Price: £79 Contact: Compo Software Tel: 01487 773582 Min system: Falcon030 only, requires 4MByte and hard drive.

MUSi-COM 2 VERDICI

HIGHS

Takes full advantage of the Falcon's built-in sound system Excellent effects

LOWS

S

STF VERDIC

ERDIC

Can't reload other sample formats

in short...

Experiment with good quality D2D without going bankrupt - and have fun.

SPECIAL EFFECTS

MUSICOM 2 can apply a range of different effects to your samples:

Digital Delay: A fully configurable digital echo system - from slight reverb to that Mountainside echo.

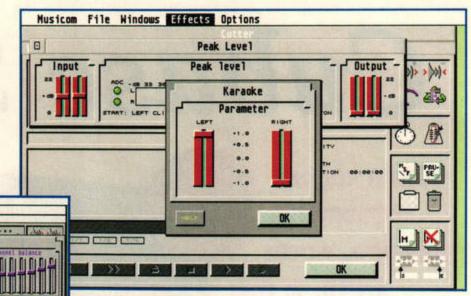
Graphic EQ: A full ten-channel stereo graphic equaliser which enables you to remove hiss and boost bass. The frequency ranges of the EQ sliders are determined by the rate of your sample.

Harmoniser: This function mixes pitch-shifted copies of your voice in real-time on top of the original

sound, so you can hear yourself sing in three-part harmony.

Flanger: That spacey 'wind tunnel' flanged effect found in '70s guitar music - a hard effect to describe. You have to hear it ...

Karaoke: Hmmm. Strip out the vocals so you can 'sing' along. A nice idea, but it relies on vocals being common to both channels while instruments are separated to left or right. The manual reckons that the routines work with 60 per cent of recorded music, but we had little success.



TrakCon

CD-quality music from your Falcon, without additional hardware? It's possible – and it's fun – with TrakCom from Compo Software.

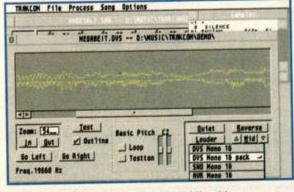
rakCom, a soundtracker specifically for the Falcon, is aimed at the home user who wants to have fun with music without lashing out for expensive MIDI kit. It takes full advantage of the advanced audio hardware and DSP lurking in the Falcon, and plays samples at up to 49kHz – better than CD quality.

Tracks of my tears

Soundtrackers work by building up songs using sampled instruments – drums, bass and so on. Using four or more independent 'channels' which are played back simultaneously, trackers can string these samples together to produce some excellent music.

TrakCom goes beyond the four-channel limitation imposed by Quartet, making up to eight tracks available. However, the number of channels you have to play with is linked to the sample playback rate. At 49kHz you can have six tracks; another two become available if you drop your sample rate to 25kHz. Instruments can still sound excellent at these lower rates, and speech or effects can be sampled at even lower rates without any noticeable loss of quality. Bear in mind too that high sampling rates eat into disk and memory space.

TrakCom can handle samples at either 8 or 16-bit reso-



The Sample Editor, where you can fiddle with your sounds, alter the volume, or add looping effects.

	Song Parameters	84 44
Logan rr Balt F Salt F	The STF Shortfle, Hit #1. Composed by Televe and the fet Hallets (c) 1995 Seve for (IMU)Lines Tracks: Lines per Shift : Lines per Shift : Lines per Shift : Camplete Sample Feth The Strategy of the Sample Feth Camplete Sample Feth	ey Begin ey Block y Curser

Songs can be annotated to help you remember what was on your mind while you were composing!

Trackers can string

samples together

to produce some

excellent music

lution, although only in mono. Stereo samples are converted automatically as you load them, and very well, too.

Samples can be loaded and saved in

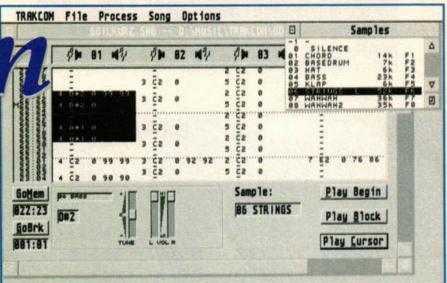
the popular AVR format, and the compressed DVS type. DVS samples use 'lossy' compression,

> where the packed version isn't identical to the original – parts of the sound are 'averaged out', removing sections which the human ear can't really distinguish between. DVS compression cuts sample file sizes in half, and the loss of quality is negligible.

The Sample Manager displays all loaded sounds in a window, along with RAM used, and a function key assignment. When using DVS samples you'll notice that memory usage is roughly twice the disk space used,

since *TrakCom* expands the compressed sample after loading. Double-clicking on an empty slot calls the file selector.

Double-clicking a resident sample opens *TrakCom's* Sample Editor window. Here you can play with the sample, removing unwanted



The main Edit window is uncluttered and easy to follow, thankfully. All functions can be controlled with the mouse.

sections, increasing or lowering the volume or adding looping effects. A multi-level zoom feature makes those difficult edits easier to see.

You can also retune the pitch of an instrument to fit in

with your other samples. The Falcon's keyboard will play the sound at various pitches, so you can test it out without actually altering your song.

If you can't find suitable samples – and there are lots of instrument disks available from PD libraries – you'll need to

record your own. *TrakCom* doesn't support this directly, but is complimented well by Compo's *MUSiCOM 2* (reviewed opposite) in this respect, and there are several shareware Falcon samplers.

Notation station

When it comes to song creation, *TrakCom* is like most trackers (other than notationbased systems like *Quartet*). As per usual, it displays each channel in a separate column, with recorded notes shown as a numerical sequence representing pitch, sample number and so on.

An excellent Block Operations feature enables you to work with entire chunks of song – you can even transpose the pitch of a section. This frees up more time for creative work.

Unlike older trackers, TrakCom doesn't support accepted file formats like MOD. Another departure from that norm is that *TrakCom* doesn't embed the samples into the SNG files it saves, but stores each sample individually. The manual recommends keeping each song and its instruments in a separate folder on disk so *TrakCom* knows where to find them.

There's no dedicated player program provided for showing off your compositions in the PD arena, and no source code provided for writing your own, either. The manual does detail the SNG file format extensively though, so competent programmers may be able to write their own player routines.

TrakCom isn't aimed at the pro user, and it lacks facilities like MIDI sync. It is fun to use though, and with a little patience you can come up with some stirring stuff. stf

FRANK CHARLTON

Product: TrakCom 1.32 Price: £79 Contact: Compo Software Tel: 01487 773582 Min system: Falcon030 only, 4MByte, hard drive recommended.

HIGHS Superb sound quality Good block handling

Good I

STF VERDIC

HADIGH

 Yet another Soundtracker file format
 No standalone player to distribute with tunes

In short...

An eight-channel soundtracker that's great fun for the home music hobbyist. 83%



EXT. HD's

These high quality external 3.5" SCSI hard drives are built into a slim casing and come complete with power supply unit cables and software

52MB HARD DRIVE £1	79
270MB HARD DRIVE £2	99
540MB HARD DRIVE£3	99
IGB HARD DRIVE £5	99

MISCELLANEOUS

High quality peripherals for the Atari

ATARI MOUSE
OPTICAL MOUSE £29.95
POWER CLOCK £17.95
10 BRANDED DISKS

POWER SCANNER

The award winning scanner from Power Computing allows you to scan up to 400DPI in real-time greyscale, with autoscan rate detect. The scanning software included allows you to edit and manuipulate any image you scan

POWER SCANNER £99

BLITZ TURBO

Back-up disks at lightning speeds. Blitz copies from the internal to the external drive and cleverly by-passes your ST's controller chip. In around 40 seconds you can switch between your disk drive and Blitz Turbo without disconnecting your Blitz interface.

(1988 Copyright Act applies)

BLITZ TURBO£15

SUPERMON

SuperMon comes with all the features of the 'Ultimate Ripper' and more. Some of the features included with SuperMon are:

- Program Switcher allows programs to be in the memory simultaneously and switched between at the touch of a key.
- Printer Spooler allows files to be printed at the same time as other tasks. Comprehensive Debugger - dissassemble
- programs and step through them, intercept OS calls, search memory or find where a routine is call from automatically.



We manufacture our own RAM boards for the Atari computer range, each one is subject to stringent quality control procedure

.5MB RAM BOARD .	£49.95
MB RAM BOARD	£79.95
MB RAM BOARD	.£129.95
MB SIMM	£35

RING INTERRUPTION

For use with the Ultimate Ripper & SuperMon. Stop games or programs in thier tracks, search for infinite lives and hack with code.

RING INTERRUPTION£15



POWER DRIVES



PC720B, award winning external disk drive which includes a virus blocker, built-in Blitz Turbo and is able to boot from Drive B

PC720B (inc.PSU)£55
C720I (INTERNAL)£30
360K UPGRADE DRIVE, NEEDS CASE MOD.
PC720I (OFFICIAL)£35
720K INTERNAL REPLACEMENT DRIVE

DRIVE B CABLE

If you have an internal drive taht is not compatible with 'boot from drive B', this cable will solve your problem

DRIVE-B CABLE £9.95

 Diagnostics function - check the internal functioning of your ST disk analyser, custom format disks, read/write, hide files.

Utilities:

 The SuperMon also has many utility functions available, including reset proof RAM disk, mouse trap function, time display, screen snap shot and 50/60Hz toggle.

ULTIMATE RIPPER INC. SUPERMON£35



POWER COMPUTING LTD 44a/b Stanley St. Bedford MK41 7RW

Tel 01234 273000 Fax 01234 352207

Next Day £5.00 2-3 Days £2.50 Saturday £10.00

Deliveries are subject to stock availability, allow up to 7 days for cheques to clear

All prices include VAT. Specifications and prices are subject to change without notice, all trademarks are acknowledged. All orders in writing or by telephone will be accepted only subject to our terms and conditions of trade, copies of which are available free of charge on request.

	Linearen artista	computer entertainment with the Trojan Phazer. A challenge of skill and accuracy for all ages. Unleash your imagination!!!	RRP £39:99 OUR PRICES £12.99 + £2.50 P.P
complete Try to be riend in World Cl	The International Pro Skeet tter your score, or compete as your bid to become hampion	Shoot". Pulse Lase gainst a to save the ammunitie the Earth	DESTROYER: Reach for your er and blast the aliens as you fight planet Earth! Be careful, your on supply is limited - if you run out will be doomed RP £19.49 OUR PRICE £7.99
	ENFORCER R ATARI ST/ST	RP £19.99 OUR F	PRICE £7.99
STOS C GAMES STOS S STOS S STOS M HOTWI THAT'S VIRUS I TIME (s HEREW PREMII MOONS STF GR STF ANI MAXIFI GFA BA STORM GAZBA	OMPILER (with manual) GALORE (4 great games writ D (with manual). PRITES 600 (with manual). IAESTRO (with manual). FUN FACE (5,576,787,923,200 FUN FACE (5,576,787,923,200 KILLER (kills 20 ST viruses). pace, magic & mystery. The ep (ITH THE CLUES (murder, m 2R COLLECTION (Exolon, Ne SHINE RACERS (action packe OF MASTER (disk and book). LE (file management supertoo SIC 3.5 INTERPRETER BALL (sports sensation of the 2 (the official Paul Gascoigne)	ten using STOS plus Keys' for up to 54 p 0,000 possible faces! pic journey in time) ystery & suspense). therworld, Zynapps d chase thriller) and book). bl!). 21st century) soccer simulation)	£6.99 £12.99 £12.99 £12.99 £12.99 £12.99 £12.99 £12.99 £12.99 £12.99 £12.99 £12.99 £12.99 £12.99 £12.99 £3.00 £6.99 £6.99 £6.99 £6.99 £6.99 £6.99 £6.99 £6.99 £6.99 £6.99 £6.99 £6.99 £6.99 £7.00 £7.00 £3.99 £7.00 £3.99 £7.00 £3.99 £7.00 £3.99 £7.00 £7.99 £7.00 £7.99 £7.00 £7.99 £7.00 £7.99 £7.00 £7.99 £7
1		UDE POSTAGE,	
Access	Victoria Road, Sh Tel/Fax	DING PO ifnal, Shrops (01952) 4	ST shire TF11 8AF 62135
	GAME	S AND ADVENTUR	
M 027: M 097: M 101: M 111:	(Dept 1), 6 West Road Telephone: Em GAME: Monopoly Fatemaster Psycho Pig 2 (2 disks) The Glass Buttock of Tharg Course Angler		

MUSIC AND MIDI	a second	and the second se		
Alchime Jr, Sequencer + 200 tracks mono Kawai K1 <>K2, Hi-res, 1Mb Yamaha SY22 Editor, Hi-res, 1Mb Guitar Professional, learn those chords Roland 'D' series Sound Banks		SPECIAL STARTER PACK OFFER ANY 5 DISKS £6.99 ANY 10 DISKS £12.50		
Paintpot, best half meg package Metafile Format Objects Creative Titles, Video titler Atari Image Manager V1.96, 2 disks Crackart V1.36 Full English Manual 1Mb	AAG 54: AAG 55: AAG 57: AAG 58:	Cosmic 4 Pyschedelic Art Cosmic Slide Show Photochrome Version 3 Clipart, Judo & others Vedding Clipart £4.00 HP Chrome – print pics on HP deskjet		
1.1.1.1.1.1.1.1.1.1.1.1.1.1.1.1.1.1.1.		in anone principles of the design		
Maths Test for the under 10's Maths Made Easy Body Search, Basic Human Anatomy The World (Quiz) Telltale chemistry, GCSE Levels A, B, C Planetarium	EAC 21: EAC 06: EAC 29: EAC 09: EAC 37: EAC 46:	CIA World Factbook, Info on over 240 countries, 4 disk Shipwreck (Maths Cartoon) Workout: A learning aid Chunnel (French/English) GCSE Maths Full King James Bible 4 disk set – £8-00		
WORD PROC	ESSING & DT			
ST Writer Elite Printing Press + 15 new fonts DB Writer Typing Tutor	WPD 22: WPD 24: WPD 35: WPD 37:	Printing Press extras DB Writer support disk Marcelle – The Word Processor Thats Write/Write on fonts		
UT	LITIES	and a state of the		
Award Maker, now with 286 listed awards awards and instructions, create your own certificates DB Master, create your own database 5 Databases, one has got to do the job 70,000 word spell checker	UTA 53: UTA 06: UTA 48: UTA 57: UTA 01:	German Translate, 27,000 words Fastcopy III + 3 more Sagrotan Virus Killer Astubank (Personal accounts) Hitchhickers Utils with Dock Displayer 3		
	Kawai K1 <>K2, Hires, 1Mb Yamaha SY22 Editor, Hires, 1Mb Guitar Professional, learn those chords Roland 'D' series Sound Banks Score Perfect - At last a score writing pr ART AN Paintpot, best half meg package Metafile Format Objects Creative Titles, Video titler Atari Image Manager V1.96, 2 disks Crackart V1.36 full English Manual 1Mb Creative Titles 2 – 1 Meg Version EDUC Maths Test for the under 10's Maths Made Easy Body Search, Basic Human Anatomy The World (Quiz) Telitale chemistry, GCSE Levels A, B, C Planetarium WORD PROCE ST Writer Elite Printing Press + 15 new fants DB Writer Typing Tutor UTI Award Maker, now with 286 listed awards awards and instructions, crede your own certificates DB Master, create your own certificates DB Master, create your own database 5 Databases, one has go to do the ie ieb	Alchime Jr, Sequencer + 200 tracks mono Kawai K1 <> K2, Hi-res, 1Mb Guitar Professional, learn those chords Roland 'D' series Sound Banks Score Perfect - At last a score writing programme which ART AND GRAPHICS Paintpot, best half meg package Metafile Format Objects Creative Titles, Video titler Atari Image Manager V1.96, 2 disks Crockart V1.36 full English Manual 1Mb 3 Disk Set - V Creative Titles 2 – 1 Meg Version AAG 61: EDUCATIONAL Maths Test for the under 10's Body Search, Basic Human Anatomy The World [Quiz] Body Search, Basic Human Anatomy The World [Quiz] Telltale chemistry, GCSE Levels A, B, C Planetarium ST Writer Elite Printing Press + 15 new fonts DB Writer Typing Tutor WORD PROCESSING & DT ST Writer Elite Printing Press + 15 new fonts DB Writer Typing Tutor WILLITIES Award Maker, now with 286 listed awards OB Master, create your own antibabase DB Master, create your own antibabase DB Master, create your own database DB Master, create your own database		

ve or postal order only, paya ble to: Tumblevane PDL The Summer Full catalogue disk for £1.00 or 50p with order Disk prices: £1.75 each. Postage included **Catalogue** is now available

the internet magazine

Truth twenty-four times a second

The Internet captures the magic of cinema

The Net at Cannes

Video on demand – the reality

Keanu Reeves in cyberspace

Sites, camera, action – the Web goes movie mad

Get stuffed – the joy of eating out on-line

> Don't get sued – how to avoid Internet libel



Issue Nine on sale 6 July £2.99

The ultimate guide to the electronic world



The original Rainbow was a smash hit. Version 2, a **Falcon-only multimedia** extravaganza, looks set to do even better. We think it's great...

Rainbo

hen Addiction released Rainbow, it won critical acclaim from all sides. A low-cost TrueColour art package which didn't take all day to redraw the screen, it had some fine drawing tools, too. Everyone agreed it was the Neochrome or Degas Elite the Falcon needed fun, powerful, and cheap.

So how can Addiction top the original? By adding multimedia: Rainbow 2 takes all the things the Falcon is good at -TrueColour graphics, CDquality sound - and wraps them up in a single package.

What, no manual?

Rainbow 2 arrives on a single high-density disk, along with a disturbingly thin 18-page manual. You'd expect a program with so much power to need something more like a telephone book, but Addiction's philosophy is very much a hands-on one: Rainbow provides all the help you'll need from within the program. A comprehensive help system can be called up at any time by clicking on the Tutorial button - just click on any item you need help with, and Rainbow runs through it with you. Every section of the program is explained in just the right level of detail, and it's all there on the screen. We

found very little need to go back to the documentation.

What, no GEM?

Rainbow dispenses with GEM, replacing it with Addiction's custom interface. Most people find it a bit odd to work with at first, and some positively hate it. It's unusual, to say the least, but it's fast. A standard 16MHz Falcon in TrueColour mode can be painfully apathetic, and Rainbow's 100 per cent assembly language interface makes you realise how slow GEM can be. In fact, Rainbow's faster than most 16colour art packages I've seen running on the

emulate oil paint,

watercolour paint

wax crayon and

Falcon - quite a feat.

Rainbow 2's Desktop acts as a virtual window on to the screen. The size of the

Desktop is easily changed without any data being lost, and it updates straight away. Work in progress is presented in a window in the centre of the screen, with the tools and icons surrounding it. Everything can be adjusted, and buttons and icons can be placed wherever you want.

Since the Desktop is bigger than the Falcon's screen, moving the mouse to the edges will automatically scroll

HERE TABBY, TABBY.

The original Rainbow was the first third-party package to directly support the cheap and cheerful Tabby graphics tablet (£49.99 from 1st Computer Centre, = 0113 2319444). Like the original, Rainbow 2 will work with the Tabby directly - you don't need the original Tabby drivers to

be installed. Since Rainbow's drivers are faster and more efficient, response to pen movement is very good.

Using Rainbow's drawing tools with the Tabby really opens them up, and drawing on the tablet feels much more natural than working with the mouse.

Some of the sample images are very effective. This one was created with the Oil paint tool, and has a much more natural look than traditional computer art.

the virtual screen. It's disconcerting to begin with, but you get used to it.

The original Rainbow introduced the 'studio' idea it was composed of integrated parts, all freely switchable. Rainbow 2 takes that idea forward with five studios which can interact with each other.


Picture studio

This is the basic art package. Here you can load or create TrueColour pictures of any size. As well as the standard drawing tools, Rainbow 2 provides several natural media tools, which emulate the effect

produced by oil paint, wax Natural media tools crayon and watercolour paints.

The effect and size of every tool can be customised

by clicking the icon with the right mouse button. Watercolour provides a superb 'wash' effect, with the original colours still visible beneath



We tried using oil paints over the top of a real 24-bit photograph. We've done around one eye, and it's starting to look like a painting

the new. The oil paint is stunningly effective, as some of the samples show - they don't look like computer art.

The natural tools can be difficult to use at first, but that's a testament as to how close to the real thing they are. With practice, you'll learn to blend colours with the pointer just as if you were applying oil paint on top of a still-wet shade. The days of scribbling with solid blocks of colour seem a long way away.

You can also paint with pure colour using RGB mode, and you can control exactly what's affected by the new shades. Again, some stunning effects can be produced. Our



With a full range of retouching tools, the Photo studio enables you to do things photographers can't even dream of at this price.

TRY IT O

A demo of Rainbow 2 - fully functional except for saving should be available from bulletin boards and PD Libraries by the time this issue hits the streets. Ring JCA, who should be able to let you have it at normal PD prices via Riverdene PDL.

static screen grabs really don't do the fluidity of the drawing tools justice.

Photo studio

Rainbow 2 comes with a full image-processing studio, too. Images loaded in the Picture studio are automatically transferred across when you switch studios.

As well as functions to smooth and anti-alias images, Rainbow 2 offers some intriguing tools. You've no doubt seen the airbrushed pics of movie stars, taken through soft-filtered lenses. Well, you can do that to yourself in Rainbow 2. The Glamour filter will give the image a softfocus look, blending and feathering the harsh lines between very different colours. A lens-flare effect is added to shades which are close to white, or very bright for example, a light reflection on an eye will shine and sparkle in perfect anti-aliased



More than just a toy, the Sound studio can achieve some clean-sounding results with very little fuss.

E FORMATS

Rainbow 2 supports the most common image formats, including 256-colour GIF and TrueColour Targa and TIF files. Sadly, there's no direct support for compressed JPEG images, but it would have added quite a bit to the memory overhead. If you want to use JPEG graphics, you'll need a separate converter like GEMView 3, available from all good PD Libraries.

> Rainbow supports 12 image formats, but not JPEG.

TrueColour. Other special effects include Embossing and Roughen.

If you don't want to process an entire image, you can cut out the section you want to work with. It's dumped into a buffer and treated as a new image. Once you've worked with it, selecting Paste back will pop the clip back on to the original image, exactly where it came from. This makes the tools much easier to use, and enables you to experiment with small areas before committing yourself.

Sound studio

Rainbow 2 starts to earn its multimedia tag in the Sound studio. It isn't a direct-to-disk system, but it's a very good sample processor. You can digitise sound via the Falcon's stereo minijack at 8- or 16-bit resolution, and in stereo or mono. All of the Falcon's standard sampling rates are catered for,

We could have

about Rainbow

another page or so

right up to 49kHz. You've got full control waxed lyrical for over the Falcon's hardware the internal speaker can be

SETTINGS FOR LORD

icture format

INAY Paint

aint

PECTFUM SIZ

CHFOME

Targa Truepaint image raw (same as .mtv) goa paint

alcon iss image a

gged image file format

araphics interchange Format

ress night button to enter

NY OF THE BLOVE (*.*)

switched on the fly, and you can monitor the sample as it's recorded.

> Once you have your sample in memory, you can process it. Blocks are easily marked with the mouse, and a multilevel zoom is available for examining the sample more closely. Filters can be applied to to suppress hiss or boost certain frequencies, and a clever Smooth filter will per-



If sprite animation is your thing, you can now do it in TrueColour with Rainbow 2.

form an averaging-out of the sound, removing as many clicks or noisy bits as it can.

Samples can be saved to disk in the standard AVR format, so all the resolution and frequency information is stored as well.

Sprite studio

TrueColour games aren't exactly falling from the trees, are they? Maybe they will be in future, thanks to Rainbow's fully-featured sprite editor and animation engine.

> Each sprite is stored as a series of frames, called a sequence. Each sequence can be stored in a bank - you could have a

number of banks, one for 'moving left' sprites, one for 'moving right' sprites, and so on. There's a full set of drawing tools for creating your sprites, and chunks can be moved to and from the Picture Studio using the Fetch and Store buttons. Programmers have the benefit of the file format being fully documented on disk, too.

Slideshow studio

The Slideshow studio brings work from all the other studios together to produce professional presentations. You can use images from the Picture and Photo studios as backgrounds, play samples while images are displayed, and even animate sprites over the top. Potential uses range from titling your home videos to creating rolling demos for shops and shows. The slideshows can be saved to disk for later use, or further embellishment.

One thing missing is a standalone player for the slideshows, to make it easier to show your work off. Something to think about in



Composing a full multimedia presentation with images, sprites and sounds is easy in the Slideshow studio.

the next version, guys?

To be honest, we could have waxed lyrical for another page or so about Rainbow's capabilities - a review like this only scratches the surface.

Rainbow makes being creative fun, and artists will find that skills from 'real' media will transfer more easily to Rainbow 2 than to any other Falcon art package. The multimedia aspect is tremendous, and the separate facets integrate beautifully. There's nothing like it at all, it's great fun to use, and it's well worth the money. stf

FRANK CHARLTON

Product: Rainbow 2.0 MultiMedia Price: £69 Contact: JCA Europe Tel: 01734 452416 Min system: Falcon030 only, VGA/RGB/TV, 4MByte required



33

ISSUE 73 AUGUST ST FORMAT

HL-630printer

Laser printers have been getting smaller and cheaper, but are they compact and affordable enough for home use?

n the bad old days laser printers cost an arm and a leg, and were bulky and cumbersome - not really the sort of thing to enhance your domestic decor. But times change, laser printer prices have dropped dramatically, and so has their size. Brother's HL-630 is



The Brother HL-630's built-in test page shows off the printer's stuff very neatly.

TECHIE DETAILS

Dimensions: 365mm wide, 642mm high, 394mm deep Weight: approx 9.2kg Speed: 6 pages per minute Media: Versatile auto-feeder handles many paper sizes Inputs: Bi-directional parallel port Memory: 0.5, 1 or 2MByte Economy: Prints 3,000 pages of A4 text per toner cartridge Emulation: HP LaserJet IIP (PCL level 4), Epson FX-850, IBM Proprinter Resolution: 300dpi (dots per inch), uses microfine toner Built-in fonts: Brougham 10, Brougham 12, Letter Gothic in normal, bold or italic

one of the new leaner, meaner machines, and we've been putting it through its paces.

Brother's new laser printer is very streamlined and futuristic looking. It has no power switch, so it's always 'On', but it shuts down into sleep mode during periods of inactivity to save power. PC owners can adjust the timeout period via the Windows printer driver, but there isn't a similar facility for us ST people.

Setting up the printer is fairly simple. Hinge up the bonnet to install the laser drum unit, and slot the sepa-

rate toner cartridge into place. The automatic sheetfeeder fits on to the top of the printer, and holds up to 200 sheets of paper. You don't have to program or adjust anything, and there's no LCD screen with

> indecipherable messages - this is Simplicity City, USA. However, the absence of such facilities means you'll need to control everything via your ST software.

Ready, aim...

We tested the Brother with the ST FOR-

MAT Test Page, an A4 Protext page containing sixty lines of text in various styles (we Brother's HL-630 laser printer is smaller and lighter than most, and its curvy profile is a change from the usual cube.

use Protext because it has so many printer drivers). The Brother responds to Epson FX-850, LaserJet IIP and IBM Proprinter commands, so we tried all these drivers.

Test page printing time was a respectable 25 seconds, and subsequent run-on copies took only 10 seconds each. The best results were obtained using LaserJet emulation.

Next we used Imagecopy 3 (FaST Club, = 0115 945 5250) to try the Brother's graphical abilities. Considering that the Brother doesn't have Resolution Enhancement, the

> 300dpi output is pleasingly clear and detailed.

were carried out with PageStream and Papyrus. Both

of these give a good indication of how well the printer copes with a range of text sizes and incorporated pictures. The results were just dandy, and printing was quick - the PageStream document took just over 2 minutes to output.

... print, print

The Brother HL-630 has a number of praiseworthy features, including the facility to reprint the last page sent at a touch of a button, without having to send the document again. Another good feature is the straight paper path, which eliminates paper curls and reduces jams. The separate toner unit should keep costs down as you don't have to replace the entire drum assembly. On the minus



These photos have been expertly dithered by Imagecopy and beautifully printed by the Brother's new baby.

side, the printer only has a small range of fonts, and none of them are scalable. However, this isn't a problem if you mainly use graphical word processors like That's Write or Papyrus. Overall, this is a perky little machine which gives you all the important features, but not the frills you can live without. If you shop around you'll probably find it for under £400. stf

PETER CRUSH

Product: Brother HL-630 printer Price: £528 Contact: Brother UK Tel: 0161 3306531 Min system: Any ST

HL-630 VERDIC printer

HIGHS

S

VERDI

S

•

VERDICI

Cheap to buy

Cheap to run Straightforward to use

LOWS


Few built-in fonts Fan is a bit noisy

short... In



Brother's new laser printer is very streamlined and futuristic looking

Final tests



RD

SD OH

Data/Fax Modem

Identical apart from the badge on top (and the gubbins inside that makes the 28,800 go

RD

faster), the SpeedCom+ modems are spiffing bits of very affordable kit.

Data/Fax Modem

CD

Speedcom modems

Surf the Internet without upsetting your bank manager with these new low-cost fax/modems...

ack in issue 71 we did a roundup of V.34 modems from the big three manufacturers - Supra, Hayes and US Robotics. Two months later, cheaper 28,800 modems from the Far East have begun to appear. It's a good thing for all of us - with cheaper modems available, more BBSs and online services will switch to the faster standard.

Cheap and nice

The SpeedCom+ modems are made by Pro-Nets Technology in Taiwan, and you'll probably see them on sale from numerous sources - ours came from Siren Software.

Both models are compact and smartly designed. The rear of the case has connections for the supplied standard 25-pin RS232 cable, power supply, and line and phone jacks. Both line and phone sockets are the USA standard - a cable to connect the modem to your wall socket is supplied, but if you want to connect your telephone you'll need a UK to USA converter from Maplin or Tandy. The power adaptor is included, and you should always use this one - it's AC rather than DC (as used by most UK modems).

The ST comms program



The ubiquitous TeddyTerm comes with each modern, so you can get online straight after unpacking. Great stuff.

TeddyTerm is supplied with both modems. However, it can only drive the serial port at 19,200 and below, so if you've modified your ST's port or have a Falcon, you'll need an intelligent serial driver like HSMODEM6, which is available from PD libraries.

Setting up either modem is simply a case of plugging the right bits in and switching it on. You

We sent a number

of fax pages during

shouldn't need to reconfigure anything, unless you live in an area which doesn't allow tonedialling, in

which case you'll need to set the pulse dial make/break ratio to UK standard.

The manual is more than adequate for normal use, and covers all Hayes commands supported. It's not quite the technical reference that some big names provide, but it's no skimpy pamphlet either.

The SpeedCom 14,400 supports all speeds from 300bps through to 14,400. LAPM/V.42bis error correction and data compression is available for all speeds above 2,400. MNP5 correction and compression is available for connecting to older modems

The 28,800 model offers the same specs, with the addition of the V.FC and V.34 speeds of 16,800, 19,200, 21,600, 24,000, 26,400 and full-speed 28,800. However, it isn't a true 'V.Everything' modem like the US Robotics models - there's no provision for the proprietary V.32terbo protocol.

In use, both modems proved to be very reliable at connecting, and generally very good at hanging on under difficult conditions. As usual, we tried connecting to a wide variety of modems at various speeds. All modes worked well, although the error recovery at 28,800 was occasionally flaky - although, to be fair,

this could have been bad conditions rather than the modems themselves. Sadly, neither modem recognises the UK 'BUSY' sig-

nal for engaged calls, so you need to abort busy calls manu-

Just the fax, Ma'am

The fax side of things is fairly standard, with both models supporting both Class 1 and 2 fax commands at speeds of up to 14,400. There's no fax software supplied, so you'll need to pick up one of the PD offerings, or the excellent STraightFAX 2. We sent a healthy number of fax pages during the test run, and had no problems with other fax/modems or 'real' fax machines. There were no problems receiving faxes in Class 2 mode with STraightFAX 2, and the modem responded to all auto-answer commands.

The only complaint we had was with the internal speaker. Most modems provide something half-decent to help with connection diagnostics, but the SpeedComs use what sounds like a tiny

Piezo-electric sounder, resulting in the most hideous noises you've ever heard - barely recognisable as standard modem tones. We're willing to bet you'll turn the damn thing off within ten minutes of unpacking the modem.

Write that cheque

The SpeedCom series offers an ultra-cheap way of using the latest technology. If you've got an older 9,600 or 2,400 model, they're well worth the money. If you're already using a 14,400 device, the 28,800 is a good-value upgrade. Either way, you'd be hard pressed to come up with something as good at this price point. stf FRANK CHARLTON

Product: SpeedCom+ 14,400 and 28,800 fax/modems Price: £109.99/174.99 Contact: Siren Software Tel: 0161 7965279 Min system: Any ST/STE/TT or Falcon030, high speed serial port recommended for 28,800 use

Speedcom+ F VERDICI modems HIGHS Very good value for full S 28,800 spec Trouble-free in use STF VERDIC LOWS No busy recognition That speaker! In short... Low-cost and high-speed now there's no excuse for VERDICT using

the test run, and had no problems ally.

www.strormat.

old 2,400

modems.

Grafix the Easy Way

Can't draw for toffee? You need help, a friendly tutor to hold your hand through those first difficult strokes. Look no further.

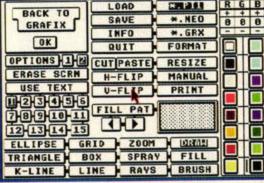
he ability to draw is not necessarily a god-given talent; like anything else, drawing can be learnt. If you're not brave enough to join an art class, why not practise at home? Grafix the Easy Way provides a series of tutorials designed to get the novice artist off the ground.

Grafix teaches a cartoon style of drawing that's more Tex Avery than Michelangelo, although the basic principles of figure drawing are the same. There are over a hundred pictures complete with text, albeit terse, and an art package so you can put what you've learnt into practice.

There are fifteen tutorials, each of which is a series of static screens of pictures and text. You can also flip to a textbased manual where each



Some tutorial screens have a zoom box that enables you to get a closer look.



The art package's main screen - you get the standard GEM-based drawing tools, but there are no frills.

screen is explained in more detail. The text is on the light side and adds little - the visual examples are much better.

The drawings themselves are the best bit - the artists who put them together obviously know their onions. For the figure drawing, each subject is broken down into a series of simple shapes. A face, for example, starts as a circle and half an ellipse.

You are also taken through the fundamentals of perspective, colour and dithering, and the animation sections run through the tricky business of

...a cartoon style of

E (0

Tex Avery than

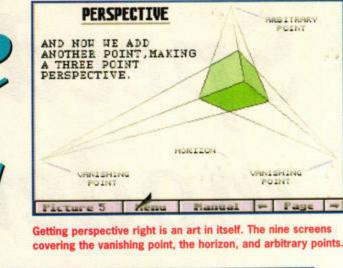
Michelangelo...

getting a convincing walk together. The cartoon approach is refreshing, and much less intimidating

than life drawing. The amount of information isn't exactly overwhelming but there is enough to get you going.

The art package is very basic. You flip between a screen of tools - boxes, lines, a spray can, brush and so on and your work screen. You can cut and paste sections, use text and incorporate the

standard set of GEM fills. The zoom box is one of the better bits: you get the zoomed view and the full-size view side by side, and it even has an undo, something lacking from the rest of the program.



ANIMALS (FRONT VIEW DOG) HERE ARE SOME BASIC BUILDING BLOCKS FOR THE FRONT VIEW OF A DOG. Manual Menu Picture

Man's best friend - just look at that smile. The Grafix tutorial screens show you how to build up cartoon-style figures from simple shapes.

The eraser is also missing you have to use a brush set to the background colour.

You can open up to nine screens at once, and use NEO and PI1 formats as well as the program's own GFX. Grafix also has its own file selector, which unfortunately can only

address your floppy drives. Although it is drawing that's more easy to understand and use, the art package lacks style - we don't recommend it unless

you have nothing better. The tutorial and the art

package are completely separate. Once you have explored the tutorials, you are dumped into the art package with a bare screen. There are no templates to get you going, and you can't even load the tutorial pictures to play with.

The information in the tutorial section is solid enough, but it could do with more depth, and it doesn't explain how you get the effects in the art package - you are left to make that transition yourself.

> There have been lots of art tutorials for your ST, but Grafix the Easy Way is

original, in so far as it comes complete with its own art package and concentrates on cartoon-style drawing. Other than that there is little special about it. The information is basic and there is no interaction - one area where your ST can score over any book. stf CHRIS LLOYD

Product: Grafix the Easy Way Price: £19.95 (inc P&P) Contact: Top Byte Software Tel: 01622 763056 Min system: Any ST with 512K (1MByte for art package). Falcon version available.

Grafix the Easy Way ERDIC HIGHS

Good quality pictures Covers basic principles of figure drawing well

LOWS

S

VERDIC

No integration between tutorial and art package Art package very crude

n snort...

STF A basic cartoon-style art tutorial, with no interaction, and a ERDIC poor paint package.

ST FORMAT AUGUST ISSUE 73

Atari A to Z

Everything you need to know about Ataris, in one handy book.

he computer scene is riddled with jargon, and its many technical terms, acronyms and cyberisms make life difficult for new users – and more experienced ones. Thankfully, long-time Atari enthusiast and programmer Mark Baines has done something about it. The end result of several years of work is *The Atari A to Z*, a dictionary of modern computer terms for the Atari enthusiast.

Presented as a 337-page book in ring-binder format, *The A to Z* is as comprehensive a collection of jargon busters as you'll ever see. As you might have guessed, it's arranged alphabetically rather than by subject, and it covers everything from the Abaq Transputer workstation through to Zoom boxes.

The page design is clear and easy to follow, and relevant information is cross-referenced, so you can skip about looking up related topics. The binder format makes it easy to leave *The A to Z* open on your desk, without the spine-cracking problems associated with regular books.

As well as explaining vast quantities of technobabble, the author provides an entry for each machine in the Atari family, covering everything from the model's history to its full specification. The book is also an excellent source of comms info.


Also included are excellent appendices, featuring a lengthy list of contact

addresses

related to the Atari scene, a list of Atari-related books – both in and out of print, with ISBN numbers to help you track them down – a helpful list of common file extensions, and a complete list of pinout specifications for every port on every machine.

This section is well researched, and corrects information which has been wrongly presented in other sources, such as the Falcon's LAN connector. The list of file extenders could be misleading though – for example the MOD extender is listed as being *Modula-2* program code, when it's much more often used for soundtracker modules. A minor niggle though, since nobody could hope to cover all possible extensions.

Most reference books are dry as dust, but not this one. The author has demonstrated his sense of humour online for



The Atazi A to Z's ringbinder format makes it easy to leave open on your desk for quick reference.

years now, and it comes across in the pages, as does his genuine enthusiasm.

The Atari A to Z is a bottomless source of information which certainly comes into its own for budding journalists, writers, programmers and comms users. We found it so useful we've bought a copy for the office. *stf*

FRANK CHARLTON

Vector Graphics XChange in action. There's only one screen,

EST Chb

and not much to see.

Product: The Atari A to Z Price: £12.50 Contact: Linnhe Computing Tel: 01862 871624 STF RATING: 91%

Convert the graphics

DIME.WHF

Converted 8 out of 3

Vector Graphics

XChange

Convert vector graphics with VGX – it's not very pretty, but it works.

onvertors for bitmap image formats like GIF and IMG have flourished on the ST, but vector graphics utilities have been sadly neglected. As a result, the many megabytes of vector-based clip-art available for the Mac and PC have

been a largely untapped source of quality scalable images – until now.

Vector Graphics XChange, from Eines Computing in Norway (distributed in the UK by the FaST Club), is here to open up that wealth of images. Put simply, it's a con-

ALIEN FILE FORMATS

VGX can also handle alien files from other machines, including:

Adobe Illustrator (EPS or AI): A Mac/PC format. EPS files may contain bitmaps and text, which VGX ignores during conversion. Aldus Freehand (EPS): Almost identical to Adobe Mac/PC files. Calamus Vector Graphic (CVG): Supported by ST software like DA's Vector, Arabesque and of course Calamus, this has become the ST's most popular standard. Outline Art (OL): VGX supports files from both versions. Windows MetaFile (WMF): Another PC standard. WordPerfect Graphic (WPG): A PC format which can hold either a

format which can hold either a bitmapped or vector image – VGX will reject the bitmaps. version tool for vector graphics files. Er, that's it – there isn't even a viewer.

DESTINAT

O COMM

() c

If your DTP package supports vector-based images, chances are you'll have built up a library of clip-art. However, there's a wealth of vector clip-art on other platforms, and this is what makes VGX so handy. For example, we found 200MByte of colour clip-art (*Windows* MetaFile format) on a PC CD-ROM from a magazine. VGX converted every single file to Calamus format without complaint.

Many Mac and PC formats can handle colour vector images, as can ST packages like *Outline Art* and *DA's Vector*, but unfortunately VGX converts colours to greyscale, and saves the image in CVG and *OL* 1.0 formats. It can read colour *OL* 3.0 files and save them as *Adobe Illustrator* files for use on a Mac or PC, but there's no support for saving ST colour files – a sad omission. There's no support for GEM metafiles either, so *Papyrus* users are out of luck

These failings aside, VGX has no real competition and fills its niche very well. Worth it if you're into DTP. stf FRANK CHARLTON

Product: Vector Graphics XChange 1.0 Price: £14.99 Contact: FaST Club Tel: 0115 9455250 Min system: Any ST/STE/TT or Falcon, 512K

STF RATING: 76%

www.stformat.com

Steel Talon

Jets, pah. Give me a rotary-wing death machine any day, says Flight Lieutenant Charlton (retired).

Remember the truckload of wonderful games that was promised for the Falcon? The games were all finished, but most have spent the last few years languishing in Development Hell. Step forward 16/32 Systems, bearing these hallowed bits of code. *LlamaZap* and *Pinball Dreams* we liked, but what of *Steel Talons*, the Falcon-only 3D helicopter shoot-'em-up?

The original Tengen coinop was a fast, colourful blast that involved flying a military chopper across a vector graphics world. The Falcon version of *Steel Talons* is as close as the '030 can get to matching the custom hardware in the arcade machine, and it's still fast, colourful and fun.

Joyful padding

Like LlamaZap, Steel Talons uses the Jaguar PowerPad controller exclusively. The D-pad controls movement and speed, with up and down han-

dling the chopper's acceleration. A gadget on the instrument panel shows your rela-

tive speed, and although the chopper is fiddly to fly at first, you'll soon be hovering expertly and dodging about with the best of them. Two of the 12 buttons on

the pad control your altitude.



The Mission selection screen offers a choice of excursions. Gentlemen, to your whirlybirds!



Coo, it's gone all foggy - we must be flying over England.

This takes some practice – it's all too easy to hit the wrong one in the heat of battle and drop yourself on to a mountain. The manual mentions holding [B] and pressing the pad down instead, but this is even more confusing.

Your bird can fire at the enemy with a cannon and missiles, using the [B] and [C] buttons.

Cannon shells seem to go on forever, but you might run out

of missiles. *Steel Talons* is divided up into missions, each with a spe-

> cific objective. Each has its own weather conditions, from standard daytime jaunts to night

It gives a good


sensation of speed

- we kept ducking

as planes went over

flights where you can't see much but the tracer fire streaking toward you. The first mission is a training flight – you have to follow squad leader through a series of loops – and then the real combat starts.

The beef we had with most of the missions was the time and fuel limits. Each mission has to be completed in a given time, although you can happily go over it without knowing. Only when you've finished does the



Thoughtful of them to drop me in the Grand Canyon, eh? Just wait 'til I get back

game tell you you've failed. Failure means you don't get much bonus fuel to carry to the next mission, and failing a few times in a row usually sees your chopper hit the ground with an empty tank. The only mission we managed to finish within the time limit was the training sortie. Combat is over

simplified, but fun. When

you're in range, either hold the cannon button, or pop off a missile when the sight shows you have a lock. Repeated cannon fire

takes care of anything, but jets require some careful stalking and a missile up the tailpipe. It's fun lurking in a valley, waiting patiently for that pesky chopper to dawdle around into your sights...

And out to the left

The graphics are impressive the polygon landscape seems to take advantage of the Falcon's expanded palette, and the scenery belts about with alarming speed. Your default view is from behind the chopper, but pressing the [Option] button zooms into the cockpit for added realism. Flying at full whack and dodging between mountains in this mode is great fun, and gives a good sensation of speed - we kept ducking as enemy planes went over.

Sound varies from excellent to awful. The sampled speech is used to good effect, and the rousing military tune at the mission select screen gets you in that gung-ho mood. Where they got that



The Training Mission is simple enough, and a chance to get to grips with the controls.

helicopter engine sound from is beyond me, though. A rattling squeak, it's as close to the real thing as I am to Brad Pitt – yep, that's saying something. It really gets on your nerves after a few missions.

Steel Talons isn't a brilliant game, but it's fast and slick enough to go back to, even for a quick blast. If you persevere with the controls, it's an enjoyable experience – not red hot, but certainly worth a bash. stf

FRANK CHARLTON

Product: Steel Talons Price: £24 Contact: 16/32 Systems Tel: 01634 710788 Min system: Falcon030, Jaguar PowerPad



Hmm, I'll be reporting that speeder to the Dangerous Drivers


Association. That'll teach him to cut me up like that.

Moon Speeder

Vast, empty and covered with flat bits - yep, the moon is a perfect place to go for a bit of a spin. Moon Speeder is the logical result.

oon Speeder is an intriguing racing game for the Falcon. Reflecting the French trend towards Falcon-only games, Moon Speeder is just one of the many Gallic games that have yet to see the light of day in the UK. The lack of a British distributer is hardly surprising when you look at that hefty price tag, but unfortunately it also means the manual hasn't been translated, although the game itself is in English.

Moon Speeder takes place over a selection of race tracks, which are subdivided into groups according to difficulty. Once you've chosen which courses you wish to tackle, you have to decide how skilled your opponents are.



Then, finally, choose one of the eight different speeders on offer. Be warned, though, getting the right balance between drivability, acceleration and top speed is essential - it's no good opting the fastest car on the track if you're continually lurching from side to side and crashing into everything.

Once you've selected your options, it's on to the race itself. After a qualifying lap to decide where you're placed on

The different tracks

and speeders keep

you coming back

for 'one more go'

the grid, you must race seven laps against your opponents. As with most driving

games, the other racers

mainly function as barriers between yourself and first place as you jostle for position on the tracks' various twists and bends. As such, they provide effective competition because the tracks are designed in such a way that if your concentration wavers for even a second

you've had it. As your speeder becomes critically damaged, it loses substance. This bizarre circumstance means that occasionally you'll be competing in an invisible speeder before you take a final knock

and explode in a spectacular ball of flame. Naturally, this defies most of the laws of physics, but it is an effective way of letting you know when to slow down.

> If you manage to survive and finish the race without being lapped, you'll be rewarded with a time, and if you

were placed fourth or higher, you qualify for the next track.

Aiding you in your quest are a number of spinning letters which pop up around the track to boost your energy and acceleration. You may even be given a laser

to attack your opponents with. You need to be careful, though, because

there are also two letters that hinder your progress, one slowing you down and another making it difficult to steer.

Moon Speeder is a superb demonstration of the Falcon's graphical capabilities. It's a roller coaster of a ride marred only by a stupidly high price and lack of variety, especially on earlier levels.

Nevertheless, the different levels, tracks and speeders keep you coming back for



'just one more go'. Another point in its favour is the link option, which enables you to connect to a friend's Falcon via a null-modem cable.

Although Moon Speeder might look like 'yet another racing game', it possesses enough novel twists to keep it fresh. A rip-roaring race you won't regret. stf

NICK PEERS

Product: Moon Speeder Price (inc shipping): approx £45 Contact: Composcan France Tel: 00 33 147 35 89 66 Min system: 4MByte Falcon, VGA or RGB monitor

Moon VERDIC Speeder

HIGHS

Slick racing action Excellent graphics and great sound


LOWS

STF VERDIC

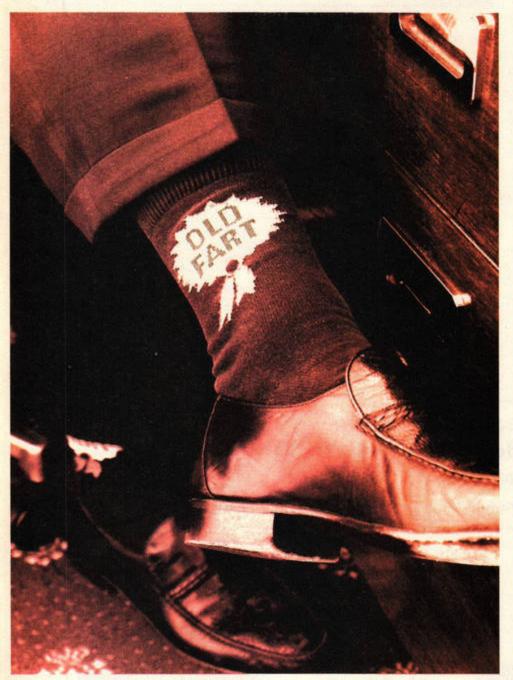
VERDIC

Check out that price Long wait between races

in short... An addictive roller coaster of a ride which shows off the Falcon's true potential.



TO FIND OUT WHICH TOP MANAGER WEARS THESE SDCI(S, READ TOTAL FOOTBALL





THE ULTIMATE FANS' MAG

Issue 1 on sale Thursday August 17th!

Catacombs of the Undead Sorcerer

Pull on your boots, strap on your sword, dig out that book of spells – it's role-playing time.

OTUS, or Catacombs of the Undead Sorcerer to give it the full title, is an overhead-view role playing game (RPG) similar in concept to the early Ultima games. The manual (the file on disk, that is) describes the standard RPG plot - penetrate the Dungeons, kill the Undead Sorcerer, return to win the hand of the King's daughter. Standard stuff, and ignoring the schoolboy attempts at smutty humour, we'll plod on.

Plod, plod, plod...

COTUS is written in STOS, and compiled for an STFM. A quick session with STOSFIX3 was enough to get it running on an STE or Falcon, though. Your character is repre-



Time for combat. Shame it's all over with a few presses of the fire button.

sented on the small map as a static sprite. Moving the joystick moves him, one square at a time. Slowly. You can see the screen updating after every move. Certain map squares have objects in them – press the fire button to use the icons at the top of the screen, and you can pick them up.

Moving into a square occupied by a monster brings up the combat screen. Here you jiggle your bigger sprite about, avoiding the monster's limited attempts to kill you,



The main screen, complete with unexciting map.

and press the fire button a few times when you're close enough. Deadly dull.

Dotted about the map you'll find establishments like the Gambling Hall, where you can try to improve your finances. As well as betting on coloured arrows racing across the screen, you can arm wrestle. Yes! A joystick waggler! Just when you thought you'd seen the last of games which require you to wrench hell out

> of your joystick, along comes *COTUS* – and, despite what the manual says, only Superman could win.

The graphics are passable, the sound is meagre and the entire affair is as much fun as watching paint dry. A

tired idea given a very tired treatment, *COTUS* might be passable as a PD game, but not at £8. Try it if you're a serious adventure-head, but don't say we didn't warn you. *stf*

FRANK CHARLTON

Product: Catacombs of the Undead Sorcerer Price: £7.99 Contact: Merlin Tel: 01452 770133 Min System: STFM 512k. STE and Falcon needs STOSFIX3. STF RATING: 35%



THE UPGRADE SHOP TEL 01625 503448

All prices include VAT @ 17.5% but exclude delivery. Orders can be placed by telephone quoting credit card details or by mail order. Please make cheques and postal orders payable to "THE UPGRADE SHOP" 1 year warranty on all products unless stated.

HARD DRIVES	TOS 2.06 SPECIAL	REPAIRS AND FITTINGS	
Series 100c hard drives from T.U.S Developments. Superb metal case (vertical or horizontal mounting), very quiet cooling fan, internal power supply, device selector, dual SCSI parts and interface for ST or Falcon. All systems are supplied fully set up with all cables and accessories – just plug in and go. 234Mb for ST series £239.00 80Mb for ST series £189.00 42Mb for ST series £169.00 NEW LOW PRICES	STE KIT NEW VERSION 2 Simple solderless installation with instructions and test software £47.99 STF/STFM Fitted with switcher and Tos manual £59.00 HIGH DENSITY DISK DRIVE HD Module & 2Mb Drive £58.00 HD Module £25.00 STE SPECIAL 599.00 Tos 2.06 + HD Module + Drive £99.00	 Fully trained engineers for a reliable repair. All jobs quoted for individually (no fixed prices). 48 hour turnaround on most machines. Long 4 months warranty as standard. We can fit any of the advertised products to your machine for a one off fitting charge of £15.00. This means that if you require say an upgrade and overscan fitted then the charge is only £15.00. Please ring for an appointment before bringing your machine or call if courier collection is required. Please ensure all parcels collected are adequately packaged 	
HIGH DENSITY EXTERNAL DRIVES Quality 'metal-cased' external Disk Drive with power supply. High Density drives read/write to both	FOR ST/STF/STM/STFM STE KITS Same Day Fitting £15.00 XRAM Unpopulated £22.00 520 to 1Mb £29.99 520 to 2Mb £59.99 520 to 4Mb £99.99 520 to 4Mb £99.99 520 to 2Mb £39.50 520 to 4Mb £99.99 520 to 4Mb £99.99 520 to 2Mb £39.50 Sided Drive £69.99 520 to 4Mb £78.00	FITTING SERVICE AVAILABLE ON ALL UPGRADES FOR £15.00 PARTS NEW PLUG IN POWER SUPPLY	
normal DSDD and DSHD disks with fully automatic switching.	MONITORS	Includes power socket, switch and pedestal- no soldering £32.99 INTERNAL REPLACEMENT DRIVE KIT	
High Density (2Mb) Drive with controller£79.99High Density (2Mb) Drive, no controller£59.99Double Density (1Mb)£59.99	All monitors include a Tilt and Swivel stand TUS 14" Mono monitor for ST series without sound TUS 14" Mono monitor for ST series with sound TUS 14" Colour for Falcon (0.28dp SVGA) All monitors include appropriate connecting leads	1 or 2Mb Drive supplied£39.99KEYBOARD£49.99MOTHERBOARDS (Call for availability)290 DPI replacement mouse£9.99	

Courier pickup for Upgrades and Repairs £7 Monday-Friday 9am-5pm. Technical support: Tuesday, Wednesday, Thursday 6.30pm-8pm Same day service available for upgrades and most repairs. Please ring before you bring.



The Upgrade Shop 37 Crossall Street, Macclesfield, Cheshire SK11 6QF



HARD DRIVES: THE SPACE & TIME SOLUTION

Andy Curtis explains how a shiny new hard drive can solve all your storage problems – and save you time.

elieve it or not, there was a time when hard drives were only talked of in hushed, reverant tones by eager ST enthusiasts. To those people – who, after years of struggling with sluggish, limited-capacity cassette loading systems, had only just begun to discover the wonders of floppy drives – hard drives systems were almost the stuff of fantasy: the ultimate space and time

solution, indeed.

Time went on, though, and adverts for hard drive systems started to appear in ST magazines, but the prices were prohibitive because drives had to be specifically made for use on the ST – drives made for other platforms were simply not compatible with the ST's hard drive port. The 'slab' design was the most popular of this period, with hard drives doubling up as monitor stands. Since then, the increasing popularity of hard drives has meant that a lot of money has been spent on development, with companies such as GeSoft and ICD leading the way. This, in turn, has driven the price down to a level where almost everyone can seriously consider owning a hard drive.

In 1990, for instance, a 42MByte drive would have cost you around £500, but today a similar capacity only costs around £170. Even a 500MByte unit ready to plug into your ST only costs around £350.

All of this means that the dream of yesteryear is now the practical purchase of today. A hard drive is a luxury you can afford and, in many cases, a tool that you can barely do without. And trust us, once you have a hard drive, you will never want to go back to the limitations of a floppy-only system.

Hard drive heaven

You really fancy a hard drive, but your bank manager wants to know why. Here's what to say...

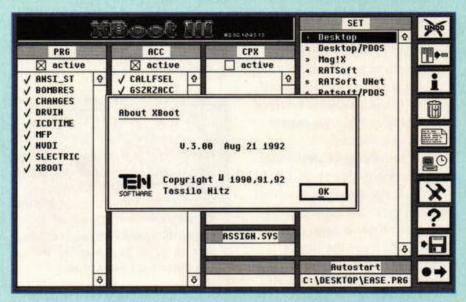
ard drives may be better value now than ever before, but why should you buy one? The answer is that even a small, inexpensive hard drive can dramatically change the way you work with your ST.

If you only use your ST for game playing, a hard drive will make little difference. Some of the more enlightened game creators make their games hard drive-installable, which makes playing them a real joy because you don't have to wait while the floppy



Most ST software will work on a floppy-only system, but if you have a hard drive you will be able to install full - rather than cut-down versions. With DTP programs, for example, a hard drive enables you to install as many fonts as you want, rather than just what will fit on to a floppy disk.

There are a few programs which just will not run from



Boot managers, such as Xboot 3 (above), make it possible to boot your hard drive with different combinations of Auto folder programs and accessories.

drive chunters away between levels. While this is a bonus, it is probably not reason enough to part with £200.

Having said that, these days very few people use their STs purely for playing games. There are thousands of other programs available for your ST - something for everyone, in fact. As far as serious applications go, whatever the task, your ST will do it faster and better with a hard drive.

Hard driven

The two chief advantages of a hard drive are increased speed



and greater storage capacity. Your software will launch more quickly,

floppy no matter what you do. These include BBS software and some high-end graphics packages. However, the vast majority of software will run on a floppy-only system, but runs far better on a machine with a hard drive. For example, it's all very well being able to create a 3MByte sample in Mastersound, but where do you save it to? Naturally, a hard drive is the answer.

If you would like to work with a replacement desktop such as Ease (STF 69, 97%), a hard drive is a necessity. It's really not worth using Ease to run a program if you have to wait a minute for Ease itself to load first. A hard drive enables you to run a large number of Auto folder pro-

Ease File Win	dou Contents Options Programs	1
	* * * * *	ĨŸ
Internal Han	CONTRE Hard Drive Hart Drive Hard Drive PRINTER	Terainatori
	A A	
External	d Drave Bland Draves Private	
External Library		and an other states of the sta
	0 D:\SYSF*.* 8	
001/01114	□ 413,9 KB in 15 objects, 28,7 □ □ □ □ ♀	
	TRESXXXX 5,4 KB 10.11.1994	ECOPY APRO
	RD_3 DSC 5,2 KB 29.04.1995	
Ratsoft	PIC_00 PI3 31,2 KB 13.04.1995	115
	6SZRZSH2 RAT 19,7 KB 22.04.1995	TOP ENGLISH
-	GSZRZSHL RAT 21,3 KB 22.84.1995	
	DADMRCH2 SNG 30,3 KB 03.04.1995 Filetool TXT 6,5 KB 10.12.1991	
SVSF	FILETOOL TXT 6,5 KB 10.12.1994 JOKRTHON TXT 2,6 KB 03.03.1995	
	MODEMS TXT 3,2 KB 07.04.1995	
TEXT	PROJECT TXT 4,1 KB 15.01.1995	
	RULES TXT \$1,5 KB 86.11.1994	
1999	SERIALUP TXT 1,8 KB 19.89.1994	The second se
	TOPDLINF TXT 4,6 KB 13.11.1994 6	Accelonitors
	0 0 K	

Replacement desktops like Ease make file management effortless. You do, however, need plenty of RAM and that all-important hard drive.

grams and a replacement desktop system quickly and easily at boot-up (you should use a boot manager, such as Boot Manager 1.3 from Cover Disk 72, to choose which Auto folder programs and accessories are loaded, because some will clash).

Memory

If you're going to run extra programs at use more of your ST's memory. The upshot of this is that you will

find yourself needing at least 2MByte, and preferably 4MByte, of RAM. This also makes more memory available for the programs you run,

that more modules can be loaded simultaneously in Calamus SL. If you have a 512K

meaning, for example,

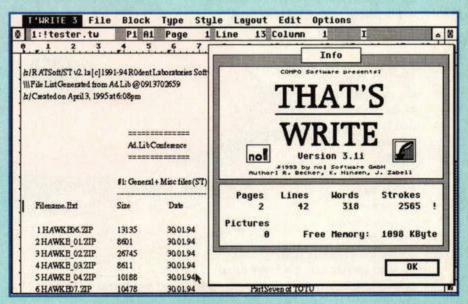
Whatever the task, boot-up, you'll your ST will do it faster and better with a hard drive

want to go back to floppies. It is a credit to ST software developers that so much software

experienced

does run on floppy-only systems, but hard driving is a whole new ball game.

So, where do you start? What should you know? Which drive should you buy, and what software? Just turn the page ...



It is possible to run powerful packages like That's Write 3 on floppy-only systems, but the limitations on the installation and the waiting time for disk loading are discouraging.

the lightningfast responses, you will not

machine, a hard drive will be

memory upgrades are relatively cheap, it is worth topping

your machine up to 4MByte before you buy a hard drive.

It's hard to describe the plea-

sures of working with a hard

Feel good factor

drive, but once you have

barely usable. Given that

Inside the box

Take a look inside a hard drive and find out what all the components do. Don't try this at home, though.

oday's external SCSI hard drives are nearly all shoe boxsized devices that look deceptively similar to sandwich toasters. Of course, if you were foolish enough to feed your hard drive with half a pound of cheddar and loaf of bread, you'd soon realise your mistake. The internal components are really quite different.

A hard drive, in essence, is a spinning magnetic disk that's read by a head tracking over its surface. If you're thinking that this description would do just as well for a floppy drive, you're right. The principle is exactly the same. However, there are several factors that enable hard drives to store substantially more data and retrieve it at a faster rate than any floppy drive.

Hard and fast

First, there's the multi-oxide coating used on a hard disk platter. This is of a much higher density than the coating used on floppy disks, so it can hold a far greater number of tracks per inch – on our test unit (a 42MByte Quantum

ONCE MORE IN ENGLISH

If you think that all this seems far too complex and involved to take on board, just bear the following in mind. There are three main components that go into making up an ST's hard drive. The mechanism is the actual hard drive itself. It holds the disk on which your data is stored. The second part is the case, which holds the mechanism and the power supply. The final part is the SCSI interface which links your ST to the hard drive. The interface looks like an oversized plug, and simply fits into the back of the drive case. Most suppliers will sell you a fully assembled package including all three elements – all you have to do is plug it in and use it.

Due to the low cost of assembled packages, it's no longer cost effective to buy the component parts and build up your own drive. It's far better to buy a complete item that's guaranteed to work with your ST.

SIZE MATTERS

Tracks per inch

Sectors per track

Revolutions per minute

Time to return to same point

Data transferred per second

To see exactly how floppy drives and hard drives (in this case, one housing a Quantum 42MByte hard drive mechanism) compare, check out this table:

mechanism) it was almost 19 times as many. It also increases the possible number of sectors per track – from nine to 54 in our tests.

The second point worth considering is the spin speed. Hard drives spin considerably faster than your average floppy mechanism – the ratio for out test unit was 12:1 – so more of the data is accessible more of the time. This reduces the time taken to return to the same point of the drive's spin cycle, meaning the next piece of data in a sequence can be read more quickly.

Third, unlike floppy drives, hard drives use a number of platters (or disks) which are stacked above each other. Both sides of the platter are used, so there's a read/write head associated with each side of every platter. This system means your hard drive is well placed to retrieve data very quickly, no matter where it is located.

A fourth significant difference between floppy and hard drives is the speed of the head assembly. In a floppy drive a stepper motor is used to move the head across the floppy disk. This method is reliable, but not very fast. In modern hard drives, however, a voicecoil is used instead.

Floppy

drive

96

300

30K

200ms

9

Hard

drive

1,800

3,600

16ms

2,000K

54

Voice-coils are normally used to drive loudspeakers – they translate voltage into sound. In the case of a hard drive, the voice coil translates voltage into movement. Because they were designed to respond at the speed of sound, voice-coils are considerably faster than conventional stepper motors.

All these factors combine to give the super-fast data transfer rates that we have come to expect from hard drives. In fact, normally the only speed limitation you'll come across is the speed of your ST's processor.

FALCONS

Falcon owners can use exactly the same type of hard drive package shown here, but you will need a SCSI2 to SCSI lead instead of the ST hard drive interface lead. If you're thinking of buying a drive, be sure to tell your supplier that you require a Falcon lead.

HOW YOUR HARD DRIVE WORKS

The hard drive platter. These used to be made of aluminium but nowadays the platters are made out of glass coated with a high-quality metal oxide. Commonly, there are two or more platters stacked in a hard drive mechanism.

2 This swinging of the drive heads mounted at its end. These heads sit a fraction of an inch above the platter's surface. The underside of each platter has a similar head poised just below it. These heads, positioned very near the platter's surface, all work in tandem to provide super-fast access times. 3 The chassis for the hard drive mechanism itself has to be rock solid. Any instability would lead to massive errors with your precious data. The spin speed of older hard drives is around 3,000rpm, while newer ones can spin as fast as 6,000rpm. The rigidity of the construction has to be correspondingly high in order to withstand the ultration


withstand the vibration caused by a disk spinning at these kinds of speeds.

4 The tiny electrical impulses from the head pass through this point and into the main circuitry of the hard drive. Remember that there are multiple heads, and that all the data from each head has to be collated and interpreted by the hard drive's logic circuits.


PUTTING IT ALL TOGETHER

We know you're curious, so we thought we'd show you how a modern hard drive is put together. We must stress though, we do not recommend you build your


own unit - it costs more than a ready assembled drive and it's hard to predict whether the SCSI devices are compatible.




Here are the basic components of a working hard drive: the drive mechanism 1 itself (left), a SCSI controller to link your ST to the drive (lower left), and a case (right) fitted with a power supply unit.




2 The case contains an empty bay for a hard drive, CD-ROM or tape streamer. The holes enable you to fit different brands of mechanism. Note that the 50-way SCSI cable has been 'shredded' to enable easy positioning.




3 The Link 2 is one of several devices available to form a link between your ST and the hard drive. It converts the hard disk controller messages from your ST so that they correctly operate a SCSI drive.



4 It's easy to miss this little bank of pins on the end. They are used to assign a SCSI device number to your drive. On this drive, jumper wires attach to the pins so that you can select the device number from a panel on the rear of the drive.




At the bottom left of this picture you can see the bank of SCSI pins. This is 5 At the bottom left of this picture you can see the count of the right of the pins is where the internal 50-way SCSI connector is attached. To the right of the pins is the power input socket.




This is the underside of a SCSI drive mechanism. When you consider the 6 This is the underside of a SCSI unvertice and retrieve data, it's easy to understand why the mechanism looks so complex.


PUTTING IT ALL TOGETHER




This hard drive is broken, so we pulled the lid off to give you a look. This action renders the drive completely useless, because they need to be sealed to create a completely dust-free environment.



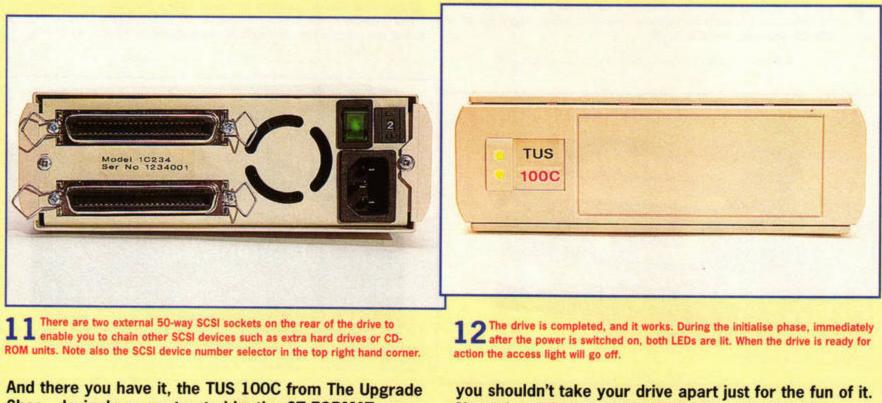
8 Here all the cables have been attached to the hard drive in readiness for mounting it in the chassis. This has to be done first, because there's no room to work in the tiny drive bay.



9 The drive is attached by means of four screws to the chassis. The power supply board runs alongside the drive. These are commonly rated at 40W, but most drives use little more than 8W.



10 The final job is to slide the chassis into the external case, making sure not to trap or tension any of the wires. Two screws on the rear panel hold the case in place. We're almost ready to try the drive out.



Shop – lovingly reconstructed by the ST FORMAT spanner brigade. We must emphasise again though, that

you shouldn't take your drive apart just for the fun of it. Not only might you seriously damage it, but you'll invalidate the manufacturer's warranty as well.

Six of the best

You've got lots of lovely cash to spend, but you don't know which drive to buy. Here are six of the best, plus a selection of software.

hoosing a hard drive is never easy. There is a tremendous range of drives available, of different designs and storage capacities, and with different price tags.

A lot depends on how much storage space you actually need. If you only really use one main application, such as a sequencer or word processor, you can probably get by quite comfortably with a 40MByte drive. If, however, you like to work with a variety of applications and utilities, you may well need an 80MByte or 120MByte drive.

Even larger drives can be useful if you need to store a lot of images or MOD files. Upping the capacity adds relatively little to the price, so it can be worth paying out a little more for a 350MByte or 500MByte drive. You never know when you might need the extra space.

We have included a range of prices for each manufacturer so that you can see which drive represents the best value for you. All the prices given are for ST owners - if you have a Falcon, you may pay slightly less. It's best to contact the supplier and ask. When you purchase a

hard drive, you will also get some software to enable you to format and partition it. Partitioning creates several 'virtual' drives on your ST's Desktop. This helps you keep your data organised but, if you want, you can just create one huge partition.

While the supplied software will definitely get your drive working, there are other options available which may do a more efficient job. You'll find some of the alternatives on these three pages, as well as some back-up and hard drive maintenance software.

MiniS	
System Solutions	
± 01753 832212	
120MByte	£249
270MByte	£279
730MByte	£399

The MiniS drive is compact and neat. It is easily the smallest drive we tested, and there is room for just one hard drive mechanism in the case. It sits happily next to your computer on its end, rather than flat.

The drive comes with the ICD Link 2 to connect it with your ST, and it uses a Quantum mechanism. A second SCSI socket is provided

AHDI

AHDI is the official Atari software offering, and has the advantage of working with most, if not all, hard drive SCSI interfaces.

AHDI is pretty straightforward to use and does an effective job of formatting, partitioning and auto-booting a drive. However, it is very slow. Replacing the AHDI boot system with any of the alternatives on these pages will speed things up noticeably. However, if you need

compatibility, or do not have any other software, AHDI is freely

on the back for chaining purposes. The drives are supplied with the SCSI translator and HD Driver partitioning software. MiniS drives are tested before they are delivered to you, and each one comes with a two-year warranty.

The MiniS is very easy to use. The fan is as quiet as any we tested, and drive access is barely noticeable. It's easy to forget that the drive is there at




HD DRIVER

HD Driver is a little different from other hard drive utilities in that it doesn't have an option to format your drive. You are expected to use one of the other packages (even AHDI) to format the drive, then use HD Driver to partition the drive and install the auto-boot system.

The MiniS and MaxiS drives from System Solutions come with HD Driver. They are

ready formatted, so all you have to do is partition them to your specifications.

Aside from not formatting your drive, **HD Driver provides** everything you need in a suite of programs. It enables you to use IDE



all. Even when it was left on for long periods, the case did not get too warm. Overall, it is a small and efficient drive which performed very well. **STF RATING 88%**

MaxiS System Solutions ± 01753 832212 £269 120MByte £309 270MByte £369 540MByte 270MByte SyQuest £549

270MByte SyQuest and 270MByte hard drive £709

The MaxiS is the big brother of the MiniS. Its case has been designed to enable two mechanisms to be fitted, instead of just one. This means that two hard drive mechanisms can be



drives, and has a number of specialist format options. It also speeds things up. We booted the same drive with the ICD software and HD Driver, and HD Driver was significantly faster. This is a very good program and comes highly recommended. Get it from System Solutions

(# 01753 832212) for £19.98. STF RATING: 90%

	ADDELINER, D.S. A.F. Landstype of	1.000
	ACA 1988 No 1888 Recent	
	Prierity: IN SC	ST Fese scs
	Sector size: 112	2848 4895 8192 18
201201	Write protection: (BE	
301 301		
• • • • • •	Befault bost drive: C	SCSI werling
501 501	Buffers for FRI: 32_	Install MFRB
	Buffers for data: 32_	Start efter reset
701701	.Buffers for falders: 508	Unlack after rese
100 0 TH 1	Befault partitions: 5	THE LITTLE BORD / BELL
Lance Lance	a contraction and the second second	10.044 - 290.2

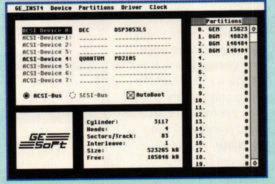
GESOFT

The GeSoft hard drive software is included with hard drives from The Upgrade Shop. It is easy to see that it originated in Germany, but all the important

stuff is in English.

This is an easy to use program and it works with ICD as well as **Toplink SCSI interfaces.** The uncluttered screen layout, coupled with plenty of advanced format options for the expert, makes it an excellent package. The

GeSoft software costs £14.95 and is available from The Upgrade Shop (# 01625 503448). STF RATING: 81%



FEATURE HARD DRIVES



installed or, more importantly, a SyQuest removable media hard drive can be used alongside a standard hard drive.

SyQuest cartridges are, essentially, removable hard drive platters. They come in a number of sizes and enable you to add storage capacity without shelling out for a bigger hard drive. As long as you don't need instant access to everything, this is an ideal system. Again, the drives are supplied with the SCSI translator and HD Driver partitioning software

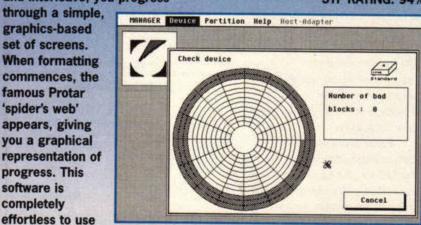
The MaxiS system enables you to pass data from hard disk to SyQuest and back with ease. The access times on the SyQuest drive are a fraction slower than a conventional hard drive, and it is a little noisier, but the hard drive and SyQuest combination works well. If you can afford it, it is also a great way to keep your data backed up.

STF RATING: 91%

PROTAR

Unfortunately, the Protar software only works with the Protar SCSI interface. It is, however, a beautiful environment to work in. Instead of a screen full of techno-garble about cylinders and interleave, you progress

graphics-based set of screens. When formatting commences, the famous Protar 'spider's web' appears, giving you a graphical representation of progress. This software is completely effortless to use




GASTEINER Gasteiner

= 0181 34	56000
120MByte	£189
270MByte	£239
540MByte	£299
730MByte	£329
1GByte	£439
2GByte	£729
4GByte	£799

Gasteiner does an excellent selection of hard drives, in a range of storage capacities, and at prices to suit most people. These are the only drives we

tested with a power switch on the front of the drive. That may not sound important, but it's really handy. It avoids all that delving behind the computer, hoping you've located the switch, not the remains of last week's pizza.

The drives are available in sizes up to a massive 4GByte, which is far bigger than most people will ever need. This sort of size is worth considering, however, if you are interested in direct-to-disk recording on a Falcon (a 4GByte drive would give you one hour 36 minutes of eight-



and it is a matter of considerable regret that it cannot be used with other SCSI interfaces. This is a product which would sell very well to those needing a simple start to hard driving. STF RATING: 94%

ICD

ICD has been in the SCSI interface and hard drive formatting business for a long time, and Its formatting and partitioning software is the well-established industry standard. The full ICD

package is a large suite of programs which cover all aspects of hard drive maintenance, plus formatting, partitioning and autobooting. The Squirrel drives come with a version of the ICD utilities designed to work specifically with

track recording with Cubase Audio 16).

The drive was wellconstructed and performance for copying and writing data was as good as any of the drives we tested. The supplied formatting and partitioning software was not the easiest package to use, but it did the job and, once it was installed, worked very well. These drives are certainly very good value for money.

STF RATING: 89%

PROTAR

I INVIAIN	
Analogic Comp	iters
= 0181 546957	/5
420MByte	£299.95
540MByte	£319.95
850MByte	£399.95
1GByte	£499.95
(lower capacity	drives are
available - call	

The Protar drives are different from all the others covered here because they are in the 'slab' format, rather than the 'sandwich toaster' format.

Big enough to stand your monitor on, these drives have

SD MANAGE

SD Manage comes with the Gasteiner drives. This software does a very good job when installed, giving respectable speed and reliable auto-booting. Having said that, it is an awful

program to use. Many of the dialog boxes are jam-full of German text, and at times we were just guessing which option was correct. To compound matters, the manual refers to an older version of the software, which is different from the current version. If you

13	TART & D	D SECTOR			SAVE VIEW	CLEAR DEFAULT
80.	Start	End	Size	1.0	Contraction of the second	THU SPLIT
	mann	183595		-	Quentuni	OLB
ς.	183594	367186	\$4.86	-	Quantum?	10000000
ς.	367187	488572	21.19	65.00	Private J	
4						Faits and
2				-		THE NEW SECTORS
ε.						
2				-		8.60
						E AND AND ANY
				-		RECALCULATE
			111			Concession in the local division of the loca
	-	00000		100		PRINT
12				_		S CRACEL OVIT

the Link 2. If you would like to work with the ICD software on other SCSI interfaces you will need ICD Pro Utilities (£39.95) from System Solutions (= 0181 693 1919).

STF RATING: 89%



back. Protar drives are still a superb solution for ST owners.

solid metal cases and are built to cope with life in the most demanding environment. They have a fully internal SCSI interface board, so all that is needed to connect them with your ST is the supplied cable. The drive we tested was whisper quiet, certainly the quietest of all those we tested. The fan is carefully tucked away underneath the drive, so be sure to stand it on a surface where that fan can do its work. If you remove the feet to make it stack better the drive will overheat. This isn't a criticism, just something to be aware of.

The Protar drives really do have a feeling of quality and dependability about them.

use this software, be very, very careful. It's easy to make a mistake, especially if your German isn't too good. STF RATING: 48%

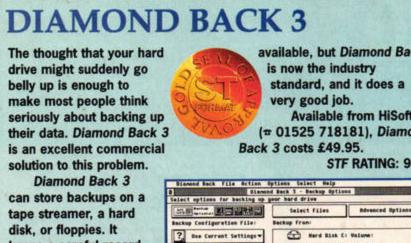


around with your drive at a

should back up your data

fundamental level, you

before using it.



keeps a careful record of what you have backed up, so that even a single file from a large backup can be retrieved easily. There are many hard drive backup programs

> Each one comes supplied with a spare bay for a second mechanism, spare power tap and a SCSI plug. The formatting and partitioning software is a joy to use, being both straightforward and graphical. These drives come highly recommended for high build quality and dependable performance. STF RATING: 88%

SOUIRREL

HiSoft Systems	
= 01525 718181	
365MByte	£318
540MByte	£338
730MByte	£378
1GByte	£538
(take off £69 if yo	ou already
have ICD Link 2 a	nd the ICD
software)	F W

The Squirrel drives are housed in a tough plastic case which

ELF BACKUP

If you don't want to pay out for a commercial backup package, you might consider Elf Backup, which seems to be the best of the shareware offerings. The author asks for a measly \$10 in return for what is quite a competent package. It has few of the features of Diamond Back, but it does back up hard drive partitions and files to floppy disks effectively. Elf Backup is available from Ad.Lib PD (= 0191 3702496) for £1 plus an SAE.

STF RATING: 78%



available, but Diamond Back Available from HiSoft (= 01525 718181), Diamond STF RATING: 91%

ckup Ta:	•
	_
Bard Blak 6: Balamet	õ
Rard Bisk F: Belune:	
Burd Dink Er Bolumer	
Herd Disk D: Volume:	
Hard Blak C: Valumer	2
	Berd Dink D: Halumet



is lined internally with metal to form an electronic shield (this also applies to the Gasteiner and System Solutions drives). Firmly in the 'sandwich toaster' domain, this drive is light, fast and very easy to use. It comes with the ICD Link 2 SCSI interface and the excellent ICD software, so you can easily customise its partition layout.

The Squirrel, along with the System Solutions drive, was the fastest drive we tested. It is meaningless to quote access times - we simply used a large boot set-up and a stop watch. These drives had about a two second advantage over the rest when running the same boot setup. Build quality is as good as any of the plasticcased drives, and it quietly minds its own business while you carry on computing.

STF RATING: 92%

£169

£189

£239

£324

THE UPGRADE SHOP

The Upgrade Shop **m** 01625 503448 42MByte 80MByte 234MByte 500MByte

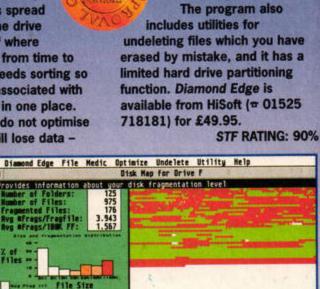
The Upgrade Shop drives combine the build quality of the Protar drives

DIAMOND EDGE

Diamond Edge is principally a hard disk defragmenter. As you read from and

write to your hard drive, the data becomes spread about the disk. The drive keeps a record of where everything is, but from time to time everything needs sorting so that all the data associated with each file ends up in one place. Eventually, if you do not optimise your drive, you will lose data -

maybe even a whole partition. Using Diamond **Edge every** couple of weeks will help you avoid problems. If you don't trust any program that messes



with the 'sandwich toaster' design. They have all the usual features for this type of drive, including a SCSI ID switch and SCSI through port. Because of the build quality of the case, the drive is very quiet and emanates a Protarlike sense of security.


î 🗖

The formatting and partitioning software from GeSoft is very straightforward and functional. The GeSoft Toplink SCSI interface is supplied, and worked just as well as the ICD Link 2. Once again, this is a drive that eases itself into the background so you would hardly know that it is there, apart from the occasional faint clicking of hard drive access. The TUS100c is a costeffective, well-built solution for ST hard driving. Highly recommended.

STF RATING: 91%

1

1




The TUS100c combines superb build quality with dependable and quiet components.

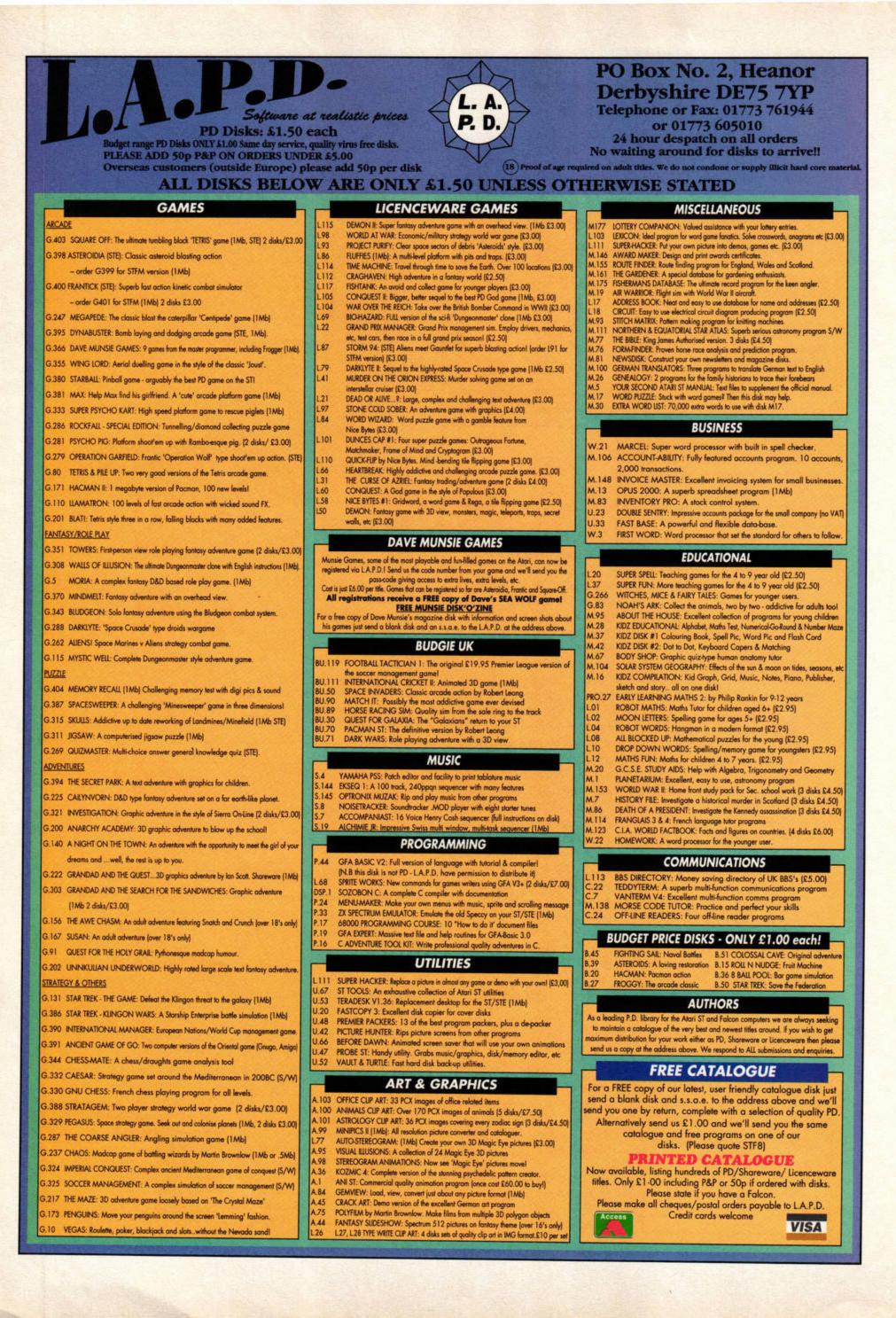
DATALITE

Datalite attempts to expand your hard drive using real-time data compression and expansion. The idea is very clever, and Datalite partitions can contain up to twice as much data as standard ones, but the system is way too slow to be practical. Access times from Datalite partitions may fool you into thinking you're working from floppy disk - an ST running at 8MHz does not have the processing power to perform real-time data compression at a reasonable speed.

Given that hard drives are now so cheap, you would be better advised to add a second hard drive or replace your current one. Real-time compression is a nice idea, but it just doesn't work well enough on an ST. DataLite 2 is available from HiSoft (# 01525 718181) tor £39.95.

STF RATING: 45%





version enables you and a

friend to go against each other

in an attempt to resolve that

age-old question of who's the

better Tetris player. Adding to

the challenge is the possibility

of hindering your opponent -

clear enough lines before one

you can transfer those tiles

(minus one), to his screen.

ary shareware restrictions - a

maximum of seven levels in

inability to play more than

one game at a time in battle

mode. These restrictions

are cleverly judged -

the game before


being pulled up

you can just get into

one player mode, and the

of his or her tiles is placed and

Square Off has the custom-



BOMBZAI

The Computer Dungeon, File number P15004 All Ataris, joystick required

This is a rather slick demo of a French *Dynablasters* clone for two or three players. The object is to get to your opponent(s) and destroy them with a well-timed bomb. Various bonuses enable

you to stretch the reach of your bombs, lay more than one at once and even blow through more than one obstacle at any one time. Others enable your player to move faster or fire laser beams instead of placing bombs. Nasty, I'm sure.

The inclusion of teleport pads and tunnels adds variety, as do the arrow squares which prevent you from moving in anything other than the direction indicated. There's more to *Bombzai* than just blowing a path through to your opponent and trapping him – a more cunning game of hide and seek prevails.

Bombzai is slickly presented and adds some novel twists to the genre. Colourful graphics and fluid animation are let down only by the beepy



sound effects. The accompanying documentation suggests the full game was released in France last November, and we think

you'll be keen to see more. It's just a pity there isn't a oneplayer option in the demo. STF RATING: 90%


SQUARE OFF The Computer Dungeon STE,TT or Falcon with 1MByte. Hard drive recommended

Square Off is the definitive Tetris clone for upper-echelon Ataris. A Dave Munsie title, it runs best on machines with 2MByte or more. The extra memory is used to store game data, which cuts down disk accessing time – useful if you don't own a hard drive.

Square Off incorporates three versions of Tetris. The first, and by far the least inspiring (because there are thousands of others out there) is the classic oneplayer version. Twist and position the tiles to fill a line and therefore score points, yawn.

The oneplayer arcade version adds

a few novel twists, including little fire bombs which can clear spaces and save you from disaster (or create more awkward holes) as the tiles pile haphazardly towards the top of the screen.



The arcade version of Square Off breathes new life into the well-used Tetris format.

PD: WHAT'S IT ALL ABOUT, THEN?

There are three terms commonly used to describe the software that's distributed by PD libraries. Here's a brief guide:

Shareware programs are a 'try before you buy' product. Some are complete and rely on your honesty in paying up to encourage future product development. Other programs are restricted in some way – registering provides a keycode to unlock the program and access all the features. Alternatively, authors may offer extra programs in return for registering, or free updates of the program you've registered, as and when they become available.

Freeware programs aren't charged for – you can use and copy them freely provided you follow the author's terms and conditions as laid down in any documentation accompanying the program (this can include having to keep all the files together, or not altering the files).

Public domain software, in its strictist sense, is identical to freeware, with the exception that

the author surrenders all claims of copyright to his software, which means you're free to do what you like with it.

If in doubt, always read the accompanying text file. If the author says you can't do such-andsuch, don't. PD Libraries should also take note of this, and ensure that any software they distribute has all its files intact, not just the program ones. It's also a good idea to contact the author to triple-check that it's okay for you to distribute the program under your banner.

ISSUE 73 AUGUST ST FORMAT

KEV'S WORLD Floppyshop, Disk FWG52c (£3.00) All STs (not TOS 2.06 or Falcon compatible), joystick required

This is the full version of a game originally released as shareware a few years ago. The plot revolves around two former friends, set against each other by the arrival of a woman (*Nick is therefore more than qualified to pass judgement – Karen*).

You are Kev, and your girlfriend Katherine has been snatched by Kolin. This means that you've got to battle your way through ten levels of platform hell to rescue



her. Along the way you'll face all manner of weird and deadly creatures. Luckily you can destroy them, but some require more blasting than others, and Having been left out in the cold and all, I should really be playing 'baddie' Kolin in Kev's World. Bitter, bitter, sad, sad.

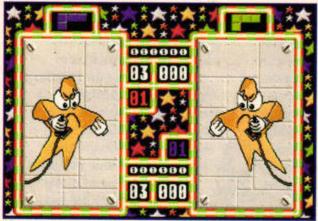
with the timer ticking away, you can't afford to hang around.

The game is very well presented – the graphics are appealing and the sound effects are effective, without ramming themselves down your throat. The major minus points are the lack of scrolling and general sluggishness of



it all. Everything moves a bit too slowly, and your controls aren't as responsive as they could be. Nevertheless, *Kev's World* is

quite addictive and serves as a gentle introduction to the platforming genre. STF RATING: 76%



This is the screen which introduces two players to Square Off's battle mode. Be warned, it could end friendships.

 restrictions. Remember that when you register you're also voting for the continuation of the Atari shareware market.

The brightly-coloured graphics are top notch, and make the most of the limited opportunities offered by a *Tetris* variant, while the sound samples introducing various parts of the game add to the its cartoon-like atmosphere.

At the end of the day, Square Off is a Tetris clone, but the inclusion of the arcade and two-player sections make it the best Atari version we've seen for a long, long time. Well worth a look, if only for old times sake.

STF RATING: 84%



"I remember it well, the spring of '44. There was this submarine commander who just wiped out whole Allied naval and air squadrons." Rewrite history with Seawolf.

SEAWOLF Wonder Disk 73 All Ataris, joystick required

Seawolf is the freeware result of a 'project gone wrong', according to its author, Dave Munsie. It's an undemanding shoot-'em-up that's a cross between the original Sea Wolf arcade game and Operation Wolf.

You are in control of a submarine and must shoot down as many ships and aircraft as possible before their shelling destroys you. The helicopters hover, and are pretty straightforward targets, but the various boats move across the screen at different speeds and require preciselytimed shots to send them to the depths of the ocean. Luckily you have unlimited firepower, so you can blast away without worrying about

where your next

salvo's going to come from. Seawolf is a fun game that becomes a little monotonous after a while. The graphics are adequate without being stunning, and it's easy to see how further development could have turned it into a shareware title. As it's a freebie, you can't really go wrong. STF RATING: 66%

RELICS Floppyshop, Disk F5150 Falcon only, can be run from floppy disk

Relics is Black Lotus' first attempt at demo coding on the Atari, and while the authors inexperience shows (they

freely admit that all their routines are at least six months old), there are some elegant touches which give it a little individuality.

These include the 'demo within a demo' section where a digitised picture of a computer is combined with a minianimated piece that fits (originally at least) inside its monitor. We also liked the three shapes rotating in, around and through each other. Otherwise, there's nothing (including the forgettable dance-oriented soundtrack) to recommend it.

STF RATING: 56%




A innocent-looking computer that, but it's not much like an Atari. And they would have got away with it too, if it hadn't been for those pesky ST FORMAT kids and their shark.

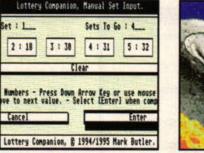
PD ACTION ROUND-UP

So many games come your way courtesy of PD Action that you'd be forgiven for forgetting what was reviewed when. Thank goodness, then, for this indispensable guide to what's been reviewed in the past four months:

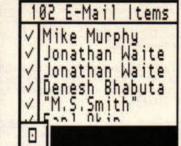
TITLE	PD LIBRARY	ISSUE	RATING
Conquest 2: Viking Hordes	LAPD	69	87%
Asteroidia	LAPD	72	86%
Aliens	STellar PD	70	85%
Datachess 2	Floppyshop	70	85%
PD Pack Eight	Chaos PD	69	82%
Stone Cold Sober	Floppyshop	72	81%
Pothole 2	Chaos PD	70	75%
Falctris	Ad.Lib	71	71%
Project Purify	LAPD	69	63%
Revival	Power PD	71	59%
Ultimate Arena	Riverdene PDL	72	58%
Max	Power PD	69	55%
Armoured Operation	Power PD	72	53%
Pop!	LAPD	69	51%
International Manager	LAPD	70	49%
Quick Flip	LAPD	71	40%
Crazy Letters	LAPD	70	35%
Starburst	Power PD	69	20%
Mad	Chaos PD	70	20%

REVIEWS PUBLIC DOMAIN









101CE The latest PD releases, Tevrence and **101CE** Frank Charlton and his monkey (Nick).

DESK FILE DRAW PICK STATS HELP

2:18

Cancel

find out how to use it.

Entering Set : 1_

1 1 13

Lottery Companion 1.1 | Data: STFORMAT Stats: LOTTERY

Sets To Go I 4_

5 : 32

6:37

STF RATING: 60%

4 1 31

Lottery Companion, Manual Set Input

Type in Rumbers - Press Down Arrow Key or use mouse pointer to Move to next value. - Select [Enter] when complete.

Lottery Companion, 8 1994/1995 Mark Butler.

The accompanying manual offers more than

some helpful hints about tax and legal problems

you may encounter, especially if you're a mem-

Should this set of numbers (or any of our other 'lucky'

combinations) come up in the National Lottery, expect

just details of using the program, including

ber of a syndicate. You can access this from

means you don't have to quit the program to

It's a very detailed program, and while it

might take the fun out of the lottery (we reckon

statistics and dreams don't tally), it should keep

the ardent mathematicians happy. Nick Peers

inside the program - a useful touch which

wholesale changes in the ST FORMAT team.

3 : 38

ST-GUIDE 1.3

HENSA Software Archives, stored in micros/atari/tos /0/0001 All Ataris, any resolution

Back in the mists of time, Commodore produced a freeware utility for the Amiga called AmigaGuide. It was a full hypertext help system, and programmers were encouraged to distribute documentation in AmigaGuide format. Hypertext documents are friendlier than ASCII files, because you can skip to any topic you're after.

German author Holger Weets then created ST-Guide, the Atari equivalent (except it's quicker and

has more

Extra

LOT	ERY	CON	ЛРАМ	IION	1.1
Floppy	shop				

All Ataris, medium or high resolution

Lottery Companion is a program for those of you (those of us) hooked on the National Lottery. You can store all the winning numbers as they appear each week and compare them with your own selection of numbers. Up to a 1,000 different lines can be entered.

The program also enables you to view previous draws (the first twenty are included in the unregistered version, and registering brings an update). You can view them in a variety of ways, including the order they were drawn, or as a series of 'hot' and 'cold' numbers, depending on how often certain numbers have been drawn in the past.

You can also generate a fresh set of lottery numbers by a number of methods. Options include random, manual, hot (the most commonly selected numbers), cold (guess), range (a number within a set range) and wheel (which gives a range of numbers from a set, so seven different values would give a maximum of seven sets). Whatever turns you on, I guess.

features). The software consists of the ST-Guide hypertext reader itself, plus tools to develop your own HYP files, including the compiler. Whereas AmigaGuide files are specially-formatted ASCII text, ST-Guide's are compiled and then compressed into a spaceefficient packed file.

ST-Guide can be run as an Accessory or a standard program, and will happily multitask. The simplest method is to install it as an application from the Desktop, so that when you double-click a HYP file, ST-Guide loads and displays it. 'Hot' links are highlighted in bold and underlined text. Just click on a link, and you're transported to the

relevant section.

Although not as widely accepted as AmigaGuide is on the Amiga, more and more programmers are including ST-Guide documents in their programs (you can often access these documents by pressing HELP).

As well as being faster than AmigaGuide, ST-Guide has a lot of enhancements, includ-

Retrace [Contents | Index | Page 4 | Page V Nuther: Carsten Set Ruther of ROORESS & SE-Fakt abersse file W Aschaumes 18a 24119 Kronshegen DORESS is a name and ddress manager which uns as either an + Conpo Softwar Germany Design Servic Fax: +(8)431 54716 Version Fact file, 2295 256667 Falcon Fact file, 2295 256667 Sostelone (rd., 88) 265 1151 Hisorit,+44 (8055 718181 JCR Europe Ltd,9714 452416 Marpet Devisionnits, 4427 712688 Delkren Software,+45 (8) 7221 1558211 Delkren Software,45 (8) 7221 1558211 even dial the number for you! NODRESS really comes into its own when Club, 8682 455258 Designs, 821 414 1638

E-mail Joe Connor at jconnor@cix.compulink.co.uk for details of how to register ST-Guide.

UPDATE CORNER

525 v2.1

Ad.Lib, HENSA

All Ataris, colour or monochrome The latest version of 525 (previously described as "the ultimate sample conversion program") enables you to convert samples to different frequencies as well as different formats. You can also perform a low pass filter to remove hiss from the sample, and abort the conversion process at any time by pressing [Esc] or [Undo]. There's still no facility to play samples from within the program, however. Version 2.01 was reviewed in issue 69.

STF RATING: 84%

WARP ISSUE TWO Keefy's PD All Ataris (TOS 2.06 and Falcon with STOSFIX 3.0), 1MB

colour only The second issue of this excellent Star Trek disk magazine has an updated interface and includes loads more quirky samples. The usual batch of news, reviews, short stories and features make for a lively and entertaining read. Warp One was reviewed in issue 70.

STF RATING: 92%

Head for the stars with Warp 2, the excellent Star Trek disk magazine.



ISSUE 73 AUGUST ST FORMAT

www.stformat.com

REVIEWS PUBLIC DOMAIN

Image: Second secon	GEMBench File Test Windo			the local data in the	-
The Main Window GEMBench is controled from this window. It has three components - a nenu bar, a toolbar and dialog box. Both menu and tool bars are optional and may be displayed or removed from the <u>Preferences</u> dialog box (RLT+P). The mindow menu bar and the toolbar provides various functions such as loading and saving test results, running tests or disabling the	0	The Main Wind	OH	and the state of the second	
GEMBench is controled from this window. It has three components - a menu bar, a toolbar and dialog box. Both menu and tool bars are optional and may be displayed or removed from the <u>Preferences</u> dialog box [ALT+P]. The window menu bar and the toolbar provides various functions such as loading and saving test results, running tests or disabling the	Retrace Contents Index	Page 9 Pa	ge ô	Extra	1
menu or toolbar are not displayed.	GEMBench is controled from th menu bar, a toolbar and dialo optional and may be displayed box [ALT+P]. The mindom menu bar and the t loading and saving test resul Blitter chip. Each menu item	g box. Both mer or removed fro colbar provides ts, running tes has a shortcut	u and too m the Pre various ts or dis	l bars are ferences dialog functions such as abling the	THE SILL

Programs such as GEMBench include HYP files, and user groups like the Falcon FacTT File distribute their monthly updates in hypertext format.

ing the ability to include IMG pictures in a page. The Compiler can also 'reverseengineer' existing HYP files, so you can learn from the source code, and it comes with a load of helpful guides everything from how to use ST-Guide to creating your own texts. With UK support by Joe Connor, ST-Guide is establishing itself as the best way to write and read help files on any subject, and we certainly encourage every programmer to use it. Frank Charlton

current system.

STF RATING: 95%

TAZ GL-PD, Disk GL1888 All Ataris, 1MByte recommended

If you've ever watched a PC owner logging on to a BBS (you sad person, you), you might have 'enjoyed' some highly colourful – and occasionally garish – 16-colour displays. Many PC BBSs use a system called ANSI – defined by the American National Standards Institute – to display text and rudimentary graphics in up to 16 colours.

TAZ from Neat and Nifty software is a full 16-colour ANSI terminal package for all STs. Although it runs in medium resolution, it uses a palette-switching technique to boost the screen display from four colours to 16. The problem with this is obvious if you use it for any length of time – the display flickers like mad. After half an hour of flitting about the boards we had a nasty dose of eye-ache.

Beyond that, *TAZ* is a competent, if basic, comms package that can't really compete with *TeddyTerm* or *ConNect*. If it had more power under the hood we might be willing to put up with the

flicker, but as it stands, it's really not worth it.

If you really want to see 16-colour ANSI displays on a standard ST, pick up a copy of the wonderful *ANSITerm* – it manages full ANSI with no flicker at all, and is screamingly fast to boot. Now, where did I put the paracetamol? *Frank Charlton*

STF RATING: 55%

TITLE Speed of L

GEMBench

Warp Issue

NovaDisk

Selectric

MultiCAD

Autowasch

Freedom

Power 26

Toys on Di

Third Dime

Grafix PD

STellar Dis

Compact (

BoxKite

Ghostlink

Calamus F

Visual Illus

Strange Ci Clip-art Dis

Fantasy P

Superview

Golden Da

Text Help F

Panther Ov

STellar Mod

Lottery and

Mystic Mic

Soccer Kid

Serenade I

Trannies 1

Electron

Poverty

Lexicon

525 v2

0

OASIS Download from

/pub/atari/oasis at ftp.demon.co.uk All Ataris, 1MByte

OASIS is a complete GEM shell for use with the *AtariNOS* Internet access software. Since we first looked at OASIS (alt.comms.stf@, *STF* 72), it's been updated to version 1.05.

The new version features some nifty enhancements. The OASIS Editor has been substantially improved, but if you still don't like it you can use your favourite text editor instead (How about SpiritEd from Cover Disk 70? - Nick). A full toolbox menu has also been added, so you can access your favourite utilities at the click of a button from an icon box.

The e-mail section has been beefed up, and items of incoming mail can be forwarded to other addresses. A smart mailing list enables you to define up to 16 lists of people to receive 'mailshots' – we created an *ST FORMAT* list so we could send a single e-mail to all our writers. OASIS sent the mail separately to each recipient rather than telling NOS to send a single file to multiple addresses, so it's not perfect, but it's a start, and authors Dave and Phil are looking into other methods. If you operate multiple user names from one account, you can switch between mailboxes easily, too.

Bugs in the Usenet newsreader have been fixed, so adding new groups with the mouse works properly. Dave and Phil have mastered the art of calling NOS directly, so OASIS no longer needs to call

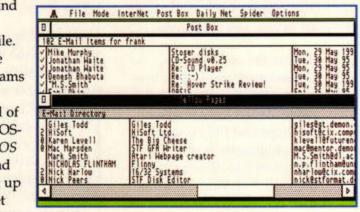
TOMSHELL and process that pesky batch file.

The entire suite of programs is leaps and bounds ahead of the original TOSbased shell *NOS* came with, and makes setting up a new Internet account much than before. Friendliness is the strong point of

102 E-Mail Items for frank V Mike Murphy V Jonathan Waite V Jonathan Waite V Denesh Bhabuta V "M.S.Smith"

OASIS, and it does go a long way toward making Net use with AtariNOS a more pleasurable experience.

With future upgrades in the pipeline, including a direct uuencode and PGP encryption for e-mail, OASIS looks set to become the de-facto netsurfing package for Atari machines and their owners. We certainly hope OASIS will prosper. Frank Charlton STF RATING: 84%



less of a headache the de-facto netsurfing package for all Atari machines.

PD CHOICE ROUND-UP

Missed a back issue? Want to know when we reviewed a particular piece of PD in the last few months? Then look no further than this definitive guide to PD Choice reviews over the past four issues.

Light 3.7b h 4.03 e One 6	PD LIBRARY Cover Disk 72 Hensa Keefy's PD	TYPE Art Utility	ISSUE 71	RATING 93%
h 4.03 e One	Hensa			93%
e One		Litility		
	Keefv's PD	ounty	72	93%
6		Diskmag	70	92%
	James Bird	Diskmag	71	92%
1.10E	Ad-Lib	Utility	69	91%
	Floppyshop	Art	72	91%
nen Verboten	Floppyshop	Falcon	70	90%
1.11	HENSA	Utility	71	90%
	Power PD	Diskmag	72	89%
isk	GL-PD	Misc	71	86%
ension 10	Floppyshop	Diskmag	69	85%
Demo	Silly Software	Art	71	84%
	Ad-Lib	Utility	69	83%
skzine 14	STellar PD	Diskmag	69	83%
Office Mgt System	Chaos PD	Utility	69	81%
	FaST Club	Utility	69	80%
	Riverdene	Utility	71	80%
ont Utilities	Locutus PDL	Utility	70	79%
	LAPD	Misc	70	79%
ions	LAPD	Misc	69	75%
ircumstance	Floppyshop	Falcon	70	75%
sks	STellar	Art	70	70/61%
ctures	Riverdene PDL	Art	72	70%
	Floppyshop	Utility	72	70/55%
wn MODs 12	AGPD	Music	72	69%
	POV 2	Falcon	72	68%
Files and Utilities	Merlin	Utility	69	66%
wners Group 7	P.O.G.	Diskmag	71	66%
dule Collections	STellar PD	Music	70	65/50%
d Pools Predictors	PowerPD	Misc	70	62%
k's Lottery	Transp. Dreams	Misc	71	60%
f Music Demo	AGPD	Music	70	59%
MODs 8	Power PD	Music	72	58%
	Transp. Dreams	Diskmag	69	54%
	AGPD	Demo	72	41%

Premier Mail Order

Please Send Cheques/PO's (made out to Premier Mail Order) or Access/Visa/(Switch + Issue No) & Expiry Date to: Dept: STF08 9-10 THE CAPRICORN CENTRE, CRANES FARM ROAD, BASILDON, ESSEX SS14 3JJ.

Telephone orders: 01268-271172 Fax your order on: 01268-271173 Mon-Fri 9am-7pm Sat&Sun 10am-4pm. We are open 364 days a year P&P and VAT included for all UK orders. Please add per item £2 P&P for Europe and £3.50 for the rest of the world. Next day service available UK only @ £4.00 per item. Please note: Some titles may not be released at the time of going to press. Most titles are despatched same day, but can take up to 28 days. E&OE

AV8B Harrier Assault. Action Service. Addams Family Addictaball Alpha Waves Another World. Back to the Future Battle of Britain Battlehawks 1942 Beach Volley. Blue Angels Board Genius Bubble Bobble Bubly's Sporting Darts Cadaver. California Games. CANNON FODDER Castle Master Championship Manager 93 Championship Manager 94 Championship Manager 93 Championship Manager 93 Championship Manager 93 Championship Manager 93 Championship Manager 94 Championship Manager 93 Championship Manager 94 Championship Manager 94 Championship Manager 93 Championship Manager 94 Championship Manager 93 Championship Manager 94 Championship Manager 94 Championship Manager 94 Championship Manager 93 Championship Manager 94 Championship Manager 94 Ch	22.99	Hoyles Book of Games 1 or 2 Huckleberry Hound	12 99	Pon Un	5.00	Superleague Manager	19.00	Maths Dragons (6-13) 10.99 Maths Mania (8-12) 13.99 NODDY'S PLAYTIME (3-7) 16.99 Picture Fractions (7-10) 9.99 Playdays 16.99
Action Service		Huckleberry Hound	8.99	Popeve 2	6.00	Super Monaco Grand Priv	8 00	Maths Mania (8.12) (2.00
Addams Family	8.99	Hudson Hawk	6.99	POPULOUS 2	12.99	Super Space Invadere	8 00	NODDV'S DI AVTIME (2.7) 16.00
Addictaball	6.99	Impossible Mission 2	00.3	Ponulous and Promised Lands	12.00	Super Space invaders	10.00	Maths Mania (8-12) 13.99 NODDY'S PLAYTIME (3-7) 16.99 Picture Fractions (7-10) 9.99
Alpha Waves	5.99	Indiana Jones & Last Crusade Action	6.00	Poetman Pat	203	Suitchblade 2	0.99	Picture Fractions (7-10) 9.99 Playdays 16.99 Reasoning with Trolls (5-12) 10.99 Sooty's Fun with Numbers 13.99 The Three Bears (5-10) 13.99 Thomas's Fun with Words 9.99 Tidy the House (6-10) 9.99
Another World	12 99	Ivanhoa	0.00	Postman Pat 3	6.00	Switchbiade 2		Playdays
Rack to the Euture	8.00	lack Michigue Greatest 19 Holes	6.00	Postnan Par S		SWIV		Heasoning with Froits (5-12)
Battle of Britein	12.00	Jakanair Khan Saurah	0.98	Powerdrome		TACTICAL MANAGER		Sooty's Fun with Numbers
Dattle of Dritali	12.99	Janangr Knan Squash		Powermonger + WW1 Data Disk		Terminator 2	6.99	The Three Bears (5-10)
Battionawks 1942		James Pond	6.99	Predator 2		Test Drive 2	6.99	Thomas Tank Engine - Big Race
Beach Volley		Jimmy White's Whinwind Snooker		Prince of Persia	6.99	Tetris		Thomas's Fun with Words
Blue Angels	8.99	John Barnes Football	6.99	Pro Tennis Tour		The Adventures of Robin Hood		Thomas Tank Engine 2
Board Genius	12.99	Kick off 2 Winning Tactics		Puffy's Saga		The Games		Tidy the House (6-10)
Bubble Bobble	6.99	Kids Rule OK		Pushover		The Godfather		
Bully's Sporting Darts	8.99	King of Chicago		R-Type		The Patrician	19.99	O CI Dianis Diana
Cadaver		Kings Quest 1 or 2 or 3 or 4	12.99	Bainbow Islands	6.99	The Sports Collection	12.99	3.5" Blank Discs
California Games		Knights of the Sky	12.99	Bambo 3	6.99	Their Finest Hour	12.00	and the second s
CANNON FODDER	19.99	Last Ninia 2	6.99	RBI Two Reserval	7 99	Their Finest Missions	0.00	
Castle Master	6.99	Leisure Suit Larry 1 or 2 or 3	12 00	Reach for the Skier	10.00	Thomas the Tank Engline	0.00	Verbatim Precision Unbranded Recycled
Championship Manager 03	16.00	Longinge 2 . The Triber	17:00	Depende	6.00	Thundastrike	3.99	veroatem Precision Unbranded Necycled
Championship Manager 03	7.00	Lemmings 2 * The Thoes	10.00	Disla, Waada		Timeblester		10 5 00 0 0 0 0 0 00
Champ Manager End of Cascor	11.00	Lathal Wassan	9.99	Picky Woods		Timeoraster		10 5.99 3.99 3.50 2.99
CHANDIONCHID MANAGED IT 11 14 OF	10.00	Leural weapon		Hobinsons Hequiem		Time Hace	6.99	20 11.50 7.50 6.50 5.50
GRAMPIONSHIP MANAGEH ITALIA 95 .		Liberator		Hocket Hanger		INI Combat Mission		50 27.50 17.50 16.25 12.50
Charge of the Light Brigade		Line of Fire		Hobocod		Toki		100 52.50 32.50 29.99 22.50
Chaos Engine	16.99	Lombard RAC Rally	6.99	Robocop	6.99	Total Recall	6.99	10 Capacity 3.5" Disk Box
Chase HQ	6.99	LOTUS TRILOGY		Robocop 2		Tovo Tee		IOVOTIONO
Chicago 90		Lure of the Temptress	12.99	Robocoo 3	10.99	Tracksuit Manager	6.99	JOYSTICKS &
Cluedo/Bisk/Scrabble	12.99	M1 Tank Platoon	12.99	Bubicon	909	Transportica	17.99	ACCESSORIES
Cohort 2	19.99	Manchester United	00 3	BUGBY I FAGUE COACH	10.00	Traima	6 00 3	ACCESSORIES
Colonale Baruaet	12.00	Maniae Mansion	10.00	Run the Gauntlet	6.00	Trindel Duranit		
Count Duckula	6.00	Marshaet Calage	0.00	Pun the Gaundet	0.99	Trivial Pursua		10 Courses & FT Dist. Day
Count Duckula		Merchant Colorly		361		Turncan		40 Capacity 3.5" Disk Box
Count Duckula 2		Mercs	8.99	Scrambled Spirits		Turtles		50 Capacity 3.5" Disk Box
Cruise for a Corpse	12.99	Metal Mutant	8.99	SDI	6.99	Turtles World Tour		80 Capacity 3.5" Disk Box
Cybercon III	10.99	Microprose Soccer	6.99	Scrabble		Tusker		40 Capacity 3.5" Disk Box
D Day - Dare You Relive It		Midwinter	10.99	SECRET OF MONKEY ISLAND		Ultimate Golf	8.99	Cheetah 125+
Dalek Attack	8.99	Midwinter 2		Sensible Soccer 92/93		UN Squadron		Cheetah Bug. 11.99
Dragon Ninia		MIG 29	10.99	Sensible World of Soccer	19.99	Utopia	8 99	Competition Pro Extra 14 99
Ell' ELITE 2 - FRONTIER. Epic European Football Championship EXILE	7.99	Moonfall	7.99	Shadow Dancer	7.99	Victory Boad	7 99	Disk Drive Cleaning Kit 3.5" 1.99
ELITE 2 - FRONTIER	19.99	Moonwalker	6.99	Shadowlands X	8 99	Vovanor	6.00	Ereewheel Steering Wheel 24.99
Foic	12 00	Munetare	7 00	Chinghi	7 00	Warlocke Queet	7.00	Crowie Advanced Switch Journal 29.00
European Easthall Championship	10.00	Narc	6 00	Chuddle	10.00	Window Res	7.00	Gravis Advanced Switch Joystok
European Poolbail Championship	10.99	Narca Dellas		Shutte	12.99	Windwalker. Winter Gold		Gravis Gamepad
	-19.99	Narco Police		Simpsons		Winter Gold		Joystick Y Splitter
	17.99	Navy Moves	6.99	Skychase		Wizball		Joystick Extension Cable
F1 F15 Strike Eagle II	14.99	New Zealand Story	6.99	Smash TV		Wizkid		Logic 3 Delta-Ray Autofire - JT156
F16 Combat Pilot	8.99	Nigel Mansell's World Championship		Snowstrike		World Class Leaderboard		Logic 3 Quattro GT Autofire - JT155 10.99
F19 Stealthfighter	12.99	Nightbreed		Sooty & Sweep		WRECKERS		Logic 3 Quatro - JT154
F 16 Combat Pilot. F19 Stealthfighter F29 Fallen Angel Final Assault Flight Sim 2 Japan Scenery Freetic. Fusion Gazza 2. Complex	10.99	Night Shift		Space 1889	12.99	WWF - European Rampage	8.99	Cheetah 125+ 7.99 Cheetah 125+ 7.99 Competition Pro Extra 11.99 Disk Drive Cleaning Kit 3.5" 1.99 Freewheel Steering Wheel 24.99 Gravis Advanced Switch Joystick 22.99 Gravis Gamepad 15.99 Joystick Extension Cable 6.99 Logic 3 Delta-Ray Autofire - JT156 10.99 Logic 3 Quatro GT Autofire - JT155 10.99 Logic 3 Quatro JT160 11.99 Mouse 19.99 Quickjoy Topstar 17.99 Quickjoy Topstar 17.99 Quickjoy Pedals 17.99 Saitek Megagrip II Autofire - MX220 10.99 Screenbeat 3 Speakers - SB203 12.99 Screenbeat 4 Speakers - SB204 11.99
Fallen Angel	6.99	Operation Harrier	8.99	Space Crusade	8.99	WWF - European Rampage	8 99	Mouse 10.99
Final Assault	12.99	Operation Nentune	5.99	Space Quest 1 or 2 or 3	12.99	Xenon II	8 99	Mousehouse 199
Flight Sim 2, Janan Scenary	13 00	Operation Stealth	11.00	Spallbound Dizzu	8 00	Y.Out	6 00 3	Mousamat 100
Fight Office Supart Scenery	12.00	Operation Thursdarkall	6.00	CDEEDDALLA	0.00	Z-Out	0.00	Ouiskies Teester 1700
FIGHERC		Operation Inchoerboit.	0.39	SPEEDBALL Z		Zak McKraken	0.99	Quickoy Topstar
Fusion		Operation wolf		sphencal		Zak McKraken		Quickloy Jettighter
Gazza 2	6.99	Onental Games	8.99	STANDUST			200100 - 20080	Quickgoy Pedals
Somoku	6.99	Outcast		Storm Master		EDUCATIONAL		Saitek Megagrip II Autofire - MX22010.99
Graham Gooch Cricket	19.99	Outrun Europa	8.99	Streetfighter	8.99	ALL AND A REAL		Screenbeat 3 Speakers - SB203
Graham Gooch Second Innings		Parasol Stars		Streetfighter 2		Survivor and an and a state of the	(active)	Screenbeat 4 Speakers - SB204 11.99 Screenbeat 5 Speakers - SB205 11.99 Screenbeat Mains Adapter 7.99 Suncom Tac 2 7.99
Gazza z Gomoku Graham Gooch Cricket. Graham Gooch Second Innings Gunship Hard Dorvin 2. Hard Nova Hardball Heroquest High Steel Hook	10.99	Pictionary		Strider	7.99	Better Maths (12-16)	13.99	Screenbeat 5 Speakers - SB205
Hard Drivin 2	8.99	PINBALL MAGIC	8.99	Strider 2	8.99	Better Spelling (8+)	13.99	Screenbeat Mains Adapter 7 99
Hard Nova	8.99	Pirates	10.99	Striker	8.00	Cave Maze (8-12)	9.99	Suncom Tac 2 7 00
Hardhall	6.00	Pitfohter	6.00	Strikeflaat	6.00	Eraction Gobline (9,12)	0.00	Suncom Slik Stick
Norman and	7.00	Divia & Divia	0.00	Chin Disease	0.00	Fine Cabaal 0 (C) as (C 0) as (0.)	6.00	Wico "Q" Stick 4.99
reroquest		Pixie & Dixie		Stun Hunner		Pun School 2 (+6) of (6-8) of (8+)		Wico "Q" Stick
High Steel		Platoon		Super Hangon		Junior Typist (5+10)	10.99	
		Hohee Chief 1 or 9	12 00	Sunarcare	8 00	Manue Mathe (A.S)	13 00	

Tel: 01463EVERGLADETel: 0146324016868 TELFORD ST, INVERNESS, IV3 5LS240168

3D Pool D/S.....£8-75 Another World D/S (1Mb) £12-95 Battle of Britain (1Mb)£12.99 Beyond the Ice Palace£3.99 Championship Man. Comp. (1Mb)£22-95 Championship Man 93/94 D.Disk Championship Run.....£4-99 Civilization (1Mb)£25.95 Colonel's Bequest£12.95 1 • 1 • D-Day (1Mb)£9-99 Defenders of the Earth£4.95 10 Doc Croc's Outrageous Adventure£4.95 F1 (1Mb)£17-95 Graeme Souness Vector Soccer£4.95

Atari ST Budget Software D/S= Double sided Disks

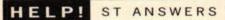
Gunship (512k)	£10.95
Heroquest	
Hoyles Book of Games Vol 1 D/S	
Hoyles Book of Games Vol 2 D/S	£11.45
Impossible Mission 2	
Indiana Jones & Last Crusade	
(Arcade Game) D/S	
Inspector Hecti in the Interchange .	£4.95
Kings Quest 4	£12.95
Knight of the Sky (XL) D/S (1Mb)	£12.95
Last Ninja III	£8·95
Leisure Suit Larry 2 D/S	£12.95
Leisure Suit Larry 3 D/S	£12.95
Lethal Weapon (1Mb)	£8-99
Loom (XL) (512k)	£12.95
Lotus Esprit-Trilogy. Lotus 1,2 & 3	£10.95
M1 Tank Platoon	£12.95
Manchester Utd	£5·95
Manhunter in San Francisco	£14.95
Maniac Mansions	£10.95
Matrix Marauders	
Midwinter	£10-95
Midwinter 2 Flames of Free (1Mb)	£14.95
Muzzy	£5-99
Neighbours	£4.95
Obsession (Full Game)	EZ1-95
Operation Stealth	
Parasol Stars (1Mb)	£8·99
Police Quest 1	£12.95
Police Quest 2	£12.95
Populous II (1Mb)	£12.95
Reach for the Skies	£12.95

RealmsE	10-95
Robocod – James Pond 2	£8-95
Rock & Roll Clams£	
Secret of Monkey Island (1Mb)E	
Skidz	£7.99
Smash T.V.	£6-99
ShuttleE	12-95
Space Quest (1Mb)E	12-95
Space Quest IIIE	12-95
Speedball II D/S (512k)	£8-95
ST Dragon	£6.99
Streetfighter	£8.95
Streetfighter 2 (1Mb)E	12.95
Stunt Car Racer	£6-95
Substation (1Mb)£	22.95
Super Monaco G.P.	£8.75
Team£	22.95
Tennis Cup 2 D/S (512k)	£8.75
The Jetsons	£4.95
Windwalker	
Winter Gold (512k)	12.95
X-Out	£6-95
Xenon II	£8-75
Zerof	22.95
Z-Out	£6.95
Zak Mckraken & Alien Mindbenders D/S	10.95
10 Grade 'A'	£3.50
MOUSE MATS	
Colour Blue, Red or Black	£1.99
Atari ST Replacement TV Cable	£3.95
JOYSTICKS	.23.75
Checken 125	£7.99
Open Monday - Friday 9am - 6p	m
Saturday - Sunday 10am - 4pn	
(18) WE DO NOT CONDONE OR SUPPLY ILLICT HARD CORE MATERIAL	



ITEMS SUBJECT TO AVAILABILITY. PRICES SUBJECT TO CHANGE WITHOUT NOTICE. UK POSTAGE IS FREE. EUROPE £2 PER TITLE. REST OF THE WORLD £3.50 PER TITLE.

VISA



CUT AND PASTE

Anyone who has downloaded

demos from the Internet will have noticed that some of the

files are greater than 720K in

size. Unless you have a high density drive, or a hard drive, you can't save them to disk.

procedure to split the files.

gram, a program capable of

Shadow archiver and a uuen-

coder/uudecoder utility. You

also need at least 2.5MByte of

memory and uuencode it. An

2 Split the file into two parts

3 Copy each file to a separate

4 Install a 1.2MByte RAMdisk

and copy the first part of the

memory to follow these

1 Download the demo to

860K program expands to

instructions.

about 1.2MByte.

floppy disk.

file on to it.

of about 600K each.

You will need a RAMdisk pro-

appending text files, the Magic

I've devised the following

Readers take over ST Answers! A deluge of tips forces Clive Parker into the back seat! Read on for details... and remember, you heard it here first.

> FastCop	y III «	by Martin Back Select Option!	schat (Version	5.2.1998) 3177 KB
#200000000000111				mmmm
Copy Disk	Scan Disk	Format Disk	Directory	Quit
The same in case of the same of the same	Scan Disk Virus Check	NOT OF TAXABLE PARTY OF TAXABLE	Directory Streamer	Quit Help

Use Fastcopy 3 to create extended disk formats and store more data on a disk.

5 Append the second part of the file to the first on the RAMdisk.

6 Make another RAMdisk, of around 900K in size.

7 Use the uuencoder to decode the file and save it to the second disk.

8 Use the *Magic Shadow* archiver to compress the file and save it to a floppy disk. I hope that these hints are

helpful. If anyone wants to

BIZE

swap demos from the Internet, please contact me by e-mail. Paul Hill, hp276@greenwich.ac.uk

stf: Thanks for those tips, Paul. You should find that most demos for the ST are designed to fit on to 720K disks, and remember that you can format disks to around 800K using formatters such as Fastcopy 3. You could also use packer programs such as Pack

Ice, which creates compressed, executable versions of programs. All the software mentioned is available from PD libraries (see page 73), or from BBSs and Internet sites.

NAKED SCSI

Having seen many advertisements for cheap(ish) CD-ROM drives for PCs, I was wondering if it would be possible to fit one of these bare SCSI devices to my existing SCSI hard drive controller.

I understand that I would have to adjust the ID numbers, but how would I connect the actual drive to the controller? Would it be enough to obtain a splitter cable to connect both the hard drive and the CD-ROM drive to the controller, or is it more involved than that? And what about power supplies – is a CD-ROM drive fitted with the

STAND AT EASE

Colin Ballantyne has been using MagiC and Ease for a few months and thinks other readers may find the following tips helpful. We agree – in fact, we're so impressed we're sending him a handful of crumpled fivers from my fat wallet. Well done, Colin.

Setting the Desktop colours

If you want to set the Desktop colours in Ease, you can't just use the Control Panel and save an EASExxx.INF file. Instead, you must call the Program Manager using [Alternate], [Control] and [Esc]. Terminate Ease by pressing [Delete] when it is highlighted in the menu. This returns you to Magnadesk. Use the Control Panel from here to set the colours and save a MAGX.INF file to disk. When you re-boot, Ease loads using the new colours.

Superbooting

If you want to make programs run automatically in *Ease* after using Superboot, follow this procedure.

1 Create two folders on one drive partition to store your EASExxx.INF files for medium and high resolutions, and name them MEDINFO and HIINFO respectively. 2 Next, run SUPER_CS.PRG and select Configure other files. 3 Fill out two configuration slots as

follows, then save the configuration.

Descriptive Name: Medium Res File Extender: .INF File Type: 2 Source: C:\MEDINFO Destination: C:\EASE\EASE02.INF

Descriptive Name: High Res File Extender: .INF File Type: 2 Source: C:\HIINFO Destination: C:\EASE\EASE.INF

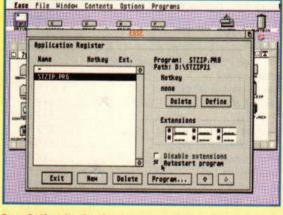
4 Return to Ease and select an application which you want to run automatically (for example, *STZIP*), then select the Applications command from the Options menu. A dialog box appears with the application you have chosen listed. Select the Autostart program option and exit the dialog box.

5 Now save the Desktop to either the MEDINFO or HIINFO directory (depending on the resolution you are in), and give it the same name as the application you have selected. In this case you would save it as STZIP.INF. 6 Repeat steps 4 and 5 for each application you wish to set up as an autostarting program within Ease.

7 Run SUPER_CS.PRG and select the Edit Function Keys option.

8 Select a function key to edit and study the applications listed under Medium Res and High Res. Choose an application you wish to assign to the function key. Repeat for all of the other applications you have defined in steps 4 and 5. 9 Save the changes you have made and re-boot your ST. When you choose a function key application from the Superboot menu, the

application will run as soon as Ease has loaded.



Step 8: Use the Applications command in Ease to define autostarting programs.



programs by pressing [Control] when booting.

Load alternate NEWDESK.INF files whenever

Open drive windows by pressing [Alternate]

Place folders on the desktop for fast access

Use custom icons created in an icon designer

Open up to seven GEM windows at once.

Place program icons on the desktop.

Drag and drop' files over a program to

Drag text files to the printer icon to send

Set file masks enabling you to view specific

Assign customised icons to any file.

Activate Desktop commands using time-

saving keyboard shortcuts.

the urge takes you.

and the drive letter.

to large numbers of files.

launch it and load the file.

them to your printer.

files or types of file.

WHICH VERSION OF TOS?

How do I know which version of TOS is installed in my ST, and what are the benefits of upgrading to TOS 2.06? Dave Green, Swindon

stf: Look at the Atari copyright message in the Desktop Info box, which displays a long line of copyright dates. The last date in the line indicates your TOS version. Check it against the table below to see what version of TOS is lurking in your ST.

Originally in the ST, STM, STF, STFM and Mega ST © 1985: TOS 1.0 © 1986: TOS 1.2 (also known as TOS 1.09) © 1987: TOS 1.4 (also known as Rainbow TOS)

Originally in the STE © 1988: TOS 1.6 © 1989: TOS 1.62

Originally in the Mega STE © 1990: TOS 2.05 © 1991: TOS 2.06

Good reasons for installing TOS 2.06 include: File copying operations are faster.

Faster and more efficient disk access.

It has a fast, built-in file search function -

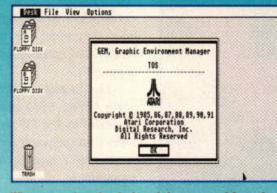
normal disk drive power socket, and will it work from my hard drive's power supply? Mr G Kelly, Portsmouth

If you already have a hard drive with a SCSI controller, it is possible to add a SCSI CD-ROM drive to the setup using a standard 50way ribbon cable. As long as the ID numbers of the two drives are different, you can connect them both to your SCSI controller.

The ID number of the CD-ROM should be pre-set to either SCSI ID 3 or SCSI ID 4. These are the standard ID numbers for removable media devices. You probably won't have to adjust the ID number, but it's easy enough to change it using small jumpers found on the drive.

You can't use a splitter cable, because all SCSI devices must be connected in a serial chain. This means that one device must follow another on the chain, so the cable should run from the SCSI controller to SCSI device 1 and then to SCSI device 2. Using a splitter cable would create a radial system with signals from each device clashing with each other.

You need a length of 50-way ribbon cable, and three 50-way female connectors with one connector at each end of the cable and one near the centre. Connect the cable to the SCSI controller, then the CD-ROM drive, and



When you select the desktop info command from the Desk menu, the Atari copyright message is displayed. The newer your version of TOS, the longer the list of dates in the dialog box. This machine has TOS 2.06.

essential for hard drives.

- Atari's XControl Panel has been designed to work with TOS 2.06.
- Icons fit snugly into windows so you don't
- have to scroll sideways.

• Up to 20 programs can be assigned and launched from function keys.

And in addition, you can:

- Alter the desktop's patterns and colours.
 Set colours and patterns for window gadgets
- and scroll bars.
- Bypass Desk Accessories and Auto folder

then finally the hard drive.

You must also ensure that only one drive is equipped with terminator resistors – the last drive on the chain. Because your hard drive already has terminator resistors installed, you just have to remove the resistors from the CD-ROM drive.

All power connections on CD-ROM drives are the standard plug-in connectors found on hard drives, so you can use a power cable splitter to power the drive. As long as you have room in the original hard drive case, you should be able to mount the CD-ROM drive inside it. Remember that you will normally need the equivalent of a 5.25inch fullheight drive bay to do this.

It may turn out to be simpler to buy an external SCSI CD-ROM drive to use with your system, and just daisy-chain it to your hard drive. You'll still have to make sure that the last device in the line (that is, the one farthest away from the SCSI controller) has terminator resistors.

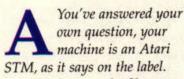
You'll also need CD-ROM controller software such as ExtenDOS Pro, (£29.99). Give System Solutions a call on # 01753 832212 and ask about drives and driver software. Even if you end up getting your drive somewhere else, System Solutions is the best source of CD-ROM driver software for the ST and Falcon030. Move files to a new location by pressing
 [Control] when copying them.
 Rename files when copying by pressing the
 [Alternate] key.

like Makelcon.

- Rename files when moving them by pressing [Control] and [Alternate].
- Switch to low resolution using the
- [Alternate][1] keypress combination.
- Switch to medium resolution using the [Alternate][2] keypress combination.

MYSTERY ST

I was given my ST about two years ago, and I'm wondering what type of ST it is. It was made in 1985 (I can tell from the dates on the files) and the label on the bottom says 'Atari STM'. It has two external double-sided disk drives and I think it is a Mega ST, but I'm not sure. Do you know what it is, and whether it's better or worse than an STFM? Nick Nicholaou, London



The dates on the files are based on the date the operating system was created, so you could have a 1987 ST with ROMs created in 1985. But as you have an STM, it's likely your machine

This is an external CD-ROM drive. If you have enough room in your hard drive case, you could install an internal SCSI CD-ROM

ALLER

instead.

was built in 1985 or 1986. You


have an external power supply unit (PSU) as well, don't you?

The first ST was simply called the Atari ST, and you needed a monitor to use it because you couldn't connect it to a TV. It also had external drives. The next version of the ST had a built-in TV modulator so you could connect to a TV. It was called the Atari STM, with the 'M' standing for 'modulator'.

There was also a new ST called the Atari STF, with an internal PSU and floppy drive – hence the 'F' in the name. It was the same shape as the betterknown STFM and STE.

The Atari STFM, with internal PSU, floppy drive and TV modulator, was released soon after the STF. This was obviously the best design so far, and the same basic layout was used for the STE (ST Enhanced).

Phew, that's enough different STs for one day.



MEMORY LOSS

Is there a way I can load GIF images from my friends Amiga 1200 on my ST? I have tried many ways, but so far nothing works. The problem isn't the viewing software (I have viewers from your Cover Disk), but the fact that I only have 0.5MByte of RAM in my STFM. Is there any way around this because I can't afford to upgrade to 1MByte. **Ross Barnes, London**

If you can't use image software because you haven't got enough memory, there's no way around the problem except to upgrade. An upgrade to 1MByte of RAM isn't that expensive – you can get the XtraRAM Deluxe for the STFM for £35 from Analogic Computing. And if you nip down to the workshop in Kingston-Upon-Thames, Analogic will upgrade your ST while you wait. Call = 0181 5469575 for details.

FALCON OWNER

Falcon030. Does Future Publishing

have a magazine dedicated to this machine? Are there any PD libraries that support the Falcon030? Can I get add-ons like CD-ROMs for it? A Whiting, Lancs

There isn't a Falconspecific magazine, but ST FORMAT covers all Falcon hardware and software releases and carries comprehensive reviews.

Almost all ST PD libraries carry Falcon PD – take a look at the list in the Directory (page 73). You can also get CD-ROM drives and software for the Falcon. Contact System Solutions on = 01753 832212 for details.

VIDEO OUTPUT

When I connect the composite video and RGB outputs from my second-hand Atari 1040 STF to the SCART inputs on my video recorder, I only get a monochrome picture.

Why is this? Can I buy an external RF modulator for the ST so I can connect it directly to a television? Paul McDonald, Milton Keynes



ST FORMAT carries the most comprehensive range of Falcon030 software and hardware reviews you can get.

First of all, you should only ever connect one video output to a TV or video recorder. In this case, you should just connect the RGB lines, the ground lines and the vertical and horizontal sync lines to your VCR.

The composite video output in the STFM, STM and STE is generated by the TV modulator. There's no composite output from an Atari STF because there isn't a modulator.

Contact Meedmore on © 0151 5212202, with details of the make and model number of your video recorder, and the staff will make you a lead for around £15. As far as I know, there are no external modulators available for the ST.

NEWDESK HELP

In the Big Icons question in ST Answers 68, you said that the NEWDESK.INF file might have become corrupted, causing the problems mentioned [icons were displayed differently after the DESKICON.RSC file was edited].

The problems could be caused by the NEWDESK.INF file being too big - if it's more than 4K in size it can behave badly. The problem arises mainly from the use of the Install Applications command. Every time you use this command to assign a program to a function key, a line is created on the NEWDESK.INF file. However, if you later change the program assigned to a specific function key, a new line is added to the NEWDESK.INF file, but the old line is not deleted. The best way to remove these extra lines is to use a text editor and delete them manually. Alan Stevens, Cardiff

stf: Thanks, Alan, I'm sure a lot of TOS 2.06 users will benefit from this information.

FALCON BASIC

As you probably know, the GFA Basic interpreter works on the Falcon030, but the compiler program doesn't – it crashes with two bombs.

To get a working version of *GFA Basic* for the Falcon, get version 3.6 for the TT. Both the interpreter and the compiler in this version work on the Falcon. You can get the TT version from GFA Data Media on **a** 01734 794941.

A couple of commands don't work on the Falcon, including LPRINT. You must open a channel to the printer and print the data to the channel number. Don't forget to close the channel after printing. Here's an example:

open "0", #1, "LST:" Open channel #1 to the printer print #1, data Send data to the printer close #1 Close channel #1

The other problem concerns editing program listings in the interpreter using the block commands. The on-screen commands don't work, but the keyboard shortcuts do. All the shortcuts are listed in the Block menu.

I've never had problems running compiled *GFA Basic* programs on the Falcon if they worked in the interpreter. **Steven Lewis, Boston**

stf: Cheers, Steven. We've had loads of queries about using GFA Basic on the Falcon. Has anyone else got any Falcon programming tips we can use?


WITH FLAIR

Is there anyone out there with a copy of *Wordflair 2*, complete with manual? I have tried HiSoft/AVR, which has no more stock, but thinks some may still be in the distribution network. If you have a copy and want to sell it to me, please contact me at the address below. N Barnett, Flat 1 Co-op

Building, The Square, Headley Road, Greyshot, Hindhead, Surrey GU26 6LG

If you have a copy for sale, contact the above address. If you have any ST software or hardware for sale, or if you are after a specific item, why not use our free reader ads page? There's a form on page 72.

E-mail your questions and tips to Clive at: cparker@futurenet.co.uk or clive@netmag.cityscape.co.uk, or post them to: ST Answers, ST FORMAT, Future Publishing, 30 Monmouth St, Bath, Avon, BA1 2BW.



He doth bestride the narrow world, like a Colossus... and he knows all about comms. Frank Charlton, this page is all yours...



SLOW BUT SURE I have recently bought myself a Hayes 1200 modem. Could you please tell me where I could buy communications software which will work with my Atari STE and this modem? John C Crossley, West Ealing, London

John, there's a truckload of comms software waiting for you in your local PD Library. As a beginner, you might like to check out TeddyTerm - it's easy to get started with, but has more powerful features in reserve. Other faves include Terminology, ANSITerm and that reliable old chestnut, VanTerm.

If you're after commercial software with full printed manuals, you have two choices -STalker 3 (£39.99) from Compo (= 01487 773582), or our personal favourite, ConNect (£29.95) from System Solutions (= 01753



A superb comms package, ConNect is bably the most well-behaved choice for Falcon users, too.

RIP FALCON'S REALM

Sad news recently: The Falcon's Realm BBS run by Rob Hall has closed down. Rob has been very reluctantly forced to close and sell off his gear, so it's unlikely that he'll return in the near future. The Falcon's Realm was one of the best - if not the best -

BBS with Falcon030 support. I for one will miss Rob and The Falcon's Realm greatly, and wish him all the best. Rob was also Mail Hub 400 in the NeST network. This unenviable job has now fallen to our very own Andy Curtis and the Ad.Lib BBS.



16-colour ANSI emulation is most often used for flashy graphics on PC bulletin boards, like the Metallica BBS shown here.

832212). Both have excellent manuals and are widely used.

Once you've got into comms, you'd be advised to give up on the 1200 modem and go for something a little faster - it really will pay for itself in terms of time spent online. Turn to page 35 and check out the SpeedCom+ range.

BAUD TO TEARS I bought myself a

second-hand Telebit T3000 modem, but I'm getting stuck with it. I have some questions for you: 1 How do I configure the RS232 port to connect to a BBS? 2 What's the highest baud rate the port on the STE can manage? 3 Which flow control is best? 4 Which terminal emulation should I use -VT200, VT100, VT52 or what?

If I don't get help soon I'll go ga-ga and eat my modem

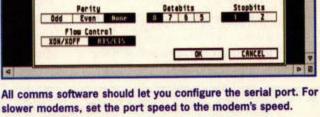
Flash-II File Edit Options Phone Transfer Terminel - Offline 8 8818 7 1

with peanut butter. Stephen Boyd, Letchworth

Firstly, it would help if you could let me know a little more about your particular modem - take note, if you have an obscure model and you're about to write in.

Because I don't know the T3000, I can't say what its maximum connect speed is. Let's see about the rest, though: 1 All comms software will let you configure the RS232 port. Look for a menu entry or button labelled with something like 'RS232' or 'Port Settings'. For a 2,400 or slower modem which doesn't have data compression, set the port speed to the modem's speed. That

is, for an 1,200, set the port speed at 1,200. If your modem is a 9,600 or 14,400 with compression, set the port to 19,200 and make sure you have flow control switched on. 2 Without the hardware modifications we showed you in issue 71 (turn to page 75 for back issues), the STE can only drive the serial port at 19,200 or below. 3 Always use



RS232 OPTIONS Port Hodem 2 Serial 1 Serial 2 Hill

RTS/CTS flow control, not XON/XOFF. Thanks to a bug in most (if not all) versions of TOS, you'll need an AUTO folder patch for flow control to work properly. Our recommendation is HSMODEM6, available from all good PD libraries.

15:51:4

4 Terminal emulation depends on the BBS you're calling. All Atari BBSs offer VT52, and most have ANSI too. VT52 is probably a good start if your modem is slow. All BBS systems will let you logon with a raw ASCII terminal, but you'll have to change your settings on the BBS for that. Stick to VT52 and you'll be OK.

As for the peanut butter, that's a bit drastic, Stephen. Jam is much cheaper.

It's been a few months now since we launched this column, and while the e-mail and BBS feedback is great, it's gratifying to see some queries coming in via 'snail mail' at long last. Don't forget, if you haven't got access to a modem yet, you can still drop Frank a line the old-fashioned way. Write to: alt.comms.stf, ST FORMAT, Future Publishing, 30 Monmouth St, Bath, Avon BA1 2BW, or e-mail your questions to: frank@tachyon.demon.co.uk, or Frank.Charlton@adlib.centron.com.

ISSUE 73 AUGUST ST FORMAT



Contrary to popular misconception, GEM programming is not only for C fans – assembly programmers can do it too. Don Maple explains.



t's a common mistake to assume that GEM is far too labour-intensive to be viable in assembly. Nothing could be further from the truth. GEM programming in assembly is as easy – or as difficult – as in any other language. Besides, a GEM program in assembly is not only highly streamlined, but also considerably shorter than an equivalent high-level language version.

COMPONENTS

GEM itself has two components. The VDI (Virtual Device Interface) is the lower level responsible for things such as graphic primitives – circles, lines, etc. The AES (Application Environment System) builds on the VDI to create windows, menus and so on.

All communication with GEM is done by using several data structures or tables. First of all there are two 'control and command' arrays:

global: DS.W 15 ;global array control: DS.W 11 ;control array

Although the global array contains some interesting internal information, we'll be manipulating the control array more often. That's how we tell GEM what to do.

In addition, there are three pairs of arrays used to pass data to GEM and, conversely, receive data from it:

intin:	DS.W 128	;general input array
intout:	DS.W 128	;general output array
addrin:	DS.W 128	;address input array
addrout:	DS.W 128	;address output array
ptsin:	DS.W 128	points input array
ptsout:	DS.W 128	;points output array

All of these structures are normally composed of words, with the exception of address arrays, which are normally longwords. INT arrays contain general parameters and data. PTS arrays are used to specify and obtain 'points'. Each 'point' is defined by two coordinates, x and y, so PTS arrays normally contain pairs of words. Finally, ADDR arrays contain longword addresses. The exact layout of all these arrays is beyond the scope of this article, but will be specified in the GEM reference book you use to obtain the function opcodes.

The above structures are accessed through yet another table/array called the parameter block (PB). There are two, one each for AES and VDI:

aespb: DC.L control,global, intin,intout,addrin, addrout vdipb: DC.L control,intin, ptsin,intout,ptsout

Your assembler may have a different syntax, but each entry in a PB is a pointer to the corresponding array. You may have to enter these pointers in brackets: '(control),(global)' etc. The order of these pointers is essential, even though it's inconsistent.

GEM CALLING...

To invoke these structures, fill

out the arrays with data as required by the function you wish to use. For actual function opcodes, refer to your GEM reference. Both AES and VDI

; call VDI				
;				
vdi:				
<pre>move.1 #vdipb,d1 moveq.1 #\$73,d0 trap #2</pre>		VDI	parameter	block
rts				
,				
; call AES				
,				
aes:			Here to all	
move.1 #aespb,d1		AES	parameter	block
move.w #\$c8,d0				
trap #2 rts	;GEM			

; initialise application ; initapp: move.w #10,control ;APPL_INIT opcode move.w #0,control+2 ;INTIN array is empty move.w #1,control+4 ;one INTOUT value - app id move.w #0,control+6 ;no address input

move.w #0,control+8 ;no address output bsr aes ;call AES move.w intout,apphandle ;save app handle, error? bge getgrh ;no

(and	; set clip	ping rectangle	
	clip:		
SEE	move.w move.w move.w move.w move.w move.w move.w move.w	<pre>#129,control #2,control+2 #0,control+4 #1,control+6 #0,control+8 virhandle,control+12 #1,intin clipx1,ptsin</pre>	<pre>;vs_clip opcode ;two PTSIN values ;no PTSOUT values ;one INTIN value ;no INTOUT values ;device handle ;flag: 1=clipping on ;x coor</pre>
Ē	move.w move.w move.w bsr	clipy1,ptsin+2 clipx2,ptsin+4 clipy2,ptsin+6 vdi	y coor popposite x coor popposite y coor

are then called through TRAP #2 as shown in panel One. Just to be perfectly clear, panel Two gives an AES call which every GEM application must start with. Finally, panel Three gives a VDI call that any application wishing to write to a window must also use. Send your queries to Don Maple at: Assembly Line, ST FORMAT, Future Publishing, 30 Monmouth St, Bath, Avon BA1 2BW or e-mail them to: donm@ucon.gun.de.



Mac Marsden dons his rollerblades and twirls around the screen, producing circles and spirals galore. The ST FORMAT team is impressed.



TIME TO SLEEP I want to put the date on screen in the format MM/DD/YYYY, but all I can generate at the moment is DD.MM.YYYY.

Also, I want to limit the screen output of a mathematical formula to four characters, ignoring the decimal point. Is there a *GFA Basic* command to do this? If so, please help me get a good night's sleep. Edward Hawley, Aberdeen

Edward, get your nightcap out. The way to control the DATE\$ output in GFA Basic is to use the command MODE n, where 'n' is a number between 0 and 3. If you examine the panel below you can see that MODE 1 is the command you want. Place it at the beginning of your program.

DEFNUM n placed before a print statement restarts the output while rounding up/down to the number of places you wish to use. The following short listing should help:

FOR F=10 DOWNTO 4 DEFNUM F PRINT 100/6

NEXT F

The program starts by printing the result of 100/6 to 10 characters (16.66666667), and ends by printing only the first four characters (16.67), rounding up the last digit in each case.

There are four modes available for altering the output of the DATE\$ command.

Mode	Using	Date\$
0	#,###.##	DD.MM.YYYY
1	#,###.##	MM/DD/YYYY
2	#.###,##	DD.MM.YYYY
3	#.###,##	MM/DD/YYYY

TAKE A DRIVE

I want to examine all attached drives/partitions, while at the same time being able to change directories and find how much free space is available on any particular drive. Stephen Tailford, Canterbury

Take a look at the By your command panel to see how to do this. Be careful to get filenames and pathnames correct if you are going to delete or move files, or you may end up deleting or moving the wrong files.

IN A SPIN

I would like to draw or plot spirals on the screen, but I have been unable find the correct command(s) in *GFA Basic*. Is there a command or routine that enables me to do this? John Bunyop, West Lothian

John, this isn't really the simple task you seem to think it is. First, you have to draw a circle without using the CIRCLE command, then you need to alter the radius to create a spiral.

In Listing 1, the outer 'G' loop goes through the circle function twenty times. The command radius=RAND(100) generates a

> number between 0 and 100 that gives the radius of the circles. The 'F' loop loops through from 0 to 2*PI in steps of 0.03 (the starting point of our circle to the finishing point. Try altering the step

BY YOUR COMMAND

The following GFA Basic commands enable you to manipulate drives, directories and free space:

DFREE(0) returns the free space on the currently selected drive.

DIR ("path") prints the catalogue found in a specified path. For example, DIR a\$ where a\$="A:\" or any other path, such as "D:\STFORMAT\GFA".

CHDRIVE n where 'n' is a number (0–16) or a letter (A–P). CHDRIVE

size). The 'x and y' lines work out the co-ordinates for the point to be plotted. **PLOT**

320+x, 100+(y/2) centres the circle on screen, while (y/2) maintains the circle's shape (try 100+y). Note that these values are for a medium res display. REM Listing 1

FOR g=1 TO 20

radius=RAND(100)
FOR f=0 TO 2*PI STEP 0.03
 x=radius*SIN(f)
 y=radius*COS(f)
 PLOT 320+x,100+(y/2)
NEXT f

NEXT G

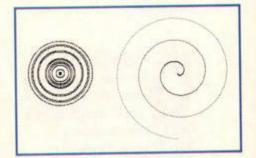
Listing 2 begins with 'radius' set to 1. Note that this time the 'F' loop is now 6*PI because we are travelling through the circle co-ordinates three times. The only other alteration I have made is that the radius alters after every pass, producing the spiral output you require. Try altering the value of radius – both the set value and the step value. REM Listing 2 radius=1

FOR f=0 TO 6*PI STEP 0.03 x=radius*SIN(f) y=radius*COS(f) 3 changes the default drive to 'C', CHDRIVE 0 is the current default drive and CHDRIVE A would change the drive to 'A'.

CHDIR n, where 'n' is the path of the new directory. CHDIR "A:\AUTO" changes the default directory to AUTO. If you then use the command CHDIR "STFORMAT" the default directory is "A:\AUTO\STFORMAT". Now if you use CHDIR ".." the default directory reverts to "A:\AUTO" and CHDIR "\" takes you back to the root of drive 'A', that is "A:\".


PLOT 320+x,100+(y/2) radius=radius+0.3 NEXT f

If you examine the results in the screen grab, you can see the difference in the output between the two listings. The first produces the concentric circles; the second draws your spiral.



Spot the difference between keeping 'radius' constant and increasing it every 'F' loop.

If you have any questions, or would like to see a particular subject covered, please write to Mac at GFA Workshop, ST FORMAT, Future Publishing, 30 Monmouth St, Bath, Avon BA1 2BW or e-mail him at mac@mentor.demon.co.uk



Whatever you want, it can't be done. A gloomy Frank Charlton fails to complete his 'missions impossible', but gets in a good word for STOS.

STOS Corner

WORMHOLES

Sussex

I am writing a game in STOS, similar to WORM on the PC. I need to increase the length of the worm when he picks up the number, but I'm not sure how to do it. Ben Pope, Polegate, East

Sorry to be negative Ben, but I've never come across WORM, and nor had anyone I asked. Without a few more details as to what you want to do, I'm stuck for an answer, I'm afraid. Put what you've done so far on a disk and send it to the usual address (see below), and I'll see what I can do. Though we don't usually do this, if you include an SAE I'll make sure you get your disk back. Be warned, everyone - this is my once-a-year, not-to-be-repeateduntil-next-year, generous gesture. We don't normally have time to return disks.

ACCESSORISE!

Is there a way I can compile and save a STOS program as a GEM Desk Accessory? Bob Teague, Lewisham

I'm afraid not, Bob. As we've said before, STOS ignores GEM totally, relying on its own custom routines to drive the mouse, read the



If you want to write Accessories, you'll need another language. Try C, then you can send your questions to Mac Marsden as well!

Placence and the second	Nacra Compands Cursar keys Function keys Accessories Pocket calculator	0
AltTheor_dial; int disct.mo; int finished resource file M/ if (instr.laad resource file M/ if (instr.laad resource file // check if error M/ print("fatal error. exitt0)	Print file Relo Base file Pelete file	
> /* Address of form called BD sdr_dial = rs_addrdial(DIAL)	**	
/# dram the dialog box #/ rs_dramdial(adr_dial);		

HiSoft C, interviewed yesterday. When asked about alleged liaisons with STOS, C told us, "No comment".

keyboard and suchlike. GEM Accessories can be troublesome to write at the best of times, due to the nature of TOS. If you want to get into it, you'll need a more 'operating system-friendly' programming language, such as GFA or HiSoft BASIC, or C. HiSoft is especially good, with full GEM toolboxes to take the pain out of GEM work.

ALL AT C I have been following Mac Marsden's C tutorials recently, and experimenting with the *HiSoft C Interpreter*. I understand that it isn't a compiled language, but if I bought a full C compiler, could I write small routines which I could then link into my *STOS* programs? I know you can link assembly language routines, but that's all Greek to me. Dipesh Kandola, Bradford

A Unfortunately not, Dipesh. When you use assembly routines with STOS, you're not actually linking in the true sense of the word. Real linking is used by assemblers or C compilers to make other routines accessible to a program when it's compiled or assembled. With STOS, you load a pre-assembled piece of code into a STOS Memory Bank, and execute it when needed. Since you can do that in either Interpreted or Compiled mode, it's not linking. I don't think it's possible to do this with compiled C routines, but I'd love someone to prove me wrong!

WHERE IS...

Whatever happened to Francois Lionet, the author of STOS? Do you think he'll ever update STOS to work properly on the Falcon030, and write some new commands for it? Mark Ross, East Dulwich

The last I heard, Francois was in the Army, doing the French equivalent of National Service. I haven't heard anything since, but it seems doubtful that we'll see anything STOS-related from Francois. The future of STOS lies with us – the users. Every major STOS development since STOS-3D has been independently written – just look at the Missing Link and Control 3 extensions.

GAME ON! Ve been learning STOS for about a year now, and I'm starting to feel confident enough to tackle a game idea I have, which I want to release as shareware. I'm beginning to lose confidence though, as a number of people have told me that STOS isn't good enough for anything other than simple PD



HERO, a commercial game written in STOS? Shurely shome mishtake?

games. Is this true? Should I bother trying? Dan Kirk, Portsmouth

In a word – go for it. Oh, that's three words. Nevertheless, you shouldn't let other people put you off something you want to do.

STOS has been used numerous times for commercial and commercial-quality games. Just look at the wonderful platformer, HERO. It had very good reviews when it was released, and only afterwards was it discovered that it was a STOS program! Written by our own Tony Greenwood, HERO had so much hard work behind it that it didn't shout 'STOS!' like so many PD games.

If you followed Tony's recent tutorial series (STF 71-72) you'll have picked up some tips on game writing. Don't let anyone get you down, just get into it, and let us know how you get on.

You can write to the indomitable Frank Charlton at: STOS Corner, ST FORMAT, Future Publishing, 30 Monmouth St, Bath, Avon BA1 2BW or e-mail him at: frank@tachyon.demon.co.uk, or Frank.Charlton@adlib.centron.com.



Mac Marsden looks once more into his crystal ball, finds out how to manipulate text, and creates a simple address book program in *HiSoft C*.

HiSoft C Centre

et's get straight into some code this month. Examine the function in Panel one, which enables you to input a single character from the keyboard and then display it on your monitor. The sign %c indicates to both the scanf & printf statement that 'a' is a character variable. Strangely, if you alter char a; to int a; you get the same result. The character is stored in 'a' as an integer number and only converted into a character by the printf statement %c.

The code in Panel two takes it one step further, enabling you to enter a whole word. You are reserving 80 memory locations with char b[80], so the word could be up to 80 letters in length. Try entering two words separated by a space and see what happens. The scanf statement only picks up the first word, because it sees the space as white noise and ignores anything after it.

You could alter the command to look something like scanf ("%s %s %s", &b[0], &c[0], &d[0]), where c and d are character variables, but what you really need is a command that allows a line of text to be input. In Panel three I have removed the scanf statement replaced it with the gets() statement. This allows a single line of text to be entered. Any keyboard character is accepted using this method. Now we can look at the

main()

char a ; /* initialise a as a character variable */
printf("\nPlease enter a letter, then press
 return\n...: "); (all one line)
scanf("%c",&a); /* wait for letter to be input (%c)
 and place it in location &a */ (all one line)
printf("\n\nThe letter you selected was [%c]",a);
evnt_keybd();

main()
{
 char b[80] ; /* class b as a character variable */
 printf("\nPlease enter a word, then press
 return\n....: ");
 scanf("%s",&b[0]); /* we must show the first location
 of b[], i.e. &b[0] */
 printf("\n\nThe word you selected was [%s]",b);
 evnt_keybd();
}

main()
{

char c[80] ; /* class c as a character variable */
printf("\nPlease enter a sentence, then press
 return\n....: "); (all one line)
gets(c);

printf("\n\nThe sentence you typed in was:\n
 [%s]",c);
evnt_keybd();

basics of an address book program where personal details are input and then printed on to the screen (Panel four). stf

main()

1

princi (mentiocian meno (o	
gets(c[0]);	
<pre>printf("\nSurname: ");</pre>	
gets(c[1]);	
printf("\nAddress\nStreet:	"); The address book
gets(c[2]);	
	program in action.
<pre>printf("\nTown: ");</pre>	Street! 38 Honnouth
gets(c[3]);	Town! Bath
<pre>printf("\nCounty: ");</pre>	County: Aven
gets(c[4]);	Post CodeBA1 20H Tel: 01225 442244
printf("\nPost Code: ");	Remarks: ST FORMAT - & GREAT COMPUTER MAG.
gets(c[5]);	
printf("\nTel: ");	Address No. 1
	Address Hac Hargden
	A Th Boll 28H
	ST FORMAT - A GREAT COMPUTER MAG.
are printing to screen what	and the entries of
the program is expecting to	have entered and the gets(cro -
printf("\n\nAddress No.	1");
printf("\n\n\nName : %s %	s.", c[0], c[1]);
printf("\n\t\t%s\n\t\t%s\n	ht\t%s", c[3], c[4], c[5]);
printf(")pTelephone No. %	s.".c[6]);
princi ("\nkemaiks \nes , C	at the data on the screen. The
/* The printf statements pri	ne che data on the serectors
%s within the statement is e	opecting a string of characters.
In the line: printf("\n\t\t%	s\n\t\t%s\n\t\t%s\n\t\t%s", c[3], c[4],
the first to will tak	
<pre>printf("\nTel: "); gets(c[C6]); printf("\nRemarks: "); gets(c[7]); /* The printf statements are printing to screen what the program is expecting to 1 7]) statements are being use printf("\n\n\nAddress No. printf("\n\n\nName : %s %s printf("\nAddress:\t%s", C printf("\nTelephone No. %s printf("\nRemarks\n%s", C /* The printf statements pri %s within the statement is e</pre>	<pre>1"); s.", c[0], c[1]); c[2]); n\t\t%s", c[3], c[4], c[5]); s,",c[6]); [7]); nt the data on the screen. The expecting a string of characters. s\n\t\t%s\n\t\t%s", c[3], c[4],</pre>

The three paragraph's marked with /* */ can be omitted from the code, they are only there to explain what the program is doing. Do not forget to make a lot of notes when writing your own programs.

from c[4] and the third from c[5]. The '\n' says print on a

new line and the '\t' says tab in x spaces. /*

If you have any questions, or would like to see a particular subject covered, please write to Mac at: HiSoft C Centre, ST FORMAT, Future Publishing, 30 Monmouth St, Bath, Avon BA1 2BW or e-mail him at mac@mentor.demon.co.uk.



The Score

Free the twiddly bits, eh? Andy Curtis liberates a new range of MIDI samples, busts a bit more jargon and rounds up the latest music news. Stay tuned...

Logical upgrade

EMAGIC IS ABOUT TO bring out a new version of its flagship sequencer, *Logic*.

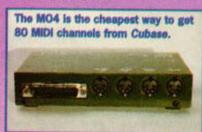


Version 2.5 will represent a major upgrade from *Logic 2*, but details are not yet available. You can expect to see it shipping in three to four months. Sound Technology is the sole UK distributors of *Logic* – call = 01462 480000 for more information about *Logic* 2 and its successor.

Logic 2 (left) will be succeeded by version 2.5 in about three months time.

MO4 MIDI EXPANDER

£149, System Solutions = 0181 693 1919



If you'd like to add extra MIDI ports to your system, but have been put off by the cost, take a look at Soundpool's MO4. It provides *Cubase* users with four extra MIDI outputs, giving a total of 80 MIDI channels. This should be enough to satisfy even the

most demanding musician.

The unit comes complete with a 7.5V DC power adaptor and plugs into the printer port on your ST, TT or Falcon. You need MROS 3 or above to use the supplied Cubase driver (there is no output driver for Logic at present). Simply drop the file into your MROS folder and the MO4 is ready to go. Next time you load Cubase you will notice there are four extra output options in the Output column.

This piece of hardware is simplicity itself to use and adds considerably to the sequencing power of Cubase.

STF RATING: 89%

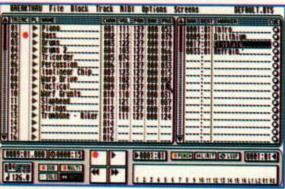
GM Falcon synth

SYSTEM SOLUTIONS IS developing a General MIDI synth that will run as software on the Falcon. There is still some work to be done, but it should be released by the end of the summer if all goes well. The sample engine copes with the required 24-note polyphony while managing a replay frequency of 33KHz. There are even facilities to customise the available samples, or replace them with your own, for any number of weird and wonderful effects. The package is provisionally set to ship at £49.95, making it superb value. You can contact System Solutions on = 0181 6931919.

No breakthrough

BREAKTHRU 2 OWNERS hoping for a new version of this excellent program will have to wait for quite some time yet, according to Software Technology in Manchester, which produces the program. Breakthru 2 is still selling well, so there are no plans to release a major update in the near future.

That said, Software Technology is looking for ways to improve the program, but nothing has been finalised as yet. However, it is still marketing its range of sequencers for the ST, from Sequencer One Plus upwards, so if you're interested in a cost-effective ST sequencing package, give Software Technology a call on **a** 0161 2362515. Breakthru 2 currently costs £129.95.



Despite its healthy sales, there are no plans for a new version of Breakthru in the near future.

MIDI JARGON ULTRA-BUSTER PART FOUR

Our fourth delve into the murky world of MIDI jargon reveals the following:

Out

The socket on a piece of MIDI equipment which provides outgoing MIDI information from that piece of equipment. This is different from Thru which just duplicates the incoming MIDI data.

Overdub

To add a new part to an existing recording. Many musicians like to work this way. Start with the drums and then add the bass, keyboards, guitar and vocals. All these additional parts are called overdubs.

Pan

Often confused with balance. Pan controls the stereo destination of a mono input. A microphone input can, therefore be panned to the left, right or centre of the stereo image despite being a mono sound source. Balance changes the emphasis of the entire stereo image from left to right.

Patch

Often refers to an individual sound on a synth. It can also mean the setup of a bank of sounds. More literally, it means the connecting of one item to another. An audio patchbay, for example, controls the destination of a sound being fed into it. The use of an audio patchbay is to be able to change that destination easily.

Polyphony

Two or more sounds sounding at the same time on one synth can be said to be polyphonic. The polyphony of a synth is the number of notes it can sound simultaneously. The common values are 16, 32 and 64. Do not confuse this with multitimbrality, which is the number of MIDI channels addressable simultaneously.

Program change

The mechanism by which sounds can be switched on a synth via MIDI from an external source. Commonly you would use the program change number on your sequencer to select the sound you wished to record with. Whenever you access that sequence it will send the program change number out to select the correct sound. A proproved and proproved and proproved and proproved and proproved and proproved and MIDI TUTORIAL

IT DON'T WORK!

I was recently given a program by a friend of mine, which he said would run any MIDI file at all. I ran the program on my 2MByte STe and loaded a MIDI file, but when I played it it didn't work! It didn't crash or anything but nothing came out of the speaker (except for a slight buzz).

As this program is PD, it is probably rubbish. What program do I need to get to play back MIDI files properly? I have no difficulty playing MOD files. James Tarrant, Derby It may be, James, that you have misunderstood the concept of MIDI files. They are not self-contained tunes like MOD files. Instead, they contain sequencer data which can control external synthesizers.

At present, there is no software to enable the playing of MIDI files on the ST, although there may well be some for the Falcon out shortly. The way to achieve this is to make the Falcon into a kind of synthesizer as well as a MOD player. Unfortunately the ST's sound capabilities do not stretch to this.

As for PD being rubbish, I

disagree strongly. There are a great many excellent programs in the public domain.

HEAVY METAL

Whatever music I play on my ST comes out like heavy metal distortion. I have tried turning the volume down on my monitor, but that has no effect.

I took my computer downstairs to my Dad's hi-fi and plugged it in with the leads from the cassette deck. The sound was good, but still distorted on the monitor. Is this because the monitor is broken, or is the sound through the monitor plug wrong? What should I do? Peter Friend, Gloucester

If the sound is OK when taken from the phono sockets on the back of your STe, the problem is probably your monitor. If you can, try another monitor to make sure that it is just your monitor causing the problems. It may be that the speaker itself is damaged or completely blown.

If it is your monitor, you'll probably find that replacing it is almost as cheap as getting it repaired, and easier to organise.

TWIDDLY BITS

£19.95 each, Keyfax Software, = 01734 471382

Twiddly Bits: two fantastic disks of superb guitar and drum effects.



MIDI files aren't just fun to listen to, they can teach you a lot about sequencing, too. This is where the *Twiddly Bits* series comes in: it condenses all the tricks of the trade on to a number of specialised disks, providing you with the sequence bites that you need to beef up your own music.

We looked at the disks covering drums fills and guitar effects. The latter covers every guitar style from rock though blues to folk, and even Spanish Flamenco. It contains individual MIDI files for each category, plus a big Cubase arrangement file containing every category. The tracks each feature ten to twenty segments with individual licks and variations. Examples of strumming, picking and solo breaks are included. Almost without exception these are effects which would be impossible to create by using a conventional MIDI keyboard – they were created by professional guitarists using the Roland MIDI guitar pick-up.

The results are spectacular. Using the Korg X3R in GM mode, many of them are indistinguishable from the real thing. The only weak point was the strumming effects, which are a little chopped and lack depth. Because strumming relies heavily on the strings ringing together, MIDI instruments find it difficult.

All the other segments are eminently usable. One thing to note when changing notes to fit with your own music is that you must make sure that they are possible on a guitar. The more 'impossible' your sequences become, the less believable your music will be. Overall, the guitar effects were a delight to play with, and they do provide access to specialist effects that would otherwise be impossible.

The drums and percussion disk is likewise filled with MIDI files in different styles. There is one long MIDI demo file with many segments joined together to give you an idea of the range available, as well as individual tracks in each of the styles. The tracks include patterns suitable for looping as well as fills and drum breaks which you can spread liberally through your music.

All the drum patterns are very well played, and they sound convincing when used in original pieces. They are, if anything, easier to work with than the guitar effects as there are no pitched notes to contend with. Whatever style of music you specialise in, there will be something here for you to make use of. Definitely recommended.

All of the files on these disks include embedded program change numbers designed to work with GM MIDI synths. If you do not wish to use the GM MIDI sounds, you will need to remove them using your sequencer's edit page or a MIDI program change filter. The Twiddly Bits disks are

polished, professional and very affordable. They are in standard PC format, so your ST will read them with no problem, and they offer powerful MIDI tools for those wishing to improve their compositions. As such, they represent an interesting way forward for the MIDI file market. We were very impressed.

> STF RATING: 92% (Guitar) STF RATING: 81% (Drums)

ENDS	DWN 1 UP 1	UP 2 BNDLICKT
LUESLICES	BL/LICK1	BLACK2 BLACKS
LUESBUTTS	EL/REF1	OL/R#T2
BOKEN CH	EROREN 1	BROKEN 2
NORDS 1	C (6) H	Charles and the second
MITS	C/PATT 1	C/PATE2
STRUMS	C/STRUM1	C/STRUP
NBS	BL/END 1	BL/END 2
MERPICK	F/FK 1	F/PK 2
NEK STRUM	FOLK 1	FOLK 2
UNRIES	084//L 1	DIM/FL 2
INK RIFFS	FUNK 1	FUNK 2
AZZ LICES	the same of the sa	AZ JEALOKS JEALOKA
ZZ MITS	J2/REFT1	
NZZ STRUM		H J/STRUM J/STRUM
INES		LINK & LINK 4
ATTN	L/STRUMI	
asc	BL/NT 1 BL/NT	
OCK LICKS	RALEK 1 RALEX	
NCX RIFFS	R/REF 1	
OCH STRUM	R/STRUMI	
UDES		RE PAUSU SMIN/FSI

Take a look at the wide range of styles available on the guitar effects disk.

Punch

A means of activating and deactivating the record function whilst playback is taking place. Often operated from a footswitch or automated by computer, punch in and out enable you to record a precise section of music into a sequence or multi-track tape.

Quantize	OFF		
Corrects sequenced	64T	64	64.
recordings by moving	32T	32	32.
the notes to the near-	16T	16	16.
est predetermined	8T	8	8.
beat. If the quantize	4T	4	4.
A typical range of quantize values on a software	21	2	2.
sequencer.	1T	1	1.

value is set to eight (quaver) then all notes played in will be moved to the nearest quaver in the sequence. This can make your music sound mechanical, so use it with care.

Quit

Something you should never do. Keep at it.

Real-time entry

The process of recording MIDI events by playing them 'live' on a keyboard or other MIDI input device. The opposite of step entry.

Recording

The process of storing sound on any sort of medium. This can mean both MIDI, standard analogue audio and digital audio data.

THE SCORE

Each month The Score brings you the latest ST-related MIDI news and reviews, and answers your MIDI and music queries. However, we need your comments and suggestions to make The Score even better. Is there something you'd like to see a tutorial on, for example? Tell us what you'd like to see, and we'll do our best to provide it. Write to: The Score, ST FORMAT, 30 Monmouth St, Bath, Avon BA1 2BW or e-mail Andy at: andy@adlib.co.uk. **GET YOURSELF** connected.

urenet

Over the last few months, ST FORMAT has been expounding the virtues of the Internet. Proud boasts have been made about the impact this electronic media will have on all our lives. Now that future has arrived! ST FORMAT has stepped on to the Net with its very own page on the World Wide Web.

The ST FORMAT home page enables you to check out next month's features, e-mail the team, search for back issues, pick up the latest news, buy mail order products, take out a subscription or even read reviews of the latest PD.

As well as ST FORMAT, FutureNet also carries snippets and features from other Future Publishing magazines, including .net, Edge, Ultimate Future Games, Future Music, Total Guitar, Classic CD, Cycling Plus, and MBUK. So why not pay us a visit soon?

File Edit Diew Go Bookmarks Options Directory Relp

near the 'Oood News' me

Net news

FutureNet : ST Form& Issue 72, July 1995 - Contents page

STF News

Nick Feers brings you the latest Atari news ...

are builting with all the latent serve and goostly, as per serval. A load of Jagma ded that month, and row zerv sections should be smithtle by the teacrogram of persons are a section on the Amer Persona is sogniar reducer, according to as the Web page). You can accord the Amer Web page by pointing your between the Web page).

Koven here

Answers

Virus Guide

Sile Edit View Go Bookmarks Options Directory Help Location: http://www.futurenet.co.uk/computing/stformat.html FutureNet : ST Format

> The world's biggest-selling ST magazine Welcome to the ST FORMAT home page, the Web centre for the world's biggest-selling ST magazine. Our mission is to being you news and reviews about every piece of software and hard ware produced for the ST, STE and Falcon, as well as practical, creative and technical advice to help you make the most of your Atari computer.

> > le Edit Piew 60 Bookmarks Options Directory Hel

What's it all about?

used by terms like Red Book, issuin and quad-speed? If so, take a stat the ST FORMAT guide to ROM of the ST FORMAT guide to

no exception. If you're to the

intering books - The Standards

et : ST Format Issue 72, July 1995 - The modern rev

Each month, ST FORMAT carries a double-density disk featuring well over 1.25 MB yes of the latest and greatest software from around the globe. To discover just what ST FORMAT has to offer you, check out the pages held here on FutureNet. We think you'll like what you see 2/201

ORMAT

http://www.futurenet.co.uk

The ST

file Edit Diew Go Bookmarks Options Directory Help

and to Chiny Package

ep your disk collection safe - Fart one of our gu otacting yourself from computer viruses.

at see they end how do they run.

FutureNet : ST Format Issue 72, July 1995 - Contents page

FORMAT Web pages (as seen from an Apple Mac).

12 6

Get offline

It's good to talk, but it's better to keep your phone bills down. We explain how the offline reader *KIVI* can help you do just that.

he Internet may be the hottest thing since the last hot thing, but Bulletin Board Systems still have a lot to offer. There are plenty of files to download, and the message bases are an excellent way of staying in touch with the Atari community.

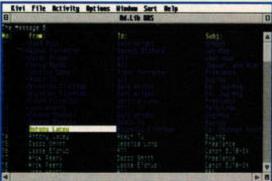
However, reading and replying to messages online is guaranteed to triple your phone bill. Using an offline reader is a far more sensible option, so last month we put *KiviQWK* on the Cover Disk.

To use it, you'll need a couple of other bits and bobs as well. Mail packets are compressed to save download time, so you'll need an archiver. *Kivi* supports ZIP, LZH and ARC formats, but you should choose LZH or ZIP – ARC is old and slow now, with very poor compression. There's little to choose from between ZIP and LZH, but most people seem to prefer ZIP. The latest versions are 3.10 for *LHarc* (LZH) and 2.6 for *STZip* (ZIP).

Next, you'll need a text editor capable of saving raw

Rerk Paties		
als directories:		
ecket:		_
	Herk Peths min firstaries: -mathet: watet:	ala firstaries:

Setting Kivi up is a piece of cake – just click to choose a new directory.



Kivi is fully mouse-controlled, so navigating Message windows is a doddle.

ASCII files. *Everest* and *Edith* are good choices – both are shareware, and available from any BBS.

Get set up

To set up Kivi, go to the Options menu and choose Work paths. Kivi automatically sets itself up to use two folders called WORK and REPLY, which it creates for you. If you have a hard drive you can leave these. If you're running from floppies, you might want to point these at a RAMdisk, to speed things up. The default QWK-packet and Reply-packet folders should be the ones you've set your comms program up to use, so Kivi can find

mail packets. Next, choose Packers from the Options Menu. *Kivi* knows the

commands

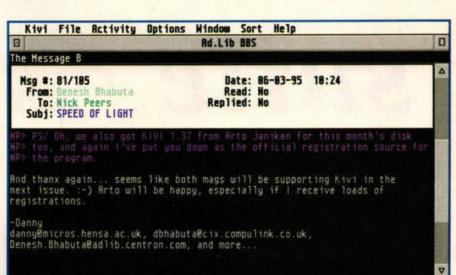
needed to

extract and compile archives, so just tell it where your archivers are – double-click on the line to bring up a file selector. Use the box to the left of the archiver entries to tell *Kivi* which archiver you want to use for packing replies. Make sure it's the one you specified while online to your BBS (see the Getting online panel on the right).

Finally, nip back to the Options menu, choose Editor and double-click the line to show *Kivi* where your favourite text editor is. Select Save options, and you're done.

Get your mail

Once you're set up, nip online and grab yourself a mail packet. In *Kivi*, selecting Unpack from the File menu will make a file selector pop up.



Kivi makes message reading easy, thanks to its full use of GEM windows.

Choose your mail packet, and *Kivi* will then automatically call the archiver and decrunch the packet.

Once that's done, *Kivi* opens a window showing the available Message areas, and a status line tells you how many unread messages there are. Choose an area, and doubleclick on it. *Kivi* then opens a window with the message headers in, showing who the

> messages are to and from and a subject line.

Doubleclicking on the first message will open a window with the message in.

Use the left and right arrow keys to move to the previous and next messages, and press [Escape] or close the window to return to the Message list window. The same keys apply to all windows with one exception – you'll need to click the Close box to close the original Area list window.

To reply to a message, select Reply from the Activity menu, or hit [Alternate][R]. *Kivi* calls your text editor, with the body of the original message quoted using the > char-

acter. Once you've finished your reply, save and quit the editor. *Kivi* gives you the option of editing again, sending or aborting.

To send a new message, select Write from the Activity menu. *Kivi* will then open a dialog box with fields to fill in for subject and the person to whom the message is addressed. Clicking on the To: box opens a pop-up dialog containing names you often send messages to – these are stored in a file called KIVI.NAM which you can edit with any text editor. After that, it's the same procedure as replying to a message.

Get packing

When you're finally ready to send your messages back to the BBS, click on Pack replies in the File menu. *Kivi* calls your archiver and compresses everything into a special REP packet. If you're calling Ad.Lib, the file would be called AD_LIB.REP, for example. This is the file to upload back to the mail system on the BBS. The BBS will decompress it and place your messages in the right areas, ready for everyone else to read.

If you want to get in touch with us, try any BBS which supports the NeST or FishNet mail networks, and look for the special *ST FORMAT* area – messages written in here are distributed to every other BBS in the network, so you can stay in touch. Fire up *Kivi*, and let's see you online! *stf*

GET ONLINE

We don't have the space here to explain how to set yourself up on a BBS to use the QWK mail system. The three main BBS systems for the ST – RATSoft, QBBS and Octopus – all have very similar systems. Most SysOps will have a help file you can read or download, and if they haven't, they should be willing to help you set up for the first time.

Replying to messages online is guaranteed to triple your phone bill



Get to grips with the powerful Disk Opus from Cover Disk 71. Nick Peers shows you how to take control of your disks and reorganise your files.

isk Opus combines several useful utilities in one program. It enables you to view text and pictures or play music files (including MODs). You can find out about your system (for example, it can tell you how much memory you have), check the current state of your drives, and print out files and directories for reference.

When you first load *Disk Opus* you'll be told that the configuration file hasn't been found. Don't worry, the program works perfectly well without one. However, accessing Setup from the main screen enables you to configure *Disk Opus* to meet your particular requirements. You can alter the colours to make the text more readable, or alter the display frequency from 50 to 60Hz, making the image larger and steadier. You can also set

Disk Opus to install a virus protector boot sector when formatting disks.

Playing tag

Most of *Disk Opus's* functions are self-explanatory – the annotated screen grab shows you which function does what. It's worth noting that certain functions – such as Tag all, Untag all and Disk info – can be used on either the source or destination directory by clicking on the relevant option with the left or right mouse button respectively.

Other options, including move and copy, can only be



The configuration screen for Disk Opus in an attractive shade of blue.



You can view GIF, TIFF and any other pictures from within Disk Opus if you have the software.

performed from the source directory to the destination directory. To save time you can swap them around by clicking on the Swap button.

Playing T-Rex

Use the cursor keys to move around the document when viewing files. The left and right cursor keys move a page forward and back respectively. Press [Esc] to return to the main screen.

Disk Opus also supports a variety of musical formats, but it's important that you specify the right file type – otherwise the program may crash.

Although *Disk Opus* only supports six different picture formats internally, you can link it to other programs in order to view up to four different file formats. Just click on the 'View pic' icon with the right mouse button and specify the file path to the required image viewer (don't forget to save your selections as part of your set-up though).

If you're serious about delving deep into *Disk Opus*, load the accompanying text file into its ASCII viewer and read through at your leisure. *Disk Opus* is a fantastic program, and high resolution users should note that the author is willing to create a monochrome version if the demand is there. *stf*

FORMATS

Pictures: SPU, NEO, PI1/PI2, PC1/PC2, CA1/CA2, IFF Music: Mad Max/Lap, Count Zero, TAO, David Whittaker, Lap (Old LAP), Jedi, Blipp Blopp, MODs Packers: Atomik, Ice.

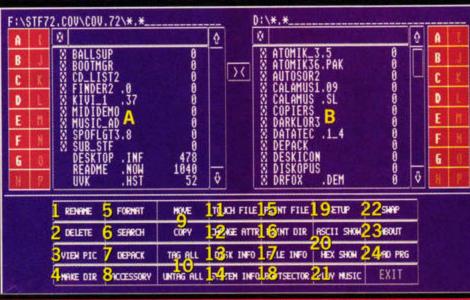
THOSE DISK OPUS FUNCTIONS IN FULL:

A Source directory. B Destination directory. 1 Rename file: enables you to use

certain characters not usually supported in filenames (such as '+'). 2 Delete selected file(s). 3 View pic: Disk Opus supports various low and medium resolution pictures. currently selected directory. 5 Format: format a disk (single or double sided, drive A or B). 6 Search: search a directory or drive for file(s). 7 Unpack packed files (Ice/Atomik). 8 Access GEM to use accessories. 9 Move or copy selected files between the directories. 10 Select or de-select all the files in

the current directory. 11 Stamp all selected files with the current system date and time.

12 Change a file's attributes.



WARNING: do not use the bootsector option as a virus killer, and don't use it to mess around with commercial programs, such as *Cannon Fodder*. ST FORMAT cannot be held responsible for damage to your disks through misuse of this function.

13 Gives information on the currently selected drive.

14 Gives system info about your Atari (TOS, memory, etc).

15 Print the currently selected file. 16 Print out the contents of either the

source or destination directory. 17 Gives information on the currently

selected file. 18 Bootsector: enables you to test,

view and alter boot sectors. 19 Configure Disk Opus to your

individual preferences. See the main text for more details. 20 Enables you to view files as ASCII

or hex: useful for displaying text files. 21 You can play a variety of music files from here, including MODs.

22 Swap the directories around.

23 Gives you information about Disk Opus, plus details about some of the commands.

24 Load and run highlighted program.

To get to grips with the PC

all these weighty tomes ...

...and you'd be talking in computer gibberish for ever more


s ...or you could just read *PC Guide*

...and your arm muscles might waste away

Let's get a few facts straight. Nowadays everyone knows you don't have to be a boffin to use a PC. Everyone also knows that PCs are the biggest thing to hit the home since the video cassette recorder. So the big question is why do all computer magazines talk to readers as if they're experts? Answer – they don't. Not anymore. *PC Guide* talks to you like real people and we talk about the things that you're interested in – we don't get bogged down with databases and we don't fill over 50% of the magazine with dull reviews. Instead, we'll introduce you to new PC applications, show you how to get more out of your PC and solve any problems that come up. In short, we'll make your PC a dream to use.

Don't miss *PC Guide*, **OUT NOW**





A whole new image

Alienate all your friends with Speed of Light, the highly-regarded image editing package from Cover Disk 72. Frank Charlton shows you how.

S peed of Light works on all Atari machines, in all resolutions. On an ST or STE, launch it in low res for the best results. On a Falcon030, you can run it in any of the Falcon's video modes except for TrueColour. You can still load TrueColour images when *SoL* is running in 256-colour mode, but they will be dithered to 256 colours. *SoL*



SoL can tidy up a grotty image easily with the Colour histogram tools.

will even run well on high-res mono monitors.

A lot of the snazzier functions are semi-disabled in the unregistered version – all the more reason to stump up the cash (send a cheque for £20 to CyberSTrider, 203 Parr Lane, Unsworth, Bury BL9 8JW).

Displaying images

On a 16-colour ST, SoL examines the colourmap of the image, and adjusts it to display more efficiently. If you've ever used GEMView in 16colour mode, you'll notice how much better SoL is at displaying colourful pics.

SoL uses a flicker technique to fool the ST into displaying more than 16 colours. You can adjust the flicker level from the main menu, using the Flicker Contrast slider.

Occasionally you'll see a warning that colour reduction has taken place because of palette limitations, in which case you'll often get a better view of your image by switching to Greyscale mode, especially on an STE. From the main menu, click on the Display button, and switch from Color to Grey.

Transformations

SoL can perform some complex image processing functions on your pictures. You can adjust brightness levels, tweak the contrast, and even apply some odd effects.

The Transforms section of the Main menu has a set of three sliders, plus a button marked Complex. Click on it and you'll see three minihistograms – one for each RGB channel. Clicking on one of them brings up the full version in a dialog.

It all looks frighteningly difficult to start with, but there are a number of filters provided on disk. Click the Load button – you'll find the filters inside the HISTOGRM folder. The filenames – BRIGHTEN, DARKEN, and so on – are fairly self-explanatory.

You too can turn friends and relatives into swollen-headed aliens with Speed of Light.

Once you've loaded a filter, you need to copy it to the other two colour channels. Click the Copy button, then use the Red, Green and Blue buttons to switch channels. Click Paste to dump the loaded histogram, then nip to the main screen and display the image to see the effects. To get the original balance back, open the dialog again and click on the Linear button, followed by Generate, for each channel.

Slideshows

To create a slideshow, click on the button marked with a double-arrow. *SoL* will remember which images you load, and add them to the slideshow. Simply click Stop recording to produce a script file, which *SoL* can use to play your slideshow. You can also determine how long images are displayed on the screen.

Saving your work

SoL can save your manipulated image in a number of formats. If you select a 16-colour format, such as *Degas*, you will be prompted to choose between saving either the main or alternate screen. The alternate one is often brightest and produces better results. Remember you can save both under different names, and compare them later. *stf*

WARP FACTOR 9

One of SoL's more amusing tools is the Warp function. Once you've loaded an image, click on the Warp button on the main Options screen. You'll be presented with a dialog box like the one below.



Clicking on the button at bottom left brings up a pop-up menu offering a choice of Warping methods. All produce different results – experiment to find the one you like best. We chose the Plateau method for our piccie of Clive (top right).

Next, click the 'Repeat' button, and switch it from Off to Periodic. You can adjust the individual Warping parameters in the dialog, but for now, just stick with the defaults. Click OK to go back to the main screen, and Display to display the image. Now you can see just how fast SoL is at these complex calculations, as your Warped image is drawn.

You'll notice that every now and then there's a blank line in your image. You haven't done anything wrong, it's merely Stuart's way of encouraging you to register. You can see how powerful Warping is, and with the full version you can save your twisted masterpiece to disk.

BOOT DISK

Turn to page 42 for our feature on hard drives. A hard drive helps you use your ST to

its full potential.

TUTORIAL

Boot disks

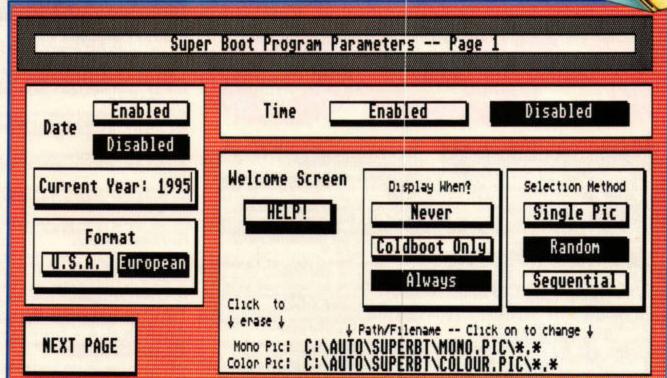
Configuring your Atari for different applications couldn't be easier. Nick Peers begins a tour of the programs and accessories you'll need for a neat start-up routine.

his series is going to show you which accessories and utilities are useful for different applications, such as desktop publishing, art and MIDI. This month we'll start by examining the programs that make the whole configuration process easier, plus some utilities you'll need whatever use you make of your Atari.

Judging from our latest survey, about half of you own a hard drive. Apart from speed, the main advantage of a hard drive is the volume of data you can store on it. However, although you can

A screen-saver like Before Dawn helps prevent damage to your monitor. This one appeared on Cover Disk 55.





Boot manager programs like the shareware title Superboot are absolutely essential if you have a hard drive. As the name suggests, it enables you to store boot-up configurations for a wide variety of applications.

store all the programs and accessories you need, you probably won't have enough memory to have them all loaded in at once. This is where the humble boot manager comes to the rescue.

Boot programs

Boot managers enable you to choose which programs and accessories

you want loaded when you first boot up. Others programs are renamed to prevent them executing.

Two boot managers stand out: *Superboot 8.1* and *XBoot 3*. Both can store your favourite configurations and load them at the press of a key – saving you time and effort.

Superboot 8.1 is shareware. Despite extras such as the ability to play a sample and display a picture on boot-up, it

THE SPACE AND RAM PROBLEM

There are two things to consider when constructing your boot disk (or drive): disk space and memory.

If you've only got a floppy disk drive, your boot disks will be restricted to around 720-800K in size, and you'll have to wait a long time for everything to be loaded into memory. However, if you have a separate boot disk for each application, there's no need for a boot manager. As far as memory is concerned, every utility and accessory loaded in demands space. It's important to realise that while many programs run with 1MByte, if you start loading in entire 720–800K boot disks you'll have no memory left for the application itself. There are two options: either limit yourself to a few small utilities, or upgrade your machine to 2MByte or more.

has the annoying habit of refusing to load accessories the first time you start up, forcing you to re-boot.

The commercial offering, XBoot 3 (£29.95, from HiSoft = 01525 718181) is far more versatile. You can easily change the running order of your programs and even load in different DESKTOP.INF

> configurations – excellent for getting to the program you want quickly and easily. Also in its favour is its compatibility with pro-

grams like *MagiC*, *Ease* and *SpeedoGDOS*.

Utilities

Chameleon makes it

possible to load and

unload accessories

after boot-up

Certain utilities come in handy regardless of the application you're running. Unless stated otherwise, all the programs mentioned can be found in any good PD library. For those of you without a clock, there are many programs which enable you to set your Atari's date and time manually on boot-up. One of the easiest to use is *Set Date* (Cover Disk 66).

Another useful application is a screen-saver. This enables you to leave your ST switched on for long periods of time without damaging your monitor. The best are *Before Dawn* and *Darklord 3*, although a commercial option, *Twilight*, is about to be released (see News for more details).

Another good upgrade, especially if you own an early ST, is a new file selector. *Selectric* and *Freedom* are by far the best, offering many useful extras (see *STF* 69 and 70, respectively).

Finally, two useful accessories (if you have the memory) are *Pull Down*, which stops your menus from popping up whenever the mouse goes remotely near the menu bar, and *Chameleon*, which makes it possible to load and unload accessories after boot-up. This helps you get round the six accessories-only problem.

Next month

We'll kick off this column properly next month with a look at boot programs that can help you with desktop publishing. *stf*

ROBLEM



FREE! READER ADS

Reader

Selling ST games eg Gremlins 2, not boxed £2, Dark Fusion, not boxed £3, Karate Champ £5. THE LOT FOR £8, all original, tel 0181 8029607.

STAR LC10 mono printer with magenta, cyan and yellow

nbbons with flexi dump allowing colour printing. Approx 470 sheets tractor paper and printer stand. Buyer col-

1MByte 520 STE, Philips CM8833 colour monitor, Star LC10 printer, second disk drive, Tabby graphics tablet dust covers, desk, some games and utils £300 ono. Phone Karl 01529 414638.

MEGA ST 4MByte. 804 laser printer, SM124 Hi res monitor will split, offers, tel 01234 708845.

External 3.5inch disk drive. Original boxed games. Phone Peter 01494 461729 after 5.30pm. Crescent Galaxy for the Jag, has no instructions! Boxed

Phillips CM8833 high res colour monitor, boxed as new £150. Tel 01494 436339.

1040 STE, TOS 1.62 colour monitor, lots of software,

Software (1MByte min): MultiTos, Zeros, Cricket Captain, Frontier Eitle II and six other games £15 THE LOT (will split), also plug in 20MByte hard disk £75. Phone Kenneth on 01865 371942.

ATARI Jaguar with Cybermorph, Tempest 2000, Ralden. Quick sale, £150 ono. Phone Tommy 01236 769083.

4MByte STE, ICD Link and 270MByte Datapulse HD, second 3.5inch drive, software and loads of games. £350 ono. Write for details: John Price, 2 Farrington House, Cardwell Road, Woolwich, London, SE18 5RB.

Falcon 030 16MByte RAM, 127MByte IDE HD, 540MByte Datapulse HD, 21MByte Floptical drive and 10 x 21MByte disks. Microvitec 14inch multisync monitor. Lots of softwarel £1300 ono. Write for details: John Price, 2 Farrington House, Cardwell Road, Woolwich, London, SE18 5RB.

Outside virtual memory program, invaluable, but £30 to you! Phone Gary 01293 534415.

CASE and PSU, ideal for building hard disk, tape streamer or CD-ROM. Holds two devices £15 inc post. Phone John 01705 832145 6–9pm (Portsmouth).

ATARI 1040 STF, Sony Trinitron colour monitor, Epson 9pin printer, joystick, mouse and loads of games, utilities and ST FORMAT magazines £375, no offers/splits. Tel 01734 267852 evenings.

ATARI 520 STFM, good condition, but with no games,

4MByte STE (TOS 1.62/2.06) - £250, SM14 Mono

Monitor £60, ICD Link with cable and software £60, £290 for computer and monitor, £320 for all three.

Phone James 016884 569392.

hence the price £55, or swap for a mountain bike with 15 gears. Phone Tom 01535 681051.

ATARI 4MByte memory board for the Falcon £70.

1040 STFM, TOS 2.06, with manual, mouse, joystick.

£18 ono. Phone Jamie 01603 630231.

mouse, joystick £200 ono. Phone Graham 01522 534054.

lects £70 ono. Phone Graeme on 01883 622665.

Totally free!

HP LaserJet 4P, 600dpi, 4ppm. 45 internal fonts. Very low copy count. Little home use. Boxed with manual, disks £585. Tel/fax: 01524 381581.

Software clearout! Many games (serious titles). Large collections of clip-art and fonts – will split. Atari mags with cover disks. Send SAE for list: K Hornby, 33 Ingleton Drive, Lancaster, LA1 4RA.

520 STFM 4MByte with P720B external disk drive, two mice, two joysticks, hi res SM124 monitor. Some games and some software, good condition £150 ono. Phone Owen on 01656 652675 (eves/weekends).

WANTED

ST contacts in Britain or overseas, write to: Paul

Enderson, 12 Rodney Road, Greensted, Ongar, Essex, CM5 9HN. Enclose lists, 100 per cent reply. Ultimate Ripper cartridge wanted – must be latest version and include manual. £10 paid. Contact: Bryan Jones, Brym Golau, Cymwyd, Corwen, Clwyd, LL21 ONX or tel 01490 412515.

Hi res monitor, also hand-held scanner, also Timworks II and Calamus 1.09. Contact: Jim Bakas, 8 Bee Ashford Crescent, Ashford, Middlesex, TW15 3ED or tel 0585 482702.

Activision's Bomber Flight SIM and Mission disks, buy or swap. Also wanted, Flight of the Intruder. Tel01252 314110.

The RPG Bards Tale 1,2 and 3 for the ST, can anybody help. Top dollar paid. Call Paul on 01455 823164 after 6pm.

ATARI high resolution monitor, also memory upgrade – cash waiting, can collect. Contact Allan on 01884 257487/05891 95071.

I NEED World Class Rugby Five Nations Cup preferably with manual, Phone Adrian after 3:45pm on 01548 580002.

Jaguar Games: Bored or finished it? I will pay up to 50 per cent current RRP depending on the condition and funds. Phone Darren 01524 831662.

Tactical Manager – Scottish. Phone 01993 840019. Solution TD Activisions, Hacker, Cannon Fodder hint Book, STOS Maestro sampling cart. Please write: Steve Hislop, MNY Britannia, BFP0239.

WANTED: Poolswinner Gold pools prediction program and manual for Atari. Tel 01902 722180.

Software to execute a system-exclusive sample dump from AKAI X7000 sampler to my ST. Contact: Neil Dave, 39 Trenoweth est, North Country, Redruth, Cornwall, TR10 4AQ.

For ATARI STE, Fighter Bomber, Volfied and disk. Phone John 01784 483255 anytime.

Sheet music and/or Midi files (GM) of Country and Western and MOR songs. Anything considered. Tel Chris on 01639 633715.

Software to run Blitz ATARI on my PC 720K drive. Will pay reasonable price. Tel 01206 868428 evenings. Hyperpaint II. Write to: Bill Jackson, 68 Martin St, Buckhaven, Leven, Fife, KY8 1EP or phone 01592 716176.

Multiface ST wanted. Contact Chris on 0181 6989138. Would anybody out there kindly give me a copy of Sensible Soccer v1.1 disk 2 for FREE! I will be so happy.

Contact Murat 0181 8029607. Contact wanted to swap ATARI 520 STE games. I have got Streetfighter, Zool, Altered Beast, Gods, SpeedB etc. Tel 0181 8029607.

ST book, Stacey or Portfolio needed urgently. Please help!! Reasonable price paid. Tel 0191 5269138.

Railroad Tycoon wanted desperately. Call Mat on 01530 270558.

Does anyone out there have any tips, cheats or maps for the game Towers? If you do, call and ask for lan on 01625 426186.

Supremacy for ATARI 520 STFM with instructions. Contact Ian on 01773 603029.

ST Replay cartridge wanted desperately, contact Andy on 01902 865901. Not stereo, please. Deuteros with manual, also Space Shuttle, willing to buy

or swap. Phone Dave on 01522 536478. Copy manual or instructions for Sequencer One Plus. Willing to pay a nominal fee. Phone Colin on 01253 782797/0850 991002 (mobile).

Printer driver to run my Seikosha SL96 colour 24-pin printer from my 2MByte STE. Also want colour monitor to suit same. Phone Chris 01797 223388.

Has anyone completed Hook, Elvira, Cruise For A Corpsel? Contact John 01333 450867.

Magic, Ease, Korgoi Voices, ATARI Works, HP DeskJet black/triple cartridges (NEW). No copies, originals only. Tel Robin 01522 752458 (eves).

URGENT! Copy of Sim City sought. Will pay upto £10. Phone Clive 01865 200067.

Wanted: North and South. Call 01905 767749 and ask for William.

Falcon Mission Disks 1 and 2 (original only) desperately wanted. Call Nick on 01457 834120 after 4pm.

SWAPS

Secret Monkey Island, AV88 Harrier Assault and Lemmings 2. Swap for any of the following: Shuttle, Cannon Fodder or Robocop 3. Call James 01332 882217.

Jamo CD Power 100, Speakers swap for STE anysize. Must work. Or Psion Mc400 or S3. Write to: J P Cooper, Tuby's Trailer Park, Station Road, Stanforth, Doncaster, South Yorks, DN7 5HR.

Rotring 777 Air compressor with three air brushes (boxed). Jars/masks/books/spare needles etc. For M101 File Player (ie Yamaha MDF2). Phone Chris 01639 633715.

Will swap Life and Death or Lemmings 2 for any good art package or other. Write to: Paul Brothers, 18 Cherry Orchard Crescent, Bally Lemmot, Dublin 10, Ireland. Anyone wishing to swap ATARI ST to Super Nintendo software send SAE to Mr I Hussain, 165 Ash Road, Saltley, Birmingham, B8 1DR. Around 15 original rare games in perfect conditon together with last 15 ST FORMAT's with all cover disks, for any working ATARI STE. STFM internal PSU wanted. Tel 0151 5239966.

ST contacts wanted for swapping PD games and utilities. Send lists to: Matt Smith, 6 Clarence Place, Gravesend, Kent, DA12 1LD.

I will swap my SNES (boxed) with two controllers and Mario Kart, a Gameboy, carrycase, DC car adaptor and two games for an ATARI STE (1MByte) with games. Phone Mark 01376 562934.

I need an STE. I have got a 1MByte STFM and I will swap. Needed for programming reasons. Phone Gordon on 0161 6880158.

Elite the Microprose version for swap of Campaign. Phone Gary on 01325 307362.

Willing to swap F19 Stealth Fighter, Super Monaco or Golden Axe (all boxed with manuals) for Microprose FIGP (boxed with manual). Phone Martin on 01308 421103 after 4.00pm. Western gun and gun belt only fires blanks. I want an

STE and will pay postage. Also good for American Civil War. Thanks. Write to: Mr Cadogan, 33 Holyrood Walk, Corby, Northants.

Kenwood double cassette deck (system) for ATARI disk drive and power supply or games (Flight sim/sports etc) or what have you. Or swap 1040 for above and 520STFM. Answer phone message for Danny on 0181 8592746.

ATARI 520 for a colour inkjet printer or 24-pin printer with single sheet feed. Also my Ultimate Rioper cartridge and Robinsons Requium (original) for a modem. Contact Rob Birks, 10 Ings Close, South Kirby, Pontefract, West Yorks.

Does anybody have a Microprose Formula One Grand Prix disk one and a save disk? Please send me a copy and I'll send you £4. Contact: Lloyd Hannes, 15 Darwin Close, Walsgrave, Coventry, CV2 2B2.

Does anyone want a Jaguar with Doom, Alien vs Predator and Cybermorph for £190 or to swap for a Philips CM8833MKII colour monitor (good condition) If so, write to Lloyd Hannes, 15 Darwin Close, Walsgrave, Coventry, CV2 2BZ.

MESSAGES

Articles wanted for new PD disk magazine alled Energy. Write about what you want to write about. Send ASCII on disk (returned) to: Derek, 89 Wolverhampton Road, Codsall, Wolverhampton, WV9 1PL.

Who could help me in choosing CAD spreadsheet and database programmes for my MEGA STE 4 and 48 HD2. Write to: M Horak, Boleslarska 384, 29401 Bakov nad Jizerou, Czech Republic.

Gandalf... many thanks for the map... may the light of your staff never falter... to Mordor 190. David.

PD disks only 60p each – for a limited time only. Send disk and SAE to: AGPD, c/o A Green, 6 Middlenere Drive, Wareham, Dorset, BH20 4SD for catalogue.

New! The World's First STE-only disk mag, includes all things STE-oriented and more! "E's got it" First issue £1.50. David Seaman, 49 Saunton Avenue, Harlington, Hayes, Middlesex, UB3 5HG

10–16 September 1995: ATARI fair in the Landenberghous in the village of Greifensee near Zurich (Switzerland) organised by the ATARI Club, Zurcher Oberland. For more information: C Kirsch, Am Pfisterholzli 54, CH-8606 Greifensee, Switzerland.

Could someone please tell me the correct combination for the missing 16-key clipboards for Moon Phoopel in Captive. Ring/write or whatever in utmost urgency to: Stuart Short, 18 Kent Street, Jarrow, Tyne and Wear, NE32 5AW or 0191 4301245.

Classified Ads Issue One, ATARI items to sell or buy. Send disk of mixed PD plus 25p (stamp) to 2 Avon Croft, Ossett, Wakefield, WF5 8QX.

Easy life disk for all ST's (beat the fruit machine, easy money and more). Send £5 P/O to L Parkin, 1 Watson Avenue, Brislington, Bristol, BS4 3SG.

Stellar Diskzine is the ultimate read for your ST. (83% STF 69) send £1 for issue 15 to: Mark Nobes, Newholme, Aston Road, Chipping Campden, Glos, GL55 6HR.

For your FREE copy of SCI FI Issue 2 send blank disk and SAE to: Alastair Donaldson, 2 Chapelton Avenue, Bearsden, Glasgoe, G61 2RE.

Any ST owners! Contacts wanted to swap games, PD, music etc. Especially RPGs (LS LARRY etc). Contact: Gordon, 425 Broadway, Chadderton, Oldham, OL9 8AP, FREE games to responders!

Rave music – produced on ATARI STE. Send £3 blank tape and 50p in stamps for demo tape to: Charles Wyvill, 5 Minish Loch, Maddy, North Uist, HS6 5AP.

Oil Buy DA Word now coz its da best. Available on ST and AMIGA. The rest suck. Phone 0161 4377474 and ask for Sil

USER GROUPS

Anyone interested in starting an ST user group in St lves/Huntingdon (Cambs) area? We could meet regularly to exchange ideas, help, software etc. Phone Sue Chappell 01480 464642 after 4pm.

New PD called PAJ Software is now open. Send disk and SAE for a disk catalogue to: PAJ Software, PAJ House, Shaftesbury Avenue, Cheadle Hulme, Stockport, SK8 7DB.

Would anyone be interested in joining a free ATARI user group in the Warks area. Please write to: J Dwyer, 68 Westfield Road, Rugby, Warks, CV22 6AT.

Jean Michel Jarre – for all the latest info on the ST-using French maestro read Revolution – write to Tony Dines, 122 Moor Lane, Cranham, Upminster, Essex, RM14 1ET for details.

3D Construction Kit User Group disk mag only £1. 19 Kipling Close, Lockwood, Huddersfield, HD4 5HA or tel Tony on 01484 460888. Full of datafiles, tutorials, helpfiles and more!

CHIC: The very best ATARI user group: newsletters, help advice, contacts, PD, BBS, Internet and more. SAE for full details to CCC, Box 121, Gerrards Cross, Bucks.

SALES

520 STE 1MByte, manuals, box, all leads (exellent condition), real-time clock cartridge, Mastersound 2 and Quartet, games, PD. All for £100. Tel Mark on 01733 555777 ext 2248.

Large collection of ST games for sale. If you know what you want, call Derek on 01494 438541.

1MByte STFM with WP, sequencer, £99. Poor RF display bilingual 520STFM £40. Many games, new/old, TWRITE3 £65. Many others, ring for list. Tel 01788 578256. ATARI 520 STFM upgraded 1MByte with external disk drive, ATARI SM125 high res, mono monitor, mouse, joystick, software with computer desk £230 ono. Tel 01752 671173.

FALCON 030: 85MByte external hard drive, NVDI and screen blaster, VGA monitor, Tabby graphics tablet, plus £100s free software – personal call recommended! Tel David 0121 7771802 anytime.

Jaguar for sale. Two pads, S-VHS/stereo lead, 5 games including Doom, T2000, Theme Park, Cannon Fodder, £200, buyer collects. Tel Paul 01733 266366.

1MByte upgrade with software, ring Peter on 01420 84615 anytime.

ATARI 520 STFM (1MByte RAM), discovery pack, colour telly, printer, games, PD software mags, mouse/joystick £375 ono, tel 01923 835775.

ATARI 1040STF, 50MByte hard disk, SC1435 (NEW) STAR LC10 colour printer, mouse, joystick and loads of software £375 ono. Tel Dave 01473 710854. CUBASE LITE with manual, boxed, offers?

Tel 01202 876488.

Software for sale! Gunship £5, Grontier Elite 2 £9, St Pasic £3, 3D Construction Kit £8. Call Paul after 4pm on 01736 63384.

ATARI 520 STFM, 1 MByte upgrade, colour monitor, second disk drive, Canon PW-1080A printer, mice, joystick, over 180 games, half are top games. 45 ST User and 48 ST FORMAT magazines with disks. All this for £450. Phone 01734 699186.

ATARI SLM 804 laser printer with controller and new drum, needs toner cartridge £200 ono. Phone Lee on 0151 2840363.

ATARI STE 4MByte, second floppy, high res and colour monitors. 40 MByte HDD Epson 9-pin printer, hand scanner, video master, Software and mags £600, call Ark on

0181 6413142. FOR SALE: ATARI STE 4MByte hard disk 20MByte (ATARI SH204) Lots of software on HD. External extra drive and ATARI SC1224 colour monitor, PRICE: £450, phone 01606 835296.

ST FORMAT 15–69 inc, offers. External disk drive £25, joysticks, books, many games, Reach for Skies, Timeworks, Monkey Island etc. Tel 0181 6989138.

ST FORMAT READER AD ORDER FORM

Name:.....

Address:

Telephone (inc new area code):.....

Write your ad in block capitals (maximum 30 words) in the space provided. **Please print clearly.** Then either cut out the coupon or use a photocopy and send it to: *ST FORMAT* Reader Ads, Future Publishing, 30 Monmouth St, Bath, Avon, BA1 2BW.

.....

Please tick: Sales Wanted Swap Messages User Groups Terms: ST FORMAT Reader Ads are accepted on the following conditions: 1) No trade or commercial ads 2) The accuracy, position and timing of the ads cannot be guaranteed. 3) Anyone found using the ST FORMAT Reader Ad service to sell pirated software will be reported to the appropriate authorities. 4) We will only print your ad if you sign below.

I agree to abide by the conditions stated above. RASTF73

Who's who

www.stformat.com

ESSENTIAL CONTACTS

Academic Software = 01296 82524 Acclaim = 01703 860722 Accolade = 0181 977 0880 Advanced Graphics = 01942 488174 Alternative Software = 01977 797777 Analogic Computers = 0181 546 9575 Arnor = 01733 68909 Atari UK = 01753 533344 Audiogenic Software = 0181 424 2244 Care Electronics = 01923 894064 Centresoft = 0121 625 3399 CGS ComputerBild = 0181 679 7307 Cheetah = 0161 707 7080 Codemasters = 01926 814132 Coktel Vision = 00 331 46 30 99 57 Compo Software # 01487 773582 Core Design = 01332 297797 Creative Sounds = 0117 9244395 Daze Marketing # 0171 372 7435 Digita = 01395 270273 Digital Integration = 01276 684959 Dolphin Software = 01603 617602 Domark = 0181 780 2222

Douglas Communications = 0161 456 9587 Electric Distribution/GST = 01753 549442 Electronic Arts = 01753 549442 EMagic # 01462 480000 Empire = 01268 541212 Empire/Readysoft = 01268 541126 Europress Software = 01625 859 333 Everglade = 01463 240168 Evesham Micros = 01386 765500 ExNet Systems = 0181 244 0077 Fast Atari Repairs = 0171 252 3553 FaST Club = 0115 945 5250 First Computer Centre = 0113 231 9444 Fujitsu = 0181 573 4444 Gadgets by Small = 00 1 303 791 6098 Gasteiner = 0181 345 6000 GFA Data Media = 01734 794941 Golden Image UK Ltd = 0181 900 9291 Goodman International = 01782 335650 Gremlin Graphics = 0114 275 3423 Harman Audio = 0181 207 5050 Hewlett Packard = 01344 369369 HiSoft/AVR = 01525 718181

ICD Inc # 00 1 815 968 2228 IDS = 0121 459 4340 ImageArt = 0181 767 4761 Impact Software = 01280 850450 Impressions = 0171 351 2133 Infogrames = 0171 7388199 JCA Europe = 01734 452416 Kixx XL/US Gold = 0121 625 3311 Korg = 0181 427 5377 Kosmos Software = 01525 873942 Krisalis = 01709 372290 Kuma = 01734 844335 Ladbroke Computing Int'l = 01772 203166 Lexicor Software (USA) = 00 508 792 6618 Lexicor Software (Europe) = 00 43 1 36 75 92 Llamasoft = 01734 814478 Loriciel = 00 331 46 88 28 38 Marpet Developments = 01423 712600 Meedmore = 0151 521 2202 Michtron = 00 1 313 334 5700 Microdeal = 01525 713671 MicroProse = 01454 329510 Millennium = 01223 844894

Mindscape = 01444 246333 Mirage = 01260 299909 Ocean/Hit Squad = 0161 832 6633 Panasonic = 01344 853195 Power Computing = 01234 843388 Premier Mail Order = 01268 271172 Pro Music = 01284 765765 Psygnosis = 0151 7095755 Q Logic = 01382 25311 Q Tek UK = 01382 200808 RC Simulations = 0117 955 0900 Renegade = 0171 481 9214 Roland = 01252 816181 Rombo = 01506 414631 Rubysoft = 0171 381 8998 Silica Systems = 0181 309 1111 Siren Software = 0161 724 7572 Software Technology = 0161 236 2515 Sound Technology = 01462 480000 Special Reserve = 01279 600204 Star Micronics = 01494 471111 System Solutions = 01753 832212 Thalion = 0121 442 2050

E-MAIL ADDRESSES

All Future Publishing magazines, including ST FORMAT, are on the Internet. Point your Web browser software at: http://www.futurenet.co.uk/

ST FORMAT: stf@futurenet.co.uk Karen Levell: klevell@futurenet.co.uk Nick Peers: nick@stformat.demon.co.uk Andy Curtis: andy@adlib.co.uk Cilve Parker: cparker@futurenet.co.uk or clive@netmag.cityscape.co.uk Frank Charlton: frank@tachyon.demon.co.uk Mac Marsden: mac@mentor.demon.co.uk Don Maple: donm@ucon.gun.de

Calamus User Group: caluser@cix.compulink.co.uk CGS ComputerBild: 100042.2312@compuserve.com Compo Software: compo@cix.compulink.co.uk

Demon Internet: internet@demon.net

HISoft: hisoft@cix.compulink.co.uk

ICD: icdinc@genie.geis.com or

Gribnit Software: gribnif@genie.geis.com

icdinc@delphi.com Lexicor Software Corporation: services@lexicor.com support@lexicor.com info@lexicor.com graphics@lexicor.com Mark S Smith: msh@dl.ac.uk Oregon Research: rres@teleport.com Sam Tramell, Atari: 75300.3443@compuserve.com

Atari ftp sites:

atari.archive.umich.edu/atari/ ftp.demon.co.uk/atari micros.hensa.ac.uk/micros/atari/ src.doc.ic.ac.uk/packages/atari/umich/

Atari ST Usenet newsgroups: comp.sys.atari.advocacy comp.sys.atari.announce comp.sys.atari.st comp.sys.atari.st.tech demon.ip.support.atari

Mark Smith's Atari Web Page: http://www.mcc.ac.uk/-dlms/atari.html

ATARI USER GROUP OF IRELAND, 3 St Kevin's Park, Kilmacud, Co. Dublin ATARI USER GROUP (SCOTLAND), 9/3 North Hillhousefield, Edinburgh, EH6 4HU ATARI-YAMAHA USER, 49 Summerfield Road, Wythenshaw, Manchester M22 1AE BLOXWICH COMPUTER CLUB, 29 Station St, Bloxwich, Walsall WS3 2PD BOURNEMOUTH AND POOLE ATARI USER GROUP,163 Verity Crescent, Canford Heath, Poole, Dorset BH17 7TX BRENTWOOD USER GROUP, Grindelwald, Crow Green Lane, Pilgrim's Hatch, Brentwood CM15 9RH BRISTOL ST USERS CLUB, 4 Barbour Gardens, Hartcliffe, Bristol BS13 OPN CALAMUS USER GROUP, PO Box 148, Deal, Kent, CT14 7QN CHESHUNT COMPUTER CLUB, 196 Coates Way, Garston, Watford, Herts WD2 6AE COLCHESTER ATARI USER GROUP, 61 Rayner Rd, Colchester, Essex CO2 9AE FALCON FACT FILE (FFF), 11 Pound Meadow, Whitchurch, Hampshire, G28 7LG FALCON OWNERS GROUP (FOG), 10 Oak Drive, Portishead, Avon BS20 8QS ICTARI PROGRAMMERS USER GROUP,

63 Woolsbridge Road, Ashley Heath, Ringwood,

Martin's Rd, Catteris, Cambs PE16 6JB MAIDSTONE COMPUTER CLUB, 4 Brookmead Rd, Cliffewoods, Kent ME3 8HP MID-CORNWALL CO-OP COMPUTER CLUB, 8 Victoria Rd, Roche, St Austell PL26 8JF MIDLAND AMATEUR RADIO ST GROUP, 12 Ainsdale Gdns, Erdington, Birmingham, B24 OEP NORWICH USER GROUP, 45 Coleburn Rd, Lakenham, Norwich NR1 2NZ PARATARI ST/TT/FALCON USERS GROUP, 16, 2° Izqda, 47004, Valladolid, Spain THE PANTHER OWNERS' GROUP, 56 Whitley Crescent, Wigan WN1 2PP SEAFORD AND DISTRICT COMPUTER CLUB, 23 Kedale Rd, Seaford, Sussex BN25 2BX SOUTH WEST ST USER GROUP, 5 Turbill Gdns. Chaddlewood, Plympton, Devon PL7 3XF STENCH UK, 59 Renton Rd, Wythenshawe, Manchester M22 9TQ SWINDON ATARI USER GROUP, 46 Eastcott Rd, Swindon, Wilts SN1 3LR

HUNTINGDONSHIRE COMPUTER CLUB, 7 St

USER GROUPS

Hants BH24 2LX

UDDINGTON ATARI/AMIGA USERS, 28 Croft Wynd, Uddingston, Glasgow G71 8BJ WIGAN COMPUTER CLUB, 1 Lidgate Close, Wigan, Lancs, WN3 6HA

16/32 Systems, 173 High Street, Strood, Kent ME2 4TW = 01634 710788 AD-LIB PD, 22 Alexandra St, Pelton Lane Ends, Chester-le-Street, County Durham, DH2 1NT

☎ 0191 370 2496 A-ONLINE MULTIMEDIA, 1229 East Mohawk Avenue, Tampa, FL 33604, USA **=** 00 1 813 238 5223 (BBS = 00 1 813 238 4411) AGPD, c/o A Green, 6 Middlebere Drive, Wareham, Dorset, BH20 4SD ASCIILUM PDL, 34 Earlswood Gardens, Clayhall,

Ilford, Essex EG5 0DF = 0181 550 5572 ASGARD PD, 20 Langdale Drive, Flanshaw, Wakefield, WF2 9EW = 01924 363059 ATARI USER GROUP (SCOTLAND), 50 Jones Green, Knightsbridge West, Livingstone, EH54 80B = 01506 32521 BALSALL PD, 6 Rushton Close, Balsall

Common, Coventry CV6 7PA CHAOS PD = 01296 89059 CALEDONIA PDL, 250 Oldtown Road, Hilton, Inverness IV2 4PT = 01463 225736 COMPUTER DUNGEON, 1440 Spender Avenue, Berkley, Illinois 60163, USA DIGI-VIEW, 21, Queens Road, Oakham, Leics, LE15 6ED = 01572 724676 DUBBLE DEE ATARI PDL, PO Box 226, Smithfield, South Australia, Australia, 5114 EFFECT PUBLIC DOMAIN, 10 Beechwood, Church Hill, Caterham, Surrey, CR3 6SB FALCON OWNERS GROUP, 10 Oak Drive, Portishead, Bristol, Avon BS20 8QS ■ 01275 843241 FaST Club, 2 Broadway, Nottingham NG11 1PS **a** 0115 945 5250 FERDY BLASET, Halleyweg 114, 3318 CP Dordrecht, Netherlands = 00 3178 172 879

FLOPPYSHOP, PO Box 273, Aberdeen AB9 8SJ = 01224 312756 GL-PD 62 Colwyn Ave, Winch Wen, Swansea SA1 7EJ = 01792 799762 GOODMAN PDL, 16 Conrad Close, Meir Hay Estate, Longton, Stoke on Trent, Staffs ST3 1SW = 01782 335650 HIGHLANDER PDL, 11 Castle View Est, Derrington, near Stafford ST18 9NF ■ 01782 48735 IM SYSTEMS, Via Zamboni 41, 25126 Brescia, Italy = 00 39 30 2090563/300762 LAPD, PO Box 2, Heanor, Derbyshire DE75 7YP **a** 01773 761944 LOCUTUS PDL, 49 Summerfield Road, Woodhouse Park, Wythenshawe M22 1AE ☎ 0161 498 0716 MAGNETIC FIELDS, PO Box 118, Preston, Lancs PR2 2AW = 01772 881190

MERLIN PD, PO Box 77, Stroud, Gloucester, GL6 9YD = 01452 770133 MUSIC DOMAIN, Beaufort, Glencople, Dumfries, DC1 4RD = 01387 770429 POWER PD, 3 Salisbury Road, Maidstone, Kent, ME14 2TY = 01622 763056 RIVERDENE PDL, 30a School Road, Tilehurst, Reading, Berkshire RG3 5AN = 01734 452416 SDPD, Stephen Day, 11 Allington Mead, Bridport, Dorset DT6 5HF = 01308 427179 STAMPC PDL = 01256 814549, 1 Keats Close, Popley, Basingstoke, RG24 9BS STELLAR PD, Newholme, Aston Road, Chipping Campden, Gloucestershire, GL55 6HR # 01386 840737 TUMBLEVANE PDL, 6 West Road, Emsworth, Hampshire, P010 7JT = 01243 370600 WHO'S PDL, 5 Highmead, Plumstead,

London, SE18 2DH = 0181 473 1488 BUYER BEWARE

Inclusion in this list does not mean that ST FORMAT endorses or recommends libraries, user groups or companies in any way.

If you run a PD library, or a user group/club, and you'd like it to be included in the list, please send your details for inclusion (and your latest catalogue if it's a PD library) to: The Directory, ST FORMAT, Future Publishing, 30 Monmouth Street, Bath, Avon, BA1 2BW.

ST BUYING BY MAIL ORDER

> The number of bargains available through mail order has never been greater - just follow our guide.

 Before you send any money, ring the supplier to make sure the item you require is in stock. Ask questions about the company's policy on delivery and returns of faulty equipment. Make sure there are no hidden costs such as postage and packaging. Find out when you can realistically expect to receive your goods

Make sure you read the small print on ads. Beware of companies that don't include their address on their adverts, or

dards Office

insurance in advance

Trading St Some Stre Any town Rostcode

don't answer or return your calls. 4. By far the best method of payment is by credit card. If you're ordering goods that come to more than £100 in total value, you are legally entitled to claim compensation from some credit companies if the retailer goes bust. Check your credit card company's policy. You can also try to get extra

5. If you're not paying by credit card, pay by cheque. Never send cash, and avoid postal orders.

Always keep a record of your order, and make sure you keep it somewhere safe. If you're buying by credit card keep a note of the time of the order and ask for an order number. When ordering anything over the telephone, double-check the price before you part with your money.

7. If you are sending a cheque keep a note of the cheque number, the date and the exact value. Make sure you know the name and some details of the mail order company. When you receive your goods, check them carefully. If anything is missing

or faulty, contact the supplier immediately. 9. Order from the most recent issue of ST FORMAT.

PD LIBRARIES

10. If a problem does arise, contact the supplier first. Calmly and politely tell them your problem. Most problems turn out to be minor hitches or misunderstandings, which can easily be resolved. If you think you have a genuine grievance, contact your local Trading Standards Officer. The number is in the phone book

ISSUE 73 AUGUST ST FORMAT

ST Reader offers

STARDUST DAZE MARKETING

DAZE MARKETING Reviewed in issue 68, where it scored 94%, Stardust is one of the best arcade shoot-'em-ups you'll see on an STE

or Falcon. With unrivalled gameplay and great graphics, it is an essential addition to your

Description: Stardust RRP: £24.99 STF price: £19.99 Order no: STFSTAR

collection.

GFA BASIC COLLECTION GFA DATABECKER

GFA Interpreter, GFA Compiler and GFA Shell, all in one package for a mere £59.95 – £20 off the RRP. It's the

complete Basic solution for both first-time programmers and established coders. To learn more about GFA Basic, see issues 65–67.


Description: GFA Basic collection RRP: £79.95 STF price: £59.95 Order no: STFGFA

LEMMINGS & LEMMINGS 2

PSYGNOSIS Lemmings is one of the most famous games in the history of computing – this pair caused such a stir when they were released that we gave each of them an ST FORMAT Gold award. Lemmings runs on any ST; Lemmings 2 needs 1MByte of RAM. Both are Falcon-compatible.

Description: Lemmings STF price: £9.99 Order no: STFLEM1 Description: Lemmings 2 STF price: £9.99 Order no: STFLEM2 Description: Lemmings and Lemmings 2 STF price: £17.99 Order no: STFLEM1&2

SAVE £20





SHADOW OF THE BEAST 2 PSYGNOSIS Atmospheric and good-looking,

Shadow of the Beast 2 (STF 69, 80%) is a platformer with graphic adventure overtones. You control a morphing maniac as he wanders around a 2D landscape killing people. The action is set in a time when real men used chains, clubs and axes, so there are plenty of

frustration with mindless violence. At this price, how can you resist?

opportunities to relieve your

Description: Shadow of the Beast 2 RRP: £12.99 STF price: £7.99 Order no: STFSHAD

OBSESSION UNIQUE DEVELOPMENTS

Obsession is a technically brilliant re-creation of pinball on the ST that scored a massive 94% in issue 67. There are four wildly different tables, featuring magnets, kickbacks, overhead runs, combination targets and comments on how badly you played. Our reviewer described it as "one of the greatest ST games ever," so how come you haven't got a copy? Send your order in today!

Description: Obsession RRP: £24.95 STF price: £21.95 Order no: STFOBS



1MByte STEs

Falcons only

512K required

SAVE £5

rice: £21.95 r no: STFOBS

ST FORMAT BINDER ST FORMAT Keep your prized collection of the world's best ST magazine safe from spills and stains in this quality binder. Description: One binder STF price: £5.95 Order no: ST112 Description:

Order no: ST112 Description: Two binders STF price: £9.99 Order no: ST1122

WO FOR £9.99

ST Back Issues

£4 EACH £4 EACH £4 EACH £4 EACH SPECIAL OFFER **£10 FOR THREE** PLUS A FREE BINDER



155UE


JULY 1995

Disk: SubStation, Speed of Light 3.8 Inside: CD-ROM, Eagle, C-Lab Falcon Reviewed: Interface 2, Thought! 2.2, TUS HD, DeskJet 540, Team, SubStation Tutorials: Pablo Paint, STOS



JUNE 1995

Disk: HiSoft C Interpreter, Alien Thing Inside: Upgrading your ST, High-speed comms Reviewed: Outside, NVDI 3.0, ExtenDOS Pro, Ping 2000, Tessera Tutorials: C, Pablo Paint, STOS



MAY 1995

Disk: Team demo, Pablo Paint, 525 2.02 Inside: DTP guide, plus disk utilities for fine-tuning your ST Reviewed: MaxiS hard drive, PAK 68/3, Prima HD/CD Tutorials: Pablo Paint, World Wide Web




APRIL 1995

Disk: Obsession table, Chequebook and Hang About Inside: The Survival Guide, plus Mix It Up – music special Reviewed: Ease, Calamus updates, Hollywood Hustler Tutorials: AtariNOS, APEX media



MARCH 1995

Disk: Magic Storybook and BBS Directory Inside: A World of Information – Net sites and how to set up your own BBS; MagiC vs Geneva; KAOSDesk, Twist 2, ST Disk Cat, AtariNOS tutorials; APEX



FEBRUARY 1995 Disk: Smash Hit and KAOSDesk 2.1 Inside: Pure Genius – explore your ST's powers; Twist and Superbase Pro head to head; ProTOS show Reviewed: Obsession, Quill 2, Imagecopy Colour



JANUARY 1995

Disk: Stardust, Endurance, Route Finder and more Inside: All you need to know about animation; ST First Aid course; programming tutorials Reviewed: Zero-5, Metamorphosis...



DECEMBER 1994

Disk: Grafix, Jetpac, Arcade Classics and many more Inside: Plug your ST into the Internet; word processors head to head; GFA and Personal Pascal tutorials Reviewed: Twist 2, ScreenEye...

How to Order...

Missed an issue? Want to take advantage of our reader offers?

Then just turn to page 77 and fill in the order form. You can pay by cheque or credit card and you don't even have to cough up for the postage if you're in the UK. If you can't be bothered with filling in forms, get out your credit card and order directly from our Hotline, = 01225 822511. To check availability of back issues, call Customer Services on = 01225 822510. FORMAT

Beat the price rise – save up to £1.75 per issue and get a second disk free!

The benefits don't end there, though. When you take out a 12-month subscription to ST FORMAT magazine you also get...

 Exclusive subscriberonly software deals
 Free *Between the Covers* newsletter, containing news, gossip and complete instructions for your extra, subscriber-only Wonder Disk
 Guaranteed price protection for 12 months

PABLO PAINT

 Free delivery to your door (within the UK)
 Airmail delivery anywhere outside the UK
 Free ST FORMAT
 binder when you pay by
 Direct Debit

No-quibble refund if you choose to cancel your subscription

Free ST FORMAT binder PLUS £1.75 off every issue when you pay by Direct Debit

 ST
 BULLERING

 Internet
 Bullering

 Intering
 Bullering

A year in the life of an ST FORMAT subscriber!

Here are just some of the great software titles subscribers received over the last year:

AUGUST '95

TwiLight (screen-saver), Seawolf (submarine game), Bombzai (game), Manualizer 2.0 (utility), Animals (Rendez-vous '95 sample)

JULY '95

Tomtar (game), Movie Box 2.5 (film database), Desk Driver 2 (file transfer utility), Rufftrade (German to English translator)

JUNE '95

JC View (clip-art utility), Probe

House Unit Converter (utility), Companion (game), Chords (music utility), World Clock 1.0a

MAY '95

Pablo Paint (paint package), Painter (game), APEX file viewers (APEX add-ons), KV Geography (astronomy program)

APRIL '95

Compact Office Management System (business), Cops 'n' Robbers 2 (game), Superboot 8.1 (disk utility)

MARCH '95

Modest (MOD file database), Duckdash (game), Marcel Dictionary, AB Format (disk utility)

FEBRUARY '95

World Conquest (game), Star Guide (astronomy program), Mini Draft (CAD program), Gimmicks (silly mouse utility).

JANUARY '95

NoBI Racing (game), Family Tree 2 (genealogy program), Lprint (file printing utility), Applier (utility)

DECEMBER '94

Darts 180 (game), Munch 1.1 (art

package), Car Registration and Grocery (silly utilities)

NOVEMBER '94

HyperGEM (multimedia database), Drachen and Triyahoo (games), NBM (benchmark utility)

OCTOBER '94

Spacewar 2000 (game), ST Tools (disk utility), Cyclops (password program), Quartet samples

SEPTEMBER '94

Bio Hazzard (game), ST Zip 2.6 (archiver), Marcel (GEM-based word processor), Trashman (file deletion utility)

1. Subscriptions...

Please enrol me as a subscriber to ST FORMAT (for 12 issues) at the

1	all-in pric	Description					
	🗆 £33 L	ΙК		🗆 £30 l	JK Direct De	bit	
-	🗆 £45 E	urope (airm	nail)	□ £54.9	95 Rest of w	orld (airmail)	
1	Start my	subscriptio	on with this	issue (tick b	ox):		
	SEPT		ст				
100 - 100 - 100 - 100 - 100 - 100 - 100 - 100 - 100 - 100 - 100 - 100 - 100 - 100 - 100 - 100 - 100 - 100 - 100				LES		AT:	Customers outs
			□ 62	□ 63	□ 64	65	If you v
				□ 72			have
10	Other:			.(Call = 012)	25 822510	for availability)	H

Customers outside the UK please add £4 for delivery.

DON'T FORGET TO FILL IN THIS BIT We can't send anything if we don't know where you live

Mr/Mrs/Miss/Ms:
Address:
Tel:EEC VAT No:
Total amount payable: £
Method of payment
Direct Debit (subscriptions only, go straight to the form on the right)
Cheque (payable to Future Publishing Limited)
Visa Access/Mastercard Expiry date:
Card no:
Date:Signature:
Please tick if you would prefer not to receive notice of any special offers or new products Offer closes 8 Aug 1995 STF/MAG/08/95
Return the form (no stamp required within in the UK) to:
ST FORMAT, FREEPOST (BS4900),

3. Reader offers...

Order no.	Price
TOTAL	
and the second s	as delivery
	us denverj.
	TOTAL d £4 for overse

have any queries, please ring the Hotline on ☎ 01225 822511

Customer Services can be contacted on = 01225 822510

DIRECT DEBIT INSTRUCTIONS ID: 930763 Pay by direct debit and you save even more!

Fill in this form and send it with your order form. Direct Debit is only available to subscribers who have a UK-based sterling bank account. Direct Debit payments are deducted annually in advance.

This coupon instructs your bank or b	uilding							
society to make payments direct from	m your							
account. Please complete then send to: Si FORMAT Direct Debit Subscriptions, Future Publishing Ltd, FREEPOST (BS4900), Somerton, Somerset TA11 6BR								
							(Banks and building societies may re	fuse to
							accept instructions to pay direct deb	oits from
							some types of accounts.)	
1. Please write the full address								
of your branch								
To: The Manager at:	DiRE							
Bank/Building Society								
Address								

Postcode

10	A	~	~		à		-		-	1			
	n	5	5	ų	щ	L,		u	ц	1	1	٠	

3. Sort code:

4. Account in the name of:

Instructions to bank/building society
I instruct you to pay direct debits from my
account at the request of Future Publishing Ltd.
The amounts are variable and may be debited
on various dates. I understand that Future
Publishing Ltd may change the amounts and
dates only after giving me prior notice.
I will inform you in writing if I wish to cancel
this instruction.
I understand that if any direct debit is paid
which breaks the terms of this instruction, you
will make a refund.
and the second
Signed

MAAAA.stformat.com





Simon Forrester takes the games you love to play and ruins them by making everything incredibly easy. He's got the best of intentions, of course.

Gamesbusters

Helter Skelter

Here's a game that everyone has, especially if they ignored the date mix-up on the offer. Now it's time to spoil everything for you, with the following indispensable guide to beating *Helter Skelter*.

First, a few general tips:
The higher you're bouncing, the faster you can travel.
Bounce height decreases at the same rate it increases – to keep bouncing at the same height (invaluable for many of the levels), you should hit [Fire] once to gain height, ignore it on the next bounce,

then hit it again.
When in doubt, speed up – you can break the sequence by hammering any creature you please, and all you'll lose is

You can get infinite lives in

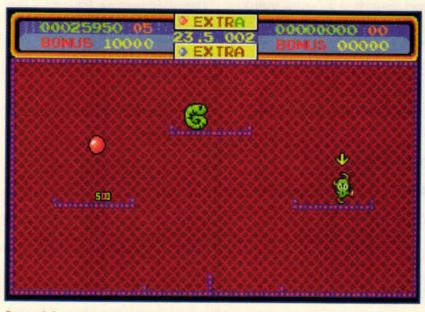
the bonus.



After the bloopers of issue 71, we redeem ourselves with some handy Helter Skelter tips.



Doom - a great excuse to show gratuitously violent pictures in the pages of this nice, sweet magazine.



Green shrimps are scary - they're sold in brine, and you definitely shouldn't eat them. We prefer those little pink prawns, or a nice vegeburger.

the two-player mode by waiting until you collect the 'extra' bonus, after which you should let the time run out until a player loses all of his or her


lives. You'll now be able to keep playing endlessly. And finally, a few level

codes, just in case you really can't get any further: spin, flip, ball, goal, left, twin, and play. Happy now?

Doom

Okay, so we said we wouldn't cover Jaguar stuff, but this is only a quickie, which enables you to skip through the levels with relative ease. Why you'd even want to skip a level of *Doom* is beyond me, though. Still, David Newland has done well here, as this means we can all see the final levels, and even the secret one.

There are 24 levels available to you. Think of the level you want to go to as a twodigit number, such as 13, 22, or 07. The tens are represented by letters, and the single units by numbers, though you don't have to bother with the zeros. For instance, level 13 would



The most satisfying part of the game is firing a shot at someone, then reloading with a satisfying click.

be A3, 22 would be B2, and 07 would be 7. Hold down these buttons and press pause, and you'll go straight to that level.

Cannon Fodder

This cheat is probably one of the most complex and technical we've come across in the

dastardly world of ST gaming. Use *Cannon Fodder* to freshly format a save game disk, and



save your mission one stats as the first file on that disk. It's vitally important that the disk is fresh and that your game file is the first one on it, so that you know where to find it with a disk editor.

In case the last sentence didn't give the game away, let's spell it out: you'll need a disk editor. Knife ST is probably the best one, and we gave it away on the front of issue 42 (alternatively, contact HiSoft on = 01525 718181). Boot up your sector editor and point it at side 0, track 1, sector 1 of the save disk. Make sure it's the save disk, don't go anywhere near the original Cannon Fodder disk with Knife ST (if you mess this up, on your own head be it).

You should be looking at a sector containing \$200 (512) bytes. You'll find the following bytes at the following addresses:

\$01ab	Mission/phase reference	0 - \$47
\$01b7	Mission number (just for show)	0-\$18
\$01bd	Men available	0 - \$ff
1	The west service and services of the	Construction of the second sec

When you've changed the values you want to, save the



The serene landscape on which the death and mutilation of Cannon Fodder takes place.

sector back on to the disk and load the file into *Cannon Fodder*, then save it on to your normal save game disk.

Thanks to Justin Ward of Sutton Surrey for that one – £25 is currently crawling towards you through our startlingly inefficient – but not yet privatised – postal service.

Ishar 3

Though he's currently working on a full solution to Silmaril's excellent conclusion to the *Ishar* trilogy, Jens Flunkert has sent us a cheat that will help out anyone having problems with it.

To boost your party's hit points back up to 100 per cent, move your pointer to the very left of the action screen, and hold down [Control], [Alternate], [V] and the left mouse button.

Similarly, [Control], [Alternate], [A] and the left mouse button will spool time



And, when you're tired of playing Ishar, you can take a break at the stargazer's house. Pure Genius.

forward if you wanted to wait for daybreak, nightfall, the evening showing of *Neighbours*, or whatever.

Mysteriously, [Control], [Alternate], [W] and the left mouse button will call up a screen full of technical statistics about the game. They won't help you in the slightest, but there you are.

Pro Tennis Tour 2

Sean Kelly of Lincolnshire has come up with a really sneaky way to get the better of the tennis game that causes so



There's no need to die in Ishar's back streets again, thanks to Jens Flunkert. Use his clever key combinations to boost your party's hit points, or spool time forward.

much angst. It's used for skipping rounds in tournaments to get straight to the final.

Call up the screen you use to go to the next round, but before you click on the court icon, take the disk out of the drive. When you click the icon now, you'll get a 'fatal error' message. At this point, reinsert the disk and press [Fire] on your joystick. Your drive will chunter for a while, and you'll be taken back to the menu screen, from which you can get to the tour screen. Now the icon for the next round will work. Don't skip the final, though, or you won't get any money.

Borodino

Benjamin Cook of Horsham in West Sussex has spent a bit of time learning how to cheat Borodino's game data, and decided to share this with us: Back-up both disks. This is a cheat that requires you to make changes to certain files on the data disk, and neither ST FORMAT nor Ben Cook will take any responsibility for you damaging your copy of the game. These back-ups won't work, but they contain the files you're likely to mess up - which can be copied back on to the original disks to sort out any problems that arise. Copy the files

FRENCH.GEN and RUSS-IAN.GEN on to another disk. These are the information files for the two sides.

 Find a word processor that uses ASCII files. Just about anything from a simple text editor to

Protext will do the trick. Load up the army you want to edit. You'll see that the file

that the file consists of a

header and a list of names. As you scroll through the file, you'll come across entries that look a little like this:

> 1, Pernety, 2, 3, 11, 4, 2, 4, 8, 8, 8, 9,

The first number in the reference is the general to whom the division belongs to,

and the name that follows is the name of the commander in charge. The rest of the numbers on that line should be ignored but left intact.

The next line contains the information that can be changed and re-saved to the file. This starts with the number of regiments in the division, and the numbers following this are the types of regiments. If the first number is four, it must be followed by four regiment numbers. You can add regiments by adding numbers to the list, but you have to increase the first number to account for the addition. The regiment numbers are as follows:

- 1 Light infantry
- 2 Line infantry
- 3 Guard infantry
- 4 Cossacks
- 5 Light cavalry
- 6 Heavy cavalry
- 7 Guard cavalry
- 8 Line/foot artillery
- 9 Horse artillery

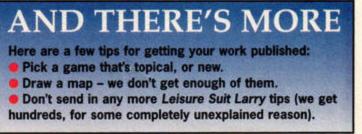
 Write-enable the original data disk, and rename the GEN files you copied to GEX, to keep them safe but out of the way. Now, you can copy your new GEN files across to the disk without overwriting the old files. When you run the game now, you'll be able to play with your new armies. Any problems will come in the form of 'Data Error: 0 8'. This means that the program's come across an error in your data file, so load it up and check that the numbers correspond. If you can't find any problems there, reduce the number of regiments in each division, and re-save.

Ben also asks what a

Cossack actually is. If memory serves me correctly, they were incredibly hard soldiers from Russia who didn't bother

with uniforms, helmets or even much ammo. They preferred things to be cold, dangerous, and hand-to-hand.

Well, folks, that's all. If you've got any tips or cheats, send them to Gamebusters, ST FORMAT, 30 Monmouth St, Bath, Avon, BA1 2BW. stf



The Cossacks preferred it cold, dangerous and hand-to-hand



Recount

Well done, ST FORMAT - not! I refer to your decision to stop covering the Jaguar. Up until now you have been my only source

of information regarding new releases and reviews. Why then, like Atari, are you ignoring it? Your own survey states that more people own a Jaguar than a Falcon – so why don't you stop covering that?

Okay, eight per cent more people in your wonderful survey said they'd prefer no Jaguar coverage, but how many people who enjoy reading about the Jag didn't send in your survey? And let's face it, eight percent is hardly a majority vote, is it? Darren Emmett, Morecambe



fou can tell when you've made a truly democratic decision – nobody's happy with the outcome, but no-one knows who to blame.

Feedback

Karen is feeling particularly generous this month, so you'll find lots of winners in Feedback...

stf: What are you on about? Of course eight percent is a majority. Governments have been elected on less than that, and the 'nays' were as vehement as you in their defence of ST-only pages.

There will be another survey in six months, and if at that time the vote is for Jag coverage, then that's what we'll do.

The cost of ethics

I read with great interest the letter published in the June issue of ST FORMAT from a group of PD libraries complaining about compilations that did not include all of the original documentation. As I have a large number of compilations, I decided to weed out those that did not include the proper documentation. While doing this, I noticed the phrase, "This program may not be sold for a profit," or a similar one, in most of the documents.

Surely this makes the PD libraries hypocrites? I know that Goodman's is a profitmaking organisation and so, possibly, are the others. How can they can run down PD compilations which are

MARPET MEGABYTES

Back in issue 71 we ran a competition in conjunction with Marpet Developments for ten 512K Xtra-RAM upgrade boards. Well, now we can announce the names of the ten lucky winners: Neil Cartner from Carlisle, Tim Simpson from Gastard, Eric Ward from Washington (Tyne and Wear), David Bloomfield from Ipswich, NJ Carter from Enfield, David Barszczak from Holmewood, Mark Dainty from Brecon, A White from Luton, Sandy Rogers from Dalry, and Clive Howell from Bournemouth.

offered free of charge?

I also feel that calling the disk compilers, "people who lack the talent to write programs themselves," is a sad and petty insult to the people who are trying to boost the quality of PD software. Paul Womar, Bristol

stf: Questions like these deserve answers. Mike Goodman will speak for the defence...

Mike Goodman: I feel Paul Womar may have missed the point of the original letter. If the compilers of these disks have taken the trouble to contact the original authors for permission to include the program, there's no complaint, it's all above board. It's when programs are included without any such contact taking place that we object.

Many of the programmers

that we are in contact with prefer their work to be promoted under their own name, and not someone else's. They also insist that all associated documentation stays with the program, so that the potential for registrations is not diminished. In fact, there are now many authors, especially in the PC world, that will not even allow their programs on to CD compilations (but actively encourage distribution through vendors such as ourselves).

I too have read many of the 'read me' files that Paul mentions, and besides stating, "not to be sold for profit," they usually add, "except to cover distribution and other costs." If we are unsure, we contact the programmer before including the program in our catalogue.

As to his point on profit making, as far as I am aware, all PD libraries that advertise make


FORMAT

PIXEL PAINTING

This month's winner was dug out of the wreckage left by The Hairy after his move to the editorship of *Commodore Format*. It's a well-drawn cartoon face from Andrew Axton in Cheltenham, Gloucestershire. Andrew used that old classic NeoChrome to produce this sparkling piece, and here's what he had to say about it. Over to you, Andrew.



1 started off by using the ellipse function for the eyes, nose and ear. Having filled in the face (the palette scheme used was temporary at this point), I gave 'Bloke' some cheeks with the ellipse before outlining the face (with line draw), and adding the mouth and neck.

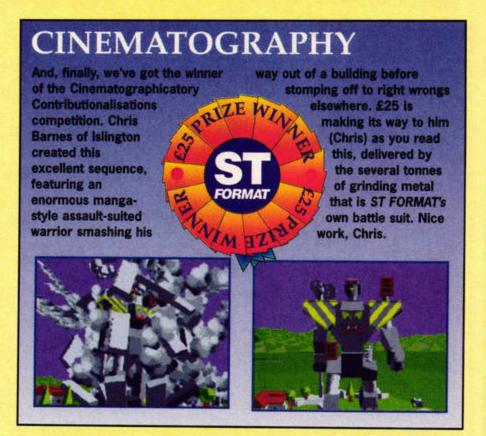


2 Again using the ellipse, I introduced some shoulders and made a palette change to incorporate the hair. The hair was experimental and I just scribbled it in, tidying it up afterwards. I also shaded the eyes in, suggesting a light in front of the face. Bloke is starting to look quite human...



3 I mixed light and dark colours for contrast and effect. Loads more shading and highlights were added, plus some teeth. The thing in front of his face is meant to be a monitor, by the way.

If only I could channel some lightning into him, my creation could actually live. Ha ha ha haaaaa...!

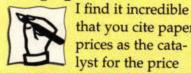


a profit - they need to in order to cover their overheads (and I'm not just talking about basics such as disks and postage). Over the years, many have failed to make enough money to cover their expenditure and have ceased to exist. Organisations such as Goodman's do not necessarily deal with PD and shareware alone, and may have other business interests and sources of income that are not reflected in the ads you see in magazines.

www.stformat.com

As long as users make use of the service we provide, we will attempt to continue to support the Atari market.

On paper



that you cite paper prices as the catalyst for the price increase to £4.25. If it's as simple as that, why does Practical Photography cost £2.20 for 170 pages? Are you milking the faithful? I find it sad also, that in your price rise notice, you couldn't find room for even a

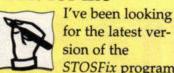
token apology to those who have remained supportive all these years - who, let's face it, have helped pay your wages. **Dave Marsh, Portsmouth**

stf: As we've said before the price of ST FORMAT is influenced by several factors. One, the number of readers. Two, the number and relative wealth of the advertisers. Three, the production costs, including the cost of paper.

ST FORMAT costs more than Practical Photography because we are catering for a very specialised audience, and therefore have fewer readers and fewer

advertisers. However, the reason for the jump from £3.99 to £4.25 and the paper size dropping to A4 is entirely due to the 40 per cent increase in the price of paper stocks. This is hitting publications right across the board. So, the answer is no, publishers are not milking the faithful.

Fix it for me



for the latest version of the STOSFix program. I did find version 2.7 at

ftp.uni-kl.de, but on doing a search of the Web, I came up with a table of contents for issue 67 of ST FORMAT, listing among the disk contents STOSFix 3.6. Can you tell me where I can get a copy, or failing that, an archive site that carries the latest version. **Roger Brotherhood**, USA

stf: Aha, so you found our page on Futurenet, eh? Well, as you probably found out while you were browsing around, issue 67 has sold out. But all is not lost, our very own Ad.Lib BBS, run by the capable, and very tall Messers Curtis and Charlton. has a copy of the program. To access their board call = 0191 3702659 or 0191 3702885.

Send your letters to the editor, Karen Levell, at: Feedback, ST FORMAT, Future Publishing, 30 Monmouth St, Bath, Avon, BA1 2BW or e-mail: klevell@futurenet.co.uk. Letters may be edited for length and grammar.



Well, the chances are we'll be putting together another magazine, with some words, some piccies

and a fair smattering of **Cover Disk** programs. We'll also be covering cunning printer tricks, including how to get colour printouts from a mono printer.



The long-awaited multimedia feature might finally make an appearance, and we may be able to show you how to author a multimedia masterpiece...

ST FORMAT 74 ORMAT on sale Tues 8 Aug ON THE CARDS

We're not making any promises, but some day we might do some of the features listed below. If there's something you think, we should add, write to: On the Cards, ST FORMAT, Future Publishing, 30 Monmouth St, Bath, Avon BA1 2BW.

- PD libraries what they offer, how to set one up.
- On the money specialist business applications.
- Programming games and applications.
- The who's who of scanners, plus scanning tips.
- O 3D rendering and raytracing what's it all about?

DON'T MISS OUT MAG*SAV

There's an easy way to guarantee your copy of ST FORMAT. Fill out the form below and take it to your local newsagents, and they'll keep a copy for you each month. Go on, do it.

Please reserve/deliver ST FORMAT each month, beginning with the September issue, which is on sale Tuesday 8 August 1995.

Name:

Address:

Phone number:

To the newsagent: ST FORMAT is published by Future Publishing = 01225 442244 (Circulation)

RESERVE YOUR COPY NOW!





colour picture & optional ange 1		
464/6128/664 (CTM644) Picture only 464/6128/664 (CTM644) With stereo speakers 464 Plus (CM14) Inc Stereo Sound 464 Green (GT65) Picture only	£40.00	DIY £6.00 £6.00 £6.00 £6.00
Please state Model: STF, STM STFM, MegaST - STE, Mega STE, TT, Falcon - S	Mono sou tereo	nd only
Cheque/PO to: Hagars Elect 127 High Street, Sheerness, Kent Tel: 01795 663336 P&P included. Delivery 2 day	t ME12	1UD Visa

Analogic Computers (UK) Ltd
Chaos PD
Everglade
Fast Engineering Services
Hagars Electronics
Inter-Mediates Ltd
JCA Europe Ltd
LAPD
Ladbroke Computing IFC, 3
Locutus PDL
Owl Associates Ltd
Power Computing Ltd
Power PDL
Premier Mail Order
Siren Software
The First Computer Centre
The Upgrade Shop
Trading Post
Tumblevane PDL



On this month's...



VER DI

SNEAT PROGRAMS

HOLLYWOOD HUSTLER RENDEZ-VOUS

Take on three digitised opponents in this atmospheric game of poker. Great graphics, great sound, great demo. 1MByte required.





Exclusive images from the superb Systeme concert at Rendez-vous '95! See why the Jean Michel Jarre fans were so impressed.

GUARANTEE

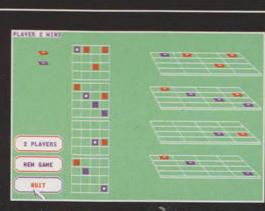
TESTED FOR MAXIMUM COMPATIBILITY WITH STS AND FALCONS, AND GUARANTEED VIRUS-FREE.

BA

CURTAINS

Keep prying eyes away from your valuable data with this handy shareware accessory. All STs.

ACTIVATE CANCEL AUTOLOCK LIGK CURTOINS OFFICE



QUADRIX

Go head-to-head with a friend or the computer in this demanding 3D strategy game!

HISCORE

Essential utility for all Obsession fans – combine your high score tables to find the champion of champions!

TABBER

Essential DTP utility. Tabber enables you to import your ASCII or word-processed text into Calamus SL with its layout intact!

FALCON QPLAYER

all

First Quartet file player for the Falcon! Play back sample sequences in full 16KHz 16-bit stereo!

SWEET 16

Record, edit and play MIDI compositions on any Atari with this cut-down sequencer.

