15 CENTS

America's First and Only National Radio Weekly

195-732

Vol. 9 No. 24


Illustrated

#### **ELIMINATORS AND** RECTIFIERS EXPLAINED

Unusual Efficiency Hints On By-Pass Condensers

A SIMPLE DC CHARGER, USING A PAIR OF TUBES

Great Trouble-Shooting Article



(Underwood & Underwood)

THE YACHT MU1, call letters WRMU, broadcast a description of the Gold Cup Regatta from Manhasset Bay, N. Y. The program was rebroadcast by WAHG. Songs were radioed also. Vivienne Segal is shown singing.

# FREE!!

This handsome VALET Auto-Strop Razor FREE—with every five months' subscription to "Radio News" or "Science and Invention" or "Amazing Stories"



In order to acquaint the readers of this magazine with these great publications, we are making, for a limited time, a special reduced rate and are also giving FREE one complete VALET Auto-Strop Razor outfit.



For only \$1 (Regular Newsstand price \$1.25) you can obtain any one of these magazines for five months and also, one FREE Razor—

RADIO NEWS is the largest radio magazine published. It is the outstanding authority in the radio field, carrying more new developments, more hook-ups and more news than any other radio magazine.

RADIO NEWS has been radio's greatest magazine since the very beginning of radio broadcasting.



Every day, in all corners of our busy world, Scientists are at work on new Inventions, developing marvelous machines for the progress of the world or compounding strange chemicals for many uses. All these things are shown in the novel magazine "SCIENCE AND INVENTION."

There is also a big Radio Section to "SCIENCE AND INVENTION" for beginners.



Marvelous, Amazing Stories by great men such as Jules Verne, H. G. Wells, etc., appear in this new magazine AMAZING STORIES every issue.

Stories of flying into space at dazzling speed on a comet; Mesmerizing the dead, remarkable situations of all kinds. Tremendously interesting—yet instructive.

Keeps you in touch with the writings of the men with the greatest imaginations in the world.

EXPERIMENTER PUBLISHING CO., Inc. 53 Park Place, New York, N. Y.

Gentlemen: Enclosed find \$1 for 5 Months' subscription to  $\square$  RADIO NEWS or  $\square$ SCIENCE and INVENTION,  $\square$  AMAZING STORIES and 1 Free Auto-Strop Razor advertised above.

NAME

ADDRESS

CITY, STATE .....

CHECK MAGAZINE DESIRED AND MAIL COUPON TODAY.

The coupon on this page is for your convenience, clip it today and pin a \$1 bill, money order, or check to it. Fill out the Coupon with your complete name and address NOW.

If you wish 2 magazines send \$2—three magazines \$3

EXPERIMENTER PUB. LISHING CO., Inc.

53 Park Place New York, N. Y.

Vol. IX

No. 24

Whole No. 232

SEPTEMBER, 4, 1926

15c Per Copy. \$6.00 a Year

RADIO REC.US PAT. OFF WORLD

A weekly Paper Published by Hennessy Radio Publications Corporation from Publication Office, 145 W. 45th Street, N. Y., N. Y.

Phones: BRYant 0558 and 0559.

[Entered as second-class matter, March, 1922, at the post office at New York, N. Y., under Act of March 3, 1879]

# The Four Rectifier Types

When Alternating Current
Is Used as the Source
You Have Your Choice
Of the Electrolytic, the
Vacuum Tube, the Plate
Filament (Tungar) Bulb
And the Gaseous (Raytheon) Tube

#### By K. B. Humphrey

A BOUT ninety per cent. of the people of the United States are supplied with alternating current for lighting their houses. There is a definite reason for this in that alternating current is much more economical in distribution than direct current. Now, it is impossible to operate radio receivers on anything but direct current. When it is desirable to operate the set from the lighting mains it is therefore necessary to change from the alternating to direct current. Several different methods are in use for accomplishing the desired results.

Rectifiers may be used in two different ways in radio work; ones for direct power, and two, for indirect power. Direct power is used when the device acts directly on the tube, such as in the various types of eliminators. Indirect power is where the alternating current from the line is made to charge a storage battery, which in turn furnishes the tubes with the proper direct current voltages. Both methods are extensively used, the indirect method probably more than the

#### The Electrolytic Cell

One of the most popular types of rectifiers used is the electrolytic type which employs a solution of a neutral salt of animonium phosphate with two electrodes submerged in it, one being of aluminum and the other of lead or polished steel. There are many variations of this type of rectifier as there is a number of different combinations which will produce the required results. The rectifying effect is produced by the formation of a thin film of oxide or hydroxide on the electrode in combination with a thin gas layer. It is not necessary to go deeply into the chemical action which takes place. The important consideration is that current will pass through in one direction with comparatively little resist-

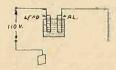
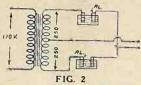


FIG. 1
The electrolytic rectifier.



A step-up transformer used to obtain higher voltages than possible with the Fig. 1 method. Also, both sides of the AC wave are rectified, shown by the two electrolytic cells.

ance and in the other with very high resistance.

This type of rectifier is used in supplying direct current both by the direct and indirect methods.

If the electrodes are made of sufficient size the voltage drop is not excessive and in some cases they are used directly with the 110 volt current as shown in Fig. 1. There is a certain amount of danger in this type of rectifier when applied to the receiving tubes in that the voltage of the line may be impressed directly across the tubes unless a fixed condenser is placed in the ground lead. This is particularly true when this is used for supplying filament current. However, with proper precautionary measures good results may be obtained.

#### Voltage Limitation

In supplying B voltage by this method the voltage can never be more than about 80 due to the resistance through the rectifier. A better way of providing the proper voltage is through a transformer which will step up the voltage sufficiently so that the receiver will get the full 100 and in some cases 150 volts. The connection is shown in Fig. 2, where two different cells are used which rectify both sides of the wave and give the proper B voltage. The single cell rectifier is often used in the trickle charger devices in combination with a transformer that reduces the voltage. There is no connection between the electric line direct, and the battery may be on charge when the set is in operation. The rate of charge is very small, being about one-quarter of an ampere.

The fact that a receiver is normally used only a few hours out of the twenty-four makes it possible for this type of charger to keep the battery fully charged if the charger is left on continuously. This connection is shown in Fig. 3.

When a charger is used in combination with a storage battery while the receiver is in operation no filter system is necessary, as the battery smooths out the ripples. In case the rectifier is used direct to provide B battery current an elaborate system of filter circuits is necessary to eliminate the hum.

#### The Vacuum Tube

Another type of rectifier is the ordinary vacuum tube. It is a well known fact that current will only pass in one direction through a vacuum tube. When the plate is positive and the filament is beated a current will flow from the plate

Sets Can be Operated Only
On Direct Current, as a
Rule, so Rectification of
AC is Necessary—Practical Discussion of the
Four Types Explains
How They Work

to the filament, and conversely when the plate is negative no current will flow. This is explained by the fact that electrons are emitted from a heated body which are attracted to a positively charged body and form a path for the current, while a negative plate repels the stream of electrons and prevents the passage of current.

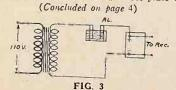
This device has considerable internal resistance and not always satisfactory results may be obtained without the use of a transformer to step up the voltage.

The ordinary vacuum tube has not a great current carrying capacity and can be used only to supply small currents, such as are used in the plate circuit of receivers. Several tubes are made which have only a plate and filament and are of heavy enough construction to carry more current when necessary. These are the Tungar type of bulb and are used extensively in charging batteries from the alternating current mains.

#### The Raytheon Tube

Another type of tube has no filament and uses the gas conduction principle. An electrical discharge will take place at a lower voltage from a point than from a flat surface. It is impractical to provide a discharge path in air because the voltages required to force the current across are excessive, and the discharge would be more or less irregular. To overcome these two difficulties the point and flat surface are placed in a gas, thereby reducing the voltage required for operation and providing better conduction. This is known as the Raytheon tube and can be used for any type of rectifier not requiring too heavy a current. For the plate supply on an ordinary receiver the tube serves admirably. Two points are provided and one flat surface, thus making a two-in-one rectifier which rectifies both sides of the alternating current wave and thus provides smooth operation.

Every one of the rectifying devices described, when used as a direct plate or



The trickle charger.

### Automatic Control Keeps Station Going

Program Halt, Due to Breakdown, Is Thus Prevented-Big Problem to Keep Tubes in Operation, for If One "Goes," Nothing Is Heard

Automatic operation of one of its transmitters has been developed by WGY, the Schenectady station of the General Electric Company, to prevent interruption of program service resulting from break-

The best supervised transmitter is liable to go wrong at times and there is always the chance that a break will occur during an important program. At WGY a daily inspection of tubes is made, for the tubes are the very heart of the system. In the 50 kilowatt transmitter of WGY, located about four miles from the control room and studio of the station, there are fifty tubes of one sort or an-other and the failure of any one of the

fifty means a shutdown.

As a rule transmitter trouble is noted quickly and if the faulty tube is spotted at once the change may be made in a few seconds. Occasionally the cause of trouble is not immediately apparent and at such times the spare transmitter is

put on the air.

WGY operates, generally, on 50 kilowatts, utilizing the developmental transmitter which was first heard on the air in July, 1925. The main transmitter, operating on five kilowatts is always in readiness for emergency use readiness for emergency use.

The five kilowatt transmitter, a quarter

of a mile from the control room, may be automatically operated by an ingenious series of fifteen relays, controlled over three lines between control room and transmitter.

If trouble is found with the 50 kilowatt set the control room engineer throws a switch which starts the nine throws a switch which starts the nine machines supplying the various types of current to the five kilowatt transmitter. This switch starts the machines which generate plate and filament voltages as well as the biases required. A second switch supplies low plate voltage and the attendant may then consult an indicating switch supplies low plate voltage and the attendant may then consult an indicating device in the control room to find out if the transmitter is functioning properly before he throws a third switch which puts the transmitter on full power. There are interlocking relays which automatically control the flow of water used for cooling the power tubes and these relays will automatically shut down the set if any part fails to operate.

The switch-over from one transmitter to the other can be made in fitteen seconds. While automatic operation of the

onds. While automatic operation of the five kilowatt transmitter may be continued indefinitely it is customary to assign an operator to the set as soon as possible after the switch-over has been

#### Mary Lewis to Sing With Werrenrath At Industry Fete

Mary Lewis and Reinald Werrenrath, soprano and baritone, have been selected as the soloists at the Radio Industrial Dinner which will be held at the Hotel Astor, N. Y. City, Sept. 15. The program will be broadcast through at least 32 of the biggest and most important radio stations in the country. Miss Lewis is singing through the courtesy of A. Atwater Kent, for whom she appeared last winter as soloist on one of the Atwater Kent Radio Hours from station WEAF and its affiliated stations.

Mr. Werrenrath will sing through the courtesy of the Victor Talking Machine Company for whom he records. Both Miss Lewis and Mr. Werrenrath will be heard on the Atwater-Kent programs again this Winter. The full-time programs begin again on Sunday night, October 3.

#### 15,000,000 To Hear

Fifteen million people are expected to listen to the broadcasting of the program. Coming during the week of the New York Radio Show, this banquet will see radio manufacturers, jobbers, dealers, broadcasters and artists gathered from every state in the Union at the Astor Hotel Grand Ball Room, while millions of listeners will enjoy the program which will be broadcast by thirty-three broadcasting stations covering the entire East.

More than 200 artists will comprise the

More than 200 artists will comprise the talent for the show which will be honored by Miss Lewis and Mr. Werrenrath as headliners with five orchestras and the WEAF Grand Opera Troupe, the WEAF Light Opera Troupe and the WEAF Muchael Cowady company presenting every sical Comedy company presenting every variety of radio entertainment.

#### Others On Program

Among the other artists who will appear on the bill will be:

on the bill will be:

The Victor Revellers, The Capitol Family, The Everready Mixed Quartette, Premier Male Quartette, Vaughn De-Leath, Phil Cook, Ernie Golden, Roual Typewriter Salon Orchestra and Singers, Ipana Troubadours, Victor Salon Orchestra, Markel's Society Orchestra.

The largest number of station previously operated from a single microphone was 27 on the occasion of a Presidential imauguration. While the complete list of broadcasters who will participate in the

broadcasters who will participate in the September 15 program has not yet been arranged, confirmation of the booking of 32 stations already has been announced by the committee. The stations are:

WJZ, WBZ, WGY, WGR, WHO, WWJ, WOR, WOC, WLW, WHN, WGN, WEAF, WEEI, WJAR, WSCH, WCAP, WTAM, WAHG, KSD, WLWL, WRNY, WFBH, WMCA, WBOQ, WTAG, WCAE, WCCO, WNAC, WEAN, WNAB, WNYC and WTIC.

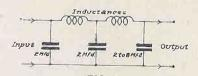
#### Dawes To Speak

Vice-President Dawes, will be the principal speaker at the banquet.
When the Vice-President faces the 33

microphones on the speakers' table his voice will be carried to an audience of listeners that will undoubtedly be the largest ever reached by an official of the United States or any other individual.

### Eliminator Filter That Is Popular

30-Henry Chokes Are Connected in Series and Large Condensers Aid



Filter system used on direct supply.

(Concluded from page 3)

flament supply, requires a filter of some sort to take the ripples out of the current. A popular type of filter connection is shown in Fig. 4, and consists of two inductances of about 30 henrys each in combination with several large bypass condensers of the high voltage type.

There are many varietions of this circular type.

There are many variations of this circuit, but this particular one seems to be the most popular, especially for use with the Raytheon tube.

Nothing has been said of the motor generator method of getting direct cur-rent, as in reality it is not a true recti-fier, but an actual generator of direct

current. The initial cost and features of design naturally limit the use of this type of supply, though it is understood that rapid improvements are being made in along these lines.

So there are several ways of obtaining direct current for use in the radio set when the only supply available is alternating current. In one way AC is an advantage over direct line current in that it may be standed up or develope the rill her translations. advantage over direct line current an that it may be stepped up or down at will by means of transformers before it is rectified and the proper voltage obtained more economically. For direct current the upper voltage which can be obtained is something less than the line voltage, which is usually 110.

When alternating current is used voltage.

When alternating current is used voltages as high as 500 are obtainable. There are four general classes of rectifiers in practical use: (1), the electrolytic rectipractical use: (1), the electrolytic rectifier; (2), the vacuum tube acting as a rectifier; (3), the Tungar bulb rectifier, and (4), the gas conduction tube (Raytheon) rectifier. All of them give good service when properly designed and used with the proper auxiliary apparatus. with the proper auxiliary apparatus

ON ITS WAY-BERNARD A 6-TUBE RECEIVER

# A Simple Battery Charger

Lamps in Series Are Used For Operation From Direct Current-Charging Rate is Governable And May be as High as 6 Amperes—How to Tell Polarity of the Line

#### By J. E. Anderson

I N districts where the electric power supply is direct current a simple battery charger may be made as shown in Fig. 1.

The material required for its construc-

tion is a small piece of board, a porcelain fuse block, two standard screw type of sockets, two Fahnestock clips, and two

The size of the lamps depends on the charging rate desired. The two lamps shown in the photograph are 200 watt

Each of these is supposed to draw 2 amperes, but the actual current through the two in parallel is 3.5 amperes when the voltage source is 110.

This is a rather slow charging rate for a 100 ampere-hour battery, but it is perfectly each.

fectly safe.

The only disadvantage of using such a slow rate is the length of time required to charge a battery of the above size about 30 hours.

#### May Charge to 6 Amperes

Any charging rate up to 6 amperes may be used, and if a higher rate than 3.5 amperes is desired all that is necessary is to use larger lamps in the sockets. I prefer the smaller lamps and lower charg-

ing rate.

The charger in the photograph has only one fuse block, hence the line is only pro-

tected on one side.

This is perfectly all right, provided the fuse is placed on the live side of the line.

If it is desired one double fuse block and two sockets may be used so that a fuse may be inserted in each side of the

Under certain conditions this precaution may prevent blowing the main fuse and throwing the entire house in darkness

#### Costs 75c For 100 Amp. Hour

The cost of charging the battery with this charger is the cost of burning the two lamps, and there is essentially no difference in cost no matter what size the lamps. One complete charge of a 100 ampere-hour battery comes to about 75c. This is rather high but it is exactly the same as the cost with any other direct current charger in which the voltage is cut down by means of resistances.


The cost may be reduced somewhat if the charging is done in the evening when the light from the two lamps can be used

for lighting the house.

Or if there are several batteries to be charged, as many as fifteen 6-volt bat-teries may be charged for the same cost, provided they are all connected in series.

#### Two Ways to Tell

Before connecting this charger with a battery it is necessary to determine the polarity of the terminals, so that the posi-



The DC battery charger constructed by the author. tive of the charger may be connected to

the positive of the battery The easiest way of determining this is with a voltmeter. But if a voltmeter is not available the polarity may be deter-mined in the following way. Put some water in a tumbler and then put a pinch of salt in the water. Put the bare ends of the two wire leads from the charger terfrom each other as possible. Bubbles will appear at both wires but there will be twice as many at one of them. That is the negative.

#### Yokeman, Tenor, A 13-Station Man

Milton Yokeman, who specializes on ballads and is popularly known as "the silver-voiced tenor," has made such



MILTON YOKEMAN

strides artistically this season that he featured being from thirteen of prominent New York stations, having re-cently added WNYC, W M S G. WRNY WGBS and WEBJ He is the to his list. recipient of hundreds of "fan" letters of praise for his beautiful and sympathetic voice, for his way of getting songs

across, and for his excellent diction.

Mr. Yokeman has just been re-engaged as the tenor soloist with the old-time minstrel show featured on alternate Thursdays by station WGBS. He has also organized a string trio which broadcasts with him on Sunday afternoons from WBNY.

#### Contact Important

The leads connecting the batteries to the set should be looked over periodi-cally to make sure that perfect contact exists. One search disclosed that the lead to the A minus on a storage battery was badly corroded but just making enough contact to light the tubes. After disconnecting and cleaning the wire the all-around efficiency of the set was increased 50%.

#### Will Rogers Is Paid Biggest Broadcast Fee

Will Rogers recently broadcast for the largest fee ever paid to a talker in England, the check going to a hospital at

Rogers' request.

He told England that he was greater than George Bernard Shaw, basing his conclusion on the fact Mr. Shaw was barred from broadcasting on his seventieth birthday, while he was permitted to

broadcast without anything to celebrate.
"England made a great mistake," he

"England made a great mistake," he said, "in not complimenting Mr. Shaw on his birthday. Germany did—but then, Germany does not have to live with him." He gave England half the credit for Gertrude Ederle's feat in swimming the Channel. "After all," he said, "Britain furnished the beach for her to land on. Otherwise she would be swimming yet."

#### Best Mike Words In British Book

The compilation of a "radio broadcasting vocabulary," comprising words which may not be confused when transmitted through the microphone, has been under-taken by a committee, which includes Robert Bridges, poet laureate, and Sir Forbes Robertson.

A list of doubtful words is being considered by the committee of experts and their decision will be forwarded to all stations of the English Broadcasting Co.,

to be adapted by announcers.

One expert said:
"The English language is being made more speakable, due to radio's demands.

# Cures for Your Troubles

Part I of this comprehensive trouble-shooting article, the greatest effort of its kind in radio literature, was published last week, issue of August 28. Part II, the conclusion,

#### By Lee Manley and W. E. Garity

N checking noises in a receiver, the first problem should be to determine whether this is being picked up on the antenna or the loop, or whether it is originating in the set itself. In order to check this on a set employing an antenna, adjust the receiver to a point where the interference or noise is present. Then remove the antenna and ground connections from the receiver and note whether or not the noise ceases. If there is a great decrease in the volume of the noise when the leads are disconnected, it is safe to assume that the noise is emanating from an outside source.

If a loop set is employed, disconnect the loop and place a short length of wire, not over four inches in length, in place of the loop. If the noise ceases when the loop is removed, it may be safely assumed that the noise originates at some outside source. However, if the noise persists after the pick-up circuit, either loop or antenna, is removed, it is safe to assume that the noise is originating in the set The noises referred to in the foregoing are those which are present at all times, particularly when none of the con-

trols are being moved.

#### Noises in the Set

Noises within the set itself may be caused by one of the following items:

A defective tube. Dirty tube contact. Defective battery. Defective loud speaker. Dirt on loud speaker diaphragm.

Defective battery contact or a loose connection.

The defective tube should be replaced by a tested one. The tube contacts should be cleaned with a piece of emery cloth or fine sandpaper. Make sure to remove all traces of grit before replacing the tube. Make sure the contact springs of the sockets are clean and are making good contact to the contact pins of the

A defective battery will also cause many noises in a receiving set. The batteries should be checked in the following manner: Connect a pair of headphones across the outside terminals of each individual battery, and note the sound in the head If there is a boiling or frying sound in the head phones when they are connected in this manner, it is an indication of a defective battery, and batteries showing such defects should not be used in a radio set. A loose or defective battery connection will also cause a set to be noisy. A loud speaker with a defective winding will also cause disagreeable noises. Dust and dirt accumulations on the loud speaker diaphragm will cause the set to appear noisy. A condition might arise where the diaphragm of the loud speaker becomes loosened, causing it to rattle when actuated by the incoming signal. Loud speaker defects generally necessitate a factory repair.

#### Test of Speaker

A transformer winding which is deteriorating will cause a hissing or a frying sound in the amplifier. A loose connection in any part of the receiver, and the loud speaker, which is subject to vibra-tion when the loud speaker is operating, will also cause the set to be noisy. In order to definitely locate the origin of

noises in the receiver, use a pair of head phones and plug them in in place of the loud speaker. This will immediately determine whether the noise is originating in the loud speaker. If the noise persists with the phones plugged in the last stage of amplification, plug into the first stage, if a jack is provided, and repeat the process, plugging into the detector circuit. If but a single jack is provided, and this jack is connected in the output of the audio-frequency amplifiers in order to determine whether or not the noise is originating ahead of the detector or in the audio-frequency amplifiers, connect the telephones in series with the detector B battery lead. In that way, you may determine whether or not the noise is originating ahead of the detector or in the audio-frequency amplifiers. Once the source of the noise is determined, it requires very careful checking of the various parts and connections in the circuits responsible.
"Set operates satisfactorily except when

any of the controls are moved; it is very noisy." This condition indicates directly a defective connection caused by a mechanical failure. A defective tube will some times cause this condition, and is apparent when a rheostat is moved or the set is subjected to mechanical vibration. If the noise persists when any of the other controls are moved, such as condensers and coils, it is an indication that there is a mechanical failure which is causing a defective electrical connection. Dust and dirt accumulations on the condenser plates will cause noises to be heard when the condensers are rotated. The plates should be cleaned with an ordinary pipe cleaner. A bent condenser plate touching the opposite assembly will also cause this condition. Some variable condensers are constructed so that the electrical contact is made through a friction washer or through the friction of the rotor shaft to the bushing. This type of contact is quite satisfactory when the condenser is new, but after a long period of operation the parts wear, decreasing the friction, resulting in an indifferent contact which will at times cause the set to appear noisy, particularly so when the circuits of the receiver are tuned to resonance. Vernier drive shafts that have become worn through use will cause the sets to be noisy when the circuits are in resonance. Weak contacts in telephone jacks will also cause this condition.

#### "Signal Garbled"

"The signal is garbled. We cannot clear up the speech." This is generally caused by a defective oscillation control. Either a defective tube, a defective potentiometer or the neutralizing capacity out of adjustment will generally be found to be the direct cause. Of course, this applies only to receivers employing radio-frequency amplifiers ahead of the detector tube. If this condition is met in a single tube receiver it is generally due to the fact that such signal is too weak fully to actuate the detector tube. In the case of multi-stage radio-frequency amplifiers, this is a rather difficult problem to serv-If it be caused by a defective tube, which it rarely is, then matters are simplified.

The balanced or neutralized type of set employs neutralizing capacities for oscil-

lation control. The so-called reflexes and untuned radio-frequency circuits use the potentiometer and in addition introduce losses in the radio-frequency transformers. Some of the straight tuned radiofrequency amplifiers employ a rheostat for each tube, some a single rheostat and a potentiometer; others a variable series resistance in the grid circuit of the first tube. There is another class that employs ingenious arrangements of wiring and parts to take advantage of stray capacities and interlocking stray fields, which have a tendency to prevent free oscillation. Certain other sets, it would appear, leave it entirely to chance and hope that they won't oscillate.

The sets in the latter two groups present very trying service problems.

The effect of this garbling condition is generally only apparent on extremely weak signals. It is generally impossible to eliminate entirely the whistle or carrier wave, and as a result, you receive a com-bination of voice or music, as the case may be, combined with the lower pitched tones of the carrier wave. Interchanging tubes in the radio-frequency sockets will sometimes lessen the tendency to oscillate, as there is some slight variation in the oscillating characteristics of the tubes, particularly after the tubes have been in operation for any length of time.

#### New Neutralization

In the case of the failure of balanced or neutralized receivers, it is necessary to readjust the neutralizing capacities to their proper values. This particular service is rather difficult and should only be attempted as a last resort. It is not likely that that these neutralizing capacities will vary a great deal from the original setting, unless the set has been abused or has been subject to physical damage.

In the case of sets employing a potentiometer for oscillation control, this condition is extremely rare except when sig-nals are received that are so weak that their modulated power is not sufficient to actuate the grid of the first tube in the series. It should always be remembered that a carrier wave of a broadcasting station is heard at a much greater distance from the station than is the audio-frequency modulation which is impressed on the wave. Sets employing individual tube control rarely have this trouble. The types of receivers using circuit arrangements and placements may be corrected by adjusting a single wire, but the problem is to find that wire. It is generally a grid wire and is, as a rule, oddly about way to get where it belongs. Reducing the radio-frequency B battery voltage will help correct this condition.

The last type mentioned, where no apparent means are used to prevent oscillation, are generally found in very cheap sets, where the poor grade of material used introduces so many losses that it would be difficult to make them oscillate. Occasionally a set of this type oscillates and causes this condition and the only possible correction lies in tube inter-changing and reduction of the radio frequency B battery voltage.

#### "Too Loud on Speaker"

"It is too loud on the loud speaker." This complaint is rare, but is sometimes heard. It is generally due to an effort to reduce the cost of the receiver, with the result that a telephone jack in the first stage of amplification is omitted, and for the same reason no provision is made for volume control. The only remedy for

## How to Tame Wild Sets

this condition is to reduce the voltage of

this condition is to reduce the voltage of the audio frequency amplifiers to a point where satisfactory volume is had.

"When I take my hand away from the set I lose the signal." This effect is known as a "body capacity" effect and is primarily due to poor design, a poor ground connection, or a poor circuit design. All sets should be equipped with grounded metallic shields. In addition, wherever possible, the shafts of the control knob should be electrically connected to this shield. If this is not possible, the low potential side of the various apparatus should be connected to the control knobs. should be connected to the control knobs. Some sets have poor circuit design which prohibits the use of a grounded shield, and in cases of this kind, body capacity effects are quite disagreeable and per-

Grounding of the A battery will some-times be helpful in eliminating body capacity effects, but it should be first determined whether or not there is a connection between the ground terminal and the filament circuit within the set itself. For example, if the positive filament circuit is connected to the ground terminal, the A battery should be grounded at the positive terminal. If the ground terminal of the receiver is connected to the negative side of the fila-ment circuit within the set, the negative terminal of the battery should be grounded. In sets of proper design in which shields have been incorporated and body capacity is present, we would suspect that the shield has become disconnected from the ground or battery circuit within the set.

Frying Sound


"There is a frying sound in the set."
This condition may be brought about by a defective battery, defective tube, a ground in the loudspeaker, a defective battery connection, a transformer that is burning out or in the case of a set employing a gas type 200 detector tube, an excessive B voltage on this tube. The defective tube may be located by replacing the tubes with tested ones. The defective bettern cheesely defection bettern cheesely defection. fective battery should be checked with head phones as described previously. A defective loudspeaker may be tested by replacing same by head phones. All bat-tery connections should be tightened. A defective transformer may be determined by a similar test that is used to locate a defective battery, except that a battery that is O.K. is used and connected in series with the telephones and the winding of the transformer under suspicion.
"When I touch the panel there is a ringing sound." This is invariably due

to a microphonic tube and may be eliminated to a certain extent by interchanging the tubes until the best combination is had. The detector and audio-frequency amplifier tubes are the principal offenders in this connection. In sets employing dry cell operated tubes such as the WD or WX11 or the UV or UX199, this condition is exaggerated unless the tube sockets are properly cushioned. There is a certain degree of this condition present in all receivers, even under normal conditions, and it is another reason why radio manufacturers are inclining more and more to the cushion type socket suspen-

Cure for Squeal

"There is a squealing sound in the set all the time." This condition may be caused by a defective tube, one that has become soft or gassy. It may be due also to a defective B or C battery that has dropped in voltage more than 25 per cent. A burned-out primary winding of a trans-

#### SELECTIVE SET



THE 4-tube Diamond was built by C. C. Paugh, of 462 State Street, Schenectady, N. Y., on a 7x14" panel, as shown above. He uses 99 tubes, as shown above. He uses 99 tubes, except that the last audio stage has a 120. "I have been able to cut out WGY, only a mile away," says Mr. Paugh.

former, or an open telephone jack in the audio-frequency circuit will cause this squealing. Another cause may be the result is the heterodyning of two transmitting stations, or it may be the effect of a nearby receiver interfering with the one in use, however, under the last conditions the squeal will be present at certain definite places on the dial, whereas in the case of a defective battery, tube, transformer or jack, it is continuous throughout the entire scale reading.

"There is a buzzing sound like a motor There is a clicking sound in it. This is a general indication of an open grid circuit. The frequency may from one click a minute to a very high pitched note. If the grid leak should be-come loosened from its clips, this sound will generally result. If a C battery is used, a poor connection or broken connection to this battery will give the same result. If none of these conditions appears to be the difficulty, it will be necessary to make a continuity test from the grid contact spring of each socket to the filament circuit.
"When I touch anything on the set

rattling sound sets up or the set will sometimes go dead and a jar will restore This is caused primarily by a loose connection either in one of the tubes or in the connection of the circuit. Investigation of every connection and friction contact in the set should be made. It is well to replace the tubes with tested ones in order to eliminate the tube as a factor. A loose shield or a loose vernier shaft will give these results; particularly so when the circuit is tuned to resonance.

#### Poor Jack Contact

"It works in the detector jack, but does not operate in the first or second stages. If the A battery connections to the amplifier are properly made, this condition is probably due to a defective telephone jack in the detector circuit or a burnedout primary winding of the audio-frequen-

cy transformer connected in the detector

circuit.

It works in the first stage audio-frequency amplifier, but does not operate in the second stage." This is due to a similar reason as previously given. It is caused by a defective telephone jack or transformer in the first audio-frequency

'The tubes fail to light." This condition may be brought about by a defective A battery, or a defective A battery connection. It may also be due to a faulty battery switch that fails to make proper contact. In the same way a rheostat that does not make proper contact will cause the same effect. Any loose con-nection in the A battery circuit of the set may cause failure of the tubes to light. If this condition exists only on one or two tubes, it is in all probability due to a burned-out filament. A dirty contact on the tube will sometimes cause the failure of a tube to light. If the contact springs of the socket do not make a firm contact to the tube pins, this condition might also occur. If dry cells are used, check to see flat the individual cells are connected in the circuit with the proper polarity. If one or more of the cells are connected with reversed polarity, full voltage will not be had at the tube terminals.

#### Method of Procedure

In general, the service men should follow a procedure somewhat along these lines. Light the tubes and tune the receiver to the point where the best local station generally is received. Note the volume on the loudspeaker, if one is used If the volume is weak, tap the tubes with the finger-nail to determine whether or not the audio-frequency amplifiers are operating satisfactorily. If the amplifier is working satisfactorily, a ringing sound will be heard in the loudspeaker. If this ringing does not result, check the polarity and voltage of the various batteries, and replace all defective ones. Inspect the connections of the batteries, and if this does not result in satisfactory reception, try replacing the tubes.

If no sound at all results, immediately

replace the loudspeaker with the head phones to determine whether or not the loudspeaker is defective. If no results are obtained, turn off the A battery switch and remove the tubes, and by means of a voltmeter, check the voltage between the filament and plate contact springs of each socket. If satisfactory indications are had and no signal is heard, repeat with a similar operation between the grid and filament contacts, using a pair of head phones in series with a 221/2 volt battery in place of the voltmeter. Rather decided clicks should be heard, when contact is made in each instance with the exception of the detector grid. Because of the fact that in the detector circuit, a high resistance grid leak is used, the click will be rather weak. One of the foregoing tests will most probably check up the difficulty and the ob-

vious repair should be made. We will make a brief analysis of the various types of parts that are commonly used in radio broadcast receivers, as to their possible defects. The common practice in tuned radio-frequency circuits today is to use the air-core type of transformer. These coils are generally wound on some form of tubing. Some manufacturers, depending on the adhesive quality of the binder to hold the wires in shape, do not use any type of tubing for support. These coils are generally wound with a relatively heavy wire, and are not (Continued on page 28)

# The Versatility of a Bypass

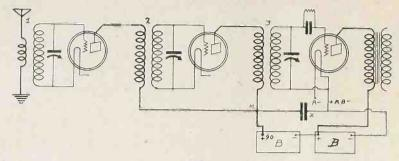


FIG. 1

The radio side of a tuned radio frequency receiver, the coils being numbered 1, 2 and 3 and the bypass condenser being designated as X. The point M is common to the two plate circuits.

Fixed Condenser Located In Set Between B Minus and B Plus Will Aid Regeneration, if the Capacity is Small Enough, or May Squelch Squeals if Capacity is Sufficiently High

#### By K. B. Humphrey

THE function of a bypass condenser placed across the B battery at a point close to, or inside, the tuned radio frequency receiver may be divided into two parts: (1), as a regulator of the B battery potential, and (2), as a short-circuiting medium for unwonted signals. There has been quite a lot of discussion and much argument as to the proper size of the bypass condenser as used ordinarily. of the bypass condenser as used ordinarily, but it may be said safely that the size is by no means critical. It might be kept in mind that the larger the capacity of the condenser the less resistance it offers to an alternating or high frequency current. From this it looks as if the bigger the condenser the better. This is not true in every case because it is often desirable to have a certain amount of regeneration present, and a condenser of very large capacity has a tendency to reduce this.

#### Effect of High Resistance

The hookup of a tuned radio frequency receiver is shown in Fig. 1. This is of the type which constitutes perhaps 90% of the receivers in use today. The B batteries are connected so that 45 volts are placed across the plate of the detector and 90 volts across the radio frequency tubes. The three radio frequency transformers are numbered 1, 2, and 3. Both primaries from No. 2 and No. 3 coils are brought to a common point M. If there is no hypass condenser as shown at M. is no bypass condenser as shown at X in the figure the results will be as follows, especially noticeable when an old B battery of the dry cell type is being used, or one with a high internal resist-

The voltage of a fully charged B battery or a fresh dry cell type will remain constant at the point M no matter what constant at the point M no matter what current is being drawn by the tubes. When there is considerable resistance in the cell itself there will be a change in the potential at point M with every variation of the signal impressed on No. 1 coil by the antenna. The point M being

common to No. 2 and No. 3, any signal on No. 2 will be impressed directly on on No. 2 will be impressed directly on No. 3 without passing through the second vacuum tube at all. The result is that No. 2 stage is more or less ineffective and it will be found that on a strong signal coming in the first stage No. 2 for all practical purposes will be inoper-

#### Selectivity Improved

In fact the tuning condenser may be placed at any setting on the dial without materially changing the strength of the received signal in the speaker. Immediately a bypass condenser is placed at X, any change of potential at point M will have a tendency to make a current flow through X and a more constant potential is maintained at M. This condenser cannot, however, atone for extremely poor or rundown batteries, but it does help a great deal in smoothing out the voltage at this point. It will be found that upon the substitution of various sizes of by-pass condensers at point X from about 01 mfd. up to 1.0 mfd. that the lower values seem to work efficiently if a small amount of regeneration is wanted. The larger sizes will prevent regeneration to a small extent and if the fan is troubled with too much whistling it might be well for him to try increasing the size of this condenser. With a freshly charged storConsiderable Resistance in B Battery Will Result in Potential Changes at M In Fig. 1—How the Bypass Condenser May Avoid Having a Stage of RF Non-functioning and Improve Selectivity

age B battery or a new dry cell B battery the equivalent capacity in the battery takes care of most of this, but it is a good thing to have one in the set as batteries will run down, and it does no harm when it is not needed.

#### Good On Long Leads

The use of a bypass condenser as a short circuiting medium for unwanted signals is especially valuable when the B battery leads are of considerable length. If the leads are separated to any extent it forms a loop which is a good collector of radio signals. This feeds the radio currents directly on to the plates of the tubes and the selectivity of the receiver suffers. The condenser functions as a short circuit for these signals and prevents them from doing any harm.

It may be seen from the preceding that this bypass condenser is an important factor when the selectivity of the receiver is taken into account. This condenser smooths out the B potential and bypasses undesired signals.

#### Result of a Test

By actual test on a 5-tube receiver it was found that by increasing the value from .005 to .01 that the sensitivity of the receiver was increased about 15 per cent. A further increase prevented the receiver from oscillating at all and the sensitivity was not very materially injured.

The only way for the fan to determine the value required is to experiment with

different sized condensers until the most satisfactory results are obtained

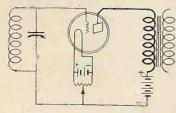
### 6-Tube Sets Liked, But "Fives" Lead

Shielding Usually Accounts for the Extra Tube on the Radio Side

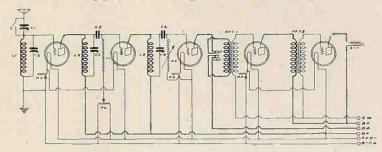
The season of 1925-26 was a 5-tube year, both in the home-constructed and the manufactured set class. The incoming season seems to look with a little stronger favor of the 6-tube set, especially in factory-made products. Tube prices have declined since this time last year, which may have a slight bearing on public acceptance of six tubes as a likely number. But more particularly circuit design, backed by much publicity, has aroused the new interest. However, the 5-tube set is going to maintain its popularity even in the approaching season, and it is extremely doubtful if the sale of 6-tube sets will even approach the sale of the onetube-less variety.

Generally speaking, the extra tube is included on account of the effect of shielding and the electrical design of shielded circuits. Each stages tunes more broadly than heretofore, enabling greater part of the signal component to be passed by the radio receiver. Thus, with shielding and an extra stage of radio frequency amplification, although the selectivity may not more than that obtainable with one stage less, non-shielded, the side bands of the carrier wave may suffer less in con-sequence of tuning. It is the extra stage of radio frequency amplification that ne-cessitates the shielding of the entire circuit, so there is no need to be alarmed if a 5-tube set is not shielded.

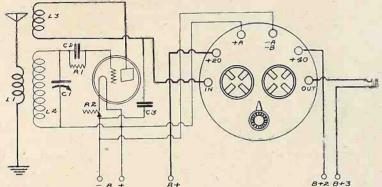
# RF&AFCoupling Designs




HOW TO obtain the proper bias on the grid of a detector tube with the aid of a potentiometer, so as to increase the sensitivity, instead of using the grid leak and condenser method, is diagrammed above. The arm of the potentiometer may be connected to the minus of the B battery as shown, or left disconnected, the minus going to the plus of the A battery.



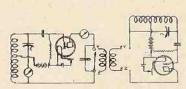
A 5-tube receiver, employing two stages of impedance coupled radio frequency amplification, a non-regenerative detector and two stages of transformer coupled audio frequency amplification. A potentiometer is used in the grid return of the second RF tube for controlling the oscillatory action of this tube. Then ohm rheostats are used in the RF and AF filament circuits. A 20 ohm rheostat is used in the detector filament circuit.



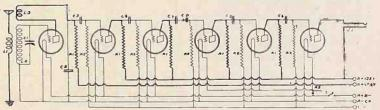
HOW A 2-stage A-K transformer coupled audio frequency amplifier may be hooked to the output of a regenerative tube detector is shown above diagrammatically. The filaments of the AF tubes are singularly controlled. The standard transformer hookup is used in the unit. Higher B voltages than those marked on the unit may be applied.



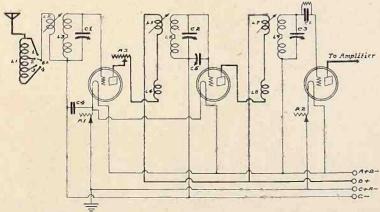
THE filament circuit of an 8-tube Super-Heterodyne, employing peanut tubes throughout. This arrangement is used by the Western Electric Co. These tiny tubes require a filament voltage of 1.1 and a current of 25 ampere. Due to their filament voltage being so low, they are highly adaptable for series connection. The entire eight may be operated on a bank of seven No. 6 dry cells, connected in series. The exact voltage of this series batch, when fresh, is 10.5 volts. Since the 8 tubes require only 8.8 volts, an excess of 1.7 volts exits. This excess is taken up however by the rheostat. Since these tubes draw .25 ampere, the drain is quite heavy and the batteries may run down quickly.



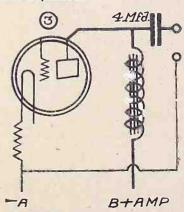
THE WIRING diagram for a radio frequency generating unit is shown above to the left, while the diagram of an audio oscillator appears at the right.



A 6-TUBE receiver, employing two stages of resistance coupled RF amplification, one stage of regenerative RF amplification, a crystal detector and three stages of resistance coupled AF amplification.



THE SCHEMATIC diagram of the Super-Zenith described in the Radio University columns of the July 24 issue of Radio World.



HOW TO hookup an impedance and a fixed condenser to the output of the last AF power tube to keep DC off the speaker.

### Interference Sources Are Narrowing Down

Amateurs and Ships Eliminated as Contributors by Government Action, Attention Turns to Electrical Machines and Receivers and Accessories

#### By Leon L. Adelman The Chas. Freshman Co.

Many no doubt remember the hectic days and evenings during which the matter of receiving a program uninterrupted by interference was a thing less commonplace than the proverbial scarcity of hen's teeth. While for the majority of us the trouble has been cleared up, there still remain many sources of interference

When broadcasting was in its infancy the BCL blamed the amateur and the amateur in turn blamed the commercial stations. In fact, in many instances both were responsible to an extent for causing the troublesome noises which spoiled re-

ception.

The Government was not long in dethe Government was not long in deciding upon an expediency which would help the situation and in short order issued an amendment to all amateur licenses which forbade the use of the transmitter during the hours between 8 and 10:30 p. m. and during the hours of church services on Sundays.

#### High Wave Interference

This did much to relieve most of the interference, but it was noticed that the stations operating on the higher broad-cast wavelengths were being interfered with. For the first time the BCL recognized that the amateur was not the only one causing the trouble, but that commercial and ship stations, many of which were operating spark transmitters, the worst interference producers, often resorted to wavelengths lower than 600 meters, in fact down to 400 meters. They were within the law in doing so, merely because of the fact that the law was in-

because of the fact that the law was inadequate to cope with the problem.

Many times and often a characteristic
expression issuing from the lips of an
antagonized and beligerent broadcast
listener would be something like this:

"There is that amateur fellow again
with the everlasting code playing with
his radio and disturbing my reception!"

Then at the same time, the amateur
would say: "Hang it all, here comes that
inductive interference again." Or knowing it to be another reason he would ex-

ing it to be another reason he would ex-claim: "There is that fool commercial on a wave he shouldn't be using."

#### Government Steps In

And amid all this vexation, the radio inspector sat back and mused.

With everyone clamoring for equal rights to the air it became the duty of the Government officers to straighten up the tangle. New broadcast stations were demanding the assignment and allocation of a wavelength, forcing their way down to the 200 meter hand used by the ama-teurs. They could not use a higher wave. since none was available, and even as the state of affairs stood there was sufficient interference on the higher waves to disallusion even those stations having licenses for operating there.

A way was finally found out, and with certain exceptions, ships are not to use

lower than 600 meters while in the vicin-

ity of the harbor.
This helped matters at the higher end of the wavelength scale, but the lower one, with its congestion, still is in state

of equilibrium.

Talk has recently been prolific that the amateurs should have the 200 meter band taken from them, since they do most of their work on and below 80 meters. Immediately on hearing this many amateurs raised their voices in mighty objection. Others remained unaffected

#### Nothing to Lose

With a little study of the question and a reasonable amount of logical discussion it will be found that the amateurs have nothing to lose if the law is made so that it will require them to keep below 100 meters. But to force the amateurs to accept anything less than that would be an injustice. In the first place necessity does not demand it and secondly it would be robbing the country of a very valuable

Successful broadcasting has not as yet been accomplished on the wavelengths below 200 meters, to the extent that such a system could be used practically and with satisfaction.

There are approximately 550 broadcast stations in the country and 18,000 amateurs. These broadcasters will be found on wavelengths separated by 10 kilographs and 550 meteors. cycles between 200 meters and 550 meters. On the other hand the amateurs are grouped between 20 and 200 meters, the majority of them operating on 80. They continuous waves for transmitting and there are laws against the only interference which such stations can cause to

#### DOLL IS HEARD



THE first radio doll to broadcast is shown in the arms of Dorothy Johnston at WMCA. A mechanical device inside the doll makes it talk.

broadcast listeners-key-clicks and power

With the correct precaution, these are readily offset and as regards interference from the amateurs it has become a thing of the past. Now, then, where does all that interference come from? Seek and ye shall find.

If it appears to come from a residence, the following causes should be considered Fan motors, washing machines, sewing machines, vibrating reed battery chargers, mercury arc rectifiers, tungar rectifiers, vacuum cleaners, loose fuses, defective entrance or circuit switches, various causes of trouble in phase motors, dirty or worn brushes or cut slip rings in other types of motors, induction type of electric furnace, electrically operated refriger-ators, defective sockets, high frequency

apparatus, etc.

If the trouble seems to be issuing from a factory, you may add to the list the possible trouble from smoke and dust precipitators and electrical flower bleachers.

Besides these few sources of trouble, you may be living in the neighborhood of a power generating station or your re-ceiver or accessories may be causing trouble ascribed to interference.

### Private Phone Talk Radioed by Accident

Resident of Aberdeen Complains British Broadcasting Co. Put Nearly the Whole Conversation on the Air -Rare Occurrence Puzzles Engineers

LONDON.

While a man was telephoning from Aberdeen to a friend he was accidentally connected to the transmitter of the Britconnected to the transmitter of the Brit-ish Broadcasting Co. and almost the en-tire conversation thus was put on the air. The Postmaster General, who has jurisdiction over the telephone system, made an investigation and reply. He said that his engineers had been unable to ascertain the precise cause of the unfortunate occurrence. They report that a portion of the trunk route concerned runs through a very exposed district, where it

is subject to interference from branches of trees when broken by gales, and that of trees when broken by gales, and that it can only be assumed that some interference of this nature occurred which brought the wires into contact on the evening in question. The Postmaster General concludes by saying that it is impossible to insure immunity from trouble of the kind experienced.

Such accidents, it was said, are of rare occurrence.

Preventive precautions are being imr

### More Plate Volts Oddly Cut Volume

First Inclination Was to Blame Variable High Resistor For the Phenomenon, But Inquiry Disclosed Facts Quite to Contrary

#### By E. R. Stockle Ph.D. Member, Institute of Radio Engineers

A peculiar effect recently observed in testing a tuned radio frequency receiver employing a high resistance for controlling regeneration in the RF tubes illustrates how very easy it is to ascribe a defect to

how very easy it is to ascribe a defect to some part of a set when the real cause lies entirely outside the receiver. The receiver employed the standard 5-tube circuit. The plate voltage control resistance was a 200,000 ohm Centralab resistance was a 200,000 offin Centralia radiohm which has proved generally satis-factory for this type of control. The radio frequency current of each of the RF tubes was by-passed by 0.5 mfd. condenser so that no high frequency current is obliged to pass through the high resistance. In other words, the resistance serves merely to vary the DC plate voltage applied to these tubes.

#### Queer Results

The phenomenon showed itself as follows: With 20,000 ohms in the Radiohm. good volume was received on a given sta-Then, as the knob was turned to the right, lowering the resistance and raising the voltage on the radio frequency ing the voltage on the radio frequency tubes, the signal strength rapidly decreased and with the full 90 volts on these tubes, the volume had dropped to practically nothing. Normally, the reverse action is to be expected. The operator's first conclusion was that the high resistance had probably been burnt out or otherwise probably defective at the large. otherwise proved defective at the low resistance end. Since the Centralab Radiohm is of a type which allows variation down to zero resistance, however, this did not seem reasonable, for the zero resistance position was a metal contact and could not have been easily burned out.


To investigate further a milliameter was placed in the circuit of the RF tubes. This instrument showed that as the resistance was decreased from the point where maximum volume had been obtained, the current rose very slowly, which was as it should be. The remarkable part was that increasing space current was associated with decreasing signal volume. The slow rise of plate current with increasing voltage indicated that the RF tubes must be reaching voltage saturation as the resistance was decreased. A furas the resistance was decreased. A further investigation showed that the filament pressure was only a trifle over four volts, indicating a badly run down A bat-

#### Misleading Situation

An operator who discovers an apparently unnatural behavior of any instru-ment on his receiver usually concludes that there must be a defect in that par-ticular instrument. The above described phenomenon in which an increase in the plate current of a vacuum tube results in a decrease in the amplitude of the radio frequency output certainly is misleading unless carefully analyzed. The following

discussion explains the observed effect: In order that a vacuum tube may function as an amplifier it is important that the electron emission from the filament be sufficient to maintain a space charge in

the form of a cloud of electrons between the grid and the filament. Furthermore, number of electrons emitted by the the number of electrons emitted by the flament is limited by its temperature. If the plate voltage is sufficiently high to attract all of these electrons to the plate as fast as they are emitted there will be no accumulation of space charge between the grid and the filament. Obviously, a further increase the current since there are no extensive them. not increase the current since there are no more electrons available for producing more current. In other words, the plate



(RADIO WORLD Staff Photo)

The plate of a tube exposed. When filaments are underheated, greater voltage applied to the plate cuts volume.

current remains practically constant for further increase in plate voltage.

#### Slight Effect

Variations in the grid voltage under these conditions will produce only a very slight effect on the passage of electrons from the filament to the plate, and there-fore such variations of grid voltage will not be reproduced or amplified in the plate circuit. If, however, the plate voltage be lowered sufficiently to again allow the accumulation of space charge between the grid and the filament, the variations of grid potential will again affect the flow of electrons between filament and the plate, and the tube will again function as an amplifier.

This explains why, in the above instance, increasing the resistance to lower the plate voltage increased the signal strength, whereas, decreasing the resist-ance to raise the plate voltage decreased the signal strength. The proper correc-tion of this condition in the above instance was, of course, to raise the filament tem-perature again to the point where the

electron emission was sufficient to maintain a space charge between the grid and the filament for the maximum plate voltage used.

Test A and B Batteries
indicates

The above experience indicates how important it is for the set owner to be sure that the A and B voltages on his set be kept at their correct value. It also shows how dangerous it is to jump at conclusions as to defects in the set when the cause of the apparent defect lies entirely outside the set, and may be easily corrected by the simple expedient of keeping one's bat-

#### Craze for Radio Called Sane Sense

"The world is crazy over radio, and hope it gets crazier yet," declared C. Farrand.

L. Farrand.
"It used to be that when people wanted to play, and remove the million of wor-ries and cares that present-day life brings with it, they had to dig down deep into their pockets six or seven times a week,

their pockets six or seven times a week, to take in a slow, or hear an opera, or listen to some good dance music.

"Now all they have to do is turn a couple of little knobs, and all this entertainment is theurs in their own homes. In Summer, in the cool of their electric fan, and in Winter, while they listen to the family radiator steam up, they can play all they want to, with the radio, its a salutary craze! It doesn't make father half so crazy to make one initial payment for months of, entertainment as it used to make him when he had to come across all the time.

"No," Mr. Farrand said cheerfully, "I want the world to play, and I want to help them do it."

Whereupon the radio manufacturer who is a yachting fan rushed off to the waves of Larchmont Bay, forgetting all about

#### **Eveready Basso** Gets London Honor

One of the most fashionable night clubs in London, the Princess Theatre, will feature a group of American radio artists at the opening of its season in

artists at the opening of its season in September.

This group of American singers is headed by Wilfred Glenn, basso of the Eveready Hour, which for several years has been a popular feature broadcast each week through station WEAF, of New York, and its affiliated stations throughout the East and Middle West. The other members of the party are: Franklin Bauer, Lewis James, Elliott Shaw and Eddie Smalley, all well known to American radio audiences.

The Princess Theatre engagement is

The Princess Theatre engagement is for six weeks. At the termination of the return to New York with a complete new repertoire of English music hall ballads, many of which will be sung to radio audiences in this country during the Fall

and Winter.

Comparatively few American radio artists have sung before European audiences and this group is the largest and one of the first engaged for a definite period by a fashionable London music

#### RESULTS

Results Editor

I have constructed the Symphony receiver, described in the January 9 issue of Radio World by Irving Witz and have had wonderful results. Stations all over the country have been tuned in with ease, all on the speaker.

### Radio University

A FREE Question and Ansbeautiment conducted by RADIO WORLD
for its yearly subscribers
only, by its staff of Experts.
Address Radio University,
FADIO WORLD, 145 West
45th St., N. Y. City.

When writing for information give your Radio University subscription number.

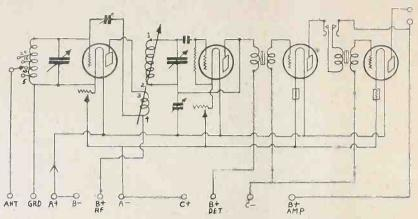


FIG. 421 Circuit diagram of a 4-tube set that has a tuned impedance input circuit , with a tapped aerial coil.

I WOULD LIKE to construct a receiver that has variable conductive aerial coupling, as I understand the signal will be louder and I am a little hard of hearing. For the same reason I would like the earphone listening post to be located at the first audio output. Can this set be made so that little, if any, interference will be caused to neighbors, due to radiation? I have two 10-ohm rheostats and two Amperites, 1A and 112, and I would like to use these in the set.—Harold C. Richmond, Fort Worth, Tex.

The diagram is shown in Fig. 421. Louder signals are obtainable by the socalled tuned impedance type of input. However, the capacity of the variable condenser tuning this circuit should be relatively large, to insure covering the wave band. This is because the condenser is so connected that it is in parallel with the antenna-ground capacity, hence the ratio between minimum and maximum capacity in the tuned circuit may easily be too low to produce full coverage. The tapping system is resorted to facilitate both loudest response and wave band coverage. No capacity for this tuning condenser should be lower than .0005 mfd. It is possible to tune in the wave band without taps if the tuning condenser is of sufficiently large capacity, at least .001 mfd., but without using shunting capacities to obtain this. As .001 has passed out of vogue, tapping the coil is suggested, for use with a .0005 mfd. condenser. The exact number of turns on the tapped coil can not be given so as to be useful in all installations, since the antenna-ground capacity is a ratable factor, and this varies in different antenna installations, even very considerably. For .0005 tuning try 40 turns of No. 22 double cotton covered wire on a 3" diameter tubing, tapped at the fifth, tenth, fifteenth and twentieth turns from the end which is to be connected to ground. The antenna is joined to the switch arm and contact is made between antenna and coil by means of turning the switch arm to the respective switch points, to which the taps on the coils are connected by carefully soldered leads. Wipe the solder with alcohol when each joint is completed. The radiation of the receiver is reduced to a negligible quantity by the neutralizing condenser, joined from B plus to grid of the RF tube. The variocoupler may consist of 30 turns on a 134" diameter, for the rotor, and 50 turns on 3" diameter for the cookers. diameter for the secondary, if a 0005 mfd. condenser is to tune the secondary. Use the same kind of wire as heretofore prescribed. The variable condenser connected from plate of the detector tube to A plus should be of the midget variety.
Use a 201A tube in the first socket, (at left), a 200A as detector, a 201A as first AF and 112 in last socket, the Amperites being employed in their respective places in the audio channel, the two rheostats governing the RF and detector tube filament temperatures. Note that the ultra-audio style of hookup is used in the detector stage and that the grid leak is connected from grid post of the detector tube socket to A minus. other than the 200A tube is used for detector connect this lead to A plus instead of to A minus.

I HAVE BEEN VEXED by directions, often conflicting, given for the correct negative biasing of tubes. For instance, I have used audio power tubes with a plate voltage of 180 where the data sheet enclosed in the tube box recommended 8 negative volts or so but have found most satisfactory results with 31/2 volts. Can you give a chart of the correct voltages for AF and RF circuits for all types of tubes? (2) What effect, if any, has negative bias on RF amplification, and how may it be employed on the radio side of the receiver to best advantage? (3) Is not the C battery's chief asset the economy resulting from the reduced plate current drain?-Edgar C. Sharpley, Nome, Alaska.

We can not give you such a chart, and we doubt if any exists or can exist, because the correct bias depends on a variety of factors, some of them individual with the receiver in which they are used, and with the tubes themselves, and nobody can generalize on these. Obtaining the correct bias is simply a matter of experiment, and it is so easily accomplished that no one need have any worries on this Taking the power tube you mention, a good practice is to insert a milliammeter in series with the plate lead and to adjust the bias until the needle fluctuates only slightly. If the quality, as de-termined by listening to the speaker, is not what you think it should be reduce the negative bias until you get the kind of tone that suits you best. That dis-

poses of the last audio stage and the test is applicable to all receivers and types of tubes used in this position. The bias on any preceding audio tubes may be de-termined in the same way, but as it is not so critical the adjustment may be made without reference to any meter. At some step as you increase the intermediate AF bias the volume will decline. Return to the preceding post, usually 1½ volts less negative. Indeed, those who have no milliammeter and no desire to purchase one may rely on their ears for the final stage test, as well. After all, what is best suited for the individual is what he likes best, and too much stress should not be placed on metered tests, despite Your extheir high theoretical value. perience with a 312 volt negative bias on a power tube has been duplicated in thousands of homes. These tubes are rather critical on grid bias, and unless the bias is right strange results may follow, for instance even a neutralized set may be cast into over-oscillation, almost uncon-trollable. A thought worth considering is that power tubes often require a certain plate drain for most effective operation, and therefore it would seem futile to try to reduce the drain below this. manufacturers are considering recommending that a given plate consumption be used for their power tubes. Economized plate drain is a minor consideration, except with tubes like the 171, which, even when suitably biased, may draw 20 milliamperes. Radio has passed out of the stage of strict reckoning of small items of maintenance cost, and quality is the rule of the day, as it should be.

(2) As for the negative biasing in radio frequency stages, this differs from the audio rules quite severely, and no chart can be given. One may state the general rule than a much smaller negative bias can be tolerated, due to greater bias causing attenuated amplification, especially at the higher wavelengths. In fact, the plate drain may be reduced to zero by requisite bias, but then you hear no signals. The RF negative bias on the basis used in AF circuits reduces the annual cation, and usually more than 1½ volts cation, and usually more than 1½ volts. There plate potential (DC) is used, wherein, for instance, the RF plates are tied to the B plus AF lead for reduction of leads. Then the negative RF bias may be increased, say, if 180 plate volts are used, to 6 volts or so, even more. But a certain amount of plate current must flow and you will find the suitable negative biasing of the grids for adequate response in high plate voltage RF circuits is extremely ticklish. The 1½-volt variations afforded by C batteries are not close enough, mere fractions of a volt being necessary gradations, difficult to obtain. A way out, however, is to have a variable resistance in the B battery lead, suitably bypassed, so that the adjustment may be made more conveniently by slight reduction in the B battery voltage, instead of the grid bias, after the approximately right bias has been found. (3) No, the chief asset is the higher degree of qualitative efficiency obtained, and this alone would justify the use of the C battery. The reduced plate drain, while important in power tubes, for example, because the drain there is heavy, is unimportant in the rest of the circuit, and generally speaking can no the called the foremost advantage of the bias.

I HAVE trouble in soldering. I use self-fluxing solder, with a rosin core. One of my troubles is that the solder runs off the iron tip. I would like to carry the molten solder on the tip to the proposed joint. Also, sometimes when the solder gives way when I give the joint a slight tug. Whenever I solder I splash the baseboard with the solder drippings

and when I shake these on the floor, which is hardened, they fall with a tinkle like the dropping of coins. Please set me

straight on these nuisances.—Jerry Far-ley, Poughkeepsie, N. Y.

Any one who uses self-fluxing solder, as you do, likely will run into the difficulty of having the solder run off the tip and drop in embarrassing places, unless and drop in embarrassing places, unless the core is acid. The flux greases the tip and hence the slippery path for the solder, and flux it independently. This is the practice followed by many professional set wirers. The tip of the iron should be thoroughly cleansed before the iron is heated. You may file off the accordance of the core of t iron is heated. You may file off the ac-cumulation, and be careful to have the tip smooth, not full of pits. Your com-plaint indirectly describes the functioning of a poor soldering iron, one which will not stand up properly under sustained use. It is a fact that professional solderers inevitably use good irons, and these cost a few dollars, and are worth it. Your iron, when used for a while in a continued condition of heating, varies in continued condition of heating, varies in temperature, which falls off say after 15 minutes of continued heating. Then, though the solder will melt, the heat is not sufficient to insure the solder "sticking" and you have a joint made of what is called "cold solder." That gives to a slight tug. Get a good iron, plunge it into the flux when the iron is beginning to heat, then "tin" the tip by having molten solder cover each surface. Shake the iron and let the excess solder be discarded. Then, to solder a joint, apply a speck of flux to the joint, get a very little speck of flux to the joint, get a very little solder on your iron, and make the joint. Sometimes it is advisable to hold the iron against the stationary section of the joint, like a condenser frame, to heat it slightly, so that contact with the other member will not reduce the general temperature about the joint too much. Use alcohol to wipe off each joint made. Following these directions you will not have baseboards dotted with solder splashes nor hear tinkles that annoy you.

MY SET seems to work better when the radiator is connected by a wire lead to the ground post of the set than when the lead from the cold water pipe is so connected. How can I get best results with the proper ground connection?-Edward Francis Breaker, Tampa. Fla.

The ground clamp connection probably is faulty. Give it a close inspection. It is almost impossible for you to solder to the cold water pipe, because the pipe is so cold you can not effect a joint. Moreover, if you have an iron that is hot and large enough, you might injure the pipe, even spring a leak, so don't try it. Tighten down on the ground clamp and use a new wire lead from there to your set. Solder the wire connection to the ground clasp. If you find that you still got better results from the radiator connection it may be that the cold water pipe is not really grounded, in the sense that it leads into earth. A suggestion that many have followed with profit is to connect both the radiator and the cold water pipe to a common lead that goes to the ground post of the set. Your receiver may be of a type wherein it is important to con nect ground to the proper post, that is, if actual ground goes aerial post of set and aerial goes to ground post, results are poor. You may not have made the connections the same way in both instances, as any tests made informally are not genuine tests, but experimental error. Check this up first and if you don't notice any difference follow the other suggestions.

I WOULD LIKE directions for making a 36 in. cone speaker to be placed on a pedestal in my home. I am a metal

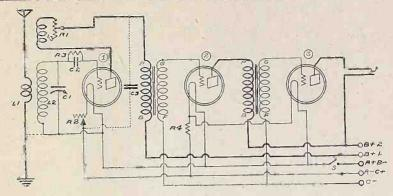


FIG. 422

A 3-tube set consisting of a regenerative detector, wherein a variable resistance is used for feedback control, and two stages of transformer coupled audio frequency amplification

worker by trade and can make my own

pedestal.—Jim Moore, Paterson, N. J. See the August 28 issue of Radio World. An article by James H. Carroll discussed this subject.

MY SET was running fine until a day ago, when it suddenly stopped, and I have been unable to get a peep out of it since. Please advise remedy.—Sol Ulfolk. Bangor, Me.

The facts you give are too indefinite to enable any one to give a valuable answer. How to attack a problem of this sort was discussed theoretically in the first installment of a trouble shooting article by Lee Manley and W. E. Garity, August 28 issue. This is the greatest trouble shooting article ever published. The second intelligence of the second in the secon ond installment appears in the present issue. All technical fans and all broadcast listeners should study this article carefully, as it is in a way the biography of the trouble shooting experiences of two of the greateest experts on this subject in the whole field of radio.

IS IT practical to control regeneration with a variable high resistance? If so I would like to have the diagram of the most economical receiver that will do this and yet work a speaker.—James Hapgood Fellows, Detroit, Mich.

Yes. The most economical set is one employing three tubes, as it is hardly possible to get satisfactory speaker volume on less. The circuit diagram of such a receiver is shown in Fig. 422. This circuit is standard. The coil system L<sup>1</sup> 2L3 may consist of a commercial 3-circuit tuning coil, the capacity of the tuning condenser matching the secondary for broadcast tuning. This condenser in commercial coils to-day is usually .0005 mfd., although two specific exceptions that come to mind are the Aero 3-circuit coil, designed for .00035 mfd., and the National Company's BD2 coil, designed for .00025 mfd. As small outlay is your goal you may use three 99 tubes, fed by three 4½volt C batteries, connected in parallel and used as the A battery. If you care to wind your own coils you may use a 10turn primary for L1, a 50-turn secondary for L2, both on a 3" diameter tubing, and separated 1/4" from each other, side by side. The wire is No. 22 double cotton. The tickler coil L3 would consist of 35 turns wound next to the free end of the secondary on the same tubing. R1 may be a 120 Amperite for the two 99 may be a 120 Amperite for the two 99 tubes in the audio channel, and R2 a 30-ohm rheostat. The grid leak R1 is 5 megohns for the 99 tube, the grid condenser C2 is .00025 mfd., and the optional characteristics of the condense C2 is .00025 mfd., and The denser C2 is .00025 mfd, and the optionary by-pass condenser, C3 is .00025 mfd. The detector tube (1) takes a positive grid return, the other tubes (2 and 3) a negative grid return, in fact to C minus. It is perhaps better practice, if transformers of different ratios are used, to employ the lower ratio in the first stage, although this is contrary to stock advice. The reason is that a closer approximation to the tube impedance is offered by the greater inductance, since the higher the ratio of the transformer the smaller the number of turns on the primary. object is to have as large a number as is

#### Join RADIO WORLD'S University Club

And Get Free Question and Answer Service for the Coming 52 Weeks. This Service for Yearly Subscribers ONLY

Have your name entered on our subscription and University lists by special number. Put this number on the outside of your forwarding envelope (not the accompanying return stamped envelope) and also put at the head of your queries. If already a subscriber, send \$6 for renewal from close of present subscription and your name will be entered in Radio University. No other premium given with this offer.

[In sending in your queries to the University Department please paragraph them so that the reply can be written under or alongside of each query. Write on one side of sheet Always give your university number.]

RADIO WORLD, 145 West 45th Street, New York City.

Enclosed find \$6.00 for RADIO WORLD for one year (52 Nos.) and also enter my name on the list of members of RADIO WORLD'S University Club, which gives me free information in your Radio University Department for 52 ensuing weeks, and send me my number indicating membership.

City and State	
Name	
Street	

### UNIT ACTION Wave Crisis Over BY STATIONS HELD VITAL

Chaos Fast Becoming a Fact, Secretary Insists, But Asserts That Seriousness of Situation Will Move Congress Into Action

Soon, Says Hoover

Lack of Teamwork Blamed for Failure to Convince that New Radio Law Was Imperative-Strength of Industry Depends on Broadcasts.

#### By Thomas Stevenson

Amazing as have been the developments which have brought broadcasting to its present state of near-perfection, even more astounding is the situation existing in the radio industry today. Government experts, who are viewing events without rose-colored glasses, say it has no parallel in history in history.

In listory.

Broadcasting is the life blood of the radio industry. Without broadcasting, the giant new industry would shrink away almost overnight. With broadcasting, it has been possible to attain total annual sales close to \$500,000,000.

Yet, the entire broadcasting structure is in serious danger of collapse and people

is in serious danger of collapse and people who are in a position to know say that the radio industry and the broadcasters themselves are chiefly to blame

#### Explanation Offered

The breakdawn of radio regulation is generally blamed on the failure of Congress to pass a radio bill to make the place of the 1912 Act.

At the Fourth National Radio conference, convened by Secretary Hoover last November, most of the broadcasters were represented. A complete legislative pro-gram was drawn up and formally approved by the broadcasters and the industry as

when hearings began in the House When hearings began in the House Merchant Marine and Fisheries Commit-tee on the White Radio bill only a few

of the broadcasters were present.

During the hearings in the Senate Interstate Commerce Committee on the Dill bill the broadcasters were again conspicuous by their absence.

#### Unity Recommended

Government experts familiar with the efforts of most industries to have a hand in the framing of legislation affecting their business are at loss to explain the apparent indifference of the broadcaster

on such an important matter.

Secretary Hoover has expressed the belief that the only way the broadcasters can prevent chaos in the present situation is for them to get together on a working arrangement to be embodied in a legis-lative program and give it active support. (Copyright 1926 by Stevenson Radio Syndicate)

#### SAO PAULO TO FORE

Sao Paulo now has one of the most-modern and powerful broadcasting stations in South America, according to reports to the Department of Commerce. It is owned and operated by the Sociedade Radio Educatora Paulistra. Increased sales of radio materials are resulting.

"Fortunately for the public and the radio industry, chaos of the ether, which is radio industry, chaos of the ether, which is fast becoming a fact, cannot last more than a few months. The seriousness of the situation is bound to make the problem of radio legislation one of the most important when Congress convenes in September."

This statement by Secretary Hoover was given to Arthur Spear, radio editor of "The St. Paul Pioneer Press and Dispatch" when Mr. Hoover was in the Twin Cities to speak before the civic organizations on waterway transportation.

tions on waterway transportation.

In the interview Mr. Hoover was quoted as explaining his stand on the control of the radio to the effect that the judiciary authority should be vested in an independent commission, and the administrative work left to the Department of Com-

merce. The judiciary work, he said, is composed of the decisions as to who shall be permitted to broadcast. After this is determined it should be left to the Commerce department to administer the reguulations of the commission, as this can be done by the department more economicaliy and with greater efficiency.

#### AERONAUTICS AIDED

WASHINGTON.
Keeping abreast with the progress on the civil aeronautics program, the Bureau of Standards is making every effort to improve radio aids for aircraft. At present the Bureau is engaged in the installation of a prescription of the stallation of a prescription of the stallation of the stall tion of an equi-signal radio beacon at College Park, Md., and improvements on the present beacon system.

### 16 New Stations Licensed in Rush

Ten Increase Wavelengths With Bureau's Sanction-KOMO Call Changed to KTCL-Five Ownership Transfers Authorized

WASHINGTON.

A rushing business was done by the Radio Bureau of the Department of Commerce. Licenses were granted to sixteen new stations; 10 stations changed their wavelengths; one station changed its call signal; one station changed its location,

and five stations changed ownership. **NEW STATIONS** WKBD, Frank V. Bremer, Jersey City, N. J. 1276 K.C. 235 meters. WKBH, Callaway Music Co., LaCrosse, Wisc. 1200 K.C. 249.9 meters. WFCI, Frank Crook, Inc., Pawtucket, R. I. 1309 K.C. 229 meters. WFCI, Frank Crook, Inc., Pawtucket, R. I. 1309 K.C. 229 meters.

WKDR, Edward A. Date, Kenosha, Wisc. 700 K.C. 428.3 meters.

WCBS, Harold L. Downing (portable) Providence, R. I. 1239 K.C. 242 meters. KGBY, Albert C. Dunning, Shelby, Nebr. 1480 K.C. 202.6 meters.

KGBZ, Federal Live Stock Remedy Co., York, Nebr. 900 K.C. 333.1 meters.

WHFC, Hotel Flanders. Chicago, Ill. 1160 K.C. 258.5 meters.

WKBJ, Gospel Tabernacle, St. Petersburg, Fla. 1071 K.C. 280 meters.

KGCA. Charles W. Greenley, Decorah, Iowa. 1070 K.C. 280.2 meters.

WRAH, Stanley N. Read, Providence, R. I. 1276 K.C. 235 meters.

WKBI, Fred L. Schoenwolf, Chicago, Ill. 1360 K.C. 220.4 meters.

WBRS, Universal Radio Mfg, Co., Brooklyn, N. Y. 761 K.C. 394 meters.

KGCB, Wallace Radio Institute, Oklahoma, Okla. 905.8 K.C. 331 meters:

WKBF, Noble B. Watson, Indianapolis, Ind. 1229 K.C. 244 meters.

WWRL, Woodside Radio Laboratories, Woodside, N. Y. 1160 K.C. 258.5 meters.

#### STATION CHANGES

WSBC, World Battery Co., Chicago, Ill. from 209.7 meters to 288.3 meters. WIBX, WIBX Inc., Utica, N. Y. from 205.1 to 231.2 meters. from 209.7 meters to 288.3 meters. WIBX, WIBX Inc., Utica, N. Y. from 205.4 to 234.2 meters. WODA, Odea Temple of Music, Paterson, N. J. from 223.7 to 390.9 meters. KOW, First Baptist Church, San Jose, Calif. from 231 to 333.1 meters. KFDY, S. D. State Coilege, Brookings, S. D. from 273 to 305.9 meters. WEAN, The Shepard Co., Providence, R. I. from 270.1 to 367 meters. WKBB, Sanders Bros. Joliet, Ill. from 214.2 meters to 282.6 meters. WKBE, K & B Elec. Co., Webster, Mass. From 231 to 270.1 meters. KOWW, Blue Mountain Radio Ass'n, Walla Walla, Wash, ownership changed from 256.3 to 285 meters. KFBU, Bishop N. S. Thomas, Laramie, Wyo, ownership changed from 256.4 meters. KFBU, Bishop N. S. Thomas, Laramie, Wyo, ownership changed to St. Matthews Cathedral, wavelength changed from 270 to 374.8 meters. Cathedral, wavelength changed from 270 to 374.8 meters.
KFWH, F. Wellington Morse Jr., location changed from Chicago to Eureka, Calif. WGCP, D. W. May, Inc., ownership changed to May Radio Broadcast Corp., Newark, N. J. KOMO, Seattle, Wash, call changed to KTCL, ownership changed to Bert F. KFRW, G. and G. Radio & Elec. Shop, Olympia, Wash., ownership changed to Western Broadcasting Co. KFJI, Liberty Theatre, Astoria, Oregon, ownership changed to E. E. Marsh.

### **TELEVISION** IN 10 YEARS, HE PREDICTS

British Wireless Authority Returning Home, Expects to See Across the Atlantic in Next Decade -Tells of European Con-

"Radio eyes" are only a decade off, in the opinion of K. L. Allerdyce Arnott, of London, British wireless authority, who sailed from New York for home recently. "I expect to see what is going on in Europe and America as I cross the Atlantic ten years hence," he stated. "Television is close at hand."

Mr. Arnott will have a unique experience in being the first man to test a new

ence in being the first man to test a new type of radio receiver just out of the research laboratory, and will listen in for half the world in midocean, using an 8tube set entirely encased in solid copper and steel shielding, an electrical cage built under the supervision of Joseph D. R. Freed.

R. Freed.
Mr. Arnott said:
"European broadcast programs have been much improved within the past year. I am quite certain that the radio enthusiasm which we have in England and which you have in America to even a greater degree. will be repeated quite soon throughout the Continent, especially by virtue of better broadcasting and finer receiving apparatus."

It was Mr. Arnott, who, on his arrival two weeks ago, pronounced Bude in Cornwall, England, the "radio paradise" because of the clarity with which American and Continental stations are received there. He explained that there are many

there. He explained that there are many "dead spots" in England, too, which phenomenon English scientists are now

#### **Tenor Started Career** Singing from Counter

Though small in stature, Peter Grosso. lyric tenor of KYW, is the possessor of a massive and rich musical voice.

Mr. Grosso is of Italian parentage and from the days of his early youth grew to be a singer in a most natural manner. while a child he frequently was placed on the counter of his father's store to sing for the customers and salesmen. At the age of 18, the tenor had received \$1,500 given to him for his singing.

Mr. Grosso is a well-known figure

among musical organizations, having appeared in solo and group singing in varied

musical events.

Singing was not his only fad. He was quarterback on the football team of his school, and in all games had the prestige of being the smallest member. He was a 10-second man in the 100-yard dash. He also served in the World War. Mr. Grosso is a cornetist, as well as player of all other valve instruments, and to top off the balance is a keen nimrod and piscatorial enthusiast.

#### FIRST TELEVISION STATION



THE WORLD'S first television station is now in operation. Call letters have been assigned by the Government to G. L. Baird. Photo shows the interior of the receiving station showing the transmitting studio at left.

#### Despite Hand Burns Artist Faces Microphone

Andy Sanella, one of the feature artists from station WJZ was injured just before he was scheduled to broadcast recently, and while it did not interrupt the performance, the accident caused a hasty change to be made in the program. Andy plays two instruments, the saxaphone and guitar, and was scheduled to play both of them on the night of the mishap.

Before facing Mike, Andy decided he wanted a cigarette, and as he lit the match with his right hand, a spark flew into the matchbox, which he held in his left. The matches, which he held in his left. The matches flared up, burning his hand severely. In spite of the pain, Sanella went on with his saxaphone numbers but the pain was too great when he tried to

### Wheat Farmers Sell On Broadcast Prices

Their Sets Enable Them to Gain Fine Profits, as Radioed Quotations Outrace Prices Wired to Elevators

Farmers of the great wheat belt own-

Farmers of the great wheat belt owning radio receivers have the drop on the grain elevators in outlying territory, reports R. M. Klein, on his return recently from that section of the country to the Fada plant in New York.

This advantage, explains Mr. Klein, is obtained by reason of the fact that farmers sell to the local elevators on the basis of the prior day's closing quotations, up to the time the board of trade posts the current day's quotations. Of course, the moment these quotations make their appearance the elevators in the farming districts are notified.

#### How It Works Out

But the race is to the swift, in this instance at least. While these outlying elevators are being notified by wire and. in some cases, by telephone such stations as WCCO, in St. Paul, Minn., are broadcasting the quotations. The farmer, listening in, gets word of the latest quotations. tions some little time before the elevators are informed of the changes in prices.

If the current day's quotations are under those of the day before what does the farmer do? Foolish question. He sells, of course, and at the higher price of the day before, losing not a second in getting in touch with the elevator officials.

#### Selling Gauged

Naturally and per contra, if the radio brings tidings of a rise in the market you could not reasonably expect the farmer to hurry along his selling and dispose of his wheat at the price prevailing at the close of the yesterday's market quota-


He gives the elevator plenty of time to get the good news and then steps up and does the selling act. All of which marks the wheat farmer as a pretty shrewd citizen and needless to say, en-

with the elevators equipped with radio sets? That's just what Mr. Klein asked, too. The answer is they are cer-

tainly going to be.

He said it will happen soon, too.

#### WEATHER MAPS TRANSMITTED



FOR the first time in the history of the United States weather maps have been broadcast. The United States weather bureau is contemplating a daily weather map service by radio to ships at sea. C. Francis Jenkins (above) is the inventor of the device. The maps are being broadcast through NAA, the Naval station at Arlington.

#### WASHINGTON.

WASHINGTON.

A public demonstration of the process devised by C. Francis Jenkins for the transmission by radio weather maps for the use of maniners was given by the United States Weather Bureau in the presence of many Government officials. The radio map machine is of simple construction. The original map made at the Weather Bureau is coiled on a glass cylinder with a strong light within the cylinder. This light shining through the rotating map falls on a sensitive cell. The function of this arrangement is to change the lights and shadows of the picture map into electric currents. The highlights represent strong electrical current and the absence of light no current at all. In this process there are no halftones in the map. tones in the map.

The transmitting machine, according to Mr. Jenkins, is partly a photographic process, but the reception is recorded

with an ink stylus attached to a specially devised cylindrical drum which traces the lines of the map on a blank sheet of

paper.

The pen-and-ink stylus process does away with the necessity for installation aboard ship of dark rooms and other photographic paraphernalia. Once the receiving instrument is started it works automatically. At present ships get weather observations by radio, but have to make their own maps.

Officials say that if the Jenkins machine

works out aboard ships as in tests, mariners will be in a position to chart their course to avoid storms or run to safety when the Weather Bureau advises them of threatened danger.

Mr. Jenkins emphasized the value of the process to many ships which do not carry officers skilled in the making of weather maps.

### An SOS for Blood Saves Woman's Life

Fifty-three Persons Respond With Offer in Transfusion Operation-WRVA Sends Message and Wins Plaudits As Do Volunteers

Radio played an important factor in saving a woman's life at the Johnston-Willis Hospital in Richmond, Va. She was suffering from pernicious anaemia and was on the brink of death when an SOS call for volunteers in blood transfusion was broadcast from WRVA.

Fifty-three persons responded and Man-ley Betts was selected to give of his blood. Telephone messages continued to

arrive after the transfusion had been over. The woman will live by reason of the transfusion, it was announced from the hospital.

Dr. Graham of the hospital publicly expressed his appreciation for the ready response to the broadcast call, and radio added another mark to its record of service to humanity. The volunteers, Betts particularly, and the station were praised.

#### MATRONS WIN N



MRS. LOTTA HARRAUFF, of Princ shown tuning a set. With her

## Search for a "M

Radio's DX Queen is Mrs. Flossie E. Erickson of 812 E. Monroe Street, Bloomington, Ill., according to the official announcement of the Radio Manufactur-

announcement of the Radio Manufacturers' Show Association, through G. Clayton Irwin, Jr., general manager.
Another Illinois woman, Mrs. Lotta
Harrauff, now in Princeton, has won the
title of "Mrs. Radio" for 1926-7 and will
be guest of honor at the Radio World's
Fair in New Madison Square Garden,
New York City, September 13-18.
Men who loast of their recention rec-

Men who boast of their reception records will be amazed to learn of the logs of not only Mrs. Harrauff and Mrs. Erickson but scores of other women who sent in reports.

Mrs. Erickson's record is summarized as follows: 326 stations, in 178 cities, 55 states and provinces, and 9 countries, including four stations in Mexico, three in Cuba, one in Porto Rico, one France, one in England, one in Peru, and one in Spain. She has heard 17 stations in California, 6 in Washington, and one in Orefornia, o in Washington, and one in Oregon. At 250 miles distance she has recorded 172 stations, 66 at over 1000 miles range, 3 over 4,000, 4 over 3,000, and 5 over 2,000. There are only 5 stations in the United States operating on 280 meters

#### TIONAL TESTS



, N. J., "Mrs. Radio" for 1926-27, is her husband and a daughter.

ss "

### ds to a "Mrs."

or over which she has not heard--WQAO, New York; KOIN, Portland; KOMO, Seattle; KOAC, Cornwallis, and KFQA, St. Louis.

St. Louis.

Mrs. J. Nelson Barger of Albany, Missouri, has 339 stations to her credit—a larger total than Mrs. Erickson but the aggregate distance received is less than Mrs. Erickson's.


Mrs. Erickson uses eight aerials. One is an underground system, consisting of thin copper sheeting, 4" wide and 50 feet long, buried in a trench. There are four layers of copper separated from each other by a pulpy mixture consisting of salt, water, and newspapers mixed together.


gether.
One of the most wonderful records was made by Miss Jennie Miller of Oswego, New York, an invalid, who used only a 1-tube set until her remarkable returns made her a prominent figure in

radio.

The youngest—and one of the most successful—competitors in the "Miss Radio" contest was Dorothy Goedecke of 6347 Maryland Avenue, Chicago, who is twelve. She is a pupil in the eighth grade of the John Fiske School and is very bright in her lessons.

#### TOTAL SHIELDING IN A SUPER





(Photos by Gabor Eder, 630 Fifth Avenue, N. Y. City)

REAR VIEW of a Super-Heterodyne shows how one constructor shielded his set.

The shield served as a total container. Also a reinforcing panel was of metal.

How the set looks in its wooden cabinet is shown also.

### Midnight Curfew Set in Court Decree

DX Fan Must Not Run Speaker After That Hour, Magistrate Rules, Acting on Complaint of Sleep-robbed Woman Neighbor

Midnight is the radio curfew hour by court decree.

A magistrate in New York City fixed it after due deliberation. It applies to speaker operation only. Earphones are

John Covitt, 28 years old, was in court on the complaint of Mrs. Elizabeth Carroll, who lives in the same house as he does.

Mrs. Carroll charged that Covitt, an ardent radio fan, was in the habit of playing his radio at all hours and that neigh-

bors were constantly awakened by his experiments with long distance stations after midnight. Magistrate Brodsky told Cowitt that he must not play his radio after midnight.

after midnight.

"That is a reasonable curfew hour," the magistrate said, "and people are entitled to rest after that without being disturbed."

Covitt promised that he cither would

desist from experimenting with late programs or would use ear phones in the future. Sentence was suspended by the magistrate.

### Honors Showered On Shrinking Steinmetz

This Week's Installment of His Biography Tells of Invention of New Arc Light and Transmission Improvements

[Earlier chapters of the life of Charles P. Steinmetz were published in the four pre-

#### By John W. Hammond

Are lights had been manufactured by General Electric from the very beginning of its history, but the engineers were continually trying to devise a better kind of are lamp. They wanted one which would give more light and consume less current or in other words, a "more efficient" over lamp. cient" arc lamp. Steinmetz had been giving some atten-

ttion to this subject, and he made the suggestion that a better material for producing the light of the arc lamp might

In the lamps as they were then made, two thin sticks of carbon, somewhat resembling lead pencils, were connected in the electrical circuit and then their points were brought to within a short distance of each other. The electric current, leaping over the space between the points of the carbons produced an intense blue

Steinmetz, in 1901, thought he could find some better light source than carbon. He began by making a study of the effect of metallic salts upon the arc produced by the carbon electrodes.

duced by the carbon electrodes.

Practically all of this investigation took place in his new laboratory. He kept at it both day and night, as was his practice when absorbed in a particular line of work. Sometimes, long after persons in neighboring houses had gone to bed, Steinmetz would still be working in his laboratory, through the windows of which would be visible the gleaming blue light of the arc lamp.

#### Makes Best Street Light

After several months of work, he found that magnetite, which is an oxide of iron, was a brilliant source of illumination if molded into electrodes and used as the carbon electrodes were used in arc lamps. The final outcome was the magnetite arc lamp of the present day, the best street light in America.

It has, of course, two electrodes, be-tween which the electric arc shines out. tween which the electric arc shines out. But only the lower, or negative electrode, contains magnetite. The upper, or positive, electrode consists of copper enclosed in a steel casing, or shell, to prevent the rapid consumption of the copper by oxidation. The negative electrode contains, in addition to the magnetite, a certain in addition to the magnetite, a certain proportion of other substances which in-

crease the intensity of the illumination. Satisfying himself, from his own experiments, that a magnetite arc lamp was practicable, Steinmetz then asked the General Electric laboratory to continue the experiments. During a large part of 1901, this work continued in the General Electric laboratory, while Steinmetz was also busy at the task in his own laboratory, especially at night. The lamp was finally developed to a commercial stage and was then ready to be demonstrated.

Steinmetz at once thought it would be a good plan to have a number of the new lights placed on poles around his property on Wendell Avenue, and on other streets nearby. This was accord-ingly done; twenty-five of the arc lamps were mounted on poles and located around the laboratory and out along Wendell Avenue. A few were also placed on adjoining streets.

Steinmetz himself closed the switch on the night of the first test, causing the lights to shine out brilliantly, while all the spectators applauded. The magnetite arc lamp for street lighting circuits was soon afterward put into use in American cities and towns.

#### Awarded by the Franklin Institute

In recognition of his work with the magnetite arc lamp, Steinmetz, in 1908, was awarded a certificate of merit by the Franklin Institute of Philadelphia. This was only one of several certificates and medals which Steinmetz received at different times. ferent times.

It was during the year of 1901 that Steinmetz and Hayden began to associate together in electrical engineering work. Since his first meeting with Steinmetz at Liberty Hall and his visits to Steinmetz's camp on Viele's Creek, Hayden had spent a year at Lynn. While there he took up street lighting engineering, and after he returned to Schenectady he worked in the testing room.

From this year throughout the rest of Steinmetz's life, he and Hayden were always together. Only for a few months, after Hayden married did they live in

separate homes.

In 1901 Steinmetz received a high honor. It was his election as president of the Amercan Institute of Electrical Engineers, the national organization of elec-trical engineers in the United States.

This was only the first of a number of honors which Steinmetz now began to receive. Just a year later, in June, 1902, he stood before Dr. Charles W. Eliot, president of Harvard University, and was awarded the degree of Master of Arts.
As he handed Steinmetz the diploma, Dr.
Eliot said to him: "I confer this degree
upon you as the foremost electrical engineer in the United States, and therefore the world."

A year later in 1903 Union College in

A year later, in 1903, Union College, in his home city of Schenectady, conferred upon him the degree which he had expected to receive from the University of Breslau—doctor of philosophy. This made him a doctor of learning, and from that time throughout the rest of his life he was known everywhere simply as "Doctor Steinmetz."

#### Steinmetz as Professor

Immediately after this he had an opportunity to enter a new and most inter-esting field of work. He was invited to become a professor on the faculty of

become a professor on the faculty of Union College.
Up to 1902, Union College did not have a very complete course in electrical engineering. The president of Union at that time, Dr. Andrew Van Vranken Raymond, wanted to see electrical engineering dayslosed into one of the big subing developed into one of the big sub-

He realized how rapid electrical progross in this country had been, and he wanted to keep up-to-date by offering students of Union the best possible course in this subject.

The professorship was promptly accepted by Dr. Steinmetz. It gave him an excellent chance to employ his qualities life will be published.]

#### CONNECTIONS



(RADIO WORLD Staff Photo)

IN almost every circuit design where a tunable radio frequency transformer is used the correct connections are P to plate, B to B+, F to A battery and G to grid. If the coil is in the aerial circuit P goes to aerial, B to ground.

as a teacher-qualities which he had in rich abundance.

For ten years he was an active professor at Union College. In all that time he was very friendly with the students. He supported their athletic teams, joined one of their fraternities, and gave Sunday afternoon lectures at the college Y. M. C. A., on his early experiences in Germany. many.

#### Distribution Problem

He now gave all his time, when not lecturing at the college, to special investigations, made necessary by the growth of electrical systems.

In such work as this he continued to be of immense use to the electrical profession, and so to the world at large. He took up at once the biggest of the problems which electrical engineers were then facing-that of transmission.

This was the problem of sending electric currents over long distances without unreasonably high cost, or unreasonably great lossses of current in transit. problem of distribution, or of sending electric current to a large number of places in a certain area where it was to be used, was connected with the problem of transmission.

The systems today are much larger, more spread out and take in more territory in consequence. They supply many more houses and stores than did those of 1902. They are more complicated and the voltages are much higher. In one or two systems in California, the voltage is as high as 220,000 volts on the great transmission cables-the highest in the

The systems of today are different in one other way. They are being connected together—inter-connected, as electrical engineers call it—so that the end of one system is simply the beginning of


#### 7,000 Volts High Then

This is most useful in preventing in-terruptions to the electric service furn-ished to customers of the power com-panies, because if anything becomes pames, because it anything becomes seriously out of order on a power com-pany's system, it can, if connected with other systems, draw electric current from these other systems in a very few minutes.

But all this was not in existence twentyfive years ago. When Steinmetz became a consulting engineer and began to work on transmission and distribution problems, the righest transmission voltages known were not over 7,000 volts.

[In next week's issue, the big Show Number, another fine installment of Steinmetz's

#### SETS WIN PLACE IN OFFICES AND ON TRAINS



(Keystone View)
THE BUSINESS MAN at his desk in the United States is beginning to adopt radio for a few minutes' relaxation from the pressure of commercial life. And in England some trains have radio sets in the diner, for instance the Cornish-Riviera express, on which the woman is about to eat breakfast. The train set is factory made, but Robert M. Catts built the set he uses in his office. Note how the set fits in a drawer.

### LISTENING **AUDIENCE** SENSITIVE

Expert Finds the Radio Hearers Quick to Resent Poor Presentations But Slow to Commend Excellent Work.

There is no audience more sensitive than that of the average radio station, in the opinion of Major Wilfred E. Boughthe opinion of Major Willied E. Bugginton, vice-president of the Commercial Broadcasting Corporation, 331 Madison Ave., New York City.

His conclusion regarding the sensitive-

His conclusion regarding the sensitiveness of the radio audience was reached as a result of having received, read and analyzed more than 10,000 letters from members of the listening audience stating their reactions to broadcasting periods conducted under his supervision.

"The average listeners may not know just what they want on the air," states Boughton, "but they most decidedly are aware of what they do not want. For instance, where 500 letters were received requesting operatic presentations, there were in addition 575 letters received requesting jazz music. It is really surprising to find how balanced are the tastes of an audience possessed by the average radio station.

an audience possessed by the average radio station.

"The attitude of a radio audience and that of an attendance in a theatre is markedly different in this respect specifically: an audience watching a theatrical performance will applaud generously every bit of good acting which it witnesses, but will charitably refrain from hissing or booing any part of the play which may be poorly done. The radio audience is not nearly so profuse in its letters af applause, while an overwhelming amount of mail will be forthcoming immediately after an air presentation of any feature so poorly done as to warrant oribicism."

### College Executives Unite for Broadcasts

WEEI Series Will Open October 19-Presidents and Deans to Talk in Courses Outside the Regular Curriculum—Alumni to Hear "Prexy"

New England college presidents will

New England college presidents will take part in a new radio series to be heard weekly during the fall and winter from WEEI, Boston.

Already 26 presidents of important New England colleges and universities have accepted invitations to join WEEI in broadcasting this Intercollegiate Series.

The new educational series is the re-

The new educational series is the re-sult of an experiment tried at WEEI last suit of an experiment tried at WEEI last year in a brief series by presidents, deans and representatives of six prominent women's colleges. This experiment became so popular that Arthur F. Edes, program director, decided to enlarge on the plan, and the present schedule for this year is the result.

#### Women's Colleges Aid

The women's colleges that cooperated with WEEI last year in this experiment, and were largely responsible for the ex-

and were largely responsible for the expansion of this educational campaign, included Mount Holyoke, Wellesley, Radcliffe, Smith, Vassar and Bryn Mawr.

The talks to be given by these college and university presidents, deans and representatives will be on special departments and courses outside the regular ments and courses outside the regular academic curriculum and will appeal especially to the alumni of the various colleges, many of whom will hear for the first time since their graduation the voice of "Prexy."

#### List of Co-operators

List of Co-operators

The following New England institutions will be represented during this intercollegiate series: Amherst, Bates, Boston College, Boston University. Bowdoin, Brown, Clark, Connecticut, Massachusetts Agricultural College, Massachusetts Institute of Technology, Middlebury, Mount Holyoke, Norwich, Radcliffe. Simmons. Smith, Trinity. Tufts, University of Maine, University of New Hampshire, University of Vermont. Wellesley Col-

lege, Wesleyan University, Wheaton, Williams and Worcester Polytechnic.

The first program in this series will be given on Tuesday, October 19, from 7:30 to 7:45 P. M., and there will be another broadcast, at the same time each Tuesday evening, throughout the series.

#### Cat Nearly Kills Broadcasting Bird

One of WGY's popular entertainers lingered between life and death for a few days recently, as a result of a murderous attack by a marauding cat.

Pete Van Curler, is probably the youngest and the smallest radio performer appearing regulative on a program. He is a

est and the smallest radio performer appearing regularly on a program. He is a Hartz mountain canary with a throat that emits golden music. He has appeared as concert artist with the Hotel Van Curler Orchestra every Thursday afternoon and many letters have been sent the bird from appreciative listeners. Pete's cage is placed along side of Porter Potts, the director of the orchestra, and when the violin begins to sigh Pete just lets go with everything he has.

A few evenings ago, while Pete was

with everything he has.

A few evenings ago, while Pete was perched high for the night, a tramp cat, one of the kind that nobody loves, sprang at the cage and before anyone could intervene he had reached through the wires and had dealt Pete one wicked blow with his clawed paw. Pete was in a pretty sorry state for days and it was thought he might lose an eye, if not his life. However, Pete is getting better and has thrilled his friends by chirping brightly when he hears the distant music of the orchestra. He hasn't sung yet and in a orchestra. He hasn't sung yet and in a few days his cage will be carried to its place beside the orchestra and he will be invited to again take part on the program.

#### A THOUGHT FOR THE WEEK

R ADIO will never reach the point when R the world will press a button and get all it wants. The spirit of adventure still springs eternal in the human breast.

# RADI

The First and Only National Radio Weekly

Radio World's Slogan: "A radio set for every home."

TELEPHONE BRYANT 0588, 0659
PUBLISHED EVERY WEDNESDAY
(Dated Saturday of same week)
FROM PUBLICATION OFFICE
HENNESSY RADIO PUBLICATION CORPORATION
145 WEST 46th STREET, NEW YORK, N. Y.
(Just East of Broadway)
BOLAND BURKE HENNESSY, President
M. B. HENNESSY, Vice-President
FRED S. CLARK, Secretary and Manager
European Representatives: The International News Co.
Breams Bidgs, Chancery Lane, London, Eng.
Parts, France: Brantant's, 8 avenue de 1'Opera
Los Angeles: Lloyd B. Chappell, 611 8. Coronado St.

EDITOR, Roland Burko Hennessy MANAGING EDITOR, Herman Bernard TECHNICAL EDITOR, Lowle Winner ART DIRECTOR, J. Gerard Sheedy

#### SUBSCRIPTION RATES

Fifteen cents a copy. \$8.00 a year. \$3.00 for gix months. \$1.50 for three months. Add \$1.00 a year stra for foreign postage. Canada, 50 cents.

Heccipt by new subscribers of the first copy of BADIO WORLD mailed to them after sending in their order is automatic acknowledgment of their subscription order. Changes of address should be received at this office two weeks before date of publication. Always give aid address: also state whether subscription is new or a romewal.

#### ADVERTISING RATES

ADVERTISING RAI

General Advertising
Page, 74, "x11" 462 lines.
Page, 74, "55, " 331 lines.
Page, 84," D. C. 321 lines.
Page, 84," D. C. 115 lines.
Column, 24, "x11" 154 lines.
Incb
Taget Line
Time Discount \$300.00 150.00 150.00 75.00 100.00 52 consecutive issues. 20%
36 times consecutively or £. 0, W. one year. 15%
4 consecutive issues. 10%
WEEKLY, dated each Saturday, published Wednesday.
Advertising forms close Tuewday, eleven days in advance of date of issue.

#### CLASSIFIED ADVERTISEMENTS

Ten cents per word. Minimum 10 words. Cash with der. Business Opportunities ten cents per word, \$1.00 minimum.

Entered as second-class matter March 23, 1922, at the Post Office at New York, N. Y., under the Act of March 3, 1879.

#### SEPTEMBER 4, 1926

#### The Tinkerer

THERE is no better man in radio than the tinkerer. He does his building and experimenting through the sheer enjoyment of it. He seeks, expects and receives no financial gain. It even costs him money to carry on his pleasant work of testing regions because as fact as they of testing various hookups as fast as they are published, indeed, if he is enterpris-ing, even faster. He lets his supper get cold while he continues to a desperate conclusion the soldering of the last joint of the ultimate receiver. He it is who exercises his mind all the while his busy fingers pursue the mechanical formation that results in the electrical marvel we call a receiver. His mother may berate him for the late hours he keeps, at his toolbox and workbench, or his wife may lament the radio widowhood in which she grieves in glorious colors, and his neighborhood friends may all a surface horhood friends may be a surface horhood fr borhood friends may gibe over his being a radio shutin. But he weathers it all half-humorous criticism and serious praise for his neat accomplishments alike.

He is not always an adult, this type that we call the tinkerer. He may be a schoolboy, but that makes him none the less a devotee, indeed, more so, if parents alone may vote on the subject.

It is not to be wondered at that the

#### PENNSYLVANIA RR. ENTERTAINERS



ENTERTAINERS heard during the Pennsylvania Railroad Hour, broadcast each Tuesday evening from WJZ, WGY and WRC. At left is Eddie Smalle, pianist and comedian. Next comes a quartet consisting of Franklyn Bauer, tenor; Elliott Shaw, baritone; Lewis James, tenor; Wilfred Glenn, bass. Following the quartette is Norman Brokenshire, announcer, holding the cord of the locomotive bell which is used to give a realistic touch to the "travelogues" around which the musical programs are arranged. The others, in order, are Frank Banta, pianist; Andy Senella, saxophone and guitar; Sam Herman, xylophone, and Alvin Simons, porter in the studio, who, when occasion requires, supplies further touches of realism by blowing on the locomotive whistle.

tinkerer is found in that admired class known as our best citizens. He is not a loafer or he would not have such an assiduous hobby. He is not a roustabout nor a philanderer, because his hobby is of the happy sort that keeps him at home. He may concentrate too much, once in a while, on the side lines of joy, forgetting perhaps some real business in the bigger game of life, but if so it is an error on the preferable side. What he is doing is wholesome, and if he becomes a trifle too deeply absorbed in it, why that is merely additional proof of the fascination of his hobby. He rides it with spurs in flanks—and spurs are symbols of earnestness. It is by accomplishment we win them, remember

You do not find the tinkerer among the foremost inventors, for tinkerers lack that technical foundation which paves the path toward radio inventions. On the other hand, you do not find him in the lineup at Police Headquarters, nor slinking down some obscure alley with a hap-less woman on his arm. You can judge a man by his hobbies, and the radio tinkerer, as such, is a wholesome individual and a man you can trust.

The personnel executives of large cor-

porations are particularly alert to ascertain what are the sports and hobbies followed most keenly by applicants for positions. They know that by these you can well judge the man or woman. Soon these executives will begin including on their questionnaires the query whether the applicant experiments with radio. And if the answer is yes, it will be a great point in one's favor. Think that over.

#### Indited Dislike

S OME station managers complain that they get too many program complaints. You might suggest offhand that plants. You might suggest offnand that they improve their programs. While this is nearly always good advice, it is hard to follow, because broadcasting has no economic foundation, except advertising programs, and if you are too quick to suggest program improvement it would be in keeping for the manager to ask you where the money is to come from

where the money is to come from.

However, the complaint about the abundance of complaints arises rather from a feeling that the radio listening

public is becoming ungrateful, since it showers adverse criticism on stations, by mail and by telephone, if some mediocre presentation is "aired," yet is strangely reluctant to send in commendation and reluctant to send in commendation and thanks when something beautiful is broadcast. In months gone by, the public, say these managers, was quick to respond in friendly spirit, but now it shows scarcely any sign of life, unless to express disgust, often accompanied by dark suggestions about the advisability of the offending station relievable accompanied. ing station relinquishing its duties as a means of making life more bearable.

The stations should not look forward to enormous quantities of flattering letters and exultant telephone calls and should be content not to stir up the public at all, rather than to expect constant enthusiasm, for the station that just rolls sweetly along is doing more than fairly well.

One illustrated the so-called ingratitude of the radio listeners by contrasting them to the audience at a theatre. Some fine piece of acting can not possibly escape applause, while hisses do not resound when some faux pas is made. Yet, he laments, radio playing or singing of comparable merit will produce scarcely an assenting gurgle, while mistakes evoke what amount to hisses. The comparison is a misfit. Radio is something we have going in our home almost nightly. We listen in about as often as we sleep. We do not go to the theatre that often. Human nature being what it is, and having been so even before broadcasting, continued approving comment on anything that is a part of daily human life cannot be expected.

The butcher, the baker, the man that manufacturers candlesticks for a living, all applaud what they like at the theatre. But when the dramatic critic goes to the theatre he never applauds.

#### List of Stations Out Next Week

The revised and corrected list of broadcasting stations, usually published in the first issue of each month, is omitted this week, because it will be published next week, in the Show Number, dated September 1, 1975, 197

### Revolutionized By Radio, Women Admit

Report its Influence Far-reaching in all Classes-Treated Skeptically at First, the Receiver Won Its Place as Fortifier of Home

#### By Eric H. Palmer

Radio has revolutionized the women of It must be so-the women say so themselves in their essays on the general topic of "What Radio is Doing for Women," submitted in the annual Radio World's Fair test to determine the queens

To-derive the benefit of the hints on To derive the benefit of the finits on household economics, health, beauty and all the other topic that appeal to the fair sex, radio clubs have been formed by women living away from the cities. Radio tea parties are the rule. The old-fashioned country woman is fast disappearing. She no longer specializes on neighbor-hood gossip nor the price of chickens. butter, and eggs, but can discuss the latest fashions, play bridge, and narrate all that is going on in the field of politics. music and drama, not to mention baseball, football, and prize-fights; and she finds the French lessons very interesting too!

These are some of the statements made

by the women radio enthusiasts:

Caroline Lee, Clearwater, Florida. "Radio, thy better name is Opportunity! As invisible, as omnipresent, as sure, as powerful, and as helpful as Opportunity itself. Radio does not stop to knock, but enters millions of homes each night as an invited guest of honor. Women of America, at first inclined to be skeptical, are now finding it their friend. They are trusting more and more to Radio. It has trusting more and more to Radio. It has curbed to a remarkable degree the fast disintegrating family circle. It has kept the husband at his own hearthstone in the evenings, and the children as well. It has served as a companion to lonely women and isolated families, talking, singing, entertaining through hours which could otherwise be filled only with lone-someness. Minus the famed "hickory stick" it has served as one of the most popular and perhaps the greatest public educator. With the fleetness of Mercury it has carried signals of distress and the news of the world over miles of land and It has reached its etherial fingers to mountain cabins, hemmed in by snow and ice, blocked roads, and ships in tropic zones, instantly. Where the elements have reeked havoe with traffic and all other lines of communication, Radio, has leaped the gaps and served humanity. Radio is a Magic Word, an Open Sesame to many things, a new order for the world!"

Mrs J. N. Barger, Albany, Mo .: - "Radio has offered new occupations to women Now that this new door to knowledge has been so unexpectedly opened to womankind I hope it will never be closed again. I hope the time is near when under its instructions, our knowledge will be more equal, so far as our minds are capable of understanding. Every day opens up to us new views, not merely on one, but many subjects, and we are all students. It seems the whole world is revolutionized. Scientific riches have been poured out to us with an unstinted hand. It has gone far beyond the dreams of our greatest thinkers. I know of no

field which educational agencies have entered that offers keener competition than that of radio. The day has passed when the mediocre speaker can hold a radio audience. The lecture of long diffi-cult words and sentences must give way to the more friendly, natural dialogue, presented by effective radio voices. Millions thrill beneath the spell of radio, drawing from the ether inspiration and information, entertainment and education, recreation and relaxation. The Radio fills a need in the home that nothing The Radio seems to replace. It is the nucleus about which the whole family meets on common ground. Radio is that indescribable touch that makes a home—a home. Upon the broadcasting stations rests a deep responsibility to discharge with integrity and intelligence the public trust which rests inherently in each. Women once were slaves, amusing slave toys for the rich; miserable overworked slaves and chattel for the poor. King Solomon could have a thousand wives and be eminently respectable. He could'nt do it now. Knowledge, invention, and intellectual courage, the great driving forces of civilization, slowly and surely smooth out the problems of human life. Ignorance and superstition say:—'Wait, hold back, don't forget the good old days.' But the engines of progress move forward rolling up the darkness of ancient times to the light of today toward the brighter light of tomorrow, gradually making smooth the road that we must travel."

Edith Amelia Smith, Baltimore, Md .-"What infinite joy the radio must be to the country woman and girls! So far away from the music centers, so far away from social gatherings where housewives gather to discuss recipes and other news so dear to them, yet with the radio, how near to sources of information! on dressmaking, preserving, household duties, medical advice, horticultures, fowlraising, millinery, can help to keep the country and city housewife up to date. Current events alone can educate the public more than anything else. Not that the newspapers will ever be eliminated. but the radio is proving itself the most but the radio is proving itself the most valuable of its adjuncts. It exactly fills the need for those special items that everyone, particularly the women, must have in a hurry. Just to think that pictures of women's hats are being sent by radio from Paris to America. The radio is a blessing in hygienic matters. many fat women have been able to thank the wonderful exercises broadcasted. These exercises are not only for the fat women, but for the lean as well."

Inez Weaver, Hebron, Ill .: - "From grandfather and grandmother down to the wee kiddies, each and every one of us find pleasure. Mother has concocted mighty and wonderful combinations of food, brother has learned to jabber French and Spanish, and the smile on Dad's face when he listens to a barn dance broadcasted is worth a hundred times the price of the set.'

Mrs. J. F. Foster, Hammond, Ind.:— "Another thing which would interest a

lot of women, I think, would be to hear the actual experiences from, or about women who are engaged in doing the anusual. I have heard of women steeplejacks, deep sea divers, garage mechanics, forest rangers and so forth. It seems as though the field for women is unlimited. Some are making their "pin money" raising butterflies, water lilies, silver foxes, and such a lot of other things. I think and such a lot of other things. it would be very interesting to hear how and why they have chosen these professions, and the advantages and drawbacks connected with them. It night help other women with the problem of selfsupport to consider. I must mention the great favor radio is doing and can even enlarge upon in future, in the talks to children. Children are always impressed with the children are always impressed to the children and the children are always impressed to the children are always in the children are with what they hear others say. Radio is a great help to mothers in aiding them to raise their dhildren.

Mrs. Flossie E. Erickson, Bloomington, Ill.:—"We, the women of America, are witnessing the birth of a new era. Some of us have practically lived with and by radio for the last few years, but instead of it becoming a commonplace with us, it grows more marvellous each day. Soon we shall have radio television and when we do we will have reached the golden age of radio, for it will not only be possible to hear the speaker or entertainers but will be asle to see them as well. I sincerely believe that I shall live to see this wonderful thing worked out so that everyone may live and enjoy life as never before. Think of the many wonderful trips we will take by means of this in-vention. The possibilities are absolutely limitless. The surprises are not over nor are the dramatic episodes—the thrills, these are not over but just starting for us all. The radio has raised the standard of mental culture, giving us a lot of mighty good food for thought. Retrospection broadens our various viewpoints, extends our horizon, enlarges our vision, and has brought us in much closer contact with the world. Remember that radio has come to most of us women more like an explosion than a growth. We realize that we are seeing the birth of a new era in human intercourse.

Helen C. Cheeseman, Clarkston, Mich.: When I sit with the headphones clamped to my ears and hear the friendly voice of the announcer, I never mind being alone-in fact, it does not seem as though I am alone at all, with the myriad voices of the air to keep me company."

Viola Statler, Brooklyn, N. Y .: - "Every woman and girl in the age, I am sure, should take an interest in politics. Radio above all gives a great inspiration. Many women who took no interest in politics have become ardent politicians when they learned by radio what it was all about and how much it meant to them and other women, as well as children. The women's political meetings are radiocast from the different halls where women meet and this acts as an incentive to women. There are not many people who would be for-tunate enough to hear the President's speeches, as it takes time and money, yet radio, our old standby solves the problem. Every person in the United States can hear the speeches, and thereby feel more acquainted with our President and his ideals. Radio has brought back many missing persons, as I have heard people asked for and later have read of father and daughter being re-united. Interior decorating is another important subject for every woman's consideration and this too when radiocast has many new and unique ideas to offer."

#### PERU CO. SELLS SETS

The Peruvian Broadcasting Company has reduced the price of radio sets and is offered complete sets cheaply.

### THE RADIO TRADE

### De Forest Sues Over His Company's Losses

Charges Waste and Cites Loss of \$1,250,000 and Resulting Receivership-Lanphear, Weagant, McKinnon and Luce Defendants-Restitution Asked

Mismanagement, squandering, and distribution of high salaries among those who had the payroll authority are charged by Dr. Lee De Forest in a suit filed in Federal Court, New York, by him as plaintiff against the De Forest Radio Company. He says that the concern lost more than \$1,250,000 between October 1, 1924, and May 11, 1926.
In August, 1923, Dr. De Forest sold

control of the concern, the price paid to him being reported as \$1,000,000, although he retained some stock ownership. It is as a continuing stockholder, and as representative of others so circumstanced, that he wages the present action, which is one for an accounting and restitution, on the ground of waste.

ground of waste.

He names as defendants the De Forest Radio Company, Hiram L. Lamphear, vice-president, director, assistant to treasurer and chief of sales; Roy A. Weagant, vice-president, director and chief engineer (designer of the Weagant split circuit); John H. McKinnon, director, treasurer and secretary, and Theodore Luce, president and director. dent and director.

Not only were the assets of the company squandered and excessive salaries paid during the incumbency of the defendants, Dr. De Forest charges, but the general manner of inefficiently conducting the business caused the concern to be

HARD RUBBER

SHEET-ROD-TUBING
Special Hard Rubber Parta Made to Order
RADION HARD RUBBER **PANELS** ANY SIZE

Send for Price List
WHOLESALE RETAIL
NEW YORK HARD RUBBER TURNING CO.
212 Centre Street New York

### NATIONAL

in name

#### NATIONAL

in fact

There is not a small corner of this United States in which NATIONAL Browning-Drake Radio Frequency Transformers, NATIONAL Velvet Vernier Dials and NATIONAL Variable Condensers are not known and appreciated. This really applies to the whole world.

You can draw your own conclusions about the popularity of NATIONAL Radio Set Essentials. Ask anyone that uses them. Send for Bulletin 116-RW. Be sure you get genuine NATIONAL products.

#### NATIONAL COMPANY, INC.

Engineers and Manufacturers W. A. READY, President 110 Brookline Street Cambridge, Mass. petitioned in bankruptcy, Arthur D. Lord

petitioned in bankruptcy, Arthur D. Lord being appointed receiver.

In early October, 1924, says the plaintiff, the company, which was incorporated in Delaware and has a manufacturing plant in New Jersey, had ample working capital. This capital and open bank credits, according to a statement by Mr. Luce, the plaintiff says, amounted to \$1,-128,873; cash on hand, accounts and notes receivable to \$73,500 inventories to \$750. receivable to \$73,500; inventories, to \$750,-000; accounts payable, to \$172,439 and

agents' deposits in its keeping, to \$439,135. Mr. De Forest alleges that Mr. Luce at that time reported that the engineering department of the company was in splendid shape, that its sales department was well handled and well organized, that its productive capacity had been trebled and that there was a demand for its products

on May 11, 1926, it is alleged, the company's cash on hand amounted to \$24,-445.13; its current assets, to \$149,196.63; its inventories, to \$250,000, and its current liabilities to \$253,965.68.

#### SOUTH AMERICA HAS NEW KEENNESS FOR RADIO

Increasing interest is being manifested throughout South America in radio broadgovernment has given to The Compania Standard Electric Argentina, an order for a 1-KW radio broadcaster, including additional speech input equipment which makes possible the location of the broad-casting studio at a distance from the sta-tion. The equipment will be installed in Montevideo and will serve as the official government broadcasting station. The Compania Standard Electric Argentina is associated with The International Standard Electric Corporation, formerly the International Western Electric Company. which was bought last year by the International Telephone and Telegraph Cor-

#### Business Opportunities Radio and Electrical

Rates 10c per word; Minimum \$1.00; Cash with order

STOCK CERTIFICATES, bonds, seal presses, nimute books, stock transfer ledgers, supplied quickly. All States. J. Meyers Co., Inc., Security Printers, 301 Broadway, New York.

BATTERY SHOP, good proposition; price reasonable. Box AX, Radio World.

ELECTRICAL and mechanical manufacturing work wanted; complete facilities; also light drilling, assembling. Robertson, 540 West 22d St., New York City. Phone Watkins 6471.

BROADCASTING STATION, SUPERPOWER, 5,000 watt, licensed A. T. and T. and department includes Western Electric amplifiers and tubes, for sale, lease or hire; offers wanted immediately. Address Box 27, San Antonio, Texas. Business address 101 West Pecan St.

#### **COMING EVENTS**

COMING EVENTS

Sept. 5-11. Los Angeles Radio Exposition, Ambassador Auditorium, Auspices Radio Trades Association of Southern California. A. G. Faruharson, Secretary, 515 Commercial Exchange Building, Los Angeles, Cal. Sommercial Exchange Building, Los Angeles, Cal. August 6-11. Omaha Radio Exposition. City Auditorium. Auspices Omaha Radio Trade Association, F. R. King, Secretary, Hotel Fontenelle, Omaha, Neb. Sept. 13-18. Third Annual Radio World's Fair, New Madison Square Garden, New York City. Radio Manufacturers' Show Association, 1800 Times Building, New York City. Sept. 13-18. Akron Radio Show. Auspices Radio Dealers Association and "Times-Press." George Missig, Secretary, "Times-Press," Akron, O. Sept. 20-25. Pacific Northwest Radio Exposition. Public Auditorium. Gr. B. Bodenhoff, Manager, 511 Guarantee Title Building, Cleveland. O., Room 817. Sept. 20-26. Cleveland Second Annual Radio Exposition, Municipal Auditorium, Milwaukee, N. C. Beerend, Manager, Rox 1005, Milwaukee, Wis. Sept. 27-Oct. 2. Second Allied Radio Congress and National Radio Exposition, Exposition Hall, Hotel Sherman, Chicago, Milo E. Westbrooke, Channes Building, Shelden Fairbanks, Manager, 209 Massachusetts Avenue, Boston, Mass. Sept. 27-Oct. 2. Rothwest Radio Exposition, Manager, Sinched Exposition, Exposition, Manager, 209 Massachusetts Avenue, Boston, Mass. Sept. 27-Oct. 2. Northwest Radio Exposition, Mencapolis, Minn.

Sept. 28-Oct. 1. Utica Radio Show. Stafe Armory, Auspices Utica Radio Association. H. Benner, Manager, "Observer-Dispatch," Utica, N. Y. Oct. 2-9. Salt Lake Radio Exposition. Auspices Maculaturers Building, State Fair Grounds. Auspices

Armory, Auspiecs Utica Radio Association. H. Berner, Manager, "Observer-Dispatch," Utica, N. Y.
Oct. 2-9. Salt Lake Radio Exposition. Manufacturers Building, State Fair Grounds. Auspiecs Mountain States Radio Trades Association. H. S. Jennings, Secretary, 221 South West Temple, Salt Lake City, Utah.
Oct. 4-9. Pittsburgh Radio Show. James A. Simpson, Managing Director, 420 Bessemer Building, Pittsburgh, Pa.
Oct. 11-16. Rochester Radio Show. Convention Hall. Auspieces Rochester Radio Dealers Association, Rochester, N. Y.
Oct. 11-17. Fifth Annual Chicago Radio Show, Coliseum. Radio Manufacturers Show Association, 127 North Dearborn Street, Chicago, Ill., Oct. 18-23. Second Southwest National Radio Show, New Coliseum, St. Louis, Mo.
Oct. 25-30. Second Southwest National Radio Show, New Coliseum, St. Louis, Mo.
Oct. 25-30. Second Annual Indianapolis Radio Exposition, State Fair Grounds. Auspices Broadcast Listeners' Association. A. J. Allen, Secretary, 1466 Merchants' Bank, Indianapolis, Ind. Oct. 25-30. Second Annual Indianapolis, Ind. Oct. 25-30. New Orleans Radio Exposition, All. Sponsored by the Radio Trade Association of Michigan. A. M. Edwards, Secretary, 466 Merchants' Bank, Indianapolis, Ind. Oct. 25-30. New Orleans Radio Exposition. Auspiecs Radio Trade Association of Michigan. A. M. Edwards, Secretary, 466 Merchants, Indianapolis, Ind. Oct. 25-30. New Orleans Radio Exposition. New Orleans, La.
Oct. 26-29. Sioux Falls Radio Show. Coliseum. Auspiecs Radio Trade Association and "The States," P. R. Ewing, Manager, States Building, New Orleans, La.
Oct. 26-29. Sioux Falls Radio Show. Coliseum. Auspiecs Radio Trade Association and "The States," P. R. Ewing, Manager, States Building, New Orleans, La.
Oct. 26-20. Sioux Falls, S. D.
Oct. 30-Nov. 6. Third annual Brooklyn Radio Exposition, 23rd Regiment Armory. Stephen T. Rogers, Managing D

Conventions

Sept. 21-22. Cleveland First Annual Radio Convention. Hollenden Hotel. Jobbers and Dealers. Warren Cox. Chairman. Radio Apparatus Co. Cleveland, O. Sept. 27-28. Wisconsin Radio Trade Convention. Auditorium. Milwaukee. N. C. Beerend, Manager, Box 1005, Milwaukee, Wis. Oct. 18-23. Jobbers and Dealers Convention. Southwestern states. Auspices St. Louis Radio Trades Association. William P. Mackle. Executive Secretary, 1207 Syndicate Trust Building, St. Louis, Mo. Oct. 25-31. State Radio Dealer Convention. Auspices Radio Trade Association of Michigan, Convention Hall, Detroit. A. M. Edwards, secretary, 4464 Cass Avenue, Detroit, Mich.

Canadian Trade Shows

Canadian Trade Shows

Sept. 13-18. Winnipeg Radio Show, Royal Alexandria Hotel. Auspices Canadian Exhibition Co., 204 King Street East, Toronto, Canada.

Oct. 4-9. Montreal Radio Show, Windsor Hotel.

Auspices Canadian Exhibition Co., 204 East King Street, Toronto, Canada.

Copyright 1926 by The Radio Dealer Republished by Special Permission



Perhaps you haven't heard the latest news? Sthing big is on the air—we'll let you in on you will drop us a line. Simply address Fe for DX, 890 Eighth Avenue, Now York City.

### Czar for Industry Vetoed By Board

Directors of Radio Manufacturers' Association Reject Proposal-Talk of Chaos Due to Wave Jumping Called Scarehead Publicity

The Board of Directors of the Radio Manufacturers' Association gave a definite "no" to the proposal that a czar be appointed for the radio industry.

A. T. Haugh, president of the association, characterized recent published re-ports of chaos in broadcasting as the work of publicity seekers and expressed the opinion that the situation is well in

The Board of Directors issued the fol-

lowing statement: "The association, which is representative of the leading manufacturers of radio apparatus in the United States, believes that the future of the radio industry is entirely in the hands of the listening public. Recent attempts to gain publicity by scarehead articles regarding chaotic con-ditions are wholly unwarranted.

"There is only one thing in which the listening public is interested, and that is

what they got over the air.

Reports reaching the National Association of Broadcasters show that, while a few stations may have jumped their wavelength or changed their power, the effect on the listening public has not been noticeable, nor has it made any material change in receiving conditions or in the worth of radio to the listener.

"Practically all the stations have agreed

to stay put until such time as suitable

regulation has been provided."

The board voted disapproval of International Radio Week. The association, it was explained, will no longer sponsor or support the overseas radio tests, be-

cause of poor results.
"It was felt," said a board member. "that the tests have done more harm than good in leading radio set owners to expect too much of their sets and too much of the broadcasters.

#### Prominent in Trade



FRANK REICHMANN, president of the Reichmann Company of Chicago and accoustical engineer. Mr. Reichmann is famous for the many inventions he has contributed to the loud speaker field. He is prominent in radio trade circles and a member of the Mayor's Radio Commission of Chicago.

#### Book Type Speaker



The photo shows the new Speaker manufactured by the Utah Radio Products Company of Salt Lake City,

This speaker is rich and artistic in appearance, resembling a beautiful open book with hand tinted pages done in sepia, finished in gold and brown morocco leatherette. It can be held in an upright position on an easel furnished with the speaker or hung on the wall as a picture.

It employes new principles in sound reproduction obtained when an electromagnetic unit is applied tangentially to the edge of a properly curved membrane thus differing from other speakers where the diaphrams are moved by a piston-like

action at right angles to the surface.

The size is 171/2" wide by 131/2" high

RADIO SERVICE

Radiola Super-hetrodyne Specialist
Besigning Building Wirlne Repairs
FENWAY PARTS
FREE Handsome Leatherette Log and Data Book.
CHAS. W. DOWN, M. E.
2050 Brond way
PHONE: TRAFALGAR 5979

INSTALL THE BRETWOOD GRID LEAK and thus avoid scratchy signals. Send \$1.50 for this famous grid leak. North American Bretwood Co., 145 W. 45th St., N. Y. C.

When you see this trade-mark on a con-denser or resistor, you know that all the questions were taken out of it before it was put on sale.

Used by The Browning-Drake Corporation and National Companies as standard. Tobe Deutschmann Co.

> Engineers and Manufacturers Cambridge, Mass.

#### Literature Wanted

THE names of readers of RADIO WORLD who desire literature from radio Jobbers and dealers are published in RADIO WORLD on request of the reader. The blank below may be used, or a post card or letter will do instead.

Trade Service Editor. RADIO WORLD, 145 West 45th St., N. Y. City. I desire to receive radio literature. City or lown .....

The Pathfinder Systems, 1234 South Clinton St., The Pathinder Systems, 125 Sallsbury Center, W. J. Tentou, N. J. Tenestaut Hill, Pa. Robert Danhon, 600 Pardee St., Easton, Pa. Lewis R. Suttoo, 237 E. 9th St., Ashland, Ohlo. M. A. Norieger, 919 5th Ave., Tampa, Flaz George Leaning, California Sanitarium, Belmont, Calif. Modern Raidlo Service, 748 E. Kingston St., Philadelphia, Pa., (Dealer).
W. S. Ramsey, Pine Creat, Sallsbury Center, N. J.

W. S. Ramsey, Pinte Cress,
N. J. S. Cockill, 21 Heppinstall St., So. Charleston, West Va.
Harold S. Doekan, Res. 8-d-2, Dickman St.,
Augusta, Mc. (Dealer).
Robert Foote, 34, Helfdin, Ala.
Elmer Huey, 288 Cook Ave., Evansville, Ind.
BM-BRIL, London W. C. I. England.
J. P. Voynick, 120 Linden Ave., East Linden.

Wm. M. Eastwood, 3220 Colgate St., Baltimore,

d. L. O. Braden, 2122 Jackson St., Dallas, Tex. A. L. Tucker, 1290 Vancouver Ave., Portland, Ore. S. A. Tucker, 232 Fremont St., Portland, Ore. E. F. Faunir, 226 Elm St., New Castle, Pa.

#### NEW CORPORATIONS

NEW CORPORATIONS

Heina Radio Corp., N. Y. C., \$5,000, J. M. Morrison, W. M. Heina. (Atty., J. B. Rogalsky, 346 Broadway, N. Y. C.)
Astar Electric Co., N. Y. C., \$10,000, (Atty., J. Jacobson, 276 5th Ave.)
Greenberg Automotive and Radio Co., Brooklyn, N. Y., \$40,000, (Atty., Lazarus and Elias, 145 Broadway, N. Y. C.)
Twin Coupler Co., Poughkeepsie, N. Y., \$100,000, G. M. Heinzelman, T. F. Leahey. (Atty., J. E. Carroll, Poughkeepsie, N. Y.)

New and improved FRESHMAN

AT AUTHORIZED FRESHMAN DEALERS ONLY



Lasts Indefinitely — Pays for Itself

Cells Dependable, Qulet "B" power, clear without "hum."

Economy you have never relear without "hum."

Economy you have never before thought possible,

From the control of the co

THE BERNARD PORTABLE SUPER-HET-ERODYNE appeared in RADIO WORLD dated April 3, 10, 17 and 24. Sent on receipt of 60c, or start your subscription with April 3 issue, RADIO WORLD, 145 West 45th St., N. Y. City.

### Proves Radio Press Pays the Advertiser

Arthur H. Lynch Uses That Medium Exclusively, Hence Must Enlarge Factory and Sales Force-General Circulation Unsuited for Sale of Specialties Like Radio Parts

At a meeting of the Radio Magazine Publishers Association held in the Adver-tising Club on Madison Avenue in New York City, Arthur H. Lynch, who has incorporated a new manufacturing company, was invited to express to the members of the Magazine Publishers Association his views on radio sales. Among

other things Lynch said:

"From time to time our organization is approached as are similar organizations by some cub advertising man associated with a large advertising agency which has completed a survey of the radio which has completed a survey of the radio industry and who presents us with a high powered campaign for the real way to spend our money. As a rule the young gentleman who proposes the plan knows absolutely nothing of our business and knows nothing whatever of our market but he does know how to put on high pressure and how to use a lot of charts and how to introduce the advertising agents' 'heavy wind man' who usually presents himself attired in the latest fashion, carrying a cane and adorned by a pair of huge glasses at the end of a a pair of huge glasses at the end of a very broad silk string.

#### General Run Not Proper

"In almost every instance where a campaign of this kind has been outlined to us, the representative of the agency has assured us that the real way to reach

> SEE SEPTEMBER, 1926, "RADIO NEWS"

ON THE NEW "IMPROVED DIAMOND OF THE AIR"

Send in for Bulletin 702

B. C. L. Radio Service, Inc. 223 FULTON ST. NEW YORK CITY our market is not to pay any attention to the radio publications but to use advertising space in some of the general media, having very much larger circula-

tion.
"Now I am not opposed to general media and they certainly are particularly attractive avenues for advertising of certain products, even certain radio products, but they are not the proper advertising media for radio specialties such as ours. This is not only true of our organization but it is also true of most of the organizations we represent in the metropolitan district.

"During the four years I was editor of 'Radio Broadcast' magazine, I came in contact with almost every large radio manufacturer in the country. In many instances these manufacturers came to me for advice concerning the proper me for advice concerning the proper means of advertising the products they wished to sell. It was always my advice that even though they wanted to go into general media that they should not over-look the influence of the radio periodicals.

#### Has Courage

"Some of these manufacturers went so Some of these manufacturers went so far as to suggest that my views on this subject were biased because of my association with a radio periodical. That I have the courage of my own convictions is well borne out by the fact that advertising of our corporation now appears in almost avery radio periodical and it does almost every radio periodical and it does not appear in any of the general media. "Our business was started at the slow-

est season of the year and we are at present doing more business than our organization is capable of handling and it is necessary for us to increase our factory and sales force right now. We believe that we have laid the foundation for this business which is roughly ground. for this business, which is rapidly grow-

TO KEEP YOUR FILES COMPLETE, you can order your newsdealer to put a copy aside for you each week while on your vacation. Or, send \$1.00 for RADIO WORLD from now until the end of August, and in this way you will not miss any copies. SUBSCRIPTION DEPT., RADIO WORLD, 145 W. 45th St., N. Y. C.

Cone loudspeakers comprise considerably more than two thirds of the loudspeakers sold with new radio sets today, according to a national survey of the radio business conducted by the Farrand Manufacturing Company, propers in

Manufacturing Company, pioneers in cone speaker manufacture which was received by D. F. Goldman, general manager of the North American Radio Corporation, jobbers of Farrand speakers in the

ing, because we have adhered to the policy of using radio magazines exclusively. "Under the category of radio magazines, we of course include the radio sec-

tions of the newspapers and those scienti-

fic magazines which have radio sections.

<sup>2</sup>/<sub>3</sub> Horns, <sup>1</sup>/<sub>3</sub> Cones,

Says Distributor

lew York territory.
In some localities, the survey showed, cone speakers were standard equipment with over 95 per cent of the radio sets sold. Indications were that the coming year would see that the percentage of cone speakers as compared to other types

cone speakers as compared to other types considerably increased.
"In this section," Mr. Goldman said, "sales of cone speakers have shown radical increases over the same period last year, with every indication that cones would outsell all other types two or three for one."

#### Reception This Winter To Be the Best Ever

With the advent of the new type amplifier tubes and circuit improvements there

is no reason that reception the coming winter should not be the best ever had. The present type of receiver is a decided departure from the old circuits and

practically precent radiation.
Radio frequency receivers are the vogue at present and are expected to continue to be so for some time to come.

#### Horns Being Bought

While the newer cone type loudspeakers have become most popular of late, nevertheless there will always be a large horn speaker market, is the opinion of Edward Reidel, sales manager of the Reichmann Company, makers of the Thorola line of radio sets and accessories.

"Although there has been much talk

"Although there has been much talk of the superior advantages offered by the cone type speaker, the public for the last five or six years has become used to the horn type, and for some time to come will undoubtedly remain true to its first acquaintance," said Mr. Reidel. "We are meeting both contingencies by keeping on the market loudspeakers of both types."





#### FILL OUT AND MAIL NOW

SUBSCRIPTION BLANK

#### RADIO WOL

RADIO WORLD

145 West 45th Street, New York City (Just East of Broadway)

Please send me RADIO WORLD for ...... months, for which

please find enclosed .....

SUBSCRIPTION RATES: Single Copy. \$15
Three Months 1.50
Six Months 3.00
One Year, 52 Issues 6.00
Add \$1.00 a Year for Foreign
Postage; 50c for Canadian Post

### Our Dance Music And Ads Stir Briton

Capt. A. G. D. West, of B. B. C., Comments on High Percentage, But Finds Much to Admire in Our Selective Receivers-Returns Home After Visit

In the opinion of Captain A. G. D. West, assistant chief engineer of the British Broadcasting Company, the radio laboratory of the General Electric Company near Schenectady is the largest to a select the captain the world departed to pany near Science and year the largest well pend to the problems of high power transmission. Captain West sailed for England after a two weeks' visit to the United States for the purpose of studying the work of engineers and scientists in this country in high power. He also studied the American broadcasting studio with particular

can broadcasting studio with particular reference to acoustical engineering.
Captain West visited the high power station of the Radio Corporation of America at Bound Brook, N. J., and also spent considerable time at the South Schenectady laboratory of the General Electric Company where investigations are being carried on in radio transmission on short and long waves, with low and high power utilizing a large variety of anhigh power utilizing a large variety of antenna systems.

#### Comments on Three Things

Asked his impressions of American broadcasting Captain West referred to three things:

1. The great amount of dance music broadcast nightly.

The large percentage of advertising

on the air.

3. The facility with which a large number of stations can be tuned in without interference. While in the Van Cortlandt Park section of New York City he

landt Park section of New York City me was able to tune in twelve different stations fractionally separated on the dial.

As assistant chief engineer of the B. B. C., Captain West, next to Captain P. P. Eckersley, the chief engineer, is in technical charge of the operation of the twenty-one stations which make up the C. system in the British Isles. Eleven of the twenty-one are relay stations which broadcast, on low power programs fed to them direct from London. The other ten stations have their own programs supplemented at times during

#### IN "B" ELIMINATORS



A CLAROSTAT IS absolutely indispensable for voltage. CLAROSTATS are used by practically every manufacturer. eliminator

American Mechanical Laboratories, Inc. 285 N. 6th St. Brooklyn, N. Y. Deat. R.W.

1926 DIAMOND OF THE AIR BOOKLET, containing complete constructional data and diagrams, with blue print, 50c. Guaranty Radio Goods Co., 145 West 45th Street, New York City.

#### S. HAMMER RADIO CO. 303 Atkins Avenue, Brooklyn, N. Y. Please send me FREE, Your NEW RADIO CATALOG

FILL OUT AND MAIL

the day by special features from Lon-don. News items, for example, are fed to all stations of the system from London.

#### Boost Crystal Sets

From the first the B. B. C. system has been built with the idea of encouraging the owner of crystal sets and an effort has been made to place every English man, in the British Isles, within cryatal set distance of at least one station. Two years ago about 75 of every 100 listeners operated eristal sets. Toslay the percentage is 50-50 with a steady increase of tube set owners. According to Captain West, interest in Intening to Continental stations as well as the thrill of hearing American stations has caused growing dissatisfaction with the limitations of the simpler sots. Sets are made to tune from 2600 meters, the wavelength of Eaffel Tower in France, to 210 meters.

Radio listeners in the United States are not the only ones to suffer interference and program interruption.

Captain West states that the English and German stations may both be de-pended upon to hold close to their wave-lengths. In both these countries measurements are taken frequently and master oscillators are used to preserve constancy of frequency. However, stations in other Continental countries act up bretty badly at times.

#### Spark Interference

In addition there is a great deal of interference from spark sets aboard ships and while an international, unofficial commission of broadcasters is endeavoring to secure co-operative suppression of this nuisance there has been little success

The programs of the English and German stations are the best, as to variety man stations are the dest, as to variety and quality of material, as well as qual-ity of signal. The French programs are largely devoted to trios, duets and solos, vocal and instrumental. Spanish stations favor, overmuch, tango music. Germany offers many fine operas and concerts by large orchestral groups.

B. B. C. engineers are working with high power at the higher wavelengths Daventry, for example, uses about eightteen kilowatts in the autennas on a wavelength of 1600 meters. It is hoped that

FREE SOOKET OF IF YOUR INVENTION is new and uneful it is patentable. Send me your sketch. Z. H. POLACHEK, 79 Wall St., New York Reg. Patent Attorney-Engineer

### NEW FREE RADIO GUID 1927 Nowest Edition Rendy

Shows the istast circuit, the newst develop-ments in radio at startlingly low priess. Out the parts you want have and save money. The best in parts, this, sats and supplies. Orders Bled same day received. Write for the once NOW: also please and outside of BARAWIK COMPANY, 102-140 84, Casal St., Chicago. more power may be used with the ap-

#### Short Wave Interest

There is a great deal of interest in short waves but as yet little exparimenting has been done on the higher frequencies in broadcasting. Under Captain West's supervision WGY's programs West's supervision WGY's programs were picked up on 32.79 meters and on two or three occasions programs were rebreadeast over the entire B B C. ays-

tem with great success.

Castain West hopes that the Bellast,
Asstain what hopes that the Bellast,
as station of the Rudio Corporation
will be successful this winter in picking
up the 1600 meters broadcast programs from England.

Radio broadenting to in England to With the suspension of newspapers during the general strike this spring radio ing the general strike this apring radio was depended apon by the people throughout the firmsh loles for news. Receiver owners pay a license of sen shiftings a rear and there are today 2000,000 licenses and probably thousands who have neglected to secure licenses.

#### AERIALS FOR DX WEATHER

New is the time to look over your acrial installation and see that everything is right up to the mark to prepare for DX signals that full soon be floating around Selectivity often requires a short aerial but not will out sacrificing a certain straided enamel as it is legs susceptible to corresion and the straigh in the wire help create a better conductor for the high frequency currents. The aerial must be able to withstand the tensingn imirested on it when stormy weather comes along and for that reason it is no estary to employ strong supports for the agrist using high-grade insulators and heavy

#### "RAMBLER-SIX"

THE ONLY REAL PORTABLE

Satisfaction Guarantened WRITE FOR KIT PRICES Approved by Radio Witeld Laboratoring

American Interstate Radio Service 183 Greenwich Street, New York City Cletethusters, Jöhdmes, Osteloes, wellielde synubal bestie torm

#### USE HALF A MILE OF WIRE FOR AERIAL!

The Rate Broisled Copper Radio Antenna consists of a 100-feet length of No. 25 enameded copper ribbons. If the single strands were placed and on and they would reach half a mile. The enamed protects the surface against loans due to moleture, dust and fact Corronion and scaling absolutely prevented.

Indersed by HERMAN BERNARD

No. 25 RACO ANTENNA. S 1 50
Shipped you direct from lactary same day on receipt of

(if your mearest dealer cannot supply you)

#### ROSS WIRE CO.

Dept. R. W.

BATH ST. PROVIDENCE, R. L.

DEALERS! WRITE US!

THE BRETWOOD GRID LEAK will aid you to get DN even in the summer. Sent on received of \$1.50. North American Bretwood Ca. 145 W. 45th St., N. Y. C.

### Music Men's Legal Monopoly Attacked

Klugh, For Broadcasters, Says That Unless Congress Legislates, Stations Will Find Themselves Throttled By a World Combine—Hints Trust Exoneration is a Whitewash

That there is a monopoly on music as affecting broadcasting stations was charged by Paul B. Klugh, executive chairman, National Association of Broadcasters, following exoneration by the Department of Justice of the American Society of Composers, Authors and Publishers, under the anti-trust law, in regard to all other phases except broadcasting. Mr. Klugh said:

Mr. Klugh said:
"There is nothing startling or new in the announcement stating that the Department of Justice found that the American Society of Composers, Authors and Pub-Society of Composers, Authors and Publishers is not a monopoly, and I sincerely hope that no one will be misled by this latest attempt of the society to 'white-wash' their activities. It was clearly pointed out by our attorney, Charles H. Tuttle, at the time of the hearings on the Dill-Vestal bills in April that in the eyes of the present State and Federal monopoly laws the American society deals in the tangible commodity or necessity of life no tangible commodity or necessity of life and therefore cannot be prosecuted under

any of the existing statutes.
"What is even worse is the fact that unless Congress legislates advisedly in regard to this phase of copyright, broadcasters will soon find themselves throttled

by a world music monopoly.

"I have recently had occasion to talk with broadcasters from Australia, Canada, France and England, and find that the 'modus operandi' of the societies in these countries corresponding to the American society here in the States are

A BATTERY POLARITY IMPORTANT Often to make changes in a radio set the battery leads have to be removed. After these changes have been made and battery leads are re-attached to the set it refuses to function. If the changes were important they are likely to come in for the most examination and very often the battery connections are overlooked. A reversed A battery is one of the most common causes of rendering a set inoper-

American society here in the States are practically without exception duplicates of one another. This explains why the American society appeared in Washington in support of the so-called Authors' League bill, which has as its prime purpose entry in the Berne Convention. With the automatic convention and the feet are the automatic copyright and the free exchange of the rights in which they deal between all countries in the Berne Convention, the world monopoly would be complete and the highest ambitions of the music publishers satisfied."

#### Radio Music Trust Inquiry Continued

The Department of Justice has dropped the case against the American Society of the case against the American Society of Composers, Authors and Publishers, investigated under the anti-trust law, so far as the inquiry concerned other than broadcasting stations. The department issued the following:

"The only question for consideration by the department was whether the operations of the American Society, in receiving assignments from its members of the rights to the public performance of their

ing assignments from its members of the rights to the public performance of their copyrighted music, and the issuance by the society to many places of amusement throughout the country of the right to publicly perform for profit all the copyrighted music of its members, constituted a combination which restrained trade and commerce within the prohibitions of the commerce within the prohibitions of the

Sherman act.
"It was found, however, that the Ameri-"It was found, however, that the American Society has nothing whatsoever to do with the published music or with any physical objects which enter into the course of interstate commerce, and that it has been held repeatedly by the courts that acts similar to the granting of licenses for the local part that acts in the similar to the granting of licenses. for the local performance of music in a place of amusement do not constitute interstate commerce, even when the con-tracts are entered into in a different state from that where the performance may take place.
"No decision has been reached in refer-

ence to the licensing of radio broadcasting stations because of the unsettled state of the law relating to radio and the possibilities of legislation by Congress at the

next session.

#### Paulist Choristers Will Resume Soon

The Famous Paulist Choristers, heard last season over station WLWL in New York, will again be heard by radio listeners in the east beginning early this month when WLWL in New York and stations WNAC in Boston and WEAN in Providence will broadcast the programs of the famous musical unit.

The Choristers will be heard over the WLWL chain throughout the winter



### Join the Happy Thousands Who Triumphantly Built This 5-Tube Set!

Real Know Quality! A Great Summer Receiver

Easy to Tune, Easy to Build!

Herman Bernard, designer of this wonder circuit, has written an illustrated booklet on "How to Build RADIO WORLD'S 1926 Model Diamond of the Air." Send 50c and get this booklet, including a full-sized wiring blueprint and free

Outstanding Features of Set: (1) Fans, charmed by tone quality, sensitivity Outstanding reatures of Set: (1) Fails, challing by tone quality, sensitivity and selectivity, report speaker reception of far-distant stations with great volume. (2) A 2-tube earphone set, a 5-tube speaker set, and a separate 3-stage audio-amplifier for immediate use with any tuner, are combined in one. (3) No rheostats are used. (4) The set is inexpensive to construct and maintain. (5) The set works from outdoor aerial or loop, hence no aerial problems present themselves, in city or country.

Send \$6 for year's subscription and get booklet, blueprint and nameplate FREE.

[Newsdealers or radio dealers, order the booklets with blueprints included, in quantity, direct from American News Co. or Branches.]

Radio World, 145 West 45th St., New York City Nameplates Free to All

#### BUILD 'EM YOURSELF

With our Kit of Parts you can easily and quickly build a set of four powerful, compact, real D. X. Transformers at home and save half the cost.

#### INTERMEDIATE

#### TRANSFORMERS

All coils, Silicon Steel Laminations, Cases, Terminal Plates, Screws, Nuts, Filter Condenser Instruc-tions, Etc.,—Matched Coils.

\$12.00 Postpaid

RADIO CONSTRUCTORS' SERVICE

150 Glendale Blvd. LOS ANGELES, CALIFORNIA

THE BROWNING-DRAKE CIRCUIT—Text and illustrations covering this famous circuit starting with our issue of Aug. 14. Back numbers sent on receipt of 15c. RADIO WORLD, 145 W. 45th St., N. Y. C.

### How KDKA Solves Program Allotment

5-Part Balance Devised for Fall and Winter Broadcasts-Engineers Have Some New Technical Improvement But Its Nature Is Kept Secret

#### PITTSBURGH,

Diversity is to be the keynote of programs of Westinghouse Radio Station The aim of the station is to give the radio auditor a balanced offering of entertainment and education, information and inspiration.

Its programs, broadly classified, will fall under the following heads:

1. Entertainment—music, drama, com-ly, etc. 2. Features—National news, edy, etc. games and sporting events of outstanding interest. 3. Church Services—a regular Sunday feature. 4. Science—Popular lectures by eminent instructors and research authorities. 5. Agricultural programs.

It is the purpose to offer a cross-section of the principal things that carry a universal appeal.

#### Part of a Chain

The Westinghouse station also has made arrangements to tie up with other cities for the broadcasting of such programs as the Victor Hour.

Dinner concerts will have a daily place on the schedule and the programs worked out by Victor Saudek will consist of classical and popular selections.

Lectures on modern physics, chemistry, zoology and kindred subjects will reach auditors via the microphone of KDKA's studio at the University of Pittsburgh. The programs under the direction of Mary Frances Philput, studio manager, were a success last season. The University's radio activities are to be resumed on a more comprehensive scale before winter comes.

#### Secret Improvement

Meanwhile Westinghouse radio engineers are carrying on experiments which when completed, will be of immense be-



UX POWER TUBES installed in any set without rewiring by Na-Ald Adapters and Connectoralds. For full information write Alden Manufacturing Co., Dept. S-21, Springfield Mesenger Springfield, Mass.

#### GUARANTEED SAVINGS

#### Nationally Known Radio Equipment At 30% Discount

Such famous lines as Bremer-Tully, Cunningham Tubes, Carter, Benjamin, Thordarson, Electrad, Belden, Balkite, Dubulier, Tower, Western Elec-tric, Weston and All-American are among the radio equipment offered. Remember 30% discount without reservation.

Write for Illustrated Catalog

#### Hampton-Wright

Metropolitan Radio Prices
Dept. "L" P. O. Box 181 Indianapolis, Ind.

nefit of the art of radio. Because of the nature of these engineering activities no announcement of their technical scope can be made until a later date, according to C. W. Horn, Superintendent of radio operations at KDKA.

New equipment, he announces, is going to all Westinghouse stations with particular attention being paid to station appar-atus governing the quality of transmis-

Every Westinghouse station now has its wave length directly controlled by the piezo crystal. This crystal controls the frequency itself and is not used as a checking device.

#### DX Fans Oppose Station in Yonkers

Some members of the Yonkers (N. Y.) Board of Aldermen announced that they would ask Benjamin Fairchild of Pelham, Congressman from the Southern West-chester County District, to try to block the opening of a broadcasting station in Yonkers

Dr. Edward Burchart and other residents of Yonkers have been trying to

have a station erected in Yonkers. Alderhave a station erected in Yonkers. Alderman John S. Davis, representing the Third Ward, has said that he believed no station should be set up in Yonkers, because the owners of small sets will have difficulty in tuning in on out-of-town stations. Mr. Davis says other Aldermen agree with him that efforts should be made to try to present a license, being issued to five server. prevent a license being issued to the pro-

#### Home Decorated To Match Speaker In Appearance

woman with artistic leanings The looked at the cone speaker her husband had just brought home. "It's beautiful," she said, "I shall redecorate the living

room to match it."
"And," declared C. L. Farrand, inventor of the cone type radio loudspeakers and president of the Farrand Manufacturing Company, makers of cone type speakers, "those were the actual words of the wife

of one of my acquaintances.

"Her statement has lead me to believe that more and more the choice in radio apparatus is tending to the beautiful. The woman ir question as well as others throughout the land can now enjoy their radio programs without having the en-joyment tempered by unbeautiful acces-

sories.
"The loudspeaker in the home can now repose at some well chosen point of vantage in harmony with the other decorative bits of furniture that go to make up a home."

Considerable in the decorative is offered in new model loudspeakers that are appearing on the shelves of radio stores throughout the country—and most of the speakers exhibited seem to have been designed with the idea of harmonizing with home furnishing wherever possible.

H

### Increased Quality and Volume

with such systems as LYNCH Power Amplifier and B Supply and with BROWNING-DRAKE Hookups.

#### Two New, Ce-Co Tube Developments



HIGH MU

For Impedance or Resistance Coupled Receivers

TYPE "H" Fil. V. Fil. Amp. Olate Volts RATING SPECIAL DETECTOR

Improved Reception Especially on DX or Distant Stations. Price .....\$2.50

Write for data sheet covering complete line of CeCo Tubes

C. E. MFG. CO., INC., Providence, R. I.



TUBES FOR EVERY RADIO NEED

"Best by Test" in the laboratory. "Best by Performance" in the home.



The New @@Plant Located at Providence, Rhode Island. The Largest in the World Devoted Entirely to Radio Tube Manufacture

### Variable Condensers Give Most Trouble

So Say Two R. C. A. Experts—Oil or Grease to Reduce Bearing Friction Causes Dirt to Accumulate Poor Contacts Result

(Continued from page 7) subject to electrical failures. They may be connected into the circuit improperly, but as a unit are not subject to diffi-culties. Trouble is sometimes experienced with transformers of this type that have no supporting tubing, due to mechanical collapse. In some cases the windings may be wound on cardboard or fibre tubing, which has not been made impervious to moisture, and during the periods of humid weather these absorb enough moisture to cause high resistance short circuits of the winding.

#### Inspect Movable Parts

Variocouplers and variometers are constructed along the same lines, and are subject to similar defects. However, because of the fact that a variocoupler or variometer has a moving element in it, variometer has a moving element in it, some form of flexible connection is generally employed to bring out the connections of the moving coil. These flexible connections, because of mechanical movement, are subject to fracture. If no flexible connection is employed, and the contact is made through the friction of the rotor to a bushing on the stator, after long periods of use the friction may decrease, and reduce the effectiveness of the connection. These movable parts should be inspected for mechanical failure. The primary or fixed coil of the coupler is sometimes tapped, and leads taken off. Check to see that these leads are properly soldered, and not short-circuited or open.

A second type of radio frequency transformer used is the so-called untuned transformer. This consists of a core of either iron or air around which is placed

a bobbin with two inductively-coupled windings wound on it; one is primary and one is secondary. Because of the relatively low potentials and weak currents present in the radio-frequency circuits, they are not subject to failure to any great degree. Occasionally one will find a winding of one of these transformers burned out, but the percentage of such failures is rather

Audio frequency transformers are similar in their general construction to radiofrequency transformers. The resistance of the primary winding is about 1,000 ohms, and the resistance of the secondary is from 2,000 to 6,000 ohms. In order to get the required turns in a limited space the wire used is very fine. Because of the relatively high currents passing through these windings, they are more subject to failure than is the case with the radio frequency transformers. Failures generally occur at the point where the lead wire is soldered to the end of the winding. This is particularly true when a corrosive flux is used in soldering.

#### AF Transformer Tests

Transformers may be tested by measurfransformers may be tested by measuring the resistance of the individual windings. A quick check may be had by connecting a 22½-volt battery to the windings and noting by the spark at the contact whether or not the circuit is con-tinuous. Because of the high resistance of these windings a short circuit of the

B battery will rarely cause a burn-out.
Variable condensers are, to our mind, the principal cause of trouble in a radio set. In this case it is particularly true that the troubles increase as the quality decreases. We have covered a good

many points of possible failure and for that reason we will make but one addition. Most condensers use an oil or grease to reduce the friction in the bearings. This oil or grease, as the case may be, accumulates dirt and dust very rapidly and in condensers where the electrical contact is made through the friction of this bushing, these dirt and dust accumulations cause poor contact. Any moving part in a condenser that is not making a firm, clean contact will cause the set to be noisy when the circuits are in resonance.

In order to test for a short circuit in a variable condenser it is necessary to dis-connect it from the circuit. The quickest connect it from the circuit. Ine quickest test and the most satisfactory is to connect a source of 110 volts in a series with an electric lamp across the condenser. Rotate the condenser to its entire range and note the points of contact. Any short circuit will cause the lamp to light, and the agent resist of short circuit below the lamp to light, and the exact point of short will be indicated by sparking.

Should the rotor assembly for any reason get out of alignment so much as to cause the rotor plates to touch the stator plates, it will be necessary to adjust the end thrust bushings so as to re-align the rotor assembly

#### Fixed Condensers

Fixed condensers of good quality rarely go bad or break down as the potentials go bad or break down as the potentials generated in a radio receiver are as a rule far below the breakdown potential of the condensers. Cheap, fixed condensers, particularly those using fibre in their contentials are subject to climatic conditions. struction, are subject to climatic condi-tions and absorb moisture very readily. This causes high losses in the circuits in which the condenser is used. To test a fixed condenser it is generally necessary to free it from the circuit, then connect a 90-volt B battery in series with a pair of head phones and make a contact across the terminals of the condenser. The first contact should cause a loud click to be heard. Remove the contact and count

Bring in Europe on a Victoreen "Super"

Write for Layout and Parts List THE GEORGE W. WALKER CO. \$515 Carnegie Avenue Cleveland, Ohio

#### RADIO WORLD'S **QUICK-ACTION** CLASSIFIED ADS.

10 CENTS A WORD. 10 WORDS MINIMUM. CASH WITH ORDER.

EARN \$100-\$200 WEEKLY selling radios, free demonstrator, Livingstone Radio Co., North, S. C.

NEWEST RADIO INVENTION! Removes all traces of moisture from any radio set, keeping it at peak efficiency under all atmospheric conditions! Highest standard for distance, clearness and volume! Price One Dollar, "Magic Radio Moisture Extractor," 1042 Wall St., Los Angeles, Collieration

IF YOU want to become a RADIO AN-NOUNCER, write Pioneer Radio Broadcasting School, 843 Little Building, Boston.

HOW TO USE AERIALS IN GROUND AND WATER, by Lewis Winner, appeared in RADIO WORLD, dated May 29. Sent on receipt of 15c, or start subscription with that number. RADIO WORLD, 145 W. 45th St., N. Y. C.

MALE HELP WANTED

A PAYING POSITION OPEN TO REPRE-sentatives of character. Take orders shoes-hosiery, direct to wearer. Good income. Per-manent. Write now. Tanners Shoe Mfg. Co., 8-710 C Street, Boston, Mass.

"LIBERTY AFLAME" and other verses, by Roland Burke Hennessy. Handsomely bound in cioth; sent postpaid for \$1.00. Columbia Print, 145 West 45th Street, New York City.

BLUE PRINT FOR 1926 DIAMOND OF THE AIR sent on receipt of 50c. Guaranty Radio Goods Co., 145 West 45th Street, New York City.

A BUILT-IN SPEAKER SET, by Herbert E Hayden, POWERTONE IN OPERATION, by Capt. P. V. O'Rourke, THE NOVICE'S NOOK. by James B. Scully, appeared in RADIO WORLD dated May 22. Sent on recipt of 15c, or start sub. with that number. RADIO WORLD, 145 W. 45th St., N. Y. C.

THE BRETWOOD GRID LEAK will aid you to get DX even in the summer. Sent on receipt of \$1.50. North American Bretwood Co., 145 W. 45th St., N. Y. C.

A DISCUSSION ON SELECTIVITY, by J. E. Anderson, appeared in RADIO WORLD, dated June 19. Sent on receipt of 15c, or start subscription with that number. RADIO WORLD, 145 W. 45th St., N. Y. C.

SELL AND INSTALL RADIO SETS. With a \$25 capital we can put you in the radio business and show you how to earn a hundred or two a week. For full details write Guaranty Radio Goods Co., 145 West 45th Street, New York City.

HERMAN BERNARD, managing editor of RADIO WORLD, broadcasts every Friday at 7 p. m., from WGBS, Gimbel Bros., N. Y. City-315.6 meters. He discusses "What's Your Radio "roblem?" Listen in!

GETTING MAXIMUM RESULTS with Super-Heterodynes by Herman Bernard appeared in RADIO WORLD dated May 15th. 15c per copy, or start your subscription with that issue. RADIO WORLD, 145 West 45th St. N. Y. City.

DESIGN DATA FOR RADIO TRANSMITTERS AND RECEIVERS, by M. B. Sleeper, sent on receip to 75c. Guaranty Radio Goods Co., 145 West 45th Street, New York City.

INSTALL THE BRETWOOD GRID LEAK and thus avoid scratchy signals. Send \$1.50 for this famous grid leek. North American Bretwood Co., 145 W. 45th St., N. Y. C.

TEAR OFF AND MAIL TODAY

KEEP ABREAST OF THE LATEST RADIO DEVELOPMENTS RADIO WORLD
NEW YORK CITY

8 Week's Trial Subscription, \$1.00

### How to Test Sets For Faulty Jacks

Bend Spring Down or Up if it Does Not Make Proper Contact-Brighten Points With Fine Emery Cloth-Reflex Crystals Weak

ten slowly, and make a second contact. on the second contact, little or no click is heard in the phones, such a coudenser may be considered as perfect. If the second contact gives the same volume click as the first contact, there is a shigh leakage in this condenser and it should be replaced. We might say in this connection that the contactors of the test just outlined should be properly insulated. so that they do not come in contact with the hands or any part of the circuit. In testing a grid condenser it is necessary to remove the grid leak, as in most cases the grid leak is connected directly across the condenser, forming a permanent leakage path. The foregoing test is applicable to the testing of variable condensers and the same procedure may be followed. In making such a test the variable con-denser should be set at maximum

Grid leaks are difficult to test without the necessary laboratory equipment and we would suggest that if there be any doubt in the service man's mind he should

replace these.

Multi-point switches very seldom give electrical trouble, except when the tension of the contact spring weakens; this may cause a high-resistance contact. If the shaft of the switch is pigtailed, check the pigtail, making certain that it is in-

Check also the soldered connections to the contact points of the switch, making sure that the contact connections are firm and clean.

#### Faulty Jack Tests

Telephone jacks, filament control jacks, and battery switches constructed along the lines of a telephone jack are often sources of trouble. The contact springs may become weakened and dust and dirt accumulate on the centact points causing the failure of the jacks or switch, as the case may be, to close the necessary cirlarge percentage of the failure of amplifiers to operate properly. To check these, plug the telephones in and out of the jack very slowly and observe just how the springs should function. If the springs do not close the circuits as they should, bend the offending spring down or up as required to insure firm contact. It would be well to draw a fine piece of emery cloth across the contact points to brighten them up.

The principal difficulty which may be experienced with rheostats that due to a faulty contact between the contact and the resistance winding. Burn-outs of the rheostat are very rare,
Potentiometers are subject to the same

difficulty in the matter of contact as is the rheostat. In making any adjustments on receivers in which a potentiometer is used, it is well to set the potentiometer at the half-way mark while making these adjustments. Potentiometers are subject to burn-outs. To check for a burn-out, place a pair of headphones in series with a battery and connect one side of this potentiometer which is generally con-nected to the contact arm. Place the contact arm at the center of the winding and make contact to each of the other binding posts in turn.

Binding posts sometimes cause trouble due to loosening of the serems. All binding post serems should there are he tried and if found loose, should be termly scated.

and it found toose, should be firmly scated.

Cry tal detectors, which are used principally today in the so-called reflex type of circuit, sometimes fail because of diraccumulations on the surface of the crystal. Occasionally the crystal may be hurned out by an accidental short circuit. To restore a dirty crystal, use a non-alkaline soup and a tooth brush. Scrub the surface of the crystal thoroughly and rime in cold water removing all traces

In this connection we might say that considerable service is experienced on reflex sets that lad to give results, and the crystal is generally found to be the Fixed crystals are not entirely

satisfactory.

The foregoing h a brief review of some of the most frequent troubles that may occur in the radio receiver. There may be a few troubles that apply to a single type of receive which have been omitted but such will be characteristic of that particular type. In conclusion, we would repeat. Test all sets before sale and be truthind in the matter of results that may be expected. Do not lead the cusreceive California any time he desires.

Advise him also of the probable length of life of his batteries. To the service man: ask questions and analyze the defects before you commence operations. A few judicious questions will ofitimes save considerable work and create a more favorable impression with the custemer.

#### ZIZ,000 SETS IN JAPAN

On July 1, 1926, there were 212,000 radio receiving sets owned by subscribers of the Tokyo broadcasting stations, according to a report to the Department of Com-

#### Attention, Radio World Subscribers

Subscribers will note that the end of their subscriptions is indicated on the labels on wrappers. If your wrapper shows a date earlier than the current issue, please send payment for renewal. Changes in expiration dates on wrappers appear two weeks after receipt of renewal.

RADIO WORLD, 145 West 45th St., New York City. (Phones: Bryant 0558-0559.)

#### **GEM TUBE**

A Guaranteed Radio Tube
Within Reach of All
Every tube guaranteed.
A tube for a dollar of \$2
value. A trial order will
convince you as it has
thousands of others. Send
your orders at once. Orders sent C.O.D. parcel

Post.
Type 201-A
Type 201-A
Type 199-A with
Standard Base
Dealers Write for Discounts GEM TUBE CO.

Dept. W. 200 B'way, N. Y. C. 220 So. State St., Chicago, III. Lafayette Bldg., Detroit, Mch



### SUMMER PREMIUM SUBSCRIPTION OFFER For NEW RADIO WORLD Subscribers Ordering NOW

Radio World has made arrangements

-To offer a year's subscription FREE for any one of the following publications with one year's subscription for RADIO WORLD

-RADIO NEWS or

-POPULAR RADIO or -SCIENCE AND INVENTION or -RADIO AGE

-BOYS' LIFE or -RADIO DEALER or -RADIO (San Francisco) or

-for the price of ones

-Send \$6.00 today for RADIO WORLD -for one year (regular price)

-for 52 numbers)

-and select any one of the other -nine publications for twelve months.

This is the way to get two publications

-Add 11 to a year extra for -Canadian or Foreign Postage.

-Present RADIO WORLD subscribs -can take advantage of this offer by

extending subscriptions one year

-if they send renewals NOW!

#### RADIO WORLD'S SPECIAL TWO-FOR-PRICE-OF-ONE SUBSCRIPTION BLANK

RADIO WORLD, 145 West 45th Street, New York City.

Enclosed find \$6.00 for which send me RADIO WORLD for twelve months (52 numbers), beginning.

and also without additional cost, Popular Radio, or Radio News, or Science and Invention, or Radio Dealer, or Radio (San Francisco), or Radio Age, or Boys' Life (or \$10.00 for two yearly subscriptions.) (No other premium with this offer.)

Indicate if renewal. Offer Good Until Sept. 15, 1926

Street Address .....

### Distance Is Vital To Many Owners

Station Distribution Centers Strongly on Cities, Making It Necessary for Many in Midwest and Elsewhere to Cover 1,000 Miles to Get Anything at All

#### By R. M. Klein

From a recent trip through the Rocky Mountain slope states, the Twin Cities and the Northwest, I have gathered considerable information to sustain my opinion that distance is still a very important factor in connection with the sale of a radio set.

We in the metropolitan centers, such as New York, Chicago and Philadelphia, do not realize the extent to which we are blessed by superior broadcasting condi-

#### Too Many Stations

We have any one of a number of stations that can be received at will; in fact, in many cases there are too many stations and only sets with superior qualities on selectivity can properly meet these metropolitan center conditions.

Think, however, of what is perhaps the broadest market through the United States, and what covers far and away the largest area throughout the United States.

Talking with a very large number of dealers, I was impressed with their unanimity of opinion that the principal question asked by a prospective purchaser tions that can be received at will; in fact,

question asked by a prospective purchaser is "What distance can I get?" It is not inspired by curiosity, nor by the lure of distance, but is inspired purely by downright necessity.

#### Variety Valuable

The value of radio lies not only in receiving a good broadcasting program but in having a variety of programs to select from. Analyze the locations in the United States which carry high powered stations, and make a fair assumption as regards the average reliable distance over which a receiver will operate. Then you which a receiver will operate. Then you will understand why there is a major portion of the country and to a lesser extent a high percentage of the prospective purchasers that must rely on distance for satisfactory enjoyment.

#### Cites Instances

Analyze the conditions surrounding St. Paul and Minneapolis, and the population center of several million people which these distributing points which these distributing points serve. There is really but one adjacent power station; namely WCCO. It is true the Iowa and Nebraska stations give night-time coverage, but only with the better grades of sets, and the same comment is applicable to the stations at Winnipeg

and Calgary.

The entire inter-mountain district from Idaho down through Arizona must pull on the average 1,000 miles to get satisfactory broadcasting. They must reach Denver on the East and the Pacific Coast stations on the West, and unless a pur-chaser can be assured of satisfactory distance reception he cannot be interested

in purchasing a radio set.

Many portions of Texas, likewise the Gulf and the South Atlantic states, are in a similar position, and the industry can be assured that distance is still a vital factor in radio.

#### Kennedy at Work In New Position

PITTSBURGH.

T. R. Kennedy, Jr., recently radio editor of "The Pittsburgh Post," has taken a position in the radio department of "The Public Ledger," Philadelphia. He will devote a large portion of his time to technical with the public section. nical subjects.

Mr. Kennedy received his training in electrical engineering at Carnegie Insti-tute of Technology. During the war he did experimental work at the United States Naval Radio school at Harvard University. Later he was appointed Ensign, U. S. N. R. F., and transferred to the Boston Navy yard as assistant to the Radio Compass Officer of the First Naval District. Since the close of the war he

has maintained a private radio laboratory.

James W. H. Weir, former manager of the Farmer-Stockman studio of KDKA, has succeeded Mr. Kennedy as editor of "The Post's" radio department.

#### Down In New Location

Chas. W. Down, radio dealer noted for his complete line of parts, has moved from 711 Eighth Avenue, to 2050 Broadway, New York City. The store will be known as the Alamac Radio Shop.

Mr. Down, it will be remembered, is Super Heterother was the Shape Heterother was the Shape Heterother was the Shape Heterother was the store of the store of

a Super-Heterodyne expert.

### DRDD RADIO CATALOG



Special Summer Bargain Bulletin

Parts, accessories, kits and sets—all the best and the latest. A \$1,000,000.00 Radio Stock to choose from A copy of this unusual catalog is yours for the asking. Just drop us a line-now.

DEPT. R.W.

#### CHICAGO SALVAGE STOCK STORE

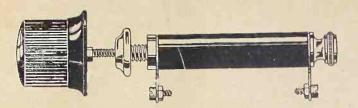
509 S. State St., CHICAGO, U.S. A

#### Good Back Numbers of RADIO WORLD

The following illustrated articles have appeared in recent issues of RADIO WORLD:

- 1926: Jan. 2—The 2-C Set for Simplicity, by Capt. P. V. O'Rourke.
- Jan. 9—The 4-Tube DX Symphony Set, by A. Irving Witz A Skillfully Made 1-Dial Set, by Herman Bernard.
- Jan. 16—Anderson's 5-Tube Quality Receiver. The Raytheon B Eliminator, by Lewis Win-
- Jan. 30—An Individual AF Amplifier, by H. E. Hayden. Trapping Out Super-Power in New Jersey, by Capt. P. V. O'Rourke.
- . 27—The 4-Tube DX Dandy, by Herbert F. Hayden. Umbrella Aerial for DX, by Hugo Gernsback.
- Mar. 6—The 1-Tube Set, by Capt. O'Rourke. The Chemistry of Batteries, by A. R. Reid.
- Mar. 13—The Non-Regenerative Browning-Drake Set (Part 1), by M. B. Sleeper. The Tec-tron Eliminator, by Lewis Winner.
- Mar. 20—The Super-Heterodyne, by J. D. Ander-son. A 2-Tube Speaker Set, by Percy War-ren. The Browning-Drake Set (Part 2), by M. B. Sleeper.
- Mar. 27—An Economical 4 Tube Set, by Edgar
  T. Collins. A Practical B Battery, by Capt.
  P. V. O'Rourke. Tectron Trouble Shooting,
  by Lewis Winner.
- April 3—How to Get DX, by Capt. P. V. O'Bourke, A Compact B Supply, by Lewis Winner.
- April 17-The New 1-Dial Powertone, by Capt. P. V. O'Rourke. The Action of Transformers, by Lewis Winner.
- v i—New Multiple Tube, by Herman Bernard. The Aero All-Wave Set, by Capt. O'Rourke. Kilocycle-Meter Chart. An Analysis of Detection, by J. E. Anderson (Part 1).
- May. 8—A Study of Detection, by J. E. Anderson (Part 2). To Wind a Loop on a Cardboard Frame. How to Reflex Resistance AF, by Theo. Kerr.
- 15.—Super-Heterodyne Results Brought Up to Maximum, by Herman Bernard. The Truth About Coll Fields, by J. S. Anderson.
- May 22-A Built-in Speaker Set, by Herbert E. Hayden. The Powertone in Operation, by Capt. P. V. O'ltourke.
- May 29—Aerials in Ground and Water, by Lewis Winner. Economized Filaments, by J. E. Anderson. How to Get DX, by John F. Rider.
- June 5—Five-Tube Compact Receiver, by J. B. Anderson. A Tester for Tube Circuits, by Spencer Hood. Problems of Portables, by Hugo Gernsback.
- June 12—The Light 5-Tube Portable, by Her-man Bornard (Part 1). The Rogers-Schute Receiver, by Wu. A. Schutt, Jr. (Part 1). The Freshman Masterplece, by A. W. Franklin
- June 19—Selectivity's Amazing Toll, by J. E. Anderson. The Light 5-Tube Portable Set, by Horman Bernard (Part 2). The 4-Tube logers-Schudt, by Vm. A. Schudt, Jr. (Part 2).
- June 26—The Victoreen Portable, by Herman Bernard (Part 1). The Manufacture of a Tube, by F. C. Kelley. The Light 6-Tube Portable, by Herman Bernard (Part 3). The Rager: Schudt Orreult (Part 3 concluded), by Wm. A. Schudt.
- July 3—Set with a 1-Turn Primary, by Herman Bernard. Part 2 of the Victoreen Portable, by H. Bernard. Trouble Shooting Article for The Light 5-Tube Portable.
- July 10—A Rub in Single Control, by Herman Bernard. A DX Double Regenerator, by Capt. P. V. O'Rourke. A 2-Tube Dry Cell Receiver, by Samuel Schmalz.
- July 17—A Double Duty Loop Aerial, by J. E. Amierson. How to Measure Coupling, by John Rider. A 1-Control Crystal Set, by Smedly Lyons.
- July 24—Why the Super-Heterodyne is the Best Set, by Herman Bernard. A 1-Tube Reflex Receiver, by H. A. Reed.
- 31-What's Best in an AF Amplifier, by Herman Bernard. A 6-Tube Reversed Feed-back Set, by K. B. Humphrey.
- Aug. 7—The 5-Tube Tabloid, by A. Irving Witz. The Wiring of Double Jack, by Samuel Lager. Aug. 14—The Improved Browning-Drake, by Herman Bernard (Part 1). Storage Batteries, by John A. White.
- Aug. 21—A New Stabilized Circuit, by E. H. Loftin and S. Y. White (Part 1). The Browning-Drake, by Herman Bernard (Part 2).

  Aug. 28—The Constant Coupling, by E. H. Loftin and S. Y. White (Part 2). The Browning-Drake, by Herman Bernard (Part 3).
- Any copy, 15c. Any 7 coples, \$1.00. All these 29 coples for \$4.00, or start subscription with any 18sue. RADIO WORLD, 145 West 45th Street, New York City.



### The Bretwood Variable Grid Leak

(Bretwood, Ltd., Sole Patentees and Owners)

Guaranteed Precision Range 1/4 to 10 Megohms

Brings in More Distant Stations—Affords Greater Volume—Improves Tone Quality Fits Any Set, Panel or Baseboard.

Price, \$1.50

"IT DOES THE TRICK"

#### The North American Bretwood Co.

Telephone, BRYant 0559

145 West 45th Street, N. Y. City

Sole Distributors for United States

North American Bretwood Co., 145 West 45th St., N. Y. City.
Gentlemen: Enclosed find \$1.50. Send me at once one Bretwood Variable Grid Leak on 5-day money-back guarantee.
NAME
ADDRESS
CITY STATE
Inquiries Solicited from the Trade

# SPECIAL SHOW NUMBER

OF RADIO WORLD—DATED SEPTEMBER 11

Last Red Form Closes Aug. 30-Last Black Form Closes Aug. 31.

Last year's Show Number of RADIO WORLD was one of the outstanding issues of the year in the radio publishing business. It gave splendid value to the shrewd advertisers in its pages. We aim to beat it this year.

This Show Number will be issued at a time when radio sales start again, and, as RADIO WORLD is the only National Illustrated Weekly, it will carry the New York Show to radioists all over the country. Cash in on this great interest in the Show by taking advertising space in this Show Number.

All the news of the New York Show, complete list of exhibitors—what they will display—and service features of value to the radio public.

#### Regular advertising rates in force as follows:

#### 

For space in this unusually valuable issue, communicate at once with

ADVERTISING MANAGER, RADIO WORLD, 145 W. 45th St., New York City

### NOW you can afford the best in RADIO Sold on the Clark Fifty-Fifty Plan half cash--half trust

BST-5

5-Ply Walnut Vernier Piano Finish Cabinet

Send \$20



New model cabinet base 21" long by 8" wide, height 91/2", top 21" by 6".

NEW MODEL


Shielded Receiver

\$40.00

THIS highly sensitive, powerful and selective BST-5 radio receiver has all up-to-theminute improvements. Heavy aluminum automobile type chassis, shielded against stray currents and distortion. Flexible grip, Universal type sockets, eliminating microphonic noises. Has provision for battery eliminator and any power tube. Fahnestock clips on sub-panel for adjusting C battery, has voltages for power tube. Efficient on either long or short aerial, including indoor aerial. This BST-5 sets a new standard for true tone values and selectivity. This BST-5 gives greater volume than many six-tube sets and consumes less current.


#### 28 Stations in 3½ Hours

Mr. E. H. Thiery, Tax Collector, New Hartford, Conn., writes: "I am well pleased with my BST. In three hours and a half on Wednesday night I got the following stations: WTIC, WJZ, WGY, WBZ, WPG, WNAC, WMSG, WEEL, KDKA, WAAM, WEAN, WSAR, WJBI, WMAC, WLWL, WJAR, WAHG, WBNY, WEAF, WNJ, WCSH, WSAN, WHK, WMCA, WRVA, WHN, WHAR, WWJ.



Top inside view showing compact aluminum shielded indestructible chassis.

Our Offer:—Send us your check or post office money order for \$20.00, one-half its price, try out the BST-5 in your own home for ten days, then either send us the other \$20.00, making \$40.00 in all, or return the set and we will return your \$20.00—no questions, no argument.



Bottom inside view showing improved foolproof curkoid coils and rigid construction, with complete harness for simple installation.

GUARANTY RADIO GOODS CO., 145 West 45th Street, New York City.

Gentlemen:—Ship me one BST-5, \$40.00 Radio Set, for which I enclose \$20.00 on account. I am to test it out for ten days in my own home and it satisfactory I will then send you the balance of \$20.00; but if not satisfactory to me I will return the set at the end of the ten days' trial and you are to return my \$20.00 immediately on receipt of the set without question.

NAME

ADDRESS .....