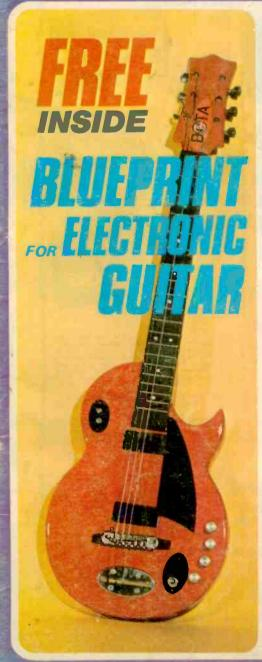
An exciting hobby....for everyone









Build yourselfa TRANSISTOR RADIO

NEW! ROAMER 10 WITH VHF INCLUDING AIRCRAFT

10 TRANSISTORS, 9 TUNABLE WAVEBANDS, MW1. MW2, LW, SW1, SW2, SW3, TRAWLER BAND, VHF AND LOCAL STATIONS ALSO AIRCRAFT BAND

AND LOCAL STATIONS ALSO AIRCHAFT DANK Built in Ferrite Rod Aerial for NW/LW. Retractable, chrome plated Telescopie Aerial for Peak short wave and VHF listening. Push Pull output using 600nw Transistors. Car Aerial and Tape Record Sockets. 10 Transistors plus 3 Diodes. Fine tone moving coil speaker. Air Spaced gauged Tuning Condenser with VHF section. Separate coll for Aircraft Band. Volume on/off. Wave Clange and tone Control. Attractive Case in black with sliver blocking. Size 9° × 7° × 4°, Easy to follow instructions and diagrams. Parts price list and easy build plans 309 (FREE with parts). Earpiece with plug and switched socket for private listening 309 extra.

Total building cost

£8.50

P. P. & Ins. 50p

(Overseas P. & P. £1)



ROAMER EIGHT Mk I

TONE CONTROL

NOW WITH VARIABLE

7 Tunsble Wavebands: MWI, SlW2, LW, SWI, SWZ, SW3 and Trawler Band, Built in Ferrite Rod Aerial for MW and LW. Retractable chrome plated Telescople aerial for Short Waves. Push pull output using 600mW translators. Car aerial and Tape record sockets. Selectivity switch. Switched earpiece socket complete with earpiece, 8 translators plus 3 diodes. Fine tone moving coil speaker. Air spaced ganged tuning condenser. Volume/on/off, tuning, wave change and tone controls. Attractive case in rich chestnut shade with gold blocking. Size 9 × 7 × 4in. approx. Easy to follow instructions and diagrams. Parts Price List and Easy Build Plans 25p (FREE with parts).

Total building cost £6.98 P. P. & Overseas P. & P. £1)

ROAMER SEVEN MK IV

7 Tunable Wave-bands: MWI, MW2, LW, 8W1, 8W2, 8W2, 8W3 and Trawler Band. Extra Medium waveband provides easier tuning of Radio Luxembourg, etc. Built in ferrite rod aerial for MW and LW. Retractable 4 section 24in. chrome plated telescopic serial for 8W. 8ocket for Car Aerial. Powerful push-pull output. 7 transiators and 2 diodea, fine tone moving coil speaker. Air spaced ganged tuning condenser. Volume/on/off, tuning and wave change controls. Attractive case with carrying handle Size 9 × 7 × 4in. approx. Easy to follow instructions and diagrams. Farts price list and easy build plans 15p (FREE with parts).

Total building costs \$\mathcal{P}_5\mathcal{P}_5\mathcal{P}_6\mathcal{P}_1\mathcal{A}_1\mathcal{B}_1\mathcal{B}_2\mathcal{B}_1\math

15p (FREE with parts).
Total building costs £5-98 P. P. &

ROAMER SIX

bands: MW, LW, SW1, SW2, Traw-ler band plus an extra M.W. band for easier tuning of Luxembourg etc. Sensitive fer

etc. Sensitive ferrite rod aerial and
telescopic aerial
for Short Waves.
3in. Speaker. 8
stages—6 transistors and 2 olours Attractive black.
case with red grille, dlal and black knobs with polished
netal inserts. Size 9 × 5½ × 2½n. approx. Easy build
plans and parts price list 15p (FREE with parts).

Total building costs £3-98 P. P. &

POCKET FIVE

3 Tunable Wavebands:
MW, LW, Trawler Band
with extended M.W.
band for easier tuning
of Luxembourg, etc.
7 stagen—5 transistors and 2 diodes,
supersensitive ferrite rod aerial, fine
tone moving coll speaker. Attractive black and gold
case, Size 5∮ × 1∮ × 3∮m. Easy bulld plans and
parts price list 10p (FREE with parts).


Total building costs £2.29 P. P. &

3 Tunable Wavebands: MW, LW and Trawier Band. 7 stage—5 transistors and 2 diodes, ferrite rod aerial, tuning condenser volume control, fine tone moving coil speaker, Attractive case with red speaker grille. Size 64 × 44 × 14 in. Easy build plans and parts price list 10p (FREE with parts).

Total building costs £2.50 P. P. & P. 63p)



8 TRANSISTORS and 3 DIODES



6 Tunable Wave-bands: MW, LW, 8W1, 8W2, 8W3 and Trawler Band. and Trawler Band.

Sensitive ferrite rod aerial for M.W. and L.W. Telescopic aerial for Short Waves. 3In. Speaker. 8 improved type transitors plun 3 dlodes. Attractive case in black with red grille, dial and black knobs with polished metal inserts. Size 9 x 5½ x 2 jin. approx. Push pull output. Battery economiser switch for extended battery life. Ample power to drive a larger speaker. Parts life. Ample power to drive a larger speaker. Parts price ilst and easy build plans 25p (FREE with parts).

Total building costs £4-48 P. P. &

TRANSONA FIVE

5 TRANSISTORS AND 2 DIODES



NEW! "EDU-KIT"

BUILD RADIDS, AMPLIFIERS, ETC., FROM EASY STAGE DIAGRAMS. FIVE UNITS INCLUDING MASTER UNIT TO CONSTRUCT.

CONSTRUCT.
COMPONENTS INCLUDE:
Tuning Condenser: 2 Volume Controls: 2 Slider
Switches: 3 Inch Speaker: Terminal Strip: Ferrite Rod
Aerial: 3 Flugs and Sockets: Battery Clips: 4 Tag
Bioards: Balanced Armature Unit: 10 Transistors:
i, Diodes: Resistors: Capacitors: Three i 'Knobs.
Units once constructed are detachable
from Master Unit, enabling them to be
stored for future use. Ideal for
Schools, Educational Authorities and
all those interested in radio construction

All parts including £5.50 P. P. 4. (Overseas P. & P. £1)


FULL AFTER ? SALES SERVICE

Callers side entrance Barratts Shoe Shop Open 10-1, 2,30-4.30 Mon.-Fri. 9-12 Sat.

RADIO EXCHANGE CO

61 HIGH STREET, BEDF	ORD.	Tel. 0234	52367
l enclose £ pleas	e send ite	ms marked	!
ROAMER TEN	ROAMI	ER SEVEN	
ROAMER EIGHT	TRANS	EIGHT	
TRANSONA FIVE	ROAM	ER SIX	
POCKET FIVE	EDU-KI	Т	
Parts price list and plans for	or		
Name	*****************		
Address			
,		(Dept	t. E.E.13.)

From a recent copy of "Everyday Electronics"



The advantages of this unique chassis are:

From stock, we can offer you a choice of 188 sizes, ranging from 3 x 3 x 1 ins. to 14 x 14 x 4 ins.

2. All parts are sold separately, so that a spoiled plate can be quickly and cheaply replaced. This is invaluable to the experimenter, who can use the same sides over and over

3. By fitting a plate to the bottom a whole range of small metal cabinets, complete with handles if required, can

be assembled.


This unique UNIVERSAL CHASSIS is obtainable ONLY from Home Radio (Components) Ltd.

A full list of plate sizes, together with reference numbers for ordering, is given in our Components Catalogue. This famous "Constructor's Bible" lists over 8,000 components, over 1,500 of them illustrated. It provides the quick, simple means of ordering all your component needs. Every catalogue contains 10 vouchers, each worth 5p when used as instructed. The catalogue costs 70p, including postage and packing: drop us a line or use the coupon.

Now to try and deal with some Problems of the problems. We have had a number of reader's asking where the universal chassis parts that we have specified for some projects are available, the answer is Home Radio Components Ltd., who advertise their catalogue in our pages regularly.

Editorial extract reproduced by kind permission of the Editor of "Everyday Electronics"

Our famous Universal Chassis, which for many years has formed the basis of thousands of radio and electronic projects, consists of a top and four separate sides. The five parts, which are made of 18 S.W.G. aluminium, can be quickly assembled with the screws provided to form a chassis even more rigid than the standard type.



POST THIS COUPON with your cheque or postal order for 70 pence



It would help us considerably if we knew whether this was your first Home Radio Components Catalogue. If it is please place a tick in the box.

Ring 01-648 8422

Ask for details of our Credit Account Service

The price of 70p applies only to catalogues purchased by customers In the U.K. and to BFPO addresses.



This is my first H.R. Components Catalogue
Name
Address
••••••
Home Radio (Components) Ltd.
Dept. EE, 234-240 London Road, Mitcham CR4 3HD

now YOU can CATCH SHOALS OF BIG FISH with new electronic miracle

special introductory offer £2.50

First time marketed in England, this exciting electronic instrument the "Decoytronic" is the one reaponsible for starting the electronic finh-lure rage in the U.S.A. just recently. Uses ingenious double-action method of attracting all kinds of fish from hundreds and hundred of feet away... saltwater or freshwater. Why this device is so fantastically successful is because it actually initiates the sound of set insects milling about the surface. These sound waves apread out hundreds of feet in all directions. Although this peculiar sonic frequency won't sound like much to you—to all the fish in the area it's their dinner bell! But that's not all... selectroluminescence near tubes cunningly ficker intermittently, penetrating the area for hundred of feet around, at a frequency fish are unable to realst. The fish mistake this flickering glimmer for the sort phosphorescence glow given off by Plankton... a favourite delicacy of most fish!! All you do is switch on, lower into the water (it's completely water resistant) allow around 5 minutes—then start reeling 'em in. We'll bet you won't be able to reel 'em in last enough. Belf-contained hatteries last age—one typenee. Kit of all parts including special easy as a.b.c. directions only \$2.50 + 250, P. & P. (Parts available separately).

BUILD 5 RADIO AND ELECTRONIC PROJECTS

ONLY £2-45



perience needed.

Parts including simple instructions for design. Illustrated transistors, etc. all you need. Preentation box 45p extra as illus. (if required) (parta available separately) no soldering necessary. Send \$2.45 + 20p p. & p.

SOOTHE YOUR NERVES RELAX WITH THIS AMAZING RELAXATRON

CUTS GUT NOISE
POLLUTION—
BOOTHES YOUR
NERVES!—The
RELAXATRON is
basically a pink noise
generator, Besides
being able to mask
out extraneous unwanted sounds, it wanted sounds, it has other very in-teresting properties. IF YOU WORK IN



£2.75

FYOU WORK IN.

FYOU WORK IN.

NOISY OR DISTRACTING SURROUNDINOS, IF YOU HAVE TROUBLE CONCENTRATING, IF YOU FEEL TENSED,
UNABLE TO RELAX—then build this
fastastic Relaxatron. Once used you will
never want to be without it—TAKE IT
ANYWHERE. Usen standard PPS batteries
current used so small that battery life is
almost shelf-life). CAN BE EASILY BUILT
BY ANYONE OVER 12 YEARS OF AGE
using our unique, step-by-step, fully illustrated plans. No soldering necessary. All
parts lucluding case, a pair of crystal phones.
Componente, nuts. screws, vire, etc. no
soldering, £2:75 + 25p p. & p. Parts available
separately.

ELECTRONIC ORGAN

£3.25



mouth organs that simply blose at over mouth organ type reeds etc. Fully translatoriest, SELF-CONTAINED LOUDSPEAKER. Fifteen separate keys span two full octaves—play the "Feliow Fose of Texas", play "Selend Night", play "Selend Long Spare" etc. You have the thrill and excitement of building it together with the pleasure of playing a real, live portable electronic organ. NO PREVIOUS RNOWLEDGE OF ELECTRONICS REEDED. No soldering, simple as ABC to make. Anyone over nine years can build it easily in one short evening following the fully illustrated, step-by-step, simple instructions, etc. Uses standard battery (parts available separately). Have all the pleasure of making it yourself, finish with an exciting glit for someone.

READY BUILT AND TESTED

TREASURE LOCATOR MODULE

ONLY £4.95



F U L L Y
T R A N S I S
TORISED PRINT
TED CIRCUIT
METAL DETECTOR MODULE.

Duill and tested—Just plug in a PPS battery
and phones and it's working. Fut it in a case,
screw a handle on and YOU HAVE A PORTABLE TREASURE LOCATOR EASILY
WORTH ABOUT 220 Extremely sensitive—
penetrates through earth, sand, rock, water,
etc.—EASILY LOCATES COINS, OOLD,
SILVER, JEWELLERY, HISTORICAL
RELICS, BURIED FIPES, ETC. So
sensitive if will detect criain objects buried
EVERAL FEET BELOW GROUND
GIVES CLEAR SIGNAL ON ONE COIN
24-96 + 30p carr. etc.

UNIQUE RADIO FOR BEDROOM OR OFFICE No batteries, no electricity, ONLY £1.70

Tune in your favourite programmes or the news, or sports in the Office or in your bedroom. Uses sensitive, germanium diode originally evolved from Wartine radar. Never buy a battery. Never use electrically Never replace. Covers all medium waves. Clear beautiful tone. Size 47 x 27 x 11 in beautiful case. ONLY 7 CONSECTIONS AND INSTITUTES Ideal for absolute beginner from 8 years of age upwards. SPECIAL PRICE TO CLEAR STOCKS OF COMPONENTS, ONLY 21:70 + 20p. P. & P. for all parts including beautiful case. Germanium semi-conductor, tuning condenser, personal phone, wire, nuts, screws. SIMPLE AS A.B.C. INSTRUCTIONS (Parts available separately).

"READ PEOPLE'S MINDS"-TEST THEIR NERVES-BEAT THEM AT CARDS, ETC. WITH THIS ASTONISHING

ELECTRONIC BRAIN BOX only £2.87

With this "Brain-box" you will be able to perform mind-boggling feats. THE MIND READING DEVICE will make people awar you have "telepathle" powers. THE AMAZING CARD TRICK UNIT completely mystifies and baffles from one to six people. For ear-rectly "guess" the two cards each person has selected at random from a pack they themselves shuffled. THE ELECTRONICS MERVES TESTER puts your friends to a very lively test. It gives out fall and finish signals (the winner is the person with lowest number of fall signals.) Can be adjusted from the seedest to strongest person. THE ELECTRONICS MAZE tests the mental ability of the player because it uses psychology with an electronic twist to it. You can change the maze pathways in seconds to prevent the maze becoming too stale after lots of use. Completely safe and foolproof. Size 18° x 12° x 6° (Max.). You can play all these games and more beaide after building the "Brain box". No soldering, you get pictorial, easy as a.b.c. step-by-step simple instructions. ORLY \$28.87 + 339. p. 8. p. for all parts including chassis, switches, stylus, signalling lights, wire, nut, screws, etc. etc. Uses standard battery. Presentation Box 33p. extra as illus. If read. (PARTS AVAILABLE SEPARATELY) FULL OPERATING DIRECTIONS WITH EACH OF THE PROJECTS.



"Phototron"

Take flash pictures at the exact instant of the bursting of a balloon change ork leaving the bottle. The spillt second a hammer strikes a light bulb. The mend boggles at the possibilities of the "Phototron" in the only timit is your imagination. Now that inexpensive flash guestication are on the market in quantity, it has made possible, with the help of effects, once strictly limited to the professionals. The duration of an electronically produced flash is extremely brief and normally measured in Millisconds. Now, providing the camera shutter is left open in a dark or subdued light, it is the timing of the flash that determines what is imprinted on the film—not necessarily anything done by the camera. As electronic flash guns are fired by making a switched connection then it becomes obvious that one of the latest sillicon Controlled Relay's can be used. If we make this 8.C.R. operate by sound (with variable sensitivity control for soft/floud sounds) some real "way out" photography effects can be captured forever on film. Easily built in a coupleof hours or so, the "Phototron" is fully solid sate, nees self contained PP3 battery. No soldering necessary using our special privated circuit terminal board (pat. Applied for). All parts including special pictorial step-bystep plans, transistors, microphone. So.C.R., potentiometers, switches, test lamp, case, nuts. screws, etc. etc., ORLY \$4.50 + 25. P. & P. Made up must be worth at least \$10. (parts available separately).

the amazing . SOUND OPERATED FLASH

of Aircraft Communications-

V.H.F. AIRCRAFT BAND CONVERTER ONLY £2.85



Lision in to AIRLIHES.
PRIVATE PLANES, JETPLANES, Eassadrop on exciting
cross talk between pilots, ground
approach control, airport toner,
thear for yourself the disciplined
voices hiding tensenses of talk
downs. Be with them when they
have to take nerve ripping decisions in
emergencies—Tune into the international
distress frequency. Covers the aircraft
frequency band including HEATHROW,
GATWIGE, LUTON, RINGWAY, PRESTWICK, ET ETC, CLEAR AS A BELL. This
to built by anyo translatorised instrument can
be built by anyo translatorised instrument can
be built by anyo the properties of the built by anyo the server
less than the built by anyo the server
less than the built by anyo the server
less than the built by the built by anyo the server
less than the built by the built by
less attacked by the built by the built by
medium wave radio (even tiny portables).
NO CONNECTIONS WHATEVER HERDED.
SEND OBLY 22-85 + 20p. p. 4 p. for kit
including case, nuts, screws, wire, etc. etc.
(parts available separately).

INGENIOUS ELECTRONIC

INGENIOUS ELECTRONIC SLEEP INDUCER

ONLY £3.25



and can't get off to sleep again? Would you like to be gently soothed off to satisfying sleep every night? Then build this ingenious sleep swary night? Then build this ingenious electronic sleep inducer. It even stops by itself so you don't have to worry about it being on oil and it have to worry about it being on oil night! The loudspeaker produces soothing audio-frequency sounds, continuously repeated—but as time goes on the sound gradually becomes less and less—until they eventually cease altogether, the effect it has on speople is amazingly sery similar to kupmosis. All transistor. No knowledge of electronics or radio needed. Step-by-step instructions included. No soldering necessary. Kit includes case, nuts, wire, sorews, etc. SEMD 33-25 + 25p p. & p. (parts available separately).

Eavesdrop on the exciting world FIND BURIED TREASURE!

Transistorised Treasure Locator



£2-85

This fully portable transistor-laed metal locator detects and tracks down buried metal objects—it signals exact locaobjects—it signals exact location with loud audible sound
(no phones used)—uses any
transistor radio which fits
inside—no connections
needed. FIEDS GOLD, SIL
ARCHAROLOGICAL PIECES
ETC. ETC. Extremely sensitive
will signal presence of
certain objects buried
several feel below
ground. No knowledge of radio or
electronics required. Can be
in one sho I evening by anybody

electronics required. Can be built with east in one sho if evening by anybody from nine pears of age supereds, which the clear, easy to follow, step-by-step, fully illustrated instructions—Uses standard PPS battery. No soldering necessary. Kit includes nuts acrews, wire, etc. OELT 28-85 + 25p. p. 6 p. (Sectional handle as illustrated 98p. extra). Parts available separately. Made up looks worth \$18.

SHORTWAVE TRANSISTOR RADIO



ONLY £2.75

Anyone from 9 years up can follow the steep by step, casy as ABC fully illustrated instructions. No soldering necessary. 76 stations logged on rod serial in 30 mina—RUSSIA, AFRICA, URA, SWITZEREALAED, etc. Experience thrills of world wide news, sport, music, etc. Earesdrop on unsual broadcasts. Uses PP3 battery. Size only 7 x 41 x 11 only 82.76 + 20p p. 4 p. Kit includes cabinet, screws, instructions. etc. (Parte swallable separately.). etc. (Parte available separately.).

AMAZING MAGIC MUSIC BOX

make electronic music waving your hands about
only £2.75 berryone's heard the weird, wonderful, it

make electronic music waving your hands about only \$2.75 Everyone's heard the welrd, wonderful, but southed music sealing music used in Science Piction Pilms, Horror Pilms etc., also on Radio and Television. This unearthly, eer is music is almost always produced by a little known electronic device measuring only a few inches. . . . called a Theremin. All you have to do is switch on your radio (almost any type will do) and place the Theremin close by. Bwitch on the Theremin and proceed to wave your hands inysteriously in the air little a magician. The most fantastic musical sounds are then produced, and with a little practice people can learn to play all the well known tunes. Apart from it's musical value, it's small size allows it to be used to beat vantage at parties, gatherings of irlends etc., where it attracts PP3 battery which lasts ages. The 3 Transistor circuit, though fairly advanced is simple to build with our pictorial step-by-step plans. No soldering necessary. Easily built in an bour of so using our apecial printed circuit terminal board (Fas. Applied For). All parts including nuts, bolts, case etc., ORLY \$2.75 + 25p. P. & P. (Parte available separately.

INGENIOUS ELECTRONIC SINGING & WARBLING CANARY only £4.50



Actually whisties & searbes like a real live Canary! Amazing circuitry fathfully reproduces the Canary's magnificent song. Just switch on and leave it with the previous can be caused from the control of for a second or two-only warble, then several seconds later shutting off for a second or two-only song all day and never get bored! Relax, as the sweetest nerve-scothing song all day and never get bored! Relax, as the sweetest nerve-scothing song and old allike. Standard self-contained battery lastes agea. Easily built in an bour or so with special pictorial step-by-step plans. No soldering necessary. All parts including printed circuit terminal board (pat. applied for) transformers, loudspeaker, transistors, applied top transformers, loudspeaker, transistors, under the control of the contro

CONCORD ELECTRONICS LTD. (E.E.11) 8, Westbourne Grove, London, W.2. Callers welcome 9 a.m.—5.30 p.m.

SAN

ENTERTAINMENT

STANDARD & CUSTOM-BUILT AUDIO & ELECTRONIC EQUIPMENT NEW & SECONDHAND MUSICAL INSTRUMENTS. MAIN DISTRIBUTORS FOR A.K.G. HIGH QUALITY MICROPHONES.

SA25-SA35-SA100

LOW-PRICED AUDIO MODULES FOR DOMESTIC & COMMERCIAL USE



OTHER SAXON PRODUCTS. . .

120 WATT HEAVY DUTY MODULE £13-90 + 20p carr. or with supply £18.95 + 40p carr.

Featuring a rugged class A driver stage, this module will run from all our mixers, etc., and most other makes of mixer. It delivers 200 watts into an eight ohm load and employs 4 T03 can (115 watt) output transistors.

Fower output
Freq. response
Input sensitivity
Construction
Size

120 watts Into 8 ohm
30-30,000 HZ ± 2dB
100 mV Into 10K
Fibreglass
Fibreglass Construction Fibreglass board
Size 8" x 4" x 4" (5" with supply)
Low distortion parallel push-pull output stage.



THESE THREE MODULES HAVE ENJOYED UNPARAL-LELED SUCCESS DURING THE FIRST FEW MONTHS OF THEIR BEING MADE AVAILABLE TO THE GENERAL PUBLIC. WE ARE PLEASED TO ANNOUNCE THAT WE CAN NOW OFFER FAST DISPATCH ON MOST OF OUR ADVERTISED ITEMS, INCLUDING THESE THREE MODULES.

SA25 £2.95

SA35 £4.45

SA100 £10.90

ALL THREE MODULES HAVE OPEN & SHORT CIRCUI' PROTECTION, AND THE SAIDD IS PROOF AGAINS' OVER-DISSIPATION & FAULTY INDUCTIVE LOADS ONLY ADVANCED DESIGN TECHNIQUES MAKE THES EXTRA-ORDINARILY LOW PRICES POSSIBLE.

BRIEF SPEC. FOR ALL THREE MODULES

Freq. response 15-40,000 Hz ± 1dB 0.2% at t kHz Distortion

Loads 4 to 16 ohms Quiescent current 15 mA

Noise Retter than - 75 dB

25-45 volts SA25/35 40-70 volts SA100 Supply voltage

4% x 4" x 1" (SA100) 4" x 3" x 1" (SA25/SA35)

Circuits, connecting instruction and application data are supplied free with all modules.

POWER SUPPLIES FOR THE SA25/35 & SA100 AUDIO MODULES

Stab PS45 Stabilized module for 2 SA25's or two SA35's
£3-50 carr, free Transformer for above, heavy duty £2.85 carr. 20p Transformer for unstabilized supply complete with rectifier diodes mounted £3-50 carr. 20p MT30

Unstabilized supply for one or two SA100 £6.75 carr. 40p PU70

Stabilized supply module for one or two SA100's PS70 £4-90 carr. free

ALL MODULES ARE BUILT ON GLASS FIBRE P.C. BOARD

SINGLE CHANNEL SOUND/LIGHT CONVERTER

This compact and reliable unit operates from amplifiers with outputs from 5-100 watts. Does not impose a heavy load on the amplifier, or, if connected in the wrong polarity, cause any damage, as with some units.

Operation is simplicity itself and the unit is fully fused. The unit is supplied to function from bass notes but may easily be converted to respond only to treble or mis-range notes by the addition of components costing less than 5p.



carr. £8.90 free

THREE CHANNEL SOUND TO LIGHT UNIT

Handling the total of 3000 watt (3kw) this unit is unique for its price in that not only bass, middle and treble but also master controls are provided. Two amplifier sockets eliminate the need for split leads, etc. Supplied in tough white steel case with a blue stelvetite hooded cover. Fully guaranteed.

SAXON STEREO CONTROL UNIT



£15·80 carr.

MONO VERSION
65-50 cerr. 20p

(Ae illustrated left S.A.E. details 9 voit operation) Outputs up to 1 volt RMS

Two decks, and full headphone monitoring. The unit is mains operated and measures 174" x 3" x 4" deep and is finished with a smart white on black facts. The controls are: Left/Right deck fader, volume, bass, treble, Headphone Selector and volume, Microphone volume, bass, treble, mains on/off.
THIS IS A MUST FOR THE HOME BUILT HIGH QUALITY DISCOTHEQUE AND IS COMPARABLE TO UNITS AT OVER TWICE THE PRICE.

COMPLETE AMPLIFIERS

The CSE 100, £34.90 carr, free

This versatile unit is now available in a black synide Into versatile unit is now available in a dick. Vinder case and so represents even better value than version and so represents even better value that of version and the version of version and version with a MS and continuous sine wave outputs of 70 water. Two individually controlled inputs with with with version and version version



The SAXON 100 £48 50 carr. free



With an RMS output of 120 watts speech and music, 100 watts continuous power, four individually controlled FET input stages and wide range bass and treble controls, this amplifier has established tiself as a unit offering quality and reliability at low

LOUDSPEAKERS British made bargains! LOUDSPEARERS BRITISH made bargains! 1
22 25 wat 8/15 ohm &4-195 carr. 30p. 15* 50w.8/15 ohm £14*50 carr. 50p. 12* 40 watt 15,000 gauss magnet system 8/15 ohm £11*50 carr. 40p. A.K.G. mitrophones suitable for disco. group or general P.A. use. D11DHL rrp £11*00 our price £9*45 post free D190C High Z rrp £21*50 our price £17*45 post free D1000C 24 ct gold plate rrp £37*00 our price £32*00 post free

CROPWELL HOUSE

SEND SAE FOR OUR AKG PRICE LIST, DISCOUNTS ON ALL MICS.

CALLERS & MAIL ORDER:

Transformer for PS70

327-331 Whitehorse Rd., West Craydon, Surrey. CRO 2HS 01-684 6385

MT70

CALLERS ONLY:

£4-90 carr. 40p

6a Deice Rd., Rochester, Kent. Medway 404199

BUSINESS HOURS:

9.30 a.m. to 5.30 p.m.

TERMS OF BUSINESS:

C:W.O. or C.O.D. (35p extra) All cash in regd. envelopes pleasel Telephone orders to our CROYDON BRANCH. TRADE & EXPORT enquiries invited.

CRESCENT RADIO LTD

11 & 40 MAYES ROAD. LONDON N22 6TL 888 3206

MAIL ORDER DEPT. No. 11 MAYES RD. LONDON N22

6TL

COMPONENTS AND HI FI FOR THE HOME CONSTRUCTOR

OUR SHOPS ARE OPEN ALL DAY FROM 9 A.M. TO 6 P.M. 630 P.M. ON FRIDAY (WE CLOSE ALL DAY THURSDAY) 13 SOUTH MALL, EDMONTON, N.9 803 1685

> 12 volt car supply positive or neg. earth. This converter supplies 6, 71 or 9 volts and is

74 or 9 voits and is transistor regulated. Ap-prox. size 2½ × 3½ × 2°
 Very easy to fit and a real money saving device for £2-50 + 10p. P. & P.

TRI-VOLT CAR

from the



S. C. BROWN
"DIPLOMAT"
MONO/STEREO.
HEADSET
Finest quality British made Lightweight Headphones.
Incorporate agreement of the state of Theorporate ceramic piezo electric transducers.

Specification:—

Frequency-20-17,500 CPB.

A Bargain at £2.50p each set Please include 10p per set P.P.



"CRESCENT"
DIGITAL
CLOCK KIT
Hour Rizie Digital Clock

The first time brights took

Kit We Supply:

★ A complete set of components

★ A complete set of easy to
follow instructions

★ Printed circuits made to
make construction as simple

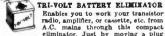
as possible

A cabinet and front panel to

give a professional finish.

All for the price of the components. £22.50, +50p. P. & P.

Please send S.A.E. for more information.




CONVERTER
Enables you to work
your Transistor Radio,
Amplifier or Cassette etc.


Enables you to work your transistor

Enables you to work your transistor radio, amplifier, or cassette, etc. from A.C. mains through this compact eliminator. Just by moving a plug you can select the voltage you require — 6v, 7½ vor 9 volts. This means all your transistor power pack applications can be handled by this one unit. Approx. size: 2½ x 2½ x 3½. OUR PRICE—22.75p + 10p. P. & P. Bame model suitably wired for the Philips Cassette — \$2.00 + 10p. P. & P.

ALUMINIUM CHASSIS
Made from 18 gauge aluminium 4 alded chassis with corner brackets. All are 2½° Made from depth.

12×3-53p 12×5-61p 12×8-83p 14×3-60p 6×3-41p 6×4-45p 8×6-53p 14× 9-94p 16×10-1-08p 10 × 7 - 63 Please send 10p per chassis P. & P.







producing your own printed circuits. \$1.40p plus 10p. P. & P.

PRINTED CIRCUIT BOARD



range of British made Relays. Size—1½" × 1" × ½" All two changeovers with 250V. 1.5A contacts and suitable for fitting on ·1m Verohoard.

WAFER SWITCHES
1 pole 12 way
2 pole 2 way
2 pole 3 way
2 pole 4 way
3 pole 4 way
3 pole 4 way
3 pole 4 way
5 pole 5 way
18p cach. Please Inc.
6p P. & P. Up to 3
switches.

POTENTIOMETERS
All types 1' and less diameter.
SINGLES DUAL

SINGLES DUAL

5K Log or 5K

10K Lin Less 10K

25K Switch 25K Less

50K Switch 25K Switch

10K 12 pea, 100K

250K Double 250K 40p.

500K Pole 500K each

1M

24 pea,

The 10 3 Poth. Please add

Up to 3 Pots. Please add 5p. P. & P.

MINIATURE

RELAYS

range of

Brand new

EE(0)

Verofic.

Type Volts

27/A 12v 17:


21/A 12v 28:

12/A 6v 33

80p each.

include 5: Volts Current Ohms. 12v 17M/A 700 Ω 12v 28M/A 430 Ω 17M/A 700 Ω 28M/A 430 Ω 33M/A 185 Ω

Please include 5p P & P up to 3 Relava.



Impedance — Predominantly ca-pacitive, at .001MPD per earpiece can be regarded as 150K at 1kcs. Weight—3-5oz. (98 grams).

BRIDGE RECTIFIER Plastic encapsulated.
Texas Type No 1B40K05 50v at 4 amp
Our Price 55p
+ 5p P. & P.



MINIATURE RELAY 6 volt 70 ohm

Single Pole Changeover, Approx. size = 1\frac{1}{2}" \times 1" \times \frac{1}{2}".

plus 5p P. & P

S.G. BROWN HEADPHONES Used! But in good working condition. These Type "F" phones are 4,000 Ω imp. and a bargain at



50p Plus 10p. P. & P. per pair

LOW VOLTAGE AMPLIFIER Few only at

5 translator amplifier complete volume control, is suitable 9V d.c. and for 9V d.c. and a.c. supplies. Will give about 1W at 8 ohm

With high IMP input this amplifler will work as a record player, baby alarm, etc., ampli-fler.



plus 13p P. & P.

LOUDSPEAKER BARGAINS

E.M.I. 450 set 3, 8, 15 of 23-50 plus 38p, P. & P. E.M.I. 350 set 8 ohm. 27-00 plus 38p, P. & P.

MINI LOUDSPEAKERS
2½ (57mm) 80hm — 50p each
Please include 5p. P. & P. up to 3
Mini-Loudspeakers

EA1000 3 WATT AUDIO AMPLIFIER MODULE

do

An Audio Amplifier designed around the TAA621 Linear I.C.:— Supply Voltage Speaker Imp. Frequency 9-24V 8-16 ohm Speaker Imp. 8-16 ohm
Prequency 50hZ-25kHz
Overall Size 2in × 3in × jin
Ideal Amplifier for radios, record players.

BARGAIN S C.R.

TESTED THYRISTOR 400 volt. 3 amp.

stereo units, etc.
Full technical data and diagrams with each £2.63 module. All guaranteed and a bargain at

+ 5p

C. HADLEY

24, WOODHILL, HARLOW, ESSEX Add 5p P. & P. Price list S.A.E. No callers please.

All our stocks are brand new with money back guarantee

TRANS	SIST	ORS		BD116 BD121	79p 50p	OC14 OC45	13p	TIP33A TIP34A	95p £1-80	2N3711 40251	10p
AC107	15p	AL102	59p	BD130	46p	OC71	12p	2N697	18p	40636	55 p
AC126	110	AL103	49p	BD131	59p	OC72	12p	2N1171	24p	40000	oop
AC127	11p	AU103	85p	BF194	15p	OC81	13p	2N1304	25p	f .	
AC128	11p	AU111	95p	BFY50	15p		13p	2N 1305	25p	ŀ	
AC176	25p	BC107	8p	BFY51	12p	OC83	20p	2N2646	47p		
AC141K	20p	BC108	8p	B8Y95 A	15p	OC170	24p	2N2926	10p	DIODE	S
AC142K	20p	BC109	8p	ME0402	18p	OC200	25p	2N3053	20p	1N4001	4p
ADI4	40p	BC154	20p	ME0404	14p	OC201	25p	2N3055	49p	1N4002	4 p
A D150	44p	BC168	10p	ME4401	10p	OC25	25p	2N3702	12p	1N4003	. 5p
AD161 AD162 ^M	DAK.	BC169	11p	ME4102	12p	OC28	30p	2N3703	12p	1N4004	7p
AD162 m	L nob	BC182L	8p	ME6002	14p	OC29	36p	2N3704	12p	OA90	бр
AF114	15p	BC183L	8p	ME6101	14p	OC35	25p	2N3705	12p	OA91	6p
AF115	15p	BC184L	8p	ME6102	15p	OC36	36p	2N3706	10p	OA200	10p
AF116	15p	BC212L	8p	MP8111	32p	T1P29A	48p	2N3707	10p	OA202	8p
AF117	15p	BC214L	8p	MP8511	34p	T1P30A	55p	2N3708	9p	1844	10p
	_			MP8513	45p	TIP31A	58p	2N3709	10p	1N4149	4p
CAPAC	ITOI	RS		0041	13p	T1P32A	69p	2N3710	10p	WO2	32p

MULLARD POLYESTER CAPACITORS C280 SERIES 250V P.C. mounting: 0 01µF, 0 015µF, 0 022µF, 3p, 0 03µF, 0 047µF, 0 068µF, 34p, 0 1µF, 4p, 0 15µF, 0 22µF, 5p, 0 33µF, 6 10 47µF, 8p, 0 65µF, 11p, 1 04µF, 13p, 1 05µF, 12p, 24µF, 24p, 24pF, 24p, 24pF, 24p, 24pF, 24p, 24pF, 24pF,

MULLARD POLYESTER CAPACITORS C296 SERIES 400V: $0.001\mu\text{F}, 0.0015\mu\text{F}, 0.0022\mu\text{F}, 0.0033\mu\text{F}, 0.0047\mu\text{F}, 21p, 0.0069<math>\mu\text{F}, 0.01\mu\text{F}, 0.015\mu\text{F}, 0.022\mu\text{F}, 0.033\mu\text{F}, 3p, 0.047\mu\text{F}, 0.068<math>\mu\text{F}, 0.1\mu\text{F}, 4p, 0.15\mu\text{F}, 6p, 0.22\mu\text{F}, 74p, 0.35\mu\text{F}, 11p, 0.474\mu\text{F}, 13p, 0.474\mu\text{F$ 13p. 4 7 μ F, 13p. 60V: 0-015 μ F, 0-022 μ F, 0-033 μ F, 0-047 μ F, 0-068 μ F, 3p. 0-1 μ F, 3 \downarrow p. 0-15 μ F, 4 \downarrow p. -22 μ F, 5p. 0-33 μ F, 6p. 0-47 μ F, 7 \downarrow p. 0-68 μ F, 11p. 1-0 μ F, 13p.

ELECTROLYTIC CAPACITORS—MULLARD C426 SERIES 6p each (LF/V) 10/2-5, 20/2-5, 160/2-5, 320/2-5, 500/2-5, 8/4, 32/4, 64/4, 125/4, 250/4, 400/4, 64/6-4, 25/6-4, 50/6-4, 100/6-4, 20/6-4, 320/6-4, 4/10, 16/10, 32/10, 64/10, 125/10, 200/10, 2-5/16, 10/16, 20/16, 40/16, 80/16, 125/16, 10/16, 26/25, 12-5/25, 25/25, 50/25, 80/25, 1/40, 4/40, 8/40, 16/40, 32/40, 50/40, 0-64/64, 2-5/64, 5/64, 10/64, 20/64, 32/64.

MULLARD C437 SERIES 100/40, 180/25, 250/16, 400/10, 640/6-4, 800/4, 1000/2-5, 9p. 100/64, 160/40, 250/25, 400/16, 640/10, 1250/4, 1000/6-4, 1600/2-5, 12p. 160/64, 250/40, 400/2-5, 640/16, 2000/4, 1000/10, 1600/6-4, 2500/2-5, 15p. 250/64, 400/40, 640/25, 3200/4, 1000/16, 1600/10, 2500/6-4, 4000/2·5, 18p.

Miniature Pixed Ceranic Plate, 3p each. Preferred values from 1-8pt to 10,000pf.

MINITRON DIGITAL INDICATOR Reads 0-9 and decimals (Data Sheet on request) **TYPE 3015F**

ONLY £1.50

for one month only

16 DIL Socket Driven by 7447	30p 95p
SUPER LOW	
PRICED LINEA	R I.C'S
201 A To90	400

PRICI	ED LINEAR I	.C'S
301 A	To99	49p
301 A	DIL	45p
709C	To99	28p
709C	DIL	30p
723C	To99	87p
723C	DIL	90p
741C	To99	35p
741C	DIL	34p
741C	Sp in DiL	34p
747C	DIL	40p
748C	To99	38p

VOLUME CONTROLS Potentiometers Carbon track $500\,\Omega$ to $2.2M\,\Omega$ Log or Linear Single 12p, Dual gang (stereo) 40p, Single type only with D.P. Switch 12p

extra SLIDE SWITCH 10p each 12p each SP Three Position

VEROBOARD		
	0.15	0.1
	Matrix	Matrix
24 × 33in	17p	23p
24 × 5in	25p	25p
31 × 31in	25p	25p
3 × 5 in	30p	299
5 × 17in (Plain)	83p	_
Vero Pins (Bag of	36) 20p.	
Vero Cutter 45p.		
Pin Insertion Tools	(-1 and -15	matrix)
at 55p.		

ZENER DIODES 400mW 5% 3.3V to 30V, 15p.

LOW COST DUAL INLINE
I.C. SOCKETS
14 pin type at 15p each.
16 pin type at 16p each.

TRANSISTOR EQUIVALENTS

OK 40p
Mix Pack of 20 1N4000 Beries Diodes 50p
AD161, AD162 M/P 1-9 52p 10 plus 48p
BC107-BC108 BC109 8p 10-99 7p 100 plus 6p

1-9 10 100 plus Pack of 10 50p 2N2926G unbranded but Pack of 10 Plastic BC109 Unmarked but fully

Unmarked but fully

TBA800 30p 5 watt AF power 25p Amp. £1.40 each

1-9 10 plus

Project 605 the new simple way to assemble Sinclair high fidelity modules Sinclair Project 605 Amplifier Sinclair Project 605 Amplifier Solution and the stere module and the solution and the



For several years now you have been able to assemble your own high fidelity system to world beating standards using Sinclair modules. We have progressively improved these technically but hitherto the method of assembly at your end has remained the same – there has been no alternative to a soldering iron. Now for those who prefer not to solder, there is an alternative – Project 605.

In one neat package you can now obtain the four basic Project 60 modules plus a fifth completely new one — Masterlink — which contains all the input sockets and output components you previously bought separately. Also in the Project 605 pack are all the inter-connecting leads, cut to length and fitted at each end with plugs which clip straight onto the modules, eliminating soldering completely. The pack contains everything you need to build a complete 3C watt stereo amplifier together with a clear well illustrated Instruction Book. All you have to do is to arrange your modules in the plinth or case of your choice and then clip them together — the work of a few minutes.


Your hi-fi system will, as we said, match the finest in the world and you can add to it at any time to increase power or extend the facilities. For example a superb stereo FM Tuner unit is obtainable for only £25.

Guarantee

If within 3 months of purchasing Project 805 directly from us, you are dissatisfied with it, we will refund your money at once. Each module is guaranteed to work perfectly and should any delect arise in normal use we will service it at once and without any cost to you whatsoever provided that it is returned to us within 2 years of the purchase date. There will be a small charge for service thereafter. No charge for postage by surface mail, Air-mail charged for service thereafter.



Sinclair Radionics Ltd., London Road., St. Ives, Huntingdonshire PE17 4HJ. Telephone: St. Ives (04806) 4311



Specifications

Output – 30 watts music power (10 watts per channel R.M.S. into 3 Ω).

Inputs – Mag. P.U. – 3mV correct to R.I.A.A. curve 20–25,000 Hz \pm 1dB. Ceramic pick-up – 50mV. Radio – 50 to 150mV. Aux. adjustable between 3mV. and 3V.

Signal to noise ratio - Better than 70dB.

Distortion - better than 0.2% under all condition

Distortion – better than 0.2% under all conditions. Controls – Press buttons for on-off, P.U., radio and aux. Treble +15 to —15 dB at 10 kHz. Bass +15 to —15 dB at 100 Hz. Volume. Stereo Balance.

Channel matching within 1dB.

Front panel – brushed aluminium with black knobs

Project 605 comprises Stereo 60 pre-amp/control unit, two Z-30 power amplifiers. PZ-5 power supply unit, the unique new Masterlink, leads and instructions manual complete in one pack. Post free

£29.95

Name	
Address	

Global's GOLDEN Guarantee

WE GUARANTEE THAT WITHIN 7 CAYS OF PURCHASE
ANY TERM OF GOODS IS FOUND TO BE CERUINETY
DEFECTIVE WE WILL REPLACE THE SAID GOODS
WITHOUT OUSTION, AFTER 7 DAYS GOODS ARE
COVERED BY WARUIFACTURERS 12 MONTHS
GUARANTEE

SPECIAL OFFER £17-45

Garrard 5P25 Mk. III Goldring G800
Teak plinth and tinted cover. All leads supplied. leads supplied.
Please add £1-25 for P. & P.

TURNTABLE

Please add 75p for P. & P	
Garrard SP25 Mk. III	69.95
Garrard AP76	£17 · 45
Garrard 5L65B	£13-95
Garrard 401	£26 · 50
Garrard Zero 100 (Auto)	£38 · 75
Garrard Zero 100 (5ingle)	436 - 55
Garrard 3000	410.00
Garrard 2025TC with Son	
tone 9TAHC	€8 - 75
BSR MP60	69.65
Goldring GL72	£21.75
Goldring GL72/P	£28 · 75
Goldring GL75	£26 · 95
Goldring GL75/P	(33.95
Goldring 101 PC	£20.00
Wharfedale Linton & cart.	£27 · 25
Thorens TD125 AB Mk.	
THOTERS IDIZE AD TIK.	€91 - 75
New Product	
Thorens TD 150 Mk. II	426 95
Thoren's TD150A Mk. II	£32-95

AMPLIFIERS

Please add 75p P. & P.		
Amstrad 8000 Mk, 11	£14	95
Amstrad IC2000	627	
Amstrad Integra 4000	421	
Armstrong 521 (teak cased)	€43	85
Alpha Highgate 212	£24	95
Alpha Highgate FA300	£30	
Alpha Highgate FA400	£34	50
Keletron 700 new prod.	£19	50
Leak Delta 30	£45	
Leak Delta 70	£55	
Metrosound 5T20E	£24-	
Metrosound ST60	445	
Pioneer 5A600	157	
Pioneer 5A500A	£34	
Pioneer 5A900	£85	
Pioneer 5A1000	493	
Rogers R/brook (Chassis)	435	
Rogers R/brook (Cased)	638	
Rogers R/bourne (Chassis)	£45	
Rogers R/bourne (Cased)	649	50
Sinclair PRO60 2 x Z30/PZ5	£14	
Sinclair PRO60 2 x Z30/PZ6	£16	70
Sinclair PRO60 2 x		
Z50/PZ8/Trans	621	
Sinclair AFU (Filter Unit)	£4	
Sinclair 605	417	
Sinclair 2000 Mk, II	621	
Sinclair 3000 Mk. II	€28	
Wharfedale Linton	644	
Teleton 5AQ206B	£20	
Teleton SAC307	£22	- 50



TUNERS Please add 75p P. & P. Amstrad Multiplex 3000 Armstrong 523 Armstrong 524 Armstrong 524 Rogers Ravensbrook FET4 (Chassis) Rogers Ravensbrook FET4 (Cased) Rogers Ravensbourne FET4 (Chassis) 431 -00 €35.00 443-00 (Chassis) Rogers Ravensbourne FET4 (Cased) Sinclair PRO60 (Module) SInclair 2000/3000 Tuner Philips R+690 Leak Delta FM (Cased) Leak Delta AM/FM (Cased) Alpha Highate FT 150 £47 · 50 £15 · 75 £31 · 00 £33 · 00 £53 · 75 £64 · 00 £34 · 95

TUNED A MOUTELEDS

TOREK APIFEIT	FILE
Please add 75p for P. & P.	
Alpha Highgate 150	£44 · 25
Armstrong 525 (Teak cased)	£67·50
Armstrong 526 AM/FM	
(Teak cased)	£77 · 25
Leak Delta 75	£124-00
Philips RH781	£50 · 00
Philips RH702	£82 ⋅ 50
Teleton 2100	£29 · 45
Goodmans One Ten	£99·50
Rogers R/brook (Teak)	£78 · 50
Rogers R/brook (Chassis)	£72:75
Alpha FR 3000 New prod.	£66 · 00

SPEAKERS

er pair
£14.70
£28 · 75
£35.75
£47 · 45
€59 . 75
£38-50
£52 · 75
£87 · 00
435-95
448 - 00
446 - 95
477 - 45



Plus 35p p. & p. Finished in teak veneer with tinted Finished in teak veneer with threed dust cover fully assembled. For Garrard 5P25, 2025TC, 3000, 4000, 2500, 3500, 5100, 1025, 5165B. Also for BSR McDonald MP60 and others. For AP76; AP75; SL72B; 5L75; SL95B; 4-20 plus 55P, 8, P. Also finished in walnut to match lapanese equipment—at no extra. CARTRIDGES

CARTRIDGES
Please add 10p for P. & P.
Goldring G850
Goldring G800
Goldring G800
Goldring G800 Super E
Shure M3D
Shure M47
Shure M47
Shure M55E
Shure M47
Sound G800
Super E
Sound G800
Super E
Sound G800
Super E
Sound G800
Super E
Sound G800
Super B400
Super M47
Shure M55E
Super M47
Sound G800
Super B400
Supe £3 · 25 £5 · 75 £7 · 45 £14 · 35 43 · 85 44 · 95 45 · 60 410 · 00 41 · 75

Dept(EE12) 174 Pentonville Road, London, N1. Telephone 01-278 1769 Or: 4 High View Parade, Redbridge Lane East, Woodford Avenue,

liford, Essex. Tel: 01-550 1086.

433 · 75

Open Monday to Saturday 9.30 a.m. to
6 p.m. LATE NIGHT FRIDAY 7 p.m.
MAIL ORDERS. Order with confidence. Send Postal Order. Cheque.
Mail. CALLERS: Please note that Cheques can only be accepted together with cheque cards (not Barclay Card).

2 minutes from KING'S CROSS, EUSTON & ST PANCRAS on main road leading to the East and West Country



for fast, easy reliable soldering

Ersin Multicore Solder contains 5 cores of non-corrosive flux, instantly cleaning heavily oxidised surfaces. No extra flux

IDEAL FOR HOME CONSTRUCTORS



Size 1 cartons all at 25p each in 40/60, 60/40. or Savbit alloys in 7 gauges

EASY-TO-USE DISPENSERS

Size 5 (Savbit) 18swg, 18p (illustrated) Size 19A (60/40 alloy) 18swg. 18p Size 15

(60/40 alloy) 22swg. 22p





Model 3A. Strips insulation from cable or flex without nicking wire 4 different settings, 4&6BAspanner ends, ground cutting edges Price 32p. Also available, Price 58p.

From Electrical and Hardware Shops, If unobtainable, write to Multicore Solders Ltd., Hemel Hempstead, Herts.

Newest, neatest system ever de-vised for storing small parts and components: re-sistors, capacitors, diodes, transis-tors, etc. Rigid plastic units, in-terlock together in vertical and

-R-L-O-C-K-I-N-G PLASTIC STORAGE TIDY!

teriock together in vertical and horizontal combinations. Transparent plastic PRICES

(Dept. EEII) 124 CRICKLEWOOD
BROADWAY, LONDON N.W.2

The most accurate pocket size

in the world

The 66 inch OTIS KING scales give you extra accuracy. Write today for free booklet, or send £4.65 for this invaluable spiral slide rule on approval with money back guarantee if not satisfied.

CARBIC LTD. (Dept. EE4) 54 Dundonald Road, London, SW19 3PH.



Your complete Semi-Conductor

INTEGRATED CIRCUITS

Why buy alternatives when you can buy the genuine article from us at competitive prices from stock. BRANDED FROM TEXAS LT.T FAIR-CHILD







27/1/2	1111	4111
Type 1/11 12/24 25/99	Type 1/11 12/24 25/99	Type 1/11 12/24 25/99
8N7400 0 20 0 18 0 16	BN7450 0-20 0-18 0-16	BN74145 1.50 1.40 1.80
8N7401 0-20 0-18 0-16	6N7451 0 20 0 18 0 16	BN74150 8-85 2-95 2-15
6N7402 0.20 0.18 0.16	BN7453 0.20 0.18 0.16	BN74151 1-10 0-95 0-90
8N7403 0 20 3 18 0 16	BN7454 0-20 0-18 0-16	8N74153 1.85 1.27 1.20
8N7404 0-20 0-18 0-16	6N7460 0 20 0 18 0 16	8N74154 2.00 1.75 1.55
8N7405 0-20 3-18 0-16	6N7470 0-80 0-27 0-25	BN74155 1-55 1-47 1-35
BN7406 0:30 0:27 0:25	6N7472 0-80 0-27 0-25	8N74156 1-55 1-47 1-85
BN7407 0-30 0-27 0-25	BN7473 0-40 0-87 0-85	BN74157 1-80 1-70 1-50
BN7408 0-20 0-19 0-18	BN7474 0-40 0-87 0-85	8N74160 2-60 2-40 2-25
BN7409 0-45 0-42 0-85	BN7475 0-55 0-52 0-50	BN74161 2-60 2-40 2-25
8N7410 0-20 0-18 0-16	8N7476 0-45 0-42 0-39	BN74162 3 40 8 25 2 70
8N7411 0.23 0.22 0.20	8N7480 0-80 0-75 0-67	BN74163 3-40 3-25 2-70
BN7412 0-42 0-40 0-85	8N7481 1-25 1-15 1-10	6N74164 2.75 2.80 2.10
8N7413 0-80 0-27 0-25	BN7482 0-87 0-80 0-70	8N74165 4-00 8-50 8-00
BN7416 0-80 0-27 0-25	8N7483 1.00 0.90 0.85	BN74166 4-00 8-50 8-00
BN7417 0-80 0-27 0-25	8N7484 0-90 0-85 0-80	8N74167 6-25 5-60 5-10
8N7420 0-20 0-18 0-16	BN7486 0-45 0-41 0-88	BN74170 4-10 3-55 8-05
8N7422 0-48 0-44 0-40	BN7490 0.75 0.70 0.65	BN74174 2:00 1:75 1:80
BN7423 0-48 0-44 0-40	6N7491AN1-00 0-95 0-90	BN74175 1-85 1-27 1-15
8N7425 0.48 0.40 0.35	BN7492 0.75 0.70 0.65	BN74176 1-60 1-85 1-20
BN7427 0-42 0-89 0-85	BN7493 0.75 0.70 0.65	BN74177 1.60 1.85 1.20
BN7428 0.50 0.45 0.48	BN7494 0-80 0-75 0-70	BN74180 1.55 1.80 1.20
8N7430 0 20 0 18 0 16	BN7495 0-80 0-75 0-70	BN74181 7.00 6.00 5.50
BN7432 0-42 0-39 0-85	BN7496 1.00 0.97 0.95	SN74182 2:00 1:80 1:60
BN7433 0.70 0.61 0.44	BN7497 6-25 5-50 5-00	6N74184 2-40 2-00 1-80
8N7437 0.65 0.60 0.50	BN74100 2-50 2-80 2-00	BN74185A 2-40 2-00 1-80
8N7438 0.65 0.60 0.50	6N74104 1 45 1 35 1 20	8N74190 1.95 1.85 1.75
BN7440 0 20 0 18 0 16	BN74105 1-45 1-85 1-20	8N74191 1-95 1-85 1-75
BN7441AN 0 - 76 0 - 72 0 - 70	BN74107 0-50 0-45 0-40	BN74192 2:00 1:90 1:80 BN74193 2:00 1:90 1:80
BN7442 0.75 0.72 0.70	BN74110 0.80 0.70 0.80 BN74118 1.00 0.95 0.90	8N74193 2:00 1:90 1:80 8N74194 2:50 2:25 1:90
BN7443 1.00 0.95 0.90	8N74118 1-00 0-95 0-90 8N74119 1-90 1-78 1-65	8N74195 1.85 1.70 1.60
BN7445 2:00 1:75 1:60	6N74121 0.60 0.55 0.50	BN74196 1.50 1.40 1.30
BN7446 2:00 1:75 1:60	6N74121 0 80 0 85 0 80 6N74122 1 85 1 25 1 10	8N74197 1.50 1.40 1.80
BN7447 1.75 1.60 1.45	8N74123 2 70 2 55 2 47	8N74198 4-60 3-70 3-85
8N7448 1-75 1-60 1-45	8N74141 1.00 0.95 0.90	8N74199 4-60 8-70 3-85
	AND CALCULATED ON T	IE TOTAL NUMBER

PRICES OF 7400 SERIES ARE CALCULATED ON THE TOTAL NUMBER ORDERED REGARDLESS OF MIX
LARGER QUANTITY PRICES PHONE (01) 402 4891
TEXAS HANDBOOK NO. 2. I.C. 700 PAGES DATA 60p. POST 20p.
HIGH POWER SN 74 HOO) Now in stock—send LOW POWER SM 74 LOO) for list No. 36

A SELECTION OF SEMI-CONDUCTORS FROM STOCK

AAY30	10p	BC147 12p	BU105 2-25	OC44 15p	T1843 85p	2N3055 55p
AAY42	15p	BC169C 12p	BY100 15p	OC45 15p	V405A 25p	2N3440 75p
AAZ13	10p	BC182 10p	BY126 15p	OC57 50p	ZTX 108 12p	2N3442 1-25
AC107	85p	BC214 15p	BY127 15p	OC71 15p	ZTX300 12p	2N3525 75p
AC126	25p	BCY32 75p	BYZ13 35p	OC72 25p	ZTX 301 150	2N3614 59p
AC127	25p	BCY34 35p	C106D 65p	OC77 45p	ZTX 302 180	2N3615 75p
AC128	25p	BCY39 1.00	GET111 65p	OC81 25p	ZTX341 209	2N3702 10p
AC176	25 p	BCY42 30p	GET115 55p	OC83 25p	ZTX500 15p	2N3704 10p
AC187	25 p	BCY43 25p	GET880 45p	OC140 55p	ZTX 503 170	2N3705 10p
AC188	25p	BCY55 2-50	LM309K	OC170 25p	20301 309	2N3714 1-80
ACY17	80p	BCY70 15p	(T03) 1·87	OC171 30p	2N404 20p	2N3771 1.75
ACY20	20p	BCY71 20p	MAT121 25p	OC200 45p	2N527 35p	2N3773 2-00
ACY21	20p	BCY72 15p	MJE340 50p	OC201 75p	2N696 15p	2N3790 2:25
ACY39	55p	BCY87 2-99	MJE370 70p	OC202 80p	2N697 15p 2N706 10p	2N3819 35p 2N3820 50p
AD140	50p	BCZ11 50p	MJE520 75p	OC203 50p OCP71 1:25	2N706 10p 2N930 20m	2N3820 50p 2N3866 85p
AD149	50p	BD124 80p	MJE2955		2N987 45p	
AD161	35p	BD131 75p	MJE3055	ORP12 50p ORP60 40p	2N1131 25p	2N3903 15p 2N3906 12p
AD162	35p	BD132 80p		P346A 20p	2N1131 25p	2N4061 12p
AFII7 AFII8	20p 50p	BF115 25p BF167 25p	75p MPF105 40p	RAB310AF	2N1302 18p	2N4062 12p
AF124	25p	BF173 25p	NKT214 20n	45p	2N1304 22p	2N4126 15p
AF139	30p	BF179 30p	NKT216 40p	RASSOSAF	2N1305 22g	2N4871 35p
AF186	40p	BF180 30p	NKT217 40p	55p	2N1307 25p	2N5457 30p
AF239	40p	BF194 15p	NKT403 70n	TAA263 75p	2N1308 25p	2N5777 55p
A8 Y 27	30p	BF195 15p	NKT404 50n	TIL209 39p	2N1613 20p	28001 1.00
A8Y28	25p	BF861 25p	OA5 50p	TIP29A 50p	2N1671 1-00	28012 10-00
BA102	30p	BF898 25p	OA10 35p	T1P30A 60p	2N2147 75p	28018 6-25
BA115	70	BFX 13 25p	OA81 10p	T1P31A 60p	2N2160 59p	28026 8-90
BA145	15p	BFX34 75p	OA91 7p	T1P32A 70p	2N2217 25m	28301 50p
BAX13	50	BFX37 30p	OA200 7p	TIP33A	2N2221 20p	28303 65p
BAX16	7p	BFX 88 20p	OA202 10p	1.00	2N2222A	28324 95p
BC107	10p	BFY50 20p	OC16 75p	TIP34A	25p	40250 50p
BC108	10p	BFY51 20p	OC20 95p	1.50	2N2369A	40360 40p
BC109	10p	BFY52 20p	OC23 85p	T1P35A	15p	40361 40p
BC109C	12p	BFY64 50p	OC25 40p	2.50	2N2906 20p	40362 50p
		BFY90 59p	OC28 65p	TIP36A	2N2926 (all	40408 50p
BC113	15p	BLY36 8-00	OC35 50p	3.00	cols) 10p	40486 75p
BC117	2011	4044.70	October 1985	TIDALS 740	932053 20p	40636 1.10

SPECIAL OFFERS!

	DUCTORS 2N2926 10p
1000 MC/S 25 + 20p	All Colours
25 + 20p 100 + 17p 500 + 15p	100 + 8p 500 + 6p
500 + 159	1000 + 5p
AFI 17 Mullard 25p 25 + 17p	2N3819 Texas 35p 25 + 30p
100 + 15p	100 + 25p 500 + 20p
500 + 12p	1000 + 15p
OCI70 Mullard 25p	BC107, BC108, BC109 10p each
25 + 20p 100 + 18p	All Makes
500 + 15p 1000 + 13p	25 + 0p 100 + 7p
	500 + 6p
	1000 + 5p
BY127 Mullard 15p	1000 + 5p
25 + 12p 100 + 10p	AD161, AD162 35p
25 + 12p	ADI61, ADI62 35p each 25 + 32p 100 + 28p
25 + 12p 100 + 10p 500 + 9p 1000 + 8p	ADI61, ADI62 35p each 25 + 32p
25 + 12p 100 + 10p 500 + 9p 1000 + 8p OA202	AD161, AD162 35p each 25 + 32p 100 + 28p 500 + 25p 1000 + 22p 2N3053 20p
25 + 12p 100 + 10p 500 + 9p 1000 + 8p OA202	AD161, AD162 35p each 25 + 32p 100 + 28p 500 + 25p 1000 + 22p 2N3053 20p 25 + 18p 100 + 15p
25 + 12p 100 + 10p 500 + 9p 1000 + 8p OA202 10p 25 + 8p 100 + 7p	AD161, AD162 35p each 25 + 32p 100 + 28p 500 + 25p 1000 + 22p 2N3053 20p 25 + 18p
25 + 12p 100 + 10p 500 + 9p 1000 + 8p OA202	AD161, AD162 35p each 100 + 22p 500 + 22p 1000 + 22p 2000 + 22p 2N3053 20p 25 + 18p 100 + 15p 500 + 12p 1000 + 10p 2N3055 55p
25 + 12p 100 + 10p 500 + 9p 1000 + 8p 0A202	AD161, AD162 35p each 25 + 32p 100 + 28p 500 + 23p 1000 + 22p 2N3053 20p 25 + 18p 100 + 15p 1000 + 10p 2N3055 25 + 50p 25 + 50p
25 + 12p 100 + 10p 500 + 9p 1000 + 8p 0A202	AD161, AD162 35p each 25 + 32p 100 + 28p 500 + 23p 1000 + 22p 2N3053 20p 25 + 18p 100 + 15p 1000 + 10p 2N3055 25 + 50p 25 + 50p

ZENER DIODES

DIODES	
400 M/W 5% Miniature BZY 88 Range	
All voltages 3·3 - 33 Volt 10p each.	
25+ 100+ 500+ 1000+	9p 8p 6-5p 5p
Any one type.	
1½ Watt 5% Wire Ends Metal Case All voltages 6:8-100 Volts 20p each	
25 + 100 + 500 + 1000 +	18p 16p 12p 10p

Any one type.

3 Watt Plastic Wire Ends 5% 3EZ Range All voltages 6.8 - 100 Volts 30p each.

_	
SILICO	H
RECTI	
	ENDED
PLAST	
_	
Type	P.I.V.1-11
Lanip	miniature

IN4001	50	6
IN4002	100	7
IN4003	200	- 8
IN4004	400	8
IN4005	600	10
IN4006	800	12
IN4007	1000	1.5
1.5 amp	minia	ture
PL4001	50	8
PL4002	100	9
PL4003	200	10
PL4004		10
PL4005	600	12

LINEAR (O/P AMPS)

	702C	TO5	75p
	709C	TO99	36p
	709C	D.I.L.	35p
	723C	TO99	£3.00
	723C	D.1.L.	35p
	725C		
		TO99	
9p		D.I.L.	
8p	747C		
6-5p	747C	D.I.L.	
50			£1-10
Op	72741P		
	72748P		
	SINCL		
		1C12	£1-50
	TOBHI		
	TH9013		
	20 WA		(P
	24-47 E		
	TH901		
			£1 50
18p			
16p	DATA		
12p	CIRCU		
10p		45	10p
	DDDD	2012000	

TRANSISTORS, IC's, TRIACS, BRIDGES. SCR's, LDR's

FREE WITH PURCHASES



NEW FREE BOOKLET (No. 36) OVER 1500 TYPES-Send for today!

PLESSEY INTEGRATED CIRCUIT 3 Watt Amplifier \$L403 D Complete with 8-page £1.50 each

Volta Price

3 Amp T048

STUD WITH ACCESSORIES

	P.I.V.	1-11	
S AMP R	ANGE		
8C35A	100	75 p	
8C35B	200	79p	
8C35D	400	85 p	
6 AMP R.			
8C40A	100	85p	
BC40B	200	90p	
8C40D	400	£1.00	
8C40E	500	\$1.20	
10 AMP	BANGE (TO48)	
8C45A	100	95p	
8C45B	200	£1:00	
BC45D	400	\$1.25	
8C45E	500	\$1.45	
15 AMP	RANGE	(TO48)	

BC50 A 8C50B 200 BC50D 400 SCSOE 500 DIAC D32 25p TRIACS— Additional Types 40430 (TO66) 85p (Plastic) 40669 40486

15 Amp T048 (TO5) **NEW BRIDGE**

RECTIFIERS SMALL SIZE AND LOW COST

Volts Price

Type

-	4720	. 01611	8 1100	
		P.I.V.	1-11	
н	HALF A			
П	BO5/05		20p	
ш	BO5/10	100	25p	
ш	ONE AMI		H	
ш	TUBULA			
ш	B1/05	50	25p	- 100
ш	B1/10	100	25p	an t
ш	B1/20	200	30p	1111
ш	B1/60	600	85p	HH
ш	ONE VW			
ш	TUBULA			141 4
ш	W 005	50	30p	1 1
п	WOI	100	35p	
П	W02	200	40p	1 1
П	W06	600	45p	1 1
п	TWO AM	P3 H	x & L	1
ш	× n			8.00
ш	B2/05	50	859	1
	B2/100	100	40p	
	B2/200	200	45p	
ш	B2/600	600	50p	1.1
П	B2/1000	1000	60p	1 .1
н	FOUR A			0 0
П	1H × 1L		-00	
ш	B4/100	100	60p	
П	B4/200	200	65p	The state of
ш	B4/400	400	70p	21
ш	B4/600	600	75p	11 11
Ш	B4/800	800	£1-00	11 11
ш	SIX AMP			11 1
ч	H × L		mn-	11 11
	B6/100	100	70p	

SILICON CONTROLLED RECTIFIERS
Type Volta P.I.V.

CRS 1/05 CRS 1/10 CRS 1/20 CRS 1/40 CRS 1/60 30p 400 600 35p 45p CRS 1/80 600 455
THREE AMP (TO48)
CRS 3/10 100 305
CRS 3/10 100 305
CRS 3/20 200 355
CRS 3/40 400 455
FIVE AMP (TO66)
CRS 5/400 400 605
EVEN AMP (TO48)
CRS 7/200 200 655
CRS 7/400 400 700
CRS 7/400 400 700
CRS 7/400 400 700
CRS 7/600 600 955
EXTEEN AMP

SIXTEEN AMP BCR 16/100 100 BCR 16/200 200 BCR 16/400 400 BCR 16/600 600



65p 70p 80p £1:00

M

R DEPT: 303 EDGWARE ROAD, LONDON, W.2. DP: 404-406 EDGWARE ROAD. (01-402 8381 | 2) a week 9 am - 6 pm Monday to Saturday



BC148

INTE

On

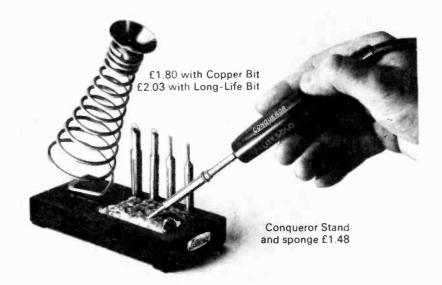
The Litesold CONQUEROR

An outstandingly simple and efficient new soldering tool, featuring a fully enclosed element and slip-on bits which can't seize. Five tip sizes available, $\frac{1}{16}$ in to $\frac{1}{4}$ in, covering most work with one iron only. Lighter and slimmer than comparable irons, and with better performance. A pleasure to use and excellent value. Mains or low voltages. Conqueror spring stand gives complete safety and convenience, and holds spare bits.

Note that we are now supplying a range of small pliers, cutters, soldering aids and other small tools for use in Electronics.

Please ask for leaflet.

Please ask for leaflet 54/1016.



LIGHT SOLDERING DEVELOPMENTS LTD.

28 Sydenham Road . Croydon CR9 2LL

01-688 8589/4559



PREMIER 800 STEREO AMPLIFIER



SYSTEM '800')

BYSTEM '800') A truly high quality stereo amplifier—compare the specification, compare the price. Output: 3 watts per channel. Frequency response: 30:20,000 Hz = 2 db. Distortion: 19, Output Impedance 6 ohms nom. Inputs equalised to R.I.A.A. Magnetic 4mV. Ceranic 100mV. Tuner 100mV. Tape 100mV. Tape out 150mV. Din sockets for inputs and outputs. Controls: Bass, Treble. Volume. Baiance, 8 elector. Mono/Stereo switch. Stereo headphone socket. Attractive silm line design block lexibation and the property of the property of the stereo headphone socket. Attractive silm line design the solution of the property of the pro black leatherette cabinet with aluminium front panel

ONLY £15.00 Carr. 50p.

Mk. 11 Version available with Teak Finish Cabinet. £16-25, Carr. 50p

PREMIER HI-FI STEREO SYSTEMS

SYSTEM "800"

Consists of the Premier 800 Mk II all transistor stereo amplifier (described left) Garrard autofinanual record player unit fitted stereo/mono cartridge with diamond stylus and mounted in teak finish plinth with cover and two cloth front loudspeaker systems. Absolutely complete and supplied ready to plug in and play. The 800 Mk II amplifier has an output of 5 watts per channel with inputs for ceramic and magnetic pick-up, tape and tuner also tape output socket and headphone socket. Controls: Bass, Treble. Volume, Balance, Selector. Headphone socket. Power on off. Teak finish cabinet with atuminium front panel. Size:

235-00

Carr. £1.75

SYSTEM "THREE" SYSTEM "TWO" as above but with slotted front teak

This consists of KLINGER KC903 stereo amplifier giving 6 watts rms per channel with Bass, Treble, Volume and Balance Controls, Inputs for Magnetic and Ceramic pick-up, tuner, tape in and out. Stereo headphone socket. Garrard 8P25 Mk. III in teak finish plinth with cover and fitted Sonotone 9TAHCD diamond stereo cartridge. A pair of HMF 8peaker size 16½" x 10½" x 57 fitted EMI units complete \$257.75 Carr. x 9" fitted EMI units complete \$257.75 L1.75 the matching system.

FREE AND PLUGS WITH ALL SYSTEMS

METER BARGAIN

METER BARGAIN
MODEL GT-800 MULTINETER
A precision made pocket slzed test
meter, ideally suited for testing electronic circuits or electronic appliances.
Supplied complete with test lead and
satteries. RANGES—DC Voltages: 10,
50, 250, 1,000 V (1,000 opv). AC Voltage: 10, 50, 250, 1,000 V (1,000 opv).
DC Current: ImA, 100mA. Resistance:
0:150K ohns. Decibet: —10 to 4-22dh
(at AC 10V range) \$2.47, P. & P. 25p.

HI-FI STEREO HEADPHONES

Designed to the highest possible standard. Fitted

possible standard. Fitted 2½m. speaker units with soft padded ear muffs. Adjustable headband. 8 ohms impedance. Com-plete with 6ft lead and

stereo lack blug. £2.47 P. 4

10000m

PREMIER PARAGON

STEREO HI-FI AMPLIFIER



Gives the best pos records, radio and

supplishing the substitution of the substituti

"Litesoid" Soldering Iron, Lightweight "," pencil bit-ideal for regular beach use and around the home, 25 watts, 240 volt A.C. \$1.50 P. & P. 16p

WELLER "EXPERT" SOLDER

WELLER "EXPERT" SOLDER GUN. Saves time and simplifies soldering in the home and service dept. Two position trigger gives instant dual heat. 100/140 £3.95 P. & P. watt. 240 volt A.C. £3.95 P. & 50p

PREMIER HI-FI OFFERS

Rogers Ravensbrook II Stereo Amplifier teak Rogers Ravensbourne Stereo Amplifier teak

loud peakers Garrard SP25 Mk. III

and magnetic cartridge £45.00

Metrosound ST20E Stereo Amplifier teak

Goldring GL72 less cartridge

Garrard SP25 III with Goldring G800 cartridge

P. & P. 60p extra any of above



GARRARD 8P25 MK
III SINGLE RECORD
PLAYER FITTED
GGLDRING 800 MAGNETIC STEREO CARTRIDGE COMPLETE
IN TEAK PLINTH
WITH COVER. l'utai list price over £34.

£38.50

£49.00

£25.50

£22.00

£15.00

PREMIER PRICE £17.95 P. & P. £1

Garrard AP76 with G800, ready wired to 5 pin Dir in plinth with

£29:50 P. & P. £1

£8.50

Garrard AP76 less cartridge

£18.80 P. & P. 60p.

Garrard 401 Transcription Unit

£27.40 P. & P. 60p

Garrard 2025 T/C with Stereo Ceramic Cartridge

Garrard 2025 T/C with Stereo Ceramic Cartridge ready wired in teak plinth

£12·45 P. & P. £1 with cover CARTRIDGE BARGAINS! Goldring G800H £5.00; G800 £5.50; G800E £9-50; P. & P. 10p

Fitted two 2jin tweeters and rossover network, Impedance s or 15 ohm. Handling capa-ity 10W, Brand new. £3.47 P. & P. 50p

Battery operated 4-channel audo mixer providing four separate inputs. Size $6\times3\times2$ in. suitable for crystal micro-

VERITAS V-149 MIXER

separate inputs. Size 6 × 3 × 2h phone low impedance microphone, with transformer, radio, tape, etc. Max. input 1-5v. Max. output 2-5v. Gain 6 dB. Standard jack plug socket inputs, phonoplugs output. Attractive teak wood grain finish case.

MONO STERR MODE

STEREO £3.47 P. 4 P. 15p

GENUINE EMI—TAPE COMPACT CASSETTES LOW NOISE BRAND NEW IN LIBRARY

CASES
C60 (List 71p) 45p
C90 (List 98p) 65p
C120 (List£1-48) 85p
P. & P. 10p





SPECIALLY MANUFACTURED IN U.S.A. FROM EXTRA STRONG PRE-STRETCHED MATERIAL. THE QUALITY IS UNEQUALLED. TENSILIBED to ensure the most permanent base. Highly resistant to break age, moisture, heat, cold or humidity. High polished spiles free finish. Smooth output throughout the entire audio range. Double wrapped-attractively bored.

E.M.I. 13 × 8in.

HI-FI SPEAKERS

3. 450 POLYESTER 370 DT6 51 1800'
31 400' POLYESTER 570 TT6 51' 1800'
51' 800' PV.C. 420 SP7 7' 1200'
55' 800' ACETATE 500 LP7 7' 1800'
51' 1200' ACETATE 750 TT7 7' 3600'

POLYESTER £1-12 POLYESTER £1-87 P.V.C. 62p ACETATE 75p POLYESTER £1-25 POLYESTER 22-50

TAPE SPOOLS 3° 5p. 5°, 5½°, 7° 9p.
Post and Packing 3° 5p, 5°, 5½°, 8p, 7° 10p (3 reeia



LOW-NOISE COMPACT CASSETTES

Screw fixing—fully guaranteed. In Library cases:

C60-29p 3 for 81p 3 for £1.11 C90-40p 3 for £1-40 C120-52p

P. & P. 10p each (3 and over 15p)

TENHAM COURT ROAD, LONDON, W.1 Tel: 01-636 3451



USED EXTENSIVELY BY INDUSTRY, GOVERNMENT DEPARTMENTS, EDUCATIONAL AUTHORITIES, ETC.

LOW COST QUICK DELIVERY QUER 200 RANGES IN STOCK
 OTHER RANGES TO ORDER

"SEW" NEW





50µА 80-0-50µА

100µA ... #3-80 100-0-100µA #8-70

\$00µA ... 48-50

TYPESW.100 100 x 80 mm.

ı	20V. D.C	48-40
	50V. D.C	43-40
	\$00 V. D.C.	\$3-40
	1 amp. D.C.	\$3.40
	5 amp. D.C.	48-40
	300 V. A.C.	#3-40
	VU Meter	84-15

DESIGNS! BAKELITE PANEL METERS


TYPE S-80 80 mm. square fronts



A SHARE SHOWING	
50V. D C	\$2.85
300 V. D.C.	82-85
1 amp. D.C.	\$2.85
5 amp. D.C.	\$2-85
300V. A.C.	42-85
VU Meter	#3-70

"SEW" CLEAR PLASTIC METERS

Type MR.85P. 41in. × 41in. fronts.



28-40

50µA £3-95
80-0-504A 88-40
100µA \$3 40
100-0-100µA 43-80
900µA #3-30
800µA £8-20
500-0-500µA \$3-10
1mA #8-10
1-0-1mA #8-10
5mA #3-10
10mA \$8:10

20 amp. A.C.*88-1 30 amp. A.C.*88-1	
10 amp. A.C.*83-1	Į
5 amp. A.C.* \$3-1	ĺ
1 amp. A.C.* #8-1	
VU Meter #3-9	
8 Meter 1mA \$3-1	
300V. A.C. 43-10	
15V. A.C #3-10	
150V. D.C. 48-10 300V. D.C. 48-10	
50V. D.C 83-1	
20V. D.C #8-1	
30 amp \$3-2	
15 amp #3-10	
5 amp \$3-10	Ö
1 amp \$8-10	Ó

Type MR.52P. 21	in. square fronts.
Type ME.52P. 23 80μA 43-40 80-0-50μA 42-85 100μA 42-85 100-0-100μA 42-75 800μA 42-80 8mA 42-80	in. square fronts. 19V. D.C \$3.20 20V. D.C \$2.20 50V. D.C \$2.20 300V. D.C \$3.20 15V. A.C \$2.30 300V. A.C \$2.30 8 Meter 1m A \$2.30
10mA	VU Meter 28-50 1 amp. A.C.* 28-20 5 amp. A.C.* 28-20 10 amp. A.C.*28-20 20 amp. A.C.*28-20 30 amp. A.C.*28-20

Type MR.65P. 8	in. × 8∤in. fronts.
50µA \$3.70	10V. D.C 82-40
50-0-50µA #3-00	20 V. D.C \$2.40
100µA #3-00	50V. D.C 82-40
100-U-100µA\$2.90	150V.D.C \$2-40
200µA \$3.90	300 V. D.C. #2-40
\$00µA \$2.65	15V. A.C \$2-55
500-0-500µA \$2 40	50V. A.C \$2-55
1mA \$2.40	150V. A.C. 42-55
5mA £8-40	300V. A.C. #2-55
10mA \$8-40	500V. A.C. 22-55
50mA \$2.40	8 Meter 1mA \$2.60
100mA \$2-40	VU Meter #3-70
500mA \$2-40	50mA A.C. *22-40
1 amp \$2-40	100mA A.C.*82-40
5 amp \$2 40	200mA A.C.*\$2-40
10 amp \$2-40	500mA A.C.*#8-40
15 amp \$2-40	1 amp. A.C.* \$8-40
20 amp #2-40	5 amp. A.C.* \$2-40
20 amp £2-55	10 amp. A.C.*88-40
50 amp \$2.75	20 amp. A.C.*\$\$-40
6V DC 69.40	10 amp A C 449.40

*MOVING IRON ALL OTHERS MOVING COIL Please add postage

SEW EDUCATIONAL **METERS**



Type ED.107. Sise overall 100mm × 90mm × 108mm A new range of high quality moving coil instruments ideal instruments ideal for school experi-ments and other bench applications.

3° mirror scale. The easily accessible to meter movement is demonstrate internal working. Available in the following ranges:

m and tonound imp	
50µA 45-50	20V d.e \$4-8
100µA \$5·10	50 V d.c \$4-8
1mA \$4.85	300V d.c \$4-6
50-0-50µA #5-10	
1-0-1mA \$4-85	Dual range
1 A d.c £4-85	500mA/5A d.c.\$5-1
5A d.e \$4-85	5V/50V d.c 45-10
10V 4 44-85	•

Type MR.88P. 1 21/82in. square fronts. 200mA ... \$1.75 300mA ... \$1.75 500mA ... \$1.75 750mA ... \$1.75



1mÅ \$2-85 20V. D.C... \$2-85

. v . i	10000W · · · · 81.10
₩ . # #	1 amp \$1.75
- HE	2 amp \$1.75
,	5 amp \$1.75
	10 amp £1.75
	3V. D.C £1.75
80:20 همراة	10V. D.C \$1.75
50-0-80µA #8-10	15V. D.C 41-75
100µA #8-10	20V. D.C 41.75
100-0-100µA £1 96	50V. D.C 41-75
200µA \$1.95	100V. D.C. #1.75
500jiA #1-80	150V. D.C. \$1.75
500-0-500µA £1.75	300V. D.C. \$1.75
1mA \$1.75	500V. D.C. 41.75
1-0-1mA \$1.75	750V. D.C. 41-75
2m4 \$1.75	15V. A.C 41-85
5mA \$1.75	50V. A.C \$1.85
10mA \$1-75	150V. A.C. 41-85
20mA \$1.75	300V. A.C. 41-85
50mA £1-75	500 V. A.C. 41-85
100mA \$1.75	8 Meter 1mA 41-85
150mA \$1.75	VU Meter \$2-30

1000001 01 /0	
Type MR.45P. 2	n. square fronts.
50µA 42-50	5 amp \$1.85
50-0-50µA £2:80	10V. D.C #1-85
100µA #2-80	20 V. D.C 41-85
100-0-100µA \$2.05	50V. D.C 41-85
200µA \$2.05	300V. D.C. \$1-85
500µA £1 95	15V. A.C #2-00
500-0-500µA \$1.85	300 V. A.C. 42-00
lmA \$1.85	8 Meter 1mA #2-05
5mA \$1-85	VU Meter #2-50
10mA \$1.85	1 amp. A.C. #1-85
50mA \$1-85	5 amp. A.C. #1-85
100mA #1-85	10 amp. A.C. #1-85
500mA \$1-85	20 amp. A.C. *#1-85
1 amp \$1.85	30 amp. A.C. *#1-85

"SEW" BAKELITE PANEL METERS

30 amp....



10V. D.C #2-1
20V. D.C 82-1
50V. D.C 48-1
150 V. D.C. #2-1
300V. D.C. #2-1
50mV D.C. 48-4
100m V D.C. 48-4
30V. A.C 48-8
50V. A.C. 42.8
150V. A.C. 42-2
300V. A.C. * 42-2
500mA A.C. # \$2-1
1 amp. A.C. * 42-1
5 amp. A.C. #2-1
10 amp. A.C. \$2-1
20 amp. A.C. *48-1
30 amp. A.C. \$2.1
50 amp. A.C. *48-1
VUMeter 43-4



EDGWISE METERS

Type PE.70. S 17/32in, × 1 15/32in, × 22 in. deep.
 50μA
 23 do

 50-0-50μA
 23-30

 100μA
 23-30

 100μA
 23-30

 100-0-100μA
 33-30

 200μA
 33-30

 VU Meter
 23-75
 for illustrated brochure on SEW

MULTIMETERS for EVERY purpose

ROUND SCALE TYPE PENCIL TESTER MODEL TS.48



Completely portable, simple to use pooket sized tester.
Ranges 0/3/30/300V AC
and DC at 2,000 o.p.v.
Resistance 0-20K ohms. tester. ONLY \$1.97 P. & P. 13p

SETWOOD SW-500 50K O/Volt. Mirror scale DC Volts ocale DC votts 0.6/3/12/20/200/600. DC Current 20uA/6/ 000mA Resistance 10K/100K/1 Meg/10 Mag. Decibels — 20 to +57 db. 27-50. to +57 au. P & P. 15p.



MODEL 5025 57 Rangee Clant 5 im. Metar, Folarity Reverse Switch. Sensitivity: 50 kg/volt D.C. 5kg/volt A.C. D.C. Volta: 1:25, 256, 1:25, 8, 10, 25, 50, 125, 26, 260, 10,000 V. D.C. Current: 25, 501A, 2-5, 25, 50 250, 500mA, 5, 10 amp. Resistance: 2K, 10K, 100K, 1MEG, 10MEG, Decibels: -20 to +85 dB, \$1256. P. & P. 17 p

TE-20RE SIGNAL GENERATOR



Accurate wide range signal generator covering 120 ke/s-260 Me/s on 6 bands. Directly calibrated warlable R.F. attemator. Operation 200/240 V. A.C. Brand new with instruction. #11
P. & P. 37\(\frac{1}{2}\)p.
8.A.E. for details.

TE-20D RF SIGNAL GENERATOR



Accurate wide range sig-nal generator covering 120 Kc/s-500 Mc/s on 6 bands. Directly cali-brated Variable R.F. atbrated variable R.F. strenator, attaic output.

Xtal socket for calibration. 220/240V. A.C.brand new with instructions \$15. Carr. 37\$p-8ize 140 × 215 × 170

BELCO DA-20 SOLID STATE DECADE AUDIO OSCILLATOR



New high quality portable instrument. Sine 1 Hz to 100 KHz. Square 20 Hz to 20 KHz. Output max + 10 dB (10 K ohms). Opera-tion 220/240v. A.C. Size 215mm x 150mm x 120mm. Price \$27-50. Carr. 25p.



\$9-15 48-15

48-15

240° Wide Angle 1mA Meters MW1-6 60mm square MW1-8 80mm square \$8-971 \$4-971 P. & P. extra

TRANSISTORISED L.C.R. A.C. MEASURING BRIDGE



A new portable bridge offering excellent range and accuracy at low cost. Ranges: R. 1Ω-11:1 meg Ω 6 Ranges ± 1%. L1 μ H · 111 meg Ω 6 Ranges ± 2%. TURNS RATIO 1:1/1000-1:11100. 6 Ranges ± 1%. Bridge voltage at 1,000 cps. Operated from 9 volts. 100μA. Mater indication. Attractive 2 tone metal case. Size 7 g × 6 × 2in. \$390, P. & P. 25p



220V/240V SMITHS SYNCHRONOUS GRARED MOTORS

Built in gearbox. All brand new and boxed 60 RPM CW; 30 RPH CW; 2R/HR ACW; 2R/HR CW; 8R/DAY CW; 10 RPM CW; 509 each, Post 12p.



HIOEI MODEL 20,000 O.P.V. 20,000 O.P.v. Overload protection. 5/25/100/500/1000 VDC. 5/25/100/500/1000 VAC. 10/50/250/1000 VAC. 50 uA/250 inA. 20K/2 meg ohm. -5 to + 62db. \$4.97. P. & P. 15p.



Model S-100TE MULTI-METEE TRANSISTOR TESTEE 100,000 c.p.v. MIREOR SCALE OVER-LOAD PROTECTION 0/-12--6/3/1230/120/600 V DC.

V DC. 0/6/30/120/600 V. AC. 0/12/600uA/12/300MA/13 Amp. DC. 0/10K/1 MEG/100 MEG.

-20 to + 50 db. 0.01 -·2 mfu

0.01 - 2 mtc. Transistor tester measures Alpha, beta and Ico. Comnlete with batteries, instructions and leads. \$18-50, P.P. 25p.



MODEL 500 30,000 O.P.V. MODEL 500 30,000 U.F.V. with overload protection mirror scale 0/-5/2-5/10/25/100/250/500/1,000 V. D.C. 0/2-5/10/25/100/250/500/1,000 V. A.C. 0/50µA/5/50 500mA. 12 amp. D.C. 0/50/K/5 Meg./50 Meg./50 Meg. Ω. -a.-e/t. D-past paid 48-87). Post paid.



TNE LAB TESTER.
100,000 O.P.V. 64in.
Scale Buzzer Short Cir.
cuit Check. Sensativity:
100,000 O.P.V. D.C. 5K
Coult Check. Sensativity:
100,000 O.P.V. D.C. 5K
/Vott A.C. D.C. Volte:
5, 2-6, 10, 50, 250, 1,000
V. A.C. Volte: 3, 10, 50,
50, 250, 500, 1,000
D.C. Current: 10, 100µA,
10, 100, 500mA, 2-5, 10
amp. Resistance: 1K, 10K 100K, 10MEG,
100 MEGG..Decibels: -10to +46 db. Plastic Case with Carrying Handle. Size 78in.
x 64in. x 54in. 518-90. P. & P. 25p.

RUSSIAN 22 RANGE MULTIMETER

Model U437 10,000 o.p.v. A first class versatile instrument manufactured in U.S.S.R. to the highest standards. Ranges: 2-5/10/50/250/500/1000 D.C. 2-5/10/50/250/500/1000 A.C. 10/80/250/500/1000v A.C.
DC Current 100 wA/1/10/
100mA/1A. Resistance
300 ohms/3/30/300K/3M \(\text{C} \).
Complete with batteries, test leads, instructions and sturdy steel conversions. sturdy steel carrying case OUR PRICE \$5.97 P. & P.



25p. **TO-3 PORTABLE OSCILLOSCOPE**



TABLE OSCILLOSCOPE
3in. tube, Y amp. Benaityity 0.1v p-p/CM. Bandwidth 1.6 cpe-1.6 Mil.
Input imp. 2 meg Ω 25p/
X amp. senaitivity 0.9v.
p-p/CM. Bandwidth 1.5 cpe
-800KHz. Input imp.
2 meg Ω 20pP. Time base.
5 ranges 10 cpe-300 KHz.
Synchronization. Internal/
nated scale 104 × 215 × 204

external. Illuminated scale 140 × 215 × 330 mm. Weight 154 lb. 220/240V. A.C. Supplied brand new with handbook. \$40.00. Carr. 50p

HONEYWELL DIGITAL DIGITAL
VOLTMETER
VT.100
Can be panel or
bench mounted.
Basic meter measures 1 volt D.C.
https://doi.org/10.100/



sures 1 volt D.C.

but can be used to measure a wide range of AC and DC volt, current and ohms with optional plug in cards. Specification: Acourecy: \(\frac{1}{2} \) 0.72, \(\frac{1}{2} \) 1 digit. Resolution: InV. Number of digits: 3 plus fourth overrange digit. Overrange: 100% (up to 1999). Input impedance: 1000 lieg ohm. Measuring cycle of 1 per second. Adjustment: Automatic zeroing, full scale adjustment against an internate reference voltage. Overload: to 100v. D.C. Input: Fully doating (3 poles). Input power: 110-250v. A.C. 50/50 cycles. Overall size: 5\(\frac{1}{2}\)in. x 2 13/16in. x 8 3/16in. AVAILABLE BRAND NEW AND FULLY GUARANTEED ONLY \$38-00. Carr. 50p.

G. W. SMITH & CO (RADIO) LTD. Also see opposite page HI-FI EQUIPMENT SAVE UP TO 33% OR MORE

SEND S.A.E. FOR-DISCOUNT PRICE LISTS AND PACKAGE OFFERS!



MECOND DECKS	
BSR	401 £26-60
BSR UA50† £4-97 C129† £6-50 MP60 £10-40	ZERO 100A 239-95
C129† £6-50	ZERO 1008 237-50
MP60 £10-40	
610 £14-07	GOLDRING
510 £11-50	GL69/2 £18-97
310 19-40	GL69/2/P \$24-20
810 £83-45	QL72 £23 50
MP60/	GL72/P #30-55
G800° . £12-90	GL75 £31.35
MP60 TPD1 £17-12	GL75P £38-65
MP60/TPD1/	LID75 £3-95
G800° . £19-50	LID72 £3-55
MP60 TPD2 £15-40	G99 £22-20
610 TPD1 £20-35	GL85P/C £65-25
510 TPD1 £18-20	LID85 \$5.25
210 Package* £9-55	G101 £22-20
HT 70 £14-99	PIONEED
HT70/	PIONEER PL12AC . £35-80
G800° \$17-25	PL15C £51-85
HT 70 Pack #21-60	PLA35 £82-65
HT70/Pack/	
G800* 223-95	TRORENS
	TD125/11 £69-95
	TD125AB/11
GARRARD	£105-00 TX25£7-40
2025 T/C* £8-50	TX25 £7-40
40B° £9-25	TD160C £58-95
BP25 III £10-25	TD150 £29.50
BL65B \$13-45	TDI50A II £36-95
AP76 £18-85	TD150AB II #39 95
8L72B £22-95	TD150 Plinth £3.80
SL95B 232-50	TX11 £3-85

SL95B ... £32-50 TXII All other models less Cartridge Carriage 50p extra any model.

RECORD DECK PACKAGES	470
Decks supplied with	-
eartridge ready	
wired in teak ven-	2.3
eered plinth with	
cover.	
Garrard 2025TC/9TAHCD	412-98
Garrard SP25 III/9TAHCD	£16-95
Garrard SP25 III/G800	£18-50
Garrard BP25 111/M75-6	£19.50
Garrard SP25 III/M44-7	219-75
Garrard SP25 III/M44-E	£20 98
Garrard SP25 III/M55-E	122 40
8P25 III/G800 (Play on P&C)	£19-75
Garrard AP76/G800	£28.78
Garrard AP76/M75-6	£30 25
Garrard AP76/M55E	£32-20
Garrard AP76/M75EJ	234-25
Garrard AP76/G800E	£30 75
Garrard AP76/M44-E	231-18
Garrard AP76/M75ED	238-95
BSR McDonald MP60/G800	219-95
BBR McDonald MP60/M44-7	£20-95
BBR McDonald MP60/M44-E	£21-50
Goldring GL72/G800	£34-50
Goldring GL75/G800	241-9
Goldring GL75/G800E	244-9
Carriage 50n any Item	

U4312 MULTIMETER

U4312 MULTIMETER
Extremely sturdy instrument for general electrical use. 667 o.p.v.
0/31.5/7.5/30/60/150/300/
600/900 VDC and 75mV.
0/3/1.5/7.5/30/60/150/300
600/900 VAC.
0/300uA/1.5/6/350/60/150/
600MA/1.5/6 AMP. D.C.
0/1.5/6/15/6/01/50/600MA/
1.5/6 AMP. AC.

0/15/0/15/00/15/0/000-8.4/ 1.0/0 AMF. AC. 0. 0/200 Ø/3K/30 C. 0. Knife, edge pointer, mirror scale. Complete with sturily metal carrying case, leads and instructions. 69-90 plus P. & P. 25p.

LATEST CATALOGUE

Our 7th edition gives full details of a comprehensive range of WI-FI EQUIP-MENT, COMPONENTS, TEST EQUIP-MENT and COMMUNICATIONS EQUIP-MENT. FRFE DISCOUNT COUPONS



VALUE 50p 320 pages, fully illus-trated and detailing thousands of bargains.

SEND NOW

ONLY 40 p PAP

10p



TELETON SAQ-206B STEREO AMPLIFIER



Latest exciting release. Brand new model. 6 + 6 watts rms. Inputs for mag, xtal, aux tape. Volume, bass, treble, sliding balance, scratch filter and loudness controls. OUR PRICE \$22.95 Carr. 37p.

SKYWOOD CX203 COMMUNICATION RECEIVER



Solid state. Coverage on 5 bands 200-420 KHz and -55 to 30 MHz. Illaminated silderule dist. Bandapread. Aerial tuning. BFO. AVC. ANL. 'B' meter. AM/CW/88 B. Integrated speaker and phone socket. Operation 220/240v AC or 12v DC, Size 225 x 266 x 180 Complete with instructions and circuit. \$28-50, Carr. 50p

LAFAYETTE LA. 324 STEREO



AMPLIFIER
12.5 + 12.5
watt R.M.S.
Mag/Cer/Tuner
/Tape Inputs.
Excellent performance formance. Compares with amplifiers up to £40.

OUR PRICE 224, Carr. 371p

TAPE CASSETTES

Tap quality Hi Fi Low Noise in Philips Library cases. C60 3 for 75p 10 for £2:35 P. & P. C90 3 for £1:05 10 for £3:30 10p C120 3 for £1:35 10 for £4:20 extra



TRANSISTORISED FM TUNER

6 TRANSISTOR

HIGH QUALITY

TUNER, 81ZE

ONLY 6×4×29in.

3 1.F. stages.

Double tuned discriminator. Ample
output to feed most

88-108Mc/s. Ready built ready for use. Fantastic value for money. 46-37; P. 4 P. 121p.

Stereo multiplex adaptors 24.974.



ranges. Large 4; mirror scale. Size 5; x 4; x 2; . DC VOLTS 0 3 -1200V. AC VOLTS 3 - 300V RMS. 8:0 -800V P-P. DC CUR-DC CUR-2 - 12MA. RENT -12

Resistance up to 2000M onm. Decibel - 20 to + 51 db Complete with leads/instructions. 217.50, P. & P. 20p.

MCA. 220 AUTO-MATIC VOLTAGE STABILISER

Input 88-125 VAC or 176-250VAC, Output 120VAC or 240VAC, 200VA rating. \$11-97, Carr. 50p.



List Price £2.98 FRICE £1.80

HOMER INTERCOMS



Ideal for home, office, stores, factories, etc. Supplied complete with batteries, cable and free instructions.

P & P. 10p

2 Station \$2.97, P. 3 Station \$5.25, P. 4 Station \$6.52, P. # P 15p & P. 15p

EMI LOUDSPEAKERS
Model 350. 13° x 8° with
single tweeter/crossover.
20-20,000 Hz. 15 watt
RMB. Available 8 or 15
ohms. 27-50 each. P. & P. 37p. Model 450, 13" x 8" with twin tweeters/crossover. 55-13,000 Hz. 8 watt RMS. Available 8 or 15 ohms. £3-50 each. F. 4

P. 25p. TE 1018 DE-LUXE TE 1018 DE-LUXE
MONO HIGE IMPEDARCE HEADSET
Sensitive, soft earpads,
adjustable kealband.
Magnetic, impedance
2,600 ohms.
21.97, P. & P. 15p.

MP7 MIXER PREAMPLIFIER



MF7 MIXER PREAMPLIFIER

5 microphone inputs each with
individual gain
controls enabling
complete mixing
comp

1021 STEREO LISTENING STATION



A P. 15p

PRS-S PHOTO ELECTRIC BELAY



PRS-3 PHOTO ELECTRIC RELAY

Inexpensive warning or counting system of counting system and relay unit. Relay unit has variable sensitivity control and switch for intermittent alarm operation. Enciter unit has removable infra red filter and A.C. outlet socket to operate bells, counters, etc. 240V A.C. Complete with cables and instructions, 29.37 P., A. P., 259

230 VOLT A.C. CYCLES RELAYS



Brand new, 3 sets of changeover contacts at 5 amp rating, 50p each, P. & P. 10p (100 lots \$40) Quantities available.

SPECIAL OFFER! SINCLAIR PROIECT 60 STEREO FM TUNER



The first tuner in the world to use the phase lock loop principle—as used for receiving signals from space craft because of its vastimproved signal to noise ratio. Provides fantastic results even in difficult areas. Tuning range 87.5 to 108 MEz. Automatic stereo indicator. Sensitivity: 20V. AFC Tuning range 87-5 to 108MHz. Automatic stereo indicator. Sensitivity: 2uV. AFC range ± 200KHz. Signal to noise ratio: 65dB. Output voltage 2 × 150mV. Operating voltage 25-30V. D.C. Size: 93 × 40 × 207 mm. REC. LIST PRICE £25.

OUE PRICE £15-75 P. & P. CONLY.

ONLY £15.75 25p Unrepeatable offer—buy now and save over £9

SINCLAIR EQUIPMENT

Project 60. Package offers.



2 x 230 amplifler, atereo 60 pre-amp, PZ5
power supply, £15-98 Carr, 37‡p, Or with
PZ6 power supply, £18-90 Carr, 37‡p, 2 x 250
amplifler, atereo 60 pre-amp, PZ6
power supply, £20 25. Carr, 37‡p.
Transformer for PZ8, £2-97
transformer for PZ8, £2-97
transformer for PZ8, £2-97
delter unit and £13-80 (or pair of Q16 speakers.
Project 60 FM Tuner £15-75. Carr, 37‡p.
All other Sinciair products in atock
2000 Amp £21-95 Carr, 37‡p.; 3000 Amp
£28.50 Carr, 37‡p.; Neoteric Amp £43-95
Carr, 37‡p. IV2 £1-80 Post 10p
PROJECT 605 — £20-97, Carr, 37p.

WHARPEDALE MID-RANGE HI-PI UNITS





UNR-30 RECEIVER



0 ing 550kc/s-30 mc/s. B.F.O. Ball-to Byeaker 220/240v. A.C. Brand new with instructions. £15-75. Carr. 371p.

LAFAYETTE HA-600 SOLID STATE RECEIVER

General coverage
150-400kc/s, 550
kc/s-30mc/s. PET
front end. 2 mech.
filters, product
detector, variable
B.F.O., noise limi-

detector, variante B.F.O., noise limiter, B. Meter, Bandspread, RF Gain. 15" x 9?" x 84", 18 lbs. 220/240v. A.C. or 12v. D.C Brand new with instructions. 250. Carr. 50p.

TE-65 VALVE VOLTMETER



LVE VOLTMETER
High quality instrument
with 28 ranges, D.C. volta
1:5-1.500v, A.C. volta
1:5-1.000v, Resistance
up to I,000 megohns.
200/240v, A.C. operation.
Complete with probe and
instructions.
£17:50, P. & P. 30p
Additional probes avail
able: R.F. £2:12; H.V.
£2:50.

RHEOSTATS

High quality ceramic construction. Windings embedded in vitreous enamet. Heavy duty brush wiper. Continuous rating. Wide range ex-stock. Single hole firing, in: dia. snafts. Bulk quantities available. 25 WATT. 10;25/50/100;250/500/1000/1500/2500 or 5000 ohms, 90p., p. & P. 50 WATT. 10;25/50/100/250/500/000/2500 or 5000 ohms, \$21-85 P. & P. 73p. 100 WATT. 1/5/10/25/50/100/250/500/1000 or 2500 ohms, \$21-85 P. & P. 73p.

"YAMABISHI" VARIABLE VOLTAGE TRANSFORMERS Excellent quality . Low price . Immediate delivery



8-260 General Purpose Bench Mounting 27-00 Mount 1 Amp 2.5 Amp 5 Amp 8 Amp 10 Amp 12 Amp 20 Amp £8-05 £11.75 £15.90 £22.50 £23.60 £49.00

6-260B Panel Mounting £7 00 £8 05 Amp Amp Piease add postage
ALL MODELS
INPUT 230 VOLTS. 50/60 CYCLES,
OUTPUT VARIABLE
0-260 VOLTS.
Special discounts for quantity

01-637 2232

10 TOTTENHAM CT. RD. LONDON, W.1 27 TOTTENHAM CT. RD. LONDON, W.1 257/258 TOTTENHAM CT. RD. LONDON, W.1 3 LISLE STREET, LONDON, W.C.2

WELCOME MONDAY TO 01-580 0670 01-437 B204 SATURDAY

All Mail Drders to-11-12, Paddington Green, London, W.2 Tel: 01-262 6562

Malians. WRITE FOR THE BOOK THAT CAN CHANGE YOUR WHOLE FUTURE

The BIET Guide to Success should be read by every ambitious engineer. Do you want promotion, a better job, higher pay? "New Opportunities" shows you how to get them through a low-cost BIET Home Study Course. There are no books to buy and you can pay-as-you-learn. Send for this helpful 76 page FREE book now. No obligation and nobody will call on you. It could

CHOOSE A NEW FUTURE NOW!

MECHANICAL A.M.S.E. (Mech) C & G Eng. Crafts C & G Fabrication Diesel Eng. Inst. Eng. & Tech. Inst. Motor Ind. Maintenance Eng. Mechanical Eng. Sheet Metal Work Welding ELECTRICAL & ELECTRONIC

A.M.S.E. (Elec.)
C & G Elec. Eng.
C & G Elec. Inst.
C & G Elec. Tech.
Computer Elec. Electronic Eng. Electrical Eng Install, & Wiring MANAGEMENT & PRODUCTION

Computer Prog. **Electronic Data** Processing Estimating Foremanship Inst. Cost & Works

Accountants Inst. Marketing

Management Motor Trade Man, Network Planning Personnel Man. Production Eng. Quality Control Salesmanship Storekeeping Work Study

be the best thing you ever did.

Works Management

ORAUGHTSMAN-SHIP

A.M.I.E.D. Electrical Draughtsmanship Gen. Draughtsmanship Jig & Tool Design

Technical Drawing RADIO & TELE-C & G Radio/TV/

Electronics C & G Telecomm Technicians Prac. Radio & Elec. (with kit) **Radio Amateurs**

Radio Servicing & Repairs Transistor Course TV Main. & Serv.

AUTO & AERO Aero Eng. A.M.I.M.I. A.R.B. Cert. Auto Engineering Auto Repair & G Auto Eng.

Garage Management MAA/IMI Diploma Motor Vehicle Mechanics

COMMUNICATIONS CONSTRUCTIONAL A.M.S.E. (Civil) Architecture Building Carpentry & Joinery Civil & Municipal Eng. Constructional Eng. Construction Surveyors

G.C.E. 58 'O' & 'A' LEVEL SUBJECTS Over 10,000 Group Passes

Clerk of Works

Inst. of Builders

Inst. Clerk of Works

Inst. Works & Highway

Painting & Decorating Structural Eng.

Agricultural Eng. Council of Eng. Inst. General Education Pract. Slide Rule

Refrigeration Rubber Technology

Sales Engineers

University Ent.

ure & Applied Maths

Supers.

Council Eng. Health Eng. Heat & Vent.

Hydraulics

Surveying

SEND FOR YOUR FREE BOOK I

BRITISH INSTITUTE OF ENGINEERING TECHNOL



To B.I.E.T. Dept. XXX **Aldermaston Court** Reading RG7 4PF

Please send me book and details of your courses in:

NAME		
BLOCK CAPITALS PLEASE		
ADDRESS		

Accredited by the Council for the Accreditation of Correspondence Colleges.

B129

AGE

Vary the strength of your lighting with a



The DIMMASWITCH is an attractive and efficient dimmer unit which fits in place of the normal light switch and is connected up in exactly the same way. The white mounting plate of the DIMMASWITCH matches modern electric fittings. Two models are available, with the bright chrome knob controlling up to 300 w or 600 w of all lights except fluorescents at mains voltages from 200-250 v, 50Hz. The DIMMASWITCH has built-in radio interference suppression:

600 Watt £3-20. Kit Form £2-70 300 Watt- £2-70. Kit Form £2-20 All plus 10p post and packing. Please send C.W.O. to:

DEXTER & COMPANY 5 ULVER HOUSE, 19 KING STREET. CHESTER CH1 2AH Tel: 0244-25883

As supplied to H.M. Government Departments.

The New Styled ''MULTI-MINI'' TWIN-VICES



An extra "Pair of hands" for those tricky jobs

ASSEMBLY—SOLDERING— GLUING—WIRING—DRILLING ETC.

HINDEPENDENT ADJUSTMENT OF THE TWO VICE HEADS TO ANY ANGLE WITH POSITIVE LOCKING. JAWS WILL FIRMLY GRIP, ROUND, FLAT, SQUARE, OR HEXAGONAL PARTS.

TWIN VICE: £8.95 (25p P. & P.)

Also available SINGLE VICE: £5.45 (21p P. & P.) CANLEY ENGINEERING (SALES) LTD. DEPT. C/EI
OSBORNE ROAD, COVENTRY CV5 6EA

TEL: (0203)-77163/4.

SUBJECT OF INTEREST _

COMPLETE TELEPHONES



EX. G.P.O. NORMAL HOUSEHOLD TYPE

ONLY 95p POST & PACKING 350 EACH

TELEPHONE DIALS Standard Post Office type. Guaranteed in working order.

ONLY 50p

POST & PACKING ISP

TESTED AND GUARANTEED PAKS 4 Photo Cells, Sun Batteries. 0-3 to 0-5V. 0-5 to 2mA. 4 IN4007 Sil. Rec. diodes. 1,000 PIV lamp plastic 50p 10 Reed Switches, mixed types large and small 50p Mixed Capacitors. Approx. quantity, counted by weight 50p 200 Mixed Resistors. Approx. 50p Wirewound Resistors, Mixed types and values. H7 50p 40 20 BFY50/2, 2N696, 2N1613 NPN Silicon uncoded TOS H 40 50p 2 OCP71 Light Sensitive Photo Transistor 50p H39 10 Integrated Circuits, 6 Gates BMC 962, 4 Flip Flops BMC 945 50p OC200/1/2/3 PNP Silicon uncoded TO-5 can H28 20 | Watt Zener Diodes. Mixed Voltages 6.8 - 43V. H 10 50p H35 100 Mixed Diodes, Germ. Gold bonded, etc. Marked and Unmarked. 50p 30 Short lead Transistors, NPN Silicon Planar types. 50p UNMARKED UNTESTED PACKS 866 150 Germanium Diodes Min. glass type 50p 200 Trans. manufacturers' rejects all types NPN, PNP, Sil. and 50p 100 Silicon Diodes DO-7 glass equiv. to QA200, QA202 B84 50p 50 Sil. Diodes sub. min. IN914 and IN916 types 50p Sil. Trans. NPN, PNP equiv. to OC200/I 2N706A, BSY95A, etc. 50 50p 50p 50 Germanium Transistors PNP, AF and RF 40 250mW, Zener Diodes DO-7 Min. Glass Type 50p 20 3 amp, Silicon Stud Rectifiers, H17 50p 30 Top Hat Silicon Rectifiers, 750mA. Mixed volts 50p 15 Experimenters' Pak of Integrated Circuits. Data supplied H16 H20 20 BY126/7 Type Silicon Rectifiers 50p 15 Power Transistors, PNP, Germ. 50p

MAKE A REV COUNTER FOR YOUR CAR

The 'TACHO BLOCK'. This encapsulated block will turn any 0-1mA meter into a linear and accurate rev. counter for any car with normal coil ignition

£1 each



OUR VERY POPULAR 3p TRANSISTORS

TYPE "A" PNP Silicon alloy, TO-5 can. TYPE "B" PNP Silicon, plastic encapsulation. TYPE "E" PNP Germanlum AF or RF. TYPE "F" NPN Silicon plastic encapsulation.

FULLY TESTED AND MARKED **SEMICONDUCTORS**

	Ĺp		4p
AC107	0.15	OC139	0.13
ACI26	0-15	OC140	0.15
AC127	0-17	OC170	0-23
AC128	0-15	OC171	0 . 23
AC176	0 - 20	OC200	0 - 25
ACY17	0.20	OC201	0 - 25
AF239	0.30	2NI302-3	0-15
AF186	0.20	2N1304-5	0-17
AF139	0.30	2N1306-7	0.20
BC154	0.20	2N1308-9	0 - 22
BC107	0.10	2N3819FET	0 - 40
BC108	0-10	2N4416FET	0.35
BC109	0.10	Power	
BC148	0.10	Transistors	
BC149	0 - 12	OC20	0 - 40
BF194	0.15	OC23	0 - 25
BF274	0.20	OC25	0 - 25
BFY50	0-15	OC26	0 - 25
BSY25	0-13	OC28	0 - 30
BSY26	0.13	OC35	0 - 25
BSY27	0.13	OC36	0 - 37
BSY28	0 - 13	AD149	0.35
BSY29	0.13	AUYIO	0 - 75
BSY95A	0.10	25034	0 - 25
OC4I	0-15	2N3055	0 - 40
OC44	0 - 13	Diodes	
OC45	0.10	AAY42	0-10
OC71	0.10	OA95	0 - 07
OC72	0 - 10	OA79	0 - 07
OC81	0.13	DABI	0-07
OC81D	0.13	OA95	0 - 07
OC83	0-18	IN914	0.06

POWER TRANSISTOR PRICE BREAKTHROUGH!

Plastic cased Silicon Power Transistors of latest design. 40watts and 90watts. PNP & NPN types. All types available at the most shatteringly low prices of all time. All are fully tested, marked and guaranteed!

1-12 13-25 26-50 I-12 13-25 24-5 40W NPN 20p 18p 16p 40W PNP 21p 19p 17p 90W NPN 24p 22p 20p 90W PNP 25p 23p 21p PAK MP40 40W PAKS of matched pairs +40W 50p 48p 260

> + 90W 60p 58p

A CROSS HATCH GENERATOR FOR £3.50 !!!

YES, a complete kit of parts including Printed Circut Board. A four position switch gives X-hatch, Dots, Vertical or Horizortal lines, Integrated Circuit design for easy construction and reliability. This a project in the September edition of Practical Television.

This complete kit of parts costs £3.50, post paid. A MUST for Colour T.V. Alignment.

Our famous Pl Pak is still leading in value for money.

Full o' Short Lead Semiconductors & Electronic Components, approx. 170. We gua-antes at least 10 really high quality factory marked Transators PNP & NPN, and a host of Diodes & Rectifiers mounted on Printed Circuit Panels. Information on the Transition.

Please ask for Pak P.I. Only 50p. 100 P & P on this Pak.

FREE CATALOGUE



TRANSISTORS, RECTIFIERS. DIODES, INTEGRATED CIRCUITS. FULL PRE-PAK 2T211

RELAYS FOR VARIOUS TYPES £1 P & P 25p

INTEGRATED CIRCUITS 1-12 13-25 26-50

	Clocked Flip Flop	BMC9		20p	18p	l 6p
	Ex. 2/4-input Buffer	BMC9		12p	Hp	10p
	2/4-input Expander	BMC9		12p	11p	10p
	Hex. nverter	BMC9		12p	Hp	10p
	Hex. nverter	BMC9		12p	Hp	10p
	Hex. nverter	BMC9		12p	HP	10p
	Hex. nverter	BMC9		12p	Hp	10p
	Decace Counter	BMC9		25p	23p	21p
	Div. by 16 Counter	BMC9		25p	23p	2lp
	Hex. nverter	BMC9		12p	Hp	10p
	Hex. nverter	BMC9	41	12p	Hp	10p
	Type D Flip Flop	BMC9	42	20p	18p	16p
	Ex. 2/4-input Power	BMC9		12p	Hp	10p
	Clocked Flip Flop	BMC9		20p	18p	16p
	Quad Inverter	BMC9	46	Hp	10p	9 p
	Clocked Flip Flop	BMC9	48	20 p	18p	16p
	Quad Inverter	BMC9		12p	Hp	10p
	Pulsed Trig. Binary	BMC9		20p	IBP	16p
	Monostable Multivib.	BMC9		25p	23p	2lp
	Dual./K Flip Flop	BMC9	53	20p	18p	16p
	Dual./K Flip Flop	BMC9	55	20p	18p	16p
	Dual . /K Flip Flop	BMC9	56	20p	18p	16p
	Quad 2-input Power	BMC9		12p	Hp	100
	2/4-input Gate	BMC9	61	12p	Hp	10p
	3/3-input NAND Gate	BMC9	02	HP	10p	9p
	3/3-input NAND Gate	BMC9	63	12p	Hp	10p
ı	Audic Amp. 3w. SL40	3D	£I	.50 €	1-40	
	Linea Op. Amp 709C		25	p 2	0p	15p
	Decat a Counter 5N74	190	65,		Op	55p
1			_	_		

LOW COST DUAL IN LINE I.C.

14 plis type at 15p each Now new low profile 16 pis type at 16p each. type

BOOKS

We have a large selection of Reference and Technical Books in stock.
These are just two of our popular lines:

B.P.I Transistor Equivalents and

B.P.I. Transisson.
Substitutes:
Substitutes:
This includes many thousands of British
U.S.A., European and C.V. equivalents.
Postage and Packing 21p.

The Iliffe Radio Valve & Transistor Data Book 9th Edition; Characteristics of 3,000 valves and tubes, 4,500 Transistors, Diodes, Rectifiers and Integrated Circults. Send for lists of these English publications

Please send me the FREE Bi-Pre-Pak Catalogue.

ADDRESS

MINIM JM ORDER 50p. CASH WITH ORDER

PLEASE. Add 10p post and packing per order OVERSEAS ADD EXTRA FOR POSTAGE

-PAK LTD

DEPT. D, 222-224 WEST ROAD, WESTCLIFF-ON-SEA, ESSEX SSO 9DF TELEPHONE: SOUTHEND (0702) 46344

40p

75 p

everyday electronics

PROJECTS... THEORY....

A GOOD QUESTION

But what, actually, is the difference between electronic and electrical? Almost certainly every reader has either posed this very question or has had to supply the answer, sometime or another.

Seeing that electric current is the energy involved in both electronic and electrical devices and systems, the puzzlement and confusion existing in many minds is quite understandable. Yet there is a clearly definable difference between these two branches of science and engineering, closely related as undeniably they are.

THE DIFFERENCE

Electrical apparatus and systems depend upon electric current produced by the drift of electrons within metallic conductors-"conventional" electricity, in other words.

whole science and technology of electronics is based upon the special properties of certain devices such as the valve and, more importantly today, the semiconductor. In such devices the conduction of electric current takes place either through a vaccum or gas-as in the case of the valve, or by a somewhat abstruse process involving the movement of both negative and positive "current carriers" within the confines of a semiconductor material. The special properties and characteristics of these "electronic" devices make all of electronics possible.

Historically, electronics owes its original development as a separate branch of technology, quite distinct from electrical engineering, to the exceptional capabilities of the valve. This device has largely fallen into disuse since the arrival of the modern semiconductor. The latter has "taken over" and greatly enhanced the possibilities and, thereby the prestige, of electronics.

GROUND WORK

Any study of electronics clearly involves examining how these vital electronic devices work and the manner in which they can be applied to produce various useful functions through different circuit arrangements. However, a prerequisite to such study is a good general knowledge of the related subject, electricity. With this knowledge one can confidentally tackle the more intricate (and more exciting) matters that are part and parcel of electronics.

From enquiries we receive it is evident that a straightforward explanation of electrical theory would be welcomed by many beginners, as a prelude to their immersion in genuine electronics. We are therefore commencing this month a new six-part series entitled BasicElectricity. Although aimed primarily at those starting from scratch, this series could provide a useful "recap" of the subject for many others.

Our December issue will be published on Friday, November 17

The Bennett

EDITOR F. E. BENNETT

ASSISTANT EDITOR M. KENWARD

B. W. TERRELL B.Sc.

ART EDITOR J. D. POUNTNEY

P. A. LOATES

S. W. R. LLOYD

ADVERTISEMENT MANAGER D. W. B. TILLEARD

© IPC Magazines Limited 1972. Copyright in all drawings, photographs, and articles published in EVERYDAY ELECTRONICS is fully protected, and reproduction or imitations in whole or part are expressly forbidden.

All reasonable precautions are taken by EVERYDAY ELECTRONICS to ensure that the advice and data given to readers are reliable.

We cannot, however, guarantee it, and we cannot accept legal responsibility for it. Prices quoted are those current as we go to press. Subscription Rates including postage for one year, to any part of the world, £2-35.

Everyday Electronics, Fleetway House, Farringdon Street, London, E.C.4. Phone: Editorial 01-634-4452; Advertisements 01-634-4202.

.. EASY TO CONSTRUCT ... SIMPLY EXPLAINED



VOL. 1 NO. 13

NOVEMBER 1972

CONSTRUCTIONAL PROJECTS	
AUTO ACCELEROMETER Check the performance of your car by Brice Ward	696
ELECTRONIC GUITAR Beta construction, for use in conjunction with the blueprint by B. W. Terrell	710
TRANSISTOR TESTER Provides a quick check of most transistors by P. A. Graves	718
GENERAL FEATURES	
EDITORIAL	694
SHOP TALK Components and new products by Mike Kenward	701
RADIO CONTROL OF MODELS The state of the art	702
ACTION! A look at an electronics evening class	707
GUIDE TO CIRCUIT SYMBOLS Part 5—Transducers, Semiconductors	708
PLEASE TAKE NOTE	714
BASIC ELECTRICITY Part I—Batteries by Maureen Birch	715
RUMINATIONS by Sensor	717
THEY MADE THEIR MARK No. 6 Faraday (Part 2) by J. E. Gregory	722
TEACH-IN END OF TERM ANSWERS Answers to last month's test	725
READERS LETTERS Comment and criticism from you	726

EE binders...

* FREE BLUEPRINT for ELECTRONIC GUITAR

Both volume 1 and volume 2 (Jan. to Dec. 73) Easi-Binders are now available—handsomely finished in orange de luxe Balacron with black lettering on the spine.

Order your binder from Binding Dept., IPC Magazines Ltd., Carlton House, 68, Great Queen Street, London W.C.2.

The price is 88p, including postage and packing.



An instrument to test overall car performance.

EVERY driver interested in his automobile performance would probably like to have a Dynamometer available for testing performance but this would cost more than it would be worth.

There are low cost instruments for checking timing, contact breaker point dwell time and similar items but generally, these do not measure the overall performance of an automobile.

But utter simplicity quite frequently offers an answer which was unsuspected and that is the case with the Auto Accelerometer! Without measuring horsepower it does succeed in giving an indication of overall performance by measuring both acceleration and deceleration.

Increased acceleration obtained by adjusting carburation or timing indicates an increase in horsepower delivered to the rear wheels and a measurement of deceleration can be a good indicator of brake condition, road holding and brake fade.

In one small, simple instrument, we have the capability of measuring a wide range of performance parameters for the automobile.

For the avid enthusiast, it offers a means of checking the total effect of various changes in timing, carburettors, ignition systems and the like while for the not so avid, it furnishes a means of correcting bad driving habits and generally monitoring performance.

PRINCIPLES OF OPERATION

Acceleration is normally measured in "g's." Speed is a measure of distance travelled per unit of time while acceleration is a measure of the change in speed per unit of time. The first is

The g, taken from the word gravity, is an international unit defined as the acceleration produced on a dropped object by the earth's gravitational field. In actual figures an acceleration of 1g is equal to 32.2 feet per second per second or 22 miles per hour per second.

A pendulum responds in a very precise way to the effects of acceleration at right angles to the surface of the earth. That precise relationship says that the tangent of the angle from the vertical assumed by the pendulum equals the acceleration!

If the pendulum assumes a 45 degree angle from the vertical, the tangent of 45 degrees equals 1 and the acceleration is thus 1g. Deceleration is determined in the same general way.

The actual sensing device in the accelerometer is a simple potentiometer (VR3) with turning friction reduced to a minimum. There are any number of more complex ways to make a sensing device but this is by far the most straight forward. To this potentiometer is added a pendulous weight that will turn the potentiometer under acceleration and return to a known resting point with minimum hysteresis.

CIRCUIT DESCRIPTION

The circuit (Fig. 1) is a simple bridge that is



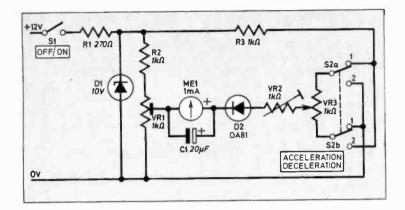


Fig. 1. Complete circuit diagram of the Auto Accelerometer. The pendulum which senses acceleration or decelaration is affixed to the shaft of potentiometer VR3.

balanced to give a zero reading on ME1 with preset VR1. The pendulum is attached to the shaft of potentiometer VR3 and as it pivots the circuit is unbalanced. Potentiometer VR2 is used to set the meter for full scale deflection with the pendulum at 45 degrees from the vertical (simulating 1g).

Diode D2 prevents reverse current through the meter and could be eliminated with very little chance of damaging the meter; it does prevent reverse deflection. Capacitor C1 eliminates any very fast fluctuations in the needle reading.

Power is obtained from the automobile battery

and is regulated by R1 and D1 to approximately 10 volts.

THE PENDULOUS WEIGHT

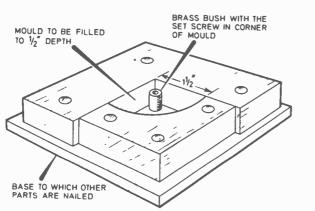
A simple weight can be made of solder or plumbing lead. A chipboard box will smoke when the weight is cast but can be used as a one time mould for this job. A brass bush that will fit on the spindle of the potentiometer used, should be obtained. Clean this bush with sandpaper and flux it with some liquid flux. Insert it in the corner of the mould made as illustrated in Fig. 2.

Melt the solder or lead in a suitable container and pour it into the mould. Allow a few minutes



Everyday Electronics, November 1972

AUTO ACCELEROMETER



SPINDLE SUPPORTED BY SIDE OF CASE

VEROBOARD

PENDULOUS WEIGHT

Fig. 2. The mould used to form the pendulous weight.

Fig. 3. Mounting of VR3, the pendulum and the Veroboard.

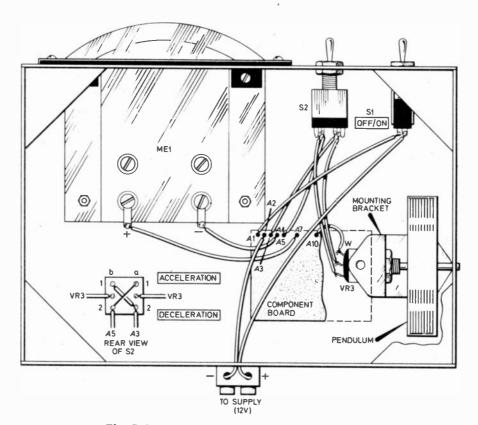
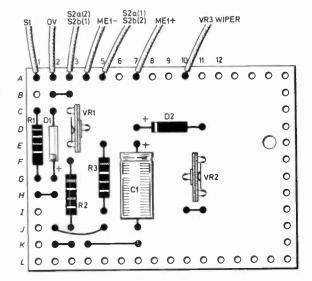


Fig. 5. Layout and wiring of the complete unit.

for the mass to cool and then, if you are satisfied with the results, quench it under cool water.

The potentiometer used for VR3 should be one of the types having a nylon spindle and should rotate freely with very little friction. Install a bracket on the potentiometer bush that is long enough to allow the pendulum clearance to turn (see Fig. 3).

The pendulum can now be attached to the shaft with the setscrew in the bush and the bracket fixed inside the case. A hole in the top of the case will allow adjustment of the pendulum after assembly.



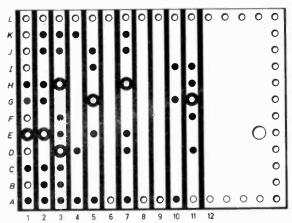



Fig. 4. Layout and wiring of the Veroboard. Copper strips to the right of strip 11 are not used and have not been indicated.

FINAL CONSTRUCTION

The layout and wiring of the Veroboard is shown in Fig. 4. After cutting the Veroboard to size and cutting the conductors as illustrated, install and solder the components and wires required.

Final assembly is illustrated in Fig 5. An edge-

wise type meter is used, mounted in one side of the case. The electronics can be installed anywhere in the case. Make sure that the diodes and capacitor are placed the right way around and take care not to overheat the diodes when soldering.



The pendulum mounted on VR3 together with the bracket.

Components....

Resistors

R1 270Ω

R2 1kΩ

R3 $1k\Omega$

All ± 10% 1W carbon

Capacitor

C1 20µF elect 12V

Potentiometers

VR1 1k Ω skeleton preset (or normal carbon

-see text)

VR2 1kΩ skeleton preset

VR3 1kΩ linear carbon (see text)

Diodes

D1 10V 400mW Zener

D2 OA81


Miscellaneous

ME1 1mA moving coil meter (any shape)

S1 S.p.s.t. toggle switch

S2 D.p.d.t. toggle switch

Veroboard $1\cdot 7 \times 1\cdot 3 \times 0\cdot 1$ in. matrix, plumbers lead or bar type solder for pendulum, 6in. x 4in. x $2\frac{1}{2}$ in. aluminium chassis for case VR3 mounting bracket, two way connector, 4BA fixings, connecting wire, brass bush $\frac{1}{2}$ in. long to fit on VR3 spindle with a set screw.



Internal view of the prototype unit showing the positions of components and the pendulum.

TESTING

Connect a source of 12 volts d.c. to the system observing lead polarity. If not done previously, adjust preset VR1 so that it is about half way around its range. Now adjust the pendulum on the shaft of VR3 so that it is hanging straight down with the meter reading zero.

Using a 45 degree set square or a protractor, incline either the base of the case or the pendulum to 45 degrees and adjust VR2 for full scale deflection on the meter.

Since the diode (D2) introduces some nonlinearity, it would be a good idea to make a calibration chart by inclining the pendulum to the angles illustrated in Table 1 and noting the meter reading at these angles. It is worth noting that a germanium diode, as specified, will introduce less error than a silicon diode, due to the forward voltage drop being less in a germanium device.

INSTALLATION

Finally, install the unit, ensure that the shaft of the potentiometer is at right angles to the direction of travel of the automobile, that the unit is level and the meter is installed where it

Table 1: Calibration Chart

Acceleration in g	Angle in degrees	Meter Reading
0	0	0
0 · 1	6	
0.2	11	
0.3	17	
0 · 4	22	
0.5	26.5	
0.6	31	
0.7	35	
0.8	38 · 5	
0.9	42	
1.0	45	1.0

can be seen. Connect the unit to the car supply observing polarity and switch on. The unit is now ready for road testing but before starting these tests, be certain that they can be performed with complete safety.

ROAD TESTING

A navigator should be called on to read the meter. With the accelerometer set for acceleration, have the navigator note the reading at regular intervals (say every 5 m.p.h.) as you accelerate in first gear. Then do the same for the rest of the gears. It is best to make these tests on a flat road and running in both directions

The plotted results should be a curve something like the one in Fig. 6. The crossover points indicate the best gear change point in miles per hour for each gear. For example, the shift from first to second gear should be at about 32-33 miles per hour for this curve. If the car is fitted with a rev counter these points could be noted in revs per minute.

Testing the brakes can be done in the deceleration position of switch S2. It may be necessary to readjust VR1 which might also be mounted as a potentiometer on the front panel to allow for quick readjustment if required.

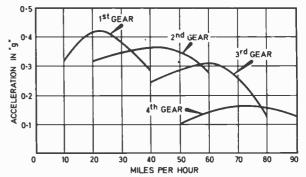
Drum brakes should indicate at least 0.5g and disc brakes from 0.7 to as high as 0.9g.

Brake fade can be tested by making a repetitive series of hard stops from 40 miles per hour and comparing all the results. The results may surprise you.

The unit can also be used to correct bad driving habits. On a level motorway, for example, at a set speed, the meter needle should sit rock steady at zero. If it does not, you are in all probability operating the accelerator pedal without realising it.

The effects of motor oil can be checked. Oil can, if viscous enough, cause a considerable amount of drag and changing to another oil can help. Tyre pressure, open windows and many other things can contribute to drag and the effects can be assessed with the accelerometer.

Fig. 6. The graph resulting from the road tests mentioned in the text. The best gear change points occur where the graphs cross.





HOPEFULLY we will be addressing a few new readers this month. With the commencement of the Basic Electricity series we hope to gradually introduce some new readers into the ways of constructional electronics. Although this page may not be of great interest to the very new beginners who may not be buying many "electronic" components just yet, they will no doubt be keen to find out about general supply problems and of course some of the new products mentioned are sure to warrant atten-

Having said that, we must point out that we do not supply components, only the written word! If you have a component supply shop near you they should be able to supply most of the components we use. For the special components, or if there are no supply shops near where you live, you will have to send for the parts to one of the many mail order firms who advertise in our pages.

Basic Electricity

All the components needed for the first part of Basic Electricity are obtainable from Woolworths or most good electrical shops (excepting the pencil). Just one word of warning, if you want to cut up some old batteries to see just what is inside, make sure you do it on plenty of newspaper because it can be a very messy process.

Beta Electronic Guitar

As you will see from the article about Beta most of the requirements this month are for the wooden parts, generally available from timber yards—cut to size and shape if you are lucky (see text).

Other parts needed for the construction detailed this month are the six single machine heads, a six-string adjustable bridge, about four feet six inches of standard fret wire, two strap fasteners and a strap. When buying the machine heads make sure you get three left hand and three right hand ones, all these parts should be available from a good guitar shop.

We never cease to surprise ourselves at what can be used in building various projects, in the past we have specified egg cups and denture cleaning tablet tubes, now we use two knitting needles—or better still, as you only have to buy one at a time, two crochet needles. These needles are used to form the finger position markers on the Beta fretboard, the sizes required are No 5 and No 7. Make sure you get plastic ones of the colour you require.

Auto Accelerometer

Most of the parts for the Auto Accelerometer are readily available. The meter does not have to be of the edgewise type shown but this type does provide a compact, neat-looking finished unit. The prototype case is a standard aluminium chassis, available from some of our advertisers.

One point to watch is the type of potentiometer obtained for VR3. We recommend the plastic spindle type for this job as they are usually reasonably frictionless.

Solder to make the pendulum can be bought in rods—a garage or hardware shop will sell you this. Do not attempt to use multicore solder as you will find it very expensive.

Transistor Tester

An extremely useful, simple project that will probably be put to good use by many readers, the Transistor Tester therefore deserves a sturdy case and we recommend the diecast type as used in the prototype. With a coat of paint this case is quite presentable and very strong. No real problems concerning com-

ponents for this project, the Terry clip used to hold B1 should be available at most hardware stores.

New Products

Once again some interesting new products have found their way into our offices, one of which is of particular interest to us since a similar product ceased to be made some time ago. This product is called Norman Q-Strip and is what we have previously termed stick down wiring.

Q-Strip is a 18 inch wide strip of copper with a thermo-setting adhesive on one side. After a protective backing is peeled off the copper is glued to a piece of component mounting board and used to form a circuit, in a similar way to a printed circuit board.

Having tested some Q-Strip in our workshop we have found the adhesive to be good even after two or three "re-heats". The strip can also be stuck down if it is accidentally lifted during desoldering. At 18p for 40 inches this circuit strip should be popular. Available from most large component suppliers in the near future.

We are always receiving enquiries about cases and various mounting and component housing problems for many of our projects. One new type of case which should go a long way to help with many of these problems has recently been announced by Vero Electronics Ltd. (the Veroboard people). The casecalled Verobox—is made various sizes from extruded aluminium sections, each incorporating two circuit board or chassis mounting strips. The extruded sections interlock and are held together by plain end plates and self-tapping screws. Altogether 80 different size cases are available ranging from 58 × 58 × 25 mm to $208 \times 208 \times 200$ mm.

The finish of the extruded sections is exceptional and the prices range from approximately 40p to over £4. The Veroboxes should be available from most large suppliers.





I N amateur electronics there are very few truly redundant components; the odd transformer, capacitor or even a piece of wire is harboured against the day when it can be employed profitably, lest the mere act of throwing it away will evoke a well known law and a replacement will have to be purchased. It is not unusual therefore to find the radio control enthusiast still employing parts of equipment that has long been outmoded.

This article is intended to familiarise the beginner with components and published information against the historical background of radio control and to outline the scope of the hobby.

HISTORY

Radio control is almost as old as radio itself but it had little practical meaning until the late 1940's; there were of course, controlled models before the war and in America a radio controlled model aircraft contest, but in general it was a field in which only the intrepid and stalwart could succeed. There were three reasons for this—the high relative cost, the uncertainty of operation and what may be described as a psychological barrier.

The type of mind necessary for the painstaking construction of a delicate model was not often coupled with the brash inquisitiveness necessary

Homirol of Models

for the development of the electronics—indeed it was often found that a good modeller joined forces with the local radio enthusiast to ensure success.

It was necessary to use an expensive special gas filled valve called "miniature". The valve had a very limited life and it called for great skill to adjust the circuit to maintain the maximum sensitivity without the valve taking excess current, leading to early demise.

Ferrite was a thing of the future so all coils were on hand-made formers, capacitors were often part-fabricated to save weight and high voltage batteries produced from copper and zinc sheet similar to Zamboni Piles. The electronics finished at the point where the (hand-made) relay closed in sympathy with the on-off switch on the transmitter, but then the electrics started.

In order to control various functions of the model, electro-mechanical sequential systems were devised—peculiar, delicate and often fiendishly ingenious assemblies of bent tin and tiny coils using twisted rubber bands as "motors". There was no weight restriction on the transmitter design so these tended to be large; the power source being an accumulator and 120 volt batteries. There was no question of the transmitter being hand-held!

TRANSISTORS

Post war modellers with a developed knowledge of electronics soon set higher standards of performance and the advent of the early transistors enabled them to develop systems superior to, and thereby displace, some of the commercially available equipment. Instead of simply interrupting the transmitter output (interrupted carrier wave) the r.f. output was modulated (Fig. 1) with low frequency audio tones (modulated carrier wave) either sequentially or simultaneously. Either method was easy to apply to the transmitter but the difficulty lay in separating out the tone information in the receiver. Two methods were used, each "tone" had an associated filter assembly and subsequent amplifier and relay or alternatively a "reed bank" or "reed relay" was used.

The reed bank is the equivalent of a number of relays each with a mechanically tuned attraction plate in the form of a long, thin, springy strip which vibrates as in a tuning fork. Each reed of the composite device is fitted with a miniature adjustable contact and when the appropriate frequency is applied the reed vibrates in resonance and makes repeated momentary contact.

The problem of momentary contact is easily overcome but the current rating of the miniature contacts necessitates a further "slave" relay (or transistor switch) for each reed or tone channel, capable in turn of carrying the current required by the actuator coils.

The device works very well indeed but needs great precision in manufacture and is consequently expensive, accounting for approximately half the cost of an installation, and is relatively heavy.

CONTROL SYSTEMS

The experienced modeller can make a model perform quite complex evolutions even with a system that car only give instructions such as

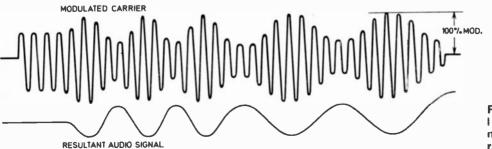


Fig. 1. Showing low frequency modulation of the r.f. carrier wave.

turn left—turn right: in a sense he achieves a degree of proportional control by varying the time ratio of the two instructions so that the mean effect produces a result approximately correct; an aeroplane, for example, can be flown in a multi-cornered circle. Possibly the best example of this practice, still in vogue, is the "galloping ghost".

Despite the proven reliability of the reed bank its weight and cost led experimenters to use compact ferrite-cored filter units from which a d.c. output can be derived as a function of a parameter change of the transmitter tone. This "controlled" d.c. is applied to a servo amplifier driving a small electric motor geared down to provide the necessary torque output. In this way single channel proportional control is employed to adjust, for example, the rudder of a model boat to the correct angle for the model to move in a true circle.

This is more than just a simple refinement. Radio controlled aircraft models are structurally different, in particular the dihedral, from the free flight types, the proportional class being capable of greater ease of operation to the extent that an inexperienced modeller can be his own test pilot rather than have the club expert fly it first.

FREQUENCY BANDS

Multiple or simultaneous channels with proportional control on some, have become practicable to the extent that several models are used at the same meeting necessitating the use of superhet receivers and different band frequencies in order to prevent interaction. Each transmitter and receiver combination has a pair of matched crystals on one of the frequency bands shown in Table 1 with an appropriately coloured pennant fitted to the transmitter antenna.

An enthusiast can have several sets of crystals enabling him to take part on any vacant band or spot frequency and his transmitter is now fully

The single stick five function proportional "Series Four" system manufactured by Flight Link Controls Ltd.



transistorized making a compact hand held unit—usually fitted with joystick type controls. The highest tone frequency in common use is approximately 6 kHz and the band width occupied by a transmitter modulated by this tone is 12kHz or nearly half the separation between adjacent secondary channels, e.g. red to red/orange (Table 1) of 25 kHz. This is adequate for all practical purposes but if a higher tone frequency is used or the matched crystals are not exactly on the band frequency then interaction is possible to an adjacent secondary channel.

Table I. Frequency Bands

Ban	Frequency	
Principal	Secondary	MHz
_	Black	26 · 970
Brown	Dans (D a.d.	26.995
Red	Brown/Red	27·020 27·045
	Red/Orange	27 · 070
Orange	, ,	27 · 095
V 11	Orange/Yellow	27 · 120
Yellow	VallaudCasan	27 · 145 27 · 170
Green	Yellow/Green	27·170 27·195
OT COM	Green/Blue	27 · 220
Blue	,	27 · 245
	White	27 · 270

The band frequency on which radio control modellers operate. The matched crystals of the receiver and transmitter being colour coded and a pennant of the same colour used on the transmitter antenna.

Highly reliable commercial proportional equipment is available both ready for use and in kit form at prices from £40 to £350 dependent upon the facilities offered. The superhet receivers, often of foreign make, are produced at a figure the amateur can hardly improve on, component for component, and a saving of the labour content can only be made if a number of units are produced, as for a club, since much time must be spent in layout design alone. Similarly, the servo units incorporating a miniature motor, plastic gears etc., in a very compact and reliable form are difficult to copy.

The amateur constructor has a free field with respect to the transmitter, filter units etc., and it is common practice for a mixture of commercial and "home brew" equipment to be used, the system being basically designed for five or six channels but only one or two channels being used until the cost of a further servo unit kit is saved.

DIGITAL CONTROL

The complications of multiple filter units and the advent of more specialized semiconductors such as the thyristor, paved the way for digital control; instead of varying the modulating tone frequency of one channel to effect a control, the

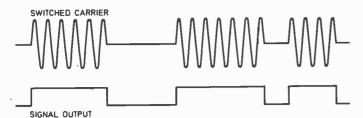


Fig. 2. The basis of the modern digital control system. The carrier wave is switched and transmitted in variable length bursts.


tone frequency is constant but is sent in variable length bursts (Fig. 2). The length of the burst or pulse being measured and converted to a d.c. output.

The attraction of the system is its basic simplicity and the avoidance of the difficulty of winding and accurately setting up filter coils. The disadvantage, is the necessity for synchronizing and sequence circuitry to ensure that the control on the transmitter always operates the corresponding model function. Present day technique is coupled with the availablity of cheap integrated circuits.


The number of channels that can be used with modern integrated circuit techniques is limited by fundamentals rather than cost: the rate at which a control output can be changed is proportional to the rate of measurement and hence to the number of pulses per second. If a slow rate of control is satisfactory about 12 channels may be used but if a faster rate of control is desired fewer channels must be used—6 is normal or the mean pulse length is reduced which means that the bandwidth of the system is increased to the limit of the commercial receiver. The immediate future is likely to provide more complex integrated circuits at reasonable prices.

Two transmitter frequency ranges are available 26.96—27.28 MHz and 458.5—459.5 MHz; the higher frequency range being long regarded as the domain of radio enthusiasts but is now a practical proposition with modern transistors: the future therefore may bring both frequency ranges into general use, the h.f. one being for the enthusiast with all proportional 10 channel equipment.

The Quantum Six uncased transmitter available in kit form from Remcon Electronics.



Everyday Electronics, November 1972



An exploded view of the Quantum Six receiver.

LICENCE

In order to operate a radio control transmitter a licence must be obtained from the Ministry of Posts and Telecommunications. This costs only £1·50 for a five year period and is well worth it considering that in the absence of a licence the authorities can fine and also confiscate all the equipment.


A form should be obtained from the Ministry of Posts and Telecommunications, Radio Regulatory Division (Amateur and Special Licencing Branch), Waterloo Bridge House, Waterloo Road, S.E.1.

In completing the form note that the equipment is licensed for an area defined by a 5 mile radius from a specified point; this can be varied by notifying the Post Office Telephone Manager for the Telephone Area of the alternative site: several sites may be in regular use simply by making standing notifications.

The regulations specify a "satisfactory method of frequency stabilization . . . measurement. . . . "; in practical terms this means that the oscillator should be crystal controlled using a frequency marked miniature 3rd overtone crystal with matching tuning networks for 26·29—27·28 MHz. The emissions allowed are class A1, A2, F1 and F2, the meaning being:—

Al Telegraphy by on-off keying: the r.f. carrier not being modulated but just interrupted.

A2 Telegraphy by on-off keying of either the modulating audio frequencies or the modulated carrier.



Components incorporated in a typical modern servo unit. (Remcon Electronics)

F1 Telegraphy by (unmodulated) frequency shift keying.

F2 Telegraphy by on-off keying of either the modulation or carrier frequency shift.

The power output is restricted to 1.5 watt (26.96-27.28 MHz) maximum (mean) effective radiated power; if an antenna other than the usual loaded Marconi type is used this figure must be derated by the gain of the antenna. If 100 per cent amplitude modulation is applied to a carrier the peak power is increased four times, the r.m.s. or mean power being $\sqrt{2}$ x 4 times the unmodulated carrier.

In the case of a valve type transmitter the unmodulated r.f. power can be taken as the d.c. anode volts multiplied by the d.c. anode current. In transistor transmitters, unless specialised transistors and circuitry are employed, the maximum obtainable unmodulated power is of the order of 0.5 watt for 12—15V supplies. In general a simple output stage is capable of approximately 250 mW r.f.

RANGE

The maximum range of a transmitter can only be properly quoted in relation to a given receiver of adequate sensitivity, and this presupposes that all factors, including the disposition of the antennas, are favourable.

For indoor (very short range) applications a transmitter with an output stage capable of 200 mW feeding a simple 30 inch rod antenna is adequate. If the same transmitter and antenna is used to control an aircraft it will be found that the range varies markedly with the disposition of the receiver antenna, and other factors and may be as low as 200 yards. In order to provide an adequate range with a factor of safety to provide for contingencies such as changing battery volts, detuning due to vibration, etc., the power output should be increased and a matched and efficient, loaded antenna used.

The super-regenerative receiver is easily made and has high sensitivity, its great disadvantage

being that in regions of high signal strength it can be "pulled" easily, responding to any signal close in frequency to the one it was tuned to. In practice this means that a more complicated and expensive superhet receiver should be used whenever two models are operated in close proximity, e.g. boats on a lake.

The novice could well be advised to start by controlling a model boat where there is little weight restriction and control failures are not disastrous. Simple equipment is all that is necessary with one or two channels only, for controlling the rudder and engine speed.

If starting completely from scratch a digital system could well be considered since the system could be extended at a later date. It may be thought that a digital system even with only two channels and servoamps is basically too expensive, in which case a simple single channel system could be considered.

SUPPLIES

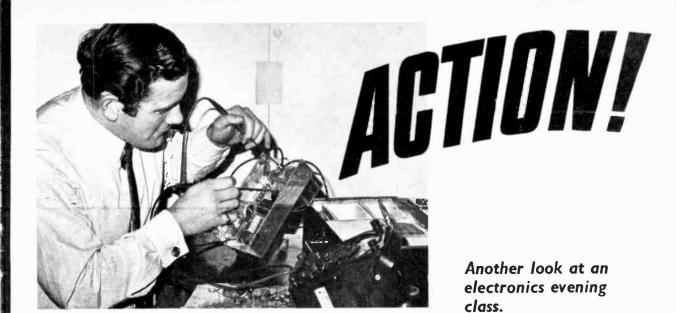
Initially dry batteries may be used for a venture into model control but for serious modelling and with regard to the safety factor and economics Deacs or rechargeable cells must be used. These have the advantages of lower internal resistance, a good power to weight ratio and, after the initial outlay, insignificant running cost.

Deacs may be charged with care from a "trickle charger" but it is usual to construct a special light duty unit for the purpose which makes use of the Deac characteristic to prevent over-charging.

The complete six channel proportional system from Remcon Electronics Ltd. The system is available in kit form.



706



could get some insight into "industrial" electronics; these helped to stimulate interest and provide background knowledge.

For practical projects some of the EVERYDAY ELECTRONICS circuits have been used together with other designs. The students who took the first course come from jobs as varied as the projects they have constructed—from electricians to hovercraft pilots, and from chemists to draughtsmen.

Many of these students will be taking further courses, and any reader interested in taking part should write to John Matthews, care of Hilderstone House. Broadstairs. Kent.

TEN weekly lectures in basic electronics was the course started by development engineer John Matthews at Hilderstone Adult Education Centre at Broadstairs, Kent, in September 1971. On completion of this first course entitled "Transistors and Semiconductor Devices" many of the students suggested a follow-up course and, because of this, further courses are planned for this year.


The course held was one of theory and practice and John explained fully the function of most common components from the diode up to an integrated circuit. Visits to local electronics firms were also arranged whereby the students




Everyday Electronics, November 1972

guide to circuit

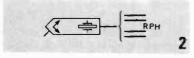
Transducers



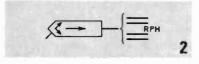
Head for magnetic tape or drum (monaural record or replay)




Erase head for magnetic tape or drum



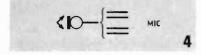
Stylus operated piezo - electric stereo pick-up for reproducing



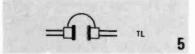
Stylus operated stereo pick-up for reproducing



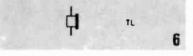
Microphone (mono)




Microphone (stereo)



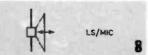
Headphone, stereo (one wire from each side for mono)



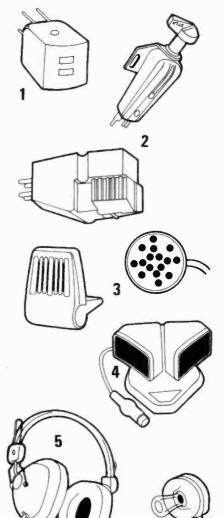
Earphone, mono only



Loudspeaker

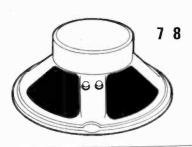


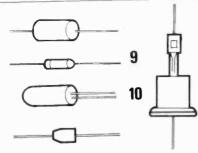
Loudspeaker, microphone

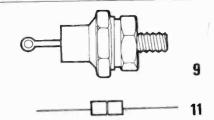


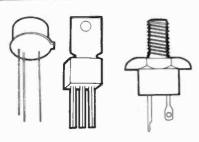


symbols...part 5





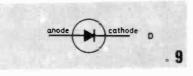





12 13 14 15




Semiconductors




Semiconductor pn diode (Note: the cathode end of most diodes is usually marked with a plus sign or a red spot or band)




Diode used as a capacitive device, for example varactor



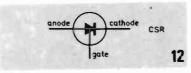
Tunnel diode



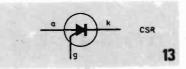
Unidirectional breakdown diodervoltage reference diode, for example Zener



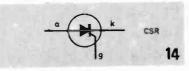
Bidirectional diode, diac



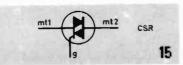
Controlled semiconductor rectifier, thyristor general symbol



Reverse blocking triode thyristor, n gate



Reverse blocking triode thyristor, p gate



Bidirectional triode thyristor with two main terminals and trigger gate, triac The Beta guitar incorporating two electronics effects.

ELECTRONIC GUITAR

by Brian W. Terrell B.Sc.

Without doubt, one of the most popular Variatiuments of recent years and still today, is the electric guitar. Its popularity is easily seen by locking at and listening to the records in one of the national record sales charts of find that almost every record features a guitar nestly electric, in one form or another in conjunction with an accessory such as fuzz, tremolo vibrato, waa-waa, treble boost etc., which are it the built into the amplifier or self-contained if a box situated on the floor and foot-operated.

WHY DO-IT-YOURSELF?

Guitars and effects boxes are 30 readily available in ≤0 many shapes, sizes and forms that one may ask "why build your own?"

Perhaps the short answer to this is cost. Guitars to begin with can be very costly, prices ranging up to £301 or more for ones commercially available and even more in some cases for "custom built jobs".

An average price to pay for a reasonable instrument is about £40.

Effects boxes seem to cost a let of money for what they actually consist of—electronically speaking—but are probably worth the enjoyment and satisfaction they give to their owners (and



Approximate cost of materials £7·50

fans). Typical prices for the common effects boxes vary between £7 and £15.

Other factors, leaving cost aside, stem from the fact that musicians like to be individualists, and own equipment (providing its good) that others don't. This is what you can do by building your own guitar, and add your personal "touches" such as pick-ups and positioning, controls and location, colour and other refinements.

ELECTRONIC

The guitar to be described here, and known as Beta, is a guitar with a difference. It differs from most other solid electric guitars in so far that it has electronics effects built into its body. These effects can be brought into operation by the flick of a switch whilst playing. Both units—fuzz and treble boost—are powered by a single PP3 battery located in the control recess—but this will be fully described later.

It is therefore quite in order to call the Beta an electronic guitar—it is different already.

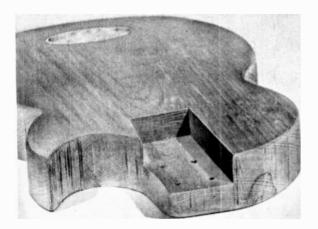
WOOD

The wood content of the guitar, as can be seen in Figs. 1 and 2 on the blueprint enclosed in this issue, is essentially three pieces of wood, the body, the neck and head (made in one) and the fretboard. The choice of material is important but not critical.

In all cases the wood should be of the hard variety such as oak, teak, beech, etc., the important properties of these woods being that they have a close grain, are strong, do not distort or split easily under strain and can be engineered more accurately than softer woods.

Bearing in mind the cost and availability of these materials, beech was chosen for use in the prototype for the body, and neck and head combination, and teak as that for the fretboard since

The guitar body in early stage of construction showing stem recess cut out.



the latter is slightly softer in some respects as is required for fixing the fret wire in position.

For the body you will require a piece of beech about 13in. by 17in. by 2in. thick. For the neck and head combination a piece of beech 30in. by 3in. by 2in. with grain along the length, and a piece of teak board approx. 20in. by 2¹2in. by ¹4in. for the fretboard.

BODY OUTLINE

Begin construction with the body of the guitar. Transfer the outline shape of the guitar from the blueprint, Fig. 1, to the piece of beech wood (do not cut the blueprint).

This can be done in two ways by (i) tracing the outline and sticking the tracing on the face of the wood, or (ii) place a piece of carbon paper on the wood face, place the blueprint on top and follow the outline on the blueprint to give a direct transfer onto the wood. These methods can also be used with all the other full-size drawings of the guitar parts.

Whichever method is used for the body, ensure that the centre line is clearly scribed. The centre line is marked in Fig. 1.

When the prototype was being constructed a very useful tool was a G-clamp. It is recommended that one of these be used to make the work easier.

CUT-OUTS

With the outline and centre line clearly marked, clamp the body wood down tightly on a bench top, top side up, and mark out the positions of the stem recess as detailed in Fig. 1. Cut out this recess and drill the six holes in this recess labelled "C".

Mark out the positions of the two pick-up recesses, the tailplate recess and cut out as detailed, using mallet and chisel.

The two switch slots on the face of the body should now be marked and made. These are best done by drilling at the ends of the slots and chiselling out the remainder. Note that the slot nearest the tailplate position is to be right through the body whilst the other is only halfway through from the front face.

Now mark and cut out the channel to accommodate the cables from the switches and pickups. This channel terminates near the rear pickup in a 38in. diameter hole drilled right through the body.


In the channel section linking the upper switch recess to the upper pick-up recess, lay in a length of ¹4in. plastic tubing such as that used for petrol pipe. Fill in around this tube with a filler such as plastic wood. This tube is to allow the cable for the effects switches to reach the control section.

When all these cut-outs have been made, the body can then be cut to shape, slightly oversize to allow for cleaning up.

With the prototype, the body was cut using ordinary hand saws, chisels and files but took considerable time and effort—but this was justified by the end result. If you can get the timber yard or shop where you purchased the wood to cut it for you on their bandsaw, this is recommended.

Whether hand or machine cut, the edges will be rough and will have to be shaved down and smoothed. It is recommended that the smoothing is left till later. Shaving can be done with plane, Surform, rasp or rough file. You will probably end up using all of these tools for different parts of the body.

There are two further cut-outs to make, one on the edge and one to the rear face of the body for the jack socket and control section respectively. These should now be marked, cut and drilled as indicated in Fig. 1.



The rear face of the body showing the cut out to accommodate the electronics and controls.

The control recess, which is 1^1_2 in. deep into the rear face of the body is to be made first and is easily done with chisel and mallet, but care should be taken where the recess comes close to the body edge. The shape and position of this recess is shown dotted in Fig. 1—do not forget the 1_8 in. deep lip for holding on the backplate.

The 78 in. diameter hole for the jack socket should be drilled from the edge through to the control section recess as detailed in Fig. 1.

Mark the positions of the four 'D' holes and drill through to the control section. Leave the body to one side for the moment.

NECK AND HEAD

Referring to Figs. 2a and 2b on the reverse side of the blueprint, the neck and head are shown in front and side view (left and right respectively). The neck and head are to be made in one. For this use the piece of beech size 30in. by 3in. by 2in.

Begin by marking out the side view of Fig. 2a along the 30in. by 2in. side of the length, aligning the face where the fretboard is to be attached and the end opposite the head with the corner of the length of wood.

Now use Fig. 2b side view (head profile) to transfer this shape to the top of the neck so it is now in one piece. You should now have the profile of the complete neck/head assembly.

Saw the slope on the front face of the head and smooth with plane and sandpaper.

Draw a line right down the centre of the 30in. by 3in. face, including the sloping head. Next mark out the front view of the neck and head about this centre line making sure that both views line up on the wood length.

The next job is to cut out the neck/head—leave the nut slot for one moment. Once again, if a bandsaw is available it is recommended that this be used, otherwise handsaws. chisels and rasps will be needed.

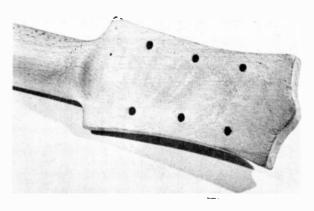
The method of cutting is left to the constructor to suit his own skills. Whichever method is used cut slightly oversize, it can be planed and filed to final shape later.

JOINT


Plane or chisel the end of the neck that is to fit into the guitar body to give a tight fit—but not too tight. Ensure that the centre line through the body lines up with that along the neck/head.

When satisfied with the joint, mark through from the back the positions of the six 'C' holes and then drill these lin. deep into the neck with a ¹8 in. diameter bit. Replace the neck and secure to the body with six 2in. long No. 10 screws. Screw in fully. Now that the screw threads have been established remove the neck and commence rounding off the back side of the neck as indicated in the cross-section of Fig. 2b.

Photograph of the sloping head of the guitar with holes drilled to position machine heads.



712



Photograph of the neck section that fits into the guitar body.

This is best done with a heavy duty half-round file or rasp.

The regions where the head joins the neck, and the neck joins the body, should be shaped as indicated in Figs. 2a and 2b, and the photographs of the neck/head assembly. Shave the neck and head right down to the markings. The hard work is now over.

FRETBOARD

The fretboard is made from a piece of teak although mahogany would be just as good. Cut the board to the correct length but leave oversize as far as the width is concerned.

Place the blueprint, Fig. 2a (left hand side) over the teak board and hold flat in position with drawing pins at each of the "E" and "F" holes. Using a large pin, prick through the blueprint along the centre line and either side of it at the 19 fret positions. The line to prick through for the fret saw line positions is the thin dotted one between the two close thick ones which represent the frets themselves.

Remove the drawing pins and blueprint from the fretboard and using the pin pricks draw in the centre line and the fret position lines. The eight holes at "E and F" will have been marked with drawing pins. Drill these holes as detailed.

With the neck screwed into the body, place

the fretboard on the neck, line up the centre lines and secure in this position with two small round-headed screws through two of the drilled holes in the fretboard. These screw holes are essential for locating the fretboard in the correct position when glueing in place later. Shape the fretboard to that of the neck.

Now, using a fine sawblade, cut the slots along the fret position lines (19). Make these slots about ¹16 in. deep. Remove the fretboard from the neck and lay on a flat surface.

Materials

Wood

Beech 18 x 13 x 2in. (body)
Beech 30 x 2 x 3in (neck/head)

Teak 20 x 2½ x ¼in. (fretboard)

Fretwire

4½ft. standarJ

Perspex

12 x 12 x in. (scratch plate and switch covers)

SEE

Aluminium

3½ x 2 x ¼in. (tailplate)

in. dia. tube 3in. long

1 x 1 x 1 in. (jack socket cover)

Steel plate

4½ x 2½ x ¼ in. (stem support plate)

Plastic tubing

2 x in. internal diameter

Plastic rod

1½ x ¼in. diameter

1½ x 13 in. diameter (No. 5 & 7 crotchet needles)

(finger position markers)

Screws and Bolts

2in. long countersunk (6 off)

1in. long countersunk (4 off)

in. long round headed (2 off)


1-1in. long, thin chromium plated for fitment attachment (24 off) 1in. long, copper or brass


plated (4 off); 1in. long 4BA (2 off)

Miscellaneous

Adjustable bridge; strap; strap fasteners (2 off); individual machine heads (6 off); set of steel strings (6); adhesive, filler and sand-paper.

The complete neck/head assembly with completed fretboard glued in position. Shows the "shaping" at the neck/head and neck/stem regions.





The Beta nearing completion of the "raw" state.

Cut the fretwire in lengths to suit each fret position and push the wire in position from above. It must be a tight fit, and it should be necessary to have to tap them in with a small hammer or press them in with the aid of a metal vice. They must be pressed in as far as possible.

When all the frets are in position and fully sunk in, apply some adhesive to the fretboard (rearside), Evo Stik is ideal, and with the help of the two screw threads in the neck, locate in the correct position and allow to set with the screws tightened.

FRET ALIGNMENT

When set firm remove the locating screws and file the ends of the fret wire flush with the edge of the fretboard/neck, and then chamfer each end of the fretwire (including the fretboard) so that you cannot feel the presence of the fret as you run your finger down the edge of the fretboard.

When you are satisfied with all the frets, file the tops off them so that there is about ¹/₁₆ to ¹/₂in. flat. Finish off with coarse and then fine emery cloth so that the frets are free from file marks.

Place a flat edge along the top of the frets, spanning all of them, and determine if any are

high; if there are, file to correct. Further filing may be necessary after fitting the strings.

The "E" and "F" holes at various positions along the fretboard are for finger positioning. In the prototype these were filled with short lengths of white plastic knitting needle, and glued in.

Now cut out the slot to accommodate the nut (Fig. 2a).

Examine the machine heads you have obtained and see if the locating holes shown in the head, Fig. 2b, are satisfactory. If so, drill these positions to suit diameter of machine head spindle, if not, re-position and drill to suit. Secure the machine heads in position.

With reference to Fig. 4 make the nut. This should be made from a plastic material such as Perspex. The width of each slot should be made to suit the diameter of the strings to be used. The depth of the slots should be cut so that the strings, when fitted, will just clear the first fret when taut. This may have to be done by trial and error later so this fitment should not be glued in position at the moment.

Next month: details of guitar fitments and pick-ups.





Cassette Tape Power Supplies—page 641
Fig. 3. (October issue). The wrong circuit symbol was shown for the Zener diode D 1. See Guide To Circuit Symbols in this issue.

Reactomatic—page 651. In the text reference is made to VR4, this should be VR1.

BASIC The Battery By Maureen Birch

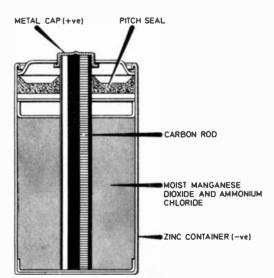
ow many appliances have you at home at this moment which need batteries to operate them—torch, radio, shaver, model car etc? You must sometimes have asked yourself how these batteries work and how a current is produced by them.

DRY CELL

If you can unearth a small dud 1.5 volt battery — or dry cell as it is called — carefully dissect the outer steel case, cardboard sleeve and zinc container. Having done this you should be able to identify all the parts shown in Fig. 1.1a.

Notice that the inner container is grey zinc metal and the metal cap terminal at the top is connected to a carbon rod which runs the length of the inside. Around this rod is a moist, black mixture of manganese dioxide powder and ammonium chloride crystals. Although this is

Fig. 1.1a. Shows the internal construction and composition of a "dry" cell.



Everyday Electronics, November 1972

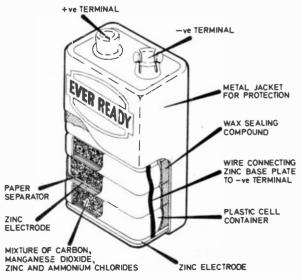
called a dry cell the chemicals inside it must be damp for it to work properly.

You will know from experience that dry cells come in all shapes and sizes. It is obvious that a large cell must contain more chemicals and therefore it lasts longer, but increasing the size will not increase its voltage. The output from a single dry cell is 1.5 volts and if more is needed many cells are joined together. Thus the 9 volt battery of the type used in transistor radios etc. is six layer type cells stacked inside one case and connected in series so that the carbon of one is in contact with the zinc plate of another Fig. 1.1b.

CHEMICAL REACTION

Now we come to the crux of the matter—how does the cell produce an electric current? The battery contains a supply of chemicals which react together to create a cloud of small particles

Fig. 1.1b. Stacking of six layered cells to make a 9V battery.



called electrons around the zinc case and at the same time the carbon rod has a shortage of electrons. Electrons are small negatively charged particles. Therefore we say that the zinc case is the negative terminal and conversely the carbon rod is positive.

When the cell is connected to a bulb the electrons flow away from the zinc case through the bulb and back to the carbon rod in an attempt to even things up. This is a continuous process because the zinc case immediately provides more electrons to replace those that have just left. This is a very simple explanation but it leads us to one important and basic fact—that an electric current is a flow of tiny negatively charged particles. Later, when we are talking about the magnitude of current we shall use units called amperes to describe it.

When the chemical energy which produces the electrical energy is used up, the battery is said to be flat and the current fails. It is possible to "refill" a used cell but this is not easy and is not worth the trouble. The zinc case is used up in the chemical reaction and in modern cells the thickness of this case is not very great—thus ultimately it may become completely eroded away—this leads to the cell leaking.

ELECTRONS

Before we go any further we must consider in more detail the electrons which we have only mentioned briefly so far. All matter surrounding us whether it is solid, liquid, or gas is made up of atoms and an electron is a small part of an atom. Most atoms contain many electrons travelling at great speeds in orbits around the centre, or nucleus as it is called—rather like planets travelling around the Sun. Each electron has a negative charge and the nucleus contains enough positively charged particles—called protons—to balance the electron charges; thus the atom as a whole is neutral.

If we now return to our dry cell producing a current and running a light bulb, it is clear that as the electrons leave the zinc plate on their journey to the bulb and then back to the carbon rod they must travel in a substance which will allow the flow to continue easily. Such substances are called conductors and gold, silver, and copper are particularly good. Gold and silver are obviously too expensive to use for wiring and so copper is extensively used.

Insulators are substances which do not conduct electricity and these are used to cover conducting wires—rubber and plastics are examples of these.

Now what, you may be asking, is the difference between copper and rubber that makes one a conductor and the other an insulator?

CONDUCTORS AND INSULATORS

To understand this problem we must think about the atoms which make up these sub-




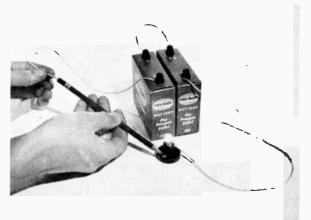
Fig. 1.2. Simple experiment to illustrate the principle of "current flow" in a "circuit".

stances. Some of the electrons in a conductor, such as copper, are very loosely held in their orbits and can be made to drift along if they are pushed by the electrons coming from a battery. These loosely bound electrons will be pushed from atom to atom until they find one with a shortage, or an electron may secure a place in an atom by pushing out another electron which will in turn move on to find itself a home. It is important to understand that the electrons which set out from one end are not the same ones which reach the other.

Insulators, on the other hand, do not have loosely coupled electrons, and thus are not able to carry a current

One confusing fact about electricity is that, by convention, current is said to flow from the positive to the negative terminal of the battery although, as we have seen, it is a flow of electrons in the opposite direction

Fig. 1.3. Introducing a resistance into the circuit of Fig. 1.2, by means of the graphite through a lead pencil, dims the glow from the bulb.



THE CIRCUIT

We have said that for a current to flow, we must have a source of current e.g. a battery and wires made of conducting material (copper), but there is one other important condition which must be fulfilled, and this is that the current must have an unbroken path, or circuit as we call it, in which to travel. We call this unbroken path a closed circuit and in our homes most of the electrical apparatus is fitted with a switch which will open or close the circuit as required.

EXPERIMENTS

At this point you can do some simple experiments. Obtain two $4\cdot 5$ volt batteries with screw terminals—this makes the attachment of wires much easier—a 6V $0\cdot 12A$ torch bulb, a holder for the bulb and some insulated flexible wire—one of the cores from ordinary lighting flex will do.

Connect the batteries to the bulb as shown in Fig 1.2—they will provide us with 9 volts. Notice that the bulb glows brightly as the current is flowing in copper wire. Now introduce a lead pencil into the circuit (Fig 1.3)—lead pencils have a core of graphite. Hold the wires at either end of the core of the pencil (not on the wood) and notice that the lamp still lights but not as brightly as before This is because graphite is not as good a conductor as copper. It is providing a certain amount of resistance to the flow of electrons

We can show this even more dramatically by



Fig. 1.4. Using an old electric fire element as a resistor.

substituting the element from an old 1 kilowatt electric fire for the pencil graphite, Fig. 1.4. If you use the whole length of the element you will be introducing a lot of resistance and the bulb will glow dimly. Use less of the element wire and the bulb will glow brighter thus showing that the circuit resistance is less. Later on we shall give numerical values to resistance and we shall use units called ohms.

Next month: Current flow through liquids.

Ruminations By Sensor

Away from it all

I think that most of us feel the need to withdraw ourselves occassionally from our surroundings, mentally at least, and retire into our own private world. One can soon become oblivious to everything going on around if deeply involved in some absorbing pursuit. Electronics can be a most astisfying hobby because it embraces so many arts and sciences.

The amateur woodworker can express himself in the construction of cabinets for his electronic gear while the would be metalworker can indulge himself in the creation of chassis and cases. Those who prefer to experiment with circuits can do so with

simple "breadboard" construction "just to see if it works". One may become interested in circuit design, or merely build from published designs. The hobby can be enjoyed at any level, just as one wishes.


A place of one's own

As a boy, most of my electronic projects were built upon the dining room table. This meant that I was required to clear the table for each meal and therefore could not easily embark upon a large project. When I started to build my first large project I first bought a cheap card table and this became my bench. It stood in a corner of the room and work could be started or stopped just whenever I wished—a great improvement over the dining room table.

If space permits, a room of one's own for a workshop, has definite advantages; I once saw a tiny workshop created in a cupboard under the stairs. There was just room for one person and a small seat and a bench, like a shelf, but it served the purpose admirably.

When visiting a friend who had just moved into a new house I was invited conspiratorially to "follow me'. He produced a pair of stepladders and led the way to the left space, there, around the central chimney stack, he had built a bench and storage cupboards for tools and components. "I can get away up here," he said.

From his air of secrecy, I concluded that his wife was not aware of the existence of his little sanctum! I wondered what she thought when he disappeared for long periods. Did she see that tell-tale ladder on the landing or did he pull it up behind him? Was she disturbed by strange noises from somewhere up aloft? I didn't like to ask these questions, he had shown me a glimpse of his private world and I felt that his confidence must be respected. Wouldn't you?



ing most transistors.

CONTINUAL problem to the experimenter is the need to test transistors to check if they are functioning. Experience shows that transistors rarely fail slowly like valves, they usually go open or short circuit on one or more junctions. This means that they can be tested with an ohm meter.

The testing technique seems to have been invented by a three handed service engineer! It requires six separate measurements to completely test the transistor, assuming you do not forget where you have got to, while holding the transistor in one hand and trying to manipulate the ohm meter probes with the other.

The alternative is to build a proper transistor tester. This is where the trouble begins again! Some types of tester seem to have so many controls that they would not be out of place on an aircraft flight deck, and others require sensitive, and expensive, meters. Operation of the simpler types requires adjusting backing off voltages, several readings from meters and a calculation afterwards.

By P. A. Graves

The Transistor Tester described in this article checks transistors by operating them in a simple oscillator circuit, which gives a very good indication of their functioning.

CIRCUIT

The circuit (Fig. 1) at first sight seems a little fearsome due to the switching arrangements which are needed to cater for both npn and pnp type transistors. The circuit is basically a simple multivibrator.



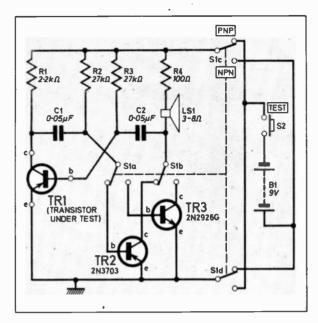


Fig. 1. Complete circuit diagram of the Transistor Tester.

The multivibrator acts as an "electronic seesaw." TR1 (the transistor being tested) and TR2 (or TR3) switching on and off alternately, at a frequency determined by C1, C2, R2 and R3; these are chosen to provide oscillation in the audible frequency range. Pulsating current flowing in TR2 (or TR3) collector, as the transistor switches on and off, causes an audible tone to be heard in the loudspeaker LS1. Resistor R4 limits the current flowing in TR2 or TR3 but allows enough to provide a reasonable output from LS1.

Provision for checking pnp and npn transistors is made by switching in a similar type in the TR2 position (TR3) and switching the battery polarity to suit, this is done by S1.

Only if TR1 is working will the tester oscillate giving an audible tone when S2 is pushed.

COMPONENTS

None of the components are critical, almost any general purpose transistors that can pass a collector current of about 100mA will be suitable for TR2 and TR3. The loudspeaker can be any small 3 to 15 ohm type. Switch S1 is a four pole two way rotary type wired up as will be shown later.

CONSTRUCTION

The prototype unit was constructed in a small diecast case that provides a very tough and business like finished unit. Commence construction by drilling the removable panel as shown in Fig. 2.; all the components will be mounted on this panel.

Next affix the loudspeaker, S1, S2 and the clip to hold B1. Having done this wire up the tag board as shown in Fig. 3, soldering in the two

Components....

Resistors

R1 2·2kΩ

R2 $27k\Omega$

R3 27kΩ

R4 100Ω V

All ± 10% ½W carbon

Capacitors

C1 0.05µF C2 0.05µF

Transistors

TR1 Transistor under test

TR2 2N3703 silicon pnp

TR3 2N2926 (G) silicon npn

Miscellaneous

LS1 3 to 15 Ω miniature loudspeaker (approx. 2 in. diameter)

4-pole 2-way wafer switch

S2 Single-pole push to make push button.

SEE

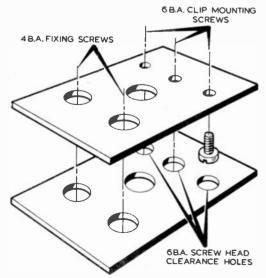
9V PP3 battery

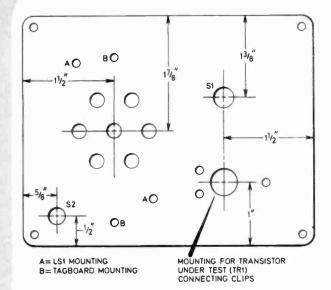
Three miniature crocodile clips, 11 way tag strip, Terry clip to hold B1, small pieces of paxolin to mount connection clips, die cast box, approx. $4\frac{3}{4}$ x $3\frac{3}{4}$ x $2\frac{1}{4}$ in., pointer knob, 4BA fixings, connecting wire.

transistors last, using a heat shunt on each lead as it is soldered.

Before wiring up the unit the three small crocodile clips must be mounted on a piece of paxolin by their connecting screws and then mounted on the panel as shown in Fig. 4, using another piece of paxolin to insulate them from the case.

Fig. 4. The two pieces of Paxolin used to mount the clips for TR1. Each piece measures 1in x \frac{1}{2}in.

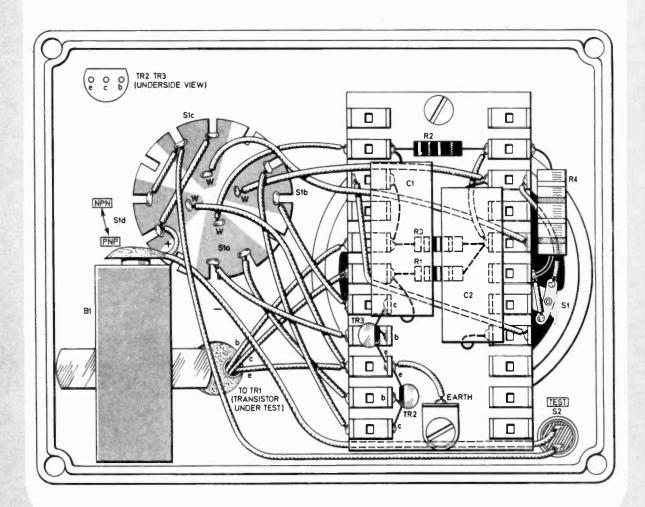





Transistor TESTER

Fig. 2. Front panel drilling details dimensions of some of the holes will depend on the components used.

Fig. 3. Internal view of the complete unit showing component layout and wiring.





Internal view of the prototype.

Finally, mount the circuit board, on two long bolts, over the speaker and connect up the unit.


TESTING

After checking all the connections, connect the battery observing polarity, insert a good transistor in the clips—again observing lead connections—select pnp or npn on S1 and press S2. If all is well a bleep will be heard signifying that the oscillator is functioning. Now test the other position of S1 by inserting a different good transistor in the clips (i.e. if pnp was used first use an npn type or vice versa).

Remember that this unit provides a quick check on most types of transistor—it cannot be used for f.e.t's or unijunctions and it will not test all the parameters of the device.

To complete the unit designate the panel as shown in the photographs and either paint it or at least coat the lettering with clear varnish to protect it.


Front panel markings of the completed unit.



Everyday Electronics, November 1972

NEXT MONTH Demo Circuits

Don't discard your Demo Deck—a new educational series using it starts next month. Operation of various basic circuits will be described



December

On sale Friday, November 17

THEY MADE THEIR MARK

Nº6 Faraday

(Part 2)



Photograph: Science Museum, London.

Ast month we left Michael Faraday demonstrating the first dynamo to the Royal Society, but he did not stop to put his discoveries to practical use. When he was made Director of the Royal Institute laboratories he said "I must continue to discover new facts".

ELECTROLYSIS

His earlier European journeys with Sir Humphrey Davy had attracted him to the work of Ampère and Volta.

His very first experiment recorded as early as 1812 had been to make a voltaic pile with seven halfpennies, seven discs of sheet zinc and six pieces of paper moistened with salt water. With this pile he decomposed magnesium sulphate. This was the start of his work on electrolysis and his electro-chemical experiments, which later led him to introduce the apt terms "electrolyte" "electrode", "anode" and and "cathode", which are still in use today.

Faraday also carried out numerous electrostatic experiments, and he found that the electric charge induced between one conductor and another depended on the material or "dielectric" between them. In recognition of this discovery, the name Farad was given to the unit of electrical capacitance (see Table 1 last month).

Overwork was starting to take its toll and in 1841 Faraday was ordered to take a complete rest in Switzerland. Then in August 1845 he started to examine the

relationship between light and electricity. For this he conducted a magnificent experiment with a horseshoe magnet and a Nicol crystal prism. He passed a beam of polarized light through the crystal along the direction of the magnetic field. He found that the plane of polarization of the light was rotated as it passed through the crystal.

In the same year he also discovered that all substances have magnetic properties to some degree. Some bodies tend to move in a magnetic field towards the stronger parts of the field; this effect he called "paramagnetism". Other bodies tend to move into the weak parts of the field; this he called diamagnetism.

His three volumes "Experimental Researches in Electricity" covering his discoveries from 1831-1855 are accepted as classics and have been described as "One of the richest treasuries of knowledge which has ever been presented to the world by a single intellect".

HONOURS

By now Faraday was a world famous figure and honours were showered upon him, but he declined a knighthood and the Presidency of the Royal Society for fear they would interfere with his experiments, and lecturing. His lectures to children at Christmas had become almost a national institution, two regular patrons being the Prince Consort and the young Prince of Wales. Commemorative Faraday lectures are still given at Christmas time today. They were introduced by Institute of Electrical Engineers in 1924 with the object of informing the general public about recent advances in the applications of electricity.

By J. E. Gregory

Faraday never relied on his memory, which was always bad. and wrote everything down, ideas, lecture notes and experiments. His diaries were later edited and published in 1932 in seven volumes.

Faraday's experimental work ended in 1855 when he retired. He shunned publicity preferring to live a simple Christian life. Since childhood he had belonged to a small religious sect, the Sandemanians and always found time to attend their meetings. At the age of thirty he had made a public confession of his faith.

Faraday delivered with some difficulty what was to be his last lecture at the Royal Institution in June 1862. He realised he was gradually becoming paralysed.

In 1858 Queen Victoria had placed at his disposal a Grace and Favour apartment in the precincts of Hampton Court and it was here that he died on August 25th, 1867, sitting quietly in his chair.

A grateful nation wanted to honour him with a national funeral at Westminster Abbey, but in accordance with his own wishes he was buried in perfect silence at Highgate Cemetery, London.

Diorama showing Faraday. in his laboratory.

Photograph: Science Museum, London.



ALMOST UNBELIEVABLE! Think of the year 1984 and what might be produced them—now get the fantastic ASTRAD 17 and SEE for yourself that the incredible Russians have done it all NOW! It's the radio perfectionist's dream come true! THIS ONE SUPERSEDES ALL EARLIER MODELS! It will probably make your present radio seem like a "crystal set"! Complete with optional battery eliminator for both battery and mains use! We're almost giving them away at only £20.75—a mere fraction of even today's Russian miracle price! We challenge you to compare performance and value price! We challenge you to compare performance and value with that of £80 radios! *Test 7 days—we'll refund instantly if you are not astounded after 7 days. Elegant black and chrome pricel finish facia, set in fabulous Cabinet built case—constructed of fine Russian hardwood in beautiful Teak Veneer finish prevents vibration, ensures purer and sweeter tone than ever! prevents vibration, ensures purer and sweeter tone than ever! Volume controlled from a whisper to a roar that would fill a hall! Much wider band spread, for absolute "pin-point" station selection! Plus "IMAGIC EYE" tuning level indicator for ultra perfect tuning sensitivity! Yes, the Russians have surpassed themselves, proving again their fantastic ability in the field of electronics and brilliantly reflecting their advanced micro-circuitry techniques in the field of spaceship and satellite communications. Yes, EVERY WAVEBAND instantly at your fingertips including Standard Long, Medlum, Short and Ultra Short Waves to cover the four corners of the earth 24 hours a day, including all normal transmissions, VHF, AM, FM, MW, LW, USW, plus local and new stations not yet operational and messages from all over the world! Expensive TURRET TUNER side control waveband selection unit (as used on exand messages from all over the world! Expensive TURRET TUNER side control waveband selection unit (as used on expensive T.V.'s!). Every waveband clicks into position giving incredible ease of station tuning! Genuine push-pull output! ON/OFF volume and separate Treble and Bass tone controls for utter perfection of reproduction and tone! Press-button dial illumination! Take it anywhere—runs economically on standard batteries (obtainable everywhere) or direct through battery eliminator from 220/240v AC mains supply. Internal ferrite rod aerial plus built-in "rotatable" telescopic aerial extending to 39ins approx. It's also a fabulous CAR RADIO. Can also be used through battension amplifier, tape recorder or public

39ins approx. It's also a fabulous CAR RADIO. Can also be used through extension amplifier, tape recorder or public address system. SIZE I dins x 10jins x 4jins overall approx. Magnificently designed, made to give years of perfect service. (U.K. service facilities and spares available for years and years to come, if ever necessary!). With WRITTEN GUARANTEE manual with simple operating instructions and circuit diagram. ONLY 210-75 (with mains! GUARANTEE manual with simple operating instructions and circuit diagram. ONLY 210-75 (with mains! GUARANTEE manual with simple DOX, POST, ETC. 50p. "BUT WAIT, for only 55p extra you get the sensational "COMPUTERISED" WORLD TUNING GUIDE (it enables you to time, pinpoint and get transmissions the whole world over—even a child can do it in a flash—It even lets you know when to tune into the U.K. when abroad. NO GUESSING! NO MESSING!) PLUS Standard 'longlife' batteries [1.15] (the acquirity earphone for personal listening, (Sorry—We cannot change these new radios tune into the U.R. when abroad, NO GUESSING! NO MESSING!) PLUS standard Ingline Datteries PLUS ultra sensitive earphone for personal listening, (Sorry—We cannot change these new radios for any earlier model purchased.) HURRY! Send today or call at either store, It's a chance of a lifetime that for any earlier model purchased.) HURRY! Send today or call at either store. It's a chance of a life nobody can afford to miss. SHOPERTUNITIES FOR BARGAINS!





FANTASTIC Brand spanking new. Another East European Miracle!

This incredible 2in-1 Radio! First elass makers—be-cause of our crazy price. contract etipulates we must BOT men-tion name! Beau-fully made, 9 x 3 x 21 Inches overx 22 Inches over-all approx. Every up-to-date tech-nological improve-ment. 15 SEMI-CONDUCTORS Translitors Dlodes and

and Stabilis FOUR WAVE-BANDS: Yes. VHF model with AM/FM Long and Short wavebands! Will get stations around the world, including Stan-dard Long, Medi-oral Short varu Long, Medl-um and Short Wave, also local and new station-tional to the con-tional to Bullt-In

Internal ferrite aerial plus 5 sestion 28in, awivel telescopic aerial, On/Of/volume and tone controls. Clear Station Selector Dial, Waveband selector! Equally wonderful in CAI or 10ME: TWO Tuning Dials for flat or upright use as flindrately RUSS OFF 12 YOUR BATTERY! (AS A PORTABLE it runs on standard batteries, PLUG IN 12 YOUR ADAPTOR JACK PROVIDED and automatically out out internal flatteries, using car battery on; but you him it is mirraculous Spanish of the MATT selector of the provided design of

Send quickly to our Tybridge Road address or call at either store. (COMMERCIAL TRAVELLERS PLEASE NOTE: Merchandising Office at Holborn stores.



Shopertunities 'thunder' ahead with an offer that's FANTASTIC (even by our standards! We've snapped up 500 mgm.firent machines. Latest sensation in the world of sound! First-class makers! Fabbloox VMF, AMf6M Radio AND Cassette Tape Recorder & Player combined and it also runs off standard batteries or malns. (Simple plug in the 2002/40v. AC line cord Record and play back anything, anywhere! Even tape direct from the Radio as you listen! RECOMMENDED RETAIL PRICE GENUINELY 444; WE OFFER AT ALMOST HALF PRICE! Wonderful features & Presbutton Keyboard Control Panel or latest MASTER SWITCH CONTROL! #'MAGIC EYE'' Visual Battery check/recording level indicator or built-in automatic Leveller! *Separate ON/OFF and HI-LO volume controls! *Meavy duty built-in speaker! *Earphone (for personal listening or "monitoring") and extension speaker sockets! *Remote control microphone! *Built-in swivel telescopic extension aerial (24in. approx)! Magnificently made case with carry handle. (DESIGNS VARY SLIGHT-LY.) Takes standard 30, 60, 90 or 120-minute Cassette Tape that are obtainable everywhere. The amazing built-in full circuit VHF, AMfFM Radio gives you superb clarity of tone. incredible stations selection. Unique ortating Station Selector Dial—get all local city and regional stations in every part of the country plus B.B.C. National, VIFF, Picks up dozen of foreign stations. Fabbulous in your car! You could pay & & & more for a Car Radio or Car Cassette player. ALONE! & 23 75, CARR, ETC. 35p. Complete with simple instructions, remote control microphone with on/off switch and microphone stand. WITH WRITTEN GUARANTEE, Send today or call at ether store. Shopertunities 'thunder' ahead with an offer that's FANTASTIC (eby our standards)! We've snapped up 500 megnificant machines. I about control BONUS OFFER: Batteries and Cassette Tape 25p extra if required.

Dept. EE/I3, 164 UXBRIDGE RD., LONDON, WIZ 8AQ (Thurs. 1, Fri. 7) (focing Shepherd's Bush Green). Also 37 High Holborn, London W.C.I (Thursday 7 p.m.), Both Mon. to Sat. 9 a.m.-6 p.m.

TECHNICAL TRAINING

in radio television and electronics

Whether you are a newcomer to radio and electronics, or are engaged in the industry and wish to prepare for a recognized examination, ICS can further your technical knowledge and provide the specialized training so essential to success. ICS have helped thousands of ambitious men to move up into higher paid jobs-they can help you too! Why not fill in the coupon below and find out how?

Many diploma and examination courses available, including expert coaching for:

- C. & G. Telecommunication Techns. Certs.
- Radio Amateurs' Examination
- General Radiocommunications Certificate.
- C. & G. Radio Servicing Theory.
- General Certificate of Education, etc. Now available, Colour T.V. Servicing

Examination Students coached until successful

SELF-BUILD RADIO COURSES

Learn as you build. You can learn both the theory and practice of valve and transistor circuits, and servicing work while building your own 5-valve receiver, transistor portable, and high-grade test instruments, all under expert tuition. Transistor Portable available as separate course.

POST THIS COUPON TODAY

tor full details of iCS courses in Radio, T.V. and Electronics

Ina	INTERNATIONAL
COR	RESPONDENCE SCHOOLS
Dept. No. RA26, Intertext He	ouse, Stawarts Road, London, SW8 4UJ
obilgation.	ICS prospectus—free and without
(state Subject or Exar	n.)
(Block Capitals Please)	AGE
ADDRESS	***************************************
	2/72
	,,,,,,,,,,,,,,,,,,,,,,,,,,,,,,,,,,,,,,,
Member of the ABCC	Accredited by the CACC

INTERNATIONAL CORRESPONDENCE



quite simply-the best

1/5 W (ra ½ W and ½ 10 Megs) 1 W (range	GE OF CARBO nge 4.7 ohms t W (range 4.7 e 4.7 ohms to	o 470K) lpeach ohms to lpeach lo Meg) 2peach	These Minia Film Resist factor. All Resistor over 4-7 Meg lower in price	ture High Stabillors have neglig s ± 5% (exce c). These Resistor e than most 10%	ible nois ^e pt values s are even
2 W (rang	e 4.7 ohms to		carbon comp	osition types.	
		Sp each			
	T POTENT				
Standard va	dues of pre-sets fr	rom 100 ohn	is to 5 Meg.		
	inlature			ure	. Sp each
	S PROFES				
Voltage	Capacitance	Price	Voltage	Capitance	Price
100v	0·1 µF	60	10v	22 uF	7p
100v	0·15 µF	60	10v	470 µP	11p
100v	0.22 uF	6p	16v	47 µF	79
100v	0-33 µF	99	25v	10/oF	79
100v	0·47 µF	10p	25 v	100 μF	9p
100v	0.68 uF	160	25▼	220 µF	11 p
250v	0.01 LF	69	25 v	470 µF	14p
250v	0.015 µF	δp	25v	1000 µP	22p
250v	0-022 µF	5p	25 v	2200 µF	42p
250v	0 033 µF	6p	35 v	4-7 µF	79
250v	0.047 LF	6p	35 v	220 µF	14p
250v	0 068 µF	6p	100v	10 μF	8p
250v	0·1 μF	6p	100v	22 µF	99
	·		100v	47 µF	14p
	SP	ECIA	OFFE	 R	

Bumper Bundle of power transistors capacitors and diodes.

Yours for only Retail value £5 £1 · 50 Offer valid for limited period only.

SEMICONDUCTORS

Here are just a few examples of our LOW Semiconductor prices. . . . Many more semicons available all at equally sensational prices NOW.

	1+	25 +	1	1+	25 +	1	+1	25 +
AC127	240	22p	BZY88C			OC76	22p	21p
AC128	19p	16p	Beries E12	!		OC170	34p	219
AC176	15p	18p	(2·7v-30·0	v) 10p	9p	1N4001	бр	5p
ACY18	18p	159	NKT210	24p	19p	1N4002	6р	δp
AD161	279	25p	NKT211	34p	19p	1N4003	79	6р
AD162	27p	259	NKT212	24p	19p	1N4004	8p	79
AF139	281	269	NKT213	349	10p	1N4005	10p	- Dy
BC107	9p	89	NKT214	19p	179	1N4006	129	119
BC108	89	79	NKT218	349	10p	1N4007	18p	16p
BC109	99	8,	NKT219	34p	107	1N4148	49	Sp.
BC147	89	7.0	NKT228	26p	20p	2N1302	16p	169
BC148	8p	70	NKT224	21p	19p	2N1304	21p	909
BC149	8p	79	NKT242	14p	12p	2N 1613	14p	18p
BCY70	149	18p	NKT243	51p	44p	2N1711	15p	14p
BCY71	209	19p	NKT401	70p	56p	2N2904	20y	289
BCY72	14p	18p	NKT402	759	50p	2N2905	24p	227
BDY20	91p	78p	NKT403	649	50p	2N2906	18p	18p
BFX29	34p	229	NKT453	419	83p	2N2907	227	21p
BFX 30	84p	28p	OA47	69	5 p	2N3053	178	16p
BFY50	199	189	OA79	6p	5 p	2N3054	48p	47p
BFY51	18p	179	OA90	5p	4p	2N3055	67p	639
BFY52	10p	189	OC70	12p	12p	(BD130)		

NUMEROUS OTHER ITEMS AVAILABLE INCLUDE:

RUMERCULS OTHER ITEMS AVAILABLE INCLUDE:
Britishes Comprehensive range of NS.P. Teggles writches and Rotary Wafer switch
kits (to enable you to make your ones switch to your own specification).
Copper laminals and all makerials available to make your own printed circuit boards.
Lamps and lamphodders for every requirement. Ready Bulk Circuits and Modules.
Jack Plugs and sockets.
Variety of speciality products.
Recording Tape.

ALL

All orders value £2 or over post free. Other orders please add 10p p & p. We
only sell new products—do not confuse with 'seconds' or surplus stock.
Because of our keen prices we regret the prices apply to U.K. and B.F.P.O.
addresses only. Please fill in the coupon end send with 10p (refundable on
ordering) for catalogue.

T. CORY (CALES) LIMITED DANS E.E.

CALLERS	Head Office, Hookstone Park, Harrogate, Yorkshire,
WELCOME	HG2 7BU.
MON.	Name
TO	Address
FRI.	
9-5.00	E.E.



End of Term Answers

Here are the answers to the test we set last month:

- (1) To make an npn sillcon transistor conduct, its base must be made 600mV positive with respect to its
- (2) Generally speaking, you can reverse the types of transistors in a circuit and reverse the power supply polarity to compensate, provided you reverse all transistors and all other parameters are identical. You cannot substitute silicon for germanium or vice-versa.
- (3) The power dissipation in TR1 is the potential difference between emitter and collector multiplied by the quiescent current flowing through the transistor.

First calculate
$$I_b = \frac{9 - 0.6}{33,600} = \frac{8.4}{33,600} = 0.25 \text{mA}$$

We now find $I_c = I_b \times h_{FE} = 0.25 \times 200 = 50 \text{mA}$ Voltage drop across R2 = $I_c \times R2 = 0.05 \times 100 = 5 \text{V}$ Therefore drop across TR1 = 9-5=4VThe power dissipation in TR1 is $= V \times I = 4 \times 0.05 =$

0.2W or 200mW

(4) (a) When the switch is opened, C1 tries to charge over the range of 9V. We want the time it takes to reach 4V. That is 5V from the fully charged state.

$$t = log_e \frac{V_{total}}{V_a} \times C \times R$$
 (See Teach-In Part 8)

so in our case
$$t = \log_e \frac{9}{5} \times 0.000001 \times 1,000,000$$

- = $\log_e 1.8 = 0.59$ seconds (b) It will take a longer time because as fast as the capacitor is being charged some of the charge will be leaking away.
- The charging time will be less if you increase the total driving voltage range.

$$t = \log_e \frac{18}{14} = \log_e 1.29 = 0.25$$
 seconds

- (5) The diode is sometimes needed to protect a transistor with low emitter/base reverse breakdown voltage. Its need is determined by this and supply voltage.
- (6) If the "mark" is 50mS the "space" will be $\frac{50 \times 1}{10} = 5$ mS so the total period is 55mS. Hence the frequency $\left(f = \frac{1}{t}\right)$ is $\frac{1}{0.055} = 18.2$ Hz.
- (7) 4V r.m.s. gives 4 x √2 volts peak which is 5.65V either positive or negative going about the +2V level. Therefore peak maximum positive is (2 + 5.65) = +7.65V and peak negative is (2 - 5.65) = -3.65V.
- (8) It would be better to use a germanium diode in a low voltage range meter. The 600mV forward drop of a silicon diode would be too significant in a range of 5V. For higher ranges greater than 30V, a silicon diode could be used without introducing significant error.
- (9) The answer is transformer (c). Note that you do not have to have separate windings to get transformer action. A centre tapped coil can behave just like a transformer.
- (10) Buy the 6.3V r.m.s. type. It will have a peak output of

6.3 x 1.414 = 8.8V. After rectification and smoothing the output will fall by about 600mV on medium loads. Sometimes you can compensate for this drop by using alternative mains tappings on the primary. Set for 210V if you want a high output, or 250V if you want a lower output.

(11) First calculate the reactance of the coil and total circuit impedance at each frequency, then use these values in a potential divide operation. We show the calculation at 50Hz and the straight answers at 100Hz and 200Hz.

At 50Hz $X_L = 2 \pi f L = 2 \times 3.142 \times 50 \times 1.5 = 472$ ohm $Z = \sqrt{(R^2 + X_L^2)} = \sqrt{(1,000,000 + 222,000)} =$ 1,100 ohms


Therefore $V_{\text{out}} = \frac{10 \times 472}{1,100} = 4.3 \text{V r.m.s.}$ at 50Hz

- At 100Hz $V_{\rm out}=6.85$ V r.m.s. and at 200Hz 8.8 V r.m.s. (12) One would use the class B stage because the quiescent current drawn is very low and hence very little power is wasted. If the volume is set low, battery power is conserved.
- (13) Class A output does not suffer from cross over distortion and hence, intrinsically, provides a better quality output but at the expense of a high quiescent power dissipation. In practice modern class B outputs give quite comparable quality outputs.
- (14) You would lose low frequency response (hence lose bass frequencies) because the low capacitance of the microphone presents very high impedance to current flow at low frequencies. There is a greater potential divide effect at low frequency when connected to a low impedance amplifier input.

If a high input impedance is used the proportionate reduction in signal level so caused is less significant. Ideally the input impedance of an amplifier for use with a crystal microphone should be about 10 times the impedance of the microphone.

- (15) Use the 15 ohm loudspeaker. You will not get maximum power coupling into it, but you will ensure that you do not exceed the current rating of the output transistors. As a general guide you can always use a loudspeaker having a higher impedance than that specified, but never use one that is lower.
- (16) The errors were:
 - (i) D1 was the wrong way round.
 - (ii) TR2 emitter and collector were connected the
 - wrong way round. (iii) The flying lead should have come from the positive rail.
 - TR3 should be an npn and not pnp transistor.
 - (v) C3 was shown the wrong way round. Typical values are R1, R2: 5.6 kilohm; R3: 100 kilohm;

R4: 330 ohm; C1, C2: 15,000pF; C3: 50µF; TR1, TR2, TR3: BC108; D1, D2: OA91, LS1: 35 ohm; B1: 9V. For unity mark/space ratio at 500Hz, Rf should be 100 kilohms but it can be varied between 22 kilohms and 470 kilohms to produce different frequency notes.



Temperature Measurement

In the August 1972 Editorial of E.E., reference is made of using the old British symbol for the resistor. I agree with the comment that the zigzag is superior to the oblong box, also for my own use I shall still think of c/s, Kc/s, Mc/s etc, rather than Hz, as I think c/s describes the frequency of alternating current far better than Hz.

Referring to the thermistor used in the Weather Station project, as I understand, it will give the temperature of the sunshine if placed in the sun, which will be higher than conventional themometers in a proper ventilated screen four feet above bare earth and at least four feet away from any building or tree. This should be borne in mind if comparing such a temperature reading with those published in local evening papers as these are usually taken from thermometers in proper ventilated screens.

If placed in the shade of a tree so that the sun did not shine on it at all during the day the reading would then be nearer to that of a thermometer in a proper screen, although if used in the complete station, the unit (whole) would have to lie in an open space to record wind direction

and speed.

C. W. Hockney Yorkshire.

Soldering

Your beginners series Teach-In suggests that in soldering, the soldering iron is applied to the work, and when the joint is sufficiently heated the solder applied to the joint i.e. the heated metal melting the solder. I have made reference to a book called "Soldering Handbook" which is (or was) published in association with Multicore solders. The book describes a similar technique to that which is printed on Multi-core solder packets. This is as follows:

"Applying the iron directly to the work to heat it is very inefficient, and merely oxidises the workpiece surfaces making them more difficult to solder. It is much better to apply cored solder to the work, and then melt the solder with the iron; this is the most efficient way of heating the work, by letting the solder and flux carry the heat from the soldering bit to the workpiece surface

Multicore solders have this information in their packets so I am sure you will agree with me in saying that they must know what they are talking about!

There is a tremendous amount of confusion concerning soldering and its application, and in the case of beginners starting off on this hobby, it is surely very important that they learn in the correct manner. But which is the correct manner? I myself have

been very confused and doubtful to whether my joints are of an acceptable quality, and I have been involved in electronic work for several years. So when it comes to beginners, a simple direct method should be employed where they definitely know what they are doing and given an assurance of good results.

Please comment on the two methods given, I feel the latter is the better but you may differ in opinion. Soldering being such an important part of electronics it is surely very important that beginners are taught correctly.

Paul Carvill Wimbledon.

In our article on soldering (November 1971 issue—now unavailable) we said "A good soldered joint is made by first 'tinning' both surfaces . . . Unfortunately, copper oxidises very easily when heated . . . To prevent this oxidation we have to use a flux and this is contained in cores running through the length of the solder.

We went on to say, "The soldering iron, carrying a small amount of solder to help thermal contact, is then touched on the area to re-melt the solder on the surface and at the same time a small extra amount of cored solder is applied which runs into the joint."

As you have pointed out we did say that you should tin the wires by heating them with the iron and touching the solder on the wire. Provided the iron is carrying a small amount of solder to help thermal contact we believe this is better than melting the solder with the iron.

It is very easy for a beginner to melt the solder, without heating the job enough to ensure that the solder dissolves some of the copper wire and makes a good joint. If however the wire is heated until it melts the solder (using the solder on the iron to aid heat transfer) then the joint will be properly made.

Wavelength

In your radio tuner article, you stated that Radio 2, on long wave is on 200 metres. In fact 200 metres is the h.f. end of the medium wave band, Radio being on 1500 metres, 200 kHz.

Are there any plans for valve equipment which I notice your magazine has not published.

K. Haley Newcastle.

At present we do not intend to publish articles describing equipment using valves.

If you write to us for advice, and wish to have a personal reply you must include a s.a.e. Unfortunately, we cannot prepare special designs, circuits or wiring diagrams to meet individual requirements, nor can we supply back issues or answer queries concerning commercial equipment, or subjects or designs not published by us.

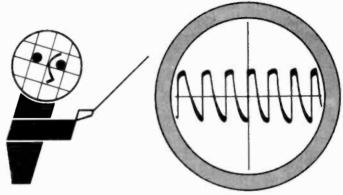
For all technical and editorial matters, write to: The Editor, Everyday Electronics, Fleetway House, Farringdon Street, London, E.C.4. Phone 01-634 4452.

For all enquiries concerning advertisements or advertisers write to: The Advertisement Manager, Everyday Electronics, at the above address. Phone 01-634 4202.

electronics really mastered

... practical ... visual ... exciting!

no previous knowledge no unnecessary theory no "maths"





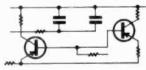
BUILD, SEE AND LEARN

step by step, we take you through all the fundamentals of electronics and show how easily the subject can be mastered. Write for the free brochure now which explains our system.

1/ BUILD AN OSCILLOSCOPE

You learn how to build an oscilloscope which remains your property. With it, you will become familiar with all the components used in electronics.

2/ READ, DRAW AND UNDERSTAND CIRCUIT DIAGRAMS



as used currently in the various fields of electronics.

3/ CARRY OUT
OVER
40 EXPERIMENTS
ON BASIC ELECTRONIC
CIRCUITS & SEE HOW
THEY WORK, including:

RAPY

valve experiments, translstor experiments amplifiers, oscillators, signal tracer, photo electric circuit, computer circuit, basic radio receiver, electronic switch, simple transmitter, a.c. experiments, d.c. experiments, simple counter, time delay circuit, servicing procedures.

This new style course will enable anyone to really understand electronics by a modern, practical and visual method—no maths, and a minimum of theory—no previous knowledge required. It will also enable anyone to understand how to test, service and maintain all types of electronic equipment, radio and TV receivers. etc.

FREE POST NOW for BROCHURE

or write if you prefer not to cut page

To: BRITISH NATIONAL RADIO & ELECTRONICS SCHOOL,

P.O. Box 156, JERSEY. Please send your free brochure, without obligation, to:

STUART PEARCE CROPMELL we do not employ representatives

NAME HOUSE SELSTON LANE ANNE PLOOK CAPS

ADDRESS WOOD HOUSE NOTES NOT THE PLEASE EEL 112

special free gift also to all our students

Eliminators



9 volt € 20mA (PP3)	£1.25
6 volt € 50mA	£1.50
9 volt € 50mA	£1.50
6 + 6 volt, 50m A	£2,50
9 + 9 volt, 50mA	£2.50
7% volt for cassette recorders	£2.00
6, 7½ or 9 volt	£3.00
3, 4½, 6, 7½, 9, 12 @ 500mA	£3,99
Car Battery Converter fully stabilised to	provide
6, 7½ or 9 volts (illustrated)	£4,99
(p. & p. 15p. on all types)	

Sockets



14 and 16 pin 160

(including ZIG-ZAG)



Complete Kit (inc. Teak Case) £28.50 P&P

2.0 Watts per channel integrated stereo amplifier developed by engineers of 'Texas Instruments Ltd.'
This designer approved kit, has a state-of-the-art specification, including distortion of only 0.09% at
20 Watts into 8 ohms and a bandwidth of 5 – 35,000 at – 3db. The sermiconductor compliment of
this superb kit includes no less than 6 integrated cliciusts, 10 Silicon transistors, 4 rectifiers and
2 zeners. Controls include bass, treble; volume; balance; on/off; 'on' indicator, headph-ine sockets,
scratch filter; rumble filter; inputs for magnetic phono; tuner, aux or tape; tape head etc; input;
selector, mono/stereo switch.

The construction of this kit was featured in 'Practical Wirelem'
May - Aug. 1972.

Veroboard

	Cop	Plain	
	0.1"	0.15"	0.15"
29" x 1" 29" x 35" 29" x 5" 35" x 35" 35" x 5" 17" x 29" 17" x 35" 17" x 5"	6p 20p 24p 24p 27p 67p 90p	6p 16p (9) 21p (7) 21p (8) 27p (10) 50p 70p	- 10p 12p - 17p 37p 52p 75p
Spot-face Cutter Pin Insertion To Terminal Pins	ol 47p	per pack of 36	

Aluminium Boxes

Including beseplate and screws

No.	L.	W.	D.	Price	р, & р.
		1			p p.
(7)	2%"	x 54"	x 135"	35p	Вp
(8)	4"	x 4"	x 135"	35p	8р
(9)	4"	x 2%"	x 11/2"	35p	8p
(10)	4"	x 516"	x 11/2"	40p	8p
11	4"	x 215"	x 2"	35p	8p
12	3"	x 2"	x I"	32p	9p
13	6"	x 4"	x 2"	50p	10p
14		x 5"		58p	12p
15			x 3"	75p	18p
16			x 3"	85p	20p

Resistors

½ watt 5% Carbon Film — low noise Hi-Stabs All E24 values 1p. each plus p. & p. 7p. for up to 50 Resistors and a further 2p for each additional 50. Deduct 33 1/3% for 100 of one type or 25% for mixed orders over £1 in value

I Watt	1076 Caroon Compo	MILION	.эр.	6 SCH
2 watt	10% Carbon Compo	sition	6p.	each
2% W	5% Wire wound		9p.	each
5 W	Wire wound		9p.	each
10 W	Wire wound		LOp.	each
plus p. &	p. 7p. for up to 25	resistors	plus	1 p.
for each	additional 25.			

Semiconductors

AC107 25p AF239	30p BF197 15p 2N1304 22p AA120 9p
AC126 17p BC107	10p BU105 EZ 2N1893 30p AA129 9p
AC127 15p BC108	10p MPF102 40p 2N2926 10p BA100 15p
AC128 15p BC109	10p MPF103 37p 2N3053 23p BA154 13p
AC176 20p BC147	10p MPF104 37p 2N3055 49p BA155 14p
AC187 25p BC148	10p MPF105 40p 2N3702 12p BA156 15p
AC187K 25p BC149	10p MPF106 45p 2N3704 17p OA47 10p
AC188 25p BC157	12p OC28 40p 2N3819 35p OA79 9p
AC188K 25p BC158	10p OC35 40p IN914) OART 7n
AD140 40p BC159	12p OC44 15p IN4148) 6p OA90 7p
AD149 40p BC169	15p OC45 15p IN4001 6p OA91 7p
AD1611.0 BF180	25p OC71 LIp IN4002 7p OA200 10p
AD161) 60p BF180 AD162) BF181	30p OC72 17p 1N4003 8p OA202 10p
AF114 18p BF184	25p OC170 23p IN4004 8p SL403D £1.50
AF115 18p BF185	25p OC171 30p 1N4005 10p µA709C 45p
AFI16 18p BF194	
AF117 18p BF195	15p 2N706 12p 1N4007 15p #A741C 50p
AF139 28p BF196	
20p	The second of the second

Thermistors



\	- ,
R53	£1.3
VA1005	15
VA1026	13
VA1033	13
CZI	15
CZ4	13
CZ13A	13
GL16	0.13
GL23	0.13
A I S B	75

Heat Sinks



l3p



LOD

TOS TOI8

DIP10/2

for SL403D

electronics

Capacitors

Mylar		-	100Y	80)/(5
1000pf 2000pf	2p 2p	0.04μF 0.05μF	3p 3p	Volt. 2.5	age 4	6.
5000pf 0.01µF	2p	J.068هF	4p	Cape	city (μF
0.01µF	3р 3р	0.1μF 0.2μF	4p 5p			
				10	8	6.

Polystyrene - 160V

10pf to 10,000pf all 3p, each in multiples of 10, 15, 22, 33, 47 & 68.

Mullard C280-250V

0.01µF	3р	0.22µF	5p
0.015µF	3р	0.33µF	615p
0.022µF	3р	0.47µF	8p
0.033µF	3р	0.68µF	llp
0.047µF	Зр	1µF	13p
0.068µF	31/sp	1.5µF	20p
0.1µF	4p	2.2µF	24p
0.15µF	40		

Mullard C281 - 400V

0.01µF	41/ap	0.1µF	7 p
0.015µF	41/sp	0.15µF	8p
0.022µF	4½p	0.22µF	1 Op
0.033µF	51/ap	0.33µF	14p
0.047µF	6р	0.47µF	15p
0.068µF	6р	-	

Mullard C426.015 all 6p each

					_	_ '	
Voltu 2.5	uge 4	6.4	10 10	16 16	25 25	40 40	63 64
Cape	city μ	F	22 47 100 220	15 68 150	10 22 47 100 150	6.8 47 100	1 2.2 4.7 10
10 40 80 160 320 500	8 32 64 125 250 400	6.4 25 50 100 200 320	4 16 32 64 125 200	2.5 10 20 40 80 125	1.6 6.4 12.5 25 50 80	1 4 8 16 32 50	0.64 2.5 5 10 20 32

Mullard C437 & 017

2.5	4	6.4	10	16	25	40	64	
1000	800	640	400	250	160	100	64	8р
1600	1250	1000	640	400	250	160	100	10
2500	2000	1600	1000	640	400	250	160	130
4000	3200	2500	1600	1000	640	400	250	16p
			470		220			10
					470			120
- 4			1500	1000	680	470	/	18p
						1		
					4	£ 2		
		H			- U	Y		
		600						

We also hold	
Mullard C333 ceramics 1.8pf 330pf 63V,	5p
Silvered Mica 1%; 500V, 2.2pf - 820pt	7p
Feedthrough ceramic 1000pf; 350V	5p
Disc ceramics, monolithic ceramic, high	
voltage types, tantalums etc.	

Mullard C431

10	16	25	40	64	
2000	1250	800	500	320	33p
3200	2000	1250	800	500	40p
5000	3200	2000	1250	800	50p
10000	6400	4000	2500	1600	74p
16000	10000	6400	4000	2500	93p

HT Floctroluties

1; 2; 4; 8µF	450V	14p
16μF	450V	15p
32µF	450V	20p
fo. F	3600/	20-

TV & Radio Types

8 + 8µF; 450 V.W 18p 32 + 32µF, 350 V.W 2 8 + 16µF; 450 V.W 20p 32 + 32µF, 450 V.W 4 16 + 16µF; 450 V.W 25p 50 + 50µF; 350 V.W 3 16 + 100 + 100 + 300µF; 275 V.W £1.2 32 + 100 + 125 + 200µF; 275 V.W £1.2 100 + 100 + 100 + 150 + 150µF; 370 V.W £1.2 100 + 100 + 200 + 300µF; 275 V.W £1.2 100 + 100 + 200 + 300µF; 275 V.W £1.2 100 + 100 + 200 + 300µF; 275 V.W £1.2 100 + 200 + 200µF; 300 V.W 51 100 + 200 + 200µF; 300 V.W £1 100 + 200 + 200µF; 300 V.W £1 100 + 200µF
--

MAIL ORDERS' Where no p. & p. charge is shown, a minimum of 7p. applies. P. & P. on overeas orders is charged at cost ADDRESS TO: Mail Order Drpt., 56, Fortis Green Road, London, N10 3HN. TELEPHONE: 01-883 3705

Potentiometers



5KΩ	50KΩ	500KΩ		
10K 🗯	100KΩ	IMΩ		
25KΩ	250KΩ	2МΩ		
log or lin l	em switch		12p	
log or lin v	vith switch		24p	
dual less s	witch		40p	
dual with switch 10K, 100K & 1M log only				
10K log +	10K antilog les	s switch	40p	

Slider Pots

Single 10K 25K 50K	Dual 10 + 10K 25 + 25K 50 + 50K	log or
100K 30p	100 + 100K 50p	lim
Knobs	10p.	





Vertical or Horizontal 0.1 watt 5p 0.25 watt 7p 100 1K 10K 1 TOOK 114 2.5K 2.5M 250 25 K 250K 5K 500K 5M

Vhytake the risk?

of damage to expensive transistors and integrated circuits, when soldering?

> **Use Antex low-leakage** soldering irons



The leakage current of the NEW X25 is only a few microamps and cannot harm the most delicate equipment even when soldered "live" Tested at 1500v. A.C. This 25 watt iron with it's truly remarkable heat-capacity will easily "out-solder" any conventionally made 40 and 60 watt soldering irons, due to its unique construction advantages. Fitted long-life iron-coated bit 1/8"

Totally enclosed element in ceramic and steel shaft Bits do not "freeze" and can easily be removed

Model CCN 220 volts or 240 volts

The 15 watt miniature model CCN. also has negligible leakage. Test voltage 4000v. A.C. Totally enclosed element in ceramic shaft. Fitted long-life iron-coated bit 3/32"

> 4 other bits available 1/8", 3/16" 1/4" and 1/16"

PRICE: £1.80 (rec. retail)

OR Fitted with triple-coated, (iron, nickel and Chromium) bit 1/8"

PRICE: £1.95 (rec. retail)

and 3/32", heat sink, solder, stand

Suitable for production work and as a general purpose iron

2 other bits available 3/32" and 3/16".

A SELECTION OF OTHER SOLDERING EQUIPMENT.

PRICE: £1.75 (rec. retail)

MODEL CN

Miniature 15 watt soldering iron fitted 3/32" ironcoated bit. Many other bits available from 3/64" to 3/16". Voltages 240, 220, 110, 50 or 24

PRICE: £1.70 (rec. retail)

MODEL CN2

Miniature 15 watt soldering iron fitted with nickel plated bit 3/32". Voltages 240 or 220. PRICE: £1.70 (rec. retail)



18 Watt miniature iron, fitted with long life ironcoated bit 3/32". Voltages 240, 220 or 110. PRICE. £1.83 (rec. retail)

MODEL contains 15 Watt miniature iron fitted SK.1 KIT with 3/16" bit, 2 spare bits 5/32"

and "How to Solder" booklet. PRICE £2.75 (Rec. retail)

MODEL SK.2 KIT

contains 15 Watt miniature iron fitted with 3/16" bit. 2 spare bits 5/32" and 3/32"

heat sink, solder and booklet"How to Solder



PRICE £2.40

MODEL (Rec. retail) MES.KIT Battery-operated 12v. 25 watt iron fitted with 15' lead and 2 heavy clips

for connection to car battery. Packed in strong

plastic wallet with booklet "How to Solder." PRICE £1.95

(A)N)T)EXX

From radio or electrical dealers. car accessory shops or, in case of difficulty direct from:-

ANTEX LTD. FREEPOST

(no stamp required) Plymouth PL1 1BR Tel: 0752 67377

Please send the ANTEX
 colour catalogue.
Please send the following

enclose cheque/P.O./Cash Giro No. 2581000)	
NAME	
ADDRESS	

BODINE TYPE N.C.I. GEARED MOTOR

BODINE TYPE N.C.I. GEARED MOTOR
(Type 1) 71 r.p.m.
Torque 101b. inch.
Reversible. 1/70th h.p.
28 r.p.m. Torque 201b
inch. Reversible. 1/80th
h.p., 50 cycle, 0-28 amp.
15V a.c. Supplied complete with transformer for 220/240V a.c. input. Price, either type £1-30 plus 35p P. & P. or less transformer £2-25 plus 27p P. & P.

former 42-25 plus 27p P. & P.
CONSTANT SPEED, PRECISION MADE 6 VOLT D.C.
GOVERNED MOTOR
Seven pole armature, ballrace bearing, 2,750 r.p.m. Length 2#, Dia
#, Shaft length #, Shaft dia. 5/64,
No load 40 mA. Normal load 350
mA. Price 61-25 P. & P. 10p.



230Y/240Y COMPACT SYNCHRONOUS **GEARED MOTORS**

Manufactured by either Sangamo, Haydon or Smith, Built-in gearbox.

5 R.P.M. A/cw | R.P.H. A/cw | 9 R.P.H. cw | 2 R.P.H. cw | 2 R.P.H. cw | 3 R.P.H. cw | 3

PARVALUX TYPE SD2. 200/250 VOLT
A.C. D.C. HIGH SPEED MOTOR
Speed 9,000 r.p.m. if
used with built in governor,
or variable speed over a wide
range if used in conjunction with
our Dimmer Switch, illustrated
below. PRICE: £11-57 P. & P. 25p
Other models available on request.



s available on request.

600 WATT DIM MER
Easily fitted. Fully guaranteed
by makers. Will control up to
600V of all lights except fluorascent at mains voltage.
Complete with simple instructions. Ø lind. P. & P.

PROGRAMME TIMERS

240v A.C. 5 r.p.m. motor. 2 models available with either 10 cams or 15 cams. Each ca

15 cams. Each cam operating a 10 amp clo micro switch. Cams are individually variable, allowing innumerable combinations. Ideally suited for machinery control, automation, etc. Also in the field of entertainment, for chaser lights, animated displays, etc. NEW 10 cam £4.75 p. & p. 25p. 15 cam £3.75 p. & p. 25p.



ELECTRONIC ORGAN KIT

Easy to build. Solid State. Two full octave (less sharps and flats). Fitted hardwood case. Powered by two penlite 1½V batteries. Complete set of parts including speaker, etc., together with full instructions and 10 tunes. Price £3-00. P. & P. 22p. 50 in 1 ELECTRONIC PROJECT

50 in 1 ELECTRONIC PROJECT
50 easy to build Projects. No soldering, no special tools required. The
kit includes Speaker, Meter, Relay,
Transformer, plus a host of other
components and a 56-page instruction
leasifet. Some examples of the 50
possible Projects are: Sound Level
Meter, 2 Transistor Radio, Amplifier,
etc. Price 67-75. P. & P. 30p.

CRYSTAL RADIO KIT

Complete set of parts, including: Complete set of parts, including: Crystal Diode, Ferrite Aerial, Drilled Chassis, and Personal Ear Piece. No soldering, easy to build, full step by step instruction. £1-75 inc. post.

VENNER Electric Time Switch
200/250V Ex. GPO. Tested. Manually
set 2 on, 2 off every 24h. Overrides
switch: 10A £2.75, 15A £3.23,
20A £3.75, 30A £3.95, P. & P. 20p.
Also available with solar dial ONd
dusk, OFF dawn. Price as above.

VARIABLE VOLTAGE TRANSFORMERS

Superior Quality Precision Made

100 WATT. I ohm, IOA; 5 ohm, 4·7A; 100 ohm, 3A; 25 ohm, 2A; 50 ohm, I·4A; 100 ohm, 1A; 250 ohm, 0·7A; 500 ohm, 0·4SA; I kΩ, 280 mA; I·5 kΩ, 230mA; 2·5 kΩ, 0·2A; 3·5kΩ, 165mA 5·kΩ, 140mA, Diameter 3∤in Shaft length ¾in, dia. ¾ in. All at 61-65 each. P. & P. 7-†p.

50 WATT. I/5/10/25/50/100/250/500/1k/I·5k/2·5k/5kΩ. All at 61-15 each. P. & P. 7†p.

23 WATT. 10/25/50/100/250/300/500/1k/I·5k/2·5k/3·5kΩ. All at 70p each. P. & P. 7†p.

STROBE! STROBE!

Build a Strobe Unit, using the latest type Xenon white light flash tube. Solid state timing and triggering circuit. 230/250V a.c. operation. EXPERIMENTERS' ECONOMY KIT Speed adjustable I to 36 Flash per sec. All electronic components including Veroboard S.C.R. Unijunction Xenon Tube and instructions £6-30, plus 25p P. & P. NEW INDUSTRIAL KIT Ideally suitable for schools, laboratories, etc. Roller tiprinted circuit. New trigger coil, plastic thyristor. Speed adjustable 1-80 f.p.s. Price £10-50, P. & P. S0p. HV_L YGMT STRORE MK 111

Speed adjustable 1-80 f.p.s. Price £10-50. P. & P. 50p. HY-LYGHT STROBE MK 111 Designed and produced for use in large halls and utilises a silica tube printed circuit. Speed adjustable 0-30 f.p.s. Light output approx. 4 joules. £12-00. P. & P. 50p. SPECIALLY DESIGNED. FULLY VENTILATED METAL CASE. Including reflector. £4-00 P. & P. 45p. Post paid with kit.

THE 'SUPER' HY-LYGHT KIT

Approx. four times the light output of our well proven Hy-Lyght strobe. Incorporating:

• Variable speed from 1-23 flash per sec.

• Reactor control circuit producing an intense white light. Never before a Strobe Kit with so HIGH an output at so LOW a price. ONLY 420 plus 75p P. & P.

ATTRACTIVE. ROBUST, FULLY VENTILATED METAL CASE specially designed for the Super Hy-Lyght Kit including reflector 67-00 P. & P. 45p.

7-Inch POLISHED REFLECTOR
Ideally suited for above Strobe kits. Price 53p, P. & P.

13p or post paid with kits.

6 IN COLOUR WHEEL as used for disco lighting effects etc. 45·75 incl. P. & P. can be operated from our prom synchronous motor 75p incl. P. & P.

RELAYS New SIEMENS PLESSEY, etc. Miniature Relays at competitive prices.

1	2	3	4	'	2	3	4
410 700 700 700 700	3-6 9-12 10-18 16-24 16-24 12-24 6-12 22-30	2 c/o 2 c/o 4 c/o 4 M 2B 4 c/o 2 c/o 1 c/o HD 6 c/o	63p 78p 63p	700 1,250 2,500 2,400 9,000	15-35 16-24 24-36 36-45 30-48 40-70 85-110	2 c/o HD 6M 4 c/o 6M 4 c/o 2 c/o 6M	73p° 65p° 63p° 63p° 50p° 50p°

(I) Coil ohms; (2) Working d.c. volts; (3) Contracts; (4) Price (HD) Heavy Duty. All Post Paid. *Including Base.

12 VOLT D.C. RELAY 140 OHM COIL

Three sets c/o contacts rated at 5 amps. 78p incl. P. & P. (Similar to illustration below.)

OIAMOND H 230 VOLT A.C. RELAYS
Three sets c/o contacts rated at 5 amps.
Price: 30p P & P 10p. (100 lots £40-00 incl.
P & P.) (UNUSED)

'KEY SWITCH' 230 VOLT A.C. REL One set c/o contacts rated at 7-5 amps. BOXED, Price: 40p. P & P 5p .(100 lots £32-00 incl. P & P.)

MINIATURE LATCHING RELAY
Manufactured by Clare-Elliott Ltd. (Type F). 2 c/o permanent
latching in either direction. Coil 1150 ohm, 15-30 Volt D.C.
Size if high & wide, ["thick, Complete with 3" leads. New 73p.
incl. P. & P.



MICRO SWITCH—very special offer
5 amp clo contacts. Fitted with removable
push button assembly. Ex. P.O. 20 for £1
inc. post. (Min. order 20).

"HONEYWELL" LEVER
OPERATED MICRO SWITCH
15 amps. 250 volt A.C. clo contacts.
NEW in maker's Carton, Price: 10 for
£1.90 incl. P. & P.



All Mail Orders-Also Callers-Ample Parking Space Dept. E.E. 57 Bridgman Road, Chiswick, London, W4 5BB Phone 01-995 (560) SHOWROOM NOW OPEN MON.-FRI. Personal callers only. Open Sat. 9 LITTLE NEWPORT ST. LONDON WC2H 7JJ 01-437 0576

SINCLAIR PROJECT 60

£3-50 Z50 £4-25 D75 £3-97 PZB £6-26

PZ8 with trans £7-68 Stereo 60 #7-86 AFU £4:50 Project 605 £19-66

PROJECT 60 KIT

Our extremely popular kit contains the extra capacitors. DIN plugs and sockets, cables and fuse holder needed to complete Project 60.

S-DECS AND T-DECS

S-DECS £1-40 T-DECS £2-80 44-DEC A 63-00 Official credit orders from educational stabilshments welcome.



SINCLAIR SUPER IC12

Complete with free printed circuit board and 44 page instruction book.

ONLY £1 - 80

KITS OF PARTS FOR THE IC12 Includes all parts for the printed circuit and volume bass and trable controls needed to complete the mono version £1-39. Stereo version with balance control £3-69.

POWER UNITS FOR THE (C12 A set of components to construct a 30V, 0·5 Amp power supply £2:27. Also suitable Sinclair PZS fully constructed £3:57.

SWANLEY ELECTRONICS 32 Goldsel Road, Swanley, Kent

Mail order only. Postage 10p per item. Our Hi-Fi colour catalogue is 10p post free,

EX COMPUTER PRINTED CIRCUIT PANELS $2\ln \times 4\ln$ packed with semi-conductors and top quality resistors, capacitors, diodes, etc. Our price 10 boards 50p, P. & P. 7p, With a guaranteed minimum of 35 transistors. Data on transistors

SPECIAL BARGAIN PACK, 25 boards for \$1. P. & P. 18p. With a guaranteed minimum of 85 transistors. Data on transistors included.

PANKLS with 2 power transistors similar to OC28 on each board—components 2 boards (4×OC28) 50p, P. & P. 6p.

9 OA5, 3 OA10, 3 Pot Cores, 26 Resistors, 14 Capacitors, 3 GET 872, 3 GET 872B, 1 GET 875. All long leaded on panels 13in×4in. 4 for £1, P. & P. 25p.

709C OPERATIONAL AMPLIFIER TO5 8 lead I.C. 1 off 50p. 50 off 35p. 100 off 90p.

250 MIXED RESISTORS

} and } watt.

62p

150 MIXED HI STABS 1. and 1 watt 5% and better.

62p

QUARTZ HALOGEN BULBS

With long leads. 12V 55W for car projectors, etc. 50p each, P. & P. 5p. spot lights,

GPO EXTENSION TELEPHONES with dial but without bell. 359 each, P. & P. 30p, \$1.75 for 2, P. & P. 50p.

BARGAIN RELAY OFFER

Single pole change over allver contactions. 2.5k Ω coll. 8 for 50p, P. & P. 5p.

KEYTRONICS mail order only

44 EARLS COURT ROAD

LONDON, W.8

01-478 8499

FOR RAPID SERVICE

GARLAND BROS. LTD. DEPTFORD BROADWAY, LONDON, SE8 4QN

TRANSFORMERS

all with 0-250 Volt primaries
Miniature
MM6 6V, 500mA + 6V, 500mA
MM12 12V, 250mA + 12V, 250mA
MM20 20V, 150mA + 20V, 150mA
£1:29 plus 13p p. & p.

L.T. LTI 6-3V, 1-5A—75p plus 18p p. & p. LT2 6-3V, 3A—80p plus 26p p. & p. LT3 12V, 1-5A—80p plus 26p p. & p. LT4 12V, 3A—£1-32 plus 30p LT5 9-0-9V, 0-5A-75p plus LTG 12-0-12V, 1A-95p plus 21p p. & p. LTG 12-0-12V, 1A-95p plus 26p p. & p. LT7 30-0-30V, 1A-£1-87 plus 30p p. & p. Multi-tapped

Multi-tapped MT30/2 0-12-15-20-24-30V, 2A-£1-95 plus 30p p. 8 p. MT60/1 0-5-20-30-40-60V, IA-61-97 plus 30p p. & p. MT60/2 0-5-20-30-40-60V, 2A— 62-90 plus 34p p. & p.

CT/01 IA—£1 plus 26p p. & p. CT/02 2A—£1-25 plus 30p p. & p. CT/03 4A—£1-50 plus 30p p. & p. Secondaries—0-5-11-17V.

SEMICONDUCTORS, etc. Zeners—400mW, 15p; 1-5W, 22½p L.D.R.—ORP12, 56p S.C.R.—400 P.I.V., 3-0A, 57p Bridge rectifer—40 P.I.V., 1-5A, 50p

50p
8ridge rectifier—200 P.I.V., 2·0A,
50p
50p
D.I.L. I.C. sockets—6p
D.I.L. I.C. sockets—14 pin, 20p
16 pin, 20p
N.4001—50 P.I.V., I·0A, 6p
IN.4002—100 P.I.V., I·0A, 7p
IN.4003—200 P.I.V., I·0A, 8p
IN.4003—600 P.I.V., I·0A, 12p

ALUMINIUM BOXES

ALUMINIUM BOXES
Type L. W. D. Price p. 8. 1
GB7 * 5 ½in 2½in 1½in 38p 15;
GB8 * 4 in 4in 1½in 38p 15;
GB9 * 4in 2½in 1½in 38p 15;
GB10 * 5½ln 4in 1½in 38p 13;
GB10 * 5½ln 4in 1½in 44p 18;
GB11 4in 2½in 2in 38p 13;
GB13 6in 4in 12in 33p 13;
GB13 6in 4in 12in 33p 13;
GB13 6in 4in 2in 32p 18;
GB15 8in 6in 3in 81p 26;
GB15 8in 6in 3in 81p 26;
GB16 10in 7in 3in 92p 26;
These sizes fit Type GB7 * GB8 * GB9 * GB10* GB10* GB12 GB13 GB14 GB15 GB16 13p 13p 13p 18p 19p 26p 26p standard veroboards

EQUIPMENT CASES

with sloping front panel
Type H. W. D. Price p.& p.
SFI 2in 5½ in 2½ in 45p 12p
SF2 2in 7½ in 3½ in 60p 16p
SF3 2in 9½ in 4½ in 75p 19p
Plain aluminium.
Stove enamelled

silver-grey ham-mer finished, 20p

CONSOLE CASES



VEROBOARD

	0.1	0.15
Size	matrix	matrix
24in × 32in	22p	16p
2tin × 5in	24p	25p
3fin × 3fin	24p	25p
32 in 5 in	27p	29p
17in × 24in	75p	57p
17in × 3 in	41	75p

ELECTROLYTICS

144	420 A	IVD	1.000MP X3 A	4/P
2µF	450V	20p	1,000µF 50V	39p
4MF	350V	I4p	2,000µF 25V	36p
BuF	450V	16p	2,000µF 50V	53p
16uF	450V	17p	2.500uF 25V	45p
25µF	25V	7 p	2,500µF 50V	60p
25µF	50V	8p	3,000µF 25V	48p
324F	450V	24p	5,000µF 25V	55p
504F	50V	10p	5.000µF 50V	98p
100µF	25V	10p	8-84F 450V	18p
100µF	50V	10p	8-16µF 450V	20p
250µF	25V	12p	16-16µF 450V	27p
250µF	50 V	17p	16-324F 450V	63p
500µF	25 V	180	32-324F 450V	49p
500uF	SOV	250	50-50µF 350V	380

THE PROPERTY OF VEHICLE

MINI	AIU	IKE	ELECIROL		. 3
LuF	63V	6p	47µF	16V	7p
2-2µF	63V	6p	47µF	25V	60
3-3µF	63V	6p	58µF	16V	6p
4-7µF	63V	6p	100µF	IOV	6p
8µF	40 V	7 p	220µF	16V	7 p
10µF	25V	6p	330µF	16V	110
10µF	64V	7p	470µF	IOV	Hp
16µF	40 V	7p	1.000µF	16V	190
	15V	7 p	1.500µF	16V	23p
30µF	13 4	/ P	1,500µ1		

CASSETTE OWNERS!

For Philips and similar cassette recorders. PU12 Power unit for connection to 12V + or - E car electrical systems, giving 7½V, stabilised £3.25

PU14 As above but switched for £5.10 69, 7½V or 9V output.

PP75 Mains power supply, output £1.95 All units are complete with cable and plug.

VARIABLE POWER SUPPLY

Input: 240V, a.c.
Output: Switched 3, 4:5, 6, 7:5, £4.20
9, 12 volts d.c. at 500mA

BATTERY ELIMINATORS suitable for transistor radios and similar light

PP9 Input 240V a.c. Output 6V d.c. PP9 Input 240V a.c. Output 6V d.c. Price £1-50 plus 12p p. & p.

NEW

ILLUSTRATED 1972-73 CATALOGUE

Post Free

15p

CONTROLS, Log. or Lin. Single, less switch, 15p Single, D.P. switch, 24p Tandem, less switch, 40p $5k\Omega$, $10k\Omega$, $25k\Omega$, $50k\Omega$, $100k\Omega$, $250k\Omega$, $500k\Omega$, $100k\Omega$,

SLIDER CONTROLS, 87mm.

complete with knobs. Single, 44p; Tandem, 55p. $10k\Omega$, $25k\Omega$, $50k\Omega$, $100k\Omega$, 10g, or lin.

RESISTORS

Carbon
All 5%, high-stability, E12 values. ½W, Ip;
½W, Ip; 1W, 4p; 2W, 6p
Wire-wound
SW, 10p; 10W, 12p

LOUDSPEAKERS 7in \times 4in, 3Ω —£1·12, 8Ω —£1·12, 15Ω —£1·40. 8in \times 5in, 3Ω —£1·85, 8Ω —£1·77, 15Ω —£1·70.

 $\begin{array}{c} 15\Omega - 41.90. \\ 8in \times 5in, \ 3\Omega - 41.95, \ 8\Omega - 41.77, \\ 15\Omega - 41.70. \\ 10in \times 6in, \ 3\Omega - 42.32, \ 8\Omega - 42.32, \\ 15\Omega - 62.32. \\ 8in round, \ 3\Omega - 42.10, \ 8\Omega - 42.65, \\ 15\Omega - 62.10. \\ Adastra''Hi-Ten'', 10in, 10W, 8 or 15\Omega - 43. \\ Please add 20p p. & p. to all speakers. \\ \hline \end{tabular}$

BONDED ACRYLIC FIBRE

B.A.F. wadding: 18in wide, 1in thick. The ideal lining for speaker enclosures. 25p per

PLUGS
Car serial
Co-axial
D.I.M. 2 pin (speaker)
D.I.N. 3 pin
D.I.N. 5 pin, 180
D.I.N. 5 pin, 180
D.I.N. 5 pin, 240
D.I.N. 5 pin, 240
D.I.N. 6 pin vascreened
Jack, 2½mm screened
Jack, 3½mm unscreened
Jack, ½in unscreened
Jack, ½in screened
Jack, stereo, unscreened
Jack, stereo, bristened
Jack, stereo, bristened
Phono, plastic top
Phono, plastic top
Phono, fitted 4 ft lead
Wander, red or black
Wander, red or black

Wander, red or black Banana 4mm, red or black LINE SOCKETS

LINE SOCKETS
Car aerial
Co-axial
D.I.N. 2 pin (speaker)
D.I.N. 3 pin
D.I.N. 5 pin, 180°
D.I.N. 5 pin, 240°
Jack, 1½mm
Jack, 4in screened
Jack, stereo, screened
Phono, plated metal

Op	SOCKETS	
0p	Car aerial	80
5p	Co-axial, surface	8p
5p	Co-axial, flush	90
20	D.I.N. 2 pin (speaker)	IOp
80	D.I.N. 3 pin	9p
3p	D.I.N. 5 pin, 180°	9p
60	D.I.N. 5 pin, 240°	9p
OP		100
		10p
4p	Jack, Jin unswitched	15p
70	Jack, £in switched	17p
50	Jack, stereo, switched	24p
6p	Phono, single	5 p
6p	Phono, 2 on a strip	7p
	Phono, 3 on a strip	9p
6p		100
5p	Phono, 4 on a strip Wander, single, red or black	
19p		30
10p	Wander, twin strip	7 p
I4p	Banana 4mm red, or black	6р

CAPA	CITO	RS		0.0027µF	500V 500V	5/M Cer.	15p
2-25F	500V	5/M	7 ip	0.0033µF	125V	P.5.	6p
3-35F	500 V	5/M	7 P	0-0033µF	500 V	Poly.	6р
5 pF	500 V	5/M	7 p	0.0033µF	1,000V	MDC	6p
10pF	125V	P.S.	5p	0.0036µF	500V	5/M	15p
105F	\$00V	5/M	7 P	0.0047µF	125 V 500 V	P.5. Poly.	9p
15pF 15pF	125 V 500 V	P.S. Cer.	5p 4p	0.0047µF	500V	5/M	20p
18pF	500V	5/M	7 tp	0.0047µF	1,000V	MDC	6p
22pF	125V	P.S.	50	0.005µF	100V	Mylar	3p
22oF	500V	5/M	71P	0.005µF	500V	Cer.	5 p
25pF	500V	5/M		0.0068µF	125V	P.5. S/M	1010
27pF	500 V	Cer.	4p	0 0068µF	500V	5/M	30p
33 pF	125V 500V	P.S. 5/M	5p	0.0068µF 0.0082µF	500V 125V	Poly.	1016
33pF 39pF	500 V	5/M	7 P	0.0082µF	500V	S/M	300
475F	125V	P.5.	5p	0.01µF	187	Disc	40
47pF	500V	Cer.	4p	0-014F	125V	P.5.	1010
50pF	500V	S/M	71P	0.01 µF	160 V	Poly.	4¢ 3¢ 3¢
56pF	500 V	5/M	7 P	0.01 µF	250V	M.F.	30
6BpF	125V	P.5. 5/M	5p	0.01µF	400 V 500 V	Poly.	35
68pF 75pF	500 V	5/M	71P	0 0 μF 0 0 μF	500 V	Cer. 5/M	30g 7g 9g 3g
82.pF	500 V	5/M	7 ip	0.01 µF	600V	MDC	70
100pF	125V	P.5.	5p	0.01µF	1,000V	MDC	95
100pF	500V	5/M	7 P	0-015µF	160V	Poly.	30
100pF	500 V	Cer.	5p	0.015µF	400 V	Poly.	30
120pF	500V	5/M	7ip	0.02µF	100 V	Mylar	30
150pF	125V	P.S. S/M	5p	0-022µF	18V 250V	Disc M.F.	5 p
150pF 150pF	500 V 500 V	Cer.		0-022μF 0-022μF	400V	Poly.	3;
180pF	500V	S/M	5p 71p	0.022µF	600V	MDC	7 16
200pF	500V	S/M	710	0.022µF	1,000V	MDC	9;
220pF	125V	P.5.	5p	0.033µF	250V	M.F.	46
220pF	500V	Cer.	5p	0.033µF	400V	Poly.	46
250pF	500 V	S/M	8p	0.047µF	12V	Disc	60
270pF	500V	Cer.	5 p	0.047µF	160V 250V	Poly. M.F.	3;
300pF 330pF	500V	S/M P.S.	8p 5p	0.047µF	400V	Poly.	4
330pF	500 V	5/M	8p	0.047µF	600 V	MDC	8:
390pF	500V	S/M	8p	0-047µF	1,000V	MDC	10
470pF	125V	P.S.	5p	0-1 µF	30V	Disc	61
470pF	750V	Disc	5p	0-1 MF	250 V	M.F.	41
500pF	500V	5/M	8p	0-1 µF	400 V	Poly.	5
560pF	500 V	S/M	8p	0-1µF	600V	MDC	13
680pF	125V 500V	P.S. 5/M	6p	0·1μF 0·15μF	250V	M.F.	5
820pF	500V	5/M	8p	0-22µF	160V	Poly.	6
0.001 uF	100V	Mylar	30	0-22µF	250V	M.F.	50
0.001 NF	125V	P.5.	60	0.22µF	400 V	Foil	10
0.001 µF	400V	Poly.	3p	0.22µF	1,000V	MDC	15
0.001uF	500V	5/M	10p	0.33µF	250V 250V	M.F. M.F.	80
0.001µF	500V	Cer. MDC	5 p	0·47μF 0·47μF	400V	Foil	15
0:001 µF 0:0015 µF	1,000 V 400 V	Poly.	6p	0.47µF	1.000V	MDC	20
0.00154F	500V	S/M	10p	I-OµF	250V	M.F.	15
0.0015µF	500V	Cer.	5p				
0.00 Bu F	500V	5/M	10p	Note:		101	
0.002µF	100V	Mylar	3p	5/M = si	lver mici olystyren	310	n.
0.002µF	500V	Cer. P.5.	5p	MDC	a.c. ratir	- 300	V.
0.0022µF	500V	5/M	10p		fullard n		
0 0022µF	1.000V	MDC	6p	Cer. = c	eramic.		
- ovenue		-		-			

MAIL ORDERS: "Some items have a post and packing charge shown against them. Where p. & p. is not shown the charge is 12p for any selection. When both classes of goods are ordered the charge is 12p plus any p. & p. charges shown. (Overseas extra.) Telephone 01:092 4412

If we can land moon modules we can certainly land you a good job

We are Control Data Corporation, a major American computer manufacturer, providing, among other things, computers that help control the landing of Apollo moon modules. Because computers have become the world's fastest expanding industry we want to meet men and women interested in training under us for really good jobs with our customers and with other computer users. By 1980, it is predicted, computers will form the world's largest industry and 90% of trainees are currently placed in jobs almost immediately. No specific qualifications are required for training - simply a clear, logical mind.

Telephone

between 9 a.m. and 9 p.m. from Monday to Friday and ask for Peter East

CONTROL DATA INSTITUTE

77-79 Wells Street Oxford Street London W 1.





A precision tool using a combination of butane and compressed oxygen, U.S.A. manufactured. Gives two sizes of finance of pencil lead thickness. Adjustable temperatures up to 5,000°P. Lights instantly, no princing. Cuts metals, welds, brazes and soliters, etc., gold and silver. Ideal for electronics and electrical engineering, jewellers, clock-makers, diversmiths. Up to 40 minutes operation using fuel supplied. Replacement set of 2 oxygen and 1 butane cylinders 21:50 inc. post. Complete with instructions. Our price 211:50+31p. P. & P. Send £11:81.



Sale and quick, POUR 13 amp 3-pin shuttered Socket Outlets Red neon-warning indicator operates when in use. Only £2-40 + 35p P. & P. Total £2-75. Also De Luxe Model (films) PLUS 0-0/10 awitch PLUS Magnetic Contact Breaker—If you draw joo much current it switches off hutomatically, PLUS 30ft (9 metre) approx. lead. £7-25 + 40p P. & P. Total £7-65. Bonus offer: it required, set of four fased 38 am if required, set of four fused 18 amp plugs 50p extra. Post free if ordered with

JOHN DUDLEY & CO. LTD.

Childs Hill, London, N.W.2.



£1.69 Store cable

INTRODUCTORY PRICE ONLY

Store cable tidilly. Henvy duty 3-core cable fitted unbreakable rubber standard 13 amoket. Baves trouble fitting yourself. Ideal for Domestle Appliances. Garlen Power Tools, Hedge Trinnmers. Mowers, etc. 20ft. app cable and FREE storage revil £1-69 + 41p P. & P. Sent £2-10, 15ft. app. £2-20 + 41p P. & P. 75ft. app. £3 + 50p P. & P. 1001, app. £3-75 50ft. app. £3 + 50p P. & P. 1001, app. £3-75 45p P. & P. 50ft. app. £3 + 50p P. & P. 1001, app. £3-75 50ft. app. £3 + 50p P. & P. 1001, app. £3-75 50ft. app. £3 + 50p P. & P. 1001.




See close-up work with less eye strain and fatigue. Light-weight adjustable heathand, Powerlau optically ground lenses from Continental glassworks. Can be worn over normal glasses. An essential add in modelling, industry.

glasses. An essential aid in modelling, industry, home and workshop. Stamp collecting Jewellers, watchmakers and any fine work. 21 × magnification. \$5-25 + 35p P. a. P. Send \$5-80.3 × model 50p extra. State model.

TWIN-BEAM SPEC-LAMP just like a pair of spectacles. Two powerful spot lamps illuminate working area. Can be worn with Binocular Magnifer. Battery operated. Only £1.90 + 10p. P. & P. Send £2.

Dept. EE2, 301 Cricklewood Lane, Tel. 01-458 5917 Callers welcome.



You'll find it easy to learn with this outstandingly successful PICTORIAL METHOD. The essential facts are explained in the simplest language, one at a time, and each is illustrated by an accurate cartoon-type drawing. These clear and concise illustrations make study a real pleasure. The books are based on the latest research into simplified learning techniques. This easyapproach-to-learning method has proved beyond doubt that acquiring knowledge can be an enjoyable experience.

YOUR

Should you be, in any way dissatisfied with the MANUALS your money will be refunded by return of post.

WHAT READERS SAY

You have my firmest recommendation in favour of this method of Self Teaching.

B.W. Blackburn.

The best I have ever had: they are fantastic and everything your readers say.

P.L.W. Davenport.

I have made great use of the Basic Manuals.

B.C. Hendon.

I have found the Electronics volumes so interesting: please rush me Electricity. C.A. Folkestone. To The SELRAY BOOK CO., 60 HAYES HILL, HAYES, BROMLEY, KENT. BR2 7HP

Please find enclosed P.O./Cheque value £..... BASIC ELECTRICITY 5 parts £4.50

BASIC ELECTRONICS 6 parts £5 40 BASIC TELEVISION 3 parts £3 60

Tick Set(s) required. Prices include Postage and Packing. YOUR 100% GUARANTEE. If after 10 days examination you decide to

return the Manuals your money will be refunded in full.

NAME
BLOCK LETTERS
FULL POSTAL

.....

POST NOW FOR THIS OFFER!

SUPERSLIM BSR LATEST STEREO AND MONO

STEREO AND MUNU
Plays 12°, 10° or 7° records,
Auto or Mannal. A high
quality anit backed by BSR
reliability with 12 months'
guarantee. AC 200/250v.
Site 131×11fm.
Above motor board 3½in.
below motor board 2½in.
with BTEREO and MONO XTAL

48.75 Post 25p.

48.75 Post 25p.

71.75 Post 25p.



£7.75 Post 25p.

RCS DE-LUXE 3 WATT AMPLIFIER. Ready made tested. Frinted circuit. 3 watts output. Tone and volume controls. Complete with two knobs, output valve and rectifier and high performance loudspeaker. Double wound fully iso-lated mains transformer. AC Mains

lated mains transformer. AC Mains 200/250v. Response 50-12,000 cps. Sensitivity 300mV. £4 Post 25p.

GARRARD DISCO DECK FIG POST FREE

MONO-COMPATIBLE Plays all records



GARRARD AUTOCHANGERS with Sonotone Cartridges Stereo Diamond and Mono Sapphire. Model 1025 £10. Model 3500 Stereo and Mono Autochanger £14. Post 25p.

BSR JUNIOR SINGLE PLAYER Turntable, 4-speed motor and separate pick-up £4.50

HI-FI PICK-UP CARTRIDGES. Diamond LP/Stereo Stereo/Mono 9TA 22:50; GP94 22:50; GP93 22:00; Sapphire Mono GP91 21:50; Power-point LP/78. 80p.

E.M.I. WOOFER AND 45.75 Post 25p

th-/3 Post 25p
Comprising a line example of a Wooder
181 × 6in. with a massive Garamic
Bagnet. 40x, Gauss 13,000 lines.
Aluminium Cone centre to improve
middle and top response. Also the E.M.I.
Tweeter 3in. square has a special likelymeight paper cone and magnet flux
10,000 lines. Crossover condenser included.
Impedance Standard 8 ohms
Maximom Power 12 watts
Useful Response 35 to 18,000 cp.
Base Resonance 45 cps
Base Resonance 45 cps
Base Resonance 50 x 13 x 95



SUITABLE ENCLOSURE 20 x 13 x 9in, 49 POST 25p

WEYRAD P50-	RANSISTOR COILS
RA2W Ferrite Aerial. 72p	Spare Cores 3p
Osc. P50/1AC 33p	Driver Trans. LFDT4 58p
I.P. P50/2CC 470 kc/s 36p	
3rd I.P. P50/3CC 36p	J.B. Toning Gang 65p
P51/1 or P51/2 36p	Weyrad Booklet 10p
P50/3V 36p	OPTI 58p
Mullard Ferrite Rod 8 x 1	n. 20p. 6 × lin. 20p.

VOLUME CONTROLS Long spindles. Midget Sixe 5 K. ohms to 2 Meg. LOG or LIN. L/S 15p. D.P. 25p. STEREO L/S 55p. D.P. 75p. Edge 5 K. S.P. Transistor 25p

800hm Coax 4p. yd. BRITISH AERIALITE
AERAXIAL-AIR SPACED
40 yd. 21-40; 60 yd. 22
FRINGE LOW LOSS
Ideal 625 and colour. 10 pyd.

8in & 10in ELAC HI-FI SPEAKERS

Dual cone plasticised roll surround. Large ceramic magnet. 50-16,000 cps Bass resonance 55 cps

£3.75 Sin. 10 watt 10in 12 watt



E.M.I. $13\frac{1}{2} \times 8in$. SPEAKER SALE!

With twin tweeters and crossover, 10 watt State 3 or 8 or 15 ohm. (As illustrated) £4.25

With Hared tweeter cone and ceramic magnet, 10 watts.

Bass res. 45-60 ops.
Flux 10,000 gauss.
State 3 or S or 15 ohm.

Post 25p

TEAK CABINET 16 × 10 × 9in £5 Post 25p

BLANK ALUMINIUM CHASSIS 18 s.w.g. 2in. sides. 7 × 4in. 45p; 9 × 7in. 60p; 11 × 7in. 70p; 13 × 9in. 90p; 14 × 11in. 95p; 15 × 14in. 95p; 16 × 10in. 61 × 6in. 28p; 14 × 9in. 34p; 12 × 12in. 40p; 16 × 10in. 50p; 16 × 6in. 28p; 14 × 9in. 34p; 12 × 12in. 40p; 16 × 10in. 50p

HI-FI STOCKISTS

RETURN OF POST DESPATCH

R.C.S. STABILISED POWER PACK KITS

All parts and instructions with Zener Diode, Printed Circuit, Bridge Rectifiers and Double Wound Misins Transformer input 200/240v. AC. Output voltages available 6 or 9 or 12 or 15 or 18 or 20v. DC at 100mA or less PLEASE STATE VOLTAGE REQUIRED.

22 POST Details S.A.E. Size 3½ × 1½ × 1½ in.

GENERAL PURPOSE TRANSISTOR

GENERAL PURPOSE TRANSISION PRE-AMPLIFIER BRITISH MADE
Ideal for Mike, Tape, P.U., Guitar, Can be used with
Battery 9-12v. or E.T. line 200-300v. D.C. operation.
Size 1; x 1; x ?. Response 28 c.p.a. to 25 Ke/s 26d gain.
900 Port For use with valve or transistor equipment.
Full instructions snapplied. Details S.A.E.

NEW TUBULAR ELECTROLYTICS | CAN TYPES | 2/350V | 14p | 250/25V | 14p | 50+50/350V | 35p | 4/350V | 14p | 500/25V | 20p | 60+100/350V | 58p | 8/450V | 14p | 100/25V | 35p | 32+32/250V | 18p | 16/450V | 15p | 100/50V | 47p | 32+32/250V | 33p | 32/450V | 20p | 8+8/450V | 18p | 330+50/325V | 30p | 32/25V | 10p | 8+16/450V | 20p | 32+32/350V | 43p | 50/50V | 10p | 14+18/450V | 25p | 100+50+50/350V | 48p | 100/25V | 10p | 32+32/350V | 25p | 100+50+50/350V | 48p | 100/25V | 10p | 32+32/350V | 25p | 100+50+50/350V | 48p | 100/25V | 10p | 32+32/350V | 25p | 100+50+50/350V | 48p | 100/25V | 10p | 32+32/350V | 25p | 100+50+50/350V | 48p | 100/25V | 10p | 32+32/350V | 25p | 100/25V | 10p | 32+32/350V | 10p | 32+3 NEW TUBULAR ELECTROLYTICS CAN TYPES

LOW VOLTAGE ELECTROLYTICS
1 2, 4, 5, 8, 16, 25, 30, 50, 100, 200mF, 15V, 10p
500mF, 12V, 15p; 25V, 20p; 50V, 30p,
1000mF, 12V, 17p; 25V, 35p; 50V, 47p; 100V, 70p,
2000mF, 6V, 25p; 25V, 42p; 50V, 57p,
2500mF, 50V, 62p; 3000mF, 25V, 47p; 50V, 65p,
5000mF, 6V, 25p; 12V, 42p; 25V, 75p; 35V, 85p; 50V, 95p

CERAMIC 1pF to 0-D1mF, 4p. Silver Mica 2 to 5000pF. 4p.

PAPER 350V-0-1 4p, 0-5 13p; 1mF 15p; 2mF 150V 15p. 500V-0-001 to 0-05 4p; 0-1 5p; 0-25 8p; 0-47 25p. SULVER MICA. Closs tolerance 1% 22-5.00pF 8p; 800-2-200 pF 10p; 2,700-5,600pF 20p; 8,800pF-0-01, mld 30p; each, TWIN GANG, "0-0" 2089F +178pF, 65p; Slow motion drive 365+365 with 26+28pF, 50p; 500pF slow motion, standard 45p; small 3-xanc 540pF 1-80p. Suppr 55p; 50pF 55p; 50pF 55p.

NEON PANEL INDICATORS 250V AC/DC Amber 20p. RESISTORS, † w., † w., 20 % 1p; 2 w. 5p 10 ohms to 10 meg HIGH STABILITY, † w. 2%, 10 ohms to 1 meg., 10p. Ditto 5% Preferred values 10 ohms to 10 meg., 4p. WIRE-WOUND RESISTORS 5 watt, 10 watt, 15 watt 10 ohms to 100K, 10p each; 2½ watt, 1 ohm to 8.2 ohms 10p.

GARRARD DECCADEC SP25 MKII RECORD PLAYER

With Stereo/Mono Deram Cartridge transcription head and arm Four speeds. 104in, turntable. Anti-rumble filter Bias compensation Laboratory motor.



SPECIAL £18.50 PRICE

METAL PLINTH & PLASTIC COVER

Cut out for most Garrard or B.S.R. Will play with cover in position. Latest dealgn. Covered in black leatherette, Antimagnetic. 12± x 14± x 7±in. £4.50 POST 35p ALSO AVAILABLE IN SOLID NATURAL MAHOGANY WAX POLISHED FINISH AT SAME PRICE

MAINS TRANSFORMERS ALL POST

MAINS TRANSFORMERS 250-0-250 80 mA. 6 3v. 4 amp 2550-0-250 80 mA. 6 3v. 3v. 1a or 5v. 2a. 25 0 a500-0-350 80 mA. 6 3v. 3v. 3a. 6 3v. 1a or 5v. 2a. 25.0 300-0-300 v. 120 mA. 6 3v. 3v. 4a. CT. 7v. 3v. 2a. 25.0 300-0-300 v. 120 mA. 6 3v. 3v. 4a. CT. 7v. 3v. 2a. 25.0 MINIATURE 200v. 200 mA. 6 3v. 1a. 2 | x 2 | x 2 | x 2 | x 2 | x 2 | x 2 | x 2 | x 2 | x 2 | x 2 | x 2 | x 2 | x 2 | x 2 | x 2 | x 2 | x 2 | x 2 | x 2 | x 2 | x 2 | x 2 | x 2 | x 2 | x 2 | x 2 | x 2 | x 2 | x 2 | x 2 | x 2 | x 2 | x 2 | x 2 | x 2 | x 2 | x 2 | x 2 | x 2 | x 2 | x 2 | x 2 | x 2 | x 2 | x 2 | x 2 | x 2 | x 2 | x 2 | x 2 | x 2 | x 2 | x 2 | x 2 | x 2 | x 2 | x 2 | x 2 | x 2 | x 2 | x 2 | x 2 | x 2 | x 2 | x 2 | x 2 | x 2 | x 2 | x 2 | x 2 | x 2 | x 2 | x 2 | x 2 | x 2 | x 2 | x 2 | x 2 | x 2 | x 2 | x 2 | x 2 | x 2 | x 2 | x 2 | x 2 | x 2 | x 2 | x 2 | x 2 | x 2 | x 2 | x 2 | x 2 | x 2 | x 2 | x 2 | x 2 | x 2 | x 2 | x 2 | x 2 | x 2 | x 2 | x 2 | x 2 | x 2 | x 2 | x 2 | x 2 | x 2 | x 2 | x 2 | x 2 | x 2 | x 2 | x 2 | x 2 | x 2 | x 2 | x 2 | x 2 | x 2 | x 2 | x 2 | x 2 | x 2 | x 2 | x 2 | x 2 | x 2 | x 2 | x 2 | x 2 | x 2 | x 2 | x 2 | x 2 | x 2 | x 2 | x 2 | x 2 | x 2 | x 2 | x 2 | x 2 | x 2 | x 2 | x 2 | x 2 | x 2 | x 2 | x 2 | x 2 | x 2 | x 2 | x 2 | x 2 | x 2 | x 2 | x 2 | x 2 | x 2 | x 2 | x 2 | x 2 | x 2 | x 2 | x 2 | x 2 | x 2 | x 2 | x 2 | x 2 | x 2 | x 2 | x 2 | x 2 | x 2 | x 2 | x 2 | x 2 | x 2 | x 2 | x 2 | x 2 | x 2 | x 2 | x 2 | x 2 | x 2 | x 2 | x 2 | x 2 | x 2 | x 2 | x 2 | x 2 | x 2 | x 2 | x 2 | x 2 | x 2 | x 2 | x 2 | x 2 | x 2 | x 2 | x 2 | x 2 | x 2 | x 2 | x 2 | x 2 | x 2 | x 2 | x 2 | x 2 | x 2 | x 2 | x 2 | x 2 | x 2 | x 2 | x 2 | x 2 | x 2 | x 2 | x 2 | x 2 | x 2 | x 2 | x 2 | x 2 | x 2 | x 2 | x 2 | x 2 | x 2 | x 2 | x 2 | x 2 | x 2 | x 2 | x 2 | x 2 | x 2 | x 2 | x 2 | x 2 | x 2 | x 2 | x 2 | x 2 | x 2 | x 2 | x 2 | x 2 | x 2 | x 2 | x 2 | x 2 | x 2 | x 2 | x 2 | x 2 | x 2 | x 2 | x 2 | x 2 | x 2 | x 2 | x 2 | x 2 | x 2 | x 2 | x 2 | x 2 | x 2 | x 2 | x 2 | x 2 | x 2 | x 2 | x 2 | x 2 | x 2 | x 2 | x 2 | x 2 | x 2

MAINS ISOLATING TRANSFORMER Primary 0 - 110 - 240V. Secondary 0 - 240V. 3 amps. 720 watts. Insulated terminals. Varnish impregnated. Fully enclosed in steel case with fixing feet. Famous make. BARGAIN OFFER £10, Carriage 50p.

12 inch DIAMETER WAVE-CHANGE SWITCHES 25p.
2 p. 2-way, or 2 p. 6-way or 3 p. 4-way 25p each. 1 p. 12-way, or 4 p. 2-way, or 4 p. 2-way, or 4 p. 3-way 25p.
TOGGLE SWITCHES, p. 14p; dp. 18p; dp. 4t. 23p.

"THE INSTANT" BULK TAPE ERASER & HEAD DEMAGNETISER 200/250v. A.C. £2.35 Post Leaflet S.A.E. £2.35



ALL MODELS "BAKER SPEAKERS" IN STOCK Hi-Fi Enclosure Manual containing 20 plans, crossove data and cubic tables. 42p Post Free.

BAKER 12in. MAJOR £9



30-14,500 c.p.s., 12in. double cone, woofer and double cone, woofer and tweeter cone together with a BAKER ceramic magnet assembly having a flux density of 14,000 gauss and a total flux of 145,000 Maxwells. Bass resonance 40 c.p.s. Rated 20 watts. Voice coils 3 or 8 or 15 ohms. Post Free Module kit, 30-17,000 c.p.s with tweeter. crossover. haffle and £11.50 instructions.

BAKER 'BIG-SOUND" SPEAKERS
up 25' | 'Group 35' | 'Group 50' 'Group 25' 12 inch £9 35 watt 3 or 8 or 15 ohm 15 inch £20 12 inch €8 25 watt 20 3 or 8 or 15 ohm 8 or 15 ohm

TEAK HI-FI SPEAKER CABINETS. Fluted wood front For 12in, or 10in, dis. speaker 20 = 13 × 9in. \$2. Post 28p For 13 × 8in. or 8in. speaker 16 × 10 × 9in. 25. Post 28p For 10 × 6in. or 6in. speaker 16 × 8 × sin. \$4. Post 28p LOUDSPEAKER CABINET WADDING 18in. wide, 15p it

GOODMANS 6½ in. HI-FI WOOFER
8 ohm, 10 wait. Large ceramic magnet.
8 pecial Cambric cone aurround. Frequency
response 30-18,000 cps. Ideal P.A. Columns.
Hi-Fi Enclosures Systems, etc. 24



ELAC CONE TWEETER The moving coil diaphragm gives a good radiation patient to the higher frequencies and a smooth extension of total response from 1,000 cps to 18,000 cps. Size 34 × 34 × 25 n. deep. Rating 10 watts. 3 ohm or 15 ohm models.

SPEAKER COVERING MATERIALS, Samples Large S.A.R. Horn Tweeters 2-18kc/s, 10W 8 ohm or 15 ohm £1-50.

De Luxe Horn Tweeters 2-18 Kc/s, 15W, 15 ohm £3.

TWO-WAY 3000cps CROSSOVERS 3 or 8 or 15 ohm 25p. SPECIAL OFFER! 80 ohm 2in.; 2in.; 35 ohm, 2in.; 3in. 25 ohm, 2in. dia.; 6 × 4in.; 8 × 5in. 61. EACH TYPE 3 ohm. 2in. dia.; 6 × 4in.; 7 × 4in.; 8 × 5in. 61.

3 ohn. 2318. 318., 518. 618.
LOUDSPEAKERSP.M. 3 OHMS. 7 × 41s. 21.25; 631s. 21.50; 8 × 51s. 21.60; 8 × 231s. 90p 81s. 21.75; 10 × 61s. 21.90.
RICHARD ALLAR TWIN COME LOUDSPEAKERS, 81s. 61s. 4 watt; 10is. dia. 5 watt; 1kis. dia. 6 watt 3 or 8 or 18 ohm models 22.20 each Post 15p.
VALVE OUTPUT TRANS. 25p; MIKE TRANS. 50; 1 25p.

5 WATT MULTI-RATIO, 3, 8 and 15 ohms 80p.

BAKER 100 WATT ALL PURPOSE **TRANSISTOR** AMPLIFIER



4 Inputs speech aad music. Mixing facilities.
Response 10-30,000 cps. Matches all loudspeakers. A.C. 200/250V. Separite Treble and Bass Controls.
Guaranteed. Details 8.A.E.

BARGAIN AM TUNER. Medium Wave. Transistor Superhet. Ferrite aerial. 9 volt.

BARGAIN 4 CHANNEL TRANSISTOR MORO MIXER Add musical highlights and sound effects to recordings. Will mix Microphene, records, tape and tuner with separate controls into single output. 9 volt. \$23.50 STEREO VERSION OF ABOVE 24-50.

BARGAIN FM TUNER 88-108 Mc/s Six Transistor. 9 volt Printed Circuit. Calibrated slide dial tuning. £12-50 Walnut Cabinet. Size 7 × 5 × 4inch £8-83

BARGAIN FM TUNER as above less cabinet

BARGAIN 3 WATT AMPLIFIER. 4 Transistor Push-Pull Ready built, with volume control. 9v.

COAXIAL PLUG 89. PANEL SOCKE'S 69. LINE 189 OUTLET BOXES, SURFACE OR PLUSH 259. BALANCED TWIN RIBBON FEEDER 300 ohms, 59 yard, JACK SOCKET Sid. open-circuit 149, closed circuit 239; Chrome Lead Socket 499. Phono Plugs 59. Phono Socket 59. JACK PLUGS 84d. Chrome 159: 55-mm Chrome 149. DLM SOCKETS Chassis 3-pin 169; 5-pin 169. DIN SOCKETS Lead 3-pin 189; 5-pin 259. DIN PLUGS 3-pin 189; 5-pin 259. VALVE HOLDERS, 59; CERAMIC 89; CANS 59.



E.M.I. TAPE MOTORS Post 15p.
124v. or 240v. AC. 1,200 r.p.m. 4 poie
185mA. Spindle 0-187×0-75in £1.25
Size 3;×2;×1;n. (illustrated)

E.M.I. GRAM MOTORS
120v. or 240v. A.C. 1,200 r.p.m. 2
70mA. Spindle & x & in. Size
2 x 2 x 2 lin. Post 15p

CUSTOMERS FREE CAR PARK CALLERS WELCOME

MINIMUM POST AND PACKING 15p RADIO COMPONENT SPECIALISTS

337 WHITEHORSE ROAD, CROYDON Open 9-6 p.m. (Wednesdays 9-1 p.m., Saturdays 9-5 p.m.) Radio Books & Component Lists 5p. Written guarantee. (Export: Remit cash and extra postage.) Buses 50, 68, 159 Raji Selhurst, Tel. 01-684-1665

Everyday Electronics Classified Advertisements

RATES: 9p per word (minimum 12 words). Box No. 10p. extra. Semi-display—£6:00 per single column inch. Advertisements must be prepaid and addressed to Classified Advertisements Department, "EVERYDAY ELECTRONICS," I.P.C. Magazines Ltd., Fleetway House, Farringdon Street, London EC4A 4AD.

RECEIVERS and COMPONENTS

Wound PACK KIT. MINI MAINS PACK KIT. Safe double wound mini transformer, silicon rects., 1,000, F smoothing. Delivers 9V d.c., 120 mA. Components with data sheet; pack buildable to size of PP6, etc., battery. £0.90+U.K. post 5p. By mail only from AMATRONIX LTD., 396 Selsdon Road, South Croydon, Surrey, CR2 ODE. MINI MAINS

SOUND SUPPLIES
(Electronica) Co. Ltd.
P.A. EQUIPMENT. Marshall amps. instruments
and guitars, etc. TOA and Eagle amps and
accessories. Resio mics, etc.
COMPONENTS. Resistors, capacitors, plugs,
sockets, cables, audio leads, semiconductors,
valves, vero board, etc., for the constructor.
Power packs and car droppers for the castette
recorder or radio.
S.A.E. for list and enquiries.
P.A. list 15p.
12 Smarts Lane, Loughton, Essex
Tel. 01-308 2715
Closed all day Thursday

UNUSED COMPONENTS, Excellent variety. £1 per hundred. Postal only. Chaplin, 5 Brewhouse Hill, Wheathampstead, Herts.

NEW MODEL V.H.F. KIT Mk 2

Our latest kit, improved design and performance our latest kit. Improved design and periormanice plus extra amplifier stage, receives aircraft, and title set will give you endless hours of pleasure and can be built in one evening. Powered by soil battery, complete with easy to follow instruction and built in jack socket for use with earphones or amplifier.

Only £3:50 + p. & p. 10p U.K. only. Illustrated catalogue of selected kits and components, 15p P, & P, free.

Gaileon Trading Co., Dept E.E. 12 Burrs Way, Corringham, Stanford-le-Hope, Essex.

Matching 9R59DS. HEADPHONES: EC10 and all low impedance receivers. Luxury Luxury lightweight adjustable, foam padded. Japanese: £2.60. Partridge Electronics Ltd., Broadstairs, Kent.

EXPRESS COMPONENTS

17 Albert Square, Stratford, London E15 1HJ

ELECTRONIC KITS FOR E.E. PROJECTS

HAVE you waited weeks (or months) in the past for your electronic components to arrive??? Well you won't have to any more—not if you order from us!!!
It is our intention to satisfy our customers—quickly and completely!!! This month's bargains are:-

HORSES FOR COURSES WASH/WIPE CONTROLLER £2:10 SIGNAL INJECTOR £0:75 **ELECTRONOME** £1 ·65 SHAVER INVERTER (20 watt) £3.75 INFRARED BURGLAR ALARM

These kits comprise all electronic compo-

Orders over 50p post free, others add 5p.
MAIL ORDER ONLY

FOR ALL YOUR Electronic Component requirements. Send for free list to B.C. Electronic Supplies, 7 Regent Road, Huddersfield HDI 4NR.

COMPUTER PANELS 5BC108, diodes, 4-50p post 10p. PANELS WITH SILICON AND GERM! TRANS. at issast 50. 8—21:00 post 15p. UNIT WITH 4-LA2 POT CORES CAPS 50p post 15p. 16c 7400 SERIES ON PANEL(S) 10—758 post 15p. 16c 7400 SERIES ON PANEL(S) 10—758 post 10p. FALLOUTS 5—13p. ORP12 on panel sx equipt. 33p cp. WIME ENDED NEONS 10—45p. 20—35p post 8p. SEND LARGE S.A.E. FOR LIST OF PANELS ETC.
7LB ASSORTED COMPONENTS £1:30 cp.

J.W.B. RADIO
75 HAYFIELD ROAD SALFORD 6 LANCS
MAIL ORDER ONLY

Versatile



Comprisina

■ AC & DC Voltmeter
■ Audio Generator Ohm Meter • Resistance Substitution Capacitance Substitution • DC Ammeter

Battery Supply

RF Signal Generator RF Field Strength Indicator

This new, unique instrument combines all you need for testing, Guaranteed, money combines all you natesting, Guaranteed back if not satisfied.

£11.25

+25p. p&p Cash with order or write for illustrated data sheet to:

RSL COMPONENTS (Dept. EE) Cricketfield Lane, Bishop's Stortford, Herts.

MISCELLANEOUS

MUSICAL MIRACLES.

KITS to build quality accessories:-WAA-WAA all parts, electronic & mech, £2-95 FUZZORAMA quality fuzz box £4-75 PAP 20p. BASS PEDAL 16' and 8' tones £35 BUILD A SYNTHESISER OR AUTO RHYTHM from Dewtron professional modules Cat. 15p from D.E.W. Ltd., 254 Ringwood Road, Ferndown, Dorset BH22 9AR

NO NEED TO WORRY ABOUT A TRANSMITTING LICENCE

because this GPO approved transmitter/ receiver kit does not use R.F. and you can get one easily. Your transmissions will be virtually SECRET since they won't be heard by conventional means. Actually it's TWO KITS IN ONE because you get the printed-circuit boards and components for both the transmitter AND receiver. You're going to find this project REALLY FUN-TO-BUILD with the EASY-TO-FOLLOW instructions. An extremely flexible design with quite an AMAZING RANGE—has obvious applications for SCHOOL PRO-JECTS, LANGUAGE, LABORATORIES, SCOUT CAMPS, etc.

GET YOURS! SEND £5.50 NOW S.A.E. for details

TO: BOFFIN PROJECTS, DEPT. KEE. 4 CUNLIFFE ROAD, STONELEIGH, EWELL, SURREY

EDUCATIONAL

MEN! You can earn £50 p.w. Learn computer operating. Send for FREE brochure—London Computer Operators Training Centre, G22 Oxford House, 9-15 Oxford Street, London,

TO ENGINEERS

Whatever your age or experience you must read New Opportunities, It des-



cribes the easiest way to pass A.M.S.E., A.M.I.M.I., City & Guilds (all branches), Gen. Cert., etc., and gives details of courses in all branches of engineering Mechanics, Electrical, Civil, Auto, Aero, Radio, TV, Building, etc. You must read this book.

Send for your copy today-FREE! B.I.E.T. B32, Aldermaston Court, Reading, RG7 4PF

Accredited by the Council for the Accreditation of Correspondence Colleges

BRITISH INSTITUTE OF ENGINEERING TECHNOLOGY

YOU CAN BE AN ELECTRONICS EXPERT

With I.C.S. home study. Pass exams in your spare time and join the highly paid specialists of the electronics industry. Electronics, Electrical Engineering, C & G Certificates and many specialised courses. Send for FREE details stating subject of interest.

ICS School of Electronics and Electrical Engineering, Dept. 566N, Intertext House, Stewarts Road, London SW8 4UJ.

SANWA MULTI TESTERS P2B 2,000 Ω/V |P-5D 2,000 Ω/V 1050-DX 20,000 Ω/V 360 YTR 10,000 Ω/V A303 TRD 20,000 Ω/V 6 N401 200 000 Ω/V 6 P.O. . BOX No. I, LLANTWIT MAJOR, GLAMORGAN Ш LECTRO N N CF6

N401		000 83/V	
MAGNE	TIC CA	RTRIDGI	ES
Goldring		Shure	
G800	66.95	M44-7	66.95
G800H	64.88	M55-E	
GBOOE	411-55	M75-6 S	
G800 Sup		1173-03	£8-85
GBOO 20D	£18-25	MARK ELE	
		M75-E1(2	(12.70
G850	£4.95		£12.70
		M75~E(2	113.75
TRANSI			
ACI07	28p	ADI61)	75p pr
ACI26	27p	AD162 /	
AC127 AC132	23p 19p	BC107	12p
ACI32	190	BC108	12p
AD149	47p	BC107 BC108 BC109	I2p
BC147	20p	OC71	14p
BDI12	44p	OCBID	19p
BFY51		OCP71	45p
OC26		2N2926	13p
OC28	52p	2N3055	130
			65p
RECOR			
S.P. 5in	600ft	50p R.S. C	OMPO-
L.P. 5in D.P.5in	900ft	65p NENT	S.
D.P.Sin	1200ft	92p TUNE	Rs.
S.P. 54in	900f±	65p AMPL	IFIERS.
L.P. 5in	1200fr	83p DISC	2
		I-IB VERO	
S.P. Sin	1200ft	78p BOAR	D
1 0 77:-	10004	DO IC A C	f
C.F. 77111	240001	TAND STATE	101
D.P. /in	240015 E	1 44LVEE	eariets
CATALO	GUE 250	POST FR	EE. All
prices PC	ST FREE	POST FR Minimur	n order
50p. MA	IL ORDI	ER ONLY	FROM

£4-85 £5-80 £8-35 £7-95 £10-35

SURPLUS STOCK AT REDUCED PRICES

Cs - Rs - Transistors - small 3v Electric Motors-Relays-Transformers-Plugs-Sockets-Etc., Etc.

Send S.A.E. for list.

W.E.C. LTD HIGH STREET, RIPLEY. SURREY

TRANSISTORS

TRANSISTORS 2D EACH

SPECIAL BULK PURCHASE SPECIAL BULK PURCHASE
New unmarked, assorted gain transistors.
NPN-PNP similar to: BFY 50-53, BCY 30-33,
BFX.88, 2N3702-3, 2N.3704-11, 2N.706,
In packs of 50 (units of 10) state types required.
PRICE £I PER PACK
CWO—add 10 PP. & P.
Send 3p for Stock and Price Lists
DIODE IN914 (IN4148) at 3p each
BACON FLECTRONICS

BACON ELECTRONICS
133 High St., HURSTPIERPOINT, Sussex
TEL. 2554-5

SERVICE SHEETS

SERVICE SHEETS for Televisions, Radios, Transistors, Tape Recorders, Record Players, etc., from 5p with free Fault-Finding Guide, S.A.E. orders/enquiries. Catalogue 15p. Hamilton Radio, 47 Bohemia Road, 5t. Leonards, Sussex. Telephone Hastings 29066.

BOOKS

"HOW TO LISTEN TO THE WORLD," published October 1972, £1-90, post 10p direct from World Publications' Warehouse, order from: David McGarva, Box 114E, Edinburgh EH1 1HP.

CASSETTES

TOP QUALITY, low noise audio magnetics cassettes with fitted screws, in library case, C60 30p, C90 40p, C120 50p, P&P 15p, Ingo Ltd., 72 West End Lane, London, NW6.

WANTED

EVERYDAY ELECTRONICS, parts 1, 3, 4, 5, 7. State price required. Box 2.

URGENTLY REQUIRED, the first eight parts of Everyday Electronics complete, please reply immediately. Box No. 3.

YATES ELECTRONICS (FLITWICK) LTD

DEPT. E.E., ELSTOW STORAGE DEPT. KEMPSTON HARDWICK, BEDFORD.

C.W.O. PLEASE. POST AND PACKING PLEASE ADD 10p TO ORDERS UNDER 42

Catalogue which contains data sheets for most of the components listed will be sent free on request. 10p stamp appreclated.

OPEN ALL DAY SATURDAYS

RESISTORS

\$\forall W lskra high stability carbon film—very low noise—capless construction.
\$\forall W Mullard CR25 carbon film—very small body size 7.5 x 2.5mm. \$\forall W 2\%\$
Electrosil TR5.

Power			Values	Price	. 1
watts	Tolerance	Range	available	1-99	100+
+	5%	4 · 7Ω – 2 · 2MΩ	E24	1 · 0p	0.80
+	10%	3-3MΩ-10MΩ	E12	1 · 0p	0 · 8p
+	2%	10Ω-IM	E24	3 · 5p	3.0p
#	10%	1Ω-3-9Ω	E12	1 · 0p	0 · 8p
+	5%	$4 \cdot 7\Omega - 1M\Omega$	E12	1 · 0p	0.8b
4	10%	ΙΩ-10Ω	EI2	6р	5.50

Quantity price applies for any selection. Ignore fractions on total order.

MULLARD POLYESTER CAPACITORS C295 SERIES

MULLARD POLYESTER CAPACITORS C295 SERIES 400V: 0.001μF, 0.0015μF, 0.0012μF, 0.0033μF, 0.0047μF, 2½p. 0.0068μF, 0.011μF, 0.015μF, 0.022μF, 0.033μF, 11p. 0.047μF, 0.068μF, 0.1μF, 4p. 0.15μF, 6p. 0.22μF, 7½p. 0.33μF, 11p. 0.47μF, 13p. 160V: 0.010μF, 0.015μF, 0.022μF, 0.033μF, 0.047μF, 0.068μF, 3p. 0.1μF 3½p. 0.15μF, 4½p. 0.22μF, 5p. 0.33μF, 6p. 0.47μF, 1½p. 10μF, 13p. MULLARD POLYESTER CAPACITORS C280 SERIES 250V P.C. mounting: 0.01μF, 0.015μF, 0.022μF, 3p. 0.033μF, 0.047μF, 0.068μF 3½p. 0.1μF, 4p. 0.15μF, 3.22μF, 5p. 0.33μF, 6½p. 0.47μF, 8½p. 0.68μF, 11p. 1.0μF, 13p.

MYLAR FILM CAPACITORS 100V, 0.001 μ F, 0.002 μ F, 0.002 μ F, 0.005 μ F, 0.001 μ F, 0.002 μ F, 0.008 μ F, 0.068 μ F, 0.08 μ F, 0.08

DEVELOPMENT PACK

0.5 watt 5% Iskra resistors 5 off each value 4.7 Ω to IM Ω . EI2 pack 325 resistors £2.40. E24 pack 650 resistors £4.70.

POTENTIOMETERS

Carbon track $5k\Omega$ to $2M\Omega$, log or linear (log $\frac{1}{2}W$, lin $\frac{1}{2}W$). Single, 12p. Dual gang (stereo), 40p. Single D.P. switch 24p.

ELECTROLYTIC CAPACITORS—MULLARD C426 SERIES 6p each (1,1F/Y) 10/2-5, 40/2-5, 80/2-5, 160/2-5, 320/2-5, 500/2-5, 81/4,32/4, 64/4, 125/4, 250/4, 400/4, 6-4/4, 41/6-4, 25/5/4, 50/6-4, 100/6-4, 200/6-4, 320/6-4, 4/10, 16/10, 32/10, 64/10 125/10, 200/10, 2-5/16, 10/16, 20/16, 40/16, 80/16, 125/16, 1-6/25, 6-4/25, 12-5/23, 25/25, 50/25, 80/25, 1/40, 4/40, 8/40, 16/40, 32/40, 50/40, 0-64/64, 2-5/64, 5/64, 10/64 20/64, 32/64.

SKELETON PRESET POTENTIOMETERS

Linear: 100, 250, 500 Ω and decades to SM Ω . Horizontal or vertical P.C. mounting (0·1 matrix). Sub-ministure 0·1W, 5p each. Miniature 0·25W, 6p each.

TRANSISTORS

ACI07	15p	BC107	10p	BF195	15p	OC81	12p	2N3703	12p
ACI26	12p	BC108	10p	BFY50	22p	OC82D	12p	2N3704	13p
AC127	12p	BC109	10p	BFY51	22p	OCP71	40p	2N3705	12p
AC128	12p	BC147	10p	BFY52	22p	ORP12	50p	2N3706	Hp
AC131	12p	BC148	13p	BSY56	32p	2N2369	160	2N3707	12p
AC132	12p	BCI49	13p	OC26	45p	2N2646	60p	2N3708	10p
AD140	50p	BC157	13p	OC28	45p	2N2926R		2N3709	Hp
ADI61	33p	BC158	130	OC35	45p	2N2926C		2N3710	Hp
AD162	36p	BC159	130	OC42	12p	2N2926Y	9p	2N3711	Ho
AFII4	20p	BDI31	75p	OC44	12p	2N2926G		2N4062	12p
AFI15	20p	BD132	75p	OC45	120	2N3054	58p	ZTX302	15p
AFI16	20p	BF179	32p	OC70	12p	2N3055	60p	ZTX500	160
AFII7	20p	BF181	25p	OC71	120	2N3442	140p	ZTX503	16p
AFI18	38p	BF194	15p	OC72	120	2N3702	130	40362	58p

TOP SOP 748 50p 164 50p 164 50p 165 50p 748 50p 165 50p 165 50p 748 50p 165 50 ZENER DIODES

DIODES					
RECTIFIER				SIGNAL	
BY127	1250V	LA	120	OA85	7p
BZYIO	800V	6A	25p	OA90	5p
BZY13	200V	6A	20p	OA9I	5p
IN4001	50V	IA	7p	OA202	7p
IN4004	400V	IA	80	IN4148	5p
IN4007	1000V	IA		BALI4	8p

BRUSHED ALUMINIUM PANELS

12in x 6in=25p: 12in x 2+in=10p: 9in x 2in=7p.

SLIDER POTENTIOMETERS

86mm x 9mm x 16mm, length of track 59mm. SINGLE 10K, 25K, 100K log. or lin. 40p. DUAL GANG, 10K + 10K etc. log. or lin. 60p. KNOB FOR ABOVE 12p.

FRONT PANEL 65p 18 Gauge panel 12' x 4" with slots cut for use with slider pots. Grey or matt black finish complete with fixings for 4 pots.

MULLARD C437 SERIES

100/40, 160/25, 250/16, 400/10, 640/6-4, 800/4, 1000/2-5, 9p. 100/64, 160/40, 250/25, 400/16, 640/10, 1250/4, 1000/6-4, 1600/2-5, 12p. 160/64, 250/40, 400/2-5, 640/16, 2000/4, 1000/10, 1600/6-4, 2500/2-5, 15p. 250/64, 400/40, 640/25, 3200/4, 1000/16, 1600/10, 2500/6-4, 4000/2-5, 18p.

ELECTROLYTIC CAPACITORS Miniature P.C. mounting (μF/V): 10/12, 50/12, 100/12, 200/12, 5/25, 10/25, 25/25, 100/25. 5p each.

VEROBOARE			JACK PLUGS AND SOCKETS
2½ x 3½ 2½ x 5 3½ x 3½ 17 x 2½ 17 x 3½ 17 x 5 (plain) 17 x 3½ (plain) 17 x 2½ (plain) 2½ x 5 (plain) 2½ x 5 (plain)	0 · I 22p 24p 24p 28p 75p 100p	0·15 17p 21p 21p 28p 57p 78p 82p 60p 42p	Standard insulated 12p 3-5mm insulated 15 stereo screened 13p 3-5mm screened 15p 2-5mm screened 25p 2-5mm screened 25p 5 pln 240°, 6 pin 19m, 3 pin, 5 pin 180°, 5 pln 240°, 6 pin 19mg 12p 5 Socket 8p, 4 way screened cable 15p/metre 6 way screened cable 12p/metre
Pin Insertion to Spot face cutter Pkt. 50 pins		52p 42p 20p	BATTERY ELIMINATOR 9V mains power supply. Same size as PP9 battery

THERMISTO	ORS						
VA10555 15p		VA10665	15p	VA1077	15p	R53	41 - 35
COMPACT	CASSE	TTESI	N PLASTIC	LIBRARY	вох		
	C90	65p		C120	85p		

LARGE	(CAN)	ELECTROLYTICS			
1600µF	64V	74p	3200µF	16V	50p
2500µF	40V	74p	4500µF	16V	50p
2500µF	50V	58p	4500µF	25 V	£1.68
2500LF	64V	80p	5000µF	50V	£1-10
28004F	100V	£3.00			

HIGH VOLTAGE TUBULAR CAPACITORS-1,000 VOLT 0.01µF 0.022µF 0.047µF 10p 20p

POLYSTYRENE CAPACITORS 160V 21% IOpF to 1,000pF E12 Series values 4p each

TAPE HEADS

TAPE HEADS

We are grainily obtaining more information about the Truvox tape heads we have, we are told that these have been wound in a very ingenious way so that winding may be coupled either in parallel or in series depending whether high or low impelance is required. We also have matching crace heads and not offer these in pairs. I record and I crase head, Price of the 2 track 45p per pair, 4 track 75p per pair, Pair mounted on plate 45p extra.

I R.P.M. MOTOR

Made by the famous Smiths Company. 240v 50 cycle mains working, ideal motor to drive clock mechanisms. Price \$1 each or 10 for \$9.



DRILL CONTROLLER NEW IKW MODEL Electronically changes speed from approximately 10 revs. to maximum. Full power at all speeds by finger-tip control. Kit includes all control. Kit incurses an parts, case, everything and full instructions. \$1:50 plus 13p post and insurance. Made up model also available. \$2:25 plus 13p post & p.

MAINS OPERATED CONTACTOR

220/240. 50 cycle solenoid with laminated nors so very silent in operation. Closes 4 circuits each rated at 10 amps. Extremely well made by a German Electrical Company. Overall size 21 × 2 × 2in. 81.60 cab.



HIGH ACCURACY THERMOSTAT Uses differential comparator 1.C. with thermiater as probe. Designer claims temperature control to within 17th of a degree. Complete kit with power roads 45.5%

AUTO-ELECTRIC CAR

AERIAL AERIAL with dashboard control switch—fully extendable to 40 in or fully retractable. Smitable for 12V positive or negative earth, Supplied complete with fitting instructions and ready wired dashboard switch. 25-75 plus (0 25p post and insurance.



WATERPROOF HEATING
ELEMENT
26 yards length 70 W. Self-regulating
temperature control. 50p post free.

MULTI-SPEED MOTOR

Replacement in many well-known food mixers. Six speeds are available 500, 850 and 1,100 r.p.m. from

able 300, 850 and 1,100 r.p.n., from either or both of the nylon sockets (where the heaters of the food nixer normally go) and 8,000, 12,000 and 15,000 r.p.m. (ideal polishing apeeds) from the main drive shaft. This drive shaft in ... ilianieter and approximately 1 in. long, A turbher point about this motor is that being 230/240v. AC-DC series wound its apeed may be further controller. This is a very powerful and useful motor size approx. 2 in. dia. x 5 in. long, mains 230/240v. Price 88p plus 23p postage and insurance, 12 or more post free.



ISA ELECTRICAL **PROGRAMMER**

Learn in your aleep:
Have radio playing and/
kettle boiling as you awake—switch on lights to ward off intruders—have warm house to come home to. Ali these and many other things you can do if you invest in an electrical programmer Clock by famous maker with 15 amp. on/off switch. Switch on time can be set anywhere to stay on up to 6 hours. Independent 60 minute memory jogger. A beautiful unit. Price \$1.98 + 20p p & p or with glass front chrome bezel 75p extra. WHA!

0-8 AMMETER 2in square full vision for flush mounting. Moving iron instrument.

Ideal for charger. Price 60p each. 10 for £5-40.



12 WAY SUB-MINIATURE MULTI-CORE CABLE

7-0076 copper cores each core P.V.C. insulated and of different colour, P.V.C. covered overall and approx. 3/16in. thick. Price 30p per yard,



6

LIGHT CELL

LIGHT CELL
Aimost zero resistant in sunlight increases to 10 K Ohms
resin sealed. Size approx. lin. dia. by in. thick.
Rated at 500 MW, wire ended. 43p with circuit.
Also ORP 12 light cell 45p.

MULLARD 4 + 4 STEREO AMPLIFIER

We demonstrate these daily and almost always a sale results; it really is a cracking amplifier. Only Mullard

PERM is a cracking ampliner. Only Mullarly
with their know how could have made it
possible at this low price. SPEC: Mains operated; 4 watta music
or speech per channel; Double wired power supply eliminates cross
talk. Harmonic distortion less than 2%, Frequency response 50hz-16Khz.
Input suitable for pick up tuner or microphone. 6 month guarantee.
Only \$9.95 + 30p postage and insurance.

THYRISTOR LIGHT DIMMER

For any lamp up to 200 watt. Mounted on switch plate to fit in place of standard switch. Virtually no radio interferences. Price \$2.50 plus 20p post and insurance.

TANGENTIAL HEATER UNITS

This heater wan is the very latest type, most efficient, and quiet running. Is as fitted in Hoover and blower heaters costing £15 and more. We have a few only Comprises motor, impeller, 2kW. element and 1kW. element allowing switching 1. 2 and 3kW. and with thermal safety cut-out. Can be fitted into any metal line case or cabinet. Only need control switch, 33-50.
2kW. Model as above except 2 kilowatta 22-50.
Don't miss this. Control Switch 35p. P. & P. 40p.



DISTRIBUTION PANELS

Just what you need for work hench or lah.
4 × 13 amp sockets in metal box to take
standard 13 amp fused plugs and on/off switch with neon warning light. Supplied
complete with 6 test of flex cable. Wired up ready to work.

. THIS MONTH'S SNIP .

A bargain parcel of 7 motors for £1, Some not as large as a postage stamp and only \$\frac{1}{2}\$" thick, largest is \$1\frac{1}{2}"\$ x \$1\frac{1}{2}"\$ dia. Some work off \$1\frac{1}{2}\$ v some as high as \$180\$. These motors are used in racing care, power torys etc. The largest is so powerful that it will drive a Mini drill, model lathe, or similar. This is a 4 pole motor, optimum working \$165\$ v but very powerful even as low as \$4\frac{1}{2}\$. Don't miss this wonderful snip.

REPEATING TIME SWITCH

REPEATING TIME SAVIICH

1 or 2 onjoffs per 24 hours. Repeats until re-programmed. Switches
up to 15 amp. Switching time completely adjustable through 24
hours. Precision made with 24 hour dial. Miniature—will fit into 2ins
cube. Mains operated clock but switch may be isolated for switching
battery sets. Ideal for shop window lighting, anti-thief devices,
central heating control and many other automatic processes.

Price with instructions \$2 each plus 20p post and insurance.

STANDARD WAFER SWITCHES

Standard size 11" wafer-silver-plated 5-amp coutact, standard 1° spindie 2° long -with locking washer and nut.

No. of Poles	2 way	3 way	4 way	5 way	6 way	8 way	9 way	10way	12way
1 pole	40a	40p	40p	40p	40p	40p	40p	40p	40p
2 poles	40p	40p	40p	40p	40p	40p	40p	70p	70p
3 poles	40p	40p	409	40p	70p	70p	70p	95p	95p
4 poles	40p	40p	40p	70p	70p	70p	70p	41 -20	#1 -20
5 poles	40p	40p	70p	70p	95p	95p			#1-45
6 poles	40p	70p	70p	70p	95p	95p	95p		#1 -70
7 poles	70p	70p	70p	95p	\$1 ·20				
8 poles	70p	70p	70p	95p				\$2.80	
9 poles	70p	70p	95 p	95p				#2 45	
10 poles	70p	70p	95p					\$3.70	
11 poles	70p	96p	95p					\$2.95	
12 poies	70p	96p	96p	£1 · 20	41.70	#1 -70	41 -70	\$3.20	83 - 20

MULLARD AUDIO AMPLIFIER MODULE

Uses 4 transistors, and has an output of \$00mW into 8 ohms speakers. Input suitable for crystal mic. or pick-up. 9 volt battery operated. Size 2" long x 1f" which x 1" high. SPECIAL SNIP PRICE 60p each. 20 for \$5.40



AMP TWIN GANG SOCKETS 13 AMP TWIN GARG SOCKETS
Offered at less than wholesale price your opportunity to replace those dangerous adaptors—brown bakelite flush mounting—standard fitting, Unswitched 30p each, separately switched 30p each. Separately switched and with neon on/off indicators 45p each. Less 10% ten or more +20p postage if order under 25.

50 MICRO AMMETER

Square, panel mounting type. 48

INTEGRATED CIRCUIT BARGAIN

INTEGRATED CIRCUIT BARGAIN

A parcel of integrated circuits made by the famous Pieseey Company. A oncoin-a-lifetime offer of Micro-electronic devices well below cost of manufacture.
The parcel contains 5 ICs all new and perfect, first-grade device, definitely not
sub-standard or seconds. 4 of the ICs are single silicon chip GP amplifiers.
The 5th is a monolithic NPN matched pair. Regular price of parcel well over 65.
Full circuit details of the ICs are included and in addition you will receive a
list of many different ICs available at bargain prices 25p upwards with circuita
and technical data of each. Complete parcel only \$1 post paid.

DON'T MISS THIS TERRIFIC BARGAIN.



MULLARD I.F. MODULE

This is a fully screened intermediate frequency module for amplification and detection of f.m. signals at 10-7MHz and a.m. signals at 470kHz. The first stage is used as an i.f. amplifier for f.m. and a self-oscillating mixer for a.m. operation, in conjunction with an external oscillator coil. 75g each, 10 for \$8.75, 100 for \$83.50p. With connection dig.

Where postage is not stated then orders over \$5 are post free. Below \$5 add 20p Semiconductors add 5p post. Qver 41 post free, S.A.E. with enquiries please.

MINIATURE WAFER SWITCHES

2 pole, 2 way—4 pole, 2 way—3 pole, 3 way—4 pole, 3 way—2 pole, 4 way—2 pole, 4 way—2 pole 6 way—1 pole, 12 way. All at 209 each, £1:80 for ten, your assortment.

TOGGLE SWITCH

amp. 250v. with fixing ring 71p each, 75p doz

ROCKER SWITCHES ROCKER SWITCHES. Three new types to offer this month all snap-in fixing into oblong holes. Type 1. 8.P. on/off 10 amp. 280V. Size approx. 14" × 1". Made by Arrow Electric. (93 series.) Price 12p each; 10 for £1.08. Type 2. D.P. on/off 10 amp. 280V with neon indicator in the lever. Again Arrow 93 series. Price 25p each or 10 for £2.25.

SLIDE SWITCH

2 pole change over panel mounting by two 6 BA screws, Size approx. i" × 2" rated 250v lamp 5p each, 10 for 54p. 100 for 25-10, 500 for 224.



MICRO SWITCH

5 amp changeover contacts, 9p each, \$1 doz. 15 amp Model 10p each or \$1.05 doz.

NEED A SPECIAL SWITCH?

Double Leaf Contact. Very alight pressure closes both contacts. 6p each, 60p doz. Plastic push-rod suitable for operating, 8p each, 45p doz. 00

PRÉSSURE SWITCH

PRÉSSURE SWITCH
Containing a 15 amp. change over
switch operated by a diaphram
which in turn is operated by air
pressure through a small metal
tube. The operating pressure is
adjustable but is set to operate in
approx. 10 in. of water. These are
pressure devices and can in fact be operated
simply by blowing into the inlet tube. Original
une was for washing machines to turn off water
when tub has reached correct level but no doubt
has many other applications.

has many other applications. 75p each. 10 for \$6.75.

SWITCHES !!?

We could fill this whole page with all the switches we have so if you can't see the one you want send for our switch list.

TIMED "ON" SWITCHES. Made by Smiths for washing machines, etc. Centre spindle closes double pole 15 amp switch directly it is turned. A full 360° turn or only a part turn winds the clockwork mechanism and keeps the switch closed until the spindle returns to the "Off" position. A dial therefore could be fitted to indicate hours and minutes and the switch on period could be set quite accurately. 3 models available—90 ninutes, 120 minutes and 360 minutes. Price 959 each. Metal clad pointer knob 159. Suitable relay to make the switch "on" instead of "off" 359.

LEVER SWITCH-Ref. H52/4, Ideal for Intercom LEVER SWITCH—Ref. Mb2/8, Ideal for intercont or similar. Pressing the lever down operates 6 pairs o, change-over contacts, pressing the lever up operates 4 pairs of change-over contacts. The switch is spring loaded and normally returns to the off or centre position. Size approximately 1½" long × 2½" deep × ½" thick. 40p each.

5 PUSH BUTTON SWITCHES, Mains, suitable for audio or R.F. Each switch rated at 250v. 15 amps, ist chiack push button closes 2 circuits. 2nd (white push button) operates one change-over. 3rd (waite push button) operates one change-over. 4th (white bush button) operate one change-over. 4th (white bush button) open one circuit. Note: all depressed buttons remain down until cleared by the 5th (red button). Further note: It is a relatively easy job to alter the position of the tags thus making the switches suit your circuit. Fitted with 3 white, 1 red and 1 black button. 30p each or 10 for \$2.70.

PURH OPERATED MICROSWITCH, Change-over contacts, spring return when plunger released.
Also ntted with lamp holder to take Lilliput
lamp in plunger: fixing is by locknut, through
\$" hole. Price 259 each or 10 for \$2.25.

22.POSITION SOLEROID OPERATED STUD SWITCH, Mains operated, each current pulse to switch contain moves switch arm through one to the switch arm through one to release solenoid brings back switch arm to position one. These are ex-equipment but in good working order. Any not so would be replaced, Price 509 each.

BULL (ELECTRICAL) LTD J.

(Dept. E.E.), 7 Park Street, Croydon CRO IYD Callers to: 162/3 Tamworth Road, Croydon.

Published approximately the third Friday of each month by IFC Magazines Ltd., Fleetway House, Farringdon Street, London, E.C.4A 4AD. Printed in England by Index Printers Ltd., Dunstable, Sects. Sole Agents for Australia and New Zealand.—Gordon & Gotch (Affais) Ltd. South Africa.—Omiteal News Agency Ltd.: Ebodesia and Zambia.—Kingstone Ltd.: Eart Stationers and Office Supplies Ltd. Subscription East (including postage): For one year to any part of the world 27-28. Everyday Electronics is sold subject to the following, namely that it shall not, without the written consent of the Publishers first given, be lent, resold, hired out or otherwise disposed of by way of Trade at more than the recommended selling part of any publication or advertising, literary or pictorial matter whatsoever,





































instruments supplied with standard detachable copper chisel face bits. Standard temp. 360°C at 19/23/27 watts. Special temps. from 250°C/410°C.

For perfection in soldering




ADCOLA PRODUCTS LTD. ADCOLA HOUSE GAUDEN ROAD LONDON, SW4 6LH Postage, packing paid on orders over £2. under £2. add £0.10

Models required Enclosing P/O or cheque for

Name

Address

Are you alright for Jacks?



Ask for Rendar Jack plugs and sockets at your local stockist. They come in a wide variety of configurations. and in cases of difficulty can be ordered DIRECT from the Rendar factory.

Standard, mini and sub-miniature sizes . . . plugs in both screened and unscreened versions . . . socket bodies in high melting point thermoplastic . . . several unique features (some protected by UK and US Patents) . . . Post Office and NATO specifications.

If you want to study all the facts and figures, all the ingenious con struction details, send for the Rendar Electronic Components Catalogue of technical data sheets covering their entire range of products.

The cost of the catalogue is 25p, including P & P, and it's money very well spent



RENDAR[®]

Rendar Instruments Ltd., Victoria Road Burgess Hill, Sussex. Tel. Burgess Hill 2642-4 Cables: Rendar, Burgess Hill





Ambuhanes, Deap Rollo, No less than 3 VHF BANDS. Picks up Aircraft Tansmissions, Pop Pirates, Taxis, Ambuhanes, Local Radio, Continental and all BBC, VHF Stations plus Isselnating Public Service Transmissions we are not allowed to mention!

BATTERY CHECK
WEATHER-BAND. Frequency ranges: MW340-1800 K12, PMS8-108M11Z, Airband 108-145 M1Z, VIHF 145-178M11Z, 23 sent 108-112, VIHF 145-178M11Z, 23 sent 108-112, VIHF 145-178M11Z, 23 sent 108-112, VIHF 145-178M1Z, 23 sent 108-112, VIHF

PRICE £28.95 +50p P. & P. Tune into the world with this amazing communications receiver. A truly exceptional unit in performance and looks—leatherette with tainless steel trim. Looks good anywhere. Use there as a portable with standard batteries or plag it directly into 220-240 volt domestic mains supply. 14 Transistors; 9 diodes: thermistor. Internal ferrite rot antenna plus telescopic aerial. Separate tone, volume and tuning ontrols with push-button selectors for the 8 WAVEBANDS. Complete with Ui-Fl earphone for personal listening. Frequency ranges; Long wave 150-330 Kes. Medium 353-160 SKcs. PM/VHF 188-108Mes. Alreraft 108-135 Mes. PTBLIC SERVICE BANDS 135-174Mes. Fully guaranteed.

N.B.—The Ministry of Post & Telecommunications has pointed out that a licence (not generally available to the public) is required for reception of transmissions by Fire Brigade, Aircraft, Shipping, etc.



(Dept. ED6), 372 EDGWARE ROAD, LONDON, W.2. Tel. 01-723 0094. Callers welcome Monday to Saturday 9 a.m.-6 p.m.

EE5

U.K's LARGEST ELECTRONICS CENTRES!

HENRY'S RADIO LTD. EDGWARE ROAD, LONDON, W.2

NOW OPEN! 404-406 ELECTRONIC COMPONENTS & EQUIPMENT 01-402 8381 354-356 HIGH FIDELITY & TAPE EQUIPMENT 01-402 5854/4736

309 PA - DISCO - LIGHTING HIGH POWER SOUND 01-723 6963

303 BARGAIN STORE SPECIAL OFFERS All Mail to: 303, Edgware Rd., London, W2 1BW

ALL YOUR ELECTRONIC REQUIREMENTS WITHIN 200 YARDS. CALL IN AND SEE FOR YOURSELF

BUILD

20 + 20 WATT INTEGRATED I.C. STEREO AMPLIFIER

★ FREE TEAK CABINET with complete kits!

FEATURES. New slim design with 6 - IC's, IC Sockets, 10 sllicon transistors, 4 rectifiers, 2 zeners, special Gardeners low field slim line transformer. Fibre glass PC panel. Complete chassis work. HIGH QUALITY & STABILITY ARE PREDOMINATE FEATURES
—DEVELOPED BY TEXAS ENGINEERS FOR PERFORMANCE,
RELIABILITY AND EASE OF CONSTRUCTION.

RELIABILITY AND EASE OF CONSTRUCTION.
FACILITIES. On/off switch indicator, headoboile socket, separate treble, bass, volume and balance controls, scratch and rumble filters, mono/stereo switch. Input selector; Max. P.U. Radio Tuner, Aux. Can be altered for Mic., Tape, Tape-head, etc. Radio Tuner, Aux. Can be alte (Parts list Ref. 20 on request).



KIT PRICE

SE250B

SESOO TEIS 500

U4341 TE20D TE22D TO3

CI.5 TE65

£28.50 P&P

TEST EQUIPMENT

PA-Disco-Lighting

UK's Largest Range—Write phone or call in. Details and demonstrations on request.

DESIGN WITH Overall chassis size 44" x 6" x 2" high

0000000

PROJECTORS SPOTS

COMPLETE WITH FREE TEAK CABINET Designer approved kits only available from Henry's

Pocket Pencil Signal Injector £1-90
Pocket Pencil Signal Injector £1-90
Pocket Pencil Signal Tracer £1-50
Grid Dip Meter 440 KHz-280 mHz
£13-45
30 KIV Multimeter £9-25
With leather case £10-50
20KIV Multimeter £4-20. With case £4-95
SOKIV Multimeter £50. With case £9-30
AC/DC Multimeter with transistor tester with steel
case £10-50
RF Generator 120KHz-500MHz £15-95. Carr. 35p
Audio Generator 20Hz-200KHz £17-50. Carr. 35p
37 Pulse Scope 10Hz-10mHz £39-00. Carr. 50p
Valve Voltmeter 28 ranges £17-50. Carr. 40p

LOW COST HI-FI SPEAKERS



E.M.I. Size 13½" × 8½". Large Ceramic Magnet.
TYPE 150 6 watt. 3, 8 or 15
ohms £2:20, Post 22p.
TYPE 150 TC Twin cone version £2:75, Post 22p.
TYPE 450 10 watt with twin
tweeters and crossover. 3, 8
or 15 ohms. £3:85. Post 25p.
TYPE 350 20 watt with tweeter
and crossover. 8 and 15 ohms.
£7:70: Post 28p.
POLISHED CABINETS 150, ISOTC 450 £4:60. Post 30p.



ML-3 MW/LW TUNER to BUILD

Uses Mullard Module. Slow motion tuning. Built In Statery, Ferrite aerial, Overall 64-85, Post 15p. All oarts sold separately. Leaflet No. 6

"BANDSPREAD" PORTABLE TO BUILD



Printed circuit all transistor design using Mullard RP/IF Module. Medium and Long Wave bands plus Medium Wave Bandspread for extra selectivity. Also slow motion geared tuning, 600 mW push-pull output, fibre glass PVC covered cabinet, car aerial. Attractive

appearance and performance.
TOTAL COST TO BUILD 47.98,
p.p. 32D. (Battery 22p). All parts sold separately—Leaflet No. 2



CATALOGUE

Fully detailed and illustrated covering every aspect of Electronics—plus data, circuits and information. 10,000 Stock lines at Special Low Prices and Fully Guaranteed.

PRICE 55P Post (40p FOR CALLERS)

PLUS! FIVE 10p **VOUCHERS**

Send to this address— HENRY'S RADIO LTD. (Dept. EE) 3 ALBEMARLE— WAY, LONDON, E.C.I.— for catalogue by post only. All other mail and callers to "303" see below.

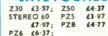
demonstrations on request. D30L 3 Channel sound to light unit, 3kw £28-50 D40L 3 Channel Nic (Built in) to light, 3kw £37-50 D70S 70 watt Disco amp/mixer £49-75 D10SS 30 watt Disco amp/mixer £49-75 D110SS 30 watt Disco amp/mixer £31-00 Anti-Feedback Quality Mic. £11-50 SDL 12' 50 watt 8 ohm Full range speaker £12-95 DECKS. Use M960 or S725/3 see above Matching cartridge SCSM £1-62 FIBRE OPTICS. LIGHTING EFFECTS, PROJECTORS, SF DIMMERS, MIXERS. Everything for PA—Disco—Lighting. FREE Stock List Ref. No. 18.

FREE Stock List Ref. No. 18.

BUILD THIS VHF FM TUNER
5 TRANSISTORS 300 kc/s BANDWIDTH, PRINTED CIRCUIT, HIGH
FIDELITY REPRODUCTION, MONO
AND STEREO
A popular VHF FM Tuner for quality
and reception of mono and stereo.
There is no doubt about it—VHF FM
gives the REAL sound. All parts sold
separately. Free Leaflet No. 3 & 7.
TOTAL 46.97, p.p. 20p. Decoder Kit 45.97.

Tuning meter unit £1.75
Mains unit (optional) Model PS900 £2.47, Post 20p.
Mains unit for Tuner and Decoder PS6/2 £3.25. Post 20p

SINCLAIR PROJECT 60 MODULES SAVE POUNDS!



Transformer for PZ8 £2-95 Active Filter Unit £4-45 Stereo FM Tuner £16-95 IC12 £1-80; Q16's £15 pr. Post etc. 20p per item

2000 000 PACKAGE DEALS

Post 25p 2x230, Stereo 60, PZ5 415 95 2x230, Stereo 60, PZ6 418 00 2x250, Stereo 60, PZ8 420 25 Transformer for PZ8 42 95 PROJECT 605 KIT 419 95

RECORD DECKS

CHASSIS (Post 50p)

SP25/3£10-75 HT70 £15-00

MP60 £10-40 MP610 £14-15

AP76 £18-95 £172 £22-25

WITH PLINTH/COVER

WITH PLINTH/COVEN
(Post 70p)
MP60 £17 · 20 TD150AB
H770 £21 · 60 £41 · 45
HL(GL75)

MP610£20 · 35 BD2 £32 · 25
CART/PLINTH/COVER
(Post 70p)
(HL) AP76/GB00 PC £29 · 95
(HL) SP25-3/G800H/PC
£18 · 95
£27 · 00

(HL) \$P25-3/G800H/PC £18-95 HT70/GB00/PC £27-00 (HL) 2025TC/9TAHCD/PC £13-50 MP60/SC5MD/PC £17-25 (HL) GL75/G800E/PC £44-15 (HL) GL72/800/PC £35-50

ULTRASONIC TRANSDUCERS
Operate at 40kc/s up to 100 yds, Ideal remote switching and signalling. Complete with data and circults.
65-90 per pair. Post 10p

MARRIOT TAPE HEADS
4 TRACK MONO or
2 TRACK STEREO
17 High Impedance 42 00
18' Hed. Impedance 42 00
16' Med.-Low Imp. 43 50
16' Yed.-Low Imp. 43 50
16' 32 track monoHi Imp. 41 75
143' Erase Head for above 75p

POWER INTEGRATED
CIRCUITS
Plessey SL403D—3 watt with Plessey SL403D—3 watt with spage data, layouts and circuits £1.50. P.C. Board 60p, Heat Sink 14p. Sinclair IC12—6 watt with data and circuits £1.80. TH9013P—20 watt Power Amp Module £4.57. TH9014P—1C Preamp £1.50. Data/Circuits for above National States of the Power Amp Module £4.50. No. 42 10p

7 SEG & NIXIE TUBES
(Post 15p per 1 to 6)
XN3, XN13, GN6 0-9 side
view with data, 85p.
GNP-7, GNP-8 0-9 side view
with decimal points and data, 95p. 3015F 7 seg £2 each. £7 per

4 with data.

12 and 24 hour clock circuits for above Ref. No. 31 15p.

Miniature Amplifier
5 transistor, 300mW o/p.
Fitted volume and sensitivity
control, 9 volt operated. control, 9 volt of £1.75 each P/P 15p. operated.

Quality Slider Controls 60mm stroke singles and ganged. Complete with knobs. 5K, 10K, 25K, 100K, 500K. I meg, Log and Lin. 40p each, 10K, 25K, 50K, 100K, Log and Lin ganged. 60p each.

Hi-Fi & Tape Equipment Ackr



Acknowledged as U.K.'s Largest Stockists with Lowest Prices Plus 12 months Guarantee. Write or call for FREE 16 page lists (Ref. 16/17)

Transistors - IC's - SCR'S -Rectifiers - Triacs, etc. NEW FREE LISTS Ref. No. 36 on request.

MORE OF EVERYTHING AT LOW PRICES ALWAYS AT HENRY'S

All the parts you need plus Data and Circuits - Get a Catalogue - it's all in there!

Prices subject to change without notice E. & O.E.

309-354-356-404-406-Open 6 days a week 9am - 6pm (303 closed Thurs.) All Stores open all day Saturday



MORE OF EVERYTHING AT THE RIGHT PRICE ALWAYS AT HENRY'S

