

Editorial

Password Incorrect?

WHEN I FIRST registered for free e-mail in 1997, Net security wasn't a concern. The sign up procedure was a breeze, and the mail service provider wasn't skeptical about my identity, location or even intentions.

Anyone who registered at a free Web mail provider in the last few years knows that this isn't the case today. You're automatically suspected of being a spammer, you have to see the message "This ID has already been taken, please choose another one", and have to squint to recognise letters in a curly font, then type them in correctly to pass the anti-bot test. Finally, just when you think you're done, you have to assign an eight-character password that consists of both upper and lower case letters and at least one number! If all this was done just once, for a single Net ID, it's acceptable, but...

Every site that offers a service, and some that don't, all ask us to register before being able to use them. Common(web)sense says that you should never repeat a user ID-password combination everywhere, so you're left with no choice but to create many different Web identities for your Net pursuits.

In my case it's three Net banking accounts, the Digit forum, two international newswire subscriptions, frequent flyer membership, four Web mail accounts, office mail—the last count stood at 12!

Now which ID goes with which password? If it's not hard enough already, all my Net banking accounts, and some other subscription accounts, require me to change the password at least twice a year—and they refuse to accept previously used passwords! Thus begins the painful process of finding another password that will remain glued to my memory chip for at least 6 months, and permit me to access *my own* bank account details.

Increasing Net threats and web-based crimes have jeopardized the convenience afforded by e-commerce. Can there be a simple solution to this password paranoia?

Thankfully my credit card company (HSBC) has now come up with a smart solution to the security threat. Their gift is a small little digital device on a key chain that throws up a unique 8 digit number every time I press its button. Now I can keep the same user ID and password, and use this seemingly random eight-digit number to act as my security. It's



"We have voter identity cards; what stops us from being assigned a permanent Web identity?"

unlikely that someone will guess my username and password *and* also be able to physically steal this device from me.

However, a better solution to the perennial password mess is a one time Web identity assigned by either ICANN or the government itself. We have voter identity cards; what stops us from being assigned a permanent Web identity that acts as our passport to secure and hassle-free Web interactions and transactions?

Dimmi

editor@thinkdigit.com



December 2006 • Volume 6 • Issue 12

Chairman Jasu Shah

Printer, Publisher, Editor & Managing Director Maulik Jasubhai

CEO and Editorial Director L Subramanyan

Editorial

Executive Editor **Deepak Ajwani** Head of Writers Robert Sovereign-Smith Writers Nimish Chandiramani, Samir Makwana Sr. Copy Editor Ram Mohan Rao

Test Centre

Assistant Manager **Sanket Naik** Reviewer **Jayesh Limaye, Michael Browne** Trainee Vishal Kansagra Co-ordinator Gautami V Chalke

Creative Head Kabir Malkani Head - Editorial Design Solomon Lewis Dy. Head - Editorial Design Rohit A Chandwaskar Chief Designer Shivasankaran C Pillai Senior Designers Vijay Padaya, Sivalal S Designers Pradip Ingale, Chaitanya Surpur, Shrikrishna Patkar, Pravin Warhokar Photographers Jiten Gandhi, Sandeep Patil Co-ordinator Rohini Dalvi

Content Head Robert Sovereign-Smith Content Co-ordinator B G Prakash

Operations

Executive Vice-President Viiav Adhikari

Vice President Bibhor Srivastav General Manager Sobers George

General Manager Arvind Thakore Brand Manager Jitendra Soni Sr. Brand Executive Rohini Krishna Marketing Communication Thomas Varghese, Raj Vora, Subodh Dalvi, Ashwini Baviskar Senior Executive-Sales Support Ramesh Kumar Ad-sales Co-ordination Yogendra Bagle

Production and LogisticsGM - Operations **Shivshankar Hiremath** Manager (Production) Shiv Hiremath Deputy Managers Mangesh Salvi Logistics Anant Shirke, M P Singh, Vilas Mhatre, Mohd. Ansari, Shashi Shekhar Singh, Ravindra Dighe

Circulation - Sales

National Sales Manager Sunder Thiyagarajan Co-ordinator Rahul Mankar

Audience Development

Sr. Executive James D'Souza Assistant Manager Puja Punj, Krishnadas Kurup

Consumer Marketing

Sr. Executive Suchitra Shetty

Customer Service

Amarjit Kaur, Radha Kathare

Head Office: Editorial, Marketing

and Customer Service
Plot No D-222/2, TTC Industrial Area, MIDC Shirvane, Nerul, Navi Mumbai 400 706 Phone: +91 022-27629191/9200 Fax: +91 022-27629164

Printed and published by Maulik Jasubhai on behalf of Jasubhai Digital Media Pvt Ltd, 26 Maker Chambers VI, 2nd Floor, Nariman Point, Mumbai 400 021, India and Published from Mumbai Editor: Maulik Jasubhai, 26 Maker Chambers VI, 2nd Floor, Nariman Point, Mumbai 400 021

Printed at Magna Graphics (I) Ltd, 101 C & D Government Industrial Estate Kandivli, Mumbai 400 067

Cover Design Pradip Ingale



Tell Us What You Feel About Digit

Each month, Digit walks through the technology maze to bring you the most relevant, most researched stories. If you have an opinion about anything published in Digit, or about technology in general, please write in to editor@thinkdigit.com



Product Testing

Want your product reviewed by Digit? Contact our Test Centre at sanket_naik@jasub-



Software On DVD/CD

To submit and suggest software for inclusion in the Digit DVD or CD, contact us at cdcontent@jasubhai.com



For subscription or copy-related issues, send an e-mail to help@jasubhai.com You may also contact the following executives for local queries: Bangalore: Devaraju N (09341809286) Chennai: L R Laxmanan (09380229283) Delhi: Puja Punj (09312019051) Hyderabad: Norbert Joseph (09396229281) Kolkata: Jayanta Bhattacharyya (033-22317344) Mumbai: James D'Souza (022-27629322) Pune: Sachin Kamble (09372429280)



Endorsements/Reprints

Interested in ordering article reprints, or using our logos? Contact rohini_krishna@jasubhai.com



Digit Patron

Get more for being a loyal Digit reader. Register for the Digit Patron programme at thinkdigit.com/digitpatron or send an e-mail to digitpatron@jasubhai.com

Disclaimer: For every Digit contest, there will be only one winner, unless specified otherwise. In the event of a dispute, the Editor's decision shall be final

Advertisers' Index

Client Page
American Power
Coversion
Brother International39
Canara Bank79
Canon
Compuage Infocom Ltd210
Cricket Today103
Daimlerchrysler India Pvt Ltd
Dell
Enjay Network Solutions169
Epson (DMP)43
Fujitsu
Gigabyte Technology (India) Ltd3
HCL
Hitachi Global Storage TechnologiesInser
HP India6, 7, Insert
Ingram (Moser Baer)Inside Back Cover
Intex
Kunhar Peripherals Pvt Ltd
KYE System Crop
LenovoInside front cover
LG IndiaGatefold
Makemytrip.com107
Marbonite47
Maxim
Mediatech (India)83
Netspider Infotech India Ltd Back Cover
Numeric
Rashi Peripherals Pvt Ltd23
Ricoh
Romanov
SamsungInsert
Sandisk
Sony (DLT)4
Stellar
Supertron Electronics
Tirupati Enterprises
Tophiba
Toshiba
Wiley India

Products Reviewed This Month

HARDWARE

Webcams176 Creative WebCam Instant

Creative WebCam Live! Creative WebCam Vista Pro Creative WebCam Notebook Genius Look312P Genius Look315FS Genius ViewCam Eye Genius ViewCam Messenger Logitech QuickCam Chat Logitech QuickCam Go Logitech QuickCam IM

Logitech QuickCam Image Logitech QuickCam Messenger Logitech QuickCam for Notebooks Deluxe Logitech QuickCam Orbit MP Microsoft LifeCam VX-3000 Microsoft LifeCam VX-6000 Tech-Com SSD-640K

A-DATA Oriental Elite 512 MB Acer Al 1916W

Tech-Com SSD-641-MP

AOC LM925 Apple iPod Nano 4 GB Nokia E70 NVIDIA GeForce 8800GTX Pinnacle-to-go Razer Pro Click V1.6 and Pro Pad SanDisk Sansa e260 4 GB

SOFTWARE84 Acronis True Image Home 10.0

Kaspersky Internet Security 6 Perfect Keyboard PRO

To Advertise

Bangalore

E-mail: aamer_khan@ iasubhai.com Phone: +91 9341118814, (080) 25546370-73

Mumbai Manoj Sawalani E-mail: manoj_sawalani@ jasubhai.com Phone: +91 9820176965 (022) 56310521/66310519

Chennai

Sahayaraj Prabhu E-mail: prabhu_sahayaraj@ iasubhai.com Phone: +91 9341829285, (044) 28235286/88

Kolkata Jayanta Bhattacharyya E-mail: jayanta bhattacharyya@ jasubhai.com Phone: +91 9331829284 (033) 22317344/46

New Delhi

Arvind Prabhakar E-mail: vinit_pandhi@ iasubhai.com Phone: +91 9313319279, (011) 41608655/56/57/58

Pune

Manoj Sawalani E-mail: manoj_sawalani@ jasubhai.com Phone: +91 9820176965 (022) 24494572/24467130

Secunderabad

Aamer Khan E-mail: aamer khan@ iasubhai.com Phone: +91 9341118814 (040) 27894167/55221051

Enter



18 Archana Puran Singh seems to think tech is "a pain in the a****

Something interesting brewing—with MS not locking horns with Linux

19 About IE7's much-talkedabout antiphishing

24 What's ALIPR?

Cover Story

26 The Digit Zero1 Awards 2006

A round-up of sorts; an award ceremony of sorts. Here are the best tech products to have come from manufacturers' stables in 2006. We speak with authority.

In Sight

58 Will Wii Rock You?

The Wii and its controllers seem fascinating upon first look. But how much will the console do for Nintendo and its lost crown?

Digital Passion

Lead Feature

55 You're Being Watched

You know the latest "trend" with camera phones and such: explicit videos turning up on the Net! But have you ever thought of *yourself* becoming a victim?

Tomorrow

64 In Search Of Order **■**

As we cough our way through clouds of smog and avoid toe-trimming taxis, we wish deeply for technologies that will ameliorate the situation



First Hand

68 Leading The Charge

There are whiz-kids, and then there are whizkids. Shadab Ansari built a robot that can actually help our troops in the line of fire


Contents Magazine

Digital Tools

Lead Feature

72 The Geek's Pickings

Here's our yearly round-up of what tech delivered in 2006. We spot some trends, blame some entities, name some broken promises, and thank some boffins around the world for having made the world a more interesting place



80 Bazaar

Our regular section on (mostly) good products that have made it to store-shelves. Featuring a cool mouse, a nice Flash drive, a couple of interesting LCD displays—and not to forget, the iPod nano 4GB. And more.

104 Know More About... 4G

The fourth generation of wireless communications, or 4G as it is called, has no definition! Find out what it's about, who's talking about it, and why

Net Gain

106 Space.com & LiveScience.com

Many of us surf for tech news and the latest developments—and also just to kill time. Lazy, pointless hours of "idle surfing." Put some of those decadent hours to good use, rekindling your astronautical and chemistry-experimental passions you had as a boy. We think these sites are worth every bit of the time you spend there. Kids might just develop new interests

Agent001

102 Ringing In The New

Agent001, our alpha geek as products go decides to do himself a favour and get a new cell phone. He also happens to be reasonably unbiased. Many of you will want to know what exactly he was looking for in a phone, and what he finally bought—turn to the page!



109 The Digit Buyer's Guide 2006

Not everyone is Agent001: whereas he makes a living keeping himself informed, we have our lives to go about. So how do you decide on what to buy? Here's a useful, comprehensive guide

Smart SoHo

171 What Lies Beneath

If you want to take the Linux plunge, why you haven't already is most probably because of your love for certain Windows applications. There happens to be a way out. You can make the switch *and* run those Windows apps! Find out how

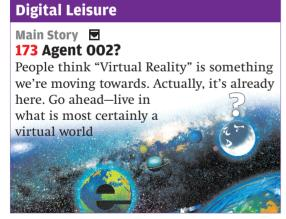
Tech Careers 163 Intelligence Inside Embedded systems is a hot career field. It's been that way, and quite some to come, field is an eminently option for software hardware engineers

Smart Business 168 The Everywhere Office

Online office suites are a good idea for when you need to collaborate while being separated geographically




December 2006



Test Centre

176 Look Ma!

Web cams are well-nigh indispensable for those with friends and relatives abroad. With broadband trickling in, here's how to stay in touch—the way the world does



Escape



Bob Bemer, the multi-faceted computer scientist who saw Y2K coming

188

Vandalism on Wikipedia is not good! Here's a site that proposes a novel, chickencentric approach to the problem

ARS	Three Incredibly Useful Sites20 The Digital World20
REGULARS	Beat That21
REG	Gender Benders22 Buzzword Of The Month22

Take A Crack	62
	70
	108
	85
	96
QuA	

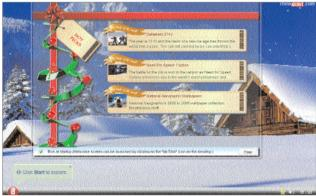
Digit Diary	91
Whatever Happened To	188
Blogwatch	.191
Inbox	206
Tech Quiz	208

A Digit OS?

The Digit disc interface has changed-not just in terms of looks, but also in principle

What makes a good interface? Making something pretty is not hard; making it usable is! Like the majority of the world, Flash is our weapon of choice for disc interfaces. However, rather than making pretty animations, we decided to use Flash to build the ultimate in usability.

Flash designers, left to themselves, tend to go a little crazy. From interfaces that look like alien



Start using the interface just as you would an OS

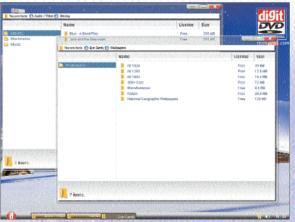
ships to bouncing animated shapes, we've seen it all. When we decided that we needed a change, loads of such ideas came up. Somewhere along the line we realised that everyone wants to make things pretty in Flash. Most of the interfaces you will find out there will echo this trend. However, what we end up losing out on is usability...

Which is why we decided that our new interface should ooze user-friendliness. For computer users, which all of you are, what could be more usable than an interface that mimics an operating system?

Digit's Flash OS

Our new interface is designed to look just like your OS, Linux or Windows regardless. We've still kept it pretty looking by shamelessly stealing the OS X and Vista-like transparency, but have kept it simple.

Pop in our CD/DVD and have a look for yourselves. After you accept the terms of use



Just double-click on something to see details or install it



at what is very similar to your Desktop. You can choose whether you want to see the splash screen at startup or not, and then click on the little "d" icon (the Start button) to begin.

Next, you will find yourself looking at a Start Menu, where you will find our sections

and subsections. Clicking on one of them will bring up an Explorer-style window with the contents. Double-clicking on anything will open it—just as in a regular OS. You can close or minimise your Explorer windows as you please. When you want to install something, just double-click it and the installer window pops up. Here you can read about the software, and then choose to install it or not.

The "Add to favourites"
button is what you should
use if you like the software
and want to try it out later. In

your taskbar (at the bottom right), you will see a star icon (Standard Favourites icon). Double-click on it to open the Favourites menu. Here you will see every software that you tagged as a favourite from *this* disc. Whether it's the next day, next month or next year, just pop this CD back in and you will find that your favourites from this disc are remembered (unless you formatted your computer or deleted the cookie).

We hope you'll like the new interface, and would love to receive feedback and suggestions. Write in to robert_smith@thinkdigit.com, or give us feedback on our forum at www.thinkdigit.com/forum.



accept the terms of use There's even a Start Menu to make you feel at home

Contents Interactive

GAME DEMOS

Battlefield 2142



The math is simple and brutal: some will live, most will die. In Battlefield 2142, players choose to fight for one of two military superpowers - the European Union or the newly formed Pan Asian Coalition-in an epic battle for survival

Need For Speed: Carbon



The battle for the city is won in the canyon as Need for Speed Carbon immerses you in the world's most dangerous and adrenaline-filled form of street racing

BIG GAMES



War Rock is a free massively multiplayer online, modern tactical first person shooter (FPS)

- War Rock
- Eye of the Kraken
- GunZ: The Duel
- Tremulous
- Slam Soccer 2006
- Glest

SMALL GAMES

WORMINATOR

Your are the Worminator! A shameless spoof of the Terminator series, this game is fun, and addictive. We almost didn't complete the Digit DVD because we were all stuck playing this for days! A must try, if there ever was one...

- Rick Dangerous
- Cedric and the Revolution
- Doomsday Engine
- The Elder Scrolls: Arena
- The New Adventures of Zak McKracken
- Super Mario Wa



■ Halo Zero



- Secret Maryo Chronicles
- Danger From The Deep



- Advanced Strategic Command
- Asteroids
- Room War
- Xenon 2000
- Dark Oberon

■ Dink Smallwood

Jack and the Beanstalk



Abbott & Costello's version of the famous fairy tale, about a young boy who trades the family cow for magic beans

Machinima



A CD given away by Wired Magazine in

November 2004. Artists include the Beastie Boys, The Rapture, Spoon, David Byrne, and more

Wired Magazine's Creative Commons CD

- Now Get Busy
- My Fair Lady
- Wadidyusay?
- One Big Holiday
- Revenge! ■ Oslodum
- Relaxation Spa Treatment
- DC 3000
- Fake French
- Looking Up in Heaven
- No Meaning No
- Sister Saviour (Blackstrobe Remix)
- Strummer Recordings/Universal
- Wataridori 2
- What U Sittin' On?
- Oslodum 2004 (includes (cc)
- Action at a Distance

Wallpapers **National Geographic**



National Geographic's 2000 to 2006 wallpaper collection. Breathtaking stuff!

- Resolution 1024
- Resolution 1280
- Resolution 1600 ■ 300+ Cars
- Miscellaneous
- Nature



AUDIO/VIDEO


Blue - A Short Film

This 23-minute multi award-winning CG short film is, according to its creators: "A sci-fi adventure about a small robot who wakes up all alone on a space station and gets into more trouble than he can handle"



- Edge Of Remorse Trailer
- Slightly Later Man
- A Few Good G-Men
- I'm Still Seeing Breen Video Mods Edition





Contents Interactive



Digit Archive

23 Past Issues of Digit Archive from January 2005 to November

FastTrack Archive

21 Past Issues of Digit FastTrack from March 2005 to November

Tools



With Deskloops, all the windows you have open are aligned side by side in a loop-like order. No more countless windows arranged one on top of the other in a confusing manner

NVIDIA Gelato



NVIDIA Gelato rendering software allows anyone with an NVIDIA GPU to create stunning images fast. A hardware-accelerated, non-real-time renderer, Gelato was originally designed for the creation of 3D visual effects and animation in feature films

DVD Decrypter 3.5.4.0

Copy protected (encrypted) DVDs to your hard drive with DVD Decrypter.

ARCHIVE + UT

Just insert the DVD into your optical unit and the program will automatically detect the content

DriverMax 1.2



DriverMax is a free and new program that lets you to easily reinstall all your Windows drivers. Simply export all your current drivers to a folder or a compressed file


- ImageHide 2.0
- Windows Unattended CD Creator 1.0.1
- WinGuard Pro 6.5.14
- NetLimiter 2 Pro



- Perfect Keyboard PRO 6.30
- RadarSync 2007 2.0

Essentials

toPatcher XP October



AutoPatcher is a comprehensive collection of patches, addons and registry tweaks that give you peace of mind in the knowledge that your Windows system is up to date, even before you connect it to the Internet

Ultimate Boot CD 3 (Linux Distro)

Assembles over 100 PC hardware diagnosis tools into one bootable CD to analyze and repair hard drives and boot problems. Our Utilities CD is made bootable using this so that you can troubleshoot problems with your PC, such as when it just refuses to boot, or recover data if the hard drive is dying.



- MetLimiter 2 Pro
- Perfect Keyboard PRO
 - ImageHide 2.0
 - Windows Unaffended
 - CD Creator

■ .net framework 2.0

- Avast Home Edition 4.7
- Digit Software Archive 2006 Beta
- Firefox 2.0
- Foxit Reader 2.0 Build 0930
- Internet Explorer 7
- Irfan View 3.98
- K-Lite Mega Codec Pack 1.6
- NVIDIA ForceWare 93.71
- NVIDIA nTune
- Opera 9.02
- Realtek AC97 Audio Driver 3.94
- Spybot Search and Destroy 1.4
- VLC Media Player 0.8.5
- Winamp 5.3
- WinRAR 3.61
- ZoneAlarm 6.5.737



slax

SLAX is fast and beautiful Linux operating system which fits on small (3.14") CD-ROM disc. It runs directly from the CD (or USB) without installing

Talk Toolbar Web Toolkit

SketchUp

Picasa

Hello

Earth

 Desktop Gadgets Desktop

Web Accelerator

Contents Interactive

Productivity Tools

Mobile Apps

Dynacom Accounting Startup Edition 10.0It is fast, free, and completely functional.

It is fast, free, and completely functiona You can process an unlimited number of transactions and use it for an unlimited time

Topicscape 1.03

3D Topicscape Personal Edition uses the conceptmaps or mind-maps approach to allow ideas and information to be organized, but in place of the usual 2D sheet, it works in 3D

Corel WordPerfect Office X3

Corel WordPerfect Office X3 - Standard Edition is your one-stop office suite. Ideal for large organizations and governments as well as business and consumer users with the need for dependable word processing, spreadsheet, presentation and email solutions

OpenOffice.org 2.0.4

A free, open-source, Office-compatible word processing, spreadsheet, presentation, and drawing suite

AgendaMax Plus v4.2.0.17104

AgendaMax Plus, a personal information manager on steroids, with more features than most calendars

Advanced Time Reports Personal 7.2.127

Advanced Time Reports Personal Edition is an intuitive time
tracking & project management solution
that will help you increase your billable hours by
better managing all your projects, clients and working hours

YehBA Instant Messenger

YehBA Instant Messenger is a powerful, user-friendly messaging application that gives you PC Style Messaging capabilities as well as access to popular IMs (Yahoo, MSN, Google)

Portable Apps Suite Beta 1.0

The Portable Apps Suite is a handy collection of the most useful open source applications that can easily fit on a single 256 USB thumbdrive, iPod, portable hard drive, or any other portable media

Ouake I

Quake I port for Nokia Series 60 (1st and 2nd edition and other Symbian 6.1 based devices). High Quality render prealpha version

Audacity Portable 1.2.4b

Audacity Portable is the popular
Audacity audio editor packaged as a
portable app, so you can take your audio
files along with everything you need to
edit and record on the go

GIMP Portable 2.2.12

It's the handy GIMP image editor packaged as a portable app, so you can work with your graphics and pictures on the go from your USB flash drive, iPod or portable hard drive

SMS Forwarder Lite

Corel WordPerfect

Portable Apps Suite

Office X3

Beta 1.0

Knight Tales


Topicscape 1.03

With SMS Forwarder Lite you can forward received SMS messages to another mobile phone automatically



Linux db dyne:bolic

dyne:bolic is a GNU/Linux distribution running from a CD and able to recognise most of your devices and peripherals: sound, video, TV, network cards, firewire, USB devices and more. It is shaped on the needs of media activists, artists and creative individuals, a practical tool for multimedia production. You can manipulate and broadcast both sound and video with tools to record, edit, encode and stream





By Demand

You get to choose what goes on **Digit Interactive**. This month, you chose:

Corel WordPerfect Office X3

Size: 234 MB

EyeCandy-Wallpapers 1200+

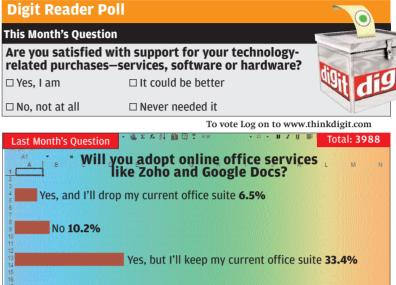
AutoPatcher October

Size: 42 MB



Digit Patrons

It really does pay to be loyal! Find out more on www. thinkdigit.com

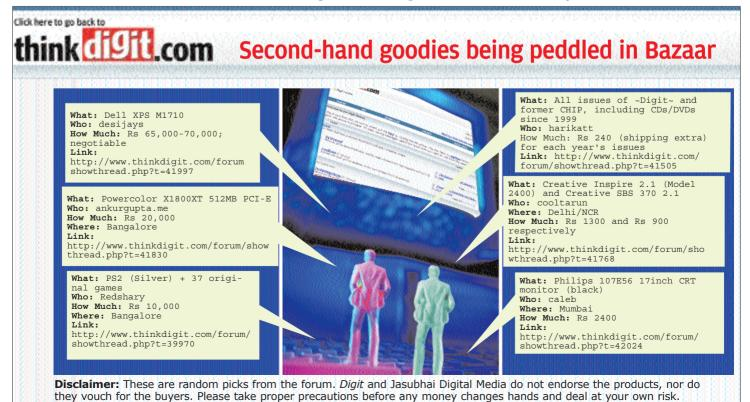


Haven't heard of them - 49.9%

taste technology at www.thinkdigit.com

FROM THE DIGIT FORUM (www.thinkdigit.com/forum)

This month, we feature the seond-hand goodies being sold on our Forum by its members.



Wii May Overcome

Nintendo's much-awaited Wii finally launched mid-November, and Nintendo execs confidently state that Wiis will be floating into the US markets in generous numbers, so Christmas shoppers who missed out on the scarce PS3s can go the Wii way.



Big Brother Is Stopping Your Fights

"Aggression detectors" in UK public places will now alert the cops of any disturbing activity (like a brawl) automatically, by analysing surrounding sounds for anything that resembles aggressive tones. The infrastructure? Just a CCTV camera with a microphone!



Enter

Archana Puran Singh Actress

Archana Puran Singh is a noted actress with over 40 films; her latest being Krrish, The Gold Bracelet, and Mera Dil Leke Dekho. She has worked in several TV serials and is also a well-known anchor.

Technology to you is....

A boon and also a pain in the a**! Technology should be simple to use. It should be your slave and not the other way round!

What gadgets do you use?

A mobile, a DVD player, a handycam—though I've replaced it with a digital camera—and a computer.

What's your dream gadget?

Before the start of my career, I was a paying guest. At that time, my roommates and I wished we had a machine that would magically cook whatever we wished for. Now I value time a lot, and wish there were a teleporting machine that could beam my family and me from one place to another.

Any instance where tech has really helped you?

Six months ago, when there was heavy rain in Mumbai, my car was stuck in three feet of water—and began to float! Thanks to my mobile, I could inform my husband, and he told me what I should do. Also, during the Mumbai bomb blasts when calls were not going through, messaging was still possible, and I could locate my husband and kids.

TRUE COLOURS

MS All For Linux... Sort Of

arly November, we choked on our breakfasts with the news that Microsoft and Novell would be partnering on a Linux project-the company has stated that it will henceforth promote SuSE Linux Enterprise to those companies who want to work with both Windows and Linux at the same time.

Considering that the two companies have been as friendly in the past as fire and water, the move sent ripples through the open source community. sparking conspiracy theories ranging from the crazysnake-man type to the scarily plausible. However, the move does make good business sense for both parties-Microsoft gets itself a Guiding Light™ in the Linux domain (it obviously sees profits in this move), and Novell gets the one-up over arch-rival Red Hat. And yet, something didn't seem right.

As if on cue, Microsoft CEO Steve Ballmer, in the Q&A session following his speech at the Professional Association for SQL Server (PASS) conference in Seattle, came up with some interesting comments. The first of these: "Because of the way the GPL works, and because open source Linux does not come from a company—Linux comes from the community—the fact that that

Illustration Harsho Mohan Chattoraj

product uses our patented intellectual property is a problem for our shareholders. We spend \$7 billion a year on R&D, our shareholders expect us to protect or license or get economic benefit from our patented innovations." (We've added the italics for emphasis). The paranoia we were talking about last month seems not to have been unfounded—all those

rumours you've been hearing about stands softening towards Linux and open source have been eyewash. The essence of the statement is that if you're using Linux, you're stealing from Microsoft, unless you give them money for it.

However, there is some friendliness—"... we want SuSE Linux to have the highest percent share of that, because only a customer who has SuSE Linux actually has paid properly for the use of intellectual property from Microsoft." And "We are willing to do the same deal with Red Hat and other Linux distributors: it's not an exclusive thing". Raging tempers

in the open source

community aside, there are more sinister implications to this than it might seem. Tech companies have been suing each other for Intellectual Property infringements as a seeming side business, and with this attitude. every single Linux user might end up a possible target for Microsoft's crack team of lawyers. Scarv, isn't it? Interestingly, though, Ballmer didn't state any specifics as to what "patented intellectual property" Linux has stolen

from them.

Security Watch

WinZin **Vulnerabilities**

The Problem

A serious problem has been reported in WinZip, which is caused due to unspecified, insecure methods in the FileView ActiveX control. which WinZip 10.0 uses. Users of WinZip 10.0 who are tricked into visiting, or accidentally venture into, a malicious Web site could suffer. A malicious Web site exploiting the vulnerability could compromise the computer and let a hacker install malware such as a backdoor Trojan. This has been rated as "highly critical" by security firm Secunia-its second-highest rating for threats.

Who Is Affected?

If you have version 10.0 with a build lower than 7245, then you have cause for concern. WinZip users who have versions 9.0 or older are not affected.

What To Do

WinZip has come out with a critical patch for all systems using WinZip 10.0. The patch. WinZip 10.0 build 7245, is available free of charge to all registered users of WinZip 10.0 Standard and Pro.

Registered users can download the patch from www.winzip.com/wz7245.htm, and those still evaluating can download the evaluation version of WinZip 10.0 build 7245.

In order to preserve your existing WinZip registration information, do not uninstall WinZip 10.0 before installing the new build.

FREEDOM!

iTunes Without The iPod (And The iPod Without iTunes)

ome people are just 'pod fanatics. When Stanford University partnered with Yahoo! to offer free Yahoo! Unlimited subscriptions to their students, the response was lukewarm. Some students didn't even bother checking it out—they were just too attached to their iPods, which were incompatible with the music you could download from the service. But all that's about to change.

Ion Lech Iohansen, a 22year old hacker, previously famous for having cracked DVD encryptions as a teen, has now come up with a piece of software that will not only let competing music players play iTunes content, but will let iPods play DRM'd music from stores other than the iTunes Music Store. No, he didn't crack Apple's FairPlay DRMhe just built something that mimics it, so no laws have been broken. Online music stores will now be able to license the technology through DoubleTwist Ventures and make their content 'pod compatible, and player manufacturers

will be able to include it on their devices to make them iTunes compatible.

Apple hasn't made any official comment vet, but the move ensures one thing for music fans everywhere freedom. Competition is now going to get fiercer. and if this is a sign of things to come, the "buy my player, use my music store" lock-in attitude is going to be a thing of the past. Competing players, including Microsoft's new Zune, will now have a better chance at grabbing a slice out of Apple's 75 percent market share.

When RealNetworks offered song downloads that would work with iPods, Apple was quick to modify its technology to block those songs out. Could that happen here as well? Says Monique Farantzos of DoubleTwist, "We followed a different strategy than RealNetworks. We don't believe it is practical for Apple to block this." Then again, how many times have we accused Apple of being practical—especially in matters as sensitive as this?

SEEING RED

IE 7 Goes Green, But **Only For** Some

ow in its final release, IE 7 has been all about two things-more userH(0)

The iPod Despite stiff competition from all sides, Apple's iPod still remains the most popular

portable media player and dominates the digital-sound world. Though it suffers from few feature glitches, it's still the champion of portable music!

Zune

Microsoft's Zune media player is suffering the illeffects of being over-hyped. Touted



as the "iPod killer," it has failed to live up to expectations. Compatibility issues abound, and we're left still awaiting the device that will free us from i-Tyranny!

friendliness, and more security. The twain meet with its phishing filter-the browser verifies sites using a database of malicious sites, plus a few basic heuristics, and pronounces it safe or potentially harmful, as the case may be. All hunky-dory, and in the interest of the public, so chances are you might just escape the old phish.

Phishing sites usually impersonate big companiesyour Citibanks and Yahoo!s and what-have-you-to gain access to your information, so it seems logical that Microsoft would want to protect the customers of such companies. In an update planned for January, the IE 7 address bar will glow green when you're on the real company Web site,



"What tech name would you give your pet?"













I'll call him 'chip' Prerna Dawda

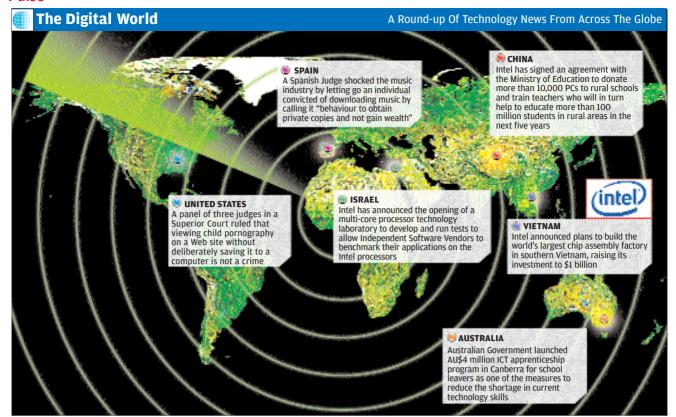








It's got to be 'Google'! Roshan Patel



so you know you can go ahead and participate in whatever transaction you want. This Online Trust Indicator, as it's called, will initially be given only to big corporations—causing much dissent with smaller businesses. The effect is that even if your site is as harmless as a daffodil, you might not get the green glow. "It un-does what I think is really one of the greatest things about the Internet: the ability for anyone with a good idea and a little capital to compete with Amazon or Overstock.", says Gregory Waldron, chief executive officer at Visual Water, a seller of water features and fountains.

In the wake of the poor supervision of SSL security certificates, the Certification Authority (CA) / Browser Forum is still formulating a set of guidelines as to what will really constitute a trustworthy site, so Microsoft might just be jumping the gun here. They're well aware of this, but stress that since big corporations are phishing targets, the move is necessary.

Not everyone has been critical—officials at Opera agree with the strategy, stating that users need to be protected, and this approach will ensure that fewer people part with their private data. And ultimately, it's the user that matters. Our recommendation: the best way not to get phished is to never stop using your common sense.

IT'S BACK

MP3.com Resurfaces In New Avatar

Back when MP3 was a phenomenon and broadband happened only to foreigners, there was a site called MP3.com, which let people download music—sometimes quite good—by little known bands, unlimited and free of



Three Incredibly Useful Sites

Fonts, digital cameras and Photoshop help

Digicamhelp



www.digicamhelp.com

The site has a collection of easy-tounderstand articles, tips, and tutorials on making optimal use of your digital camera. With the resources available, you can learn to take pictures, use various features, take proper care of your new gadget, learn about accessories, and also grasp basic to advanced image editing. There's also a forum—and you can't miss the featured photo on the main page!

DaFONT.COM



www.dafont.com

This is a font site from where you can browse and download fonts for free. You can preview fonts at the site by typing in text. There's a "top 100" link, and there's a list of categories—Fancy, Foreign Look, Script, and so on. You can obtain tools for font management, creation, and conversion (between PC and Mac), as well as tools for font repair—and more!

Photoshopsupport.com



www.photoshopsupport.com

Available here are tutorials, tips and tricks, training videos, and resources such as links, books, articles, and more to find out more about everything Photoshop. There are links to free fonts, free stock photos, and much more that can be used in conjunction with Photoshop.



charge. Following the Dark Ages of copyright lawsuits and debates on the legality of distributing MP3s over the Internet, the site underwent a transformation, providing garnering popularity, providing struggling bands with a platform to promote their music and interact with their potential audiences. MP3.com has decided that this just



editorial content on new bands, with the ability to stream a few tracks here and there. If you liked a song, you'd be linked to an online music store from where you could pay for and download the song to listen to offline.

In the mean time, MySpace has been won't do, and the shiny new site will let artists upload their music for free download once again. It will also give artists features that will allow them to see how they rate against others on the site, in addition to letting them know where their fans hail from (generalised areas of course—no privacy breached here). The artists' music will feature alongside streams from the already established lot, giving them the ability to actually compete with the best in the business.

MP3.com has been a favourite for long—it taught us that there's good indie music out there, and that it's easy to access. One can only hope that it isn't too late for it to draw new bands away from MySpace.

BACK TO THE WIKI

China Lifts Wikipedia Censor, Then Bans It Again

fter a year of being blocked, Wikipedia was once again accessible to the Chinese public, though not fully. China's Ministry of Information didn't

comment on whether the still-inaccessible pages are the result deliberate action. The unblocking wasn't even universal—there were reports that some parts of China still didn't have access to the site.

Wikipedia was blocked in October 2005 over concerns about pages that openly discuss the political situation of the countrynotably the disputes over Tibet and Taiwan. Nothing new-China has been using very sophisticated Internet filters that prevent access to any site or Web page that might instigate discussions or dissidence among its teeming millions. In fact, even games that recognise Tibet and Taiwan as independent nations are banned in China.

The easing of the ban was short-lived, though: just a week after people were able to access Wikipedia, it was reported that the site had been blocked again in several parts of the mainland. Sceptics had already voiced

DIGIT DECEMBER 2006 21

GENDER

Bala Rao Vs. Munish Tahiliani



Spot The Naught

This time round, it was a quiz of sorts: spot two incorrect statements from amongst five.

(1) DOS was the first GUI from Microsoft; (2) "URL" is related to the Internet; (3) Linux is an OS; (4) "IBM" stands for Informational Business Machines; (5) "Browsing" is the same as surfing. OK, we know you know (1) and (4) are wrong, and we also know you know we should have called it "GNU/Linux." But what about Bala and Munish?



"But I know very little about computers," Bala whined. We told her she didn't need to know too much, and that sort of reassured her. So was DOS a GUI? Some thought later, she nodded. Ouch! About "URL," she was a lot quicker. Linux was certainly an OS, and the "I" in IBM was not "Informational." Cool. Surprisingly, the fifth got Bala thinking, and worse, she decided there was some kind of subtle difference between browsing and surfing! So that's a 3 out of 5... as good as guesswork, and we were left hoping Munish would do better.

Munish Tahiliani was actually eager to take the test, but we soon figured he wasn't a Digit reader: the first question had him stumped. But he rightly pronounced DOS a non-GUI, and was quicker at the second. "Is Linux an OS" elicited a skyward look from him, and we had to gnash our teeth when he said it wasn't. "IBM" for him was guesswork. Wrong guesswork. And finally, he did figure browsing and surfing were the same, so that was again 3 out of 5. When will people learn to start reading Digit and stop having to guess?



fears that the lifting of the ban would be temporary. However, it wasn't clear if the site was inaccessible due to technical problems or because government censors had re-blocked it.

Still, is Big Brother on the way to becoming friendlier? Does the move mean that Chinese Internet users will eventually be able to surf the free Net the way the rest of us do? Did all that China-bashing really work? Hardly. China's never been a nation that cared about the international community's opinion of it, and this time it's no different. Says Julien Pain, who runs the Internet Freedom Desk at Reporters Without Borders, the move

has more to do with giving Chinese users access to information that could help give them a competitive edge in business, and has nothing to do with looking better in the eves of the world. So it's world domination they're after; now that sounds more like China.

LEGAL EAGLE DEPT.

Adobe To Go After Microsoft

veryone's suing everyone else. We're be seeing at least one such

story in every issue; in the ring this time are two of the world's biggest software companies. Adobe will be watching Vista's end-January release more closely than anyone else, more than hinting at the possibility of an upcoming suit against M-Dollar for shutting out rivals.

The uproar is over the XML Paper Specification (XPS), which Windows Vista and Office 2007 support by default. XPS is another document format built for easy transportation—the same idea that powers Adobe's largely ubiquitous Portable Document Format (PDF). When Adobe first went crying to approached the European Commission (EC) over antitrust concerns, Microsoft responded by having XPS converted to a standard compliant with open source licenses, freeing anyone to bundle the format. MS-1. Adobe-0.

Adobe will continue to work with the EC to determine whether Microsoft's decision to bundle the format is an abuse of its top dog position in the office productivity market.

The EC has been after Microsoft for ages over the embarrassment of features bundled in Vista, insisting that they shut out competing products and hence violate antitrust laws. Less then two months before the launch. Vista still hasn't got the green signal from the EC, but will be launching on time nevertheless, thanks to some "constructive dialogue" over the issues that so concern us all.

You'd think that Adobe wouldn't have anything to worry about, what with the PDF format's humungous popularity, but we see their concerns-while Microsoft can't be accused of being the first to bring out a concept, their nearinexhaustible resources and dogged persistence have often brought the best to their knees.

A bit of trivia: Microsoft was going to bundle PDF support with Office 2007 as well, but extensive bickering with Adobe over licensing the technology made them drop those plans mighty quick.

BLINK AND IT'S GONE

PS3 Sells Out In **Minutes**

▼ ven if vou live under a rock, chances are that ■ someone's lifted it long enough to tell you about the Sony PlayStation 3. The insanely hyped and long delayed console finally hit Japan and US markets mid-November, with shoppers queuing up outside stores at least two days in advance braving rain and aching feet. And then there is the unfortunate soul who was shot at 3 a.m. while in the line for the consolebecause he refused to part with his well-earmarked

The last console vanished from the last shelf just minutes after shutters opened, leaving many empty hands and souls. The frenzy

Crysis



Crysis, a First Person Shooter game has been long awaited by the lovers of Far Cry, and the Web is agog with screenshots, discussion, and general speculation! The game, like many others, is based on science fiction (aliens and stuff). Crysis uses the CryEngine 2 graphics engine (Far Cry uses the CryEngine). CryEngine 2 is the first engine that uses DirectX 10, though Crysis can run both on DX9 and DX10. For all you gamers who know what it all

means, Crysis uses dynamic day/night cycles, sunrays and diffuse transmission, real-time soft shadows, soft particles, interactive/destructible environments, volumetric clouds, and more! (www.crysis-online.com)

Crysis adds to the thrill by making use of some fascinating weapons. The facial expressions of the characters sync well with their voices. The AI has been claimed to take the game to a different level.



ALIPR

What is it?

ALIPR stands for Automatic Linguistic Indexing of Pictures—Real time. It is a software that names pictures. Given an image, ALIPR can automatically give an appropriate name to it. The vocabulary is currently limited to 330 words.

Who is behind the software?

It has been developed at Penn State University by Professors Jia Li and James Z Wang.

Why is this important?

Because it is a major advancement in the automation of tagging pictures. ALIPR's success is due in part to its vast database of colour, texture, and images.

Where will it be used?

Wherever loads of pictures are handled on a regular basis, and people don't have the time to tag them all—such as, for example, in scientists' and researchers' work.

When can one start using

ALIPR is currently waiting to be patented. For now it's free, and can be used by anybody. Just head to www.alipr.com. Give it a picture, and ALIPR will make 15 suggestions. You can upload an image and "alipr it." To help ALIPR learn, you can tick-mark correct suggestions, add your own tags, and make your image searchable!

How successful is it?

For a picture of two men playing polo, five of the names suggested were "animal," "sport," "people," "horse," and "polo." This picture can be found at www.alipr.com/about.html. Recently, ALIPR was tested on 5,411 images on Flickr. For half the images, the first word ALIPR generated figured in the users' tags!

is mostly due to the hype about its cutting-edge technology, including the Cell processor—the "supercomputer on a chip" (you can read about it in Digit November 2006)--and the Blu-Ray DVD drive. However, there's another important factor that contributed to the disappearance—only 400,000 units were shipped to the US, leaving a huge vacuum in gamers' hearts for Christmas. Sony needs the PS3 to sell spectacularly to counter the effect of the year's battery recalls, and speculation abounds that if they aren't able to fill this distribution gap soon, customers might just wander into the open arms of the Xbox 360 or the also newly-launched Nintendo Wii.

Prices for the PS3 start at \$500 (Rs 23,500) and go up to \$600 (Rs 28,200), making it considerably more expensive than the Xbox 360, and nearly double the price of the Wii. Still, Sony doesn't seem to be worried about the price, what with all the "future-proof" technology it's giving gamers in its console.

RED HAT BEWARE

Oracle And Unbreakable Linux

umours of this have been floating around for a few months now— Oracle has finally hit at rival Red Hat with their own Linux support programme called Oracle Unbreakable Linux. At the annual Oracle User Conference, CEO Larry Ellison announced their intentions of providing enterprise-level support for Linux along the same lines that they do for their database and application server suites.

Red Hat, Ellison pointed out, only gives support for the latest version of its distributions, so if you have a problem with an older version, you need to invest in a product upgrade.
Unbreakable, on the other hand, is a programme that will provide bug fixes and support for all releases of Linux—past, present and future.

Is the already fragmented Linux market headed for another fork in the road? Oracle's Chief Corporate Architect, Edward Screven, insists not. Unbreakable will be compatible with Red Hat Linux, thus making it easier for Oracle to woo Red Hat's existing customers. The service will even come at a lower price—\$99 per year per PC, with a special 50 percent discount if you sign up before January 31, 2007.

With no better way to make money off Linux than support, this is sure to spark of a very entertaining rivalry—something we've come to count on Larry Ellison for.

FINALLY

The PIC Is Dead

on't know what AMD's PIC is? Neither do many people the world over, which is why this 2004 project has finally been canned by the chip manufacturer. The Personal Internet Communicator was supposed to be the ultimate low-cost PC for developing nations like India, but has gone the way of other such flops as the Simputer.

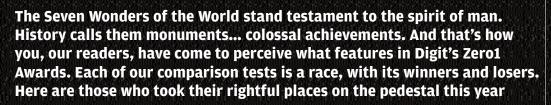
So little was the interest in the device that when AMD gave away one to every attendee at the World Congress on Information Technology in May, many PICs lay unclaimed days after the show. To get an eyeful of all the problems with the PIC, pick up your copy of Digit, June 2006, but the gist of the matter is that it offered too little to justify its \$185 price tag.

Even as India snubs Nicholas Negroponte and the One Laptop per Child (OLPC) project, the mission to provide emerging markets with affordable computing doesn't seem to slow down. We don't delude ourselves into believing that this is all philanthropy-clearly they're trying to grab a bite out of a much larger audience than the one that can afford more expensive PCs-but really, do the poor and hungry need computers? ■



STANDING TALL





endors, readers, and even we writers think of "being featured in the Zero1 Awards" as an achievement. The products that win these awards are monoliths in their category, looking down condescendingly upon those that didn't make it. Another way of looking at it is that the Zero1 Awards are beacons, attracting all yet rewarding only the most deserving.

Each product category is fiercely competitive, each product a potential winner, every entrant just as important as the next. We encourage battle: we revel in it, for this isn't about bloodshed, but providing choices for our beloved readers—the IT shoppers of the nation. Performance, reliability, value for money—the battle-lines are clearly drawn, and it's up to the contestants to put up their best. We stand watching.

Then, at the end of the year, it is our practice to revisit all the categories. We test the products that didn't make it to the comparison tests at the time they were held—maintaining our parameters and standards, of course. If any new Gold winners emerge... just so much the worse for the former winner! And if our Gold winner manages to hold firm in the face of new challenges, it's bestowed with a Zero1 award.

This year saw a number of revolutionary products stealing the show—upsetting rivals and establishing dominance. We've seen dual-core processors become mainstream. Falling prices make them affordable to almost every-one. Intel's Core 2 Duo range of processors completely dominated the proceedings, topping our processor charts and upsetting the long-standing winners, the AMD 64-bit Athlons and X2s. We've also seen AMD changing platforms and moving to DDR2 memory with their AM2 socket processors. As we'd expected, the mainstream memory market bids a hasty farewell to DDR as DDR2 takes over.

The GPU market has been at its evolutionary best. We've seen new performance kings emerge throughout the year in this, the most volatile of product segments. We've seen NVIDIA's attempt at two GPUs on a single graphics card, or rather two PCBs-their 7950GX2. We've also seen GDDR4 enter the graphics arena, onboard ATI's X1950XTX. The biggest splash was perhaps the last to be made: NVIDIA's DirectX 10 card, the 8800GTX, emerged, featuring enough innovation to be called revolutionary. Needless to say, ATI will soon respond. The lower tier of graphics cards now reflect true value for money, with such heavyweights pushing the prices of those below them still lower.

Far from the silicon battlegrounds, we've seen fatter platters: hard drives well and truly crossed 500 gigabyte territory. Perpendicular recording became mainstream this year, bringing about size and performance explosions—with some of the biggest increments in performance since SATA 1.

A whole new breed of motherboards aimed at the enthusiast but priced for midrange buyers surfaced this year, vying for your attention. These feature-rich hunks of silicon now sport a serious amount of visual appeal, with manufacturers adding good looks—chunky, fan-less heatsinks, LEDs, and more—to what used to be a relatively drab product category. Keeping in mind the user who wants to flaunt is something that seems to be paying off.

2006 also saw widescreen LCD monitors make their mark, and gain acceptance over regular LCDs, especially in the home entertainment segment. Prices have also dropped drastically: a 19-inch widescreen LCD monitor today costs what a 17-incher demanded a year ago.

All devices keep getting smaller, as you know well: witness the entry of the LCD monitor itself, and the diminutive inkjet printers of today. In fact, a whole new breed of compact photo printers means you can now carry your printer with you without sacrificing on printout quality.

The cell phone market is booming the most: it has seen tremendous spurts of growth. Think newer technologies and cooler-looking handsets. The Nokias and Sony Ericssons of the world have locked horns firmly over the turf called India. This can be nothing but a good thing for us, the consumers: we've seen truly smart phones trickle into mid-range budgets. We're also seeing digital-camera-like quality on cell phone cameras—speaking of which, cameras have scaled the upper megapixel range. We're seeing bigger, better features on smaller cameras that don't cost as much.

What were once just MP3 players have become the media players. "All-in-one" is the trend: these devices serve as your jukebox, photo album, cinema, and more! Then, Flash drives have scaled up to eight gigabytes, something that has favourably affected prices.

A wonder of a year, then, with increasing amounts being set aside by households and corporates alike for IT purchases. On to the *Digit Zero1 Awards* for 2006, and those masterpieces deserving enough to have reached the pinnacle of pinnacles in the fascinating world of tech products. There is no place for seconds here—neither for also-rans.

CELL PHONES

Feature-Rich Phones

Nokia N80

Specifications

OS: Symbian S60 3rd Edition; weight: 134 grams; 262K (18-bit) colour; resolution: 352 x 416; 3.0 MP camera; 40 MB internal memory; MiniSD

Our Verdict

The changing cell phone market has seen a slew of models since our test way back in June this year. With a good 3.0 MP camera, excellent MP3 playback, and a large, clear screen the N80 is our Feature-Rich cell phone

of choice. With one of the best screens we've come across (352 x 416 pixels), you'll make small excuses to stare at that screen...we did!

This quad-band phone is based on Symbian's latest, 3rd edition of their S60 9.1 OS, and has all the important features like Wi-Fi, EDGE, and 3G. Nokia strikes gold with a

good balance between flaunt value and functionality.

Runner-Up: Sony Ericsson K790i

Mid-Range Phones

Sony Ericsson K750i

Specifications

Weight: 99 grams; 262K (18-bit) colour, resolution: 176 x 220; 2.0 MP camera; 38 MB internal memory; MS Duo/Pro expandable

Our Verdict

The winner of our "feature-rich" category in June this year receives a healthy price drop, finally bringing it under the Rs 10,000 mark. The K750i now trounces the other mid-range cell phones. With a great-sound-

ing music player, a good 2.0 MP camera with autofocus, and a wide range of
features found on costlier
phones, it's hard not to
recommend this one to
anyone looking for a
cheaper phone big on features. All these features
are crammed into a small
form factor, making the
K750i irresistible.



Runner-Up: Motorola L7

Budget Phones

Nokia 6070

Specifications


Weight: 88 grams; 65K colours (16-bit), resolution: 128 x 160; VGA camera (.3 MP); EDGE support

Our Verdict

Successor to the Nokia 6030, the 6070 sports a very similar look to the model it replaces, while adding a tiny amount of onboard memory. The slightly larger, higher-resolu-

tion screen will be welcome, while the inbuilt FM is a nice touch for those on a budget. We like the 6070 because it's simple and sturdy—very suitable for those who need a cell phone but don't want to pay extra for features they might not use.





DIGITAL CAMERAS

High-End Cameras

Sony Cyber-shot DSC-W50

Specifications

6-megapixel CCD sensor; maximum image resolution: 2816 x 2112; 3x optical zoom, 2.5-inch LCD viewfinder; battery form factor: Liion (NP-BG1) rechargeable

Our Verdict

The best of the "Shooting Stars" this year was the W50 from Sony. Sleek as hell and built like a brick (we mean that in a good way!), this is one camera that oozes attitude and style. Once you get past the incredible feel of this shooter in your hand, you'll see it also sports brilliant camera optics.

The W50 produces excellent images—clear and crisp, with great detail. Excellent



ergonomics, too. We loved the ultra-large LCD viewfinder—it's as clear and crisp as the images this beauty captures!

Runner-Up: Samsung Digimax S800

Mid-Range Cameras

Sony Cyber-shot DSC-L1

Specifications

4-megapixel CCD sensor; maximum image resolution: 2304 x 1728; 3x optical zoom; 1.5-inch LCD viewfinder; battery form factor: Liion (NP-FT1) rechargeable

Our Verdict

A cool-looking camera, very sleek, very trendy, beautifully finished. We received the chocolate-coloured version (check our

September 2006 issue), and were in love with the gadget immediately. A 4-megapixel spec may seem rather light on paper, but the



image quality is superb! The DSC L1 is small and wonderfully ergonomic, and thanks to the full-metal body, build quality isn't compromised one whit!

Runner-Up: Nikon Coolpix 55

Entry-Level Cameras

Nikon Coolpix L4

Specifications

3.9-megapixel CCD sensor; maximum resolution 2272 x 1704; 3x optical zoom; 2.0-inch LCD viewfinder; battery form factor: AA

Our Verdict

If it's a budget camera you want, you can't go wrong with the Nikon Coolpix L4. Sporting a 3.9-megapixel CCD sensor, the L4 gave us some good shots, both outdoors and

indoors. Build quality is decent. You get an ultra-crisp 2-inch viewfinder in the bargain, which most entry-level cameras lack, and that only makes the L4 a stronger package. We guarantee satisfaction with this one!





GRAPHICS CARDS

High-End GPUs

NVIDIA GeForce 8800GTX

Specifications

G80 core; 681 million transistors; 90nm fabrication process; 128 shader units (Unified Shader Architecture); 575 MHz core speed; 1350 MHz Shader speed; 1800 MHz memory speed GDDR3; 384-bit memory architecture

Our Verdict

Although it's hardly been two months since our last graphics card test, we've seen a new performance winner emerge. NVIDIA's new DirectX 10 monster—the 8800GTX—took our labs by storm, trailblazing its way to top spot

with a performance lead over previousgeneration cards that we haven't seen since the debut of the GeForce 6800 series of cards

the GeForce 6800 series of cards.

No matter the game, no matter the application, we just couldn't get any dropped frames using the 8800GTX. Visuals were crisper than on previous-generation hardware. The 8800GTX is the ultimate weapon for the hardcore gamer and

enthusiast this side of Christmas!
Runner-Up: XFX PV-T71U-ZDD9 (GeForce 7950GX2)

Mid-Range GPUs

XFX PV-T73G-UDL7

Specifications

G73 core; 12 Pixel and 5 Vertex pipelines; 90nm fabrication process; 560 MHz core; 1400 MHz memory (GDDR3); 128-bit memory architecture

Our Verdict

Virtually half a 7900GTX, the 7600GT chipset is still a lot of card for that. The XFX PV-T73G-UDL7 dominated the mid-range category like no other. Among others, this card also has a very small footprint, and runs cool. We like

the trim XFX uses on the heatsink—serious visual appeal! Although NVIDIA's 8 series of graphics cards have been launched, we're still



to see mid-range parts. With the competition out of the way for the moment, the G73 cores make a sweet deal for gaming on a modest pocket. XFX's version manages to leave the other 7600GTs a little way behind, while being similarly priced.

Runner-Up: Powercolor X850XT PE

Entry-Level GPUs

Gainward 6600GT 256

Specifications

8 Pixel and 4 Vertex Shader units; 110nm fabrication process; 500 MHz core; 1000 MHz memory clock speeds

Our Verdict

When it comes to an absolute shoestring budget for a graphics card, you shouldn't go for anything less than a Shader Model 3.0 card. What better card to do justice to a budget gaming rig than the fiery-red-coloured Gainward 6600GT 256 MB with Shader Model 3.0 support and enough horsepower to run most games at

modest resolutions? Once a mid-range product, the 6600GT core took a price drop after the introduction on NVIDIA's 7 series. The 6600GT competes quite successfully with the newer 7300GT/GS cards,



and dispatches competing products with ease! That was the case a couple of months back, and we'd still be hard pressed to suggest something better for the price. Gainward's avatar of the 6600GT is hard to beat, be it performance, pricing, or the hot looks!

Runner-Up: Zebronics PX6600GT 256MB PCI-E



EXTERNAL HARD DRIVES

Microdrive-Based External Hard Drives

Western Digital 6GB Passport Pocket Hard Drive

Specifications

6 GB; 5400 rpm; USB 2.0; dimensions: 60 x 45 x 10 mm; weight: 278 gm

Our Verdict

The Western Digital 6GB Passport Pocket Hard Drive is 2.5-inch micro-drive-based. Aptly named Passport, this 6 GB drive isn't much larger than a Zippo lighter. Encased in a plastic casing, it is sturdy enough to withstand a fair amount of shock. The drive has a retractable USB connector that can swivel

180 degrees for easy attachment.

Based on a 5400 rpm drive, this model delivers the expected fastest performance compared to



the others in its class: just 150 seconds to transfer a GB of assorted files and only 110 for a sequential transfer.

The drive comes without a CD, but WD has included the WD Sync software on the drive, which lets you easily synchronise and back up your data. You can even synchronise with Outlook.

Runner-Up: Seagate 5.0 GB Pocket Hard Drive

Portable External Hard Drives

LaCie Design by F.A. Porsche 40 GB Specifications

40 GB; 5400 rpm; 2 MB buffer; dimensions: 129 x 76 x 17 mm; weight: 180 gm; USB 2.0

Our Verdict

The LaCie Design by F. A. Porsche was designed by the well-known design agency Porsche Design GmbH. The drive has the USB 2.0 interface, but it also has a separate power connector. This is useful when the USB port of your computer is incapable of providing adequate power to the drive. The LaCie comes

with 1-Click, a backup software, and MacDrive, a software that allows you to connect and use Macintosh-formatted media directly on a PC.

This model posted the highest overall scores in SiSoft Sandra, and performed respectably well in HDTach as well. Real-world file transfer tests saw it deliver the fastest times.

With a cost per MB of just 13 paise, good build quality, cool looks, and sound performance, what more could you ask for?

Runner-Up: Transcend StoreJet 2.5 80 GB

Desktop Replacement External Hard Drives

Seagate Pushbutton Backup 160 GB Specifications

160 GB, 7200 rpm; 8 MB buffer; dimensions: 180 x 165 x 57 mm; weight: 1.176 kg; interfaces: USB 2.0, dual FireWire

Our Verdict

Apart from the good specs, it is rugged, and has a stand so you can keep it in the upright position and save desktop space. When kept horizontally, more drives of its kind can be stacked one above the other.

The drive has a USB 2.0 port, and two FireWire ports to facilitate the connection of multiple drives in a chain to augment storage capacity.

Data backup software called Bounceback Express comes bundled, as does DiscWizard, which performs hard drive maintenance functions.

The low price of Rs 6,500, giving this drive a low cost per MB of just 4 paise, was the deciding factor in fetching it the Zero1 Award in this category.

Runner-Up: Seagate Pushbutton Backup 200 GB





INTERNAL HARD DRIVES

Serial ATA (up to 250 GB)

Samsung SP2504C

Specifications

250 GB SATA 2 (300 MBps); 8 MB I/O buffer

Our Verdict

Our benchmarks showed Samsung's SP2504C to be consistently ahead in a majority of (if not all) the benchmarks we threw its way. This is a two-platter drive with an areal density of 125 GB per platter. We've seen other drives with similar capacities sporting three platters. This is one of the reasons for the improved performance-fewer mechanical parts is always a good thing.

The SP2504C is silent, significant if you plan on stacking up more than one drive. Performance enthusiasts will benefit from two of these drives in a striped RAID array.

We haven't received too many drives based on perpendicular recording technology, so comparisons and estimates are off until market availability isn't an issue. For now, the SP2504C reigns supreme over the rest of the sub-300 GB drives available.

Runner-Up: Seagate ST3250824AS

Serial ATA (above 250 GB)

Western Digital WD4000KS

Specifications

400 GB; SATA 2 (300 MBps); 16 MB I/O buffer

Our Verdict

This drive has the show as well as the go! Purring under that matte-finished black body is a set of three platters spinning at 7200 rpm. The drive is a speedy performer, displacing even its elder brother, the WD5000KS.

The transfer rates and size of this drive make it an ideal buy for gamers, image and video editing professionals, and enthusiastswho want speed and are not willing to sacrifice on storage capacity to get it! We've tested quite a few hard drives since August, but haven't come across anything that manages to dethrone the WD4000KS.

Runner-Up: WD5000KS

KEYBOARD / MOUSE COMBOS

Logitech MX-3200 laser

Specifications

Windows Vista ready; Internet calling buttons; 6 AA batteries; laser sensor based; softtouch palm rest


Our Verdict

One of the first desktop combos to support Vista, the keyboard has dedicated buttons for Flip3D, a Vista feature. There is a special search button, and a touch-sensitive slider that comes in handy when using Windows

Yahoo! and AIM messengers. The usual set of programmable keys is present-programmable via the SetPoint software. The accompanying MX-600 mouse is laser sensor based, and offers great functionality in conjunction with the SetPoint software. Ergonomics is spot on.

Both the keyboard and mouse are made from a special material called AgION, which provides resistance to bacterial and fungal

Runner-Up: Logitech MX-3000





MICE

Desktop Mice

Logitech MX Revolution

Specifications

Laser sensor; document flip-wheel; fly-wheel scroll; dedicated search button; Li-ion battery; battery indicator; USB receiver; desktop cradle

Our Verdict

Two years ago, Logitech redefined the mouse by launching the first laser-sight mouse, the MX-1000. With the MX Revolution, Logitech ups the ante by integrating some unique features.

First, this mouse has two scroll wheelsone placed as usual, and the other at the thumb. The regular scroll wheel offers two modes of operation: freewheel like, and the normal lineby-line. In freewheel mode, you



can zoom through long pages. The Set-Point software is smart enough to understand when to activate free-wheel mode by judging the flick force. The second wheel acts like an [Alt] + [Tab] button. The Logitech MX Revolution is quite simply the best desktop mouse we've come across!

Runner-Up: Razer Pro V1.6

Gaming Mice

Microsoft Habu

Specifications

400 to 2000 dpi on-the-fly resolution change; 1000 MHz polling; can track true till 20G acceleration; 7080 frames per second tracking

Our Verdict

The Habu is Microsoft's vision of a gaming mouse. It blends two distinct features from two different companies: the ergonomic design is taken from the older IntelliMouse, and is mated with razor-sharp precision from Razer Inc. Going by Razer's tradition of naming its

mice after species of snakes, the Habu is named after a species in Japan.

The other contenders for the title of "Best Gaming Mouse" were the Logitech G5

and the Razer Copperhead.

Microsoft ensured that the best of both worlds made it to their new gaming mouse. We found the Habu the most comfortable of all three, and the tracking was spot-on thanks to the Razer laser engine.

Runner-Up: Logitech G5

PROJECTORS

Sharp XR-10S

Specifications

0.6-inch DLP; 800 x 600 native resolution; 2000 lumens; 2000:1 contrast ratio; 40–300 image size; weight: 3.9 kg; lamp life: 2000 hours; Component video and PC inputs

Our Verdict

The Sharp XR-10S impressed us with its unsurpassed picture quality, great edge-to-edge focus, and lively colour reproduction. With a contrast ratio of 2000:1, the dynamic range is superb—black is pitch dark. Further, the higher brightness ensures the image is visible even under bright lighting conditions.

In the myriad tests we put it through, the Sharp XR-10S outperformed the competition whether it was the colour rendition test, screen uniformity test, or luminance. Frequency distortions such as moiré were next to absent.



In the movie and animation test, the video was rendered near-perfect-dark regions were rendered properly, unlike in others, where the details were lost.

Setting up the Sharp XR-10S is simple; the factory defaults themselves give good quality; however a little tuning made a huge difference.

Runner-Up: BenQ MP-610



PROCESSORS

Intel QX6700 Core 2 Extreme (Quad) Processor


Specifications

2.66 GHz; 65nm fabrication process; 8 MB cache; 1333 MHz FSB

Our Verdict

Intel's latest, the QX6700 Core 2 Extreme processor, is the world's first quad-core processor to see the light of day. This is the fastest processor we've come across till date. Running at 2.66 GHz, it happily fed on all our number-crunching benchmarks, and it has the potential to be utilised better when multi-threaded applications become de rigueur.

This processor did well in almost all the tests we put it through. In a test that supported multi-threading, the QX6700 mutilated the competition. Gaming performance wasn't the best,



but that's because games will have to recoded to take advantage of multi-core.

The Intel QX6700 Core 2 Extreme is the best processor money can buy right now.

Runner-Up: Intel EX6800 Core 2 Extreme

PVR SOFTWARE

InterVideo WinDVR 3

Specifications

TV-Standards: PAL, NTSC, SECAM; video formats: MPEG-1/2, VCD, SVCD, DVD, DV, AVI; timeshift and skip; auxiliary source recording

Our Verdict

The first thing you'll note about InterVideo WinDVR 3 is its incredibly simple and easy-to-use interface. All the controls you need are on the dashboard complete with balloon help. Installing and configuring the software is a breeze, and it works with any TV-Tuner with WDM drivers. In our test scan, it detected all the available channels on our cable network.

Channel Surfing is a feature that shows a thumbnail preview of up to 16 channels at a time, and you can select the channel you wish to watch. Video Desktop is a cool feature that lets you view the video in place of your Desktop wallpaper.

The timeshift feature is simply mind-blowing, and the cool thing is that it runs well even on a moderately powerful system. Capture quality can be set in



the options, and you can set it to MPEG-1, MPEG-2, or AVI, depending on how powerful your computer is. It can also automatically detect a DV-Cam connected to the PC and record content from the device. The software supports burning the captured content to CD or DVD. EPG, too, is supported, and you can use this to schedule recording of a programme. The parental control feature lets you password-protect certain channels.

It is priced a bit high, but superior features and performance tilt the balance in its favour and fetch it a Zero1 Award.

Runner-Up: NA



LAPTOPS

Just Your Regular Laptops

Compaq Presario V6102AU

Specifications

AMD Turion X2 TL-50 1.6 GHz; 1 GB RAM; 15.4-inch widescreen LCD; 100 GB HDD; DVD-RW; 802.11 a/b/g

Our Verdict

The dual-core CPU and whopping 1 GB of RAM on this laptop make for blazing-fast performance. The keypad and mouse pad are good enough to make it comfortable for extended use.

The 15.4-inch screen is bright and eminently readable; the viewing angle is 160 degrees—the highest in its category. The

NVIDIA 6150 chipset churned out good graphics scores in gaming and other benchmarks. Media control buttons and a Wi-Fi switch make for easy control. The integrated memory card reader



supports the most popular formats—SD, MMC, XD and MS Pro. The Compaq Presario V6102AU comes preloaded with much of the software you'd need. Considering the reasonable price tag, this laptop is very well-suited for most first-time laptop buyers.

Runner-Up: ACi Ethos Duo 1430

The Usual Suspects

Dell Inspiron 6400

Specifications

Intel Core Duo T2600 2.16 GHz; 1 GB DDR2 RAM; 15.4-inch widescreen LCD; ATI Mobility Radeon X1400 (256 MB); 80 GB HDD; DVDRW; 802.11 a/b/g

Our Verdict

Here's one true-blue performer. Despite being in the "thin and light" category, its scores equalled those of the Desktop replacements. The 15.4-inch display with a maximum resolution of 1680 x 1050 and good readability under sunlight is just wonderful; combine this with a

high viewing angle to ensure less eye fatigue!

The keypad is firm, with responsive keys. The click buttons are fairly large and convenient to use. The laptop features Dell's MediaDirect buttons, which let you more easily



control media playback. For casual gamers, ATI's Mobility Radeon X1400 with 256 MB of RAM won't lag while playing most new games. Battery life is decent—in excess of two and a half hours. A stable performer par excellence!

Runner-Up: HP Pavilion dv2025TU

Zen And The Art Of Bonsai

ASUS U5F

Specifications

Intel Core Duo T2500 2 GHz; 1.5 GB RAM; 12.1-inch widescreen LCD; 120 GB HDD; DVD-RW; 802.11 a/b/g

Our Verdict

Roaring under the delicate exterior, this beauty boasts of hardware that can put other laptops to shame. 1.5 GB of RAM and a 120 GB hard drive make you wonder if it's a lap-

top's specs you're looking at! Along with memory card reader, there's also an Express card slot, keeping your options open for any compatible upgrades. All this comes in a compact package at 1.6 kg. A good investment for those who



want mobility without compromising on performance.

Runner-Up: Acer TravelMate 3012



LAPTOPS

King Of The Ring

Sony VAIO AR18GP

Specifications

Intel Core Duo T2600 2.16 GHz; 1 GB RAM, 17inch widescreen LCD; GeForce Go 7600GT (256 MB); 160 GB HDD (RAID 0); Blu-ray writer; 802.11 a/b/g

Our Verdict

The AR18GP's 17-inch screen uses Sony's XBRITE technology to reproduce colours accurately. The display is ready to screen HD movies at 1080p HD resolution. Powering this display is the powerful NVIDIA Go 7600GT, which allows some serious gaming. Relying on two 80 GB hard drives in RAID 0 configuration, the AR18GP has twice the transfer speed compared to the other lap-



tops in this category. This happens to be the first laptop in the world to ship with a Blu-ray writer. Battery life is two hours-good for Desktop replacements.

Runner-Up: ASUS F3JM

LASER PRINTERS

Monochrome Laser Printers

Brother HL-5170DN

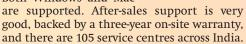
Specifications

2400 x 600 dpi; 32 MB memory; 250-sheet input tray capacity; 300-sheet additional paper tray; toner duty cycle 3500 pages; network port; USB 2.0 and parallel interfaces

Our Verdict

Here's a feature-rich printer that offers a range of options. First there's the extra input tray. Then, the HL-5170DN has the necessary Ethernet port to support network printing. The 32 MB of memory can be upgraded to 160

MB. Build quality is good. It has the best printing quality in its category, and offers dual-side printing to minimise human intervention. Both Windows and Mac



The HL-5170DN is a bit expensive compared to the other printers in its category, but features and print quality more than make up for the premium you'll pay.

Runner-Up: Samsung ML-2010

Colour Laser Printers

Epson AcuLaser-C1100

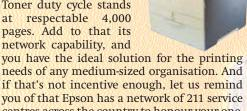
Specifications

600 x 600 dpi; 32 MB memory; 180 sheet input tray capacity; 500-sheet additional paper tray; dual-sided printing; Windows and Mac ready; network port; USB 2.0 and parallel interfaces

Our Verdict

Still going strong is the Epson AcuLaser-C1100 with its rugged looks. An LCD screen gives you the status of an ongoing task. It was the fastest of the lot, with also the best printing quality, leaving the competition behind in all our

tests; and compared to the competition, the price is very reasonable. Toner duty cycle stands at respectable 4,000 pages. Add to that its network capability, and



needs of any medium-sized organisation. And if that's not incentive enough, let us remind you of that Epson has a network of 211 service centres across the country to honour your oneyear warranty. The 2006 Zero1 Award for colour laser printers goes to the Epson AcuLaser-C1100-just as it did last year!

Runner-Up: NA



LCD MONITORS

17-Inch LCD Monitors

Samsung 740N

Specifications

Viewable area: 17 inches; resolution: 1280 x 1024, aspect ratio: normal; pixel pitch: 0.264 mm; brightness: 300 cd/m2; contrast ratio: 600:1; interface: D-Sub; dimensions: 36.6 x 39.1 x 20 cm; power consumption: 34 W

Our Verdict

The Samsung 740N's response time of just 8

ms means it is good for gaming and movies. It can be adjusted vertically, and the VESA mounting option lets you hang it on a wall. Brightness and contrast ratio are good, the colours are



vivid, the image is crisp, the viewing angle is wide. A power consumption of 34 W means considerable power savings.

Runner-Up: NU QL-711V

19-Inch LCD Monitors

NU L921G

Specifications

Viewable area: 19 inches; resolution: 1280 x 1024, aspect ratio: normal; pixel pitch: 0.294 mm, brightness: 320 cd/m2; contrast Ratio: 600:1; interface: D-Sub/DVI-D; dimensions: 44.8 x 44.7 x 19.3 cm; power consumption: 50 W

Our Verdict

"Good things come at a price." Not so in the case of the NU L921G. This 19-inch LCD is sturdy and weigh just 5.3 kg, less than most others in its category. It also has the smallest dimensions and footprint. It can be swivelled vertically but not horizontally. It has inbuilt

speakers, just in case. D-Sub as well as DVI-D connectors are provided for digital video signal transmission.

The brightness and the contrast ratio make viewing on this monitor



a delight. A low response time of 8 ms and large viewing angles make it suitable for gaming as well as movies. Power consumption is 50 W, which again is quite low. In the end, it was the price tag that was the deciding factor in the NU L921G winning the Zero1 Award for 19-inch LCD monitors this year.

Runner-Up: Asus PW191

LINUX DISTRIBUTIONS

SuSE Linux 10.1

Our Verdict

If there is one Linux distro we'd bet our money on, it would be SuSE! With Novell's takeover of SuSE, things have simply moved several notches up.

With SuSE Linux 10.1, Novell has set a new benchmark in terms of look and feel. The interface is simply fantastic—well-thought-out grouping of menus, easy access to regularly-used applications, and an eyepleasing Desktop.

YAST (Yet Another Setup Tool) makes installing SuSE Linux a painless affair; even disk partitioning, custom installation, etc. can be easily done by a novice. Hardware detection is on the better side, but could have been better.

The Beagle search engine makes searching for file a breeze, and YAST ensures application installation is easy. Automatic updates keep the system up to date with minimal user intervention. XGL X Server gives SuSE a user interface



that has serious potential to rival the upcoming Vista and Apple's Mac OS X.

These features apart, what makes SuSE our choice for the best Linux distro is the ecosystem that Novell has built around it. Whether you need it for Desktop or server or both, Novell has products that integrate well to offer a complete solution.

Runner-Up: Ubuntu Linux



INKJET MFDS

Home Inkjet MFDs

HP Officejet 4355 All-in-One

Specifications

1200 x 1200 dpi optical resolution; sheet-fed scanner; 100-sheet input tray; dialpad; handset

Our Verdict

The Officejet 4355 is a true MFD, with printer, scanner, copier, and handset rolled into one. The interface is easy and intuitive. A small monochrome LCD display on the front keeps you updated about the assigned task and its status. Though not the fastest printer in its category, it more than makes up with very good print quality—in fact, the best print quality in

its category. With its photo-printing ability, it gives more expensive printers a run for their money. Colour reproduction is far more accurate than that seen in the com-



petition. Copying quality is more of the same story. You can reduce the size of copies to 25 per cent or enlarge it up to 400 per cent. Combining its good performance with its price and the support provided by HP, this do-it-all easily qualifies for the Zero1 Award.

Runner-Up: Brother MFC-3240C

Office Inkjet MFDs

HP Officejet 5610 All-in-One

Specifications

1200 x 2400 dpi optical resolution; flatbed and sheet-fed scanner; 100-sheet input tray; automatic document feeder; dialpad; USB 2.0 interface

Our Verdict

The HP Officejet 5610 All-in-One can scan A4-size media at a resolution of 1200 x 2400 dpi. It has the best print quality in its category. Along with regular documents, it is at

home printing photographs as well. It gave us the best-quality photo prints at a relatively faster speed. Copy qual-



ity is average, and it allows you to reduce or enlarge copies from 25 per cent to 400 per cent. This MFD is bit expensive for its category, but it's worth the money.

Runner-Up: Brother MFC-3240C

Professional Inkjet MFDs

Brother MFC-5840CN

Specifications

1200 x 2400 dpi optical resolution; flatbed and sheet-fed scanner; 350-sheet input tray; automatic document feeder; dialpad, multicard reader; Ethernet port; USB 2.0 interface

Our Verdict

This is one cool performer for a professional environment. With its decent printing speed and print quality, it can take on fairly heavy workloads. Unique among its peers is the 350-sheet input tray. With a monthly duty cycle of

3,000 pages, it is an ideal choice for professionals. Thanks to the standard Ethernet port, you can deploy it over a network. The card reader allows you



to print directly from memory cards without having to use your computer. The dialpad and dedicated fax button are very convenient. The MFC-5840CN is also priced competitively in its category—an ideal Zero1 Award winner!

Runner-Up: Brother MFC-410CN



LASER MFDS

Monochrome Laser MFDs

Samsung SCX-4521F

Specifications

600 x 600 dpi optical resolution; flatbed and sheet-fed scanner; 150-sheet input tray; 2 MB memory; Ethernet port; USB 2.0 and parallel interfaces

Our Verdict

The Samsung SCX-4521F is Windows Imaging Architecture compliant—in English, this means you just connect it to a PC with Windows XP and it will be recognised; no need to install any drivers. OS support spans across Windows, Mac, and Linux. Print quali-

ty is crisp, and the printer is relatively fast. It has the fastest scanner in its category with accurate scanning results. It continues its good run in the copying test as well,



returning the lowest copying times and best quality. There are multiple modes of copying—ID card copy and poster copy. With an integrated Ethernet port and a toner duty cycle of 3,000 pages, the SCX-4521F is a good buy for SoHo users. It is not only a feature-rich performer, it comes with a good software bundle, increasing its value for money.

Runner-Up: Xerox WorkCentre PE220

INTEL MOTHERBOARDS

Intel 945G Express and 945GZ Express (Low-End)

ASRock Conroe 945G-DVI

Specifications

Support for LGA 775 CPU up to Core 2 Duo Extreme; onboard Intel graphics; 8-channel audio; maximum 4 GB DDR2 RAM; four SATA ports; Gigabit LAN; up to eight USB 2.0 ports

Our Verdict

The ASRock Conroe 945G-DVI is based on Intel's 945G chipset. Though designed for older Pentium D CPUs, with BIOS revision, this motherboard supports the latest Core 2 Duo

CPUs. It offers both onboard video and a PCIe slot. Though falling in the low-end category, the Conroe 945G-DVI scored quite close

the newer, 965G-based motherboards that cost almost thrice as much! This board is very well-suited for most common applications like surfing, office suites, entertainment, and moderate gaming. The Conroe 945G-DVI motherboard gives truly amazing performance at a very low cost.

Runner-Up: Gigabyte GA-945GM-S2

Intel P965 Express and G965 Express (Mainstream)

Gigabyte GA-965P-DQ6 Specifications

Support for LGA 775 CPU up to Core 2 Quad; 8-channel HD audio; maximum 8 GB DDR2 RAM; CrossFire support; eight SATA ports; e-SATA support; SATA RAID support; Gigabit LAN; up to 10 USB 2.0 ports

Our Verdict

DIGIT DECEMBER 200

Based on Intel's latest P965 Express chipset, the Gigabyte's GA-965P-DQ6 offers support for Intel's latest Core 2 Quad CPUs. This board boasts of good gaming performance, thanks to CrossFire support. Eight SATA ports ensure you never run out of ports to connect your hard drives.
SATA RAID support lets you configure your hard drives to RAID 0, 1, 5, or 10. A passive heatsink

covering the Northbridge and the Southbridge increases cooling efficiency. The use of solid-state capacitors also increases the life of the motherboard. The scores this board clocked clearly indicate that it is an ideal choice for those who intend to use their PC for gaming, 3D designing, or audio/video editing. Though a bit more expensive than the competition, strong performance and features bring in the Zero1 Award for the GA-965P-DQ6.

Runner-Up: MSI P965 Platinum



Intel 975X Express and nForce4 SLI (Performance)

Foxconn 975X7AB-8EKRS2H

Specifications

Support for LGA 775 CPU up to Core 2 Duo; 8-channel HD audio; maximum 8 GB DDR2 RAM; CrossFire support, five SATA ports; e-SATA support; SATA RAID support; Dual Gigabit LAN; up to eight USB 2.0 ports

Our Verdict

Unlike some 975X boards, this board supports a maximum DDR2 frequency of 800 MHz. The area around the CPU socket is not cluttered, permitting easy installation of a larger heatsink. The two
PCIe slots are
CrossFire compatible, and apart from
the normal SATA connectors, there is an eSATA connector at the
back. Dual Gigabit LAN
makes this board ideal for gan

makes this board ideal for gamers. For the overclocking fraternity, there is a dedicated entry in the BIOS—Fox Central Control Unit—that lets you do your thing. The cool combination of features, performance and price make this board a Zero1 Award winner.

Runner-Up: Intel D 975XBX

AMD MOTHERBOARDS

Socket 939 Motherboards

ASUS A8R MVP

Specifications

ATI Xpress 1600 chipset based; 2000 MHz HT bus (FSB); CrossFire ready; four DIMMs support 4 GB of DDR 400 MHz RAM; 6-channel HD compliant audio

Our Verdict

Although not future-proof, lets face it... Socket 939 motherboards are still hot due to their reduced prices and the fact that AMD 939 dual-core processors are dirt-cheap! The ASUS A8R MVP is the best board around for 939

processors, single or dual core. Good layout, great feature set, and sterling performance and stability, coupled with the fact that you get a multi-GPU-ready platform make the A8R MVP a good buy if you're on a budget, and still want good performance from your Desktop. Though the newer platforms have overshadowed Socket 939, if you need the best motherboard from that AMD 64 processor, you can't goof up here.

Runner-Up: ASUS A8R 32 MVP Deluxe

AM2 Motherboards

ASUS Crosshair

Specifications

nForce 590SLI chipset based; 2000 MHz HT Bus (FSB); SLI-ready; four DIMMs support 8 GB of DDR2 800 MHz RAM; 8-channel HD compliant audio

Our Verdict

ASUS designed the Crosshair from the PCB layer up to be a hardcore enthusiast solution. This is the best looking board we've laid our hands on for the AM2 platform. It also wins on the layout front, with the attractive heatpipe cooling solution adding visual appeal. Lacking

any sort of onboard cooling fans, the Crosshair is able to provide a quiet computing experience without compromising on stability. An

eight-phase power design and lots of over-volting options in the BIOS will keep most enthusiasts happy, while SLI support will keep gamers interested as well.

Performance is excellence itself. The Crosshair is also an outstanding combination of looks, features, and a rich bundle. It's pricey, but so are Ferraris!



MP3 PLAYERS

Flash-Based MP3 Players

iPod nano 8GB

Specifications

8 GB; second-generation, size: L x W x D = 3.5 x 1.6 x 0.3 inches; music formats supported: AAC, MP3, WAV, AIFF, Audible, Apple Lossless; Li-ion battery life: 16 hours

Our Verdict

The only second-generation nano available in pure, sinful black, the 8 GB iPod Nano now gets a scratch-resistant aluminium body while retaining that slim, sexy-as-hell look we've come to appreciate Apple's players for. It has a much brighter display (the same 1.5 inch) as

its predecessor: up to 40 per cent brighter. The new iPod is available in sizes of 2, 4, and 8 GB, and also gives up the curvy edges for a sharper look.

What remains unchanged is the excellent music quality. The thumbnail preview feature for viewing photos is neat. The only sore note with the 8 GB iPod Nano is the lack of video play-



back support, which some of the competitors provide. We're forgiving its inadequacies, though, for its great music performance and those hot looks!

Runner-Up: SanDisk Sansa e260

Hard Drive Based MP3 Players

iPod 80 GB

Specifications

80 GB; fifth-generation, size: L x W x D = 4.1 x 2.4 x 0.3 inches; audio standards supported: MP3, AAC, WAV, AIFF, Apple Lossless; Liion battery life: 20 hours under normal music playback

Our Verdict

Looks-wise, there are very subtle differences between the earlier iPods and this one. What has improved immensely is battery life during video playback. Apple's also provided a much brighter screen, and provided a couple of desirable features such as gapless playback (between song tracks) and an instant search function.

Music playback, any portable player's bread and butter, are absolutely delicious on the iPod. The bundled ear-



Runner-Up: iPod 30 GB

OPTICAL DRIVES

Internal Optical Drives

Sony DRU-830A

Specifications

Write: DVD-R / +R: 18x; DVD+RW / +R DL / -R
DL: 8x; DVD-RW: 6x; DVD-RAM: 12x; CD-R:

48x; CD-RW: 32x

Read: DVD-ROM: 16x; CD-ROM: 48x

USB 2.0; i.LINK FireWire; dimensions: 14.61 x

4.14 x 17.78 cm; weight: 0.91 kg

Our Verdict

The DRU-830A is capable of burning DVD+R and -R at breakneck speeds of 18x, the fastest around. It can even write at 18x to 16x media!

D u a l - l a y e r media can be burnt at 8x, which means you can burn a



complete dual-layer media in under 15 minutes.

Nero will take care of your burning, and the bundling of a black bezel means you can match the colour of your cabinet.

It has a 2 MB buffer and Ultra DMA33 interface and is cheaper than its competitors. It's the natural choice for the Zero1 Award for internal DVD-Writers.

Runner-Up: NA



External Optical Drives

Sony DRX-830UL-T

Specifications

Write: DVD-R / +R: 18x; DVD+RW / +R DL / -R DL: 8x; DVD-RW: 6x; DVD-RAM: 12x; CD-R: 48x; CD-RW: 32x

Read: DVD-ROM: 16x; CD-ROM: 48x

USB 2.0; i.LINK FireWire; dimensions: 5.08 x 16.51 x 24.89 cm; weight: 1.59 kg

Our Verdict

This drive performed toe-to-toe with its *internal* counterpart, when writing a DVD-R or a DVD+R or even a CD-R. It supports hi-speed USB 2.0 as well as FireWire.

Sony provides a manual and a quick setup guide on CD. It comes with Nero and Roxio Toast 6 Lite DVD/CD.

A stand is provided so the drive can be placed in an upright position, thus saving valuable desktop space. Sony also provides

USB and i.LINK FireWire cables, so no additional expenses for you.

With the lowest price in its category as well as the best performance and features, we have no reservations in awarding the Sony DRX-830UL-T the Zero1 Award for this category!

Runner-Up: NA



2.1 Speaker Sets

Altec Lansing MX5021

Specifications

90 W RMS total power (50 W subwoofer, 20 x 2 W satellites); subwoofer 6.5-inch driver; satellites: 2 x 3-inch mid-range drivers and 1 x 1-inch horn-loaded tweeter; wired control pod with volume, treble, and bass settings; fully-functional IR remote

Our Verdict

The MX5021 is one of the only speaker sets we've seen that faithfully reproduces sound as neutrally as possible throughout the audible spectrum. The bass that its 50-watt subwoofer belts out is deep and resonating, yet

very defined. The mid-range is excellent, and the hornmounted tweeter gives sharp, piercing highs.

The wired control pod and IR

remote add convenience to an already strong package. Some might think these speakers a tad pricey, especially when compared to many of the el cheapo 5.1s out there... but we urge you to trust us and pick one of these sets up if you like to pamper your ears! Acoustic indulgence can't get much better!

Runner-Up: Altec Lansing FX6021





Philips MMS 5.500 i/C

Specifications

Total power 75 W RMS (subwoofer 25 W RMS, satellites: 4 x 10 W + centre speaker 10W); remote control

Our Verdict

A 5.1 that can excel at a surround sound experience and please the listener with stereo performance is rare indeed. So many speakers these days promise much to one particular audience group and fail to deliver to others. This set will easily satisfy the music lover with sterling performance when playing audio CDs

and MP3s. What was most noticeable was the quality of the highs: typically, 5.1 sets are more geared

towards movies (and therefore bass with some mid-range).

Build quality has always been an issue with most 5.1s. Since they don't always sit on your desktop, sturdiness of build is something we always look at. Another top spot for these speakers—they're built like little tanks! The subwoofer isn't too large to spoil aesthetic appeal, yet belts out enough bass to assure you of its presence... emphatically!

Runner-Up: Philips HTR 5000



CD/DVD BURNING SOFTWARE

Nero 7 Premium

Specifications

Burning features: DVD: ISO, Copy, Bootable, Video, USF, UDF/ISO; CD: ISO, Audio, Mixed, CD-Extra, Copy, VCD, SVCD, miniDVD, Bootable, UDF, UDF/ISO, Audiobook

Our Verdict

Nero in its latest incarnation—7 Premium—packs in much more than a burning software. Each module is a full-fledged program that runs independently and makes Nero more than a jack-of-all-trades!

Nero Burning ROM supports a wide range of disc formats—both CD and DVD. It comes ready with support for newer standards such as Blu-ray. It can even burn LightScribe labels on supported drives.

Overburning is well-supported, and it also lets you set the Book-Type for maximum com-

patibility. There are also certain extras such as a music file encoder and ripper. BackItUp allows you to back up your files and folders—or even an entire hard disk.

Nero Vision is a fullfledged video capture solution that lets you



transfer your "digital memories" to optical media. Be your own DJ with SoundTrax and edit tracks using WaveEditor. Use Recode to master your own DVD. Watch movies using the ShowTime player... the options are endless!

To sum it up, Nero 7 Premium is more than a burning software, it is a complete multimedia entertainment suite—and a well-deserving winner of a Zero1 Award.

Runner-Up: Sonic/Roxio Easy Media Creator 8

PC WEB CAMERAS

Tech-Com SSD-641-MP

Specifications

CMOS sensor; video: 640 x 480 @ 30 fps; still: 640 x 480; inbuilt microphone; USB 2.0

Our Verdict

This cam looks decent enough, and has a protective visor for the lens when not in use. The inbuilt microphone is convenient. Focus can be adjusted by manually rotating the lens. The camera can be rotated in any direction using the horizontal and vertical swivel. Quick snaps can be clicked using the provided button.

The camera captures video with good colour, brightness, contrast, and sharpness, producing overall good results in fluorescent

as well as daylight lighting conditions. Image quality is not the best, but it's still respectably good, and the Tech-com SSD-641-MP can manage to give the more expensive webcams a run for their money.

Web Cameras.

A ridiculously inexpensive model, priced at just Rs 549, and with above-average performance results, this one has to be the winner of the Zero1 Award for PC

Runner-Up: Microsoft LifeCam VX-6000







58 Will Wii Rock



64 In Search Of Order



68 Leading The Charge

Digital

Passion

Fuelling The Pursuit Of Technology Knowledge

Lead Feature

You're Being Watched

Whether it's in your office, a changing room, on vacation, at a friend's place...technology has enabled spying on you. Will you ever be safe?

Robert Sovereign-Smith

Google search for "MMS Scandals" brings up over 3 lakh results, but what's worrying is the fact that the first few results scream "DPS MMS, Preity Zinta, Mallika Sherawat, Nude Riya Sen Pictures...", or something to that effect. We Indians seem to have turned voyeur, and the sheer number of video clips of unsuspecting women or couples caught on camera in the most compromising of situations is testimony to that.

Web sites proudly proclaim "Desi" content, with the most popular sites offering voyeur videos of everyday Indian women. Not all these videos or pictures contain nudity, but they certainly are all sexual in nature. Popular forums and blogs, visited by a lot of Net-savvy young Indian men and women, contain content that is filmed without the subjects' permission.

Take the example of a forum that has mainly Indian members who share pictures and video clips that they've shot / found of Indian men / women (you really thought we'd link you to it, didn't you?). Though the site has loads of pornography and MMSes, surprisingly, the most popular threads are those that are filled with "aunties" (forum slang for women between the ages of 25 and dead) in regular clothes, just going about everyday work, such as hanging up clothes, or sweeping their balconies! No nudity is required, just a little skin showing! Amateur photographersturned-voyeurs click these pictures and post them online, where members come and make derogatory and sexual remarks about them. If you think this is limited to a few big cities, you should know that this writer has seen pictures posted by people from Nasik, Baroda, Mumbai, Pune, Bangalore, Kolkatta, Delhi, Lucknow, Kanpur, Imphal, Udaipur, Ranchi, Gwalior... a never-ending list!

Omnipresence

Technology has invaded our lives, and though most of it is good, there are negative aspects to everything. Take the mobile phone, for instance:

what was an elitist device a decade ago is now a tool for the masses. But what's causing the problems is the falling prices of camera phones. With higher-end phones now sporting in excess of 3-megapixel cameras, the older VGA models have become bare minimum for anyone buying a mobile today. It's not even a feature anymore; it's just there!

While a lot of us will use this technology to click pictures of our families, pets, or nature, others will try and misuse it for voyeuristic purposes. Arming everyone from teenagers to adults with an easily concealable camera will obviously have repercussions.

A chat with one of the people (anonymity requested) who posts such pictures on forums and sites explained a lot:



Digital Passion | Lead Feature

Q. Why do you post pictures online?

A. Honestly, I just like the attention and praise for it. I like to share my voyeuristic exploits with friends.

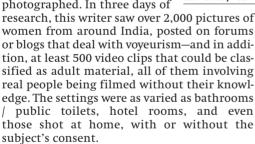
Q. Why pictures of women shopping, hanging clothes, standing at a bus stop? These are just regular women!

A. Have you watched TV recently? All the most popular shows are based in reality. We want to see real women, in everyday scenarios, and admire them. Pornography is so fake and so passé that most people now prefer to see regular women in revealing street clothes, rather than pornstars in action!

Q. But without their permission? Most of the responses are hardly anything that

women will find flattering...
A. I can't help how people express themselves. I see beauty in real women, and I take pictures of them to remember it. If someone else cannot control his vocabulary, that's his problem. At least I have the courtesy to blur out faces most of the time, to prevent these women from being recognised. Most others don't.

What's sad is that he's right! Most of the other people posting pictures didn't blur out the faces of the women they'd secretly photographed. In three days of





Genius has a Web camera that looks like a stuffed toy—can be used as a concealed camera?

Situations To Avoid

- ► When holidaying with your family, make sure you stay at a trusted hotel. Smaller guesthouses and rooms on rent might compromise your privacy. This doesn't mean that all smaller establishments are unsafe, or that all large hotels are safe—it's just the law of averages!
- ▶ Avoid shooting yourself or your family in compromising situations. Most of the voyeur content online is "leaked" content that was shot with the knowledge of the subjects! Want to make that honeymoon special? Try a candlelight dinner instead of making an A-rated home movie!
- **D** Don't store sensitive content (of yourselves, your family, or your friends) on your PC or mobile phone. Your PC might be used by your friends who could stumble across this content, and your mobile phone could be stolen.
- ▶ Cyber cafés are another problem. If you're storing personal and/or explicit content in your e-mail account, accessing that account from a public place such as a cyber café is a bad idea. If someone has installed a keylogger on that machine, they can get access to your e-mail account, and as a result, all your personal data. Blocking your credit card is easy, but living with the embarrassment of being caught with your pants down is not.

Reality Means You

It's true. Whether you consider voyeurs sexual predators or just irritants, the reality is that they're just waiting for a chance to catch you in a compromised situation. By reading what voyeurs say online, it's obvious that there is no stereotype: it's easy to tell that some of them are just teenagers with overcharged hormones (generally using IM-speak in posts), while others seem to be very well-educated adults, fluent in language and technology. So what this means is that your friend, neighbour, boss, employee, beautician, servant, etc., could be voyeurs, and you'd never know.

With millions of women being exploited by voyeurs worldwide, how do you stop this happening to your friends or family members?

Should we stop going outside our houses? Make sure we dress (and do everything else as well) in the dark? We know we cannot. So how do we prevent being exploited like this?

The easiest way to prevent being embarrassed is by understanding how voyeurs work, and what they use to spy on you.

The Tools Of The Trade

Most of the tools used by voyeurs are video capture devices. From regular webcams to miniature spy cameras, it's all available online and at select stores in your city.

Our first stop had to be ebay.in. Here we found quite a few "spy" cameras on sale for less than Rs 800! Obviously not any great quality, but probably good enough to get a grainy picture—though *any* sort of picture is bad enough for a victim. For the voyeur with the desire to film in complete darkness, there are products such as the "Night vision wireless colour security camera (2.4 GHz)". Because it's wireless, this camera can be set up anywhere, while the voyeur sits nearby (up to 1,000 feet away) and enjoys the show. It's also easy to record the video and audio stream.

Ironically, most of the devices that are a potential threat to your privacy are sold as security devices! Take the pin-hole cameras that are widely available. Unlike other cameras, which are quite easy to spot, pin-hole cameras are very hard to detect, as they literally need just a pin hole to look through. You get wireless versions that can be hidden inside anything, like teddy bears, small boxes, behind / inside walls, false ceilings, etc. You also get pen cameras, which are hidden in plain sight. Then there are the alarm clock cameras and the smoke detector cameras, which are very obviously made for spying purposes.

None of them are overly expensive, either, ranging in price from Rs 1,000 to Rs 40,000. Obviously, the more expensive spy cameras offer better resolutions, with lower lighting requirements—and are more concealable. Audio is another addition to the more expensive models.

Of course, sometimes the actual technology isn't anything special, like when installing a camera behind a one-way mirror! You could even install a bulky movie camera or camcorder behind a one-way mirror—if there's space available. There are various ways to check for one-way mirrors—shutting off all the lights and

pressing a flashlight to the mirror will let you see if it's one-way and if there's a space behind it. Another easy way to check is to try moving the mirror: if it moves, look behind it, if it's built into the wall, try and find out what's behind it by looking at the layout of the room and the surroundings.

The PC

If you think the only way you can be caught with your pants around your ankles is by video or audio devices, think again. Most of the privacy breaches that happen around the world are through PCs. Whether it's gaining access to your bank account passwords, your credit card information, or just your e-mail, it all happens through the PC. The most common places where these breaches in your privacy occur are at cyber cafés and at work! Yes, you read that right—at work!

The people accessing your personal information are not always hackers—these could be your friends, you co-workers, your boss, even your system administrator. Most companies reserve the right to scan through your work emails, and it's not against the law. When you use company property, the company has the right to monitor *how* you use that property.

Keyloggers are the biggest threat to your privacy, at home or work. They could be installed by your friends or co-workers, and could give everyone access to your personal life. Most commercial keylogging software is undetectable by anti-virus scanners, and don't even show up in the Task Manager. The safest thing you can do is leave all your personal work for home, on the computer you own and trust. Also, if your home computer is used by friends, make sure you put passwords for all administrator level accounts, and only give your friends a guest account to use.

The Cell Phone

just because of the

phone being stolen.

Most voyeur videos online are shot with mobile phones. Some are shot in secret, but the overwhelming majority are made with the victim's consent, based on trust. Sometimes the person shooting the video breaches that trust and shares the video with friends, who in turn share it with the world, or the videographer is himself fooledand shares the videos unknowingly: transferred over Bluetooth, exchanging memory cards, or

If you're smart, and pocket as a pen would rather not become the object of every porn-surfing Netizen's fantasy, don't allow yourself to be filmed in compromising positions, no matter how much you trust the person behind the camera!

A video camera that can

be hidden in a shirt



The Visortech Spy Cam is a wireless pin hole camera the most dangerous type of spy equipment

Stay Safe

If you educate yourself about the technologies available that aid in spying, it will be that much harder to fool you. You also need to inform your families and friends about such threats, and report every such incident to the authorities. If you have friends or family members who take pleasure in being voyeuristic, remind them that what they are doing is illegal and punishable by law. It's also good to put people in the victim's shoes: the line "What if someone did this to your mother/sister/daughter?" seems to put things in the right perspective, and generally acts as a deterrent—not always, but often enough!

Meanwhile, just stay safe and play sensible!

robert smith@thinkdigit.com







STELLAR DATA CARE SUITE

A complete data safety pack

STELLAR DATA CARE SUITE is a powerful solution that helps to profect your date by taking regular backups at differentime periods along with categorating it from major threats, and continuously monitors the health of your hand disk to minimize the risk of any data loss. This multir utility pack contains three exclusive applications. Insta Back-Up, Stellar Shield and Stellar Smart which helps you in protecting data with their distinctive leatures.

Benefits:

- Pro crash data protection
- Covers maximum risk of data loss
 Automated regular data backup
- Restore data after any form of logical data loss
- Constantly monitors the health of hard disk
- Easy to install and use A value for money pack



www.stellarinfo.com

\$ S



Entail: sales/festellarinfo com

Guiguot, 444619, 444193, 3311630056, Dollin, 25416609, 26416519, 3591566569, Braglaner, 26270765, 25127666, R149331989, Marchalt 2017646, 25276647, 3527610910 Kalkalia, 30500199, 22877720, 3631004659, Chandigarit, 2015664, 5957010910

Will Wii Rock You?

Nintendo, the ageing rock star, pops some pills, cuts its hair, and jumps on-stage singing a new tune and raring to go. Will the Wii herald a powerful comeback or be the swan's last song?


Ahmed Shaikh

intendo's history is a colourful one. The company started life in 1889 as a maker of Japanese playing cards. It then reinvented itself to become a toy company in the 1960s, and moved on to video games only in the 1970s. During this transition, the company cast itself as a love hotel and even as a taxi company!

> Down the decades since its birth, Nintendo has seen both the zenith

there was one. Nintendo thus enters the new console generation sore and defeated -squeezed on both the home console and handheld fronts by industry giants Sony and Microsoft, and their deep dollar pockets.

Thus cornered, 2004 surprisingly witnessed a resurgent Nintendo. One not afraid to throw the dice and take its chances; beaten perhaps, but daring to go; and singing a new tune. Today, Nintendo is betting on a revolution. With its mantra of "all-access gaming," it wants to change the way the world plays and views games. Under



handedly reviving the industry post the 1983 video game crash. While the company enjoyed great success with its NES home console system, it hasn't achieved that level of success since. Indeed, Sony usurped the home console crown with its release of the first PlayStation, and hasn't looked back since. Today, Nintendo enjoys a dominant position on the handheld console front, but has seen its home console share erode and its position slip to number three.

Its last console, the GameCube, has been declared to "not meet expectations", by the company itself—a euphemism for failure if ever Nintendo would like to exorcise the "unsocial" tag associated with playing games—and simultaneously regain its long-lost crown.

Rising To Heaven

When Nintendo introduced the DS handheld in late 2004, nobody expected the ugly, fat handheld with two screens to stand a chance against Sony's sleeker, sexier, and much more powerful and capable PlayStation Portable. Nintendo's retired President Hiroshi Yamauchi was quoted by the Japanese Nikkei Shimbun newspaper as

saying, "...if the DS succeeds, we will rise to heaven, but if it fails we will sink to hell."

In many ways, the DS was Nintendo shaking the boat just to see what sticks and what sinks. As far as the company was concerned, these were the worst of times: the Japanese gaming market was shrinking, or stagnant at best. The gaming population was seeing little growth; gamers were dropping out to real-life and questing to more the mundane things: job, wife, loans, kids. Female gamers were as rare as ever, as were gamers above the age of 40. In this environment, competing against Microsoft and Sony was a losing gambit. Nintendo thus decided that their best bet would be to expand the market and dip its toes in the virgin waters thus created. Lapsed gamers, women, and the aging populace would thus be targeted, along with the usual army of Nintendo fans.

Thus was the DS born: with a touch screen to simplify controls. At one point, Nintendo entertained the thought of doing away with all buttons save for the touch screen. Similarly the DS' microphone and wireless networking features were meant to increase interaction with a game and simplify the multiplayer experience. But designing the hardware was half the battle. With games such as Nintendogs (wooing the female population with cute puppies), Brain Training (luring an ageing Japan to keep their brains sharpened), Brain Age, and New Super Mario *Bros.* (capturing the thus newly-created market and the lapsed gamer with the simple and familiar world of Mario), Nintendo successfully expanded the gaming market.

The strategy was a huge success. The DS/DS Lite is the fastest selling console in Japan and has sold over 25 million units worldwide in less than two years. The company now hopes to emulate its success in the home console market with the Nintendo Wii.

Worst. Name. Ever?

When Nintendo named its next-generation console the "Wii", you could hear the Internet collectively snigger and groan. Pronounced "we", the name was a joke in itself. But Nintendo's

When Nintendo named its nextgeneration console the "Wii", you could hear the Internet collectively snigger and groan nomenclature followed its new philosophy of allaccess gaming. Wii (we) was for everyone—you, your sister, your mom, your granddad, and so on. On a quiet day, you can still hear the giggles, but Nintendo might yet have the last laugh.

The Nintendo Wii is a system like no other. Iwata had a vision for what Nintendo terms its "new-generation" console: it should be small, quiet, cool (thermally), approachable (don't scare the moms away), and sexy. It should be easy to play on the Wii (snigger), the controller must not be a mess of buttons, the Wii should be always on and rearing to go (groan).

With these broad directions, Nintendo's engineers designed what is perhaps the most unique gaming device to grace Mario's Green Earth.

Waggle time

The most striking feature of the Wii is doubtless its controller. Dubbed the Wii Remote and rechristened "Wiimote" by the Internet, the controller resembles a simplified TV remote—something everyone is familiar and comfortable with. The Wiimote can be waved as a sword, or swung as a bat or golf club; it can be cast as a fishing reel, or used as a steering wheel.

The Wiimote gets its mojo from motion tracking: it can detect its own position and orientation via a conjunction of accelerometers and an infrared sensor. The accelerometers determine roll, pitch, vaw, and directional movements. These are then communicated to the console via Bluetooth. The Wiimote can also track its own position relative to the console: this is done via a thin, small sensor bar that can either sit above or below a TV set-the bar houses infrared lights that are tracked by a camera embedded in the Wiimote, much like an actual TV remote's IR window. The Wiimote is thus able to act as a pointer on the TV screen, analogous to how a PC mouse works: small movements on the mouse pad are converted to mouse movements onscreen.

A game made for the Wii may or may not make use of this pointer functionality—action FPS *Red Steel* does, while racing game *Excite Truck* doesn't.

When the Wiimote was designed, Shigeru

\mathbb{V}

The Games

Red Steel

The game employs the Wiimote as a gun and the Nunchuk to lob grenades and take cover. Shaking the Nunchuk reloads a weapon, pushing the Wiimote forward can topple furniture which can be used as cover. The Wiimote also acts as a sword, controlling a Katana, while the Nunchuk is used to block the enemy's sword attacks. The game offers split-screen multiplayer in which objectives are spoken to each player through the Wiimote's speakers.

Wii Sports

A collection of four sports titles: Golf, Baseball, Bowling, and Boxing, Wii Sports is bundled free with the console in all regions except Japan. Under golf and baseball, the Wiimote acts as the club and as you swing the controller, the on-screen character mimics your motion. For bowling, you need to make an underhand motion, similar to real bowling. Boxing pitches the Wiimote as your right glove and the Nunchuk as your left

glove—you can thus punch as in real-life and swerve left to right in order to dodge an opponent's hits. Wii Sports uses Mii avatars to represent you.

Excite Truck

A fast-paced racing game, it uses the Wiimote in the horizontal position as a steering wheel. While you can swerve your truck left to right by moving the controller, you can boost yourself via the D-pad. The game will also play your MP3s via the Wii's SD card slot.

The Legend of Zelda: Twilight Princess

Widely heralded as the best Zelda game yet, this 70+ hour action-adventure-role-playing-game is perhaps the most ambitious undertaking by Nintendo. The game uses the Wiimote to make sword slashes, or throw a boomerang, or aim arrows, and more. The Nunchuk is used to execute spin attacks and for movement.

Digital Passion I Insight

Miyamoto wanted a more modular hardware, something that could suit multiple purposes at minimal cost. The Wiimote thus has an expansion port for accessories. The Nunchuk, one such accessory, comes bundled with the Wii and is integral to enjoying FPS games and traditional software that require an analogue stick. The Nunchuk, too, houses accelerometers, but cannot be used as a pointer. This allows for some cool games such as boxing, wherein the Nunchuk can act as your left glove, and the Wiimote as your right glove, and you can box onscreen as you would in real life. Boxing, as part of Wii Sports, allows you to throw punches and even allows you to evade your opponent's punches by swaying your body left and right!

Another unique element to the Wii remote is the speaker. Of passable quality, the speaker does add a bit of aural feedback to a game: for example, it can output the sound of ball hitting racquet in a tennis game, the sound of a gun shooting and reloading in an FPS, or the sound of you reeling in your line in a fishing game. This Of passable quality, the speaker does add a bit of aural feedback to a game: for example, it can output the sound of ball hitting racquet in a tennis game

The Nunchuk (left) adds to the fun of the Wiimote

apart, the Wiimote has the usual force feedback for a more tactile experience.

Finally, the Wiimote comes with 4 KB of onboard memory. This is used to store a user's personal settings and his or her personal avatar, dubbed Mii, of course, which can be created using the console.

Channel Wii

Nintendo extended the Wii Remote's TV metaphor to the realm of "channels." As hardware meant for the entire family, Wii offers more than *just games*: each avenue of entertainment/information is presented as a thumbnail channel by the Wii. Apart from the Disc Channel, where you can play both Wii and Game-Cube titles, Wii has the Mii Channel where you can create avatars of yourself (which later

appear in some games), a News Channel, a Forecast Channel, a Photo Channel, a Wii Shop Channel, an Internet Channel, and channels for each Virtual Console title.

While most of these channels are self-explanatory, notable among them are the Photo Channel, which displays your camera's photos and movies via an SD slot on the Wii. The Photo Channel also allows you to do some rudimentary editing to your pictures and videos, create slideshows, and play MP3 music to a slideshow. The Internet Channel is essentially the Opera Web browser optimised for the Wii and TV screen display (note that the maximum resolution the Wii can display in is 480p, or 720 x 480).

The Wii Shop is where you can buy additional games or content for your purchased games: the Wii will be able to play games from several old consoles, under its so-called Virtual Console feature—the NES, the SNES, the N64, the Mega Drive/Genesis, the TurboGrafx-16, the Commodore 64, and perhaps others not yet announced. You will also be able to purchase several brand-new games as well.

Most of these games will require you to purchase a "Classic Controller" peripheral. Each of these games will cost certain "Wii Points"—an NES title for 500 points, an N64 for 1000, a Mega Drive for 800, and so on—with 500 Wii Points being equivalent to \$5.

Games downloaded from the Wii Store will appear as Virtual Console channels (a channel each for each game by default, although they can be grouped together) and can either be stored on the Wii's 512 MB of internal Flash memory or to an external SD card. The console will keep track of your purchases, so you can delete a purchased title and later download it for free. Each Virtual Console title will be locked to the Wii it has been purchased on; you cannot take these games on an SD card and play them on a friend's Wii.

ConnectiWiitv

Out of the box, the Wii can communicate wirelessly via 802.11b/g. You can otherwise separately purchase a USB-to-Ethernet dongle if you don't have a wireless router. Nintendo hasn't shared its online libraries with third parties, and online multiplayer support isn't expected to arrive until early next year, at least from third parties. Meanwhile, two games announced—Mario Strikers Charged and Battalion Wars 2—support multiplayer over the Internet as well as locally. Battalion Wars 2, or BWii, will feature online assault, skirmish, co-op play, and four-player capture-the-flag.

Apart from local and Internet connectivity, the Wii can also communicate with the Nintendo DS. It has been suggested that the DS' touch screen will be used to interact with characters on the TV. At least one game—Pokémon Battle Revolution—has been noted as using this feature when it is launched later this year in Japan: not only can you import your Pokémon from the Diamond and Pearl DS version, you will be able to control the entire game using the DS alone. You can use the DS stylus to select attacks, targets, view status, switch out Pokémon, and



The Wii alongside the Wiimote: doomed or poised for a comeback?

even surrender. While the DS thus displays menus and stats, the Wii displays only the battle screens on your TV.

While You Were Sleeping

The Wii enters into a low-power state when not used, or switched off, much like a TV on standby. In this state the console can continue to communicate with the Internet. This always-

on connectivity is called the WiiConnect24, and will be used to stream various data to your console while you sleep, such that when you next power on the system it has downloaded new maps, or weapons, or system/game updates overnight!

Other features of the Wii include a Message Board, which allows you to leave messages for your family or to send them across the Internet. For example, the Board can notify your friends about any new games you might have purchased. The Message Board is built around a calendar, and allows you to trade photos and text messages with cell phone users. The Wii also keeps a log of the games you've played and the amount of time you've spent on each game. The Wii Message Board alongside WiiConnect24 will allow a game developer to send you custom messages for a new map or a weapon as it is downloaded to your console.

The Wii is a brave vision, but perhaps an essential one for Nintendo. It favours aesthetics and simplicity over raw power; certainly a black sheep amidst the Xbox 360 and the PlayStation 3. Through Wii, Nintendo wants everybody to enjoy games and thus expand the market. In many ways this was the only way forward for the Japanese company. Only time will tell whether fortune indeed favours the brave, and if the Wii will see Nintendo sink to hell—or rise to heaven.

readersletters@jasubhai.com





How would you create a Windows XP bootable CD that wouldn't require you to do any additional installation of drivers?

Send in your solution with the subject "Take a Crack", and your postal address, to takeacrack@thinkdigit.com THIS MONTH'S CHALLENGE

Create an XP CD that requires no driver installation!



LAST MONTH'S CHALLENGE



Take a Crack and win Corporate Actions

by Craig Heath, Elaine Dalgleish

Published by

WILEY-INDIA

LAST MONTH'S WINNER

Chaitanya BabuGuntur,
Andhra Pradesh

Rules and Regulations

- Readers are requested to send in their answers by the 15th of the month of publication.
- Employees of Jasubhai Digital Media and their relatives are not permitted to participate in this contest.
- Readers are encouraged to send their replies by e-mail. Jasubhai Digital Media will not entertain any unsolicited
- ▶ Jasubhai Digital Media is not responsible for any damage to your system that may be caused while you are trying to solve the problem.

Make a USB drive a key to boot into XP

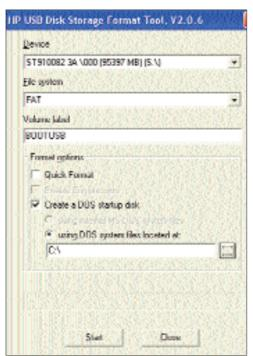
Last month's solution

In what follows, we describe the procedure for solving last month's problem, but you might still experience problems. If you do, you'll need more information about your motherboard, as we've mentioned towards the end of this solution.

The USB booting feature is usually found in most new motherboards. For older boards, a BIOS update is required.

For our task, a USB drive of a capacity of at least 256 MB is required. If we need to include extra utilities, hotfixes, and service packs, then we need at least a 512 MB drive.

Use the "USB Disk Storage Format Tool" from HP for formatting the USB drive. You can download this 2 MB utility from www.pctipp.ch/downloads/dl/32594.asp (http://snipurl.com/tacdec). Choose the USB Drive to be formatted, and select "FAT" under "File System". Enter a name of less than 11



The HP USB Disk Storage Format Tool




characters for Volume Label, and click Start to begin formatting. For a 1.1 USB port, this takes no more than a minute.

After having selected "Show hidden files and folders" and deactivating "Hide protected operating system files", navigate to the root directory on which Windows is located, usually C:\. Copy the boot.ini, ntdlr, and NTDETECT.COM files from that directory to the USB Flash drive. Rename the "boot.ini" in C:\ to "boot.bak". Windows will not now be able to boot from the hard drive, and the USB drive will be the key to unlocking the computer.

Now to check whether your USB drive works or not! Restart your PC and select the USB drive as the First Boot Device in the BIOS. For this test, deactivate the "Quick Boot" and "Show Full Screen Logo" options in order to be able to monitor any BIOS-reported activities. Also, the "USB Legacy Support" and "USB 2.0 Controller" options need to be activated if available. Save your changes and exit the BIOS, and restart.

If you encounter a problem booting, look for an option in the BIOS that extends the response time of the USB drive, for example, the "USB Mass Storage Reset Delay" option found in the AMI-BIOS. Choose the highest value and gradually decrease the value until the problem pops up again. This should work, but if the problem persists, check your motherboard manual or visit the Web site of your motherboard's manufacturer for a BIOS update.



In Search Of Order

Automobiles of the future will be cool and great and all that jazz, but exactly what technologies will help us drive faster, cleaner and safer? **Robert Sovereign-Smith**

A ll of you reading this magazine do a myriad things with technology that just a decade ago you wouldn't have dreamt of. Technology has changed our lives, and we already know this.

Some things, however, just don't seem to change, at least not for the better!

Take driving your car for instance: sure you have a load of acronyms being advertised for cars today, which basically tell you there's technology going under the hood. But how much of it do you see? Anyone living in a big city in India will tell you that driving a car is becoming quite a painful experience. Traffic jams, pollution, rash drivers, state transport buses, truck drivers who have watched too much Formula 1—the list is never-ending.

The Carma That Ran Over The Dogma

Never before has this funny quote held so much truth in it! Finally, a drastic change seems to be on the horizon, and the concept of the "car" might be overhauled completely sooner than you think!

Cars today are all nice and comfortable. They have computer-controlled fuel-injection, braking, emission and noise reduction, airbags, and a whole range of other features on offer. However, the problem with cars today is, they're not helping us solve the main problem, which is...

...The Human Problem

Most of us live in overpopulated cities, and traffic jams are an everyday occurrence. We don't need to tell you, of course. Despite the efforts of a few to get us to think about our environment, we drive on, unperturbed. It doesn't matter that the world will run out of oil in less than half a century, or that the ozone layer is getting thinner by the second. We stubbornly refuse to car-pool, and prefer to be stuck in kilometre-long traffic jams of hundreds of cars with just a single driver in each of them... that's just the way we are!

The outcome? Skyrocketing petrol prices, an increase in road transport costs, and, as a result, inflation! We're paying for our callousness with our money *and* our health!

Technologies Of Tomorrow

There are hundreds of upcoming technologies aimed at transport vehicles, but not all of them solve the problems we've detailed above. For example, a killer music system that delivers 5.1 Dolby surround sound, a mobile version of a gaming console for the passengers of a car, or

satellite television enabled by a dish antenna that always stays locked on to the satellite of your choice are not exactly very helpful in preventing accidents, traffic jams, and the destruction of our environment.

Hybrid cars are being talked about a lot, and are looking promising for the near future, to help us depend less on oil.

Fuels

As alternative fuel technology goes, almost everything has been tried. However, recently, BMW released news of its Hydrogen 7 Series. These cars run on a hybrid of hydrogen and regular petroleum-based fuel. The difference is that instead of using the alternative fuel to produce electricity and then power the car, the Hydrogen 7 Series actually uses liquid hydrogen as a fuel in an internal combustion engine—actually burning hydrogen to power the engine directly.

A few lucky folks recently got to test drive one, and gave it very favourable reviews online. The shortcomings (yes, there will always be these) are the fact that currently, hydrogen refill stations are few and far between, and the fuel economy actually works out more expensive than petrol! BMW, however, blames this on a not-yet-perfected engine, which they promise to work upon, and the fact that no one wants hydrogen just yet! The theory is that once the demand increases, supply will become more prevalent and also cheaper.

The promising fact is that BMW is already working on a "hydrogen-only" combustion

engine, which basically means "no petrol required"—which is precisely what we need!

This is just one example of alternative fuel technologies being looked at. Space doesn't permit discussing them all, but the idea is catching on as people realise that in 40 years or so, the average person will not be able to afford petroleum-based fuel, due to lack of supply. What's good about the research in this field is that we only seem to be considering "clean" fuels—the type that will not destroy the environment—not as much as petroleum-based fuels do, at least. Basically, you'll still be stuck in traffic snarls, but you'll be able to breathe for a change!

Adaptive Cruise Control

Currently, this term is used for technologies found in luxury sedans that monitor how close you are to a car in front of you, and use acceleration or braking to maintain a safe distance. Different companies have added various features to this "awareness" that adaptive cruise control seems to bring about in cars. Toyota / Lexus have scrapped the older radar method for optical sensors that will detect and avoid obstacles—such as other cars, pedestrians, a large cat that decides to cross just as you approach... of course, handling is left to the driver, but the brake is activated in order to prevent collision. This is more a collision prevention technology than cruise control, but the idea is the same.

A whole lot of manufacturers, including Mercedes Benz, Lexus, Audi, BMW, and many more, have started providing cutting-edge technologies such as automatic parking, advanced



Digital Passion I Tomorrow

collision prevention, adaptive cruise control, and more, as options on their luxury sedan class of cars. As always, we can expect this technology to filter down to economy-class cars in the near future.

BMW, for instance, offers a "Remote Park Assist" feature: basically, you stop next to an available parking spot, get out, keep a button on the remote pressed, and watch as the car autoparks! If you feel the AI is being stupid, and your car is about to collide with another car or anything else, you just let go of the button and the car stops immediately!

A lot of manufacturers are also providing technology that tries and prevents your car from being tailgated. How does technology help prevent some other idiot from rear-ending vou? Well it can't stop such accidents from happening, but it tries and prevents them. Sensors on the back of your car inform it of when another car is too close to you, and in such a case, your tail-lights start flashing and a warning light on your dashboard is set off. Different manufacturers have varying implementations: some actually compute the free space in front of you to slowly accelerate and increase the gap from the car behind; some just warn you, and set off a rear horn and flash tail-lights to inform the driver behind that he or she is too close for comfort.

Now before you start trying to imagine what havoc such technology will create in India, you



BMW's Hydrogen 7 series burns hydrogen in an internal combustion engine

should know that this feature is completely programmable—and it's not stupid! For instance, the acceptable distance between a speed of 0 and 30 kmph is obviously a lot less than what's acceptable at, say, 80 kmph. Plus, you have to imagine a day when every car has these systems: people would not be able to tailgate you even if they tried! Even at traffic signals, you would find nice and orderly, evenly-spaced-out car formations.

There are many different technologies that also help in minimising injuries when a crash is

inevitable: headrests are automatically adjusted when an impending crash is detected, to reduce whiplash; airbags are deployed with pressures that vary according to the speed you're going at, so as to prevent being hurt by the bag itself; seatbelts that change tension according to your speed, and many more!

The Future

Enough of what's already available in expensive cars today, what we really want to know is how close we are to the self-driving cars we've seen in movies and read about in tales of science fiction fantasy!

Surprisingly, we're not very far away.

Even in 2006, a lot of us cringe at the idea of letting a "dumb robotic car" drive us around at high speeds. But honestly, when you really think about it, don't computers already do that in the virtual world? Just pop in a racing simulator, or even an arcade racing game, and you'll find yourself playing against some very tough computer competition. They just seem to have a surreal amount of control on twisting and winding roads, and never seem to crash!

Yes, those are games, and it's different in real life where lives are at stake. Plus, as some will point out, the computer knows those roads very well, and is programmed to take a definite route, at a definite speed, following a pre-programmed racing line; but who said things have to be any different in the real world?

With GPS mapping being done of most cities of the world, and to an accuracy of a foot, what's to stop us from mapping it to, say, millimetre precision? You could conceivably feed all this GPS data to a car so it knows the routes and its position to the accuracy of a millimetre! Is that so unthinkable? It might take another 20 years, but it will eventually happen.

What about the changing nature of roads? Well, what about it? Honestly, cars today already have traction control, and know the difference between an icy surface, sand, tarmac, and rocky off-road adventures. But what if a kid runs across onto the road? Adaptive cruise control and collision prevention systems are already minimising the risk of accidents in such situations. Soon we should be able to improve it to the extent where it's better than human control. Much like braking, which is already computer-assisted in most new cars, humans are actually worse than computers at stopping suddenly. The automatic response of the human is to jam the brakes: a normal car would skid, lose control, and might even flip over on its side. It wouldn't stop in time either: studies have shown that a car takes longer to stop once it starts skidding. Computer-controlled braking "pumps" the brake several hundred times a second, preventing it from skidding and stopping the car faster and in a safer manner.

As for computer-controlled navigation in traffic, we have thus far only showcased *existing* technologies that are aiding in this. It's just a matter of refining them to the point where they're better and more reliable than humans. Sounds ridiculous, but driving is one aspect of

human ability that is actually quite logical and mechanical, and that's where computers excel.

It's Already Happened

No, you can't go out and buy a self-driving car just yet, but there's already a race event for them!

The US DARPA (Defense Advanced Research Project Agency) has an event called the Grand Challenge for researchers to showcase their self-driving cars and pit them against each other in a race.

The first race took place in 2004. A hundred and six entries were vying for the prize—1 million US dollars. Quite a few crashed and burned, while others just got lost along the



Stanford's Stanley-smart, sturdy and unafraid of its own shadow

way. None of the entries were even able to finish the race, leave alone finish it in the stipulated time in order to win the prize money. Some veered off-course, trying to avoid colliding into their own shadows; some screeched to a halt for tiny bushes, but failed to recognize huge boulders... we may laugh, but the amount of money and time that was invested in this event was serious.

For the 2005 Grand Challenge, DARPA raised the stakes to \$2 million, and it worked! Stanford Racing Team's entrant, Stanley, safely completed the 132-mile desert course in just 6 hours and 54 minutes! Visit www.stanfordracing.org for more information on Stanley.

The 2007 Grand Challenge still gives away \$2 million, but the difference is that it will be held in more real-world scenarios—in a city, with other cars and traffic lights on the road. We'll keep you posted on how it turns out. The fact is that in the 2005 challenge, five cars were able to finish the race, and this is promising: these cars actually were "thinking" and taking "decisions" on their 132-mile trek, in off-road conditions! If even a single car can finish the 2007 race, we will be very tempted to believe that DARPA's goal of replacing one-third of cars with robotic driven vehicles might actually come true!

A Vision

If cars can already think well enough to navigate in off-road conditions with no prior mapping of terrain, imagine how good they'd be if the route were actually mapped! Is it that hard to imagine a day, maybe less than a decade from now, when you don't need to learn to whistle just to stop a cabbie in New York, or dodge recklessly-driven buses to cross the street in Mumbai?

Imagine just hopping into a car, stating your destination, then sitting back as the car decides by itself what the fastest route to your destination would be—factoring in information it receives via GPS about traffic conditions, accidents (if any), and also the shortest route... except for the fact that people might not like the idea of giving up control to a robot, it all sounds hunky-dory.

Another aspect of cars that might change—if adaptive guidance systems do become a reality—is design. Right now, cars are designed a certain way because things like driver comfort, visibility, aerodynamics, etc., all come into play. What happens when a driver isn't needed? Will we stick to the designs we have or will we change them radically?

Whatever happens, prepare to see some really cool technologies and designs in cars in the next 10 years. Until then, try not to choke too badly on your way to work... and dream on!

robert_smith@thinkdigit.com



Leading The Charge

War is hell, and people die. However, technology can help minimise losses, and Shadab Ansari found a way...

Samir Makwana

even years ago, many brave Indian soldiers sacrificed themselves at Kargil to protect our freedom. Our warriors, who stand along our nation's borders risking life and limb need all the help they can get. It took the ingenuity of a 23-year-old from Lucknow to figure out a way in which tech could save lives on the front line!

Our borders are some of the most treacherous places on earth, and it's hard to spot enemy encampments or track enemy movement; still, soldiers risk their lives trying to spy on the enemy. But what if you didn't need soldiers to do this? A robot could provide accurate reconnaissance without endangering lives...

That's exactly what Shadab Ahmad Ansari thought of when building his invention, Soldier Gear.

Soldier Gear is an espionage robot controlled using a special military suit. It has a camera and microphone on it, which is used to send information about any location. This gear is to

be used in defence warfare when vital information of enemy troops' location and strength are sought.

How much did it cost?

"Though the project was made out of components bought from the scrap market, it still cost me Rs 10,000. Most of the expenses were due to the trial-and-error method I had to use when making the circuits. If I had better knowledge of robotics and circuits, it would have worked out much cheaper," says Shadab.

What made him want to do it?

Shadab reminisces, "I was watching a movie based on the Kargil war. The miserable situation of Indian soldiers depicted in the movie made me want to create something to help them. Since I had already assisted a senior with his project of making a simple robot, I came up with a vague idea of making an advanced robot. I started from scratch-researching robotics on the Net."

Building Blocks

gearboxes of cars, parts of remote controlled toy cars, rotors, relays, batteries of various voltages, a machine belt, a vacuum cleaner hood, rubber bands, and various other everyday items bought from the local scrap market. Shadab actually used commonly-used adhesives as well

Soldier Gear comprises a printed circuit board,



The Robot

The espionage robot resembles an Armoured Personnel Carrier (APC). Its basic task is to go out looking for enemy troops and transmit what it finds in audio-visual format, using AM signals. The robot can operate in varying terrain—land, air and water—and has an arm that mimics the function of a human arm, a camera to see with, and a microphone to record sound.

On the top, the robot has rotor wings, propeller heads and radar, the Ariel Eyeball, and the robotic arm. The base of the robot has a mine detection and deactivation circuit, and mattracks similar to those in an APC.

The Military Suit

This consists of two control units on either arm—the one on the left controls motion and the one on the right controls the robotic arm. The suit also includes LCD goggles and a headphone-mic combination.

The waist belt carries the voice recognition system, batteries, and a signal receiver. The voice recognition system acts as a security device so that only the chosen soldier can control the robot.

The Base Camp Computer

This acts as a monitoring tool for the backend forces and higher officials. It is connected to the robot and gets all the data. It needs at least Windows 98 with Turbo C installed. In case anything goes wrong with the soldier who controls the robot, then the Base Camp Computer can control the robot as well as transfer the control from one soldier to another.

Air. Land. and Sea

Shadab says, "It was tough for me to make the robot fly, initially. Since the entire body is quite heavy, battery consumption would be



The man in his military suit



The creation-his ultimate Soldier Gear

high if I had to make the robot fly. That's why I segregated the robot into an aerodynamically-flying saucer that sits atop the robot."

Another innovative feature added to the espionage robot was the ability to swim. "This wasn't as easy as it sounds. Dip an empty glass into water with the mouth of glass facing down and you will see that the inner wall of the glass stays dry. I applied the same rule for the robot", says Shadab. He modified the body of a vacuum cleaner to make the robot body, and used a large tank to test it. He added propellers (like those used in submarines) to give it thrust. It worked!

Next, he wanted the robot to climb, mainly trees. This would help the robot get higher up and improve its chances of spotting enemy troops. The two mattracks on either side have rubber and spiked grips are used for climbing. When it moves forward, it's the rubber that grips, and when it moves backwards, the spikes grip. So it goes up a tree backwards. The movement of the mattracks on either side can be individually controlled.

The Accolades

The Institute of Electronics and Electrical Engineers (IEEE) veterans Society of India awarded him a certificate and Rs 10,000 for his invention. He has already applied for a patent for his invention at the SIDBI Innovation and Incubation Centre, IIT Kanpur.

The Defence Research and Development Organisation (DRDO) has invited him to demonstrate his invention, but for that he wants to improve his robot using better-quality parts.

The new model will feature a few more functions such as a Global Positioning System and Shadab wants to add inter-connectivity between two or more Soldier Gears, to improve co-ordination and efficiency.

When asked about future plans, Shadab says, "I've finished my B. Tech in Electronics and Communications, but have no concrete plans to go commercial. At present, I seek funds to make the next Soldier Gear better."

Well done Shadab, we wish you success! ■ samir_makwana@thinkdigit.com

The next generation of displays those that go into the true 3D realm is already here Want to ogle Lara Croft's curves in her latest avatar? In 3D detail at that? IO2Technology, a US-based firm, has come out with what it calls the Heliodisplay, and you can actually project Ms Croft into the air and look at her from all sides.

The Heliodisplay is a family of interactive tactile 3D displays that project a floating image in the air, similar to R2D2's projector of *Star Wars* fame. There's no need to turn off the lights either: the Heliodisplay was designed for operation in a well-lit environment.


On the performance end, M2i, the top-end model in the Heliodisplay family, creates an interactive 3D display in thin air using lasers. By interactive, we mean *interactive*. You can move the mouse pointer just like Tom Cruise does in *Minority Report*. No need for special gloves or pointing devices—drag the cursor just like you do

on a touch-screen. The unit ships with a remote for couch potatoes who want to enjoy real 3D interactivity while being too lazy to stand up!

This mesmerising display generates 16.7 million colours and has a maximum resolution of 1280 x 1024. It can project a 30-inch display with an aspect ratio of 4:3. It can be hooked up to a PC, TV, DVD, HDTV, as well as your favourite video game consoles.

We'd recommend that all geeks get themselves one, but at \$60,000, you'll need to start your own Internet scam to be able to afford one!











The 4th Generation Of Wireless



Space.com and LiveScience.com

Technology For Personal And SoHo Productivity

Tech that made it Big in 2006

e Geek's Pickings

In Internet time, we need round-ups to remind us about what happened when. So here's what just happened...

Ram Mohan Rao

ome heads here at Digit fumble when asked to name the Prime... umm, Chief Minister of our own state. But we sure know our E3 and U3 from our T3. So, even as magazines with important-sounding names like "Time" and "India Today" are gearing up for their yearly round-up, covering such topics as... umm... actually, we're not sure... we're doing our own round-up of the year that's been, in terms of what really matters—storage, sound, software, and such-in seven categories.

We've graduated from obsessing over frogs and snails and puppy-dogs' tails, but we're still little boys deep down. We're so innocent, things like terabyte hard disks and potential pod-partypoopers excite us. Here's our list of Stuff You Care About-you can always Google "chief minister of (your) state" later!

STORAGE


Illustration Prayin Warhokai

We've been inching ever so much closer to terabyte territory. And we're more than halfway there: 500 GB hard disks are available at your local store. We knew in 2005 that this would come to pass this year, courtesy perpendicular recording.

That technology was pioneered by Seagate, and as you might know, it promises considerably higher areal densities. In perpendicular recording, the magnetic "domains" that hold the bytes are oriented perpendicular to the plane of the platter, as opposed to the old way, where they were on the plane. Such a seemingly small change paves the way for a goodish upgrade-up to ten times the capacity! The first 750 GB drive shipped this year in May. Kudos to Seagate!

Samsung surprised us with "hybrid" hard drives for laptops: they showed off prototypes in April. These hybrids have 1 GB of Flash goodness, and the drive is asleep most of the timecutting down on power consumption by something in the range of 50 per cent! What happens is, the Flash works while the drive sleeps, and when it fills up, the drive wakes, copies the data, and happily slumbers again.

We're just dying to get our hands on one of these for our Desktops, too! And we won't have to wait long, it seems-January 2007 for the developed world, and sometime later for us Indians.



Digital Tools I Tech that made it Big in 2006

Prices are dropping so rapidly, we're wondering when they'll begin giving out thumb drives for free with hard disks! Capacities have gone up to levels that make us double-check our decimal points: for example, in the RED ONE camcorder we touched upon in our November issue, the



Flash prices are dropping like heavy, over-ripe mangoes

Flash memory is upgradeable to 128 GB!

For thumb drives, 256 MB, which was considered pretty OK in the beginning of the year is a sorry figure now, and any drive below a gig is most certainly small. Two GB is more like it now for any one of us.

The hard drive is inching ever so closer to death. We were happy with 40 GB disks just yesterday, it seems, and how much longer can it take for 40 GB of Flash to become *de rigueur?* And we'll be pretty happy with that much, until...

Until the hard drive catches up again. They're talking about HAMR (Heat-Assisted Magnetic Recording), for instance, which will boost capacities to a gazillion gigabytes or whatever it is we've come to expect.

CELL PHONES

2006 saw cameras on phones go way beyond the VGA and 1.0 MP mark, touching 3.2 MP. Naturally, we're talking affordable models, not those for the rich. March saw an interesting entrant, the Sharp 904SH. It did away with finger-

printing, looking at your face via a second camera instead to decide it's you who's holding the phone.

Next step: video recording. Why not? The SE P990i and the Nokia N93, as examples of what 2006 has had to show off with, support video recording at 30 fps—and video calls over 3G networks. Don't ask us whether these phones have so-and-so feature... yes, they do. And are the cameras good? Yes, they are. Good enough for a band to have recorded an entire video on the N93. To view that video, head to http://music. yahoo.com/ar-20234562-videos--Rob-Dickinson.

Talking about 3G, the latest evolution of CDMA, called EVDO (Evolution Data Optimized) had come



"Cell phone" doesn't do the N93 justice

out sometime in 2005, by network providers such as Sprint, but deployment was much more widespread by the early part of this year. EVDO was there for the asking in several areas such as North America, Australasia, and Japan, offering desktop-like broadband speeds on cell phones and laptops—typically in the range of 1 Mbps and lower; no need for Wi-Fi coverage. Since we don't get that much even on our broadband lines, and since there's no point you getting an EVDO-enabled phone, and since envy is one of the seven deadly sins, we won't go on about how cool EVDO is!

"Designed to be" an oxymoronic "indispensable luxury" as Nokia calls it, the 8800 is one of the latest in the not-so-new series of "lifestyle phones." The emphasis here is on design, the next frontier: the ad goes, "Created for your ultimate pleasure, its graceful looks and seamless functions will leave a lasting impression. Every aspect has been meticulously considered... from the laser-cut curves of its body... this phone is a masterpiece. Let the exquisitely composed ringing tones evoke your innermost emotions." What, a phone created to give us pleasure? That's a new one. The "ringing tones" should evoke our innermost emotions? That's even newer! And here we poor slobs are, with polyphonic ringtones that jar at worst and charm at best!

Along similar, narcissistic lines, the Motorola RAZR V3i Dolce & Gabbana is gold-plated. (For your pleasure, naturally.) You did expect some tie-ups somewhere with design houses of fancy-sounding names, didn't you? Well, we think "Dolce and Gabbana" is as fancy-sounding as it gets. Expect more of this neo-urban phenomenon in 2007!

And yes, the next "version" of Bluetooth—UWB (Ultra Wide Band) promises 40 Mbps to 1 Gbps transfers—and though people are asking if UWB will soon be coming to a cell phone near you, we wonder if we even need such speeds, but then again, someone will call us stupid in '07 or '08 for having said this.

PORTABLE MEDIA PLAYERS

If 2005 was the year of the pods and their clones, 2006, too, was the year of the pods and their clones. Only, the pods had grown screens. No, actually, it wasn't a revolution or anything: they'd had screens before, but 2006 saw them become much more part of standard equipment.

You know you're in an age of something when more of that something doesn't strike wonderment: today, new, convergent gadgets

Power Ready Notebook Cases TC1900BBN



Ballistic Nylon

Mobile Device Pockets



Travel Power Adapter TPA90DCI

With APC's Travel Power Adapter in your Power Ready Notebook Case, you can simultaneously charge a mobile phone, handheld PDA and laptop from a single sirplene, car or mains power outlet.

Take Charge...with



For more information, call Toll Free Helpline No. 1800 4254 877/272 or Email: indiainfo@apcc.com Web chat: www.apc.com/in

don't make us go "wow." Product after product came out this year only to have us mull ponderously over the spec sheets rather than go "wow." If we saw FM and AM radio on a portable media player, we took it in our stride, and lived our lives.

As of today, when you go looking for a personal media player (PMP), it's pure mix and match. Tick-mark the features you want and there's a product waiting for you. A 100 GB disk device with no screen and with FM radio, which can play back video and record TV and has a remote. Something with a 3.5-inch TFT, which is an MP3 and MP4 player, DVD recorder, e-book reader, and a photo album. Perhaps it's got a camera as well. It's all good.

With hard drives being the biggest consumer of power in these gadgets so typical of



For the zillionth time, we ask: will the Zune kill the iPod?

2006, and with Flash all poised to get bigger like we said, all we can expect is more battery life—the most obvious bottleneck to ultimate portability. Flash apart, too, the batteries are getting better—various i-things from a company called iLuv boost the iPod Video's battery life to something that would have sounded ludicrous last year—50+ hours!

You've heard quite enough about Zune, we presume, and how it'll create wireless communities of music-oriented people. But this is an official year-end report, so we can't leave the Zune out—Microsoft finally got in. As of this writing, the jury's still out on "iPod-killer or still-born." Then someone "attacks the Zune—For Good Reason," in the 2,128,319th such blog post. Why is everyone writing so much? It's just a PMP, and yet, the Internet is still agog with iPod vs. Zune.

Or is it just a PMP? Turns out it's not! Going by the Xbox roots of the gadget, it'll probably

As of today, when you go looking for a personal media player, it's pure mix and match be more... one indication is that the Zune could be part of Microsoft's Live Anywhere network. Zune might therefore extend the PMP into the gaming realm. And what is Live Anywhere? Space doesn't permit a full discussion, but Live Anywhere is about accessing online games as well as digital multimedia "anywhere," whether on Xbox 360, Windows Vista, and... probably Zune. You get something called a "gamertag," a set of "achievements," and a "list of friends." These are synced between devices, and one player on an Xbox 360 and the other at a PC can play each other as easily and seamlessly as two players at two Xbox 360s.

Getting all newsy, "Will The iPod Fight Back?" is our question. There's supposedly an iPod with a touch-screen in the works (it's rumoured to be released next year). Apple has been hiring game programmers as well for the iPod, and NVIDIA recently announced it will be supplying video chips for the iPod—so 3D gaming on the iPod may not be far away, either.

Touching upon the Archos 04 series, these are ridiculously-multifunctional do-it-alls. The Archos 604-WiFi gives you Web access via the Opera browser, a touch screen, a widescreen display, audio and video recording, an inbuilt speaker, and can be used as to stream movies and music. Optionally, it can record TV, and it is also IPTV-compatible. And it can be used as a camcorder. Etc., etc., etc., etc.

Those et ceteras define PMP evolution in 2006.

OPTICAL MEDIA

When we spoke about the Blu-ray / HD-DVD war in *The Battle Of The Blue*, in our December 2005 issue, there were several "D"s wanting to come up. We thought China would do something about its EVD (Enhanced Versatile Disc). Somehow, things seem not to have worked out, and it's hardly in the news now. Blu-ray and HD-DVD have, of course, arrived, as expected, on-time. Blu-ray, in fact, has even made it to Indian shores, with the recorder priced in the range of half a lakh.

It's happening because of HD movies, of course, and when you realise what Blu-ray discs will be used for besides backups—about six hours of HD movies on a 50 GB Blu-ray disc—suddenly, the capacity doesn't seem so mammoth any more, and it seems like a virtue has been made of a necessity.

March, Toshiba launched the world's first HD-DVD player in Japan, beating Blu-ray to market, and also the first laptop to feature an HD-DVD drive. April, Toshiba's players hit US store shelves. Later, in May, Sony unveiled a line



Mobile Surge Protectors PNOTEPROC6 & PNOTEPROC8

- Catastrophic Event Protection
- Data line Protection
- Lightning and Surge Protection
- Multivoltage Design (only in PNOTEPROC8-EC)
- Available in 2 pin and 3 pin configurations
- 2 year warranty

Take Charge...with



For more information, call Toll Free Helpline No. 1800 4254 877/272 or Email: indiainfo@apcc.com. Web chat: www.apc.com/in

Blu Ray: The real point is, the readers came, the recorders came, a few titles came. But nothing really seems to have come of it...

of notebooks, the first to include a Blu-ray drive: the Sony VAIO AR can display movies at full 1080p resolution. September, Panasonic unveiled the world's first Blu-ray Disc (BD) recorders. These support both BD-RE (recordable) and BD-R.

Now, they were planning hundreds of movie titles for Blu-ray by year's end, but that's hardly happened. The titles were few and far between, hardly compelling reasons for getting a player: August 31, MGM Home Entertainment announced four BD releases slated for release in November. Twentieth Century Fox, too, announced its first Blu-ray releases the same day. November, Twentieth Century Fox released X-Men: The Last Stand on BD.

The real point is, the readers came, the recorders came, a few titles came. But nothing really seems to have come of it. Why would one invest in an (expensive) Blu-ray laptop for backups? Or for a few movies? And what if Blu-ray turned out to be the wrong choice? When would the right time to upgrade be? Or, what if a new format were to trounce the other two?

That new format might well be HVD, Holographic Versatile Disc. We've spoken about holographic storage technology several times before, and now we find there's even an HVD Alliance (www.hvd-alliance.org). A TB of data on a regular-sized disc. Twenty times Blu-ray's capacity.

Why not just wait for HVD? The future's anything but crystal-clear.

DISPLAYS

"Booming sales of flat-panel television displays is leading to unprecedented research and development in the sector with the promise of new technologies designed to capitalise on market demand." That's from a business news article, and pretty much sums up 2006 where displays are concerned.

From a forum: "I feel that LCoS and DLP both have better pictures than Plasma or LCD sets. The picture just seems warmer." Typical 2006. Too many choices. Everyone's being too subjective. In fact, the LCD vs. Plasma battle seems never-ending—just try Googling "lcd plasma" and you'll get 14 million results as of this month—which is certainly indicative. ("crt lcd" gives only a million and a half!)

2006 was the year of choices; the year of new technologies, as in new technologies being advertised and sold; and in India, the year of the LCD beginning to gradually replace the CRT. 2006 was also the year of widescreen making it big. Even big made it big: the idle rich in India were able to shop right here for huge displays.

Even we simple folk had 20-inch and 24-inch flats-screen aspirations.

So what are all those choices we're talking about? As of today, if you want to buy a display, you can choose between CRT, LCD, LCoS, DLP, SED, and Sony's offering, SXRD.

One thing that mildly surprises us is that nobody seems to be doing anything to make CRTs—even flat CRTs—any better!

Now consider ad pitches like "virtually no motion artefacts or image streaking." "Strikingly clear, non-pixelated images with perfect geometry." What are these for? Any of the above-mentioned technologies, is the answer! Well, LCDs do suffer from streaking, but the degree has been decreasing so rapidly, LCDs are now a very viable option for gaming, too.

Space doesn't permit a technical discussion of the different technologies, so here's about Sony's SXRD. We can't lay our hands on one, so all we can say is... over 2 million pixels per panel mean superior clarity. Smooth, film-like images are possible: there's a true sense of depth and dimension. Watching sports is like looking through a skybox window.

That was from an ad... we did that just to show you that they all seem to be saying the same thing! "Choices" certainly is the buzzword in 2006 display technology—apart from, of course, "HD."

So what do we do apart from gawk? A few things. First, remember that graphics cards and gaming consoles are sporting HDMI (a high definition, digital interface, with a single cable for video and audio), so you can use your LCD panel to its full potential. Second, remember that you



Sony's SXRD technology has gotten videophiles drooling



Portable Power Inverter PNOTEAC150-ECA

- Automobile Adapter Plugs directly into your car's cigarette lighter.
- Airline Adapter Plugs directly into airline's seat power receptacle
- Automatic Shutdown Protects your car's battery power from fully draining.
- . Dual Status Indicator LEDs Alerts you to the unit's power status.
- . Built-in circuit protection from surges and spikes.
- 1 year warrant



Take Charge...with



or more information, call Tall Free Helpline No. 1800 4254 877/272 or Email: indiainfo@apcc.com: Web chat: www.apc.com/in

might want to upgrade to a good-quality display panel soon, because Vista will demand it (we know you'll upgrade anyway). And third, take comfort in that essential fact of human nature: you get used to what you have.

PROCESSORS

Multi-core is the new gigahertz, at least in warspeak. Dual-core was a fancy term even in mid-2005; in 2006, dual-core processors became so cheap, it made no sense to go with a single-core any more. Dual-cores, once thought of as hype, turned out to give significant performance gains when multi-tasking, and even with single tasks like video encoding.

Four cores on a chip: very welcome indeed!

And why stop there, once the first power of two had been breached? Intel's quad-core Xeon 5300 and Core 2 Extreme QX6700 were unveiled in November, making it to the second power much before AMD. Some software—such as Adobe Premiere Pro—can already take advantage of four cores, but as you'd expect, there are far fewer such programs than can put two cores to good use. The QX6700, however, in tests, showed it could spread the workload

The CPU and GPU are engaged in some major billing and cooing

when handed two or three processor-intensive tasks. Enthusiasts—those of the deep-pocketed persuasion—were happy.

AMD will reveal their own quad-cores—currently called "Barcelona"—sometime in mid-2007, so there's no reason to get excited yet. But anyway, AMD is never to be left behind, as the phrase goes, and has figured out how to offer bleeding-edge performance by placing two Athlon 64 dual-core chips in one machine: the "4x4", which will probably have begun shipping by the time you read this.

The big surprise merger of the year (apart from Google and YouTube) for us was, of course, AMD taking over ATI. The effects? Delightful twists in the AMD/Intel saga, of course. "Fusion" technology is already in the works: this new kind of processor integrates CPU and GPU at the silicon level, which could mean... a lot of things. Better frame rates, anyone?

Perhaps more than that. AMD indicated that it is developing more than just one CPU/GPU platform, which will make for "step-function increases in performance-per-watt relative to today's CPU-only architectures." In press releases, AMD didn't describe the new chips as high-end graphics solutions, but as solutions that provide the "best customer experience." Fusion is expected to debut in late 2008—quite a while off, so no point getting excited, again.

But they're already talking about "Stream computing" for now. From the new ati.amd.com: "Introducing the AMD Stream Processor—the first, dedicated, GPU-based solution to address the needs of high-performance computing users. Featuring the AMD R580 GPU, and a 1GB memory buffer... the AMD Stream Processor... (enables) the most direct access to GPU resources in the industry."

Yes, the CPU and GPU are engaged in some major billing and cooing. GPUs are taking on a more generic role—you can already offload calculations onto the GPU, which could traditionally only be done on the CPU. For example, Stanford University has announced new software that will enable the use of graphics cards—not just CPUs—in their Folding@Home distributed computing project. (See We Want You, Digit, November 2006.)

Breaking away from the powers-of-two rule, Intel is talking about an 80-core CPU. They call it a "terascale research chip": 80 cores on one piece of silicon. Who'd need that and why is a question for another day, another year. Will the GPU become a core—or a few—on the CPU? Or the other way round? Who's to tell?

Universal Notebook Battery

- · Compatible with most laptop computers
- · Selectable output voltage
- Weighs less than 750 gram
- 4 to 6 hours of runtime
- · Recharges in less than 3 hours
- 1 year warranty



Mobile Power Pack UPB10



- Power your PDA, Mobile Phone, IPod or any mobile device direct into a USB port
- 1 year warranty

Take Charge...with



For more information, call Tall Free Helpline No. 1800 4254 877/272 or Email: indiainfo@apcc.com Web chat: www.apc.com/in

OPERATING SYSTEMS

It's been an eventful year, well filled-out with people gushing over Vista all through its (very) public beta testing programme. Overall, a good idea for the big M—with the whole community getting in on testing, more bugs have been reported and fixed than would ever have been with in-house testing.

As we write this, the news is all over—Windows Vista has "gone gold"—it's ready to hit the markets in the end of January, and anticipation fills the world.

Vista comes with a whole lot of bells and whistles—notably the pretty Aero interface—beyond that, the Vista user experience is going to be much friendlier, and the new ReadyBoost feature will let you use your flash drive to kick up performance as well.

There are still plenty of kinks to be ironed out—especially the impact on gaming performance and the ongoing battle with antivirus companies over the blocked kernel—but 2006 was easily the Year of Vista, for not a month passed by without it being discussed.

The Linux population hasn't been resting either. The ever-increasing popularity of the newbie-friendly Ubuntu has given hope to the community—perhaps there's a lasting place for Linux on the desktop after all. GNOME seems to have taken the lead in the battle of the Desktop Environments, with both SuSE and Fedora Core (which formerly came with KDE) switching loyalties.

To combat the growing threat of Aero being overly pretty (huh?), Novell came up with their own 3D Desktop—called XGL, it brought an OpenGL-based prettiness never before associated with the Penguin. You can now flip between desktops on a cool 3D cube, in addition enjoying to a truckload of special effects with your windows.

Apple went the Intel way, and naturally, Mac OS

X followed. The x86 compatible OS X Tiger meant a lot to hackers (not the malicious kind), who went about happily installing it on their PCs for dual-boot joy, which also led to the release of BootCamp—Apple's way of saying "Don't hack, just use this to get XP on your Intel Mac". Genius!



Vista's not all about eyecandy, but it does well in that department

Rounding It Off

Excitement is accelerating exponentially, if that were possible. We're hedging our bets on the idea that exciting though 2006 was, '07 will be more so. (The extra broadband we're going to get will help.) The general idea is, time today is Internet time. At this rate, there's got to be a new law to state that each period of time will appeal to the geek's will, wish and wisdom more than the previous one did.

ram_mohan@thinkdigit.com



We test the latest hardware and software products available in the market

GeForce 8800GTX

Unified Shaders On A Rampage!

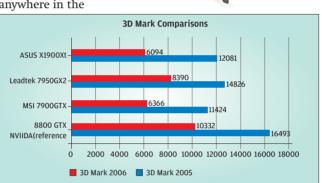
The NVIDIA G80 (8800GTX), with 128 Shader units, is the first DirectX 10 compatible graphics card ever. The card sports an attractive-looking cooling solution well in keeping with such a large card (it's 11 inches long). Testing saw the card running a bit hotter than the G70 and G71 series. It ran at 80 degrees under load; the G71 had rarely crossed the 60 degree mark!

The G80 has 768 MB of GDDR3 memory (1.8 GHz). F.E.A.R. saw a staggering 150 fps at 1024 x 768 with 4x

RATINGS	
Performance	****
Features	***
Ease of use	***
Overall	***

Antialiasing (AA) and Anisotropic Filtering (AF) enabled. Similarly, *Prey* saw just over 202 fps at 1280 x 1024, at the highest settings.

For now, this is the fastest DirectX 9 card ever! Did we mention it supports SLI as well as Quad SLI? ATI's response—the R600 is highly anticipated, and if it's anywhere in the



performance region of the G80, we should be getting a lot more realism in our games a whole lot sooner than we could've imagined!

Specifications

681 million transistors; 128 shader units (Unified Shader Architecture); 575 MHz core speed; 1350 MHz Shader speed; 1800 MHz memory speed (GDDR3); 384-bit memory architecture

Contact: NVIDIA Corporation
Web site: www.nvidia.com

Razer Pro Click V1.6 and Pro Pad

A Professional's Delight

The Razer Pro Click is a 7-button, 1600 dpi mouse targeted at designers and engineers who need to work with graphical software with

pinpoint precision.
It's shaped to
perfectly fit
your palm.
The Pro
Click lets
you set
sensitivity
on the
fly, using
one of the

buttons and smooth scroll wheel. All the buttons can be

RATINGS	
Performance	****
Features	***
Build quality	****
Value for money	****
Overall	***

assigned custom functions using the bundled software.

The Pro Pad that comes with it has two surfaces—one for better gliding speed, and the other for better control over the pointer.

This is a precise mouse, and reduces fatigue caused by prolonged use.
Recommended for professionals, and at Rs 4,050, it's certainly worth the money.

Specifications

USB 2.0; 1600 dpi resolution; seven buttons; on-the-fly sensitivity adjustment

Contact: Razer (Asia-Pacific) Pte Ltd Phone: 0065-6224335 E-mail: terence@razerzone.com Web site: www.razerpro.com Price: Razer Pro Click v1.6 Rs 2,700; Razer Pro Pad Rs 1,350

A-DATA Oriental Elite 512 MB

Scorcher From The East

A-DATA is a well-known name in computer memory and Flash drives. The Oriental Elite is a family of fast Flash drives with an artistic touch and customisable design. As the name suggests, the design of the drive is very "oriental," and you can slide the plastic casing out and change the faceplate to your liking—it comes with two different faceplates you can use.

This drive comes bundled with a USB extension cable and a mini-CD with utilities that let

RATINGS	
Performance	****
Features	****
Build quality	****
Value for money	****
Overall	***



This is the fastest Flash drive we have tested thus far! It took just 8 seconds to copy a 100 MB file using the USB 2.0 interface.

At a price of \$21 (Rs 990), this is a perfect gift for tech-savvy art fans.

Specifications

512 MB capacity; USB 2.0 interface

Contact: KMI Business India Ltd Phone: 022-30224715 Web site: www.adata.com.tw Price: \$21 (Rs 990)













Acer AL1916W

A Middling Widescreen

cer's AL1916W is a 19-inch Awidescreen monitor with a resolution of 1440 x 900. Aesthetics have been kept in mind-the AL1916W is quite slim with an attractive bezel. The only sore point is the extra space used by the control buttons on a small panel of their own, which juts out at the bottom of the screen. Acer also excludes DVI connectivity here—all you get is a single D-Sub connect, an absolute crime considering 90 per cent of today's graphics cards support dual DVI connects!

The AL1916W didn't do very well in our gamut of display tests-we noticed ghosting effects while gaming and some colour overlapping. It performed decently with regular applications, however. To be honest though, most users won't be aware of the ghosting-it's quite subtlebut it's there!

RATINGS

Features

Overall

Build Quality

Value for money

All said and done, at Rs 14,999, the AL1916W is a Performance decent monitor, but there are others out there who deserve a more approving nod. And then there is the sorely missed DVI input.



6-bit TN (twisted nematic) panel; 19-inch widescreen: 16:10 aspect ratio: maximum resolution 1440 x 900; contrast ratio 700:1; brightness 270 cd/m²; 5 ms response time; D-Sub connectivity

*** Contact: Acer India Pvt Ltd **1 Phone: 00918025219520 *** E-mail: raiesh aivar@acer.co.in *** Web site: www.acer.co.in *** Price: Rs 14,999

AOC LM925

The Office Workhorse

The LM925 is a nonwidescreen TFT with analog (D-Sub) and digital (DVI) connectivity. Our biggest gripe was the rather plain-jane, bulky stand, and the dull black finish. Pardon us for these frivolities, but we do like sleek curves (on our LCDs, too).

This panel clearly isn't for gamers—we had problems in most games, particularly during indoor scenes and dark areas—this smacks of poor contrast ratio. Movie-watching wasn't the experience it was supposed to be either—there is noticeable ghosting.

The LM925 is targeted as an office monitor, and it



delivers to that end. At Rs 14,500, it's a good buy for the corporate; the homeentertainment segment needs to look elsewhere.

Specifications

Maximum resolution: 1280 x 1024: contrast ratio: 500:1: response time: 8ms; brightness: 270 cd/m²; power consumption: 55 W; pixel pitch: .294 x .294 mm; **VESA** mount

Contact: TPV Technology India Phone: 0124-2806116 / 17 E-mail: info@in.aocmonitor.com Web site: www.aocmonitor.co.in Price: Rs 14,500

RATINGS	
Performance	***
Features	***
Build Quality	***
Value for money	***
Overall	***

Apple iPod Nano 4 GB

Except For The Earphones...

The new iPod nano features a vivid LCD screen-useful for viewing photos. Its good looks are backed up by the superbly intuitive interface, driven by the ergonomic click-wheel. It is Flash memory-based, which means skip-free music and a tremendous saving on battery power-it played for almost 15 hours, which is actually better than the claimed battery life.

The bundled earphones need serious looking intothough the treble is crisp, the bass is disappointing even with the bass booster on. Also, there is no FM radio or voice recorder.

It appears as a USB mass storage device when you connect it to your PC, so you can carry around your data.

The rated capacity is 4 GB. but it only gives you 3.7 GBthe rest is for the firmware. You need iTunes to transfer songs to the playlist.

Frills include Outlook address book synching, games, and a stopwatch. Get a good set of earphones and vou won't regret having bought this one.

Specifications

4 GB Flash memory: audio format: AAC; 1.5-inch colour LCD; earphones; USB 2.0 dock

RATINGS	
Performance	****
Features	****
Ease of use	***
Value for money	****
Overall	****



Contact: Apple Computer
International Pvt Ltd
Phone: 1800-425-4683
E-mail: indiainfo@asia.apple.com
Web site: www.apple.com
Price: Rs 13.200

Nokia E70

"The Best Of Both Worlds"

Here's a full-fledged corporate companion with Communicator-like features, sporting an extremely crisp screen, excellent for browing!

For a business cell phone, the E70 has a very good MP3 player, though Nokia bundles only a single earbud with this one. A 2-megapixel camera is included. In keeping with its business audience requirements, the E70's got a 1150 mAh Li-ion battery—plenty of talktime!

The E70 can be funky and suave—the best of both worlds!

Specifications

S60 version 9.1; weight: 127 gm; 24-bit colour screen (352 x 416); QWERTY + regular keypad; 75 MB internal memory + miniSD expansion



Contact: Nokia Phone: 30303838 (Nokia Care) Web site: www.nokia.co.in Price: Rs 24,839

RATINGS	
Performance	***
Features	****
Build Quality	***
Value for money	***
Overall	****

SanDisk Sansa e260 4 GB

Good Features, Great Price

This 4 GB flash memory-based player has many features crammed into its beautiful black exterior. The e260 is built rugged, with a scratch-resistant alloy back. The screen, however, is quite susceptible to scratches. It is sleek, but not as much as the iPod nano.

The 1.8-inch, bright TFT LCD displays 65K colours, but has an extremely narrow viewing angle. Along with music, you can also view JPEG, PNG, GIF, BMP, and TIFF images. Video transcoded using the bundled application can also be viewed.

The animated GUI is very well made and easy to use. The control wheel glows blue while in use, is

RATINGS	
Performance	***
Features	****
Ease of use	***
Value for money	****
Overall	****



quite ergonomic, and makes navigating the interface very easy. The buttons are a bit stiff, and you will more often than not suffer from sore fingertips.

There are two modes of USB connectivity: MTP to sync with WMP, and MSP to

Contact: Rashi Peripherals Pvt Phone: 022-67090909 E-mail: naviderc@rptechindia.com Web site: www.sandisk.com Price: Rs 13,995

Pinnacle-to-go

Watch, Capture, Enhance, Enjoy!



Pinnacle-to-go is an external TV-Tuner that sports a flashy, diamond-shaped look.

Picture quality is very good, with little noise.
Thanks to the S-Video input, Pinnacle-to-go makes it easy to capture, preserve and enhance AV content from analogue and digital camcorders, digital cameras, and even TV.

With the bundled Pinnacle Studio QuickStart, video editing is easy. The Pinnacle MediaCenter PVR software turns your ordinary PC into a Media Center PC, complete with a full-function remote control. Convert analogue video footage, photos, and TV shows to digital. You can also edit videos and add exciting effects and music. To top it all, you can encode video to a variety of formats to be able to watch it on a DVD Player, Apple iPod, Sony PSP, or TV.

Creating DVDs from home videos to give your friends and family has never been easier. The highspeed USB interface provides for easy connectivity to the PC. The only feature missing is the ability to connect directly to a CRT, but we're not complaining.

Specifications

TV signal: PAL, NTSC, SECAM; connecting ports: Coaxial, S-Video; recording formats (TV-Tuner): MPEG-1/2/4, DivX; software video formats: Input: DV, AVI, MPEG-1/2/4, DivX, WMV, non-encrypted DVD; Output: VCD, SVCD, DVD, DV, AVI, DivX, RealVideo 8, WMV9, MPEG-1/2/4

Contact: Pinnacle Systems, Inc. Phone: 09811904809 E-mail: adey.extern@pinnaclesys.com Web site: www.pinnaclesys.com Price: Rs: 5,500

RATINGS	
Performance	****
Features	***
Ease of use	****
Value for money	***
Overall	****

show up as a USB drive. A microSD slot augments storage capacity.

Battery life is long—something every traveller will like; it lasted a total of 19.5 hours with continuous MP3 playback! Another good thing is that the Li-lon rechargeable battery is user-replaceable. The decent earphones complement the e260 well.

There are the usual frills such as FM radio, Line /

voice recording, and media functions such as playlists, shuffle, and seven presets. At its price, the SanDisk Sansa e260 is a good bargain!

Specifications

4 GB capacity; 1.8-inch TFT LCD; microSD slot; USB 2.0; MSP/MTP functionality; audio formats: MP3, WMA, and WMA-DRM; photo formats: JPEG, PNG, GIF, BMP, and TIFF; video format: proprietary

Kaspersky Internet Security 6

Russian Fortification!

With Kaspersky
Internet Security
(KIS), the anti-virus
pioneer now offers a
complete security
solution for your PC. KIS
consists of the trusty antivirus, anti-spyware, antispam, firewall, and a
proactive defence system.
It has a very simple and
neat interface that lets
you tweak it to your
satisfaction.

The powerful file scanner is highly customisable. It skips files that have remained unchanged since the last scan, speeding up scanning.

The e-mail scanner supports most popular POP3 and IMAP e-mail clients. E-mail scanning is excellent, and in our test, it eliminated all suspicious attachments. The antispam feature is also good; identification of false positives can be reduced to a great extent by training the spam filter.

Anti-hacker, the firewall, blocks attacking IPs and bans the address for a certain period of time. Anti-Hacker puts all system ports into stealth mode, in effect making the



PC invisible to the outside world.

Virus definitions are updated very fast, almost once every hour. KIS is light on system resources, except when certain applications try to access the Net. A one-year license costs \$59.95 (Rs 2,850) and has a "No risk, no questions asked" moneyback guarantee.

Contact: Kaspersky Lab Web site: www.kaspersky.com Price: \$59.95 (Rs 2850) for a year

RATINGS	
Performance	****
Features	****
Ease of use	****
Value for money	***
Overall	***

Perfect Keyboard PRO

Now, Program Your Keyboard!



 $\mathbf{B}^{ ext{ored}}$ of typing the same phrases again and again? Why not let the computer take care of repetitive things like these? Perfect Keyboard is a great time-saving Windows utility. The program allows you to create a file of frequently used phrases, paragraphs, e-mail addresses, macros, scripts, etc. and use them in applications by just typing in short abbreviations. You can even configure hotkeys to do the job.

Perfect Keyboard supports recording macros, and thanks to the easy-to-use Wizards and visual editing tools, you can create macros without any programming skills. Using its scripting language, this program gives you access to even more powerful features—insert time and date, activate a window,

launch applications, manage files and directories, work with the clipboard, download files, format text and more.

You can use it for filling forms automatically, using macros for HTML constructions, launching multiple programs from a hotkey, automate e-mail correspondence, e-mail taglines, customer support phrases—the possibilities are endless.

The 30-day trial of Perfect Keyboard PRO is on this month's Utilities CD, and can be bought for \$29.95 (Rs 1,400), while the LITE version is available for \$19.95 (Rs 950). For programming geeks, there is an Advanced Scripting Edition of the software, available at a steep price of \$75.95 (Rs 3,600).

Contact: Pitrinec Software Web site: www.pitrinec.com Price: \$29.95 (Rs 1,400) (PRO version)

RATINGS	
Performance	***
Features	****
Ease of use	***
Value for money	****
Overall	***

Acronis True Image Home 10.0

Your Lifeline In A PC Crash

This is a disk imaging backup software that lets you create an image of your hard drive, including the OS, applications, user settings, and all other data. If your PC fails to boot after a crash, you can use this image to revive it to a working state without reinstalling Windows. You can easily restore data even if you accidentally delete it.

True Image is not just any other imaging backup solution. In addition to a complete system restore, it can restore individual files



and folders in a matter of minutes. True Image can create backups on almost any storage device—local hard drives, network drives and removable media drives, as well as CD-R/RW, DVD-R/RW, DVD+R/RW, magneto-optical, and Iomega Zip and Jaz drives.

The Acronis Secure Zone is a special partition on the hard drive where images can be saved. This is completely invisible to the operating system and all applications. You also have the option to choose a backup mode from full, incremental and differential. Backup to FTP is another convenient feature for travellers, since they can access their backup archives from any location where an Internet

connection is available. The Windows application backup lets you roll back after an unsuccessful application setup, and you can also search for files in the image archive just like in Windows Explorer. Buy it for a steal at \$49.99 (Rs 2400) and kiss your data worries good-bye!

Contact: Acronis, Inc. Web site: www.acronis.com Price: \$49.99 (Rs 2400)

RATINGS	
Performance	****
Features	****
Build Quality	****
Value for money	***
Overall	****



WINDOWS XP

o matter how much we deconstruct it, there's so much to Windows that we haven't let discovered. This month: random tips to (what else) enhance your experience, and how you can use Registry hacks without actually using the Registry.

Illustrations Harsho Mohan Chattora

Pretty Folder Pictures

We all know that images within a folder show up in the thumbnail view of the folder, but what if you want only one of these images to show up? Just rename this image to folder.jpg (folder.gif works too)! Even better, if you do this for your music collection, Windows Media Player will load this

image as album cover art if you've disabled visualisations.

No More Admin Shares

By default, Windows shares your all drives (C: shared as C\$, D: as D\$ and so on) so that you can access them over the network using your administrator password. However, if you're the paranoid kind or need to share your admin password with your colleagues from time to time, you might want to turn this off. You can do this using the Sharing tab under the drive's properties, but the shares are enabled again after you restart. For the permanent solutions, open the Registry Editor (Start > Run > "regedit" > [Enter]) and navigate to HKEY_



Give folders a thumbnail

LOCAL_MACHINE\SYSTEM\CurrentCon trolSet\Services\LanManServer\Parame ters. Right-click in the right-hand pane and select New > DWORD value. Call this DWORD "AutoShareWks", and assign it a value of 0 (which it should be by default). Restart your PC for the change to take effect.

Remove The Shared Documents

Hate the "Shared Documents" icon at the top of your My Computer window? Instead of trying to figure out why this bizarre "feature" was needed, here's how you can be rid of it: open the Registry Editor (Start > Run > "regedit" > [Enter]), go to

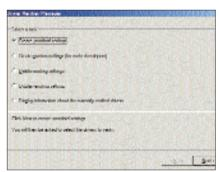
HKEY_LOCAL_MACHINE\SOFTWARE\
Microsoft\Windows\CurrentVersion\Ex plorer\My Computer\NameSpace\
DelegateFolders, and delete the sub-key (it looks like a folder) called {59031a47-3f72-44a7-89c5-5595fe6b30ee}. You should see the effect immediately.



My Computer, as it should be

Track Down Naughty Drivers

While you rarely see a BSOD with Windows XP, the few times they do crop up are usually due to misbehaving drivers. To see which of these (if any) is causing your problems, use XP's unsung Driver Verifier (Start > Run > "verifier" > [Enter]). In the first screen, select Create Standard Settings and move ahead to select which drivers to verify. Once



The Driver Verifier identifies broken drivers

you've done that, you'll need to reboot to let the Verifier do its job. If a driver is indeed your problem, then you'll get a blue screen during the booting process which will tell you which driver it is. If your PC boots fine, then your problems lie elsewhere.

To reset the verifier, do **Start > Run > verifier /reset > [Enter]**.

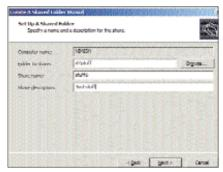
| Share Folders With Ease

If you've got a large number of folders you want to share on the network, navigating to each one of them and going

Digital Tools | Tips & Tricks

into their properties and changing them one by one can be quite a nuisance. Even sharing can be as simple as "Next, next, and next" with the Shared Folder Wizard (Start > Run > "shrpubw" > [Enter]).

You can even set share permissions right there, so there's no need to go back to those shared folders for additional settings. Just remember to check the "Run this wizard again" box at the last dialog if you want to move on to the next folder.



Use the Sharing Wizard to share many folders

Speed Up With A USB Stick

If you've got yourself a large USB Flash drive (at least 1 GB, preferably 2), you can move your system's page file onto it for significantly better performance, because accessing flash memory is typically faster than your average hard disk.

You should also optimise the Flash drive for performance-right-click on it in My Computer, select Properties. Go to the Hardware tab, select your Flash drive and click Properties. Under the Policies tab, select "Optimise for performance".

A couple of caveats: Firstly, if you remove this drive while Windows is running, you could cause it to crash, so be careful there. Secondly, Flash drives are good only for limited read/write cycles, so this approach is definitely going to eat into its lifetime. Use this tip only for when you really need the performance boost rather than as a permanent solution.

Bad Doggie!

The Microsoft obsession with annoying animated characters didn't end with the demise of Clippy-here's how you can get rid of the animated dog that turns up every time you want to search

In the search window, click Change Preferences > Without an animated screen character.

Furthermore, to get back the Windows 2000-style search window, go to Change Preferences > Change files and folders search behaviour and select Advanced. Finally-sensible search.

Tune ClearType

With XP, Microsoft introduced ClearType, which improves the quality of fonts displayed on your screen, especially if you're using an LCD monitor. However, the results on CRT monitors were a tad disappointing. However, with a little finetuning, you can get satisfactory results too. Just visit www.microsoft. com/typography/cleartype/tuner/Step1.as px using Internet Explorer to start up the ClearType Tuner. The site will ask you if vou want to download the ActiveX control. Accept it and go through the necessary steps to get the best ClearType setting for you. Alternatively, you could get the ClearType Tuner powetoy here: www.microsoft.com/typography/ClearTy

pePowerToy.mspx

Trash Files With Crowded Desktops

If you want to drag a file to the Recycle Bin, but have too many windows open, just drag the file to an empty area on the taskbar-the windows will all minimise, giving you free and uninterrupted access to the Recycle bin!

Start > Run Shortcuts

Use these shortcuts in **Start > Run** to get to your configuration tools faster in Windows XP Professional:

compmgmt.msc

devmgmt.msc diskmgmt.msc dfrg.msc fsmgmt.msc gpedit.msc lusrmgr.msc perfmon.msc secpol.msc services.msc

Computer management console Device manager Disk management Disk defragmenter Shared folders Group policy editor Local users and groups Performance monitor Local security settings Manage services

AVOID THE REGISTRY

You don't really need the Registry Editor or third-party tools for every single tweak you want to make to Windows. If you're using XP Professional (sorry, Home Edition users), the Group Policy Editor (Start > Run > gpedit.msc > [Enter]) hides an obscene number of settings that you can use to control your PC. If you're a domain administrator, these settings affect all users under your domain. Here are some of its finest:



The mother of all configuration tools

Customise IE's Look

You'll find these settings under User Configuration > Windows Settings > Internet Explorer Maintenance > Browser User Interface. Here you can add your own title to the IE title bar, change the icon on the top-right corner and even add your own custom toolbar buttons!



Changing the IE title text is just one of the settings you can customise



Clear The Page File On Shutdown

This setting may or may not improve your system's performance (it depends on your usage patterns), but it does provide relief to the paranoid. Your Windows swap file may contain unencrypted text, including passwords, that could be exploited by interested parties. To delete the file when you shut down your system, you'll find a setting under Computer Configuration > Windows Settings > Security Settings > Local Policies > Security Options called "Shutdown: Clear virtual memory pagefile". Double-click this, select Enabled and click OK. Your shutdown time will increase marginally, though.

No More Windows CD

To avoid the hassle of hunting down your Windows XP CD every time you want to restore a system file (Windows File Protection at work) or add and remove components, just copy the entire thing to your disk and modify a setting in the Group Policy Editor. Navigate to Computer Configuration > Administrative Templates > System. On the right-hand pane, you'll find "Specify Windows installation file location". Double-click this, select Enable, and enter the path to your Windows XP setup file. You can even point it to a network path on your office LAN, so you don't have to run to your system admin every time Windows wants the installation CD.

Disable Windows Key Shortcuts If (for whatever reason) you want to prevent users from using shortcuts like [Windows] + [E] and so on, navigate to User Configuration > Administrative Templates > Windows Components > Windows Explorer and enable the

"Turn off Windows + X hotkeys" setting.

No More System Tray

You'll find this setting under User Configuration > Administrative Templates > Start Menu and Taskbar. Double-click "Hide the Notification Area" and choose Enabled. When you log on next, you'll only see the system clock in the tray, which you can also remove by right-clicking on the Taskbar, selecting Properties and un-checking "Show the Clock".

Select Control Panel Applets
You can choose to show only a
given set of Control Panel applets to
users. The option is under User
Configuration > Administrative
Templates > Control Panel. On the



You can decide which Control Panel icons you want users to see

right-hand side, you will see "Show only specified Control Panel applets". You'll need to know the exact names of the Control Panel applets to use this, though. For example, appwiz.cpl corresponds to Add/Remove Programs and so on.

Get Rid Of The Update Nag
Aren't you frustrated by the
number of times Windows asks you if
you want to restart after an update? It
won't even listen if you tell it to restart
later! Here's how you can get rid
of that.

In group policy, you'll find this blissful setting under Local Computer Policy > Computer Configuration > Administrative Templates > Windows Components > Windows Update > Reprompt for restart with scheduled installations. Done! Now all you have is an icon in the system tray to remind you in the unobrtusive way that it should have in the first place. ■

Bet You Didn't Know

The Office 2003 Line Irritant

If you enter a series of hyphens or underscores in Word (2003 or 2007) and hit [Enter], it autocorrects to a line that covers the full width of the page. This is all very nice, but what about when you want to get rid of that line? Unlike Office XP, you can't just hit delete and be rid of it! The line is created as a border, so the solution is to go to the borders button on your toolbar and choose "No Border" (that's the box with all its lines dotted).

MEDIA PLAYERS



We're all obsessive about our music and movie collections, and ergo, about our media players. Here are some handy guidelines to use your favourite programs better.

WINAMP



Use The Global Hotkeys

For some reason, this feature has been disabled by default, but it's extremely useful if you're listening to music while working on another program and don't want to bother yourself switching to Winamp to change the song you're hearing. Go to Options > Preferences (or [Ctrl] + [P]) > Global Hotkeys and check Enable. All the hotkeys are simple [Ctrl] + [Alt] shortcuts that work even when Winamp isn't in focus. You can even add your own and customise what exists—which you might need to because volume controls sometimes don't register with Windows XP.

By default, Winamp will load a song's information as soon as it's queued into the playlist. If you've loaded a large number of files, though,

you might want to reduce the time between Winamp starting up and your music actually playing. Go to Options > Preferences > Titles (under General Preferences) and select "Read metadata only when files are played".


Really Random Music
One quirk with Winamp is that
when using the Shuffle feature, you
might wind up listening to the same set
of songs over and over again—we've seen
situations where out of 500 songs in a
playlist, only 200 were played often, and
the rest rarely. This is actually expected
behaviour, since shuffling doesn't
necessarily mean that songs won't be
repeated. You can tweak the Shuffle
Morph Rate in the preferences (Options >
Preferences > General Preferences >

Preferences > General Preferences > Playlist), but if the results don't satisfy you, turn off the shuffle feature and instead, click on Misc. in the playlist editor and select Sort > Randomize List for a truly random playlist.

Magic With Music

If you're having one of those days when you need to hear only slow, depressing songs, or if you're having a party and don't want any of the aforementioned songs getting in your way, use the MusicMagic plugin that comes bundled with Winamp. It analyses your music and relates tracks according to their "acoustic fingerprint", so similar-sounding tracks fall under the same playlist. You can access it from the Media Library (it's the second entry from the bottom) and change its settings under Options > Preferences > Media Library > Predixis MusicMagic.

Don't Load Your Old CPU
If you've experienced choppy
sound from Winamp while you worked
on Word or Excel, especially on older
PCs, Winamp might be taxing your CPU



Prevent Winamp from embarrassing your old PC

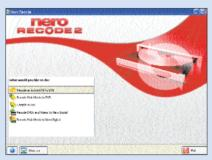


Master Nero Recode 2

Authoring your own DVD is easier than you think!

Jayesh Limaye

Burning a DVD or a CD today means using Nero—the simple user interface and powerful features have made it the *de facto* burning software. Most of us use Nero regularly, but in addition to the burning program, Nero bundles lots of useful goodies. One of these is Nero Recode 2.

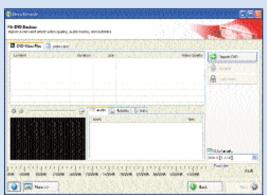


The Nero Recode 2 main window

Nero Recode 2 is a tool that can be used to copy, compile, and convert to and from DVDs that aren't copy-protected. You can launch it from Start > All Programs > Nero 7 Premium > Photo and Video > Nero Recode. In the main window, you will see five tasks:

- Recode an Entire DVD to DVD
- Recode Main Movie to DVD
- Remake a DVD
- Recode DVDs and Videos to Nero Digital
- Recode Main Movie to Nero Digital

Click on "Recode an Entire DVD" to DVD to copy the entire DVD. The DVD-Video area of the backup window for your DVDs will now open.



Recoding an Entire DVD to DVD

Copying DVDs To DVDs

Click "Import DVD" to open the dialog to import the selected DVD or files onto the hard drive. You can use the Enable and Disable buttons to include or exclude parts of the title (such as extras) from the compilation. You can even enable or disable parts of the main movie or extras. In order to maintain the menu structure and compatibility of the recoded DVD, something else needs to take the place of the part that has been deleted. Use the drop-down to select the substitute-vou can choose from among Custom Picture, Slide Show (where you can view a slide-show of stills from the deleted video) or Custom Color.



Recode an Entire DVD to DVD

Tweak The DVD Compilation

Click on "Lock Ratio" to stop the recording quality of a DVD title from being changed automatically. However, you can still change the quality manually by moving the slider. Click "Unlock Ratio" to let Recode automatically modify the video quality. The "Fit to Target" check box is checked by default—this means that the disc inserted will be automatically

recoded to fit the size of the blank disk inserted (where possible). If "Fit to Target" has been checked, you can select the target from the dropdown—the choices available are 8 cm DVD (1.4 GB), DVD-5 (4.7 GB), DVD-9 (8.5 GB), and Custom. The level indicator will be adjusted depending on the target. When the box is disabled, the size of a copy can be specified independently of the disc's size limitations.

Click on an item in the list and click on Play to preview the video. In the Audio area, you can select which audio track you want in the output—many DVDs have 2.1 as well as 5.1 channel sound tracks; some even have multiplelanguage audio tracks. Here you can choose the sound track of the format and language suitable for you. The Subtitles area works the same way. At the bottom of the page is the space indicator that lets you keep check on the size of the DVD. You should not allow the indicator to enter the red region.

Add Useful Data To The DVD

Click on "DVD Data Files" to move to the Nero Recode 2 data area. You can add data to the DVD here. Unlike the video area, you only have a window that shows the list of files. With "Recode Main Movie to DVD", you can import and recode the main movie of a personal, non-copy-protected DVD to another DVD, keeping the video quality intact. Here too, you can remove unwanted subtitles and audio tracks, and also trim the video.

Create Nero Digital a.k.a. MPEG-4 Content

"Recode DVDs and Videos to Nero Digital" allows you to convert content from one or several personal, noncopy-protected DVDs to Nero Digital or MPEG-4 files. The process is similar to creating a DVD video, with the difference that you can choose from among different Nero Digital categories such as Nero Digital, Nero Digital AVC, Sony Memory Stick Video, and Apple iPod. Under Nero Digital Profile, you can select Mobile, Portable, Standard, Cinema, and HDTV-their purpose is self-explanatory. You can also trim the video to remove unwanted portions. What's more, you can also create chapters by clicking on the Chapter button to give your DVD a more professional feel.

After you click on Next, you are provided with the option to either create the recoded files on the hard drive, burn to a CD/DVD-RW, or create an image file. You can also tweak the quality settings in Nero Digital Settings, but it's better to leave these alone unless you know exactly what you're doing.

jayesh_limaye@thinkdigit.com

too much. A possible cure (it's in the experimental stage) is Options > Preferences > Plugins > Output > DirectSound output. Select the plugin, click Configure, and under the Buffering tab, tick "Enable CPU usage control".

Make It Sound Better

Winamp sounds decent as is, but for better quality, you might want to try a couple of third-party plugins to both decode audio as well as enhance it. You'll find Enhancer 017, a free DSP plugin that, well, enhances your audio



The Enhancer plugin greatly improves the quality of your audio

here: www.winamp.com/plugins/details.php?id=81361. This is undoubtedly the best DSP plugin you can get for Winamp, and fans have gone so far to say that it makes even your onboard audio card sound like a Creative X-Fi (an exaggeration, we're sure).

Another thing you might want to try is to change your input plugin from DirectSound to waveOut. Do this under Preferences > Plugins > Output. The waveOut plugin is dated, but it offers better quality on some sound cards. You could also try a different decoder altogether—the MAD MP3 decoder (www.mars.org/home/rob/proj/mpeg/ma d-plugin/), for example.

WINDOWS MEDIA PLAYER 11



Better Searching

Searching your large (and no doubt ever-growing) media library can be as easy as using Google, thanks to WMP

11's search modifiers. For example, you can use "who are you artist: The Who" to search only those tracks sung by The Who. The full list of search modifiers is here, though we wonder who'd be searching for songs by their release date, or by whether it's DRMed or not. In addition to these, you can use operators like AND, OR and NOT to refine searches. For example, "Pink Floyd NOT Album: The Wall" will get you all tracks for Pink Floyd except those from the album The Wall.

Search Modifier

Album Name Album: Performing Artist Artist: Genre Genre: Song title Title: Album artist AlbumArtist: Music composer Composer: Orchestra Conductor Conductor: **Contributing artist** ContributingArtist: Album release date DateReleased: Length of track in secondsLength: **DRM Protection** Protected: Your 1-5 Star Rating Rating: ContentProvider: Content Provider

Q.

Make The Toolbar Notification Fade Out Faster

When you've got WMP running in the toolbar mode, a notification fades in every time you hover the mouse over the toolbar, and then fades out when you move the mouse away. To control the time it takes to fade out, you need to create a Registry DWORD called DeskbandFlyoutTimeout in HKEY_CURRENT_USER\Software\Micros oft\MediaPlayer\Preferences. Set it to 0x0 to stop this deskband from ever appearing, 0xFFFFFFFF to keep it forever, or any value in milliseconds that you wish.

0

Remember The Song

One of the smarter things about Winamp is that it remembers which playlist and song you were playing when you quit, so the next time you start, all you have to do is push play to resume your playlist where you left it. To duplicate this in WMP, all you need to do is ensure that "Save file and URL history in the player" under Tools > Options > Privacy (right-click on the title bar to get to the main menu) is checked.

Rate While You Listen

To rate songs that are currently playing in Windows Media Player, use [Ctrl] + [Windows] + [0—5], depending on what you want to rate it]. This nifty little feature works even when WMP isn't the active window, so you don't need to babysit the player if you want to rate your tracks.

0

Command Line Options For WMP

These are quick ways to get things done from within Start > Run itself.
Start WMP with a playlist:
wmplayer /Playlist [playlist name]
Play a song or video:
wmplayer "[filename]"
(add /fullscreen if you want it to play in the full screen mode)
Play a DVD:

wmplayer /device:DVD (add /fullscreen if you wish to) Play a song or video with a certain skin:

wmplayer "[filename]"?wmpskin=[skin name]"

Open WMP in the Copy From CD Mode: wmplayer /Task CDAudio



Getting to grips with the new interface

If you've spent a lot of time with Windows Media Player 10, version 11's minimalistic interface can catch you off-guard for a while—especially the lack of the classic menus. While you *can* enable them by right-clicking the title bar, here's how the new interface is organised—you'll notice that it's more intuitive than it seems.



Right- click on a tab for quick access to options

When you right-click on any of the tabs (Now Playing, Library, etc.), you get a context menu relevant to the activity you would perform in that tab. Right-clicking on Rip, for example, lets you set your rip format and bit rate right there—eliminating the need to go to the classic preferences dialog to set them. You can also get this menu by clicking on the subtle down-arrow button that you see when you roll the cursor over the tab, but the right-click is so much easier.

When you want to add album art to a collection, WMP 11 is simplicity itself—just hunt down the image on the Web, copy it to the clipboard, right-click in the Album art area and choose "Paste Album Art"!

More Library Views

The Library view in WMP 11 has been simplified over its version 10 avatar, but you can get those back with



Get more views under the Library

just two clicks-in the Library view, right-click on Library in the navigation pane and select "Show More Views". Voila! More categories under the Library.

ITUNES

		E. CU	Name and Address of the Owner, where the Owner, which is the Owner, where the Owner, which is the Owner, where the Owner, which is the Owner, which i
THE PERSON NAMED IN	Company of the Compan	CONTRACT NO ANALOGO SUN	And orbital
School	W SEPTEMBER	ALL PROPERTY	USS SURFEE
CONTRACTOR (0.00)	Transcription and the second	0.000 D 0.000 PH (\$4.000 D 0.000 D	10000040404040501 UUSVU
State State	475	NW Security	Service Service
WHITE COLUMN TO SERVICE STATE OF THE PERSON NAMED IN COLUMN TO SERVICE STATE OF THE PERSON NAMED STATE OF THE PERSON NAMED STATE STATE OF THE PERSON NAMED STATE STATE	VM000000000000000000000000000000000000	\$100,0529 \$310 60 Aredo 635025	22 Statement Commission
Sen Sen Colon	In the second of	CARACTER STREET	TOTOLOGIC SERVICE CONTROL UNIT
w verening.	When the same of t	The San Bellery Best	And the Control of State
# (HE 1000)	In this way is pronounced with	CONTRACTOR DISCOVERSIONS	CONTRACTOR CONTRACTOR
Street, Co.	THE RESIDENCE OF THE PARTY OF T	AND THE PERSON AND	CORP. CORP. CLARK SPICE
(St. 1997)	CHARLEST AND LANGUAGE	CONTRACTOR AND AN ARCHITECTURE	C.C. COMPANIES AND PROPERTY OF CO.
to the last	William .	SET Sea Beller See	Anton County County Street
Service Control	Is little and USS 95 mishomes.	OTO SECSE SECRETARISM PROPERTY.	C. Confections contribution, I. I.
to the same	W-1879	BILL OUR COMMUNICATION	SPECIAL SECTION SPECIAL
Control of the last	home to the control of the control o	CONTRACTOR CONTRACTOR	SCHOOL STREET,
	harman to be because the not	CONTRACT DESCRIPTION	200 S March September 2013
	TAN MANY CONTRACTOR TO STATE OF THE	Section 2012 To a section of the sec	CONTRACTOR OF THE PARTY OF THE
	Secretary of the street of the	no recipio del consegui approprieda	CONTRACTOR OF THE PARTY OF
	# Treatholic Tex	Add backer	Personal Miles
	NAME AND DESCRIPTION OF THE PARTY OF THE PAR	PERSONAL PROPERTY AND ADDRESS OF THE PERSON	NO PRINCIPAL OFFICE AND ASSESSED.
	or comp	211, 1761 MA.	CONTRACTOR OF
	C188444-649-42-12/27/2012/22	(2) (1) (2) (2) (2) (2) (2) (2) (2) (4) (4) (4) (4) (5) (5) (5) (6) (4) (4) (4) (4) (4) (5) (5) (5) (6) (4) (4) (4) (4) (4) (5) (5) (5) (6) (4) (4) (4) (4) (4) (4) (5) (5) (5) (6) (4) (4) (4) (4) (4) (4) (4) (4) (4) (4	DUVERNMENT TO BUILDING
	R. C. Carrier	Will be the	December 144
	Cubine Medical Exploration and the	STACK CONTRACTOR CONTRACTOR	COCCUMPANIES NO COLO DO DO
		DED USED DESCRIPTION OF STREET	and otherwise and in the other
00100717070	-		CONTRACTOR STREET
	the desirable of the desirable production in the		
	Seekler Step Trade Seekler and Authority Seekler Seekler		
	the relative interest of reduced colors done the first	Proposed Contract	Martin A. Print
	who plants in the short year to be filterly	STATE OF THE PARTY	A TOTAL STREET
Playing:	Markey in the second in the second	Total Control of the	
	SECRESHORS RESERVED FOR	Etopologia a de la constanta d	ard also be a surround 2.
			And the second
	M28834 M2885 M2885 M		1534103455534300

Playlists With Brains

One of iTunes' best vet surprisingly under-used features is the Smart Playlist, that lets you specify criteria for iTunes to build playlistsmuch like WMP's "Music Listened To On The Weekend" and so on. To start

creating a new smart playlist, press [Ctrl] + [Alt] + [N]. You can now specify songs filtered by Artist names, when you last heard them, genre and beats per minute, to name a few. Also make sure that Live updating is selected, because this will ensure that any new songs that you add to your library will automatically be considered for the playlist.

Back Up Your Collection

With version 7, iTunes lets you easily backup your music collectionyou can find its backup utility under File > Backup To Disk. It lets you back up your entire collection including playlists, or just backup songs that weren't backed up the last time. And as with all other iTunes features, it's simple as can be.

Keep Updating Your Library

For whatever reason, iTunes lacks the ability to monitor one or more folders for new music-perhaps Apple assumed that we'd be getting music only from the iTunes Music Store. Thankfully, using a little tool called the iTunes Library Updater (http://itlu.ownz.ch), you can work around this flaw. It gives you a simple GUI where you can select which folders your music is in, and automatically update your iTunes library.

You'll need the .NET Framework 2.0 for iTunes Library Updater to work; find it on this month's Utilities CD.

Prevent Automatic Syncing With iPod

Imagine going over to a friend's place with your iPod, connecting it to his/ her computer and firing up iTunes. only to see that your 'pod's been wiped clean! This could happen if your friend's iTunes is set to automatically sync with the iPod connected to it. To avoid this, hold down [Ctrl] + [Shift] from the moment you connect your iPod to the time that it appears in iTunes. Your collection will remain safe.

No Pod, No Helper

If you don't own an iPod, it's pointless to have the iTunes services (iPodService and iTunesHelper) running in the background-disable iPodService using the services console (Start > Run > "services.msc" > [Enter]). Double-click on the service name, and select Disabled under Startup Type. To disable the iTunesHelper, go to Start > Run > "msconfig" > [Enter] and uncheck iTunesHelper under the Startup tab.

Use The Shortcuts

WMP 11's keyboard shortcuts aren't exactly the most intuitive, but they can help you get things done fast. Here they are:

can help you get things done last. Here they are:	
Function	Shortcut
Zoom to 50%	[Alt] + [1]
Zoom at 100%	[Alt] + [2]
Zoom to 200%	[Alt] + [3]
Toggle display for full-screen video	[Alt] + [Enter]
Retrace your steps back through your most recent views in	[Alt] + [Left Arrow]
the Player	
Retrace your steps forward through your most recent views	[Alt] + [Right Arrow]
in the Player	
Switch to full-screen mode	[Ctrl] + [1]
Switch to skin mode	[Ctrl] + [2]
Turn shuffle on or off	[Ctrl] + [H]
Eject CD or DVD	[Ctrl] + [J]
In full mode, show or hide the Classic Menus (menu bar)	[Ctrl] + [M]
Create a new playlist	[Ctrl] + [N]
Open a file	[Ctrl] + [O]
Play or pause playing	[Ctrl] + [P]
Stop playing	[Ctrl] + [S]
In audio playback, turn repeat on or off	[Ctrl] + [T]
Specify a URL or path to a file	[Ctrl] + [U]
Close or stop playing a file	[Ctrl] + [W]
Rewind video	[Ctrl] + [Shift] + [B]
Turn captions and subtitles on or off	[Ctrl] + [Shift] + [C]
Fast forward through video or music	[Ctrl] + [Shift] + [F]
Use a fast play speed	[Ctrl] + [Shift] + [G]
Play at normal speed	[Ctrl] + [Shift] + [N]
Use a slow play speed	[Ctrl] + [Shift] + [S]
Return to full mode from full screen	[Esc]
Edit media information on a selected item in the library	[F2]
Add media files to the library	[F3]
Refresh information in the panes	[F5]
Mute volume	[F8]
Decrease volume	[F9]
Increase volume	[F10]



The Ultimate Boot CD Experience

One CD, lots of tools—indispensable!

Jayesh Limaye

Find on this month's Utilities CD the Ultimate Boot CD (UBCD) from www.ultimatebootcd.com. This is a bootable CD based on Linux. It contains a host of precious tools and utilities which everyone in general and computer hardware professionals in particular will find useful—something like a doctor's first-aid kit!

UBCD contains tools that let you service and maintain your computer: tools that let you diagnose computer problems, and tools that let you repair them. You can boot from this CD even if you aren't able to boot from your computer due to a hard drive failure—you can then run diagnostic programs to



The UBCD welcome screen

check the disk.

Burn the UBCD image on the Utilities CD to CD, then set the affected computer to boot from the CD. Insert the UBCD into the drive, and you'll be booting via UBCD. Keep in mind that you'll need a hard drive with a larger capacity than the amount of data to be recovered. In the main menu, you'll see many options such as Mainboard Tools, Hard Disk Tools, Filesystem Tools, Other Tools, DOS/Linux Boot Disks, INSERT for UBCD, and more. Each option is preceded by a function key, which is the hotkey to launch that particular option. There are many utilities, so we'll mention a few to get you started.

Mainboard Tools

Pressing [F1] will take you to the Mainboard tools. There are DOS-based (as is the case with most of the utilities on UBCD) diagnostic and benchmark tools that provide you information about the various components of the motherboard, CPU, memory, peripherals, and so forth.

Notable are utilities such as !BIOS, CMO-SPWD, and WipeCMOS. The latter can reset the CMOS password if you forget it and get locked out!

Hard Disk Tools

Press [F2] to enter Hard Disk Tools. You'll be able to view diagnostic tools for various hard drive brands. Press the right arrow key twice to go to the third page of



The Salvation HDD Scan & Repair tool

Hard Disk Tools. Here, under the "Others" section, you will be able to view Salvation HDD Scan & Repair V3.0. This tool lets you recover a failed hard drive. It is a generic tool, so it works with all hard drive brands. Press [F4] to launch the application. Default Scan will scan the entire hard drive for recoverable data. This would be the option most users select. Advanced Scan is for experts; here, one can choose the starting point as well as the end point (in percentage) for the scan.

Filesystem Tools

Here, you can find many disk partitioning utilities, boot managers, File Tools, and NTFS tools. Notable is Ranish Partition Manager, a very easy-to-use menu-driven disk partitioning utility. There are a host of utilities under File Tools, which let you browse the con-



The Ranish Partition Manager

tents of the hard drive in DOS mode. System administrators and computer service professionals will be delighted to find the offline NT Password & Registry Editor, which lets one recover passwords for Windows systems such as 2000 and XP. You can even edit the Registry from outside Windows. Active NTFS Reader and NTFS4DOS lets you view the contents of NTFS drives, something not possible using regular DOS boot disks.

Other Tools

If your hard drive is infected by a virus, you can choose from amongst F-Prot, McAfee, AVG, and Avast! to fix your problem. Similarly, there are network related utilities and browsers, most of which are beyond the scope of utility of the home user.

■ DOS / Linux Boot Disks

There are four DOS boot disks and four for Linux, all crammed with utilities. A boot disk simulates booting from a floppy using the floppy's image on the UBCD.



INSERT for UBCD

■ "INSERT" for UBCD

If your hard drive does not boot and you're not comfortable with the DOS screen, you can boot into INSERT, a version of Linux that runs off the UBCD. It has many cool utilities, and it

sports a GUI. You can use it to diagnose problems and also repair them.

That's Not All!

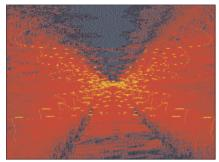
UBCD is customisable. You can add your own programs to make it more interesting and useful—for example, you can add your own floppy images. Find more information about this at www.ultimatebootcd.com/customize.html.

jayesh_limaye@thinkdigit.com

Digital Tools | Tips & Tricks

Controlling The Visualisations

You can turn on the iTunes visualisations using [Ctrl] + [T], but to control the effects themselves, you need these shortcuts:



Control the visualiser with simple shortcuts

С	Show current effect
	information
Q, W	Cycle through shapes
A, S	Cycle through effects
Z, X	Cycle through colour
	schemes
Shift + 0-9	Save current effect
	combination
0-9	Access these effect
	combinations
R	Random effect
M	Toggles between:User config
	slideshow mode–Cycle
	through your saved
	effectsFreeze current config—
	Keep showing the current
	effectRandom Slideshow–Go
	back to random
	visualisations
F	Toggle the frame-rate display
I	Toggle track information
D	Reset to the default
	visualisation

VLC MEDIA PLAYER



VLC is an incredible tool for not just playing video without codecs, but streaming it too

Broadcast!

If you've set up a home network or office LAN and want to broadcast a video to everyone on the network, simply use the streaming wizard (File > Wizard or [Ctrl] + [W]), and choose HTTP when asked how the stream will be sent. Users

on your network can now open this stream in VLC by typing in http://your.ip.address:8080 in File > Open Network Stream.

Oft-Used Shortcuts

VLC's shortcuts are among the easiest of all media players, and they're fully customisable. You will find them under Settings > Preferences > Interface > Hotkeys settings. Here's a list of the ones you'll be using most often:

F	Fullscreen view
Spacebar	Play/Pause
S	Stop
Ctrl + Q	Quit
+/-	Play clip Faster/Slower
N / P	Next/Previous clip in
	playlist
Shift + Left /	Jump very short
Shift + Right	(backwards or forwards)
Alt + Left /	Jump short
Alt + Right	
Ctrl + Left /	Jump medium
Ctrl + Right	
Ctrl+Alt+Left/	Jump long
Ctrl+Alt+Right	
Ctrl+Up/	Increase/Decrease
Ctrl+Down	volume
M	Mute
Ctrl+M	Show DVD menu
Left/RightUp/	DVD menu navigation
DownEnter	-

Fiddle With Video Settings

If you want to tweak the way your videos look or sound in VLC, use the Extended GUI ([Ctrl] + [G]) to view a plethora of settings you can changehue, saturation, brightness, as well as an equaliser for audio settings.



Use VLC's extended GUI to adjust and correct your video's quality

Mouse Gestures In VLC

You can use mouse gestures in VLC as well. First enable the Mouse Gestures interface by selecting Settings > Add

Interface > Mouse Gestures. Once you've done this, use the following gestures to control VLC (you need to hold down the right mouse button when using these):

Right: play the next item in the playlist **Up-Right:** Go fullscreen Down-Right: Quit

If you'd like the Mouse Gestures interface to be enabled every time you start VLC, go to Settings > Preferences > Interfaces > Control Interfaces and check "Mouse gestures control interface".

Just Hit Delete

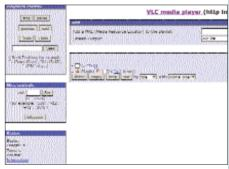
VLC is very forgiving when it comes to its own faults-if you ever experience any problems with it, just go ahead and delete the configuration file. Really!

You'll find this file under C:\ Documents and Settings\{vour username}\Application Data\vlc. Delete the file called "vlcrc", and your woes with VLC will most likely end. The next time VLC starts up, it'll create a new configuration file with all the standard settings.

The Web Interface

VLC has an extremely customisable interface, and gives you a whole lot of options to view it just the way you want to. The default interface is called wxWidgets. You can switch to the skinnable interface (called Skins 2) by going to Settings > Switch Interface.

The really cool part is the HTTP interface—enable it by going to Settings > Preferences > Interface > Main Interfaces and checking "HTTP Remote Control Interface". This lets you control VLC through a browser, using the URL



Use the Web Interface to control VLC over the network

http://[your IP address]:8080. Logging into the Web interface takes you to index.html, which you can use to play music and have access to your playlists. Go to info.html to get information about the server (the PC you're connected to), and type in /admin to get to the administration control pages. The default username/password for this folder is admin/admin. ■



Draft As Default

I do most of my printing at the Draft setting. But it's a bother to have to change it to that every time. Is there a way for the default print setting to be Draft instead of Normal?

Mahesh Wankhede

This is simple. Just open Printers and Faxes from the Control Panel. Select your default printer and choose "Set printer properties" or something like that. The exact steps will depend on what printer you have, but you need to land at Printing Preferences. Here's where you'll find the box where you always select Draft mode. Select it and click OK twice to close the settings dialog box. Draft is now the default!

Through The Looking Glass

The names of the icons on my desktop have a background colour. This destroys the appeal of my wallpaper! How can I get them to be transparent?

Ankit Patel

There is a sort of hidden setting in XP that controls whether the icon labels on the desktop have a drop-shadow with a transparent background or are text laid out on the system background colour. Here's what you need to do in order to make the icon labels transparent: right-click My Computer and choose Properties. Click the Advanced tab, and click the Settings button in the panel labelled Performance. Click the Visual Effects tab in the Performance dialog. Check the box titled "Use drop shadows for icon labels on the desktop". Click OK twice, and your wallpaper is beautiful again!

Cam-To-DVD?

I've been trying to convert analogue videotapes to digital format, as files on my computer, using my analogue 8mm video camera and a capture device. I'm using MyDVD; the video is fine, but there's no audio. What cable connections and software would I need to get the audio as well? I intend to convert the 8mm tapes to DVDs. Going straight from my camera to DVD would be even better!

Solomon Verghese

If all you want to do is convert tape to DVD, it's simpler than putting the video onto your PC and then converting. For example, you could use the Sony DVDirect VRDMC1. Plug your

camcorder or VCR directly into DVDirect, which will burn a CD or DVD from the feed, including the audio. The device supports both analogue video and audio connections, as well as FireWire.

Don't Do The Math

Does a 64-bit processor require twice as much memory as a 32-bit processor because of the increased word length?

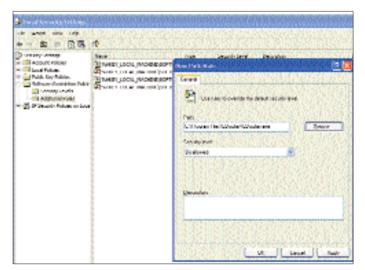
Anirudh Sathe

No! The amount of memory you can use is limited by the motherboard and/or the memory controller rather than the processor itself. One more thing that affects the amount of memory is the operating system. The 32-bit version of Windows XP can support a maximum of 4 GB of RAM with up to 2 GB of dedicated memory per process, whereas 64-bit operating systems can address up to 128 GB. In case it interests you, the benefits of 64-bit vs. 32-bit, span across all types of memory, including 16 TB of virtual memory vs. 4 GB, 1 TB of cache vs. 1 GB and support for a page file of up to 512 TB vs. 16 TB.

Die A Dodo's Death!

I have Windows XP on my computer. A certain program launches itself automatically. I am unable to stop it from running—even if I run the Task Manager and kill the program from there, it starts again all by itself. I can't even delete the .exe file—it re-spawns!

Mayank Rajawat



Set Software Restriction Policy using Secpol.msc

First, you need to stop the program from launching itself at startup. To do this, go to **Start** > **Run**, type "msconfig" and hit [Enter]. Click on the Startup tab, locate the program in the list, and uncheck the box to its left. Also note the path of the program from here. Click OK and restart Windows for the change to take effect.

To prevent the program from launching itself, you have to create a new "software restric-



tion policy": go to Start > Run, type "Secpol.msc", and hit [Enter]. Right-click on Software Restriction Policies and select Create New Policy. Expand SRP, right-click on Addition Rules, and select "New Path Rule..." Enter the path of the menacing program and set the security level to Disallowed. Click OK. Program gone!

Alignment Angst

I recently replaced the ink cartridges on my HP PSC 950 MFD, and ever since, it won't copy. When I run the alignment routine from the printer's front panel, the alignment page prints, but without the checkmarks that indicate the printer passed the alignment tests. Then I get the message "Alignment Failed Please Try Again," which eventually changes to "Press Enter To Align Cartridges." I can still print from the PC, but I can't copy from the front panel.

Vilas Seth

You can run into a problem aligning print heads on almost any inkjet printer or MFD. Fortunately, the problem is usually with the paper or cartridges, not the printer itself. A quick fix is to first skip the alignment. With the PSC 950, you can do this by holding down [Enter] and pressing Setup. (You can find a list of equivalent combinations for other HP models at http://h10025.www1.hp.com/ewfrf/ wc/genericDocument?cc=us&docname=bpu0 0657&lc=en&jumpid=reg_R1002_USEN http://snipurl.com/qnadec1.) Then, check the paper. If there's anything printed on the page, or if it's any colour but white, or if its brightness level-which should be indicated on the package-isn't at least 85, you can't use it for alignment.

If the problem isn't the paper, it's almost certainly the cartridges, which could be low on ink (if you replaced only one cartridge), defective, suffering from clogged nozzles, or past their shelf life. HP cartridges include a use-by date on the box. The dates tend to be conservative, but if the deadline is long since past, the cartridge could be all but useless.

Run the cartridge-cleaning routine, and then try aligning the cartridges again. If the problem was with clogged nozzles, the cleaning routine might fix it. If it doesn't, try cleaning the cartridges and the contacts in the printer. HP gives a step-by-step explanation for how to do this at http://h10025.www1.hp.com/ewfrf/wc/genericDocument?lc=en&cc=us&jumpid=reg_R 1002_USEN&dlc=en&docname=bpu02176#bpu 02176_doc (or http://snipurl.com/qnadec2).

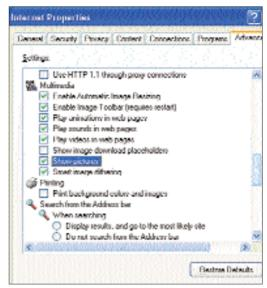
Once you've cleaned the cartridges, try the alignment routine again. If it still fails, you might want to try a new set of cartridges. Or, you might want to bypass the alignment and use up the ink in the current cartridges before getting new ones.

A Picture Is Worth...

When I open any Web page in Internet Explorer, none of the pictures, ads or buttons are visible. All I get is an outline of where they would normally

show, with three little shapes in the top-left corner of each box.

Manoj Rajput



Choose to show pictures in Internet Explorer

This problem is almost always caused after installation of buggy software. To resolve the problem, go to Control Panel > Internet Options. Choose the Advanced tab. Scroll down to the Multimedia section. Check the Show Pictures box. Also check the Show Image Download Placeholders box. Click OK. IE should be fine now.

We Can Work It Out

I upgraded my Dell Dimension 8200 from Windows 2000 to XP Pro using Dell's Windows XP Pro Upgrade CD. Now, when I power it up, it makes a sound, and the following messages appear: "Invalid boot.INI file" and "booting from C:\winnt\boot." Then it boots up. Occasionally it fails to boot, but on my second attempt, it has been booting up with the same error message. What's up?

Mani Iyer

The boot.ini file contains information the boot loader needs, including which drive Windows has been installed on. There is also a backup of the boot.ini file, which can be used by the OS in case of a crash. The boot.ini file is just a text file. Incorrectly editing boot.ini, though, can result in an inoperable PC, so we'll tell you the easier way to get rid of the error message. You'll need to have the original Windows CD. Boot from the CD and start the Recovery Console by pressing [R] when asked. If you have more than one OS-for example, if you're dual-booting Windows XP 32-bit and Windows XP 64-bit—you'll be asked which one you want to recover. Pick the one you want. Then you'll see something like a DOS prompt. Type in "bootcfg /rebuild".

When you enter this command, you receive a message that says:

The Windows installation scan was successful.





Fontify Your Handwriting

Turn your scribbles into readable art!

Jayesh Limaye

 ${\it F}$ onts may just seem a fancy at first, but when you think about it, we've all seen the impact a good font can make (and the negative impact a bad one can). Do you think you have good handwriting? If you do-or even if you don't-how cool is the idea of creating a font from it?

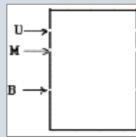
This can be easily achieved. Apart from Windows XP, you'll need a dark marker pen, a printer and a scanner, an image editing software, and High-Logic FontCreator from www.highlogic.com/fcp.html. This is a fully-functional 30-day demo. Armed with the above, we begin by...



Creating the template STEP for the handwritten character set

For this, you need a piece of paper. Draw small boxes-about 2 centimetres tall by 1.5 centimetres wide on it. These will serve as the bounding boxes in which you can write. Bounding boxes are necessary because they help you to keep check on the size and consistency of the font. Use a sketch pen or a marker pen. Make sure you draw the characters well inside the boxes. The cells, as shown, should have three little openings on the left and

right at the 0.8 cm, 1.3 cm and 1.7 cm along the height from the bottom. These will serve as the guidelines for the upper-caseheight (U).



Font Template

middle-height (M), and the baseline (B). Create such templates for all the letters.

In addition to the alphabet, you should also create such templates for additional characters and symbols. Once you are done creating samples of your handwriting, scan the template as a greyscale bitmap at 600 dpi. Make sure you save the file in the JPEG or bitmap format with no compression.



Create a new font

Start FontCreator and go to File > New. Type in a name for the

font in the "Font family name" field. and leave the default settings for Character set and Font style. Click OK. The Glyph Overview window will open this is a grid with sample characters. Double-click on the cell with capital "A" to bring up the Glyph Edit window. Now, go to Tools > Import Image. On the Image page, set Smooth Filter to Super. Sharp corners will now be rounded: if you do not want it that way, use Smooth. On the Glyph page, select the Image radio button under Bounding.



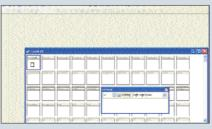
Create a new font

Under Position, select the middle radio button in the bottom row and enter 500 for the X position and -750 for Y. Then set the Size Multiplier to 6.00. Then, check the Default box and press Cancel. (The import operation will be cancelled, but the settings are saved for future use.)



Select the image file for STEP upper-case "A"

Without closing FontCreator, start your image processing software and load the scanned image with your char-



Glyph Edit Window

acter set. Zoom in as much as you can, select "A", and copy it to the clipboard.



Import the outlines for **STEP** upper-case "A"

Paste the image into the Glyph Edit window of FontCreator. The top of the outline should be near 1400 units,

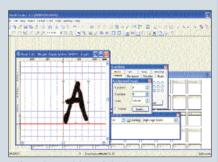
and the bottom should be on the red horizontal line (also known as the "baseline"). Also make sure the left side is close to the red vertical line. Adjust the size and placement of the contours by selecting all contours and using the

mouse or the arrow keys. Drag the corner handle with the [Shift] key pressed to resize it proportionally. You can vertical



also drag the Import the image to the glyph

dashed lines to their desired position and change the left and right side bearings. Position the glyph between these lines to avoid overlapping of the characters. The left side bearing should be near the red vertical line, and the right side bearing should be placed immediately after the outlines. Close the Glyph Edit window. Save the font file as a .ttf.

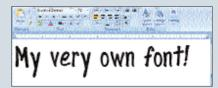


Adjust the position of the font



Finishing Up

Repeat the procedure for the remaining characters. After all



Writing in your very own font-in MS Word!

the characters have been imported, you can remove the incomplete glyphs from the font: go to Edit > Select Incomplete and then Edit > Delete. Save your font, then install it.

jayesh limaye@thinkdigit.com



Out Of The Blue

My laptop keeps restarting randomly. What could be the problem?

Bikram Rathod

There could be many problems that can cause your laptop to restart automatically and randomly. Here are a few common problems.

Faulty battery: Most spontaneous shutdown and restarting problems on laptops are due to a faulty battery. Laptop batteries are like mobile phone batteries—they do not last forever. A heavily-used laptop, where it is often running only on battery power, will use up its battery at any stage between the first and second year of use. What is not very well known is that even if you always use your laptop from the mains rather than on battery, a faulty battery will still adversely affect your laptop's operation, from unwanted shutdowns to spontaneous restarts or freezes. Take the battery out, plug the laptop directly into the power mains, and see if you still experience spontaneous shutdowns or reboots.

Faulty power adaptor: This is not a common occurrence, but power adaptors do go faulty-either through lack of care or through wear and tear. With the battery out of the laptop,

if you have a spare power adaptor from an identical laptop, see if replacing it solves the problem. Otherwise, try wiggling the cord that leads from the adaptor to the laptop and see if that stabilises the problem-if it does, then the power adaptor needs replacing.

Problem with mains power: Is the switching off or restarting happening anywhere, or only in a particular place or room?

Faulty internal cooling fan: Most laptops have one or more internal cooling fans—it is those fans which produce the quiet whirring noise you can hear when you turn your laptop on. If any of these fans stops working, the laptop may overheat and, if it does, it will automatically shut down to prevent total damage. Observe whether your laptop shuts down after near enough the same amount of time every time (with the same amount of activity while it is on-and allowing the laptop to cool down between experiments). If it does, then it is quite probable that it is shutting down because of overheating. Feel the underside of the laptop with your hand-most often, it is possible to tell that the laptop is abnormally hot. If your laptop is indeed shutting down because of lack of cooling, you need to take it to the repair store.

Note: These results are stored statically for this session. If the disk configuration changes during this session, in order to get an updated scan, you must first reboot the machine and then rescan the disks.

Total identified Windows installs: 2 [1]: C:\WINXP

Add installation to boot list? (Yes/No/All): When you type [Y], and then press [Enter], you receive the following message:

Enter Load Identifier:

Type the description of the installation that you want displayed on the Startup menu. For example, type "Microsoft Windows XP Professional", and then press [Enter].

You will receive the following message:

Enter OS Load Options:

Type the operating system load options that you want. For example, type "/fastdetect", and then press [Enter]. Then you can type "/exit" and the PC will restart.

More detail on this can be found at http://support.microsoft.com/kb/330184/enus, or http://snipurl.com/qnadec3.

Getting Under The Hood

I need to change the boot device priority in the BIOS, but my computer assembler has set a password and I am unable to contact him. What can I do?

Ritesh Pendse

A If you need to get into a PC's BIOS setup that has been password-protected, you will either need to crack the password, or you will need to reset the BIOS.

Most motherboards come with a spare 2pin jumper installed in the Off position on some connector pins on the board. Most moth-



E-mail us your computing problems along with your contact details and complete system configuration to sos@jasubhai.com, and we might answer them here! Since we get many more mails per day than we can handle, it may take some time for your query to be answered. Rest assured, we are listening!

erboards also have "Clear CMOS" pins. If you can find a spare jumper, and your motherboard has "Clear CMOS" pins (you can verify this by either checking the manual, or by looking directly at the motherboard next to the CMOS battery), you can reset the BIOS by taking the following steps: shut down the PC and turn it off. Remove all power cables, and take the case off. Place the jumper over the two Clear CMOS pins. Plug the power cables back into the PC (still leaving the case off). turn the PC on and wait for 30 to 60 seconds (most likely nothing will switch on). Shut down the PC and remove the power cables again. Take the Clear CMOS jumper off the pins. Put the case back on the PC and plug the cables back in. Turn the PC on and you should be able to get into the BIOS.

If the CMOS battery goes dead, you lose some or all the BIOS settings and you have to install a new battery and reconfigure the BIOS. In a similar manner, often, if you remove the battery from the motherboard and leave it out for a while, this will reset the BIOS to its default state and thus enable you to get into it as a result of the BIOS password having been reset to nothing. Shut the PC down and turn it off. Remove all power cables and take the case off. Take the CMOS battery out of the battery chassis. Wait for at least two minutes and put the battery back. You should now be able to get into the BIOS.

And here's a third method! BIOS passwords are stored with very rudimentary encryption and are, as a result, very easily decryptable. As a starting point, go to www.atwdownloads.com, and download CMOS Password v4.6.

This nifty little utility will successfully retrieve most BIOS passwords! ■

Ringing In The New

These days, you don't have to be deep-pocketed to think about a cell phone upgrade. Agent 001, ever the deal-grabber, goes looking for one to add to his possessions—with his priorities all set

y cell phone has become an extension of myself, as is doubtless the case with many of you. The Sony-Ericsson K750i I bought some months ago has become my music player, photography tool, and an e-mail device to handle the stream of mails I get every day from the lot of you.

After splurging on a new set of headphones, I still had enough dough to spend it on a new cell phone. And thus the stage was set—a new phone for me!

Audio playback was my number one priority. A digital camera is indispensable, and it became priority number two. In an age of GPRS and with 3G on the horizon, the phone should be an ideal mailing device, and hence needs good e-mail support—which also means a good keypad is needed (QWERTY is preferred). Finally, it has to look classy—something Agent 007 would use.

My first step was around the Chembur-Ghatkopar area in Mumbai—lots of small shops have spawned here. At my first stop, I was presented with a Nokia N70 and a Sony Ericsson W810i. Both have features I was looking for, sans the keyboard. While the N70 at Rs 16,500 and SE W810i at Rs 15,500 are good deals for the features on offer, both these phones are relatively old now.

On to the next shop, and I was shown a Nokia E61, E50, and a SE M600i. While the E61 is a good business phone, especially if emails are your life, and business on the go is integral to your lifestyle. The lack of a camera meant it didn't fit my bill, but at Rs 18,500 I was tempted—especially because of the inbuilt

Wi-Fi. The E50—the latest in the E series—reminded me of my second phone, the ultra-executive 6310i. At Rs 12,750, it's a good buy if you want a sleek, executive-looking phone. The SE M600i is sleek and a decent PDA-phone, but the lack of a camera meant I had to skip it.

My next stop was the Heera-Panna shopping centre—cell phone heaven! The Nokia N73 grabbed my attention—does it look cool! By its side was a SE K790i, which doesn't have the killer looks of the N73. Nevertheless, the 3.2MP cameras on both these phones are equally capable. Again, the Achilles heel seems to be the keypad. The SE K790i uses the same joystick for navigation as the K750i and, from my experience, that joystick becomes dodgy if you yank at it while gaming. At Rs 22,500 the deal sounded great, but I wasn't convinced.

I was able to get my hands on Samsung's slim-and-trim SGH-X820—this phone is as flat as a biscuit; the keypad, though nice and tactile, isn't quite suitable for extended typing—something I will be doing a lot. But at

Rs 15,800, the X820 is surely the thinnest phone I have come across.

Too many options! The SE W950i music phone caught my eye, and after handling it for a while, I

gave it back; didn't give me that reassuring feel—you know what I mean!

Even after searching through the entire collection from every vendor, I wasn't able to find one phone that fit my needs. Finally, I came across the Nokia N80—a slider. This stocky phone crams in Wi-Fi, a relatively highresolution screen, 3.0MP camera, FM radio, an MP3 player with a MiniSD card, plus all the usual features, bar none. Priced at Rs 25,500, the Nokia N80 was the phone I was looking for-I instantly whipped out my credit card! ■

Want more of Agent 001? Turn over to read his answers to your buying questions

FedExBox?

Microsoft's Xbox 360 is priced at Rs 20,000, that too for the base version, whereas the same kit is available for just \$299 (Rs 14K) in the US. Should I buy it from here or from the US?

Anish Gaur

If you're looking for a bargain, getting the Xbox 360 from the US makes sense, and you can use the extra money you've saved up to get a second controller or the hard drive. There are, however, possible hidden costs—there's a chance that you could be charged customs duty for it, and it is not legally possible, as yet, to have the warranty transferred to India. You will probably need to spring for a power adapter as well. You should find out about such things before you take the leap—perhaps ask someone who's gotten one for himself.

Wire Transfers

I recently bought a Nokia 6070. I want to download the contents of my phone—photos, contacts, etc.—to my computer. What accessories need to be purchased, and what about make and price?

D Basak

The Nokia 6070 is a mid-range phone and offers Nokia's proprietary "pop port" for connecting it to your PC. You will have to buy the Nokia CA-42 adapter cable, which is sold as an accessory. The original cable from Nokia will be expensive; consider opting for a compatible one which retails at just Rs 300. Apart from the cable, install Nokia PC Suite on your PC—you can download it from Nokia's Web site.

No Frills For Flash

I want to buy a 1 GB Flash, preferably branded. The drive need not have fancy features—just a plain drive for holding and transferring data. How much will it cost, and where can I buy it from?

Saurabh Sawant

There are lot of Flash drives available today; you could just go out and pick any of them. Drives by Transcend, Kingston and AData are worth the money, and you should be able to find them easily. We recently reviewed the A-Data Oriental Elite 512 MB drive and were blown away by its speed. For Transcend, contact Mediaman at 022-23828100; for Kingston, contact Kingston Technology at 022-26592961; and for A-Data, contact KMI Business Technologies at 022-30224715. Most of these 1 GB flash drives will cost Rs 1,200 or so. Flash drives from Lexar and SanDisk may not be available where you live, but these are the best. They come at a premium, though.

SE All The Way

I have a budget of Rs 11,000 for a good imaging / music mobile phone. Though I have shortlisted Sony Ericsson's K750i and LG KG300, I would like to know which one is better. What is the cost of the USB cable and 512 MB Memory Stick for the SE K750i?

M M Joseph



Ask Away!

Want a tech product, but don't know how to go about buying it? E-mail agent001@thinkdigit.com with your complete contact details, and he might answer them here! Please note that Agent001 only answers purchase-related questions in this space.

The K750i and LG KG300 have identical features; the K750i sports a rather dated design, and the LG, with its curved edges, looks a little better. I haven't tested it, so I will reserve opinion, but at its current price—Rs 10,500—the K750i is hard to beat in terms of features and performance. Sony Ericsson bundles the USB cable with the phone. A 512 MB Memory Stick will set you back by an additional Rs 1,000.

Intel Vs. AMD—Again

I need a laptop for business use as well as for watching movies at home. What processor / platform should I opt for as a cost-effective solution and for good battery life? I want to decide from amongst AMD Turion, AMD Turion X2, Intel Core Duo, and Intel Core 2 Duo. Is it true that with the launch of Core 2 Duo, Intel is now the frontrunner in providing the best price/performance ratio?

Manav M

With the launch of the Core 2 Duo, Intel has indeed claimed back its performance title. On the mobility front, since the launch of the Pentium M processor, Intel has had an edge over its competitors. The Turion platform from AMD is good, but falls short of Intel's processor. Any laptop you buy right now should be Core based—Dell and HP have a decent line-up at good prices. Read our laptop test in our October 2006 issue, though the Core 2 Duo laptops were launched only after the test. If you're looking for a laptop around Rs 50,000, stick with Core Duo—Core 2 Duo laptops will be a little more expensive.

Compatibility Conundrum


I want to buy an Intel Core 2 Duo processor based system, but no vendor I visit is very keen on selling this new processor. They say the kit comes with a Gigabyte motherboard and not Intel original. Specifically, I want an Intel Core 2 Duo E6300 and a compatible motherboard. I have a PATA hard drive, and one vendor told me I can't connect it to the new motherboard. Is this true? Also, please suggest a decent graphics card for Windows Vista.

Avinash Singh

There are absolutely no compatibility issues between the Core 2 Duo and the Gigabyte motherboard; your vendors are lying. If you want to buy an original Intel motherboard, go with one based on the 965 chipset—there are around 11 boards to choose from. Read about them in our November 2006 motherboard test.

Your PATA hard drive will work fine, but I recommend switching to SATA as soon as you can—the slow transfer speeds of PATA will become more noticeable as the rest of your PC gets faster. The Core 2 Duo E6300 is an entry-level processor and the cheapest, and if you can spare 4K more, I would suggest the E6400—it offers better performance with more demanding applications.

To run Windows Vista, anything upwards of an NVIDIA 6600GT or an ATI X850 should be fine; I recommend a 7600GT-based card. You'll get a decent one in the Rs 9,000 bracket. ■



Samir Makwana

echnologies in communication systems keep changing. You've probably come across "2G," "3G," and "4G." But what does "G" mean anyway? Put simply, "G" is "Generation"-it refers to the generations of evolution of wireless communication systems. The first generation, 1G, was based on voice-only analogue cellular systems: the second generation (2G) on digital transmission technologies; and 3G focused on integration of voice, data and multimedia transmissions at greater speeds.

Different Views And Definitions

As we move towards this, the next generation of wireless communication, there is much difference in opinion on what 4G exactly will be and consist of. A number of different definitions and views on 4G have been put forth by different companies and countries! It is, therefore, difficult to give you a *definition*, as it were, of 4G.

The International Telecommunications Union (ITU) defines 4G technology as providing datatransfer rates of 1 Gbps when stationary and 100 Mbps in a mobile environment. Japan's NTT DoCoMo has introduced the concept of "MAGIC" in its vision for "Mobile multimedia; Anytime, anywhere; Global mobility support; Integrated wireless solution; Customised personal service."

According to the European Commission, 4G would ensure seamless mobile services across an intermeshed web of wireless systems and networks—from private to public, indoor to wide-area.

We haven't seen 3G yet, but we've been told India might leapfrog directly to 4G

4G will probably be a convergence of technologies that would allow seamless communication via broadband over wireless networks using the best available network (wireless LAN, radio, TV broadcasts, or satellite).

The ITU has dubbed 4G as "3G and beyond." There is still a cloud of confusion, though, about the definition... but at least we know what 3G is, so:

The Problems With 3G

The third generation of wireless communication technologies aimed at supporting voice, data, and multimedia over wireless networks with higher transmission speeds. There were limitations and difficulties that 3G failed to overcome: the difficulty of moving across different wireless networks seamlessly, the limitations of the spectrum and its allocation, and data and multimedia transport at high speeds between fixed networks and sub-networks.

The fourth generation has been touted as being able to overcome these limitations by improvement in areas of wireless networks, with regards to capacity, bandwidth, mobility, wider area coverage capacity, and service properties—categories, cost, and quality.

What Does 4G Promise?

The major change with the deployment of 4G will be wider broadband for mobile wireless communication. This generation focuses on optimised transmission of multimedia content through seamless networks covering wide areas. It will also support fixed wireless networks in addition to other cellular services.

By integrating existing technologies with emerging advanced technologies, 4G will offer broader bandwidth, smooth and quick transport of data and multimedia over a large number of wireless devices and networks, and quicker transfer of data/call in progress from one network to another without a communication break.

According to industry experts and researchers, 4G networks would provide transmission rates of up to 100 Mbps in stationary conditions, and up to 20 Mbps at 100 miles an hour! This means that an entire CD can be sent across in a minute!

In future 4G infrastructures, IPv6-based (refer *Know More About IPv6*, *Digit*, October 2006) network architectures will support a large number of wireless communication devices and will be used as a common protocol by various sets of networks for Internet access over wide areas. IP-based systems will offer an end-to-end state of data transmission with minimal data packet loss.

There are, in this, the fourth generation, a lot of technologies and standards that will be competing: WiMAX, WiBro (Wireless Broadband), and more to come.

Deployment

The deployment of WiMAX (802.16e) as the next generation 4G technology platform was announced by Sprint Nextel with support from Intel, Motorola, and Samsung earlier this year. NTT DoCoMo is actively experimenting on the packet speed transmission and further developments in 4G technologies. Its deployment worldwide is expected after 2010, with the assumption that 3G networks and technologies will have been successfully deployed.

According to Dayanidhi Maran, our Minister of Communications and IT, thirdgeneration technologies have certain limitations, and would not prove to be cost-effective. He therefore announced, in 2004, a plan for the country to leapfrog to 4G.

It's absolutely unpredictable what technologies might evolve until 4G is actually implemented, and how it will be. At present, industry experts and developers propose it as a convergence of technologies, such as a combination of WiMAX and WiFi.

 $samir_makwana@thinkdigit.com$

Space.com & LiveScience.com

Bored? "Go read a book," as they say. Or you could head to these sites and rekindle the sense of wonder you had as a kid

Prakash Ballakoor

Space.com

nother one-stop-shop portal, space.com has all the top stories, images and videos related to space, satellites, behind-the-scenes politics that affect space programmes, and more. To round it up, there's even a small section on "gossip"!

The main page sports an easy, tabbed layout. That aside, what pleased us most was the content! "Destinations," the home page, has the latest news and analysis. This page also sports top stories, special reports, and events around the world. The multimedia content here includes videos and animations relating to space science: you can see a video of the Leonid Meteor Shower, for example. A Reader's Pick section showcases the best-voted images and videos.

The "News" section showcases five highlights of the day; the Recent Headlines tab here leads you to a listing of contemporary news items.



The SpaceFlight page: videos and more

The section called SpaceFlight is dedicated to space launches. You get complete coverage of worldwide space launch operations as well as mission archives. There are interesting videos to be watched here.

The Science section talks about discoveries, new findings, and such. Why do scientists believe there's water on Mars? Tons of well-



Space Technology-the bleeding edge

researched articles are waiting to be read here. If you didn't know the sun has sisters, or of the history of black holes, this is the place to be.

The Technology section profiles the various technologies related to spacecraft, robotic probes, rockets, and failed missions.

"Entertainment" updates you on movies, books, comics, TV shows, serials, and even *songs* about space, *aliens*, astronauts, and more.

Space.com is not just about news and entertainment—it also has content for hardcore stargazers, in the Space-Views section. Multimedia content here relates to the solar system, the Milky Way, and galaxies. Wallpapers and images of imaginary space stations, satellites, and such can be found here. Images from the Hubble telescope and rare Space Shuttle images find a place here, too.

This beautifully-made site will most definitely satisfy the appetite of sky-gazers (and young, wannabe astronauts)—we certainly loved the quality, quantity, and range of the content, and we also happen to have loved the design! For those yet to explore "the world of the universe," so to speak, we bet that having visited the site once, you'll be hooked!

LiveScience.com

Awonderful site, this one dedicated to science in general. You can find stuff relating to the animal kingdom, health, forces of nature, environment, technology, fictional science, history, and strange news.



Navigation is a snap at LiveScience

The first section—"Animal Domain"—is one of the best: it features some of the wildest and strangest facts about animas. An "Animal of the week" section puts the spotlight on a particular animal, with a small description and images. If static images are off-putting, there

are videos to watch! Watch the Wasp Hound, extraordinary birds, and baby pandas! In this section are also quick links to attention-grabbing stories classified by animal habitat—earth, water, and air. For the serious, detailed studies of subjects in the animal world are discussed in a section called "Animal Domain."

"Health SciTech" talks about everything health-related: innovative drug research, myths, and facts related to human health. Videos include Attention Training, Flu Fighter, Exercise and



Health SciTech: the state of the art

Genetics, Gene for Exercise, Humor and the Sexes, and thousands more! Special reports under four permanent categories—Edge of Humans, Smart Medicine, Inside your Mind, and Live Longer, bring you the latest news in these fields. The titles should be enough to whet your appetite.

"Forces of Nature" talks about weather, changes in climates, disasters due to nature, and strange phenomena. Predictions about forthcoming disasters of nature and how these will affect us are covered in the Top Stories section.

Did you know that diamonds can be melted? That batteries can be recharged wirelessly? That light bulbs can burn away tumours? Such facts and more are to be found in the Technology section. Technologies of the future, and innovative developments, are discussed under "Science of Fiction." Interesting name for a section!

"Strange News" covers the wildest innovations and happenings in the fields of nature and medical science. Take the idea of ghost hunting, for which high-tech equipment is used by ghost hunters!

This, again, is one of the best Web sites we've come across in a long time. Like with space.com, it's hard not to keep coming back for more.

prakash_ballakoor@thinkdigit.com




An Actual Class Vs. A Virtual Classroom Session

I'm one of the lucky few to have had the opportunity to experience both a regular classroom session as well as a virtual one. So what's better, in terms of the learning experience, and more importantly, in terms of fun?

Samir Makwana (samir_makwana@thinkdigit.com)





Stage 1 Guest lecturers are often invited to take sessions on special topics in colleges. Some of them are really interesting and keep you engrossed, while others can put you to sleep faster than a sledgehammer to the temple! The guest this time, was from the US, so we tried to show him some respect by passing fewer chits around.

A few months later, my college scheduled a virtual classroom session with a different professor from the US. We were worried that our shared 1 MBps connection might not suffice; however, it seemed good enough. The time difference was painful, because not only was the professor in the US, a lot of the students were from different countries / cities.

Stage 2

This lecturer's style appeared to be dictating from pre-prepared notes—70 pages of them! Our hands were killing us as we wrote page after page trying to keep pace with his dictation. Finally a friend hit upon a solution, and began pretending to not understand his American accent, making him repeat himself often. He got the drift and slowed down.

This professor had a thicker accent than the previous one, but because we were in a multinational virtual classroom, a lot of us were too shy to ask her to repeat herself. What she did do, before leaving, was to give the most confused-looking out of the lot her e-mail address.

Stage 3

The distinct advantage of the real classroom was the fact that I could ask questions and have them answered immediately. Also, with everyone present, the lecturer didn't need to explain the same thing over and over again to all 30 students!

The biggest advantage of the virtual world is the fact that all course material and suggested reading are already in the digital format. Photocopies fade, and aren't as clear.

Stage 4 Thankfully, he left us a copy of his notes so we could all make photocopies for ourselves. Good thing too, because writing 70 pages at a speed of a page a minute is just a tad much for me! The professor kept in touch with us via e-mail, and even sent us her notes, pictures, audio, and other material after the session. The tech way was proving to be the couch potato's dream!

Fun: 4.5/10 (What did you expect?)




Fun: **7/10 (A novel experience!)**



And The Winner Is...

The old way has the advantage of face-to-face interaction, and you get answers faster. It also means a smaller class with more attention being paid to each individual student. This was a tough choice, but I chose to go with the tech way as the winner. The virtual

session helped us interact not only with the professor, but also with people from across the globe. Besides, I'll do anything to have my notes in e-format! Of course, if there's no broadband connection, you'll just have to forget about the virtual classroom!



A Complete lowdown on 31 categories to help you make that crucial buying decision

INDEX

INDEX	Hard Disks124	Motherboards140
	Inkjet Printers126	MP3 Players159
Accounting software110	Input Device128	OCR160
Antivirus 154	Laptop Accessories156	Optical Media142
Cabinets	Laptop Batteries 157	Optical Drive 161
Camcoders155	Laptops130	Processors162
Cell Phone	Laser MFDs132	Projectors144
Desktop PC116	Laser Printers134	Speakers146
Digital Camera118	LCD Monitors136	TV Tuners
Flash Drive120	Mail management Software 158	UPS 150
Graphic Cards122	Memory138	WiFi Device152



DOING THE MATH

Accounting software can't make child's play of managing accounts, but it can go a step in that direction

A ccounting is an important and integral aspect of any business, and can be a key component in its success. Accounting software provides you with the tools and information to keep your financial records in check, but there are many packages available, and determining the one that suits you is a bit tricky.

OUESTIONS TO ASK

What accounting modules are present?

Accounting modules are categories required to successfully maintain your business finances (such as Accounts Payable and Accounts Receivable). Does the accounting software have all the basic accounting modules you'll need? The

bells and whistles of the software are irrelevant if the basics aren't covered.

What reporting features are available in the software?

Consider an accounting software that offers a wide range of reports. You should be able to print at least one kind of report for every module. Reporting features are often built into each section, but it's better if you can create reports from anywhere in the program. Customisable reports save you time; look for accounting software that will let you set your own criteria.

How easy is it to use the software?

Look for software that is simple to install, set up, and understand. The best account-

ing programs make navigating intuitive, so you never have to guess where you are or what to do next.

What about help and support?

Look for e-mail and phone support; toll-free and live support as well as online help is a bonus. Online, you can look for indexed help topics that can be searched easily. You'll want quick access for both technical help and accounting help for your software. Accounting software



What To Look For

Accounts Receivable: Sales of products, goods, or services rendered, including invoices and shipping for sales. It should provide age-wise reports of debtors.

Accounts Payable: This involves paying bills, writing cheques, paying vendors, making purchase orders, and creating quotes and memos. It should provide agewise reports of creditors. Prefer accounting software that has provision for bad debts. You should be able to create custom purchase orders, quotes, and vendor credit memos; and also be able to print cheques, tax forms, and customise vendor cheques.

Payroll: This section has everything you need to process payroll quickly and easily. You can run payroll for some or all employees, print cheques, void cheques or directly deposit funds. Look for details of PF, ESIC, number of employees, and calculation of total tax payable for each employee.

Inventory: This includes tracking product numbers, supplier contact information,

stocking locations, and different cost methods. Look for an integrated system along with variance reports.

Banking: The software should feature bank reconciliation statements with details of post-dated cheques. It should alert the user whenever cash balance or bank balance exceeds debit balance, and have a facility to specify exchange rates and conversion into INR.

Time Billing: Create expense tickets, daily and weekly time tickets, reports and sales invoices—all printable. Self-billing is preferable; the purchaser will bill the amount and give it to the contractor.

Job Costing: With this tool, you can estimate costs for specific jobs, specify cost codes, and divide jobs according to their phase. You can also track jobs and specify completion.

General Ledger: Here's where you change accounting periods, make ledger entries, and register accounts.

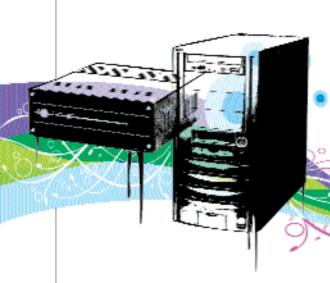
companies should have qualified people—both technicians and accountants—who can answer tricky questions.

Will the finance software grow with your company?

Look for accounting software that lets you grow and customise your system to fit your individual business needs. In short, the accounting software should be able to adapt to your company's growth.

Does the software have a Fixed Assets feature?

This is the least common of features, yet it is of enormous importance. The software should be able to calculate depreciation as per the income tax act and company act, and according to writtendown value method and/or straight line method. A location-wise fixed asset register should also be maintained. It should be able to manage as many fixed assets as you may require.



HOUSING PLANS

The role of thermal dissipation falls solely on the trusty old cabinet, which until yesterday was merely considered a necessary evil...

o I really need a new cabinet?" Well, the fact is, if you asked us this a few months before the Pentium 4s and Athlons of the world came along, we'd have answered in the negative! Processors. memory, graphics solutions, and hard drives have all become significantly faster. The downside is power consumption, which results in higher heat dissipation. A few years ago, a 180-watt power supply (we're talking real output and not claimed) was sufficient to power an entire PC. Today's graphics cards happily consume in excess of 200 watts, and top-end dual-core processors demand close to 150 watts!

All this heat generated has to go someplace, and that's why choosing the right cabinet has become essential for a silent, stable computing experience.

MYTHS AND REALITIES

Combos are better: a huge mistake most people make is to settle for the cabinet and power supply combo their hardware vendor dishes out. Cabinets are available discretely, and you can also select a power supply—even if it's a different brand. There are no compatibility issues, and neither are you under any compulsion to buy them as a bundle. You may need a snazzy-looking cabinet but a cheaper power supply. A hardcore enthusiast may buy a cheap cabinet to mod, and a powerful power supply.

More fans means the cabinet is better: While more fans may seem to aid ventilation, more critical is the airflow. It's not the number of fans that is important. It's the direction of airflow, as is the ability of a cabinet's fans to draw in fresh (cooler) air, and expel hot air simultaneously.

OUESTIONS TO ASK

Does the cabinet support at least two fans?

You'll need two fans at least, one to remove hot air, and another to blow in cool air. Your cabinet may not come with two fans, but should have the required screw holes allowing you to mount such fans later on. As mentioned, try to ensure support for larger -120 mm fans.

I've heard of "compliance" in relation to cabinets. What's that?

The latest cabinets sport compliances to certain thermal standards. Because these standards are the "minimum

recommended," some enthusiast cabinets may exceed these standards. In such cases compliances will not be mentioned. However, the TAC standard (Thermally Advantaged Chassis) is one such standard that is pretty much adhered to (or exceeded) by most cabinet manufacturers. The TAC standard calls for a compulsory vent in the side panel over the processor-heatsink area, called the CAG (Chassis Air Guide). TAC also makes mandatory another, smaller vent above the graphics card area. Besides this, front and rear vents (which are capable of being populated by fans)



are necessitated. The reason behind the TAC standard was the excessive heat generation by today's PCs, which causes stability issues especially in tropical climates such as ours. It's good to look out for a cabinet that has a few (if not all) of these features. Give larger fans preference: they're quieter and move more air.

Future Trends

Cabinets don't "evolve." Rather, they react to changes in other product categories. We've seen a lot of snazzy "seethru" cabinets, meaning the presence of a transparent, windowed side panel. Manufacturers aren't very far behind the case modding enthusiasts with the jazz factor, and the good news is when you go cabinet shopping, there's absolutely no dearth of good choices.

9

What To Look For

Form Factor: Cabinets are compatible with all ATX motherboards, so your choice of cabinet will never restrict your choice of hardware.

Desk space is your main deterrent here. The basic form factors are Full Tower or just Tower (tall, full-size cabinets), Mid-Tower (which typically support 4 x 5.25 inch external drive bays), and Mini-Tower.

As a rule, cabinet vendors aren't very vocal about these standards. You'll need to do your homework here.

Expandability: A cabinet will typically house three to five optical drives, depending on its height (form factor). Always look at the word "external" when checking on the number of available optical bays. A cabinet may support six 5.25-inch drives but only four may be external. This virtually means that the two internal 5.25-inch drive bays are useless, unless the cabinet bundle includes a 5.25-inch to 3.5-inch converter (in which case these are usable as hard drive bays). Similarly, for hard drives, you need to check for the number of internal 3.5-inch bays.



MYRIADS OF MOBILES

Choosing a cell phone is probably the most difficult task across all categories of tech products!

ell phones today have so many functions, shopping for one is a formidable task. The sheer numbers of phones lining some streets in cities like Mumbai and Delhi doesn't help either!

MYTHS AND REALITIES

- ▶ Charge the battery only when it's completely drained: Cell phones today use lithium-ion batteries, so one need not wait till the battery discharges completely. This idea is true only with NiMH batteries, which are no longer used.
- Signal booster stickers help in reducing dropped calls: If boosting a signal was so simple, why didn't the manufacturer incorporate a signal booster in the first place? Don't believe this petty claim! Your cell phone manual will probably have instructions on how to hold the phone so as to avoid signal interference.
- ▶ It's dangerous to use cell phones in or near petrol pumps: Quite true. Radiation such as those emitted by a cell phone can at times ignite flammable chemicals.

QUESTIONS TO ASK

What are the types of cell phones?

From a design perspective, candy bar, clamshell (flip-open) and sliders are the

most common. On the price front, budget, mid-range, smartphone and PDA-phone are the categories.

Any phone below Rs 5,000 fits the budget category: rudimentary features such as a colour display, SMS, a 500-odd contact list, alarm clock, and a calculator are part of the package.

Mid-range phones fall in the 5-15K range. They include all the basic features and also come with an MP3 player, a PIM, a better digital camera, and more.

Smartphones are nearly identical to mid-range phones, but offer support for installing third-party applications, games, etc. and also have excellent PC synchronising options.

PDA-phones are for on-the-move folks who demand instant access to data and seamless synchronisation with their PCs—PIM functionality is key, and so is the ability to input data faster.

What should I look for in a cell phone for playing music?

Check how many file formats the MP3 player supports. Second, check the amount of memory the phone offers, and whether it has an option to increase the capacity. Third, check the type of memory it supports: MMC and SD cards are cheaper than a Sony Memory Stick.

Can I buy a cell phone instead of a digital camera for taking photos?

Most cell phones are equipped with VGA or 1.3 megapixel (MP) cameras. VGA is too low for good-quality photos, and 1.3 MP cameras offer just about decent resolution. Phones with 2 MP and above offer good photos, with better colour reproduction and less noise. We're now seeing phones with 3.2 MP cameras, which rival even entry-level digital cameras.

What are the different ways of connecting a cell phone to a PC?

Mid-range phones and above have USB or proprietary ports. In most cases, the cable is optional and expensive. If your phone supports Bluetooth, buying a

Bluetooth USB dongle makes for an easy and cheap connection with a PC. Quite a few PDA-phones support Wi-Fi.

Do I need software to connect the phone to a PC?

Yes. The software is bundled along with the phone on a CD, or can be downloaded for free (in most cases) from the manufacturer's Web site.

What about accessories?

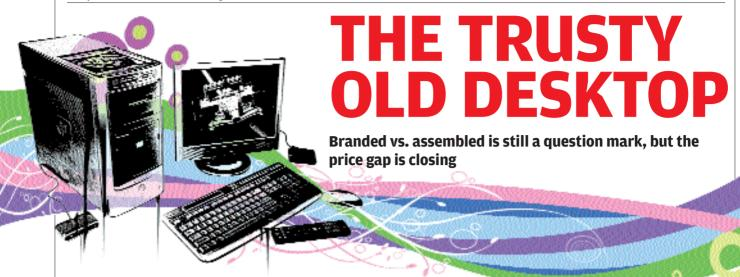
Music lovers should invest in good-quality headphones. A crystal case protects your phone from impact. A desk cradle for a PDA-phone makes life easy; look for one with a charging point for an additional battery.

0

What To Look For

Inbuilt functions: Look for the following: Directory (the number of contacts that can be stored), messaging (text and MMS), a calculator, games: the ability to install additional games if desired, and some pre-loaded ones, personalised/custom sounds, an appointment reminder/calendar, auto-redial, voice-activated functions, vibrate mode: built upon with profiles, lock/alarm, integrated stereo FM radio, external volume/ringer control, profiles.

Advanced features: Look for the following: 1.3 megapixel and above camera for better pictures, a memory card slot—it comes in handy when using the phone as an MP3 player, PC synchronisation—useful when using the phone as a PDA, MP3 player—look for one with features such as equaliser and dedicated buttons for playback, Bluetooth—good for short-range communication between phones, GPRS (General Packet Radio Service) for Internet access, Handsfree headset/speakerphone, voice recorder.



ssembled PCs once ruled the market entirely, while branded PCs were relegated to medium to large businesses, schools, and colleges. In a market like India where value for money affects all buying decisions, this was quite expected. But things have changed. Though assembled PCs still retain a bigger market share, branded PCs are getting a stronger hold of the market. The factors that have led to this change are many, but the strongest one is that branded PCs are available for only a little more than what an assembled PC costs.

MYTHS AND REALITIES

Branded PCs are expensive: True only to an extent. Branded PCs cost a little more than assembled PCs. There are some very strong justifications behind this, though. Branded PCs come with licensed software, offer better support and features like one-touch recovery.

Branded PCs offer lower-powered configurations: Not true at all. Most PC manufacturers have offerings targeted at all segments of the market. And if you want to specify your own configuration, some manufacturers allow you to do that as well.

QUESTIONS TO ASK

What kind of support do I get?

The most important question. Check whether the manufacturer has a helpline for technical support. A technical support line lets you get in touch with qualified technicians who will help you troubleshoot your problem. Most software glitches can be resolved by talking to technical support. They also help you determine if there is a hardware issue with the

PC. Depending on the warranty provided, your PC can either be collected by authorised personnel, or you may have to carry it in to the nearest service centre.

Can I overclock my branded PC?

Overclockers, stay away from branded PCs! They don't allow you to overclock using the BIOS. And if you try some hard overclocking, it *will* void your warranty!



What To Look For

After-sales support

Never forget to check the guarantee/ warranty provided by the vendor. Some vendors have a replacement warranty, while others just fix the component in question. A replacement warranty means a quicker turnaround time. Check where the nearest authorised service centre to get the unit fixed is. This factor doesn't sound very important as long as your PC is working fine, but not so once you face a problem!

Bundled software

Most PCs come pre-installed with an OS. Some low-end PCs come with either FreeDOS or Linux installed. These require you to buy your own copy of Windows (if you need it), and this can push up the overall cost of your PC. If you opt for a PC with Windows pre-installed, check the version; you also get some utilities like CD/DVD authoring tools at no extra cost.

Make sure you get copies on CD of the OS, drivers, and other software in case you want to do selective installation.

Features

Branded PCs offer you features like one-touch recovery. This helps you recover your PC to factory-shipped state—no need to go about formatting and installing Windows, drivers, and the other software that came pre-installed. Check for the location of the connectors. It's good to have the USB ports and audio connectors on the front.

The Display

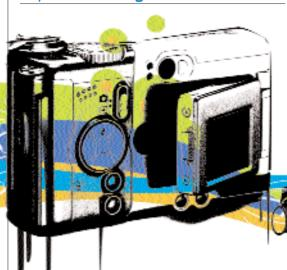
We recommend investing in an LCD display. They save a lot of space, and don't add too much to the cost of a system. LCD is the way to go for the future. If the vendor is offering the option to buy your monitor separately, refer to the section on LCD monitors.

Can I upgrade my branded PC?

Upgradeability is one area where branded PCs lag behind their assembled counterparts. Since some branded PCs use custom-built motherboards, upgrading components can be a problem. Check the manufacturer's Web site and find out what upgrades are possible. These may include installing more RAM, a better graphics card, or a larger hard drive.

Future Trends

It's time to usher in HD (High Definition) content. Today, you can record live TV shows and pause them; what's more, you can view one show while recording the other, and you can do all this with a remote! In the near future, with better hardware—namely, larger displays and more number of supported sound channels, PCs will change the face of entertainment. Bigger and faster hard drives will ensure that you can store as much HD content as you desire.



DIGITAL EYES

Film is dead... and here's how the world is shooting these days

pigital cameras—everyone seems to either have one or want one! If you haven't already taken the plunge, there's no reason not to... if you're clueless, here's a handy guide.

MYTHS AND REALITIES

Digital Zoom: A totally useless feature, it's pure marketing hype. Also known as interpolation, it causes severe deterioration in shot quality. Never buy a camera on the basis of this feature. Look at the other specifications on offer (like optical zoom).

Megapixels: Important, but severely overrated. Two decent cameras, one with a 6-MP rating and the other with an 8-MP rating could produce startlingly similar results.

Onboard memory: Not really important; after all, 32 MB will allow you to store just five or six photos at 6 megapixels. You'll need a memory card anyway, so you can safely overlook the onboard memory available.

Large LCD viewfinders: Flashy but not really useful. The larger the display, the quicker your batteries will run out. Something in the range of 2 inches should be good enough.

QUESTIONS TO ASK

What form factor is right for you?

Is portability important, or do you want a bigger camera big on performance? Size and functionality is generally a trade-off. Choose between the ultra-compact, compact, SLR-like and SLR form factors.

Do you plan on using your camera for video recording?

Most cameras support video recording at 352 x 288. Some newer ones support 640 x 480. The frames per second rating is important: at 352 x 288 it should be around 30 fps, while at 640 x 480, look for at least 15 fps. Don't expect great quality though, that's what camcorders are for. You'd be better off buying a digital video camcorder that offers still photography as a feature if what you're really looking for is video recording.



Do your hands shake while clicking?

Look for image stabilisation. This assists in taking blur-free shots by compensating for hand-shake.

Future Trends

Standardised file formats are perhaps the biggest drivers of digital imaging, maybe even more so than the digital camera itself. While all digital cameras support the JPEG format, a few support TIFF, and even fewer support the RAW format. Most professional photographers will swear by the sheer flexibility of RAW, owing to the 16-bit quality of RAW images (all other formats offer a maximum of 8 bits).

Despite the enormous size of RAW files, manufacturers are slowly beginning to add RAW capture support to digicams. This is possible partly due to the diminishing prices of Flash memory.

What To Look For

5 Megapixels: Do not go below this—output quality will suffer. If you want 5 x 7 prints of your photos, 6 or 7 MP should suffice.

3x optical zoom: The minimum. For outdoor shooting, you'll need much more—12x should suffice.

Memory Options: Flash memory is getting cheaper, and rapidly. 1 GB cards offer the best bang for the buck, and we recommend at least a 512 MB card. At a resolution of 5 MP in high-quality mode (applicable to JPEG), you'll get about 200 photos. Brands are important as far as Flash memory goes. Don't buy unbranded memory cards: transfer rates, performance, and reliability will suffer in the long run.

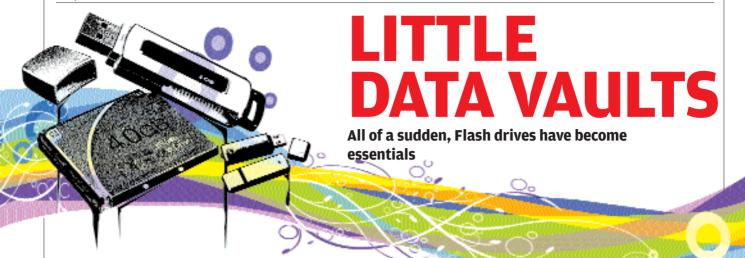
Macro Mode: You can take stunning close-ups with minute detailing on small subjects—flowers, jewellery, insects, and such.

Rechargeable Lithium-ion batteries: Regular batteries mean recurring expenses. Moreover, changing batteries can be a pain. A camera using Li-ion batteries is highly recommended because of the sheer convenience offered. Most cameras with rechargeable Li-ion batteries will allow the batteries to charge from the USB connection itself.

Indoors and outdoors: For outdoor and scenery shooting, you need lots of optical zoom (12x is a good place to start), and perhaps an SLR-type camera. A good flash for indoor shooting is an absolute must—for outdoors too, except when shooting in sunlight.

Connectivity options: All cameras come with USB 2.0; some may come with FireWire. This gives you flexibility as well as greater transfer speeds. Look out for Wi-Fi connectivity, an emerging feature on a few select models.

Other things: Look for multiple exposure settings on the camera. Shutter speeds have a number of settings; the more the camera supports the better. Look for lots of white balance options as well, which will allow you to adjust image tone according to lighting.



lash drives use the USB interface, and can be used for data storage as well as portable desktop computing. The reliability and compact size of these drives makes them ideal for carrying your data along. Remember, they're more reliable than CDs or DVDs! These days, some Flash drives come with innovative features like U3, which allows you to use your software without installing it on a computer.

With the portable versions of most commonly used software available, you can virtually carry your entire office with you in that tiny space: wherever you go, just plug in your Flash drive and you have all your software in front of you!

You can also configure a Flash drive so that your computer can't boot unless the drive is plugged in—making for a lock and key mechanism.

Flash drives capacities are in the range of 32 MB to 8 GB. Flash prices are falling by the month, and you can get a 1 GB drive for Rs 1,000. Select the capacity based on requirement, but there's no point opting for less than 256 MB (Rs 600).

The interface of choice is USB 2.0. Don't even think about buying an older USB 1.1 drive—your dealer may have old stock left—it'll take ages to transfer large files. USB 2.0 has a transfer rate of 480 Mbps—compare that with USB 1.1 (a.k.a. USB Original) at just 12 Mbps!

Flash Drives As Memory Card Readers

In addition to the inbuilt memory, there are Flash drives that also act as memory card readers. You can plug in a supported card and just go ahead and access them. Supported memory cards differ depending on the model

and manufacturer. This really neat feature comes in handy if, say, you want to transfer photos from your camera stored on an SD card to a PC, or if you want to transfer MP3s on a miniSD card to your cell phone and you don't have the necessary cables to connect your phone to a PC. This feature, essentially, saves you from needing to buy a memory card reader. Of course, if you have a laptop with a memory card reader, there's no point in getting such a drive.





What To Look For

Security

Many drives offer integrated software that requires a user to enter a password in order to access the data—a very useful feature indeed for the paranoid. And for those who tend to forget their passwords (or are so paranoid they think someone might crack them), there are Flash drives with biometric security. They have biometric sensors attached to the drive. You'll be able to access your data only after swiping your finger!

Software features

You now get Flash drives that support the U3 standard. This allows you to carry your software and preferences around on the drive, eliminating the need to install the software on any machine you use. You can also use your software on a public computer where you don't have the rights

to install software. You need not configure your software settings every time you change a machine—your preferences are saved on the drive and loaded when you plug it in. There is a wide range of applications available for U3 drives, spanning across almost all software categories. Manufacturers also bundle some commonly used software with U3 drives. You can download more U3 software, both paid and free.

Build quality

Flash drives are usually used to carry important data, so the build quality of the drive is important. While most drives come in regular plastic casings, some of the expensive ones come with a rubber casing so they're more rugged. Try and opt for a drive with a sturdy-preferably rubber-casing.

Future Trends

Larger-capacity Flash drives have become quite affordable now, and Flash is getting cheaper by the month, like we said. Windows Vista's capability to use Flash drives as cache in the form of the ReadyBoost feature will speed up your computing experience.

Essentially, you can plug in a Flash drive and have it show up as physical memory on your system. You can also unplug the drive without any fear of losing data or affecting an operation. We're really looking forward to this combination of portability and increased performance.

Flash drives are changing their form factor as well. From the thumb-sized Flash drives to wearable drives that can be wrapped around your wrist, they have become trendier.



GET REAL!

Graphics Cards are bridging the divide between reality and virtual reality. Usher in the new age by getting one for yourself!

raphics cards aren't now considered a novelty exclusive to the rich or to gamers. With very tangible real-world benefits, it's time everybody discovered the sheer performance and viewing benefits, not to mention the display flexibility, that a graphics card brings with it. Need we mention that with Vista coming out in a few months, this bit of hardware will become a necessity? Even an upgrade to a very mediocre graphics card from an onboard graphics solution will give you significant performance gains.

MYTHS AND REALITIES

▶ More onboard memory is always better: a general rule of thumb, but not necessarily so. It's the chipset that's important above all else, and then memory. Putting 512 MB of memory on a low-end or mid-range card won't make any difference, since the graphics core will never be able to properly utilise all the memory bandwidth available to it.

▶ Clock speeds: another big myth. With the same chipset, sure, clock speed matters, but across chipsets and cards, it doesn't play a big role. This specification is more limited these days due to heat dissipation. What counts is the number of million / billion pixels and triangles a card can draw per second.

■ Buying the fastest cards will ensure future proofing: absolutely nothing is future-proof in the world of graphics cards! Even the fastest cards available today will become mediocre if not defunct once DirectX 10 games emerge.

QUESTIONS TO ASK

Is a high-end card necessary?

In a word, yes! Because Vista will use 3D graphics for even regular windows, and not just games, a 256 MB DirectX 9 compliant card is the minimum recommended solution for Vista's Ultimate Edition.

The graphics core?

The choice of graphics processor is very important, since it directly affects performance. High-end graphics cores like the G70 and G71 have the following cards based on them: GeForce 7950GX2. 7950GT, 7900GTX, 7900GT, 7800GTX, 7800GT. ATI's R520 and R580 result in the following cards: X1950XTX, X1950XT, X1900XTX, X1900XT, X1800XT. These cores have certain characteristics like compliance to APIs, number of Pixel and Vertex Pipelines, and of course, clock speeds. The performance difference between two different parts based on the same core can be as much as 15 per cent, and with dissimilar cores, more than 100 per cent!

Extra connectivity options?

S-Video and Composite ports, which allow you to output the display to a TV set, are a plus. If you want to record TV, choose a graphics card with an integrated TV-Tuner. DVI connectivity has become essential these days, and a good-quality TFT panel can get a 10 per cent boost in visual quality just by using digital connectivity.

What about AGP cards?

AGP has been largely defunct ever since PCI-Express became mainstream. AGP cards are costlier than PCI-Express cards based on the same chipsets. Buying an AGP card makes no sense today, unless you have an old PC whose video solution just went kaput.



Future Trends

We've all been exposed to the news that DirectX 10 will be the next big catalyst for the gaming industry, and both game developers and graphics card manufacturers are no doubt rubbing their hands in glee. PCI-Express 2.0 is also set to take over from PCI-Express 1.1, though backwards compatibility will be maintained. Supporting 10 GBps-version 1.1 supported 8 GBps-this new standard promises a few optimisations besides the obvious bandwidth advantages. With the kind of raw horsepower that today's graphics cards have, not to mention multi-GPU setups-SLI, Quad SLI and CrossFire-things can only get better. ■

What To Look For

Graphics processor: The core is as important as your CPU is to your system. All those pixel pipelines and the huge pixels per second count is courtesy the GPU (Graphics Processing unit).

DirectX 9.0c (Shader Model 3.0 support): DirectX 9.0c compliance and actual support are different. Make sure of support for Shader Model 3. Though DirectX 10 cards are already out, the actual API is still some time away, so it makes sense to wait a bit before investing in these costlier cards.

Dual DVI support: Allows for the connecting of two flat-panel monitors. With the falling price of LCD monitors, you should ensure that your new graphics card features at least one DVI connector.

Memory: 256 MB of video RAM is almost de facto these days for a smooth multimedia experience. That said, it makes sense to opt for more memory only if you are planning on getting yourself a much faster graphics card, and if you intend to run a lot of games on it. 512 MB is generally enough!



ver the past year we've seen an almost complete shift to Serial ATA. Manufacturers have also been bumping up both drive speeds and storage size. Several new models offer the best of both these worlds. Even better, you needn't pay much—hard drives are seriously affordable today!

Sceptics—would you call a 320 GB hard drive retailing at Rs 5,000 cheap, or what? 250 GB hard drives hover around the 4,000 rupee mark! The reason for this price downswing is the sharp incline in demand; multimedia content, DVD movies, and games being the reasons.

Myths And Realities

- ▶ Choose any hard disk, it won't affect performance: Wrong, big time! A hard drive is the slowest performing device in your PC, and its biggest bottleneck. The speed of a hard drive's spindle together with the integrated drive electronics affects performance a great deal.
- Bigger hard disks are much costlier, overlook them: Not so; it's price per GB you should look at. A 250 GB hard disk may have a lower cost per GB than a 160 GB drive.
- ▶ SATA II is much better than SATA I: SATA II is a newer standard. Performance gains aren't that really much.

The difference in actual, real-world data transfer rates would be less than ten per cent! The pricing should be the deciding factor.

► Warranties make the big difference: Today, warranties are identical across hard drive vendors for most models: five years. However, you do need to enquire about warranties, since some models—typically older ones—may come with shorter warranties. In any case, remember that if a crash happens, money isn't much of a consolation when you've lost your data!



What To Look For

SATA II

SATA II is allows a theoretical transfer rate of 300 MB per second, as opposed to SATA I which allows half as much. Although this isn't true in real-world scenarios, we've seen manufacturers up the storage solutions on their motherboards to utilise some of the extra bandwidth this new standard provides. SATA II drives also have support for Native Command Queuing, which improves drive performance during multiple access operations—when you multitask applications or do multiple copying and pasting.

Size

Define your usage. Since 160 GB drives are dirt-cheap, it doesn't make sense buying anything smaller. If your DVD and music collection is extensive, you may need something in the range of 250 GB. Working with space-hungry RAW video files may see the need for a 500 GB drive. Simple browsing and office work may never need more than 80 GB.

Parallel ATA

Don't waste your time here. Parallel ATA hard disks are only for you if your

motherboard doesn't support Serial ATA.

Specifications

Spindle speed really makes a difference—the faster the better. 7200 rpm is *de facto* now, although you do get 10,000 rpm drives aimed at gamers and enthusiasts. Buffer doesn't make as big a difference, and 8 MB of buffer should be sufficient. Stay away from any 5400 rpm drives!

Multiple drives

Multiple drives will perform better if the load is shared. If your OS resides on one drive, and program files and data reside on the other, you'll notice improved performance. However, you'll also need more room in your cabinet and more power to drive all of them. The heat generated by three working hard drives will also be more.

The newer, bigger drives today are much faster than their predecessors of even a year ago. So a 250 GB drive today will be better than two older, comparable 80 GB drives. However, two 250 GB drives will perform better than a single drive provided the swap file and applications are on one drive and the OS on the other.




Future Trends

Besides the performance advantages of Serial ATA technology, we've also seen the introduction of Perpendicular Recording. This technology allows the packing of much more data (increased areal density) onto the same platter size.

We've also witnessed the dawn of a rather intriguing technology—HAMR. Heat Assisted Magnetic Recording uses lasers in conjunction with different variants of the media being used today to dramatically increase the amount of data that a drive can hold. Promises of hard drives capable of storing 10 or more terabytes of data five or six years down the line is something worth looking at!

Although the hard disk is still by far the slowest performer in your PC, it's reassuring to see the firm steps being taken to remedy the situation. ■



THE PAGE PAINTERS

There's competition from other devices, but don't write off the trusty old inkjet printer just yet!

ost SoHo setups have moved on to laser printers, while home users still prefer inkjet printers due to the lower initial cost. There is a large variety of inkjet printers available in the market, ranging from very basic inkjets for home use to those with network support for professional setups.

Inkjet printers have stiff competition today from inkjet MFDs, which promise convenience, space savings, and more by incorporating other devices. Of course, if you only need to print, as might be the case with many a home user, an MFD makes no sense.

Cost per page is a critical parameter to consider if the printer will be used in a SoHo environment. Laser printers are cheaper when it comes to cost per page, but they have a higher initial cost. For a typical entry-level printer, the cost per page hovers around Rs 2.50; colour printouts will work out still higher. Look for a professional business inkjet

printer, defined by very high duty cycles and high cost. Though the initial investment is higher, it will work out in your favour in the long run. The ink cartridges used in entry-level printers can't handle heavy loads.

MYTHS AND REALITIES

Refilled cartridges have an adverse effect on a printer

There is no solid evidence to prove this. There could be problems with print quality if the cartridge is not refilled properly, though. The ink used to refill the cartridges is the cause of concern here. The refilled ink should match the characteristics of the ink used in the original cartridges. If the characteristics don't match, it can affect the efficiency of the printer in terms of both speed and quality. This is why manufacturers recommend the use of original cartridges—and also to ensure sales, of

course! Try getting your cartridges refilled by a reputed company, not just any old shop you find that does it. To be on the entirely safe side, though, use original cartridges—you also won't have any warranty issues.

Laser printers give better print quality than inkjets

Not correct at all. Inkjet printers can have better print quality in terms of resolution. While most laser printers



9

What To Look For

Print speeds

Manufacturers always advertise the maximum printing speed in draft mode. Print speeds take a hit as the quality of the print increases. For example, a printer with a print speed of 15 ppm (pages per minute) at draft quality setting drops down to just 9 to 10 ppm while printing at 'Normal' quality. A typical entry-level printer can deliver 9 ppm at draft quality, whereas mid-range printers can print 15 pages a minute! If you require even faster printing speeds, laser printers are the only option.

Print sizes

While most printers support normal paper sizes like A4 and A5, very few printers allow printing up to A3+ size (13 x 19 inches). For most homes and offices, the A4 and legal sizes are adequate. If you require A3

support, ensure you communicate this requirement to the dealer.

Maximum resolution

While low-end printers support a maximum resolution of 1200 dpi for black printing, high-end printers support up to 2400 dpi. For regular printouts, a resolution of 300 dpi should be enough, while for important documents like official correspondence, 1200 dpi is desirable. Photo printing resolutions are identical for all printers, at 4800 x 1200 dpi for a 4 x 6 photograph.

A demo printout

Before you buy an inkjet printer, ask the dealer for a test printout. This facility might not be available with your local dealer, but most printer vendors have product demonstration stores, where you can check out live product performance.

top out at a resolution of 1200 dpi, inkjets can go up to 2400 dpi for black prints.

Only photo printers should be used for photo printing

Not necessarily. All inkjet printers available in the market can print photos at high resolutions. This is not very economical, though, as photo printing consumes a lot of ink.

Future Trends

With most devices going wireless, printers, too, have jumped on the bandwagon. Wireless printers use Bluetooth or Wi-Fi to connect to a computer. This can ease the clutter caused by cables. To enable wireless usage, though, the computer(s) need to have Wi-Fi capability. A typical Wi-Fi card for a computer can set you back by a couple of thousand rupees.



CLICKETY-CLACK

You're touching them all the time—accord your keyboard and mouse the importance they deserve!

reasonably cheap.

Ver thought of "upgrading" your keyboard or mouse? Chances are you haven't. Well, you should. You'll be pleased to know there are lots of options available—and they're all reasonably cheap.

OUESTIONS TO ASK

Do I need a "multimedia keyboard"?

A common tendency is to opt for multimedia keyboards, which are bigger because of the host of buttons they sport to help make multimedia tasks easier. But one very often sees that these "multimedia" features go unused either due to the lack of support by the OS, no proper drivers, or because the person is just too lazy to learn to use all those new buttons! So for a person who doesn't plan on using his computer for much beyond office work, purchasing a regular keyboard is a better choice.

Is an optical mouse better?


Because of the moving parts and an open invitation to dust, ball mice don't last too long in Indian conditions unless you clean them regularly. Optical mice

eliminate the moving rubber ball, so they have no openings for dust. Unlike ball mice, optical mice can function on just about any surface except transparent ones. They aren't too expensive either, and you should definitely purchase an optical mouse.

Should I go wireless or corded?

Wireless input devices have become quite popular because of thier plummeting prices. They free you of the tangle of wires and let you place them at a considerable distance from the computer. This is useful when you wish to use the computer as a TV, but wireless devices have their share of woes. Being physically disconnected from the computer, they need to be powered by batteries. You need to have a set of batteries ready to serve as replacements, failing which your input device may not be usable at all. Using rechargeable batteries can offer some respite. A wireless mouse is not good for gamers because of the inherent lag in response, which can make a difference in fastpaced games like those of the FPS genre.

Wireless input devices come in two flavours: radio frequency (RF) and Bluetooth. Devices based on RF have a smaller range than those that work on Bluetooth. Also, Bluetooth is resistant to interference while RF can sometimes be affected by stray radio signals. Don't be tempted to buy an older infrared device—they require line-of-sight and can be quite cumbersome.



A laser mouse has a higher resolution and sensitivity than an infrared optical mouse, and is better for gamers and graphics designers.

Do you get small mice for laptops?

Yes! Using the touchpad or pointing device on a notebook for an extended period of time can be a pain. Do your hand a favour—buy a little USB mouse.

Future Trends

Work already in advanced stages will allow computers to be commanded by speech in a quiet environment. Natural language and speech recognition are bound to replace input devices in the future. Handwriting recognition is getting more and more mature. Input technology that aids the disabled today is poised to become the norm of the future.

0

What To Look For

Ergonomics

Ergonomic keyboards are highly recommended. You won't feel thrilled when you first use one, but getting used to it is easy. After a few days, your wrists will enjoy it more than you think.

The Preferred Interface

Find out what interface is supported by your computer. Keyboards and mice come with either the PS/2 or the USB interface. USB is plug-and-play, and consumes lesser system resources than PS/2, and most pointing devices support certain additional features when connected to the USB port. (If you have a really old computer without a USB port, use a

converter, or add a USB port-or better still, get a new computer!)

Gaming Keyboards And Mice

If you are into gaming, you are better off with specialised keyboards with keys that can be programmed to serve as hotkeys according to a game's requirements. Also, a mouse with higher resolution or DPI is preferred to make fragging a more accurate affair. Some mice have buttons that aid the gamer, and that can also vary mouse sensitivity and resolution on the fly. For a graphics designer, mice with a high resolution are highly recommended because of the greater cursor accuracy.



ONE FOR THE ROAD

Laptops—once considered a luxury—have become indispensable for many

ith a large number of colleges and universities setting up their own Wi-Fi hotspots, laptops are an ideal computing solution for students. And with prices going down, now almost matching mid-range Desktop prices, many corporations prefer to arm their executives with laptops, saving not only desktop space but also enhancing productivity by allowing them to work from home.

You now have a wide range of CPUs to choose from, both single-core and dual-core. Many ultra-portables come with single-core CPUs and offer more than a 40 per cent increase in battery life (over dual-core). If longer battery life and portability are more important to you than performance, a single-core CPU is your best bet. But if you need performance more than anything else, go with a dual core.

OUESTIONS TO ASK

Can I upgrade my laptop?

Check to see if you can upgrade some components—namely the hard disk, optical drive, and RAM—to your liking. Also check whether the warranty will hold if the laptop is upgraded, as in addition of extra RAM or hard drive.

What form factor should I opt for?

Very critical factor; if you're buying a laptop, you're going to be carrying it around! While looking at the weight, don't forget to factor in the weight of the charger and other accessories. Ultra-portables—targeted at frequent fliers and others on the go—are very thin, and weigh less than 1.5 kg. The most commonly seen laptops (with 14-inch to 15.4-inch displays) weigh between 2.5 and 3 kg. Desktop replacement laptops needn't be constrained much by weight and size—they won't

be carried around much. These weigh above 3.5 kg and can be bulky.

What software is bundled?

Find out whether an OS comes preloaded or if you have to get your own copy. In the latter case, you need to factor in the cost of the OS as well. Check for driver CDs, and look for other software like CD/DVD burning software.



What To Look For

Display size

With widescreen displays becoming popular and going mainstream, all laptop manufacturers are migrating to the widescreen camp. These displays give you better video quality and enhance the experience of watching movies and playing games. Normally, laptop display sizes range from 11 inches to 17 inches. Display sizes below 12 inches are well-suited for people always on the go. The most popular display size lies between 14 inches and 15.4 inches. For a desktop replacement laptop, a 17-inch display would be desirable.

Connectivity options

All laptops have at least a network card, S-Video and VGA/DVI connectors to connect external displays, four USB ports, and a card reader. Some laptops even offer a FireWire port. Parallel and serial ports are hard to find on the latest laptops, but you probably won't need them. There is small variation with reference to add-on cards: some laptops support PCMCIA cards, while other support the newer ExpressCard, which is more energy-efficient and faster. Don't base a buying decision on the basis of an ExpressCard—though desirable, it's not entirely necessary. All laptops today support at least one Wi-Fi standard from among 802.11 a/b/g.

Battery life

Look for a battery life of at least two hours. If you think the standard 6-cell battery on your laptop is not enough, you can go with a 9-cell battery; it lasts longer. A 9-cell battery is bit larger than the regular 6-cell battery, and will protrude to the side of the laptop, but is worth the extra battery life—1.5 times higher.

Future Trends

With laptops getting smaller and more powerful, battery life is the next step. With some innovative technologies, laptop manufacturers have managed to squeeze in battery life of up to seven hours. Fuel cells have promised batteries that won't require electricity at all: they use methanol. So when the battery runs out, just top it up with methanol and you are good to go! Methanol is 40 to 60 times more energy-efficient than Lithium-ion.

Fuel cells combine hydrogen with oxygen to generate power; the water formed as a by-product is also utilised to keep the process running. Fuel cells differ from normal batteries in that the reacting chemicals can be replenished. The technology is fast maturing.

Laptops have forayed into the gaming arena—a desktop-only domain just some time ago—in style. The latest laptops have really good hardware to help you run the latest games. Some manufacturers also offer laptops with multiple GPUs for cutting-edge performance. ■



THE DO-IT-ALLS

MFDs have become the *de facto* document processing choice of most organisations for their sheer convenience

The falling price of laser printers, and the fact that all-in-ones are much cheaper than the individual devices taken together, will shed light on the reasons for the popularity of laser MFDs these days. This is a device designed from the ground up to be space-saving and economical both in terms of power and consumables.

Some might argue that it's not without its shortcomings. If one part of the device breaks down (say the printer), the entire device becomes unusable, or at best partially usable. Another point to remember is you cannot upgrade individual components. However some laser

MFDs have large duty cycles (heavy usage) to the order of a thousand prints a day or more. In such cases build quality is supreme and these devices don't break down easily. Most manufacturers also provide on-site support.

MYTHS AND REALITIES Laser MFDs have higher running costs

One of the most common misconceptions. Consider this: suppose you were to use your office MFD daily to print, photocopy and fax. You would be using consumables (toner and paper) for each of these tasks. The device will use more

consumables than a discrete printer (which is used for only one task). This is what most people complain about—without noticing, of course, the multiple uses of the device. Running costs in most cases is actually lower as compared to running discrete devices, and at worst, they will be equal.



What To Look For

Define Your Usage: The age-old rule holds good here. First of all, look at what part of the MFD you'll require more service from. Are you going to be printing a lot? Just need a lot of scanning and fax functions? Not all MFDs are best suited for a single task. Some may have heavy-duty printers, while others may use a higher-quality scanner-this is part of manufacturers' product positioning, and there's nothing you can do about it! Cost per page: As a large enterprise, you probably aren't concerned with the cost of the device as long as your cost per page is low. Heavy usage may see as many as 60.000 pages printed per month from a single printer. In such cases it becomes very important to consider this parameter. Laser toner is one consumable that isn't cheap, not by any stretch of the imagination! Moreover, whether you are printing, copying, or receiving a fax, you are using toner! More expensive MFDs have a higher duty cycle, and will also give more output per toner cartridge. Cheaper MFDs are a smaller initial investment but have higher running costs. **Speed:** Important for all business houses, where time means money. Look at the PPM (page per minute) count carefully while choosing an MFD. There will be separate

specifications for PPM count while printing, scanning, and copying that need to be checked. While the specifications on paper are not attainable under normal working conditions, they are indicative of performance.

Software: An MFD is incomplete without adequate software. Most laser MFDs will be network-based, and besides this, you'll need software for the individual functions in addition to the mandatory drivers.

On-Site Support: You may buy the best available laser MFD, but the unthinkable can, of course, happen anytime: while breakdowns are annoving, even a small quirk can seriously affect productivity. Imagine your office for even a day without any printing or fax capabilities! And then image lugging the huge thing to a service centre! Nearly all MFD manufacturers provide onsite support; unfortunately, it's not 24/7. However, on-site support with most of the bigger companies is usually good-easily within 24 hours of the breakdown in larger cities, provided there are no non-working days coming up. Insist on on-site support, and check with other customers about the effectiveness and dependability of the support before deciding on a product.

Individual devices perform their specific tasks better

Not really. This has more to do with the fact that people compare high-end scanners to the scanner inside a mid-range laser MFD, or a photo printer's print quality to a regular colour MFD. A high-end MFD will perform as well as discrete devices for the same jobs. It's really a matter of a bigger one-time investment that causes the initial hiccups.

Future Trends

Laser MFDs used to be somewhat of an unusual sight in most offices until around a couple of years ago. Falling prices, coupled with the realisation of the convenience MFDs offer, have made them popular. They could be even more so, we feel, if only for the problem of the high initial costs, which proves insurmountable for smaller business concerns. Sadly, prices haven't fallen much, so there is no silver lining! Yet, we've seen laser printers getting much cheaper.

MFDs will hopefully experience similar price drops. \blacksquare



LASER BLAZERS

Laser printers offer sharper, economical and mess-free printing

In a business environment, inkjet printers are seldom used, because their running costs pile up sky-high. Laser printers have always enjoyed patronage when it comes to heavy printing loads, and system admins swear by them for their ruggedness, economy, and good-quality printing.

QUESTIONS TO ASK

What are the different types of laser printers?

Mono and colour are the two basic types. Depending on workload, they are further classified as personal lasers, workgroup lasers and departmental lasers. Personal lasers, as the name suggests, is your typical "by my side" printer. Workgroup lasers are for a small group of users - up to 20 people. Departmental lasers are monstrous, copier-size printers with features such as collation and stapling, and are generally deployed for a large department - 50-odd people.

Why not an inkjet printer?

Inkjet printers, though relatively cheap, don't fit the corporate gamut of activities. Most inkjets are designed to handle small to medium printing loads. They baulk at heavy printing loads. Laser printers are designed to take quite an amount of thrashing, and deliver under heavy loads too. Further, inkjets have a higher cost per page. Lasers can deliver less than a rupee-per-page equation.

I'm buying a network printer. What should I look at?

Check the amount of available memory. also called the buffer memory. For a small group, 32 MB is more than enough; however, if the printer has to be deployed for a larger group, opt for a higher amount of memory. The memory requirement will also depend up on the type of documents being printed: regular Word and Excel documents are smaller in size, so 32 MB is more than enough. If the documents to be printed are image files, CAD drawings, etc., the memory requirements will be higher. Also check the administration software provided with the printer; remote administration saves a lot of trouble and hence the interface has to be good, not to mention the available granularity of administrative options.

What interface and operating system support is available?

Most printers work on USB 2.0. Look for additional or optional interfaces such as Ethernet when deploying for larger group. OS support is a must; if you get drivers for your OS, well and good—you need not worry about downloading them from the manufacturer's Web site. Take all OSes into account, and don't forget Windows Vista is on its way.

Future Trends

Other than the usual differences between colour and monochrome laser printers, one unique difference is in the category of colour models: one pass vs. multipass. In one-pass, the page makes



What To Look For

Resolution: In most Laser printers, the resolution generally tops out at 1200 dpi. This figure might look laughable when compared to inkjets; however, it's more than enough for a crisp printout.

Print speed: The claimed printing speed is generally hard to achieve in a real-world scenario. Laser printers also go through a process called warm-up where, before the printer prints the first page, it takes some eight to 10 seconds for initialisation. If you need a fast printer, pay attention to the warm-up time: every time the printer goes into sleep mode, it requires a warm-up cycle. Typically, entry-level laser printer can print 15 pages per minute; mid-range laser

printers go to 25, and high-ends can deliver 40-odd. Choose according to your needs.

Number of prints: The duty cycle is another key parameter. Buy a printer according to your average printing requirements. Buying a high-duty-cycle printer, unless required, is a serious waste of money.

Expansion slots: Today even mid-range lasers have expansion slots for memory and network. If you expect your printing requirements to increase within a few months, then a laser printer with expansion slots makes for a good, forward-looking printing solution.

a single pass over all the four toner cartridges that deliver the four primary colours (cyan, magenta, yellow and black). This helps in faster printing. But the story is the opposite with multipass: here, the sheet travels a longer path, going through four printing phases (one for each colour). This reduces the cost of the printer, because there is only a single drum for all the toner cartridges, whereas a one-pass printer needs a drum for each toner colour.

One-pass printers currently account for only 46 per cent of the market; but they are clearly the way of the future, and several brands are now bringing these printers under entry-level models. Most manufacturers will have to go the same route if they want to stay in the battle.





ne of the biggest turnarounds we've witnessed this year has been the sharp rise in LCD monitor sales. 16:10 widescreen LCD monitors have become especially popular. What's even more remarkable is the fact that larger monitors seem to be the in thing. We're pleased with this trend-after all, your monitor is the real showcase of that monster PC!

MYTHS AND REALITIES

■ CRTs offer much better viewing: This may have been true up to a year ago. But over the last six months, we've seen some superb LCD panels making their way into our markets.

LCDs have low contrast ratios: Contrast ratio represents the maximum possible variation between the brightest and darkest colours a screen can display at a fixed point in time. While the contrast ratio of an LCD will be less than what a CRT boasts of, this doesn't detract too much from the viewing experience. We've seen LCD panels sporting contrast ratios of 700:1 and even 1000:1.

LCDs don't last long: LCD panels admittedly have lower life expectancies than CRTs. However, the life cycle of

current LCD panels is another figure that has constantly been only the rise constantly. Most current LCD panels have life spans of 40,000 to 60,000 hours-this means with an average use of six hours a day, your LCD is still going to last you 20 years!

■ LCD's get dead pixels easily: It's true that LCD monitors do get dead pixels (pixels that, simply speaking, don't light up) after a number of years of use (once they've crossed their panel life period). But they do not get random dead pixels soon after use! They can, however, have some dead pixels from day one. Still, manufacturers offer warranties against dead pixels. In the rare event that you notice a few dead pixels on your screen while it's in the warranty period, the vendor is bound to replace the monitor.

The Test For Dead Pixels

All LCDs have a certain number of dead pixels that are "allowed" by manufacturers to pass quality assurance. If the number of dead pixels crosses the stipulated figure, then the monitor is scrapped. However you could have the misfortune of selecting an LCD that has a few dead pixels, so watch out!

Ask the dealer to hook up the LCD to a PC. Run MS Paint. Use the "Fill with colour" tool to fill the screen with red. After this, from the View menu, select the View Bitmap option. You'll see a completely red screen. Repeat the same exercise with black, green, and blue. In case of any dead pixels, you'll see a patch with slightly different colouring. In case of a single dead pixel around the corners, you'll have to take a really close look for the change in colourthough in most cases the pixel will appear whitish.



Future Trends

One of the big things doing rounds these days are HD-ready TVs. Many widescreen monitors available in our markets come touted as HDCP-ready (High-Bandwidth Digital Content Protection). This means they are HD-ready, and more importantly, capable of actually receiving HD content (which is protected, and non-HDCP displays won't be able to reproduce it). Although true HD compliance means support for a whopping 1920 x 1080, you can enjoy 720p, that is, 1280 x 720 progressively scanned, on most other HDready monitors.

An unfortunate reality is the lack of HD content in India! However, with one of these monitors, you'll be ready for the HD revolution when it arrives. Of course. this needs massive bandwidth, which is still at a premium on our shores. ■

What To Look For

17 or 19-inch monitors: Remember that 17-inch and 19-inch monitors offer the best bang for the buck. We recommend a minimum of 17 inches irrespective of intended use.

Widescreen or not: Widescreen LCDs mean great-looking DVD content without the ugly black bars at the top and bottom of your monitor. This is because all DVD and HD (High Definition) video content is natively widescreen. With most games supporting widescreen resolutions, it makes sense to go for a widescreen if gaming or movie-watching is your thing.

For image editing applications and regular office use, a non-widescreen is recommended

DVI connectivity: Important for LCD monitors (not so for CRTs). LCDs being digital will naturally work better with digital connectivity. In case of the older D-Sub connectivity, your graphics solution's DAC (Digital to Analogue Converter) comes into play. DVI connectivity eliminates the need for a DAC. It can also give up to 10 per cent better visual quality. This will be noticeable with movies and games in particular.



The RAM in your PC can be visualised as a highway between the most critical system components—the processor, video subsystem, and memory controller (if applicable).

How much memory is enough memory? The answer keeps changing every few months: while XP works well with 1 GB, the upcoming Windows Vista promises to reward PCs with 2 GB and above. Buying memory today requires careful thought, not only about performance increments but also future-proofing.

MYTHS AND REALITIES

▶ Better a new PC than new memory: True to a small extent, but look at the cost involved. The fact is, a memory upgrade can spruce up an older PC with a performance hike of up to 35 per cent! **▶ All memory with heat spreaders is good:** While it's true that fast, low latency memory sticks come with heat spreaders, all value memory doesn't require such cooling solutions, and may heat up faster with such heat spreaders

due to lack of ventilation. What happens with ultra-low-latency memory is that the heat generated by the chips is transported away by the heatsink solution. In the case of value memory (which doesn't heat up as much), the heatsink prevents air circulation, which can actually cause the memory to start overheating.

▶ Memory is memory: Totally untrue! Never buy cheap or unbranded memory. Some companies charge you more partially for the brand, but more importantly because of the use of better quality and reliable memory chips on the RAM sticks. Most BSODs (Blue Screens of Death) and other freeze-up problems are caused by errors in memory banks—an indicator of cheap memory.

QUESTIONS TO ASK

What applications will I use?

Applications dictate memory requirements. Games require lots of memory, as does image editing, video editing, and 3D design and rendering. 2 GB is recommended in these cases. Audio encoding,

DVD playback, and heavy Internet browsing should get along fine with 1 GB. In all cases, consider 512 MB the minimum.

DDR2 or DDR?

DDR2 is pretty much *de facto* these days. If you're assembling a new PC, look only at DDR2. Due to high prices and scarcity, we don't recommend more DDR memory as a PC upgrade. It's better to save up and get a new motherboard, processor, and DDR2 memory later.

Single 1 GB stick or two 512 MB ones?

All motherboards today come with dualchannel support, which effectively



doubles memory bandwidth. Enabling dual-channel mode requires two memory modules with identical clock speeds and densities, and ideally, identical latency timings and memory chips. In such a situation, two 512 MB sticks will perform much better than a single 1 GB stick.

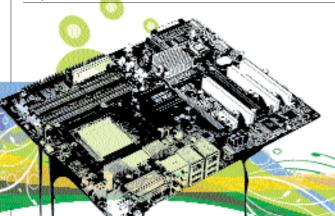
Future Trends

The memory market has been in a state of flux: DDR is costly because it's en route to a phase-out. DDR2 has experienced explosive demand thanks to the acceptance of platforms supporting it. We should see prices stabilising soon. 2007 promises the debut of DDR3 memory. There are rumours about DDR3 replacing DDR2 as main memory, and the new DDR4 and XDR RAM being used as graphics memory soon. ■

What To Look For

Lifetime Warranty: Most memory today comes with a lifetime warranty-product lifetime, not yours! In most cases, the warranty will be three years. Make sure you buy RAM with at least 3-year warranty. Rated speed: Has the biggest impact on performance. Opt for at least 533 MHz for DDR2 memory in general. For one of the latest processors, you might need slightly faster memory to avoid it becoming a bottleneck. In such cases we recommend 667 MHz DDR2. If you absolutely have to upgrade vour older DDR memory based PC. opt for DDR 400. All Intel LGA 775 socket motherboards will support DDR2 (with very few exceptions), while AMD's 939 processors support DDR memory. AMD's AM2 processors only support DDR2.

Latency Timings: Affects performance by as much as 15 per cent. The lower the timing values (typically, timing i.e. latency figures will have four numbers with dashes in between like 4-4-4-12), the better the memory will perform at the clock speed specified. Very-low-latency memory is expensive, while value RAM has higher timings. Typically, enthusiast (read low-latency) memory will have the timings boldly mentioned on the packaging. For DDR2 667 MHz, a latency of 4-4-4-12 or lower should be good enough. For DDR2 533, look for 3-4-4-8. DDR 400 MHz memory should have a timing of 3-3-3-8, if not lower. Keep in mind that latency figures vary proportionately with memory frequency.



FLAT-FORM FUNDAS!

Performance and upgradeability are restricted by your motherboard... choose wisely!

s opposed to processors and graphics cards that are constantly in the limelight because of the performance gains they bring, a motherboard goes quietly about its business, unobtrusively. However, these hunks of silicon have slowly gained fame for their overclocking capabilities—sure a motherboard allows overclocking, but that isn't the best of their capability.

A motherboard, besides powering all your other components physically, also dictates terms as regards the number of upgrade and component options possible. A good motherboard should be sufficiently future-proof in addition to having a multitude of upgrade options.

We've seen numerous exciting features on offer on the latest boards, a welcome relief from what is typically a more mundane—if not downright boring—category of PC hardware. Goodies like Wi-Fi and multiple FireWire connectors, and actual soundcard-likequality onboard sound solutions are finally available on some surprisingly affordable motherboards. We've also seen increasingly powerful integrated

graphics solutions on some of the entry level boards.

MYTHS AND REALITIES

- ▶ It's the CPU that's important, any board will do: motherboards provide support, stability, flexibility, and upgradeability to a PC. Spend as much time deciding on a motherboard as you would on any other component.
- ▶ Integrated graphics are a definite plus: not always true. Instead, you will have to figure out if you want a display card or not. For gamers, enthusiasts, and multimedia freaks, a graphics card is mandatory, making the onboard graphics functionality pointless.
- De Overclocker motherboards are only for geeks: a motherboard is a motherboard. In fact, overclocker / enthusiast motherboards make great platforms if you can bear the higher price tag. This is because component quality is topnotch (to bear the rigours of increased voltages and clock speeds). Such motherboards will last longer simply because of the component quality and design.

■ Selling points used by vendors: the number of USB ports, number of channels of onboard sound, etc. These numbers, while useful, shouldn't be deciding factors. After all, you won't be using six USB ports at once. Nor would you benefit from an 8-channel sound setup, when the maximum number of sound channels used for surround sound is still six!

Living up to the expectations of becoming objects of desire (like fast processors and graphics cards) is caus-



ing motherboards to become what we fondly like to call "fully-loaded monsters". We conducted a motherboard test last month, and were surprised to see some of the features and nifty additions on the boards we received. We were also surprised at seeing the inclusion of solid-state capacitors and four-plus phase designs on many of the boards.

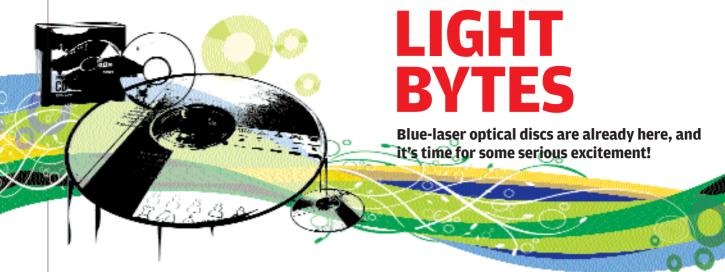
We also saw the beginnings of more showy boards—copper (or copperplated) heatpipe solutions on thermally hot areas of the board are much the rage. While we prefer fan-based solutions for their efficiency, such fancy solutions do keep noise levels to a minimum. It seems that the smaller (Micro ATX) and lower-end boards are being replaced by higher-end boards (if numbers are any indication) that are more affordable. A great trend and one we encourage!

What To Look For

Processor support: A motherboard should be capable of supporting processors launched over the next six months. We don't recommend going with older chipset-based boards simply because they are cheaper. You'll pay for it in the long run! Even though the newer chipsets may be slightly costlier than the previous generation ones, the flexibility of upgrade options makes them worth the price.

Support for multiple Serial ATA devices: Serial ATA is the interface of the future. Pretty soon optical drives will also go SATA, and Parallel ATA will collect cobwebs in museums. We recommend a motherboard with no less than four Serial ATA ports. Dual Channel memory support / Four DIMMs: Most motherboards today support dual-channel memory, but some boards, especially the Micro ATX ones, have only two memory DIMMs. This means memory upgrades are limited. Avoid bottlenecks by looking for such details.

Quad-core support: There are a handful of motherboards that boast quad-core processor support today. Although dual-core processors will easily match your performance expectations, getting a quad-core-ready motherboard will mean that only your processor needs to be changed when upgrading, instead of a motherboard changeover as well.



ptical media is useful in a variety of situations—for quick backups of small amounts of data, for the sheer portability they offer (it's cumbersome to have to pull your hard disk out of the cabinet when you need to send data across!), and for their role as "data-offloaders" from our growing hard disks.

OUESTIONS TO ASK

What are the different types of optical media?

Currently, there are four formats one can buy from the market, namely CD (Compact Disc), DVD (Digital Versatile Disc), Blu-ray, and HD-DVD.

CDs are available as CD-R and CD-RW, and have a capacity of 700 MB. DVDs are available as DVD-R and DVD-RW. Within DVD, there are sub-formats such as DVD+R and DVD-R; when buying, check which format your drive supports. (These days, all drives support the common formats, but if you're buying for a somewhat older burner, be sure there won't be any compatibility issues.) A single-layer DVD has a capacity of 4.7 GB and the dual-layer DVD has a capacity of 8.4 GB.

Blu-ray is a recent entrant and has a mammoth capacity of 50 GB per dual-

What To Look For

- Prefer buying branded media; they might cost a little more, but data reliability is increased.
- If you burn a lot, buy a spindle. You might not think you need all those many, but you'll realise later that it was a good deal!
- Look at the burn speed mentioned; match it with what your disc burner is capable of
- Certain brands are only compatible with certain drives; buy only compatible media. This is addressed in a little more detail later.

layer disc. For now, 25 GB discs are available, though they're expensive, and Blu-ray drives retail at more than Rs 40,000. HD-DVD is the rival format and offers similar features, but it is still to make its way to India.

Are there compatibility problems with various DVD formats?

There are certain incompatibilities with different types of DVD media. As an example, a DVD+R/RW drive can't write a DVD-R or DVD-RW disc and vice versa.

Some brands of CD and DVD media have known compatibility problems with certain brands of CD and DVD drives. A few encounter problems while reading or burning the disc. Manufacturers provide details for these on their Web sites and in the manuals. Do some quick research about whether the media will work with your drive.

What is the recommended burning speed?

Burning a disc at a lower speed is generally preferred, as it drastically reduces the chances of creating a coaster (wasted disc). Buffer underruns used to be a problem with old PCs and burning software; nowadays, PCs are fast enough, and the burning applications have become better at handling the buffer. CD writing software also suggest burning speeds depending on the type of media inserted. While burning an audio CD or MP3 CD for playing on your audio system, use a maximum burning speed of 8x for best compatibility.

How should I store the media?

Optical media have chemically treated surfaces that enable the storing of data on to them. Exposure to extreme conditions such as heat, direct sunlight, high humidity, etc. reduces their life, and cause data corruption. Optical media requires a cool, dry place for storage.

Usage Tips

- Make use of felt marker for labelling the disc. Hard-tipped pens damage the recording surface.
- Let Use pouches or CD covers to store the media in a cool, dry place.
- ▶ Avoid touching the surface of the disc. The more often you touch it, the sooner it will degrade!
- ▶ While cleaning a disc, use a soft linen cloth. Do not clean the media in a circular motion: clean along the radius, moving from the centre towards the edge in straight lines.



- Make copies of critical data at regular intervals, as discs tend to degrade over a period of time and become unreliable.
- Hold the disc with one finger in the hole at the centre.

Future Trends

The launch of Blu-ray discs has jump-started a new revolution on the optical storage media storage front. 25 GB or 50 GB on a single disc! Who would need so much space? Well, that was the same question everyone was asking when the CD-ROM came out! With HD (High Definition) content making huge inroads, the need is justified.

Availability in India of Blu-ray media is limited, and recorders are very expensive, but it's only a matter of time before we use Blu-ray and/or HD-DVD as regularly as we do CDs and DVDs today.



THE BIG PICTURE

Projectors find application in the home as well as in the office—and do they make an impact!

hough multimedia-centric PCs are making their way to our living rooms, a critical element that makes the whole experience come alive is a big (read big) screen. With falling prices as in every other consumer tech segment, projectors are proving to be a good alternative to LCD TVs and plasma displays. And then, of course, they're indispensable in offices. But here's the right picture on how to go about buying the projector you need.

OUESTIONS TO ASK

What are the different types of projectors available in the market?

LCD (Liquid Crystal Display), DLP (Digital Light Processing), and LCoS (Liquid Crystal on Silicon) are the three different types of projectors you're looking at. LCD projectors have been around for quite a long time. The picture quality and colour rendition is as good as that offered by DLP projectors. At high reso-

lutions, the pixel structure might be visible here. DLP projectors offer a good contrast, so colours look more vivid. LCoS projectors are characterised by high prices and the best image quality. This is an the amalgamation of the best that LCD and DLP offer.

Is the projector suitable for my meeting room?

The amount of light in the room affects picture quality to a very large extent, and hence should be an important consideration. For a dimly-lit conference room, a 1000-lumen projector will sufficiently light up the screen. Increase that to about 2500-3000 for better lit rooms, and more than 3000 for larger auditoriums.

I want to project the image from behind the screen. Can I?

For projecting the image from behind the screen, the projector should support rear projection. This is a simple feature where the image is reversed so that it looks right on the screen. Most projectors today come with this feature.

Is it possible to ceiling-mount a projector?

Yes. Projectors can be mounted on the ceiling, but for that, the projector should have be able to project the image upside down. The best way to go is to check the specification sheet; if it talks about "ceiling mount" as an option, the projector will support it.

Empowered by Innovation



What To Look For

- Depending on your needs, choose a projector with the right resolution.
- Apart from resolution, also enquire about the throw, that is, the optimum distance between the screen and the projector.
- Check the brightness, which is generally given in lumens. A projector with brightness anywhere between 1500 to 2000 lumens is more than enough for a typical setup.
- Contrast ratio, that is, the ratio between the darkest black shade and the absolute brightest white.
- Check for the provision of a zoom lens— 1.2x is what most projectors offer.
- Look at the type of interface, and see if there's a bundled remote.
- Mac compatibility—most projectors are designed for PC compatibility. For Macintosh, they require a separate

- connector or an adapter. You might have to pay a little extra for this.
- Weight and portability: If you travel a lot, portable projectors make more sense; go with one that weighs less than 2 kg. If you don't travel much but still need to move the projector around, go with one that weighs between 4 and 6 kg. In order to reduce weight, compromises happen on the picture quality front. If you care for a better picture, prepare to be carrying around some extra weight.
- Video inputs: S-Video and Composite are the *de facto* inputs that most projectors will have. Component input is a relatively new standard that is slowly percolating into many consumer devices such as DVD players and gaming consoles. Component input (called YPbPr in technical terms) will bring you superior performance.

What kind of power source is required for a projector?

Most projectors directly connect to the mains without a separate power adapter. However, in the case of portable projectors, an external power adapter is required. If you plan to buy a portable projector, make sure a universal power adapter comes bundled, that is, one that can automatically switch between 110 and 230 volts. If not, add the cost of the adapter to your budget.

Usage Tips

- ▶ Do not use an LCD projector for more than 10 hours: they heat up quickly. This deteriorates the picture quality and may also cause damage.
- Match the computer resolution with the one on the projector. This makes for perfect projection. ■



AUDIO ARRAYS

Great speaker sets at really affordable prices are an easy reality today

entertainment hub of the home, so many of us have such large movie and music collections on our computers that speakers are no longer "accessories"; they're essentials! This year, we've tested a lot of speakers, and were more than satisfied with the evolution that desktop speakers have undergone.

MYTHS AND REALITIES

▶ PMPO matters: quite simply, it doesn't! Impressive as it may sound, a 10,000-watt PMPO speaker set may actually fail to satisfy your ears. And we're talking regular ears, not audiophile ones! PMPO is the maximum output capability of the speaker set for a very short (usually instantaneous) period of time. The real thing you should look at is the RMS rating. A good speaker set with an RMS spec of 100 watts will probably outperform speakers quoted at 5000 or even 10,000 watts PMPO. This is because their RMS

rating will be closer to 40 or 50 watts. There's no mathematical relation between RMS and PMPO, and you'll have to specifically check for the RMS rating. The good news, is they're being advertised a lot more now.

■ A 5.1 speaker set is always better than a 2.1: not necessarily. Sound quality is what matters, along with your intended usage. A general rule is, realistic gaming and DVD viewing are best experienced on a 5.1 speaker system, while audiophiles swear 2.1 speakers are best for music. Even for music, it depends on whether you like your music without frills—in which case you should opt for a 2.1—or if you like the frills, such as environmental and reverb effects, in which case you're better off with a 5.1.

Sound quality has nothing to do with 5.1 or 2.1. It's a function of the build quality of the speaker components. A good 2.1 will sound better

than an ordinary 5.1, and the reverse holds good too.

QUESTIONS TO ASKWhat wattage do I need?

A woofer should be able to thump out at least 30 watts RMS to enjoy decent sound in movies and games. For a larger room (say 20 x 20 feet), you'll need something in the range of 50 to 100 watts RMS from the subwoofer. For a desktop PC, your satellites should make do with 10 W RMS each. For a larger room as



What To Look For

Subwoofer quality: A heavier woofer generally means better quality components—magnets and heatsinks are heavy! Wooden subwoofers sound best. A good size for the subwoofer driver is 6.5 to 8 inches.

Satellites: Look for the presence of both a mid range driver (3 or 4 inches in size), and a tweeter (0.5 to 1 inch in size) on the satellite speakers. The mid-range driver is responsible for mid-range music reproduction, as in vocals. The tweeter is responsible for producing the very high frequencies.

Live demos: If you're going to buy a 5.1 setup, you'd better take along a good 5.1 DVD movie with lots of sound effects to the vendor. Most showrooms and vendors will give you demos, and you can easily insist on using your own disc for the demo. Music

lovers could take along a high-bitrate compilation of their favourite MP3s. **Additional options:** A remote for example. Some speakers also come with multiple connects-to a DVD player. Some 5.1 speakers have wireless rear speakers. Sound certifications: Most surround sound speakers support standards such as Dolby DTS (Digital Theatre Systems), Dolby Pro-logic and AC-3. Some speakers also support the more prestigious THX and THX Ultra standards. THX is a component standard rather than an audio standard, aimed at ensuring a certain level of sound quality through standardised components used in the speakers. For discerning buyers concerned with sound quality, look for compliance to these standards on any speakers you buy. THX certification is costly, and these speakers will cost more.

mentioned above, you'll need at least 20 W from each satellite. A set of powerful speakers in a small room will not sound good, while a less powerful set will obviously be lost in a large room.

How many speakers?

There are 6.1 and 7.1 sets available too. However, the fact remains all surround sound sources are 5.1 (six channel), so the extra one (or two) channels aren't doing much to your movie experience. Although some games support 7.1 channel sound, the difference isn't all that noticeable, and we'd hardly recommend a 7.1 setup to a gamer. It seems 5.1 speakers hit the sweet spot for gamers and movie buffs alike. 4.1 speakers don't make sense either, since they derive the bass channel from the front two channels. In other words, they aren't good enough for surround sound scenarios.





magine your PC having the additional functionality of FM, television, and a Web server that broadcasts TV on your LAN. Well, all this is possible with the help of TV-Tuners. Most TV-Tuners also function as video capture cards, allowing them to record television programmes onto a hard drive. And a TV-Tuner provides even more functionalities than we've mentioned here!

QUESTIONS TO ASK

What are the different types of TV-Tuner cards?

Going by design, there are two typesinternal PCI/PCI-E cards and external set-top boxes. Some vendors also have a PCMCIA-based cards for laptops. From a technology point of view, TV-Tuners can be classified as analogue and digital. Most TV-Tuners available in India are analogue; digital broadcasting has only just begun in India—trial runs have been made, but digital going mainstream will take some time.

What are the essential features of a TV-Tuner card?

The most obvious feature one has to look for is the quality of tuner used—it

What To Look For

- A good-quality tuner unit; go with a reputed name
- Check the full-screen display quality before buying
- Look for a fully-functional remote. The remote sensor should have a wire length of at least 3 feet
- Look for one that supports video capture at 25– 30 fps
- Look for full TV frequency range for CATV/VHF/UHF.
- \blacksquare Driver support for different OSes is important.
- **■** Opt for a TV-Tuner with bundled PVR software
- If it's an external TV-Tuner you're going with, make sure it's USB 2.0

directly affects picture quality. Do some research—ask friends, read reviews on the Internet and in *Digit*, ask people who have used the make you're looking at. Secondly, look at the software bundle; it should come with some sort of PVR software. If you intend to record, then go for a TV-Tuner with an onboard MPEG 2 decoder.

Will a card with FM radio have interference problems?

In most cases, no. A new breed of TV-Tuners have integrated FM radio, and generally, care is taken to ensure minimum interference. Also, at a time, only the TV or the radio feature is used, so the possibility of interference is remote.

What are the minimum hardware requirements for a TV-Tuner to run?

TV tuners will run on most machines for TV—they don't require high-end hardware. However, it is the capturing feature of the TV-Tuner that demands hardware resources. If you intend to use the card for capturing video content, you need at least a 2 GHz processor, 512 MB memory on Windows XP, and naturally, lots of hard disk space (depending on how much video you intend to store). Some older VIA chipset based motherboards with onboard video tend to have compatibility issues; check for this before you buy.

Should I buy an external or internal TV-Tuner?

Prefer an internal card when you intend to use it for capturing video content from devices such as a DVD player or handycam. Since the card is plugged directly into the respective bus, it runs at the speed of the bus.

Opt for an external box when you want to use it only for TV. It's more convenient. There are two types of external TV-Tuners—those that act as set top boxes, and those than run off the USB

port. The former is what you should be looking at if you plan to use it as a simple TV. A PCMCIA- or USB-based external box is a good option for laptops.

Usage Tips

- Make a regular check at the manufacturer's Web site for updating your TV-Tuner's drivers; these updates help fix bugs.
- Install all third-party codecs such as DivX, because videos in this format offer good quality in smaller file sizes than formats such as MPEG 1 and 2.



- ▶ For PCs with lower configurations, make sure you close all applications at the time of recording, especially your anti-virus software.
- ▶ Reduce the number of joints in the co-axial cable from where the input signal is delivered to your TV-Tuner card. Each joint causes a drop in the magnitude of the signal, causing a deterioration in the quality of reception.
- ▶ Make use of the features available in the PVR (Personal Video Recorder) software; better-quality reception is not solely dependant on the signal. It requires a lot of tuning, such as selecting the proper TV system in the software.
- **▶** Third-party PVR software is useful for better functionality of the TV-Tuner. If you find that the bundled software is too limiting, read up and buy the best package you can afford. **▶**



THE LIFE-JACKETS

In a country with frequent blackouts and power fluctuations, a UPS for your computer is essential

part from providing some limited backup power, most UPSes are designed to provide "clean" power. Power disturbances such as surges, spikes and brownouts can be avoided by having a UPS between the mains and your PC. Your PC does have electronic parts in it that are sensitive to surges and spikes, and hardware failure could occur if there are too many of these and you do not have a UPS.

MYTHS AND REALITIES

▶ UPS batteries can be disposed of along with your daily litter: UPSes contain sealed lead-acid batteries which contain corrosive chemicals. Disposing them carelessly is hazardous to the environment and to the people who might come in contact with it. Most UPS manufacturers offer facilities to collect old batteries; they have a proper mechanism in place for safe disposal.

■ A UPS can be used instead of a voltage stabiliser: There are scenarios where a voltage stabiliser can be better than a UPS. Though most UPSes have some voltage stabilisation, they prove ineffective where the voltage variation is too large, and it is better to cascade a voltage stabiliser with a UPS for additional safety. The main purpose of a UPS

Usage Tips

- Do not overload the UPS by unnecessarily connecting external devices such as printers, which draw heavy power.
- Make a regular check on your UPS by turning off the mains.
- To increase the life of your batteries, discharge them completely once a month.
- Make sure the UPS is properly earthed all the time.

is to provide backup power; voltage stabilisation is an added bonus.

QUESTIONS TO ASKWhat power rating should it be?

For a home PC, look for a UPS with a 500—700 VA rating. Apart from the VA rating, also have a quick glance at the number of power points on the UPS—the higher the better.

What software is provided?

Remember that you'll need power management software supported by your operating system.

How much backup time can I expect from a typical UPS?

Most UPSes can provide a backup time of around 10 to 15 minutes. Contrary to the belief that UPSes are supposed to keep your PC up and running when the mains go down, the reality is, they let you save your work when the power fails. 10 to 15 minutes are more than enough for you to save your work and safely shut down your computer.

Are there any other features besides just power backup?

Apart from providing power backup, a UPS also helps in isolating the PC from various disturbances typically associated with main power. Automatic Voltage Regulation (AVR) helps a great deal in conditioning the incoming power before being fed to the PC's SMPS. Similarly, most UPSes also come with an application that automatically initiates a scheduled shutdown sequence after saving your work so as to prevent hardware failure.

What about the warranty?

A warranty is very important as far as a UPS goes. Undue delays in replacements can affect business. Some vendors offer onsite warranties, where they replace the batteries at your place. Also look at the terms of warranty cover; if you're planning to use the UPS in a business environment, look for a longer warranty term.

I have an SMPS with a high rating. Do I need a UPS with a higher rating?

Not really. 600 VA should be fine for most systems.



How often should the battery be replaced?

Unless you're experiencing problems like really low backup times—in which case you should get the unit repaired or replaced if it's under warranty—you should take three years as the life of the battery.

Is it necessary to turn off the mains when the computer is shut down, or is it OK to leave it on?

It is all right to leave the mains switch on.

Are the software provided with UPS accurate in their reports?

Not always. You might get pop-ups saying you need to replace the battery; you might get a message saying your battery is providing power to your PC, even when it is not; you could even get a report saying the battery lasted two hours during the last blackout! Don't worry, however; the software will take care of its essential function, which is to shut down the PC properly.



Tith broadband connections becoming ubiquitous in the home, the next step is to set up a wireless home network to ensure your PC, laptop, gaming device *et al* can access the Net simultaneously. The key to a great wireless network is the wireless router, which connects to your broadband. The router has the capacity to handle multiple devices simultaneously. Having a wireless network also allows you to transfer files between devices almost as easily as switching channels on a TV.

For example, many digital cameras now come with Wi-Fi chipsets. This means you do not need to connect the camera and PC to download the pictures: just zap them across your wireless home network to your PC, and if you have the connection, to your TV. Music can also be streamed from a Wi-Fi-enabled audio device from one room to another.

To enable wireless networking you will need a router, and all your computing devices to be Wi-Fi enabled.

QUESTIONS TO ASK

What do I need?

You will need a cable / DSL broadband router. This connects your devices to the Internet. You will also need wireless adapters that connect your computers and other devices to the router. Most note-

books these days are Wi-Fi enabled. But if yours is an older model, of if you want to Wi-Fi-enable your Desktop, the best idea would be Wi-Fi dongles. These are USB devices that connect your device to the router, and come in both USB 1.1 and USB 2.0 versions.

What are the different types of routers available?

Routers differ by make and by specification type. Most routers will carry the 802.11b or g specifications. There are a number of router manufacturers. As long as they carry the 802.11x specification, they should be compatible and work easily with other wireless devices like adapters and dongles.

Which specification should I buy?

802.11g supports a maximum bandwidth of 54 Mbps, compared to 11 Mbps for 802.11b. To achieve backwards-compatibility, 802.11g uses the same communication frequency range—2.4 GHz—as 802.11b. As with the other 802.11 standards, g supports Ethernet networking.

Should I wait for the new 802.11n standard before buying?

802.11n will theoretically push data speeds up to 540 Mbps. It adds MIMO (multiple-input multiple-output), which

uses multiple transmitter and receiver antennas to allow for increased data throughput. However, 802.11n is not due for final approval until July 2007. Also, given the fact that all the new standards are backwards-compatible, you will only need to change your router. At 54 Mbps, the current 802.11g routers are more than capable of tackling normal data transfer requirements. The n standard opens up new possibilities like streaming videos in real-time from the camcorder to the TV in a wireless network area, but for that to happen, you would need most devices to come inbuilt with the new

LINKSYS

A Division of Cisco Systems, Inc.

standard. This will take at least 12 to 18 months from the launch of the standard—so go ahead and set up your network with 802.11g.


Should I be worried about security?

Yes, absolutely. If your network is not secured, anyone with a Wi-Fi enabled notebook can access your network, as well as all the devices on it. Most routers come with inbuilt security, but these need to be activated. It is critical to immediately activate and lock your network.

Remember, this is a wireless network and radio waves travel in concentric circles. That means the area of influence of your network is surely going to be beyond the limits of your home, especially if it is an apartment. Using the inbuilt security lock is an absolute must. Many vendors recommend other security devices like a firewall as well.

🥋 What To Look For

- Verify the inbuilt network security system a router offering a more robust security system is a better long-term solution.
- If your home is very large or across multiple floors, you might want to check the signal quality. Walls impact signal quality, and you might have to go for a wireless booster.
- Buy both access point and card from the same manufacturer. This will ensure full compatibility.
- Check the build quality of the antenna. Since it can be rotated, and in most models,
- replaced, good build quality is important. Also opt for a PCI card that has an optional antenna connected with the cable. This allows the flexibility of placing the antenna at a convenient location for best signal reception.
- Software that let you set the IP and other related settings need to be simple and intuitive.
- The security option should include both WEP and WPA. WPA is an improvement over WEP, and is therefore more secure.



BYTE Defenders

There are lots of viruses out there. The good news is, there are plenty of anti-viruses to stop them

Anti-virus protection of some sort is essential for every PC to survive in the "wild wild world" situation of today's networked world!

QUESTIONS TO ASKWill it hog system resources?

Virus scanning takes place in the background and you may find that it is tedious to do any other work while this activity is going on. This is an important negative, and you can find out more about which anti-viruses consume more resources if you research a bit online.

Is it capable of scanning archives?

Most anti-viruses are capable of scanning files contained in archives such as ZIP files. Some support more formats, and this is a desirable feature.

Does it allow customised scanning?

Custom scanning is the ability to scan files of certain types or scan a certain location. Scanning from the context menu is another time-saving feature.

Can it scan at Windows startup, and does it have an on-access scanner?

An anti-virus that can start with Windows can stop viruses that load into memory at startup. An on-access scanner is an anti-virus that always runs in the background. This is useful for computers that are on a LAN or connected to the Internet. In contrast, an on-demand scanner is one that you need to manually use, that is, you ask it to scan a file and it does the job. The latter find use on computers that never connect to a network and only occasionally accept files from CDs or floppies. On-demand scanners don't run in the background, and hence are light on system resources.

What kind of a license should I get?

Anti-virus manufacturers offer different licensing schemes. If you are a home user, you can purchase a single-user license or a "home" edition of the anti-virus. If you have a SoHo setup with a number of computers that need to be protected, you can buy a site license, which is cheaper than buying a license for each PC.

USAGE TIPS

■ Update your virus definitions

Virus definitions are what the antivirus software will use to determine whether or not a file is infected. Obviously, the better updated the definitions are, the better the chances of you being able to prevent your computer from getting infected.

▶ Auto-updating of virus definitions Viruses tend to spread quickly, and it is a good thing to have virus definitions updated automatically. Automatic



What To Look For

E-mail Scanning

Most anti-virus software specify that they can scan e-mails. The thing to pay attention to here is whether they state they can scan Web e-mails or mails in e-mail clients. Web e-mails can be scanned by all anti-virus software that are capable of scanning the content of browsers. You should opt for anti-virus software that can scan POP- and IMAP-based e-mail clients such as Outlook, Thunderbird, etc. These scan not only incoming e-mails and attachments, they also scan outgoing mail.

Monitoring IM Clients

Instant Messengers (IM clients) have the potential of transmitting viruses because most of them support file transfers.

Free Online Updates

To combat threats arising from newer breeds of viruses and malware, an antivirus should be kept updated with the latest virus definitions. These virus definitions are available for free download with certain anti-virus software, but some charge a premium to do the same thing—and you end up paying a lot in terms of subscription fees.

A Bundled Firewall

Some anti-viruses come with a firewall. Although these are usually basic and do not offer much in terms of customisability, they do offer some protection, and are worth considering. They're usually better than Windows' Internet Connection Firewall.

updates not only ensure that your virus definitions are up-to-date, they eliminate the possibility of you forgetting to update them.

Configure the software to check for updates whenever you go online

Your computer can become infected by a virus anytime you go online, whether you are checking your mail or just browsing sites. Configure the anti-virus software to check for updates when go online, if the feature is available.

■ Scan on a regular basis

Often, a computer can be infected by a virus without causing any apparent damage, which makes it seem as if the computer is virus-free. The best way to ensure your computer really has no viruses is to set up the anti-virus to perform automatic scans of your entire hard disk on a regular basis.



FAST FORWARD

A picture is worth a thousand words, but a video is worth a hundred pictures

amcorders have become fairly common these days due to falling prices and an increasing number of features being packed in. Basic camcorders compete with mid-range digital cameras in terms of price! They're getting smaller too, and you can now carry one around in a waist pouch. Most people want to own one, but don't know how to decide on one. Here's some clarity.

recording time than tape drives; they are cheaper and are easy to store as well. Hard drive-based camcorders use an inbuilt hard drive to store the videos. Since you can erase from a hard disk, the recurring cost of buying new media is eliminated. Also, you typically get more shooting time with a hard disk-based cam.

Future Trends

cost as well.

If you happen to have an HDTV set, you're probably going to want an HD (High Definition) camcorder. It'll let you record videos with really classy quality that you can enjoy on your HDTV set. As of now, HD camcorders cost way too

of video editing software. If video-editing

software is not bundled, factor in that

QUESTIONS TO ASK

What formats are supported?

Camcorders most commonly record to Digital 8, MiniDV, MicroMV, DVD-RAM, and hard drive. In camcorders that use tape, Digital 8 was the traditional standard, but is fast fading: Digital 8 camcorders are bulky and heavy. MiniDV is the most popular format around: MiniDV camcorders are small and lightweight. MicroMV is a relatively newer format for camcorders, and offers very good recording quality. MicroMV cameras are very small, but expensive.

DVD-RAM-based camcorders use DVD-RAM instead of tape. DVDs offer more

How will I transfer videos?

Camcorders support USB 2.0 or FireWire. Check before buying one whether your computer supports the interface.

What cables are bundled?

Check whether the camcorder comes with an AV-out cable to connect to a TV. Don't forget to enquire about the USB / FireWire cable. Some camcorders don't bundle a transfer cable; you need to purchase it, so factor in that cost as well.

What video editing software is

Most camcorders bundle along some sort

included in the package?

What To Look For

The number of CCDs

Most camcorders available make use of a single CCD (Charge-Coupled Device), while some high-end ones have three CCDs-one each for red, green and blue.

Optical zoom and image stabilisation

Basic camcorders come with 10x optical zoom; some go as high as 30x for a few thousand rupees extra. Make sure it also features image stabilisation.

The batteries

Look for the type of batteries the camcorder uses. Most come with Nickel Cadmium or Lithium-ion batteries. The latter charge faster and don't suffer from the "memory effect" as with NiCd batteries. We strongly recommend Lithium-ion. Look for a battery life of at least 90 minutes.

Night mode and flashlight

If you intend to use your camcorder mostly for outdoor use, look for a flashlight as well as "night mode". An integrated flashlight gives better recording by illuminating the object.

Night mode, on the other hand, uses infrared to capture the picture. While most camcorders generate black and white images in night mode, some camcorders can generate colour images with reduced colours.

Photo shots

All camcorders offer a limited capability to click photos. When you connect a camcorder to a TV and check the pictures, they may look good, since TV is lowresolution. To check for the true quality, ask the dealer to demonstrate the pictures on a computer, and you'll get the real idea.



much for most of us, but looking at market trends, prices will drop in the near future.

With the world going digital, most camcorder owners transfer videos to their computers to preserve them for the future and to share them with friends. This is one of the reasons for the increasing popularity of hard drive based camcorders.

USAGE TIPS

■ Keep your camcorder safe from moisture and dirt. If you take it on a trip, use a good case to protect it from the elements.

When not in use, remove the battery and store it separately. This prevents any battery-related accidents like short-circuiting due to moisture.

- Keep the camera lens clean; a clear lens is the key to good video capture. Use the cleaning material specified by the manufacturer.
- For events such as weddings or parties, use a tripod. This helps keep your videos jerk-free. ■



If you've gotten yourself a laptop, you're on your way to accessorising! Here's a list of stuff you can buy for your laptop—some of which you can't live without, some just for fun.

Laptop case

Some laptops come with a carry case, some don't. The two most popular are carry cases and backpacks. While buying a case, check the padding in the main compartment—this is critical as it protects your laptop from jerks. Make sure your case can accommodate the charger and your other accessories. Extra space to take care of magazines or files is welcome!

Extra battery

This ensures you're never left high and dry with no computer. Pack one in when you intend to visit a place where charging may be a problem or where there are power cuts. If you need to use your laptop for extended periods of time on battery, opt for the more powerful 9-cell or 12-cell batteries. A 12-cell battery gives you double the operational time of a regular 6-cell battery. Before purchasing the extra

battery, make sure it's compatible with your laptop model. Compatibility details can be obtained from the laptop manual or from the manufacturer.

Laptop cooler

While in a desktop PC you have the option to add extra fans to take care of the heat, laptops have to rely on the fans integrated by the manufacturer. For those concerned about heat, you can try out laptop coolers. You just need to place your laptop on the cooler and connect its USB cable to your laptop. Typically, laptop coolers have two to four fans, and draw power from the USB port. Look for a cooler that allows you to adjust fan speed, so as to help reduce the noise level. Also see how comfortably you can use the laptop when it's mounted on the cooler. A USB hub on a cooler is an added plus.

Security alarm

Laptop security alarms use motion sensing to detect sudden movements with respect to the notebook. In case of any movement they let out a sound alarm.

External hard drive

These let you back up all your data at the press of a button—just connect the drive to your laptop and press the button, and voila—peace of mind! While selecting an external hard drive, check what capacities are available, then try and get a drive a bit bigger than the one on the laptop so that you can carry some extra data with you. Don't forget to check whether the drive comes with software that lets you back up your data automatically.



Laptop speakers

You're probably not happy with the quality of sound offered by the inbuilt speakers. Just get external laptop speakers. Most of these use the USB interface for power as well as the audio signal. Remember, they'll reduce the battery life.

Car power adapter

A car power adapter for a laptop plugs in to the lighter port in your car and charges the laptop battery. This will make sure that you never run out of power.

Docking station

Laptop manufacturers offer docking stations for some models. Docks offer extra USB / FireWire ports, speakers, and connectors for an external display. If you want to expand your connectivity options. If there is no docking station for your model, look for compatible third-party docking stations.

9

Cool Accessories

Extra numeric keypad

Most laptops don't come with a numeric keypad, so you have to rely on the number keys on the standard keypad. For those who need to work with numbers, this can be tiring and possibly annoying... Did you know you could get a USB numeric keypad? These have big keys, so it's that much more convenient.

Laptop mouse

Touch-pads take some time to get used to, and even after you get used to them, they'll never, ever be as comfortable as a full-blown mouse. Not so full-blown,

though: we're talking about the little laptop mice you might have seen. To do your fingers a favour, choose from wired and wireless. Though smaller, laptop mice offer all the functionalities of their desktop counterparts.

Bluetooth headphones

Are these cool, or what? If you are on a wireless network and are using a wireless mouse, why not take the wireless motif a little further? Bluetooth headphones have an operating ranges of about 10 metres. They might be preferable in many cases to laptop speakers.



It's a good idea to get yourself an extra battery for your laptop

o you've got yourself a new laptop and have been using it for a few days. You travel around a lot and you can't do without your new gadget, but the places you travel to don't offer any options to recharge it—or you just don't have the time. Or, your laptop battery has grown weak and you are looking for a replacement. If you are in one of these scenarios, an extra laptop battery is what you need.

MYTH AND REALITY

Laptop batteries are time bombs: After the recent accidents with laptop batteries reported in the news, many people are curious to know how safe laptop batteries really are. Well, the chances of a laptop battery exploding are very, very remote. They are very safe unless opened or exposed to high temperatures. However, check with the company if your laptop belongs to the batch that had the defective batteries.

OUESTIONS TO ASK

How long will the batteries last?

This depends on a host of different factors like the usage pattern, battery type, and the CPU. If you use a laptop for applications such as surfing and word processing, the battery will last longer than if, say, you're watching

videos or listening to songs. Battery type also plays a critical role. Lithiumion batteries have a longer life than NiMH batteries, because they can hold more charge.

Some of the older CPUs used to drain battery life a lot more than modern CPUs. Battery life with these processors is heavily reduced when you use CPU-intensive applications such as video conversion.



What To Look For

Type Of Battery

Lithium-ion and NiMH (Nickel Metal Hydride) are the two main types of batteries available in the market. While the latest laptops are powered by lithium-ion batteries, some older laptops draw power from NiMH batteries. Lithium-ion batteries have higher energy density, that is, they can hold more energy for the same mass compared to NiMH batteries. Lithium-ion batteries are also lighter, hold charge longer, charge faster, have longer lifespans, and don't suffer from the "memory effect." (The memory effect refers to the loss of capacity of a battery caused by charging the battery before completely discharging it; you need to wait for it to discharge completely before charging it). Even with these good qualities, lithiumions are no angels. They are very sensitive to temperature-exposure to high temperatures can shorten the battery life, and if the temperature goes beyond a limit. it could lead to the battery going up in flames. Since lithium-ion batteries contain an electrolyte dissolved in a highly flammable solvent, a short-circuit could lead to overheating or a fire.

Compatibility

Every laptop has certain voltage and current specifications for its battery. Before you begin searching for a battery, note down the voltage and current specifications. Also bear in mind that your laptop manufacturer provides a list of compatible batteries. Try to select a battery from that list: these have been tested with that particular model.

While most laptops are bundled with 6-cell batteries, you can select from 9-cell or even 12-cell batteries if they are available for your model. A higher number of cells translates into longer battery life.

Weight

Though modern-day batteries are lighter than their predecessors, they can still be quite heavy. So before deciding on a battery, think about the weight it will add to your laptop. As you go for batteries with more cells, the weight increases, and so does the size. Sometimes a bigger battery can also affect the way a laptop rests on a desk. Check whether the weight and posture will suit you.



What is the life-span of the battery?

NiMH batteries have a useful life of around 300 charging cycles. Lithium ion batteries have a life of around 18 months, but this could be shortened depending on the heat it is exposed to.

Can I opt for third-party batteries?

Nobody can stop you from doing that, of course! However, most manufacturers recommend that you buy a battery from them or from authorised dealers. You might get third-party batteries that have the exact same specifications, but the quality may not be up to the mark. Using third-party batteries could also void the warranty in some cases—check for this. In extreme cases, third-party batteries could damage your laptop. To ensure that you have the correct battery, you can always check the part numbers listed at the manufacturer's Web site.

NAGEMENT Laser printers offer sharper, economical and

ost small and medium businesses are heavily dependent on e-mail for communication and trade. While free e-mail solutions are available aplenty, it is preferable and a formal need to have a domain-based e-mail system that proclaims the brand identity of the company. Also, as your company grows, its e-mail traffic is bound to increase, and in order to manage this traffic, mail management software is required.

A mail management software is a mail server that can send messages from the employees of the company to clients outside the company. Likewise, it can also receive e-mails from clients and send them to the respective Inboxes of the employees. Thus, mail management software acts as a middleman between the company employees and the clients. The software does not iust have this simple task to take care of: it has to do much more, and one needs to carefully consider which software suits one better.

When do I need a mail management software?

mess-free printing

If you have at least three users in your organisation who cannot function effectively without frequent access to e-mail, you need a mail management software. Some other reasons for the need of a mail management software are:

- I You want to do away with the number of connections that you're supporting at this time.
- You're keen on implementing a standard e-mail ID format across your organisation.
- You're not comfortable with the amount of time your people spend on the Internet to keep in touch with their e-mail.
- **▶** You're wondering whether people are using e-mail for personal purposes more than official.

- You're not sure whether your e-mail is being responded to on time.
- **■** There have been too many disruptions of your network due to virus infections; people outside are complaining of infected e-mail from your network.
- **▶** Your administrator is troubleshooting e-mail related complaints all the time.
- **▶** You feel your organisation is not making best use of e-mail. ■



Features To Look For E-mail addressable folders: Each mail

folder can be assigned a unique e-mail address. Users can cc or forward messages directly to the relevant mail folder. Automatic profiling: Messages and attachments inherit the security and metadata settings from the matter folder in which they are being stored, virtually

profile information. Intelligent duplicate detection: Duplicate e-mails, if any, are detected automatically and deleted at the entry point. This eliminates redundancies and reduces

eliminating the need for manual entry of

Comprehensive communications solution: This consists of features such as one e-mail account, unlimited e-mail IDs. Each employee can be provided his own unique e-mail ID. You can also provide standardised e-mail footers (disclaimers/ advertisements/contact details), auto email routing, mail transfer scheduler, and account management.

Email monitoring: This reduces personal and unwanted e-mail traffic, and archives e-mails before the recipient downloads them to his computer.


Selective Internet access and comprehensive monitoring: This allows Internet access to be provided to selective users, and access to Web sites can be selectively blocked. Logging of Internet Web sites accessed with time stamps is also a useful feature.

Gateway level protection from Virus and Spam: An added feature of a good mail management solution is that it should be able to scan e-mails for viruses at the entry point. Spam filtering and control saves a lot of productive time of employees. The implementation of attachment control lets you specify the type and maximum size of attachments

allowed. This saves the network from being clogged by unwanted traffic and also prevents users from sending personal email attachments not related to work. Offline e-mail archiving facility: The server generally connects to the Internet at fixed periods of time to reduce costs and for security. During the time it is disconnected from the Internet, mails sent by the users are accumulated on the server. When it connects to the Internet. all the mail is sent to the respective destinations. Also, all incoming mail is gathered and stored on the server. When the user logs in and looks for his mail, he receives it even when he is not connected to the Internet.

Intranet e-mail facility: Internal e-mails are distributed automatically within the network, even when Internet connectivity is down. This means more reliability, and also a reduction in Internet bandwidth usage.

storage requirements.



P3 players today come in various sizes, types, and shapes, and with varied features. The sound quality differs a great deal, and so does the price. Here's where we come inread on so vou can make an informed decision.

OUESTIONS TO ASK

Hard drive or Flash?

Storage volume comes first to mind. If you are the kind who can live without music only for very short periods, or if you commute a lot, you're better off with as large a storage capacity as you can afford. This means a hard drive based MP3 player, usually sized 20 GB and above. Along with the larger capacity comes larger size, accompanied by larger screen sizes, which are easier to read. The

price per MB is also the best here. The disadvantages are that these are heavier to carry around, and since a hard drive (which has moving parts) is involved, these have to be handled very carefully. They're susceptible to damage. Battery consumption is also higher because of the hard drive and the larger display.

If you are one of those who want an MP3 player to jog along with, you are better off with a Flash-based player. These have no moving parts and are therefore suitable for rough use. Most of them run on an AA battery and last quite long on a single charge. The disadvantages here are that they have the highest cost per MB; they usually have small and hard-to-view screens or. even worse, no screen at all.

Those who want the best of both

worlds need not worry. There are micro hard drive based players. These are smaller and lighter than hard drive based players, and are thus more portable; on the other side, they can hold more songs than Flash-based players can.

Do MP3 players deliver good sound?

The sound quality depends not only on the player itself, but equally on the bundled earphones/headphones. Most manufacturers bundle below-par phones. Check the player with a good



What To Look For

The following in a list of parameters to look for; whatever is self-explanatory hasn't been elaborated upon!

Essential parameters

- Capacity: The first and foremost!
- Formats supported: Look for support for a variety of popular audio formats such as MP3, AAC, WMA, WAV and OGG.
- **■** Support for ID3 tags and playlists: Life becomes much simpler if an MP3 player can read ID3 tags and arrange songs in playlists for easier search-and-play.
- **■** Equaliser: Look for players that have an option for custom equaliser settings, or at least one that has a lot of presets.
- FM radio
- **■** Voice/Line-in/FM recording
- Battery life
- Removable Battery: These are generally preferable to non-removable rechargeable Li-ion ones, which may require you to buy a new player after the battery expires-most often, it is not replaceable. On the other hand, the convenience of

simply plugging in the player and let the battery charge appeals to most people.

Add-on features

- Support for advanced audio standards: Some players have support for standards such as SRS, WOW, EAX, Dolby, and more.
- A protective casing
- Line-out: If you plan on connecting your MP3 player to your stereo, get a device with a line-out port, or if your stereo supports digital output, be sure your player does so as well.
- Earphones: In-ear, bud type earphones enhance the listening experience by cutting off ambient sound to an extent, but these are not comfortable for everyone. Over-the-ear headphones are for long listening sessions.
- D Other features: Add-on features such as a camera, USB host functionality, an address book, a text reader, a stop watch, in-line remote control, and memory upgradeability in the form of memory card slots. Some players even come with a car adapter kit.

set of headphones before you buy, and replace the bundled ones with a better set after you do.

Future Trends

Media players are becoming the norm these days and the line of distinction between them and MP3 players is slowly blurring. It will not be long before plain MP3 players will be replaced altogether by media players. The bulk of the cost of an MP3 player can be attributed to the storage medium. With the falling prices of Flash memory and storage media in general, the cost of MP3 players is also bound to plummet.

Mobile phones these days are multimedia-capable, and the sound quality of some rivals that of the best MP3 players. It makes sense to buy such a phone; the premium you'll pay will be worth it. ■



DIGITISE THAT PAPER!

OCR software is an important tool that helps towards achieving the goal of the paperless office

CR (Optical Character Recognition) software is used to convert a scanned document into a document understandable by a word processor. It is not limited to offices; you can find uses for it even at home. As an example, you can scan a form which you are to fill, use OCR to convert it to a document, and fill it in electronically—thus eliminating the need to fill in a new form in case you make a mistake.

MYTHS AND REALITIES

- ▶ You pay for what you get: Not really. Some OCR software are expensive and yet are poor, while some cheaper alternatives can be much better.
- ▶ You can expect to get a page scanned with almost no errors: Despite technological advancements, there is still no such thing as a perfect OCR software. It is for this reason that you still need to countercheck and proof an OCRed document. ▶ Handwriting cannot be OCRed: Due to vast advancements in character recognition technology, most OCR software

can recognise handwritten documents in a variety of languages.

OUESTIONS TO ASK

What is the minimum and maximum character size that it will recognize? Look for an OCR software that is capable of correctly recognising font sizes as small or as big as your requirements may be. Typically, you should be looking for

Does it have an inbuilt spell-checker?

font sizes from 5 to 72 points.

Some OCR software have this feature and let you spell-check documents immediately after OCRing. You can then correct the errors and save the document in your preferred format.

Can it recognise compound documents with text and graphics?

Separating text and graphics in compound documents like PowerPoint presentations can be a headache for OCR software. The thing to look for here is that the OCR software should be able to recog-

nise and separate the text, and also, the final document should retain the images.

How many OCR recognition engines does it use?

Some OCR software supports more than one OCR engine. Engines divide a page into zones, and the larger the number of zones, the slower will be the scanning, but the higher the accuracy will be.



USAGE TIPS

- ▶ Cleaning the glass scanner bed and the paper to be scanned will make a great deal of difference in the quality and accuracy of the OCRed document.
- ▶ Initial training to the OCR software (before you begin to use it) will increase its accuracy. You'll get fewer errors.
- ▶ If it can't recognise a complex document, divide the page into parts and scan the text parts separately. You can later integrate the text results with the images into a single document.
- **■** Explore the options; this can help—sometimes you need to specify what to do with different fonts, what font the document is in, whether to look at pictures or not, and so on.
- ▶ Sometimes, you'll need to scan documents at a place where OCR is unavailable, and you only have the option to scan the document and bring the images to your PC. OCR software have the capability of accepting various image formats as input and extract text from them. This is an added bonus worth looking for. ■

0

What To Look For

Learning mode

Many OCR software have a learning mode, using which it learns from the corrections made earlier where it had erred. It thus adapts itself so as not to repeat its mistakes.

Language support

Check for the number of languages supported by the OCR software, if your office deals with foreign languages. You might not see support for Indian languages as yet though. Almost all OCR software can recognise more than one language. Most of the languages other than English are European languages. Even if a language is not supported, some OCR software have the capability of adding language dictionaries, thus

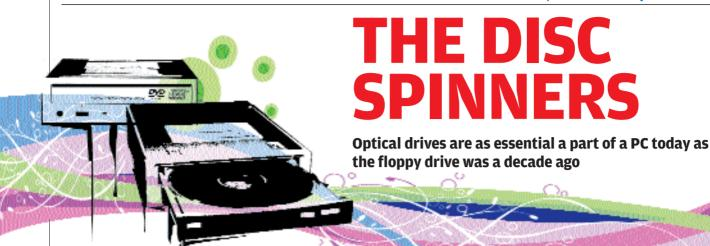
increasing the number of supported languages. In such case, check whether your language pack is available.

Saving formats supported

Most OCR software can save documents in MS Word format. Apart from this, look for support for saving in other formats such as PDF, HTML, and MS Excel.

Batch-processing support

This feature is very useful when there are a large number of documents to be scanned. Using this, you can stack up the documents in the ADF (a scanner with an ADF is necessary, of course) and OCR all of them instead of sitting in front of the scanner, feeding in one paper at a time.



oday, when we say "optical drive", the CD-Writer or DVD-Writer comes to mind rather than a CD-ROM or DVD-ROM. Production costs have decreased, and so have the prices of these devices. Practically every PC today ships with a CD or DVD-Writer—it's mandatory! But if you purchased a PC at a time when this was not the case, you'll definitely feel the need to buy one to channel the baggage of data that is about to overflow from your hard drive.

QUESTIONS TO ASKWhat kind of drive should I buy?

CD-ROMs have lost their value and are no longer considered a viable solution. The case is somewhat similar with DVD-ROMs, because Combo drives and DVD-Writers can easily substitute them and at prices that aren't much higher. Typically, if you have oodles of data and are dying to get it off your hard drive, a DVD-Writer is what you need to buy. If you only need to take occasional backups, a CD-Writer will suffice. If you

also want to be able to view DVD video and use your Digit DVD collection, a Combo drive should be your choice. Finally, if data backup is not necessary at all, opt for a DVD-ROM.

If you think of the options from the cost point of view, a DVD-ROM costs the lowest; add Rs 400 and you get a Combo drive; add another Rs 1000 more and you get a DVD-Writer. The cost difference is not much, so we'd recommend a DVD-Writer any day—unless you want to save every last penny!

Should I buy an external drive or an internal drive?

A regular home user should buy an internal drive. External drives have the same specifications as their internal counterparts, except they're almost twice as expensive. External drives can be useful for people like system administrators and hardware maintenance engineers who carry such drives to computers to install software or OSes.

Internal drives generally come with the IDE interface, though drives with the SATA interface have also started to arrive. On the other hand, external drives have either the USB or FireWire interface; some even have both. Before you buy an external drive, make sure your computer has a USB or a FireWire port (as the case may be).

What about online support?

Very important as far as an optical drive is concerned. A firmware upgrade can be a life-saver in many cases when a drive fails or when it has difficulty in writing to newer media. Check the manufacturer's Web site



What To Look For

Format Support

A DVD-Writer should be able to write to the DVD-R, DVD+R, DVD-RW and DVD+RW formats: this is an absolute must. It should be able to read from DVD-ROM, DVD-R DL and DVD+R DL in addition to the above formats. It goes without saying that all DVD-Writers can also burn CD-R and CD-RW.

What About Dual-layer?

Dual-layer DVDs have a capacity of 8.5 GB. You can use these to make backup copies of DVD movies that you own, because most original titles come on dual-layer DVDs. Many new games also come on dual-layer DVDs. Dual-layer DVD media is

still very expensive and hard to obtain. But because a DVD-Writer capable of burning to dual-layer media costs just about as much as one that can't. it makes perfect sense to buy such a drive.

With the arrival of newer optical storage technologies such as Blu-ray and HD-DVD, the prices of dual-layer media are bound to come down to affordable levels.

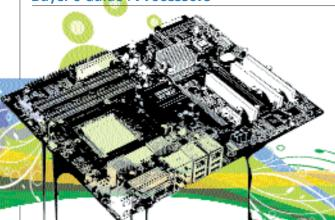
LightScribe

A recent technology that lets you burn a label onto the labelling face of a disc. It has been around in India for more than a year and a half, but is yet to make a mark. This is partly because of the high cost of the media and also of the drives.

before buying a drive to see which manufacturer is more prompt in releasing firmware updates.

An Aside: Dual Drives

Having two drives can help you save time. Make one of your drives a write drive, and read from the other. For example, you can use a DVD-ROM to install software and a DVD-RW to burn data to CD or DVD. Select two write drives—a Combo drive and a DVD-RW drive, for instance—and you can use this setup to duplicate a DVD, by using the Combo drive to read and the DVD-RW to write! A two-writer setup can also be used for duplication, and also for writing two CDs or DVDs, saving you a lot of time.



SPEEDY DEMONS

The latest dual- and quad-core desktop processors break all existing performance boundaries!

e've seen a number of improvements all designed to increase processing power. The demand for faster, more efficient computing is fuelled by the gamut of resource-hungry applications. Both industries—software and hardware—stimulate the other's growth. Of course, it is ultimately we, the users, who dictate terms to both industries, in terms of the applications we desire, and the machines we require to run them!

We've seen dual-core processors filter through to the lowest segments of our markets. This generation of CPUs delivers more performance and value than the previous generations ever did. With thermal limits being reached for the current generation processor fabrication processes, the gigahertz war has now been replaced by the quest for parallel processing. Quad-cores promise close to double the performance of today's dual-cores, and the future promises eight cores on a single CPU!

Affordability isn't an issue thanks to shrinking die sizes and optimised fabrication procedures. We've been delivered the stuff our dreams were once made off! Desktop processing has gotten a whole lot faster and economical, while keeping the environmentalists happy. Expect this trend to continue.

QUESTIONS TO ASK

Do today's processors offer a sufficient enough performance hike to substantiate an upgrade?

In a single word, Yes! The processors available today have performance gains of up to 85 per cent over previous generations. In certain cases, dual-core processors give as much as 200 per cent or more performance than older CPUs.

What are the benefits that dual-core processors will give me?

Dual-cores significantly benefit all possible PC applications and users. In general you can expect quicker response from applications especially while multi-tasking. Specific applications like gaming, video encoding and 3D rendering will benefit greatly, by as much as 60 per cent in some cases. The minimum benefits will be around 15 per cent.

Does investing in a new processor today make sense, considering that quad-cores and such are still awaited?

The upgrade path is always an uncertain

one, with much promise on the horizon. Waiting for the best possible solution means waiting forever, because there's always going to be something better down the road! We recommend upgrading to a dual-core processor now if you have a processor that's more than two years old.

What about 64-bit processors?

64-bit support isn't a big deal for those not using 64-bit operating systems. However, it does add a certain amount of future proofing to your processor. When 64-bit operating systems do



become *de facto* (which could be in the next two years), your CPU will be able to unleash the hidden advantages of 64-bit support.

FUTURE TRENDS

Desktop processors going multi-core has brought perhaps the biggest performance hike we've seen in the last five years. We should see quad cores becoming mainstream in a couple of months. Application support isn't far behind either-Windows Vista will natively support dual cores, with strong quad core support also inbuilt. While the performance gains are still significant under Windows XP, native support means greater optimisation. A couple of games announced recently only support multi-core processors. Be warned: your single-core CPU might soon be defunct! ■


What To Look For

A dual-core processor: They're cheap now; great value for money. Although single cores can be had for even lower prices, a single core doesn't make much sense now, since any differences in price are minimal. The sheer flexibility to multitask alone makes the multi-core processors much better options. At least 512 KB L2 cache per core: Cache isn't always indicative of performance, but manufacturers will always give higher processor models in a particular product range a higher cache. However, comparing between different processor models using just the cache figures as a parameter will

give misleading results.

Platform support: You need to select a processor based on the latest platforms. A fast CPU based on an older platform is useless simply because it's not future proof. Clock Speed: Even though megahertz doesn't matter in CPU comparisons, it does matter when you look at CPUs belonging to the same family. For example a 3.2 GHz processor will outperform a 2.8 GHz processor from the same family of models. Note that in a particular CPU model range, the price will also increase (sometimes drastically) with increases in clock speed.





171 What Lies Beneath

Digital Business

Tech Careers

Intelligence Inside

Embedded systems are everywhere. Think you can make everyday devices more useable-and perhaps come up with new ones?

Samir Makwana

ndia is fast emerging as a global technology hub: various multinational design labs, R&D houses, and product-centric start-ups are cropping up. In recent years, India's core competencies in software services. design, and R&D have attracted a lot of outsourced jobs. The innovations happening in the course of product design and developing software have put us on the global tech map.

Now, when you think of product design, embedded systems immediately come to mind. They're everywhere—in products in all categories.

We use smart devices and electronic equipment for vari-

ous tasks, from enabling a

smart door lock to watching

a DVD on our home the-

atre. Smartphones, lap-


tops, consumer electron-

face, have their computing power in the form of microcontrollers or microprocessors on the integrated circuits "embedded" in them.

Certain embedded systems in products such as cell phones and PDAs have operating systems (such as Windows Mobile, Palm OS, and Symbian) specifically developed to perform various application functions besides the basic task of communication. Embedded systems in products such as industrial automated machines, automotive electronics, consumer electronics, etc. that are developed to perform a pre-defined task have a logical program written to the hardware. But what exactly are embedded systems?

In brief, embedded systems are a combination of hardware and software with some mechanical or other parts added, which perform discrete, limited functions. A program for performing a pre-defined function is written permanently onto the hardware such as a ROM chip.

For the hardware of the embedded system, microprocessors and microcontrollers of dif-



Emerging Career Opportunities

Embedded technology is one of the fastest growing sectors in India, and is likely to remain so for a long time. The proliferation of digital devices and equipment across various industry verticals such as automotives, telecom, consumer electronics, etc. is pushing the need for embedded systems engineers and professionals.

Semiconductor-based products such as VLSI chips are used in the development and design of hardware for embedded systems; the semiconductor and embedded design industries are closely connected.

"India is playing an important role in the progress of the global semiconductors and embedded technology-driven industry. A number of factors such as a rapidly growing domestic market, a strong education system, short product lead-times, reduced entry barriers, government support, and improved infrastructure have resulted in the semiconductor and embedded systems industries emerging as the sunrise sectors in India," says Joe Lazar, director—Human Resources, Analog Devices Inc., which deals in embedded processing and Digital Signal Processing.

In this field, one can develop or design a completely new product, add features to or improve over the current line of products, or provide solutions to problems.

Needless to mention here, the demand for qualified people is greater than supply. There is the scope of building a bright future outside India as well.

Multinational companies that have R&D labs and design houses in India send their employees to their home countries for special training or on special projects.

A Choice Of Streams

As mentioned earlier, embedded systems are a combination of hardware and software, where developments take place in both areas separately—and have an impact on each other. Opportunities in terms of hardware development range from the design and development of simple products such as consumer and home appliances, to complex tasks such as automotive design, product debugging and testing, and more. On the software side, opportunities include embedded software development, working with RTOSes, debugging, and designing interfaces for embedded operating systems.

\mathbb{V}

Sectors For Career Opportunities

- Automobiles
- Aviation/Aerospace
- Consumer Electronics
- Industrial Automations And Controls
- Computers and peripherals
- IT/ITES
- Medical Instruments
- Military
- Semiconductors
- Telecommunication



Candidates from an engineering background with a specialisation in the electronics, electrical engineering or computer science streams with clear fundamentals... are most suitable"

Vinodh Chelambathodi General Manager— Human Resources Engineering and R & D Services HCL Technologies Ltd involved in the development or designing of embedded systems—hardware and software. Developing a program to be written onto the firmware/hardware is a challenging task: it involves working with RTOSes.

Embedded operating systems, too, are

There are two teams in organisations

Embedded operating systems, too, are developed for certain specific products. Programmers need to have knowledge of the interface between different OSes, the hardware of the embedded devices, and the intricacies of the hardware while coding.

Programming and developing applications for embedded systems is considerably harder than that for personal computers. In the case of personal computers, the system can be given a reboot if there's an error in the code, but that's just not possible in the case of embedded systems (imagine just having to "restart" your washing machine if it goes dead!).

Teams of hardware engineers will have to understand and cope with issues, solutions, updates, and developments in software that may have an impact on them, and vice versa, software engineers need to have some hardware knowledge. Hardware engineers need basic knowledge of programming in C and assembly languages.

Essentially, hardware and software engineers work in sync with each other. There is an equal requirement for hardware as well as software engineers in the field of embedded systems and so one should select the stream of his/her choice—hardware or software.

The Basic Requirements

The key to starting off on an embedded systems career path is to pursue an education in engineering or computer science. The foundation for a successful career could be laid by acquiring a Bachelors or Masters engineering degree with a specialisation preferably in electronics, electrical engineering, or computer science. Aspirants from the telecommunications, industrial electronics and automation, instrumentation design, and VLSI design, too, have a chance to pursue a career in the field of embedded systems by opting for various diploma and postgraduate short-term training courses offered by institutes both government and private.

Some engineering colleges offer degree courses in embedded systems, while some offer embedded systems as an elective during the graduating year. Candidates must have knowledge of programming in C or C++, as well as hardware languages such as Verilog or VHDL. Also offered are courses for Masters or Research-level degrees in embedded systems and VLSI design. (For more on VLSI chip design, refer to Chip Your Way Through, Digit, September 2006).

The R&D labs and design houses of the companies that are into embedded systems usually look for engineers with a strong background in electronics, as such candidates tend to have the core knowledge and basic fundamentals of working with such things as circuit boards, microprocessors, and microcontrollers. Companies involved in software development for embedded devices look for candi-

dates with strong C programming skills and the ability to work with RTOSes.

"Some of the hardware skills an aspirant must possess would be the ability to understand circuit schematics, knowledge of microprocessor and microcontroller architectures, writing code for device drivers in C or an assembly language," says Sanjeet Banerji, senior vice president, Telecom & Embedded Systems, Datamatics Limited—a company that provides IT consulting and services.

The academic curricula at engineering colleges such as the IITs, NITs, and others consist of the introduction of the concepts of hardware and software used in embedded systems, programming in C, C ++, Java, and assembly languages; working with RTOSes on single or multiple platforms; writing code for embedded device drivers; and more. Projects are also part of the curriculum. These consist of the development of embedded operating systems, embedded device drivers. RTOSes. etc.

"At the entry level, a good exposure to the concepts of embedded electronics and operating systems, and good command over C are a must. At more senior levels, domain knowledge is just as important as the knowledge of enabling platforms," says Prabhakar Koushik, Training and Manpower Development, Mistral Software Pvt Ltd, which provides services for product design and development in the embedded space.

According to K Ravindra, founder and CEO of Agent Technologies Software Pvt Ltd, which

undertakes design, development and implementation of software and hardware in embedded systems: "A professional should possess 30 per cent software skills, 30 per cent hardware skills, and 40 per cent skills to map them together to a product for a specific purpose. The person should have analytical skills and logical thinking capacity to be able to build something new that can be useful to the common man."

Awareness And Recruitment

A large number of students today remain unaware of employment opportunities in embedded technologies. With the current dearth of talented engineers, the industry makes constant efforts to create awareness of career opportunities amongst students through seminars, presentations, internships, and scholarship programmes.

Seeking engineers at every college is timeconsuming and adds to recruitment costs. Some organisations in the embedded systems industry have come together and are reaching out to the talent pool through a common platform. The recruitment process is no different from that of any other field: selections are made via basic-level tests to assess the embedded systems fundamentals within what has been studied by the candidate at college.

Hardware skills such as knowledge of working with ICs, the ability to use CAD for VLSI tools, working with EDA (Electronic This field is for innovators: those who can take up challenges and develop new products and applications



Digital Business | Tech Careers

Design Automation) tools, knowledge of memory chip architecture, analogue and digital design techniques, etc. are required. Software skills such as programming in C, C++, Java, etc. are most hunted for.

Besides this, soft skills—communication skills, team spirit, and so on are also assessed. The industry makes efforts to reach potential talents by accessing the campuses of universities through panel discussions, seminars, presentations, internships, campus interviews, and sponsored programs.

The Necessity Of Training

Training is a crucial aspect in this field. After recruitment, employees undergo training that might be basic induction training, all the way to high-end training in embedded systems tools and technologies.

"Freshly-recruited candidates undergo training and workshops on embedded technologies and communication protocols. The training period ranges anywhere between three to six months depending on the domain specialisation.

"These candidates are deployed into projects immediately after completion of training," informs Anup Sable, vice president—Automotive and Embedded Line of Business, KPIT Cummins Infosystems Ltd, which provides solutions and services for hardware design and software for embedded systems.

Why we mention training is because companies want embedded systems professionals to work with the best available technologies and EDA tools to innovate products. With the trend of finishing and training schools cropping up, a candidate can get registered at the schools while pursuing their regular degrees. At these schools—private and government—short-term courses are provided to enable students to get hands-on experience with the tools and applications used in the industry.

"Training of whatever duration is important since it is different from conventional, commercial application development. Polishing of skills and upgrading of technology knowledge is required due to the emergence of new standards, platforms, and development tools" avers Sanjeet Banerji, senior vice president—Telecom and Embedded Systems, Datamatics Ltd, which provides a wide range of solutions and services, including those for the embedded domain.

The Growth Path And Remuneration

The exact designations differ from company to company. An aspirant can choose either to be on the hardware front or on software development. It is very important to maintain a balance between the two, as the embedded control software works closely with the microprocessor and microcontroller.

There are separate teams for hardware and software groups. The stages of the growth path can be divided into entry-level, senior-level, and top-level.



A consortium of companies is actively making efforts to bridge the widening gap between requirement and availability of highly skilled and trained engineers"

P V G Menon Senior business development manager CTO Library & IP Partnership NXP Semiconductors

■ Entry-Level

At this level, fresh recruits are assigned the tasks of testing, validation, design, and such. They are typically designated "trainee engineers" or "trainee testers."

During this stage, one needs to apply the knowledge, basics, and fundamentals of embedded systems to get hands-on skills of working with industry-standard tools and technologies.

The employee is physically involved in combining hardware, software and other mechanical parts using EDA tools to make a product for a specified purpose. Intensive learning takes place at this stage; senior-level engineers act as guides during the process of developing a product.

The time taken to advance to the next level ranges from two to four years.
Remuneration: Rs 2 to 2.5 lakh Per Annum.

■ Senior-Level

Here, one is referred to as "engineer," "senior engineer," "team leader," or "principal architect." They are in charge of the entry-level engineers and the developments taking place under current projects. A senior design engineer leads a group of entry-level engineers working on specific areas of development in a particular project.

The time taken to advance to the next level depends entirely upon the contribution to the projects and the results derived, but an indicative figure would be three to four years.

Remuneration: Rs 3 to 4 lakh P.A.

■ Top-Level

When one reaches here, the individual can choose a track either on the technical side—such as "project lead"—or the management side, as a "project manager." The top-level consists of project leaders, project managers, and general managers. The project leader is the incharge of a project, and keeps track of project developments. Project managers are involved with client relations and quality management. They check the progress of the projects and report to the general manager, who takes the strategic and managerial decisions related to the projects.

Remuneration: Rs 6 lakh and above P.A.

Wrapping It Up

According to a report—Indian Semiconductor Industry and its Impact, by The ISA (Indian Semiconductor Association) and Frost & Sullivan, there would be a requirement for 7,81,780 engineers in the semiconductor and embedded design verticals. Universities do provide formal education, but changing curricula in tune with rapidly-changing technologies and trends of the industry verticals is hard.

This field is for innovators: those who can take up challenges and develop new products and applications. A league of smart brains is behind building your cell phone, washing machine, your television. You can choose to be a passive user of those smart devices—or be the innovator of smarter ones!

samir_makwana@thinkdigit.com

The Everywhere Office

They're light on system resources, platform and location independent, and free! Can the new slew of online office applications finally make collaboration easier?

Nimish Chandiramani

eamwork and collaboration are nice words, and are very helpful for the smooth functioning of any organisation. But when you talk about teams spread out over different locations collaborating (or trying to) thanks to technology, you're usually talking locked files, mismatched versions, and the ultimate horror—the wrong version going to the big boss, or even worse, the client! We've all had our share of bad experiences with desktop applications that claim to make document sharing easier, but now that Web 2.0 is upon us, new online applications promise to change that. We've taken a look at Google's three new warriors-Google Calendar (http://calendar. google.com), Google Spreadsheets (http:// spreadsheets.google.com) and Google Docs (http://docs. google.com), and a little-known online office suite called Zoho Web 2.0 Office (www.zoho.com).


Spread 'Em

It won't oust Excel from its position yet, but Google Spreadsheets is a compelling online application for creating, editing, and sharing spreadsheets online. It works well in IE and Firefox, but doesn't support Opera, even if you use the "Mask as Mozilla" feature. To start a spreadsheet, all you need is a Google account.

Google Spreadsheets has obviously been designed to make Excel users feel at home—all your oft-used keyboard shortcuts ([Ctrl] + [B] for bold, [Ctrl] + [I] for italics, and so on) are supported, as are formulas. The handy Formulas tab lets you make all the calculations you need as well. When you save the sheet, it gets saved online, and you can save it on your PC by exporting it to Excel, OpenOffice, comma-separated values, even PDF. You can also import your own Excel sheets into Spreadsheet, and for the most part, this function works just fine.

It does encounter problems when importing complex sheets, though—we imported a sheet that was filtered on a person's name, and found that the data hidden by the filter in Excel didn't even make it to the online version.

Where Google Spreadsheets really manages to shine, though, is in what we've been harping about all along—collaboration. You can invite anyone to either view or edit the spreadsheet in real-time—you can all watch the changes that everyone makes, and in the chat panel on the right, discuss the goings-on, call each other names and more. While this can completely plunge into chaos if lots of people are involved—



there's no way to see who made which change it can be a real help when two or three people need to work on the same spreadsheet.

You can also let the general public view the sheet—just select "Let Everyone View" under Sharing Options, and it gives you a URL that you can then IM or e-mail to anyone.

On the flip side, Google Spreadsheets doesn't support charts (yet), and we encountered the quite ominous "Oops...there was a server error" more times than we'd like. Still, improvements are happening as we write this.

What's Up, Doc?

Earlier this year, Google bought Writely, an online word processor, which has now become Google Docs. The word processor itself isn't monumentally great, but you get all the basic functionality you need and it's quite easy to use. One feature we'd like to have seen is the ability to embed or integrate with Spreadsheets: for now we must wait and watch.

Here too, due attention has been paid to collaboration, letting two or more people work on the document in real time.

Collaborators you choose can invite other collaborators as well; this could result in a potentially chaotic situation, so do watch who you invite. You can also invite people to just view your document, or alternatively publish it to the web for all to see. You can also publish the document to your blog.

Then there's the Revisions tab, which lets you track the changes that have been made to the documents, and who made them—quite essential.

Docs and Spreadsheets now have a common home page, and you can manage, share or unshare them in a simple Gmail-like interface.

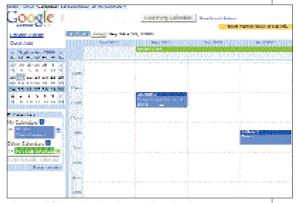
I'm Free, You're Free?

Most people who use Outlook don't take advantage of its calendar the way they should, simply because the features remain unusable unless you're on a local domain with a Microsoft Exchange Server—an expensive proposition for small and medium businesses. You can not only schedule meetings, but even view when the rest

of your team is free and make plans accordingly. With Google Calendar, you now have these features within your grasp. You can create your own calendar with events and appointments with the same ease that you can in Outlook itself, perhaps even more. Creating a new meeting or appointment is as simple as clicking on the day or time-slot and entering the name of the event.

As with Spreadsheet, Calendar's best features lie in sharing. You can share your calendar in different ways—either show everyone what you're doing and when you're doing it, or just show them when you're free and busy. You can also invite specific people to manage and edit the events on your calendar—let your boss manage your meetings, perhaps? All your calendars (your own as well as ones that are shared with you) come colourcoded, so it's easy to differentiate between events.

Calendar integrates with Gmail, so when you send someone an invitation to an event, they can add it to their calendars in an instant. Google also offers you a code snippet you can add to your site, which visitors can use to add an event you create to



View multiple calendars in Google Calendar

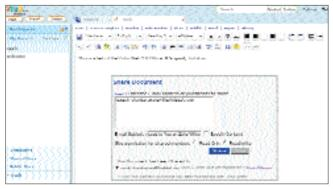
their own calendars. Visit www.google.com/googlecalendar/event_publisher_guide.html to generate that code. Overall, Calendar is tremendously useful if you spend a lot of time online, and works best if you have Google Talk turned on—otherwise you might just end up missing that appointment reminder.

The Complete Online Office?

Adventnet (www.adventnet.com) has developed the Zoho Online Office (www.zoho.com), which consists of Zoho Show—the presentation program, Zoho Sheet—the spreadsheet application, Zoho Writer—the word processor, and Zoho Planner—an online organiser. You need



Digital Business | Smart Business



Zoho Writer lets you share your document with others in real time

to register separately for each application, which is mildly irritating, but the registration process is the simplest we've ever seen—just fill in an extra text box—no verification e-mails, no annoying demographic information.

When you get to the applications themselves, it's remarkable how uncannily familiar the environment is—especially Zoho Sheet, which looks and behaves just like Excel. Moreover, unlike in Google Spreadsheets, you can even create charts in this one. The other features are effectively the same, though there's no real-time editing for this one.

Zoho Writer is an elegant word processor (and you guessed it—it's just like Word), and it, too, tracks changes made to the document, so you can even revert to an older version if you choose. You can share documents or publish them for public view, generate .doc files, PDFs, and even group-edit them in real time.

With Zoho Show, you can create presentations online and import your PowerPoint presentations as well. Given the rest of the suite though, Show is a disappointment—we would have like to see integration with our Zoho

For The Record

ajaxLaunch (www.ajax13.com)

The suite consists of ajaxWrite (the word processor), ajaxSketch for diagrams and flowcharts, ajaxXLS Viewer to view Excel worksheets and an Editor that is still in beta, ajaxPresents for presentations, and ajaxTunes—an online music player.

Targeted more towards the home user, there is little or no collaboration in these applications, and we've frequently encountered server downtimes—your boss might not be too happy if he sees an error message instead of your presentation, we think.

They also aren't really built on AJAX—under the hood is XUL (XML User Interface Language), which only works with Firefox. The team has a long way to go before these programs even come close to Zoho or Google.

iNetOffice (www.inetoffice.com)

Making its debut only about a month ago, iNetOffice has some lofty ambitions—they intend to offer the ability to integrate even with your Web application, so if you want a word processor to offer customers who visit your site, iNetWord (in beta as we write this) will be the application for you. This will take time, however.

We forgive iNetWord for the tacky interface, because all said and done, it offers nearly all the features Zoho does, including the spell-check. You can share folders with other users, but not individual files. The collection of sample documents and images is also quite helpful when you want to preview the application before registering. It does behave weird under Opera, though.

We'll be watching iNetOffice and their (presumably) upcoming applications with considerable interest.

Sheets the way one might have between Excel and PowerPoint, but it's still worthy for creating basic text-and-images presentations.

Zoho Planner is unconventional in the way it behaves, but the interface is quite intuitive, so you shouldn't have problems getting used to it. You can create pages within this organiser that you can make public or share with specific people, and even search and view pages that people have shared publicly.

Zoho also offers you a virtual office called ZohoX, which lets you check your POP e-mail online, share documents, use instant messaging with other members of your virtual office and a calendar to schedule meetings. It's free for individuals, but you'll need to cough up for additional users or if you want the On-Premise version which you can deploy on your office LAN.



You can even view others' Zoho Planners if they let you


Overall, we found that the Zoho suite requires a little more bandwidth than the Google applications, but with a sturdy connection, it's worth it. It's the only one that works with Opera (winning a well-deserved brownie point from most of the *Digit* team), and even has a crucial component that the rest have missed—a spell-checker!

Bottom Line

Should you be uninstalling your office suite and shifting camp online? We'd keep those itchy fingers off. Firstly, while all these applications are quite functional, they're still in beta, so even if you're going to use them, having a local copy is desirable, lest Google hit you with their famous "Oops". You will also require a robust Internet connection—a rare commodity even now. Also, remember that your documents are going to be stored online, so it might not be a good idea to start drawing up your company's balance sheet in Zoho Sheet, or uploading any other confidential and sensitive documents just yet.

Online office suites are a good idea when you and your team are separated by large distances and want to get some basic documentation out of the way, and the future looks promising for the concept in general.

nimish_chandiramani@thinkdigit.com



What Lies Beneath

Been wondering if you should go the way of The Penguin, but don't want to part with your essential Windows programs? Here's how to get the best of both worlds

Nimish Chandiramani

here's been a lot of talk about Linux having "finally arrived" and "ready for your desktop" in these pages, and if you've read last month's Fast Track to Open Source Software, you'll notice that one of the longest lists of software is under the Office Tools category. For the SoHo owner, things couldn't have been better—Linux is free, there aren't any major security issues you need to worry about (the few viruses that do exist for Linux are hardly harmful), and the desktop environments—both GNOME and KDE—have reached levels of usability that are quite newcomer-friendly.

So why isn't everyone ditching Windows and opting for Linux? You obviously save financially, more so if you have multiple PCs, because multiple licenses of Windows XP can be quite an expense. The trouble lies with the applications: even today, few applications for Linux can match up to their Windows counterparts. OpenOffice. org Writer, for example, is a decent word processor, but the rest of the suite—Calc or Impress, for instance—hardly match up to Microsoft Excel or PowerPoint. And there's really no mail client that offers office users the kind of features that Outlook does. There are more such

examples, but you get the drift. So not only are you stuck shelling out for such essentials, you're stuck paying for Windows to run them!

There is a way you can save on your OS costs, though. You could still switch to Linux, and thanks to software like CrossOver (www.codeweavers.com) and Wine (www.winehq.com), you can run your Windows applications within Linux itself. These programs give Windows applications a "friendly environment" to run in, essentially fooling them into believing they're running inside the OS they're supposed to. CrossOver is actually a paid version of Wine, offering you a bunch of extra features and more user-friendliness.

How It Works

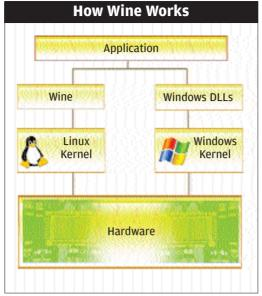
When an application wants to send information to the system's hardware—even something as simple as telling the graphics card to display its window on the screen—it has to do it through the OS, using a set of functions called APIs—Application Programming Interfaces. APIs eliminate the need for applications to know what hardware it's running on, which is why programs run the same way on any machine.

Windows applications thus use the Windows API—Microsoft releases it in the Windows SDK—to get things done; its demand isn't Windows per se, just as long as it's got an API to talk to. The

Digital Business | Smart SoHo

Wine project gives these applications its own implementation of the Windows API, so applications think they're talking to Windows itself.

Let's take an example: when Word wants to save a document, it tells Windows to do so by calling an API function-call it "SaveThisFile". Under Linux, however, an application might need to use a function called "SaveFile" function for the same thing. Obviously, if Word told Linux to SaveThisFile, it wouldn't understand anything. This is where Wine steps in—it listens to Word's SaveThisFile, and knows that it has to



As you can see, the Windows application will work the same way under Windows, or Linux and Wine

do the same thing as SaveFile. The approach has little effect on application performance, so you don't need to worry much about your applications slowing down.

In Good Spirits

"Wine" is a recursive acronym for Wine Is Not An Emulator. It is an open source project that's been around since even before Windows 95. If you're using a Linux distribution with its own package manager (Ubuntu, SuSE, etc.), you should be able to download and install it from within the repositories with just a few clicks. You can also download the installation packages for most major distributions from www.winehq.com.

You're ready to use Wine from the moment you finish installing it—all you need to do is use the command line to navigate to where your .exe is stored, and run it thus:

cd /application/folder

wine app.exe (or just wine app)

Remember that you'll need to install applications the way you would with Windows, and not all of them are going to work properly—some might require some heavy tweaking while others might run, but not well enough to be of any real use. You can find details about Wine's application compatibility at http://appdb.winehq.org/, the Wine Application Database.

The case for Wine is that it's free and open source, so you can install it on any number of PCs, and all you'll ever be paying for is the applications you use. It works well with a lot of applications without needing your interference, and any performance hits are minor.

Support for Wine is largely community-driven, though the FAQs and Documentation are quite comprehensive. However, if you're one of those unlucky souls with a bizarre problem, don't hold your breath for a resolution. Troubleshooting Wine yourself requires a lot of experience, and even then it's a time-consuming affair.

If you're looking for a more professional version of Wine, with a lot of sysadmin-friendly features and which is less painful to troubleshoot (and aren't afraid to pay a little for it) you should consider CrossOver.

Crossing Over

CrossOver Office started out as a way to run Microsoft Office on Linux, and has since evolved into a full solution that lets you install and run most Windows applications with astounding ease. Installing it is a simple "next, next, finish," and even on first sight, there's nothing about it that could leave you wondering—the simple GUI lets you add and remove programs, plugins, or fonts, change CrossOver's settings, and so on.

CrossOver runs Microsoft Office 2000 near-flawlessly, and Office 2003 with only minor issues—with the exception of Outlook, which still has problems. When you purchase the Professional version, you get neat features like Enhanced Deployability. This lets you create custom installation packages containing CrossOver and the applications you want to install. It's not much of a value-add when you've got only two or three PCs, but on larger networks,

the time you save is worth it. It also supports multiple users using the same programs—the Standard version demands a separate installation for each user.

Since CrossOver is paid software, you should check their application compatibility list www.codeweavers. com/site/compatibility before deciding whether you want to purchase it or not. You only get support for those applications that have been tested to be compatible CrossOver, and the level



The CrossOver GUI is as simple as can be

of support depends on whether you've bought the Standard or Pro version.

Bottom Line

Ultimately, choosing whether you're going to use Wine or CrossOver depends on how much your time is worth to you. They're the same at heart, but problems with Wine can take ages to fix. With CrossOver, you pay for support, so the time it will take to fix your problem is a little more predictable. The Professional version costs \$69.95 (Rs 3,300) per PC, and the Standard version comes for \$39.95 (Rs 1,900), which includes six months of basic support. If you're using just one PC and are relatively new to Linux, the Standard version is well worth the time and agony it could save you. You can download a 30-day trial from www.codeweavers.com/products/download_trial.

Still wondering whether you should switch?
nimish_chandiramani@thinkdigit.com



176 Look Ma!



184 Dawn Of War



No Blocking This Ad!

Leisure

Technology Beyond Work

Lead Feature

Agent 002?

On the hunt for another universe

Agent001

ow would you like to escape this world to one where you're as goodlooking as you want to be, can create things out of thin air, and more importantly-fly? Since 2003, Linden Labs' Second Life has been offering its users just that. It enjoyed its low profile for around two years, but this year saw a tremendous jump both in user count and coverage in the media-so much so that you even have reporters interviewing each other about it! The reporters in question, incidentally, are CNET's Daniel Terdiand Reuters' Adam Pasick-both responsible for the

news desks that their respective employers have set up *inside* Second Life.

What Is It?

Second Life (SL) is exactly what its name suggests—an alternative life. It lets you do pretty much what you would do in your real life—meet people, work to earn money, buy land, build homes on land, sell said homes for profit—a detailed 3D simulation of society itself, only more controlled.

The internal currency is the Linden dollar, which you can either earn in-game by providing services, or by buying Linden dollars in exchange for real US dollars—the exchange rate as of this writing

is 271 Linden dollars to the US dollar, and this gap is slowly bridging. Technology companies, with their keen abilities to go where the people are, have also seen the potential of this universe, and big names like Sun, IBM, and Dell have already set up shop and are spending considerable time and effort spreading their propaganda. You can even cough up Linden dollars for your spanking new Dell laptop (the kind you use in real life).

Following the insane levels of hype, I decided to give





SL can be as boring as you want it to be

this alternate existence a spin, only to find that unless you've got at least a 768 kbps connection, your experience is going to be underwhelming. This is going to take a while to get popular in India. Still, braving my broad(?)band connection, I plonked myself right in the middle of all the...

Shiny Happy People

Everyone looks like a mediumpolygon movie star, with the occasional furry creature here and there. The buildings—even though they're half-rendered on my connection—are beautiful, and people are being bizarrely civil to each other. It's like living in Huxley's *Brave New World* almost sickeningly Utopian. Take this for example:

I registered for SL after the press conference itself, but I did manage to catch a few videos of Sun Microsystems' SL event for promoting their Darkstar project. In real life, of course, I'd probably be nodding off in a badly lit corner of the auditorium. In a virtual world, one which I had then assumed had no consequences, I'd probably have bunged a giant virtual tomato at Sun's Chief Researcher John Gage. Nothing personal of course, but if you can, you should, right? And yet, people just sit there listening.

I find out later that SL is well policed by Big Brother Linden Labs—they have community standards that every SL user must stick to—simplified, it means "be nice or I'll kick you out". There's the "Big Six"—six

crimes that if committed in Second Life, will result in the suspension and subsequent banning of the offender (vou can find them at the site). You can be reported for a violation with just a click, the charges investigated in a few more clicks, and kicked out of SL faster than you can think of your next profanity. Now that's something we need in real life, or even other multiplayer games.

Linden, however, passionately insists that SL is not the Massively Multiplayer Online Game that people bill it as, but the idea really doesn't leave one that easy. Or does it?

Second Life And The MMOG

Despite it being online for three years, there have been no reports of sweatshops in China (and other Asian countries) devoted to making Linden dollars à la World of Warcraft (WoW)—encouraging, but quite puzzling. Why isn't Second Life having the same negative impact as EverQuest and WoW?

For whatever reason, the obvious incentive to huddle in front of your PC and go about doing crazy things to make virtual (and real) cash, buying islands and building whatever you please, doesn't seem to drive people to skip meals or contemplate (even commit) suicide when disconnected. Clearly this is why nobody decries it the way they do MMOGs.

Perhaps this world is occupied by more sensible people those who realise that their

wee and to the carried overlything to to touch everlything

I have no idea how I got here!

Unlike MMO games, SL has no purpose. There are no demons to kill, no quests to

fulfil

lives aren't empty without it after all.

Your average Second-Lifer doesn't fit the same profile as your average {pick your MMO}er—for the simple reason that unlike MMO games, SL has no purpose. There are no demons to kill, no quests to fulfil. There is money to make, and the odd maiden that requires wooing (and unlike MMOs, she may actually be a maiden in real life as well), though.

Think of SL as something like MySpace, Orkut and The Sims thrown into a cauldron, brought to boil, and seasoned with some questionable substances. It doesn't offer you new and wonderful activities that MMOGs doinstead, it gives you the freedom and tools to create those fun activities for yourself.

The initial experience thus tends to be rather dull—you don't know what you can do once you land on Orientation Island, and get quickly bored. However, if you read the help screens (you do need to read those things, unfortunately) and, of course, the obscene volume of coverage on what people are doing in there, curiosity, if nothing else, lets you go to the sandbox and building things.

Endnote

People have created lucrative side businesses with the things they make and peddle in SL; some have even found them to be more profitable than their day jobs.

Ultimately, giving people the incentive to sit at home and live out their existences in a virtual world rather than the real is not really a palatable idea, but it's happening. However, in moderation, SL can be quite a lot of fun as long as you don't take it too seriously.

A majority of the people I spoke to logged on for two, maybe three hours a day, just to unwind after a boring day at work.

It's a concept that can appeal to a much wider audience than any game, and gives everyone the freedom to do what they want—as long as they have a good graphics card and a 1 Mbps line, of course. ■

agent001@thinkdigit.com

Look Ma!

Communication has gone from the personal face-to-face type to phones, then text chats and, thanks to broadband penetration, is now going audio/visual. Let's take a look at some webcams that will make your communication personal again

Jayesh Limaye

n this age of "broadband," a webcam is an important accessory for most people with Internet connections. A lot of us have relatives and loved ones abroad, and webcams add that essential visual element that's missing from chat sessions or phone calls.

Businesses use videoconferencing to cut business deals without the need to be actually present face-to-face. They can also be used as security cameras to add that increased security for your home or office. Scientists have been

using webcams to provide video feeds from inaccessible places such as Antarctica, inside major volcanoes, etc. TV channels like Discovery, Animal Planet and National Geographic use them to make documentaries.

Some of us would have heard of a project by the National Geographic Society, called the Crittercam. This is a camera that's worn by an animal and captures video and audio to help us understand how animals behave in the wild.

Let's stick to the webcams we'll be using on our Desktops for now. We received a total

19 webcams

from Creative, Genius, Logitech, Microsoft, and Tech-Com. These were divided into two categories: PC webcams and laptop webcams. The PC Webcam category consisted of 13 cams, while five Laptop Webcams came in. The Logitech Orbit MP-a highend webcam with a motorised drive-was tested separately, because it would have been unfair to compare it with the other, regular ones.

FEATURES

Sensors

CCD sensors are still more expensive than CMOS sensors, and so it was no surprise that all the cameras had CMOS sensors. over the past few years, CMOS lower price.



Microsoft LifeCam VX-6000, which has 1.3 MP at 1280 x 960.

In the Notebook category, 640 x 480 was the common resolution, except for the Genius Video-CAM Eye, which offered a maximum resolution of just 352 x 288. Video resolutions are naturally more important than still, because webcams are mainly used for video chats.



Genius Look 312P Play with me!

Still photography is available in all webcams today. However, the webcam is never going to be a replacement for your digital camera. The maximum still resolution available was by the Microsoft LifeCam VX-6000-a whopping 5.0 megapixels. The Microsoft LifeCam VX-3000, Logitech QuickCam, and Genius Look 312P and 315FS had a 1.3 MP (1280x960) resolution. Creative WebCam Live! had a resolution of 1024 x 768, while the rest couldn't offer any more than

a VGA resolution of 640 x 480.

Amongst the Notebook webcams, the Logitech Quick-Cam for Notebooks Deluxe offered the highest resolution of 1.3 MP. The Genius VideoCAM Messenger and the Logitech QuickCam Image both had 1280 x 960. The other two could only manage 640 x 480.

Audio Features

Even though you can use your PC's sound card to connect a microphone for voice chats, many webcams these days feature an inbuilt microphone. Similarly, many webcams come with a earpiece-microphone combo, thus offering a complete video-chat solution. In

the PC category, only the Creative WebCam Live! and Logitech QuickCam IM came with a headset-microphone pair, apart from an inbuilt microphone. The Tech-Com SSD-640K and the Logitech QuickCam Go, both of which are entry-level models. featured

QuickCam Go, both of which are entry-level models, featured none of the audio features. The Logitech QuickCam Chat had a headset-microphone set, but no inbuilt microphone. The rest came with only an inbuilt microphone. In the Notebook category, all the webcams had in-built audio. The Genius VideoCam Messenger also came with a microphone, which you can connect to your PC's sound card.

Optical Features

Auto-focusing is a feature that is yet to make a mark in webcam products. There are a few webcams that can do this, but none that are available in India. Instead, all of them came with a manual focusing mechanism—a focusing ring around the lens. The Logitech Orbit MP, which we have reviewed separately, did feature auto-focus, but was not part of the test.

Zoom is another feature that is not common in a webcam. This feature is useful when the subject sits at a distance and wants to occupy a larger portion of the image canvas. Though optical zoom is available in some webcams, those that came to us featured only digital zoom through the accompanying software. In the PC category, the

Genius 312P and 315FS and Microsoft's LifeCam VX-3000 and VX-6000 supported digital zoom, while from the



EST BUY

Tech-Com SSD-641-MP
The underdog that won it!

How We Tested

The computer used to test the webcams comprised an Intel Pentium 4 processor running at a stock clock speed of 3.6 GHz on an Intel Original 925XCV motherboard. 1 GB of Micron DDR2 RAM at 533 MHz was used, and the hard disk was a Seagate Barracuda 120 GB SATA. A fresh copy of Windows XP SP2 was installed along with the latest version of DirectX. The latest drivers for the various hardware components were loaded. The latest drivers for each webcam were loaded. too.

The webcams were evaluated on three parameters— Featured, Performance and Price. Each parameter had different weightage, based on what was considered important for the average user.

Features

Points were awarded based on the various features: maximum sensor capacity for video and still images; automatic, manual or fixed focus; zoom capabilities; audio capture; headset / microphone provided; a snapshot button; swivel; length of cable;

stands provided; and more. The bundled software, how easy they were to use, the features they offered, and support for different operating systems were also noted. Face tracking, noise cancellation, etc. were awarded bonus points if available. We also allocated points for build quality and aesthetics.

Performance

We tested the webcams for their video quality under two different lighting conditions—fluorescent and daylight. For the fluorescent lighting test, a tubelight was lit, and the video image quality of the webcam was noted. We placed the subject and webcams near a window for the daylight test. In both cases, the colour reproduction, image brightness and contrast, as well as sharpness were noted, and rated on a scale of 5.

At the end of it all, price was taken into consideration. Features, Performance and Price all contributed towards deciding the Digit Best Buy Gold and Digit Best Buy Silver winners.

Notebook category, the Genius VideoCAM Eye and VideoCAM Messenger supported it. Of course, we didn't give this feature much importance since digital zoom causes images to appear grainy because of the software interpolation of the actual image to a higher resolution. The Microsoft webcams output better quality when zoomed.

Physical Features

As we've already mentioned, still photography was supported by every webcam we received. To add to this, there is also a snapshot button in many webcam models that let you take snapshots without needing to open up the software interface. Just press the snapshot button and the photograph opens on your desktop—of course, the software needs to be running in the background.

The Genius Look 312P, Logitech QuickCam Go and QuickCam Messenger lacked a snapshot button in the PC category while the rest had one. All the webcams in the Notebook category had snapshot buttons.

Vertical swivel was available in all webcams in both the categories. The Genius Look 312P, which is shaped like a soft-toy dog, had only vertical swivel—no horizontal swivel. The Logitech QuickCam for Notebooks Deluxe also did not have horizontal swivel, but featured a face-tracking feature to compensate. Swivel is an important feature—it lets you adjust the webcam to face the subject easily.

Next, we checked whether the cams featured a clamp of any sort to secure them to a laptop monitor or an LCD. Needless to say

laptop monitor or an LCD. Needless to say, this feature was present on all the webcams in



Microsoft LifeCam VX-6000 Life-like image quality

the Notebook category. In addition to this feature, the Logitech QuickCam Image also had a pedestal, allowing you to use it as a PC webcam. Amongst the PC webcams, the Genius Look 312P and 315FS, Logitech QuickCam Go, and Microsoft LifeCam VX-3000 and VX-6000 did not have such clamps.

A long USB cable is always an advantage. USB extender cables are available to augment the length of the USB cable, but the ones that are available in our markets do not have amplifiers, so the signal quality suffers. Sometimes because of the weak signal strength, the webcam may not even be recognised by the PC. Logitech made it a point to provide six-foot cables with all their webcams, except the QuickCam Image. The rest of the webcams came with standard length USB cables. The Genius Look 312P had a very short cable, but came with a USB extension cable.

Software

Windows was the operating system universally supported by all the webcams. Genius deviated from the trend by offering support for other operating systems as well. Linux users will be delighted to find that the

\mathbb{V}

Crittercams And More

Marine biologist Greg Marshall, while diving off the coast of Belize in 1986, encountered a shark. He noticed a remora fish attached to its underside, and it occurred to him that deploying a camera in place of the fish would let him observe the shark's behaviour without any human interference. He built a prototype and deployed it on a sea turtle the following year. True to expectations, the turtle behaved normally even with the camera attached. This later came to be known as the Crittercam.

Crittercams are the National Geographic Society's research cameras, worn by wild animals. These have been deployed on over 40 species of animals such as sharks, sea turtles, whales, penguins and more. Later, the Crittercam research program was expanded to include terrestrial animals such as lions, hyenas, and grizzly bears. Their purpose is to allow scientists to study animal behaviour and ecology. Crittercams record not only video and sound, but also collect environmental data such as depth underwater, temperature and acceleration.

Crittercams help us learn how animals use their habitat, where they feed, what they eat, and how they



A sea turtle fitted with a Crittercam

interact with other animals.

To learn more about crittercams, visit http://channel.nationalgeographic.com/channel/crittercam. You can also view some of the archived videos.

You're probably never going to take a trip to Antarctica, but you can get an idea of the weather there by going to the Mawson Station Webcam site. The Web site of the Australian Antarctic Division has put a camera in Antarctica. This video camera sends images and video to the Australian Antarctic Division's Headquarters located at Kingston, Tasmania, via a permanent satellite link. Find it at http://www.aad.gov.au/asset/webcam s/mawson/default.asp. The pictures on this page are updated every 10 minutes. You can also view breathtakingly stunning timelapse movies captured the previous day. There are many webcams you'll be able to access at this Web site, for different views of Antarctica.

The Mount St. Helens VolcanoCam, Washington state, USA, broadcasts live images of this active volcano over the Internet. To view the VolcanoCam, visit http://www.fs.fed.us/gpnf/volcanocams.

Helmut Halfmann's Realtime Camera Paradise at www.wildweb.de is an amazing Web site. Here, you can view a lot of places around the world—live—via webcams installed at these places. Just enter the site and click on "realtime cams". Not only can you see images from all over Earth, but also some from outer space!

Trojan Room Coffee Pot: The First Webcam

■n 1991, the world's first webcam was installed at the computer science department of Cambridge University, broadcasting live images of-the Trojan Room Coffee Pot! Yes, this was done for people working in different parts of the building to view the live status of the coffee pot. This way, they were saved unnecessary trips to the coffee machine. The camera was installed not on the



Coffee time!

Internet, but on the local area network, using a video capture card on an Acorn Archimedes—the first general-purpose home computer. The X Window System protocol was used for this purpose, and the client software was written by Quentin Stafford-Fraser. Paul Jardetzky wrote the server.

With the emergence of the TCP/IP protocol. Web browsers gained the ability to display images in 1993. Taking advantage of this, this webcam was connected to the Internet in November 1993 and people worldwide could see the status of the "coffee pot." This became a popular landmark on the World Wide Web in those days. Finally, on 22 August 2001, at 0954 UTC, the

camera was switched off, and the pot (which was actually the fourth or fifth since the birth of the webcam) was auctioned on eBay for £3,350 (Rs 2.6 lakh) to Spiegel Online.

Genius Look 315FS comes with drivers for Linux. Similarly, there is Mac support on the Genius VideoCAM Eye and VideoCAM Messenger.

Logitech QuickCam Chat, IM and Messenger in the PC category and WebCam Notebook in the Notebook category, came with a good software bundle that consisted of the QuickCam software, HP Photosmart Essential—an application for capturing, editing and printing images, and ArcSoft Collage Creator, which is used to create collages of images captured using the webcam. The Creative WebCam Live! was bundled with PhotoManager, an management software, as well as Advanced VideoFX—an application that lets vou perform many visual effects such as face morphs, creating a virtual storm around you, and make you look like you're standing in front of the Statue of Liberty. You can download even more effects for free from Creative's Web site.

The Genius Look 312P and 315FS both came with DDPlav-Cam, an application that allows you to apply real-time multimedia effects to the live video stream from the webcam.

All the Genius webcams in both categories had bundled similar software for the cam. These programs were named differently but were found to have similar functionalities and interfaces. All of them featured motion sensing capabilities, thus enabling you to turn them into security cameras. The Microsoft webcams also featured motion sensing and facetracking software. The face tracking part is performed

by digitally panning across the image. A similar kind of digital panning was used in the



Genius VideoCAM Messenger Golden Eve

Logitech QuickCam for Notebooks Deluxe.

Apart from this, the Logitech OuickCam for Notebooks Deluxe. Messenger and IM supported RightSound technology, a proprietory technology from Logitech that allows you to use the PC speakers instead of the headphones while chatting, and you

don't need to fear the acoustic feedback that is usually heard in such a scenario. A thing to note here is that the RightSound feature has to be supported by the hardware in addition to the software drivers.

Build Quality and Looks

The Microsoft webcams sported the most rugged build quality amongst the PC webcam category. They were also the bestlooking cameras, and were elegant enough to be placed on an expensive PC in a great-looking living room. The focusing rings of these cameras were also the smoothest to use.

QuickCam The Logitech Chat, Messenger and IM had looks and build quality that were not much different from each other apart from their colours. A similar trend was seen with the Creative WebCam Vista Pro, Instant, and Live! webcams.

The Genius 315FS, which is shaped like a football, was released to celebrate the football World Cup, which was held earlier this year. The other Genius 312P is designed to resemble a soft-toy dog with the camera embedded in the dog's nose-this will surely be a hit with the kids (and some voyeurs who might hide it among other toys!). The Notebook webcams from Genius also look good.

Performance

Of the PC webcams we tested, none could come close to the Microsoft LifeCam VX-6000's visual quality. This cam not only reproduced colours more faithfully than the others, the image also had better brightness and a well-balanced contrast making it very pleasant to view in any lighting condition. The sharpness of the images, too, was unmatched. Close on its heels was the Creative WebCam Live! with very good visual quality.

The younger sibling of the VX-6000, the Microsoft LifeCam VX-3000, was also good, but the image quality dropped when we tested it in daylight. Still, the quality was much better than most of the others.

A special mention here to the Tech-Com SSD-641-MP-an entrylevel webcam. This one has a visual quality that gave some of its more expensive competitors a run for their money.

Scoreboard			PC Webca	ms		
BRAND	Creative	Creative	Creative	Genius	Genius	Logitech
MODEL	WebCam Instant	WebCam Live!	WebCam Vista Pro	Look 312P	Look 315FS	QuickCam Chat
Features (Out Of 55)	34.60	41.86	37.92	35.20	39.27	39.71
Electronic Specifications						
Sensor Type	CMOS	CMOS	CMOS	CMOS	CMOS	CMOS
Maximum Video Resolution	352 x 288	640 x 480	640 x 480	640 x 480	640 x 480	640 x 480
Maximum Still Resolution	640 x 480	1024 x 768	640 x 480	1280 x 960	1280 x 960	640 x 480
Rated Frames Per Second	30	15	15	30	30	30
n-built Microphone (Y/N)	✓	✓	✓	V	V	X
Headset With Microphone (Y/N)	X	✓	X	X	X	✓
Optical Features						
Fixed / Manual / Automatic Focus	Manual	Manual	Manual	Manual	Manual	Manual
Zoom	X	X	X	Digital	Digital	X
Physical Features						
Snapshot Button (Y/N)	V	V	V	X	V	V
Horizontal Swivel (Y/N)	V	✓	V	X	✓	✓
Vertical Swivel (Y/N)	V	✓	V	V	V	✓
Clamp For LCD/Laptop Mounting (Y/N)	V	✓	V	X	X	✓
Cable Length (Feet)	4	4	4	4	4	6
JSB Extension Cable (Y/N)	X	X	X	V	X	X
Software And Documentation						
OS Supported By Drivers	Windows	Windows	Windows	Windows	Windows/Linux	Windows
Bundled Software	Creative WebCam	Creative WebCam	Creative WebCam	DDPlayCam	DDPlayCam	Logitech QuickCam,
	Center,	Center, Advanced	Center, Ulead	·		HP Photosmart
	PhotoImpression	VideoFX,	PhotoExpress			Essential, Arcsoft
	· ·	PhotoManager				Collage Creator
Jsefulness Of Software (So5)	3.25	3.75	3.25	3.25	3.25	4
Documentation Provided	✓	✓	V	V	V	✓
Ease Of Installation Of Webcam (So5)	4	4	4	3.5	3.5	4
Other						
Build Quality (So5)	2.75	3.5	3.5	3.5	3.5	3
Stability Of Webcam (So5)	2.5	3.5	3.25	3.5	3.5	3
Aesthetics (So5)	3	3.75	3.5	4.25	3.75	3.5
Performance (Out Of 25)	12.00	19.00	12.31	14.06	14.06	14.31
mage Quality (So5)						
Under Fluorescent Lighting						
Colour Reproduction	2.5	4	2.75	3	3	3
mage Brightness	2.25	3.75	2.5	2.75	2.75	2.75
mage Contrast	2.25	3.75	2.25	2.75	2.75	3
mage Sharpness	2.5	4	2.5	3	3	3
Inder Daylight Lighting			_,_			
Colour Reproduction	2.5	3.75	2.75	3	3	3
mage Brightness	2.25	3.75	2.25	2.5	2.5	2.75
mage Contrast	2.25	3.5	2.25	2.5	2.5	2.5
mage Sharpness	2.5	3.75	2.25	2.75	2.75	2.75
Price Index (Out Of 20)	7.69	2.50	10.01	4.17	4.17	5.57
Price (Rs)	1,300	4,000	999	2,400	2,400	1,795
Fotal (Out Of 100)	54.29	63.36	60.25	53.43	57.50	59.59
otal (out of 100)	34.27	03.30	00.23	55.45	37.30	37.37



- + Inexpensive
- Low video resolution



- + Good image quality, bundled software
- Expensive



- + Ready for Windows Vista; inexpensive
- Average image quality



- + Good looks and software
- Expensive



- + Good looks and software performance
- Expensive



- + Good bundled software
- No microphone





Logitech QuickCam Go	Logitech	Logitech QuickCam Messenger	Microsoft	Microsoft LifeCam VX-6000	Tech-Com	Tech-Com SSD-641-MP
31.54	QuickCam IM 45.95	40.78	43.75	45.71	SSD-640K	37.54
31.34	45.95	40./8	43.73	45./1	35.23	37.34
CMOS	CMOS	CMOS	CMOS	CMOS	CMOS	CMOS
640 x 480	640 x 480	640 x 480	640 x 480	1280 x 960	640 x 480	640 x 480
640 x 480	1280 x 960	640 x 480	1280 x 960	2560 x 2048	640 x 480	640 x 480
30	30	30	30	30	30	30
X	V	V	✓	V	X	✓
X	V	x	X	x	X	X
Manual	Manual	Manual	Manual	Manual	Manual	Manual
X	X	X	Digital	Digital	X	X
X	✓	X	✓	✓	✓	✓
✓	✓	✓	✓	✓	✓	✓
✓	✓	✓	✓	✓	✓	✓
X	✓	✓	X	X	X	X
6	6	6	4	4	4	4
X	X	X	X	X	X	X
 Windows	Windows	Windows	Windows	Windows	Windows	Windows
Logitech QuickCam,	Logitech QuickCam,	Logitech QuickCam, HP	Microsoft LifeCam	Microsoft LifeCam	SmartCam, Ulead 3	Webcam software
VideoCall	HP Photosmart	Photosmart Essential,			Software Suite	
	Essential, Arcsoft	Arcsoft Collage Creator				
_	Collage Creator		2.25			_
3	4	4	3.25	3.25	3.5	2
<i>V</i>	·	•	✓	•	<u>/</u>	·
4	4	4	4	4	3	3
3	2.5	2.5	4.25	4.25	2	2.75
3.25	3.5	3.5 3.25	4.25	4.25	3	2.75 2.75
3.25	3.25 3.5	3.5	4.25	4.25	3.25 2.25	2.75
11.94	17.75	14.19	17.13	22.13	11.44	14.50
11.74	17.75	14.19	17.13	22.13	11.44	14.50
2.5	3.75	3	3.5	4.5	2.5	3.25
2.5	3.5	3	3.5	4.5	2	3
2.25	3.5	2.75	3.5	4.5	2.25	2.75
2.5	3.75	3	3.75	4.25	2.5	2.75
2.5	3.5	2.75	3.5	4.5	2.5	3.25
2.25	3.5	2.5	3.25	4.5	2	2.75
2.25	3.25	2.5	3	4.5	2	2.5
2.25	3.5	3	3.25	4.25	2.25	2.75
7.17	4.56	5.28	3.62	1.78	18.21	18.21
1,395	2,195	1,895	2,764	5,631	549	549
50.65	68.26	60.25	64.50	69.61	64.88	70.25



- + Relatively inexpensive
- No mic or headset



- + Good image quality and software
- Expensive



- + Good bundled software
- No microphone



- + Good image quality and features
- Expensive



- + Excellent image quality and features
- Very expensive



- + Good software bundle
- Below-average image quality



- + Good image quality, inexpensive
- No software bundle, poor build quality





Scoreboard	Notebook Webcams						
BRAND	Creative	Genius	Genius	Logitech QuickCam for	Logitech		
MODEL	WebCam Notebook	VideoCAM Eye	VideoCAM Messenger	Notebooks Deluxe	QuickCam Image		
Features (Out Of 55)	44.44	46.61	50.93	43.31	46.70		
Electronic Specifications		10.01	30.73	43.31	10.70		
Sensor Type	CMOS	CMOS	CMOS	CMOS	CMOS		
Maximum Video Resolution	640 x 480	352 x 288	640 x 480	640 x 480	640 x 480		
Maximum Still Resolution	640 x 480	640 x 480	1280 x 960	1280 x 960	1280 x 960		
Rated Frames Per Second	30	30	30	15	30		
In-built Microphone (Y/N)	V	<u>✓</u>	✓	✓	<i>V</i>		
Headset With Microphone (Y/N)	X	X	Microphone	X	X		
Optical Features	^	A .	microphone	^	^		
Fixed/Manual/Automatic Focus	Manual	Manual	Manual	Manual	Manual		
Zoom	X	Digital	Digital	X	X		
Physical Features	^	Digital	Dibital	^	^		
Snapshot Button (Y/N)	V	V	V	V	V		
Horizontal Swivel (Y/N)	<i>V</i>	<u> </u>	<i>V</i>	X	<i>V</i>		
Vertical Swivel (Y/N)	<i>V</i>	<u> </u>	<i>V</i>	^ 	<i>V</i>		
Clamp For LCD/Laptop Mounting (Y/N)	<i>V</i>	<i>V</i>	<i>V</i>	<i>V</i>	· ·		
Cable Length (Feet)	4	4	4	6	4		
USB Extension Cable (Y/N)	X	X	X	X	X		
Software And Documentation	^	~	^	^	^		
OS Supported By Drivers	Windows	Windows And Mac	Windows And Mac	Windows	Windows		
Bundled Software	Creative WebCam Center,	VideoCAM Eye	VideoCAM Messenger	Logitech QuickCam	Logitech QuickCam		
	PhotoImpression, Multimedia E-mail			zogreen quantum			
Usefulness Of Software (So5)	3.75	3	3	3.25	2.75		
Documentation Provided	✓	✓	✓	✓	✓		
Ease Of Installation Of Webcam (So5)	4	3.5	3.5	4	4		
Other							
Build Quality (So5)	3.5	3.5	3.5	3.25	3.5		
Stability Of Webcam (So5)	3	3.25	3.5	3.25	3		
Aesthetics (So5)	3	3.75	3.75	3.25	3.25		
Performance (Out Of 30)	11.55	7.5	17.18	15.45	16.43		
Image Quality (So5)							
Under Fluorescent Lighting							
Colour Reproduction	2	1.75	3.25	2.75	2.75		
Image Brightness	2	1.75	2.75	2.5	2.75		
Image Contrast	1.75	1.75	2.5	2.5	2.75		
Image Sharpness	2	1.5	3	2.75	3		
Under Daylight Lighting							
Colour Reproduction	2	1.75	3	2.5	2.5		
Image Brightness	1.75	1.75	2.75	2.5	2.5		
Image Contrast	1.75	1.75	2.25	2.5	2.5		
Image Sharpness	2	1.5	3	2.5	3		
Price Index (Out Of 15)	4.07	12.95	9.50	3.48	4.08		
Price (Rs)	3,500	1,100	1,500	4,095	3,495		
Total (Out Of 100)	60.06	67.07	77.61	62.24	67.20		



- + Good software bundle
- Poor image quality



- + Good looks, zoom
- Low video resolution, hard to focus



- + Good image quality and looks; zoom
- None in particular



- + Face tracking
- No horizontal swivel



- + Good image quality; pedestal for PC webcam usage
- Expensive

The Logitech QuickCam Orbit MP

s this Robert the Robot from Steve Zodiac's Fireball XL5? The Logitech QuickCam Orbit MP is a high-end webcam featuring motorised pan and tilt for face tracking, and looks just like a robot when its motorised drive is in action and the red LED near its lens is on.

The camera sports a pan of 189 degrees and a tilt of 102 degrees. So, unless you are trying your best to hide from it, it will keep you in focus. It also has multiple-face tracking, which means that if there are two subjects in the frame, it will try to keep both subjects in the frame! Needless to say, we had a good time foiling this feature-it does a commendable job though. The 9-inch stand that comes with the webcam lets vou elevate it easily. The 1.3 MP sensor captures videos with very good image quality, and you can click still images at a quality as high as 4 MP.

This camera has RightLight and RightSound technologies built into it: these technologies need to be supported by your hardware and software drivers. RightLight enables you to view images in optimal

image colour, brightness, and contrast under a variety of different light conditions. Thus, the image always appears natural, as we noticed in our tests with this webcam.

RightSound technology enables you to voice-chat without the need for headphones. You can use your PC speakers to hear the other person, and the microphone is built into the Orbit MP. This is possible because the acoustic echo cancellation (AEC) featured in this technology identifies the sound waves produced by the speakers (sent by the other person), which the software then filters, preventing it from being sent back through the microphone. So you can preventing the disturbing feedback of sound-that loud, high-pitched squeal that usually occurs.

This camera features Logitech Video Effects, which enable you to personalise your on-screen appearance using Avatars and Face Accessories. Avatars are threedimensionally rendered animated characters that mimic your facial movements and expressions, while Face Accessories are 2D images such as a

moustache, hats or sunglasses that are superimposed on your image. Before you start calibrate the Orbit MP using the software so that it recognises your face better. Avatar will smile, and when are many 3D Avatars to choose from, such as the Dinosaur, Alien, and Shark. The software comes with the all these Avatars, and more can be downloaded for free after you register your

The QuickCam Orbit MP comes with a quality stereo headset and a 6-foot USB cable. It's expensive-Rs 10,200-but with the sheer abundance of features, this cam still doesn't seem overpriced.

using this feature, you have to Thus, when you smile, your 3D you frown, it will frown! There purchase of the cam.

A bird's eye view

On to the Notebook webcams: the Genius VideoCAM Messenger was found to capture the best visual details with better colour reproduction, brightness and contrast than the rest. The Logitech QuickCam for Notebooks Deluxe and QuickCam Image were also quite good.

Unlike the VideoCAM Messenger, the Genius VideoCAM Eye had the lowest video quality. We tried everything we could, but could not get it to focus on the subject, and the resulting image appeared blurred.

In Conclusion

At the end of the day, we took into account the Price, Features and Performance ratings to arrive at the winners.

We initally expected the big brands to leave with the accolades, but were in for a surprise. In the PC category, we had been a little apprehensive about the Tech-Com SSD-641-MP, because it was from a much smaller brand than giants like Microsoft, Logitech, and Creative. The image quality of the Tech-Com SSD-641-MP wasn't the BEST BII best, but it wasn't far from the leaders. However, at a rock-bottom price of just



Logitech QuickCam Image For Notebooks or for the PC?

Contact Sheet Webcams Company E-mail 022-23842200 Creative Compuage Infocom irfan@ctl.creative.com www.creative.com Genius Kve Systems Corp 011-41580611 sales india@geniusnet.com.tw www.geniusnet.com.tw Logitech Electronics India Pvt Ltd 022-26571160 response@logitech.com www.logitech.com Logitech Microsoft Microsoft Entertainment and Devices 1600-111100 i-ruchga@microsoft.com www.microsoft.com www.techcomindia.com Tech-Com Shree Sagarmatha Dist India Pvt Ltd 011-26428541 contact@techcomindia.com


out doubts, this webcam is the Digit Best Buy Gold-thanks to an amazing value for money score.

The other winner in the PC category was no surprise, however. With crystal clear image quality, digital zoom and panning, a high video resolution of 1.3 MP and a very high still photo resolution of 5 MP, the Microsoft LifeCam VX-6000 was adjudged the winner of the Digit Best Buy Silver, despite its high price of Rs 5,631.

Coming to the Notebook webcam category, the Genuis VideoCAM Messenger was the best performer. It came with Mac support, digital zoom, and software that lets you add visual effect to live webcam video stream from the camera. Combine this with its ornamental good looks and a reasonably low price of Rs 1,500, and the Genius VideoCAM Messenger had to be the Digit Best Buy Gold winner.

The Logitech QuickCam Image was the only camera that came with a pedestal to turn it into a PC webcam. It was quite sleek and it had the second-best image quality in this category. Hence, though it was expensive at Rs 3,495, it still managed to bag the Digit Best Buy Silver award.

jayesh_limaye@thinkdigit.com



A sound multiplayer experience... but that's about it

ark Crusade is the third instalment in the Dawn Of War 40000 series, following Winter Assault, which was released a year ago. The DOW 40000 series is loved for its fast-paced, violent action, somewhat of a rarity in RTS games. Unlike the original game and its sequelwhich had a definite single-player storyline-Dark Crusade doesn't have much of one. It's best described as a "conquer all maps, conquer world" RTS, with the introduction of turnbased elements.

You start out choosing one of seven factions, and will play one round at a time, defeating neighbours as you aim to conquer the planet of Kronus, which is somehow of great import to all the galaxy. Dark Crusade introduces the Necrons and the Tau as playable races, the other five having been brought in from earlier versions of the game. Also, each civilisation gets a unique unit, adding more depth to the gameplay. Each civilisation starts with a home base, and you can choose to attack adjacent territories per turn. Certain territories contain relics, which endow your forces with special abilities when you control them. Eliminating races from the running to control Kronus is what you need to do, albeit a step at a time.


The graphics remain unchanged from the earlier games, and are still pretty good for the genre. So, you might ask, what's different? Well, nothing much, to be honest-besides what we've already mentioned, and making all higher research tree advancement ridiculously cheaper.

You'll find teching up a snap, so you can concentrate on the one thing DOW achieves flawlessly-combat. The number of civilisations available also adds much-needed depth and variety to the game. Thankfully, THQ has added a lot of multiplayer maps to *Dark Crusade*, something that was sorely missed in *Winter Assault*.

Multiplayer aficionados will croon at the sheer number of options Dark Crusade offers. The lack of an involving single player campaign complete with twists and plots prevents us from rating this game higher.

michael_browne@thinkdigit.com

Rating: **6/10** Developer: Relic Publisher: THQ **Minimum System Requirements:** Pentium 4 1.6 GHz, 256 MB RAM, 64 MB DirectX 9 compliant card, **DirectX ready Sound Card**



BATTLEFIELD Frosty Wargrounds



Rating: 8/10
Developer: DICE
Publisher: EA Games
Minimum System Requirements:
Pentium 4 1.7 GHz, 512 MB RAM,
128 MB DirectX 9.0b compatible
graphics card, DirectX 9
compatible sound

The hailed multiplayer experience that is the *Battlefield* franchise returns for a fourth burst in *Battlefield 2142*. No rewards for guessing that *2142* is based in its namesake year. The world has been plunged into an ice age, and wars take place for habitable land, just as in the earlier Battlefield games. There are two teams—a European coalition and the Russians—and they'll fight it out from Europe to Africa; understandable, since Africa's climes will be warmer...

Players of *Battlefield 2* will feel at home with *2142*. The player classes are down though from seven to just four, but the developers have made these more

flexible. Gameplay is very similar, with the vehicles and weaponry functioning similarly—why change a winning formula? It's only the futuristic look that distinguishes 2142 from Battlefield 2.

Speaking of vehicles, you have a few options depending on which side you play, but the differences between the Euro and Russian versions of the same vehicles and weapons (looks aside) is subtle. You can unlock special upgrades like grenades, advanced armour, and weaponry.

Great multiplayers need great maps, and 2142 excels. The maps are sprawling and well-laid-out. Tactics are important while covering, moving or assaulting, and no vantage point is invincible. You'll need to keep moving around, intelligently using cover, and co-ordinating strikes.

The Conquest and Co-op Conquest gameplay modes are still there, accompanied by an all-new Titan mode. The object here is to destroy the enemy Titan (a behemoth flying ship). Instead of capturing and holding control points, you must now capture and hold missile silos.

The missile silos under your control will periodically fire missiles on the enemy Titan, which is protected by an energy shield that slowly whittles away, exposing the ship itself to damage. You must now board the crippled Titan and blow up the four security terminals exposing the core to damage.

Titan battles are typically intense: you may be flying around capturing silos one second, and the next you're boarding the enemy Titan for an all-out close combat experience aboard its narrow corridors!

2142 uses a slightly tweaked Battlefield 2 engine, which is starting to show its age with all the great-looking shooters popping up everywhere.

shooters popping up everywhere.

Aurally, the game is the same as its predecessor. If it works...don't fix it! Pity the start-game-take-coffee-break-like load times also remain unchanged. Running the game for the first time is one of the best ways to waste time! Thankfully, consecutive loads are much faster.

2142 is quite simply a great experience for you and your friends, but playing against bots isn't much fun. You'll need at least eight friends to get the fun started—the more the merrier!

michael_browne@thinkdigit.com

One Small Step For Games...

he Factory, previously known to the world as Electronic Arts, has struck again. The Need for Speed franchise never seems to get tired, setting a benchmark so high that few arcade racers come close, much less threaten the games' obvious superiority. With Need for Speed: Carbon (NFSC), EA brings to us a stew of the best of its predecessors, and then some

The Story

The game starts off where NFS: Most Wanted ended-your unceremonious return to your old city of Palmont. A flashback also ensues, informing you that you high-tailed it to Rockport in the first place because you ticked a bunch of people off plenty. You must now redeem yourself in the eyes of your former peers, not to mention one highly cheesed-off ex-girlfriend (played by the hot-but-not-Josie-Maran Emanuelle Vaugier). You need to take over the territories of the other gangs in the city, bringing back the old sense of order (?) that you left behind. If you can't figure out how, perhaps you should read a different review.

The story (and I use the term very loosely) progresses in the mixture of fullmotion video and CG that Most Wanted brought to us. Unfortunately, while the acting in Most Wanted was hilariously tacky, the acting in this one rivals the movie industry's prize turkeys.



Which Door?

When you start off, you get to choose from three car classes-the Muscles, Exotics, and Tuners-each with its own advantages and quirks. The Muscles are insanely powerful and slide like oil on a banana skin, the Exotics are natural supercars, and the Tuners offer an embarrassing number of customisations. The Muscles are undoubtedly the most entertaining-and if you can handle a Muscle car, you can handle anything. Overall, though, the cars handle pretty much the same way as in Most Wanted-rock solid, but with sufficient variations to keep you entertained.

Mi Amigo!

The first addition to NFSC is the crewyour wingmen, who will help you out in your races. You can choose only one per race-either a blocker, drafter, or scout. Blockers will (duh) block your opponents from threatening you, drafters will let you ride in their slipstream for a boost in speed and scouts ride in front of you, marking off the fastest way through the track. The addition is neat, but your wingman's constant chatter can get on your nerves, and strangely, he always manages to come ride next to you the second you take the lead.

Pretty Pretty?

NFSC's Palmont is a grey city, whose well-lit night-time environments really









show off the lighting effects the game is capable of. For the looks, NFSC is unnecessarily resource-hungry. Cars look slightly better than those in Most Wanted, the road looks far worse; there was no justification for the fact that the only card that can run it at 1600 x 1200 and everything turned on, without framing, is the 8800GTX. Criminal. Another new feature is the overhyped Autosculpt, which takes the number of ways you can customise your car to obscene highs. Quite nice if you're into that sort of thing, but ultimately, it's just eyewash.

Brass Tacks

To win territories in the game, you have to race against the bosses in a three-tiered event. The first is a basic Most Wanted-style race on a city track followed by the Canyon Duel-the most refreshing part of the game. This is a two-stage affair where you first fol-

low your opponent along a winding canyon track, gaining points as you inch ever closer. In the next round, the positions are reversed and you lose more points if your opponent comes close. If your points come down to zero, you lose. And yes, this is the first NFS since NFS 2 where vou can fall off a cliff (or canyon track in this case) and lose the game.

Drift races make a comeback again-another lemon of a decision. While handling does change dramatically, these cars are not built for drifting well-realistic games like Project Gotham Racing or the insanely arcade-ish Ridge Racer are much better suited for such activities.

The rest of the game is pretty straightforward, and if you've played Most Wanted recently, irritatingly repetitive-including the cop chases. There are some little things that are quite neat-traffic now responds to oncoming racers with nervousness, and it may even be possible that cabbies are the worst of the lot. Even in the Canyon Duels, your opponent starts making mistakes if you stick to his/her bumper for too long.

Bottom Line

If you're just off the Most Wanted high, wait a few months before you go near this one-*Most Wanted* is a far superior game, and won't tax your graphics card as much. If you've never played an NFS title, Carbon is going to prove quite enjoyable.

nimish_chandiramani@thinkdigit.com





Unnecessarily Sleazy Marketing...

To limit fraudulent listings, eBay is requiring sellers of PS3s and Wiis to put up photos of receipts and the consoles. Some have seen an opportunity here—those who swear by "Sex Sells." They're putting up photos showing cleavage and such in their console listings!



Web Is Almost Porn-Free!

A study commissioned by the US Justice Department is reporting that *only 1 per cent* of Web pages contain explicit material. It was once reported that 83.5 per cent of images on Usenet groups were pornographic. Just goes to show that statistics can prove anything.

1%!

Escape

TRASH THE CHICKEN

Novel Idea To Save Wikipedia

e've heard quite enough about Wikipedia vandalism, so we won't make you hear more about it. Instead, we'll focus on what can be done about it.

A bloke called Ryan something has come up with www.everytopicintheu niverseexceptchickens.com. The site is a delightful read—it's in the typical semi-educated (read college dropout) 20-something American style. Hilarious, therefore, from both the syntactic and semantic points of view.



Ryan's idea? People vandalise Wikipedia. The world has a collective anger directed against The True. So, direct all that anger to Wikipedia's page on chickens. In other words, just vent and deface that page, leaving the rest of the controversial encyclopaedia intact. After all, who doesn't know about Nature's Tastiest Birds, as Ryan puts it? (Sorry for the gross-out, vegetarians.)

So here's Ryan's spacedout sense of humour for you:

"How does it work? Dudes already know about chickens. Ladies also already know about chickens. Does an encyclopaedia really need an article about nature's tastiest birds? You know the answer is 'no it most certainly does not'.

"Instead of an encyclopaedia with vandalism and falsehoods peppered throughout... Wikipedia becomes a consistently RELIABLE encyclopaedia that covers every topic in the universe, except chickens."

And if the idea were to be implemented, won't Wikipedia get mad? "No, Wikipedia cannot get mad because despite what some Wikipedia editors claim, Wikipedia is not actually alive. No nation on Earth recognises Wikipedia as life."

Wikipedia even shut down the page for a while because of "controversy"! It's up again, though—go forth and defame the bird!

CONFUSION

Vista Ultra-Secure?

im Allchin, outgoing Windows development head, recently apologised

Whatever Happened To...

OLED

he OLED-Organic Light Emitting Diode-is, predictably, a light-emitting diode cooked up using organic materials. Its organic composition made it environment-friendly, and when built into a display, it shows off crisp picture quality. Moreover, unlike regular LCD displays, an OLED display doesn't require backlighting, making it extremely energy efficient. OLED displays are also easier to manufacture than LCD or plasma screens.

Unfortunately, the OLED suffers due to its short lifespan. The blue OLED that's usually used in these displays lasts only about 5.000 hourstoo little to compete with its alternatives. Moreover, any contact with water destroys these babies, making practical use a matter of extreme paranoia. Worst of all, deploying an OLED display in your product means that you have to pay Eastman Kodak for a licence to the technology-a completely distasteful proposition for manufacturers.

So is there no hope of OLED? It's been found out that by using phosphorescent materials, the lifetime of an OLED can be kicked up to 20,000 hours, making it a good bit more viable. But ultimately, if Eastman Kodak decides to keep its death-grip on the technology good and strong, manufacturers would rather stick to the tried-and-tested LCD and plasma displays.

Win! My Desktop

Last month's winner is Tushar Noida(UP)

14-year old Tushar proves that fancy themes aren't really necessary, and chooses instead to work with the wallpaper to get this very eyecatching desktop. What he used: WindowBlinds5 -Vista Ice skin, IconPackager3 - Skin Made by himself. We're very impressed

Participate in this contest and win next month

OCA Study Guide by Bob Bryls & April Wells

Published by

WILEY-INDIA





Send your Desktop with a description of how you made it to mydesktop@thinkdigit.com with the subject "My Desktop", and tell us your postal address, too.



WIN!

Send in your entry and you could win an exciting gift just by sharing an amusing picture with a tech angle to it. The picture should have been shot by you, and should not have been published anywhere earlier. E-mail your picture with the subject 'DigiPick' and your postal address on or before the 20th of this month to digipick@thinkdigit.com. One prize-winning picture will be published each month.

for no little confusion he created: his comments were taken to mean that Vista is so secure, it's possible to run it without an antivirus. He was responding to questions about whether Vista will be more secure than XP, and Allchin, very irresponsibly, pronounced that his seven-year-old son runs a Vista PC without anti-virus protection. Bad boy, Allchin Jr.

Allchin said that his comments, if true, would decimate the software security market—that they had been taken out of context and misinterpreted.

Now what misguided moron misinterpreted them? Vista's anti-piracy measures have already been cracked. In August, a security researcher demonstrated live several ways to circumvent security features built into Vista. God knows, Vista isn't cracker-safe.

No, Mr Allchin, we don't need an apology—we love

our anti-viruses, thank you. Just tell junior to stop getting on the Net without a good firewall and anti-virus in place. And we'll tell you this: we'll probably upgrade anyway. Build an anti-virus into Vista for God's sake, if you can.

THE JOY OF GIVING

Passing The Parcel

Innovation on the Web is not dead by any measure. Christmas is approaching, and apart from being the season to Give, it can also be the season to Re-Give. At least that's what www.regiftable. com, a new Web site, thinks.

The general idea is that if you're 50 and you've received your 403rd tie as a gift (or even if its your 491st, for that matter), you could gift it to someone else, making for that man's 254th tie. This saves time, money, and the

need to come up with gift ideas. You know what a pain that can be.

A non-profit called Money Management International (MMI), which does consumer education and financial counselling, came up with the site. Quoting a spokeswoman, "Whether or not you're a fan or a foe, re-gifting has become a phenomenon." A survey MMC did last year found that 40 per cent of the gifting population had saved money using this tacky approach to penny-pinching.

Some people at the Web site think it's a good idea, but not everyone does—imagine being re-gifted what you gifted! One woman at the site said her sister "thinks by putting a big bow on her re-gifts, no-one will know they have been regifted." Turns out she'd received the gift she had given her sister a year earlier.

We think it's one of those Web ideas that was just waiting for prime-time—one of those ideas that either fizzle out in a couple of weeks or catch on big-time.

TIME-PASS FOR THE RICH

Internet Addiction? We Don't Think So

People in super-rich countries seem hypochondriacs to us—all of them. Every now and then, you'll see something in the press about Internet Addiction, as though it were as serious as a brain

People Who Changed Computing

He Foresaw Y2K

The man behind the [Esc] key—which allowed one to terminate the current process—was



Bob Bemer

Bob Bemer. Of course, we use the key in different contexts now, and it might seem

insignificant: a key!
However, it has been contemplated that without the functionality of "escape", it could have been impossible to agree on and accept ASCII as a standard! Yes, Bemer is often referred to as the father of the ASCII code, without which there would have been no e-mail, no WWW, no video games.

Bemer made several contributions to the field of computer science in general, many of them unrelated. With his own COMTRAN language, and Grace Hopper's (the creator of COBOL) FLOW-MATIC, he helped create the COBOL programming language-and it was Bemer who coined the name. Bemer was the first (in 1971) to identify and warn of the problem associated with using two digits instead of four to represent years, which was later termed, of course, the Y2K or millennium bug.

Other noted contributions include the first publication of the time-sharing concept. In 2003, Bemer received the IEEE Computer Pioneer Award. He died in 2004 of cancer.



The Programmer Interview

The country's software industry is ever-growing, and no doubt most of you out there are preparing yourselves for the numerous opportunities out there—you don't even have to know how to code (you'll be trained eventually, of course)! It's a competitive world, so here we are to provide you with that extra edge to ensure that you shine with topnotch code monkey potential on your big day.

OOP: Object Oriented Programming is a programming model that relies on representing real world *objects* in your code. Using analogies with reality then makes it easier for you to design your program. There's obviously a lot more to this, so make sure you read up before wantonly dropping it into an interview. In general, praise it, for it is good.

SDLC: The Software (or System) Development Life Cycle is a bunch of procedures and documents that take a software project from a neat idea to a saleable product. There's the analysis, planning, design, coding, testing and finally the maintenance of the product. A sufficiently vague statement would be, "I think current SDLC models are long overdue for a revamp."

Garbage Collector: A feature of Java and the .net frameworks, the garbage collector is a process that cleans the system's memory of objects and variables that programs aren't using. So if you're asked how you're going to go about cleaning the memory in, say, C#, it's a trick question—you don't really need to—the garbage collector does it.

Classifieds: A novel concept, and what you'll need if you really try to bluff your way through a technical interview.

Wild Wild Web

Overflowing Buers**

Here's an instance where we just can't continue to use the stars to block objectionable letters. A reader directed a popular portal to www.mcafee.com/uk, which talks blithely about "common vulnerabilities such as SQL injection and bugger overflows."

What's cool is that McAfee sat up and took notice, and actually changed it to "buffer"—which, of course, is what they meant. The line's loss is mourned.

However, we Googled. "Bugger overflow" produces mostly news of this latest finding on buggers—that they can overflow—but there are some innocent sites out there that haven't sat up and taken notice.

For instance, http://snipurl.com/wwwdec1 states that Adobe had sometime issued an alert stating that a bug in Acrobat has a serious flaw, "and opening a malicious PDF could trigger a bugger overflow."

Even the buggers of the world are probably wonder-

ing why, how and when they "overflow."

Keeping It Simple

You know about those
Nigerian scam e-mails: "I
have a gazillion bajillion dollars and would like to
deposit it someplace... I am a
king/prince... co-operate...
send me your bank details..."
You probably also know that
hundreds of people have actually fallen prey to these poor
excuses for phishing scams.
So they're now cutting to the
chase. Here's the latest 419er
doing the rounds:

"Dear Sir/Madam, I am Mrs Minrada Subaja Rahul. I have a project I'd like to execute with you. Kindly get back to me with your full details. Remain Blessed." Period.

A Doomed Sense Of Humour?

t's Official: Microsoft has developed a sense of humour! We won't reveal all here: head to www.microsoft.com/technet/sysinternals/Miscellaneous/BlueScreen.mspx where you can download the Bluescreen BSOD screensaver.

We'll leave most of the rest to you—it's worth a visit!—but here's an actual snippet: "Use Bluescreen to amaze your friends and scare your enemies!" Now that *is* sporty!

But there's (possibly) a tragic twist to it. We also found that *Bluescreen* had crashed, as in the screenshot below... a tragic ending to a sweet development if ever there was one.



But perhaps not. The site we got this screenshot from is in a ridiculously non-English language, spouting such obscene sentences as "Brata-blizniaka, albo bardzo nieladnie zdublowal sobie." So we didn't understand what was actually happening, and the screenshot could have been fabricated.

tumour. At Google, when you do "internet addiction," you'll get the Refine option which lists out the following: Treatment, Tests/Diagnosis, From Medical Authorities, Symptoms, Causes/Risk factors, Alternative medicine, and more!

Currently in such news is Nichola Webb, a clinical psychologist in Australia. Here's her bleat: "Many are not aware they are suffering an Internet addiction, given society's encouragement of Internet use.

"I've found their Internet usage, in whatever excessive form, often provides a means of escape from their personal problems..."

Studies in the US and South-East Asia are "clearly establishing that Internet addiction is a reality," says Dr Mubarak Rahamathulla of Flinders University, Australia.

We don't like these words—"expert," "clinical psychologist," and so on. Experts say this, experts say that. Why is a lot of Internet use called an "addiction," we ask. We also ask, why spend money and resources on what is patently a pseudo-problem?

Let's compare "Internet Addiction" with smoking. Smoking kills, gaming heals. Smoking causes withdrawal symptoms, surfing doesn't. Smoking is no use, browsing increases awareness. Smoking is for when you're bored, getting online is for when you're in touch with life, the universe and everything. Anyway, that's not the point.

Experts say (here we go again) we're very soon

going to reach the next level of evolution. They say we'll be alien-like, with large heads and eyes and small bodies. Experts also say we'll be living in the virtual world all the time, and have little use for our bodies. (We're making all this up as we go along.) In fact, experts say, our brains will be wired directly to the Net.

OK, if we quit the silly made-up-stuff, here's what we genuinely believe: that we are evolving—changing—to be more virtual and less real. Does any Digit reader seriously doubt that in 20 years time, we'll be on the Internet all the time? What will they say about "Internet Addiction" then?

The truth is clear: online is where it's at. Outdoor's overrated. Don't they *get* that?

BREAD, CLOTHES, AND BROADBAND

Comparable To Water

'n some state in the USwe forget which-the mayor of a city said Wi-Fi was a fundamental human right. The European Union recently said it thinks that Internet access should be made "mandatory" or something of the sort. And now this: the UN's Conference on Trade and Development (UNCTAD) has said in a report that broadband Internet access "is becoming so vital for businesses that it can be seen as a new utility comparable to water and electricity.

"It's absolutely necessary for countries because without broadband, it is difficult to have e-business," said Genevieve Feraud, one of the authors of the Information Economy Report 2006. "Broadband is so important that we call it a utility which is just as necessary as water,

Just A Bunch Of Nutters

Pressure, especially with a special issue, is nothing new to us. Hardened by years of the stuff, when Fate tells us to jump, we just ask, "How high?"

But every now and then, even our finely-tuned cranial machinery experiences the odd burnout. Take, for instance, the unfortunate condition of our layout designers—Pillaiji, Vijay and Sivalal. It all started when Vijay overdosed on the barrage of advertisements on Internet Radio—Yahoo! Launchcast, to be specific. To this day (well after the cessation of said stream), he randomly chants, "No doubt about it!". We won't give out the advertiser here—they haven't paid us.

And then there was the day Pillaiji told. And discovered that if you hit [Shift] five times, your PC makes a very silly sound and asks you whether you would like to

enable StickyKeys. Needless to say, we were subjected to no less than ten minutes a day of alternating PC sounds and giggles. And Sivalal... well, Sivalal just is.

The rest of us succumbed to our own madnesses too—Nimish, Samir and/or Prakash would often be seen sitting at their PCs into the wee hours, getting their hindquarters fragged repeatedly by the wizened Raaabo. This despite Deepak's impassioned threats of violence.

And the Browne made a boo boo again. Hot on the heels of last month's gem, and in front of the entire team. The laughing shook the windows; "Oh, you're so the subject of *Digit Diary* again", he was told. And we wanted to tell you, really,

but for the life of us, we simply can't remember.

This pressure, it gets you right in the brain, it does.

electricity," she told journalists. Ms Feraud, what about e-business before approximately the year 2000, we must ask.

UNCTAD also did warn that the growing importance of broadband access is "disturbing news for the developing world." Yes, it is disturbing us! Any technology or telecom ministers or service providers out there listening? We poor slobs labour on with our less-than-256-Kbps connections, and weep on our pillows at night while asleep, dreaming of dedicated T3 lines. We want it. We need it. We. Want. Broad. Band.

Please be listening, Mr Telecom Minister and Mr Broadband Service Provider, to honest, law-abiding, taxpaying citizens! Even 3 Mbps in every home will do. We won't complain after that, we promise... OK, how about at least 2 Mbps? ONE? Pretty please?

The eyes brim over. \blacksquare



So what are people writing about? Zune, naturally. And Vista. Web 2.0 also figures in this pick of blogs

Richard MacManus

http://snipurl.com/dec004

(www.readwriteweb.com/archives/yahoo_time_to_kill_off_web20_brands.php)

Yahoo: Time to Kill Off Flickr, del.icio.us and Other Web 2.0 Brands

...Yahoo could also try and re-brand Photos as Flickr, but that is a more risky proposition... If you look at how they've integrated RSS into their products - MyYahoo, news, mobile, email - they've done that extremely well and without scaring off non-technical users. Now, I'd love to see Yahoo integrate other 'web 2.0' technologies into their mainstream product range - Flickr into Photos. del.icio.us into myweb. etc...

Paul Roberts

http://snipurl.com/dec006

(http://weblog.infoworld.com/techwatch/archives/008 930.html)

Is Zune the Next BOB?

Is Microsoft's Zune turning into Bob? According to early press reports following the launch of the iPod Killer, it may well be. We all remember Microsoft BOB -- right? That disastrous effort to change the whole desktop GUI metaphor to something more cute and family friendly? Well, Bob didn't go over so well and the project, plus its smiley face logo have become synonymous for ambitious Redmond projects that flopped.

RJ

http://snipurl.com/11yn0

(www.dailytechnobabble.com/2006/11/09/4-reasons-why-windows-vista-is-just-not-worth-it)

4 Reasons Why Vista Is Just Not Worth It

1. No new features or speed boost - No kidding, it's true! Windows Vista won't run Microsoft Word any faster, won't make your presentations look any better, and if my own experience is any indication then Vista is not going to make managing your PC any easier either. If Microsoft sticks to their new anti-piracy plan then corporations will be having to setup whole new license management systems to deal with Vista...

David Haskin

http://snipurl.com/dec009

(www.computerworld.com/blogs/node/3964) The future of Zune and iPod

...In order to enjoy the benefits, I put up with wretched, unstable software. And sometimes, the DRM software itself is balky and frustrating to use. Apple, but contrast, has made iTunes and iPods an easy-to-use unified entity. Now, MS has done the same thing with Zune. But it's turned its back on PlaysForSure and is offering a closed ecosystem similar to Apple's—with one exception: Users can either subscribe to music or buy it outright, an advantage over Apple's buy-only approach...





November 2006

For Lots Of Dollars Less!

Team Digit: Why don't you give a few full-version software instead of many trial versions? Full-version software such as Nero, WinZip, MS Office, etc. are helpful. Trial versions are useless.

Please tell me what the code is for checking the total duration talked on a Nokia phone. I have to sell mine, and my friend is asking for the total talked hours, since battery life is dependant upon this.

When are you going to publish all the previous *Fast Track* editions on your CD? You know, they're really very helpful!

Biswadeep MishraBhubaneswar

Dear Biswadeep,

Nero 7 Premium Reloaded costs Rs 3,600. Office 2007 costs Rs 22,000. (We're mentioning the US prices.) Do you really think we can give software worth thousands upon thousands of rupees with a magazine that costs Rs 125? Secondly, trial versions are not "useless": they're there so you can try them and buy them if you like them.

Regarding a code for a Nokia phone that tells you how much you've talked, there is no such. Please tell your friend to buy your phone based on trust!

As for the Fast Track series, we've bundled them with this issue. Hope you find it useful!

— Executive Editor

Tall Claims, Short On Delivery

I am doing some research work and will be required to keep on opening various sites and their links if required. So I asked my dealer whether opening a site will be counted in downloading or not. The answer was "No, until and unless you save something to your computer, it will not be counted." So I thought this scheme very attractive. But now I have come to know that opening a site is also counted in download. This disturbed me. Tata Indicom customer care is also no use; half of them say "it will be counted as download," and half say it won't be. No-one is able to explain the exact meaning of the "Unlimited Surfing" they are offering.

S S Dadwal Jamnagar

Dear Mr Dadwal,

We know that some broadband providers in this country rip off consumers, that their customer support is not good enough, and so on. We cannot directly help you, of course, but we're just hoping that someone working with one of those companies is reading this! In fact, "broadband" in India, in its current state, is itself a rip-off!

- Executive Editor

Just Visit The Forum!

I have all the old issues of *Digit* magazine and the CDs intact. I was maintaining it as a valuable collection. Due to some personal problems, I am unable to keep it going. I want to dispose of it to anybody who will put it to good use.

I see many queries in the magazine regarding old issues. Please help me find a person who wants old issues.

Dinamanni

Dear Dinamanni,

Please post your query on our forum (www.thinkdigit.com/forum), and someone might respond. Also, once you visit our forum, you'll find that a lot of questions you might want to ask can be answered there!

Executive Editor

DOS Outdated, Sorry

I'm a frequent reader of your mag: since August, I've read all your editions, and I found your August and November editions very knowledgeable. I like the way you do all your tests on motherboards, processors, graphics card, laptops... Actually, last month I bought an ATI graphics card based on your tests and I'm quite happy with its performance.

I have always found your Fast Track editions quite knowledgeable. I want you guys to issue a Fast Track guide to DOS, and if that isn't possible, then at least include DOS in your Tips & Tricks section.

Hoping your team will reply soon... thanks, and keep up the good work!

Akbar Delhi

Dear Akbar.

Thank you for your kind words about our magazine. As for DOS, we can neither publish a Fast Track on it, nor can we do a Tips & Tricks on the topic—simply because not enough people would be interested. We do apologise, though, for not being able to comply with your request.

- Executive Editor

Is Windows All That Crappy?

I have been running a computer hardware business for the past nine years. In the last six months, I've noticed that the Linux Operating System has many invaluable features that Windows does not offer even after paying a premium for it. I would like to bring your attention towards some features of Linux that you must publish in your coming issue. These are as follows.

- 1. First, Linux is free operating system, which can be installed and copied without any fear of piracy because it is under GNU. Windows is a paid operating system, that can be installed only on single machine and it neither can be copied nor distributed.
- 2. Linux is virus-free, while Windows has every chance of virus because it's architecture is open, anyone can write a virus to destroy the operating system as well as data.
- 3. Linux can be installed on even a Pentium II, while to run Windows XP and later on Window Vista, everyone needs a hi-end computer with every new version of Windows, while better performance can be achieved by using Linux at the maximum on Pentium III based machine with minimum RAM and graphics.
- 4. Windows requires separate drivers for the motherboard, display adapter, and sound card, while Linux has everything on a single CD, and that too, it's FREE!!!
- 5. The Internet can be used safely on Linux without any fear of viruses, while Windows has Internet Explorer, which every time has bugs and vulnerability of being corrupted with or without virus.
 - 6. In Windows, there is no image

Write to the Editor

E-mail: editor@thinkdigit.com

Snail Mail: The Editor, Digit, D-222/2, Om Sagar Building, MIDC, TTC Industrial Estate, Nerul Navi Mumbai 400 706 Digit will publish the best letters on these pages. Letters may be edited for clarity. Please include your complete address in all communication.

For subscription queries, call the help desk at 022-27629191/9200, fax 022-27629224, or send an e-mail to help@jasubhai.com

Inbox

manipulation software, while Linux has many image manipulation as well as graphics software—FREE.

7. To play audio CDs or MP3s or DVDs in Windows, you need Windows Media Player, Winamp, Power DVD, or WinDVD, while Linux has already installed many software for this purpose.

8. To burn a CD / DVD in Windows, you need Nero, while Linux has three to four CD / DVD burning software already.

9. The Evolution software that Linux provides is 70 per cent superior to Outlook Express.

10. Windows need not only a highend computer for audio / video editing, but also costly software for it. Whereas, on a Pentium III using Linux, it's all possible for FREE!!!

11. To hack a password on Windows is quite easy, while data decryption and hacking passwords in Linux is almost impossible.

12. Apart from buying Windows, the user needs a useless software called MS Office, also, that is high-priced. Star Office and Open Office.org provide much more benefits to customers, under GNU!

13. For chatting, we need separate messengers for MSN or Yahoo, while Gaim in Linux gives facility to chat simultaneously in Yahoo MSN, and all other chat service providers.

I am amazed that when such features can be given under GNU, why does Microsoft charge so much money for the same features? I would like you to print this to open the eyes of customers and save them from being cheated.

Rishi Kalra

Dear Rishi,

I must tell you that most of your points are misinformed, which I shall address one by one.

- #3 is not really true: most Linux distros today need a decent setup.
- As for #4, if you have non-standard hardware, good luck finding Linux drivers for them! Driver support is one of the things that has plagued Linux for many years now.
- #6: You have MS Paint in Windows, which is useful enough for many purposes. Plus, there are open source software or freeware that you can install on Windows!
- Regarding #7, we must remind you that WMP and Winamp are also free.
- #8: You have drag-n-drop burning in Windows XP.
- In #9, you've quoted a "70 per cent" figure, which is unsubstantiated.
 - In #10, you've said that audio and video

editing using Linux is possible for free. We must ask you what software you're using. Besides, VirtualDub for Windows is free.

- We should tell you that you're completely wrong in #11 when you say that Windows passwords can easily be cracked.
- You can use Star Office and OpenOffice, which you've mentioned in #12, on Windows too.
- As for #13, just use Gaim on Windows! Finally, Windows stands out because of better support and easy usability, amongst other things. I do not deny that Linux does hold certain advantages, but you cannot rule out Windows' convenience totally—not as yet.

– Executive Editor

Thanks For Everything

Hello ji! Ji main taan Digit da deewana haan! I have been reading your magazine from my 7th class. Now I am in 2nd year of my computer engineering diploma course. Till 11th, sometimes, I borrowed issues from friends, and after 11th, my friends now borrow from me. Your magazine is kool, awesome, wonderful, great, unmatchable!

But I want to ask you to please include some full, old, less-hardware-requiring games like *Metal Gear*, James Bond's older versions, etc. Please also include some tutorials, notes, etc. on C, C++, Java, and some interesting secrets of Windows that people don't normally know about.

And finally, lots of warm wishes from me to all members of your team, especially Agent001. I like him. I think he is the wisest computer user in the world—he knows what to upgrade when, how, with what, and at what cost. So keep it up, doston!

Davinder ShardaPunjab

Dear Davinder.

Ji aapka shukriya. Thanks for your passionate mail—it's such mails that keep us on our toes, twenty-five hours a day, 32 days a month! We're really glad you've been enjoying whatever we've been publishing.

As for games that require lower hardware configurations, you can find many of them on our CD/DVD—you just haven't browsed through them carefully enough! And when it comes to programming tutorials etc., we're mulling over the idea of Fast Track editions on these.

Once again, thanks for writing in!

Executive Editor

"Customer Service"!

This is about "pirated" software: I prefer to call them non-genuine software instead of "pirated." I haven't seen any ads in *Digit* for software because they—the software sellers—know it's a waste of money: nobody purchases genuine software. Mostly, if I ask for genuine software, I have to pay more, and get the same

thing in better packing.
Shop-wallahs say they have to check whether the CD is working properly or not and to avoid complaints from customers, and that's why they open the packaging. Talk about Customer Service!

Coming to the point, will you please publish the names of a few shops in Mumbai who can be trusted and sell genuine software? I also request our dear Agent 001 to take some trouble for the sake of subscribers who want genuine software.

Another thing: I was under the impression that I had a genuine OS installed on my computer, as I had insisted on it and paid when I purchased it two years ago. However, while installing IE7, I found that it is not genuine! I could not argue with the dealer after two years—will the Digit team help me?

P V Vithlani Rajkot

Dear Mr Vithlani,

We know that piracy is rampant in India as in much of the developing world, and all we can do is hope that the situation will improve in the years to come. Who has the energy to fight all the software pirates out there?

It is up to the software companies to combat piracy. We, as a magazine, can do nothing but make our readers aware of the situation.

As for genuine software, you're sure to find some shops at Lamington Road in Mumbai if you look around—we've seen some even here in Navi Mumbai. Also, look in newspaper classifieds. In addition, there have indeed been ads in our magazine by suppliers of genuine software.

We're happy that more and more readers like you are bothered by the piracy problem, putting an end to the "chalta hai" attitude.

- Executive Editor



Mebibytes And Megabytes, Mozilla And Mice

- Which of the following is not a feature of IE 7?
- a) Tabbed browsing
- b) RSS Feeds
- c) Page Zoom
- d) Spell check



- Which of the following is not correct for "SOAP"?
- a) Satellite Orbit Analysis Program
- b Symbolic Optimal Assembly Program
- c) Simple Object Access Protocol
- d) System Output Analysis Program
- Yahoo! is the most visited site. Who displaced it for a while this year?
- a) MySpace
- b) Google
- c) MSN
- d) Orkut
- In a September poll, what percentage of the US population said they knew something about nanotechnology?

b) 8 c) 20 d) 41

- How much is a Mebibyte 5 (MiB)?
- a) 1000 x 1000 bytes b) 1024 x 1024 bytes

- c) 9999 KB
- d) We made up the term!
- Which of the following women have not contributed to computer science?
- a) Margaret Boden
- b) Grace Hopper
- c) Ada Lovelace
- d) Belinda Gates
- Which company has come up with its own version of Mozilla Firefox?
- a) Apple
- b) Red Hat
- c) Microsoft
- d) Sun
- In Spain, a judge recently acquitted a P2P-er, saying his aim was...
- a) "not to gain wealth but to obtain private copies"
- b) "not to kill but to share"
- c) "in harmony with our Constitution"
- d) "in keeping with the Spanish love
- Which of the following is not used in mice?
- a) Laser b) LED d) SCART c) RF
- SLI technology enables the simultaneous use of two...
- a) Graphics cards

- b) DVD-Writers
- c) Hard drives
- d) Processors
- The world's first TeraFLOPS Computer was decommissioned by the U.S. Government in this year. What was its name?
- (a) Blue Gene/L
- (b) MareNostrum
- (c) ASC Purple
- (d) ASCI Red
- T n 1988, Robert Morris, 🖰 nid You a 23-year-old student at Cornell University, wrote the first internet worm in 99 lines of C code. It infected more than 6,000 computers. His father, Robert Morris Sr., was a computer security expert with the National Security Agency at that time!

Answers d) Belinda Gates c) Microsoft II. d) ASCI Red pλtes 3. a) MySpace 4. c) 20 5. b) 1024 x 1024 10 a) Graphics cards 9. d) SCART obtain private copies" Analysis msrgorq 1. c) Page zoom 2. d) System Output wealth but to 8. a) "not to gain c) Page Zoom

Crossword

Got an

interesting

Send it in with

the answer to

subject area.

TQ@thinkdigit.com


Mark "TQ" in the

question?

- Line- dedicated line providing 24/7
- internet connection(6)
- 8. Short for Simulation Language(6)
- 10. Systems designed specifically for playing video
- 11. Option under 'File' menu to put text or graphics on paper (5)
- 12. Erbium-doped Fiber Amplifier(abbr) (4)
- 13. Electrical switch controlling electrical energy
- 17. Mistake(5)
- 18. Row Address Strobe(abbr)(3)
- 22. Sudden failure of a software application or operating
- 23. Ongoing project in support of an open source IDE(7)
- 24. Computer display usually referred to as the
- 27.---- oriented or adaptive programming(6)

4.'D' in LCD (7)

- 1. Pop-up ----- software tool preventing pop-up ads(7)
- 2. To 'increase in size' using Zoom tool in Corel Draw(7)
- 3. Codename of Xbox 360s processor(5)
- 5. -----IT Services- India's largest MPLS VPN network(5)
- -- refers to old computers or cell phones thrown in trash(5)
- ---- or creator or programmer(9) 9. Game -
- 14. A Gopher tool for finding files stored on anonymous FTP



- 15. Radio or photo----(7)
- 16.Same as 27 across(6)
- 19. Electronic Controlled Acoustic Shadow System(abbr) (5)
- 20. Policy Analysis of Internet Routing (abbr)(4)
- 21. Open or ---- a file(5)
- 25. Enterprise Architecture(abbr)(2)
- 26. Windows or 'New Technology' (abbr)(2)

No winner for last month, so we get to keep the prize! Send in your entries with your contact details to TQ@thinkdigit.com on or before December 20. One lucky participant will win **Programming Interviews Exposed**

PROGRAMMING

By John Mongan & Noah Suojanen

Published by WILEY-INDIA

Last Month's Solution

T T A C H 1 u R N ¹⁰B O A R D E A D G E R M A ™N Y FREENET HERTZ ^aO D B C [∞]T N T E L 0 Α V A T A R

Crossword by Nitta Jaggi

Tabloid TECH

People And Events That Grabbed Headlines-For Better Or For Worse

The Decent Old Chap

Steve Ballmer, who probably put the "\$" in M\$, was asked a simple question while he was here: "Is free software the future of India?" He resorted, as you'd expect, to circumvention, spouting stuff like "software businesses can look at a number of revenue streams such as lower cost hardware... advertising..."

Very much on the other hand, Bill Gates recently hugged a tall, live penguin.

No, we made that up. But look at how he's mellowed: in a recent, already-famous mid-November interview with talk show host Charlie Rose, Mr Gates didn't sound his former aggressive self at all - the kind of sarcastic self that once said, "there's nothing the iPod does that makes me go 'oh, wow, I don' think we can't do that'." Here's to give you a flavour of the born-again Microsoft chairman.

- About livesearch.com, he conceded it "wasn't the first time" Microsoft had been slow.
- He said Google Earth was fantastic, and "what they do is free and a huge benefit for all." He also said, "we're going to compete in search," and even continued that this competition would be good for the industry.
- About the iPod: "phenomenal, unbelievable, fantastic." Is that really Bill Gates talking? You'd better believe it! Microsoft's goal with Zune is "more modest" than

being a pod-killer, Gates said. "We can get ~some~ of the new users and ~some~ of the switchers."

Yes, Gates has come a long way as far as brain or tongue chemistry goes. He's exuding a laid-back, almost Wodehousian air now: things are moving along fine. Everything's good. The sun gently warms my back. All's right with the world.

Pamela's Poker Plug Pulled

Pamelapoker.com now redirects to doylesroom.com. It was doylesroom.com in the first place; the former Baywatch Babe says she wanted to make "a quick buck" when she took it over. She cites legal red tape and "too many rules in the USA." How sad. No busty cutie any more - a shootfest-hardened cowboy now adorns on the main page.

As a matter of fact, Ms Anderson's diary was brimming over with plans for revealing photos to be featured on the site alongside games of poker. To popularise the game as one of skill and not of chance, no doubt. But, "Too many shady areas. I really don't want to encourage people to gamble. This must be turned off. It just didn't work out. Even in my heart."

Something is amiss there. Yeah, the anti-gambling sentiment smells of saccharine.



And "my heart sounds funny: we hadn't realised this bimbo does have internal organs...

No Blocking This Ad

dblock is popular with Firefox fans, but no-one wanted to block the ad we're talking about. In fact, it's not even an ad on a page: it's a page for the ad. The ad itself is indecent enough for us clean folks not to give you the URL, but Carl's Jr., we'll tell you, is a burger chain that invited Ms Hilton of Paris fame to do an ad for them. (Tip: Google "carls jr".)

Now the news here is that with all the oodles of porn on the WWW, hormonal men ~still~ flocked to the Web site to watch Hilton do her act, promoting spicy hamburgers. (We're ~assuming~ it wasn't nonhormonal women.) The servers went down for hours as hotblooded males (who'd already



seen Hilton doing the nasty!) flocked to the site. (Even though Hilton wasn't nude; besides, she ate a hamburger, not a banana.) The site might be up by the time you read this - Google some stuff and try to get at it. We weren't able to.

Sex sells, what?

3-Easy-Steps to Freebies!

- Log on to www.thinkdigit.com/digitpatron to register.
- Enter this 16-digit code and score points (you will find your code at this place every issue)
- Your points get added every month and can be redeemed for exciting gifts'



