U.S.A. \$3.50 CANADA \$4.50

COMPUTER MATHEMATICS

The

APRIL 1986

Resource

VOLUME 4, NUMBER 12

FRACTAL IMAGES:

- Zoom-lens Atari BASIC fractals
 3-D fractal landscapes for 520ST
- ۲447
 ۲۹۲ ۵4

 ۲447
 ۲۹۲ ۵۰

 ۲447
 ۲۹۲ ۵۰

 ۲447
 ۲۹۲ ۵۰

 ۲۹۲ ۵۰
 ۲۹۲ ۵۰

 ۲۹۲ ۵۰
 ۲۹۲ ۵۰

 ۲۹۲ ۵۰
 ۲۹۲ ۵۰

 ۲۹۲ ۵۰
 ۲۹۲ ۵۰

 ۲۹۲ ۵۰
 ۲۹۲ ۵۰

 ۲۹۲ ۵۰
 ۲۹۲ ۵۰

 ۲۹۲ ۵۰
 ۲۹۲ ۵۰

 ۲۹۲ ۵۰
 ۲۹۲ ۵۰

 ۲۹۲ ۵۰
 ۲۹۲ ۵۰

 ۲۹۲ ۵۰
 ۲۹۲ ۵۰

 ۲۹۲ ۵۰
 ۲۹۲ ۵۰

 ۲۹۲ ۵۰
 ۲۹۲ ۵۰

 ۲۹۲ ۵۰
 ۲۹۲ ۵۰

 ۲۹۲ ۵۰
 ۲۹۲ ۵۰

 ۲۹۲ ۵۰
 ۲۹۲ ۵۰

 ۲۹۲ ۵۰
 ۲۹۲ ۵۰

 ۲۹۲ ۵۰
 ۲۹۲ ۵۰

 ۲۹۲ ۵۰
 ۲۹۲ ۵۰

 ۲۹۲ ۵۰
 ۲۹۲ ۵۰

 ۲۹۲ ۵۰
 ۲۹۲ ۵۰

 ۲۹۲ ۵۰
 ۲۹۲ ۵۰

 ۲۹۲ ۵۰
 ۲۹۲ ۵۰

 ۲۹۲ ۵۰
 ۲۹۲ ۵۰

 ۲۹۲ ۵۰
 ۲۹۲ ۵۰

 ۲۹۲ ۵۰
 ۲۹۲ ۵۰

 ۲۹۲ ۵۰
 ۲۹۲ ۵۰

 ۲۹۲ ۵۰

1985 Federal Income Tax Spreadsheet

ST BASIC control of GEM

INSIDE: 9 type-in programs including 2 ST programs

COMPUTERS

CONP	UTERS		
8000XL		\$ 79.95	1
130XE		139.95	
520ST (RGB)			
520ST (MONO)		CALL	1
MON	TORS		
TEKNIKA	AMDEK	-	-
MJ-10. \$178.95	300G.		
MJ-22	300A		
COMMODORE	310A		
1802 \$185.95	Color 300 Color 500		
1901 CALL	Color 600		
1902	Color 700		
ATARI	Color 710		
SM124 \$174.95	SYLVANIA		
SC1224	13" Color TV/RGB	\$325.00	
ZENITH	20" Color TV/RGB	CALL	
ZVM 122\$74.95	SAMSUNG		
ZVM 123	TTLA.	\$95.00	
NEC	TTLG		
1205\$125.00	SAKATA		1
1260	SC100	\$150.00	
		. \$139.00	/
MOL	DEMS		
MPP1000E \$ 52.95	Team Modem	. \$210.00	
MPP1200 CALL Volks 12 175.95	Micro Stuffer	95 95	
Volks 300	Compuserve	17.95	
Hayes 300	PC Intercom (520ST)		
Hayes 1200	U-Call		
PRIN	ITERS		1
	SON		7
LX90 / tractor/Atari interface		\$235.00	
LX90 / Tractor/IBM interface		235.00	
Comrex 220 Atari/Commodore			
HS80 Letterjet	DV100	319.00	
RX80\$209.00 JX80	FX100	329.00	
FX185	LX80.	211 00	
LQ1500 (PAR)	L01500 (SER).		
STAR MICRONICS	PANASONIC		
SG10 \$210.95	1091	\$228.95	
SG10C 235.00	1092		
SG15 369.00	1093	425.00	
SD10	3151		
SD15	OKIDATA		
SR10	Okimate 10	\$170.95	
Powertype	Okimate 20		
	182	219.95	
CITIZEN	192		
MSP10\$275.00	193		
MSP15	84		
MSP25	LEGEND		
	808 / NLQ		
Printer Ribbons - Dust Covers	1080 1380		
Available	1385		
	TOLLE		
7#1-800	351-3449	4	
1-800- IN PA CALL	351-3442	2	
1-800- IN PA CALL	351-3442 1-717-322-77		
1-800- IN PA CALL "Where	351-3442 1-717-322-77 Prices are Bo		t
1-800- IN PA CALL "Where	351-3442 1-717-322-77 Prices are Bo		t
1-800- IN PA CALL "Where	351-344 1-717-322-77 Prices are Bo		t

MAXXXX

520 ST SOFTWARE

Haba Wills	
Haba Checkminder	
Haba Writer	
Нірро-С	
Haba 10 meg HardDrive	579.00
Express	29.95
Hex	29.95
Infocom (AIIST Games)	29.95
V.I.P. Professional(Lotus 123)	79 95
Print Shop, Graphics Library I,II,& III	81.95
Team Modem(Hayes compatible)	210.00
Print Shop, Graphics Library I & II	56 95

'HOUSE' SPECIALS

DISK DRIVES

Indus GT								\$198.00
1050								. 149.95
Happy 1050								309.95
Happy Enhan	C	er						139.95
US Doublers								. 54.95

"51/4" DISKETTES

BONUS SS/DD.....\$ 9.50 DS/DD.....13.50

MAXELL
MD1\$15.95
MD2
MEMOREX
SS/DD\$12.50
DS/DD
FF50/20 SS/DD
FF50/20 DS/DD 42.95
NO LABEL
With Pen and Flip-n-File Case
SS/DD\$10.50
DS/DD 14.50

"31/2" DISKETTES

3M	
SS/DD	\$ 29.95
DS/DD	34.95
MAXE	L
SS/DD	\$32.95
DS/DD	
MEMOR	EX
SS/DD	\$29.95
DS/DD	34.95
FF 30/20 SS/DD	59.95
All Disks carry a life	time warranty
INTERF	ACES

UPRINT/PORT \$49.95

Monday Thru Friday 9 a.m. - 6 p.m. Hours: lasterCard 4% VISA 1 AMERICAN EXPRESS 5% PCLCY No deposit on C 0.D. orders. Free treight on all prepaid cash orders over \$300 in the Continental U S A. APO and FPO orders add \$500 per hundred. Free shipping for PA residents. PA residents add 5% sales tax. All defective products must have a prior RA. number.

White 20 LB	
2500Shts Laz. Edge	\$24.95
1000 Shts Laz. Edge	14.95
500 Shts Laz. Edge	
ASSORTED PAST	ELS
2500 Shts Laz. Edge	\$42.95
1000 Chieles Edes	

PAPER


ASSUNIED PAS	IELO
2500 Shts Laz. Edge	\$42.95
1000 Shts Laz. Edge	24.95
500 Shts Laz. Edge	14.95
Making Labels 1000 QTY	9.95

SOFTWARE

BRODERBUND
Printshop \$27.50
Graphics Library I 17.50
Graphics Library II 17.50
SYNAPSE
Synfile \$31.95
Syncalc
Syntrend
BATTERIES INCLUDED
Paper Clip \$36.95
Homepak 31.95
ATARI
Proofreader \$19.95
Codewriter
Filewriter
Reportwriter
Menuwriter
Small Business Inventory 11.50
Salesman's Expenses 11.50
Acc. Rec./Acc. Pay 11.50
Learning Phone
CONTINENTAL
Home Aucountant \$27.95
Tax Advantage
OSS
Mac 65 \$48.95
Action 48.95
Basic XE
Basic XL
Tool Kits 19 95



P.O. Box 4025, Williamsport, PA 17701







BATTERIES

DEGAS FEATURES:

All the artistic tools that you may need including: • A drawing/painting function with fine line to broad

- brush strokes or Create Your Own
- A pallet of over 500 different colors

Or Create Your Own

• Numerous functions to create and draw lines, rays, circles, boxes, or frames. Perfectly straight lines or

beautiful circles automatically!

PLUS ADVANCED GRAPHIC

FEATURES LIKE:

INCLUDED

- An Airbrush effect that lets you control the "paint"
- flow just like the real thing!
- Automatic "Fill" function allows you to fill any outline instantly with a solid color or pattern
- Plus you can Create Your Own fill patterns Instant Mirror Image, in any direction
- Automatic Shadow or Border, you control the
- width and the angle • Magnify function lets you work in fine detail.

Now You Can Integrate Words With Your Visuals!

- Use the Text Feature to add words to your art
- Choose the letter weight and size from the various text fonts included Or Create Your Own

Enter the DEGAS Art Contest! Over \$1500.00 in Prizes! Look for specially marked packages for details.

Setting the graphics standard for the Atari ST!

30 Mural Street Richmond Hill, Ontario L4B 1B5 Canada (416) 881-9941 Telex: 06-986-266

"The Energized Software Company!"

WRITE TO US FOR FULL COLOR CATALOG of our products for COMMODORE, ATARI, APPLE and IBM SYSTEMS FOR TECHNICAL SUPPORT OR PRODUCT INFORMATION PLEASE PHONE (416) 881-9816

17875 Sky Park North, Suite P, Irvine, California USA 92714 (416) 881-9816 Telex: 509-139

*Manufacturers Suggested U.S. List Price

1985 BATTERIES INCLUDED APPLE, ATARI, COMMODORE AND IBM ARE REGISTERED TRADEMARKS RESPECTIVELY OF APPLE COMPUTERS INC, CATARI INC, COMMODORE BUSINESS MACHINES INC, AND IBM BUSINESS MACHINES INC

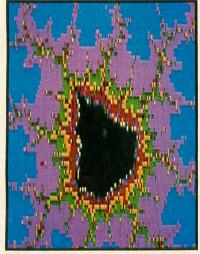
1091\$228	SAVE ON THESE IN STOCK	PRINTERS	SG-10\$205
SEIKOSHA SP-1000UC (C-64)169. SP-10000 Centralise 185	BUFFER. (C-64)	Juki 6100 34 255 6100 Tractor 35 355 6100 Sheet Feeder 2 337 Juki 6300 12 495 LEGEND 880 16 1080 Ca 1380 25	PANASONIC 19 109 228 67 3131 (NEW) 264 1092 325 3151 409 1080 (NEW) 209 all 1522 (NEW) 439
C. ITOH Prowriter 8510 sp+ Call LX8 15505 sp+ Call FX8 Printmaster Call JX8 Hon	OK	IDATA 1385 26 179 808 14 CALL DIGITAL DEVICES 14 348 16K BUFFER 3563 32K BUFFER 645 64K BUFFER DIABLO 14	Bit Silver Reed EXP400 249 EXP500 295 EXP500 399 EXP770 749 STAP MICPONICS 399
TOSHIBA	0	D25 5- 630 API 156 630 ECS 177 359 D 80 1F 236 359 P 32 CO1 66 359 P 32 CO1 66 359 P 32 CO1 66 359 P 32 CO1 69 938 177 177 839 C 150 94 949 DX-35 (NEW) CAI 189 AP-80 CAI	95 SD-10
MONITOR	A CONTRACTOR OF	520 ST SOFT COM (520ST) GLENTCP	
310 Amber IBM. 155 DT13000 Color 300 Audio. .234 DTM140 Color 500 Composite. .399 DTS101 Color 700. .495 DT10006 Color 710. .569 TX12439 TELXNIX A TR122M91 TR122M91	10° Composie 175 10° RGB	Per. 28.95 ST Logo Book. 28.95 ST Logo Book. 31.95 MARK of UNICORN (5) HEX. 33.95 HEX. 33.95 PC/InterComm. 33.95 FTL GAME: 5. 28.95 SIERRA 1.95 SIERRA 28.95 ULTIMA II.	99.95 S Timelink
MODEMS	DRIVES	INTERFACING	DISKETTES
HAYES SMARTMODEM 1200 373 SMARTMODEM 1200B 347 SMARTMODEM 12 135 ANCHOR 55 Volksmodem 12 186 Mark 12 229	INDUS Atari \$195	AXIOM AT846 (Atari)	DENNISON ELEPHANT 5¼" SSD11.99 ELEPHANT 5¼" SSD12.99 ELEPHANT 5½" DSD14.99 PREMIUM 5¼" DSD13.99 PREMIUM 5½" DSD13.99 5¼" DSD
A second s	ATARI SOFTWARE (NEW)	MICROPROSE (Atari) Kennedy Approach21.75	BRODERBUND (Atari) The Print Shop. 28.95 Graphics Library. 18.95 Graphics Library II. 19.50 Bank St. Writer. 18.95 Whistler's Brother. 18.95 Scollucker. 18.95
ATARI 800XL CALL 130XE (NEW) CALL 520ST (NEW) CALL 1050 Drive 64 1010 Recorder 42 1020 Printer 55 1025 Printer 159 1027 Printer 179 850 Interface 109	Codewriter35.75Filewriter20.75Reportwriter20.75Menuwriter20.75Monu integrator19.75Small Bus. Inventory11.75AccsRec/Pay11.75Retail InvoiceFinal Legacy15.75Adventure Writer18.75	Kennedy Approach21.75 Crusade in Europe24.75 Decision in Desert24.75 Solo Flight20.75 Nato Commander20.75 Spirtfre Ace20.75 F-15 Strike Eagle20.75 SUB LOGIC (Atari) Flight Simulator II32.75 Night Mission Pinball20.75	Bank St. Writer
800XL CALL 130XE (NEW) CALL 520ST (NEW) CALL 1050 Drive 165 1010 Recorder 42 1020 Printer 55 1025 Printer 159 1027 Printer 179 850 Interface 109	Filewriter 20.75 Reportwriter 20.75 Menuwriter 20.75 Mome Integrator 19.75 Small Bus, Inventory 11.75 Accs Rec/Pay Retail Invoice 11.75 Final Legacy 15.75 Adventure Writer 18.75	SUB LOGIC (Atari)	Stealth






91

APRIL 1986, VOLUME 4, NUMBER 12





ST Cartridges 57



3-D Tic Tac Toe 83

FEATURES	
FRACTALS FOR YOUR ATARI by Charles Jackson Mathematics in picture form	10
GUESS THE ANIMAL by Randy Deardorff A decision-tree grows in your Atari Type-IN SOFTWARE	12
FRACTAL ZOOM by Charles Jackson Spectacular "Zoom-lens" effects TYPE-IN SOFTWARE	16
V(ERSION) SAVER by Donald Wahl Track your program revisions automatically TYPE-IN SOFTWARE	24
ADYAN COMPILER BASIC by Charles Cherry Powerful new Atari Language reviewed	28
1985 INCOME TAX SPREADSHEET by K. W. Harms Antic's Annual IRS Syncalc Template TYPE-IN SOFTWARE	32
LIFE REVISITED by Charles Jackson and Gigi Bisson Mini-universe on your Atari screen TYPE-IN SOFTWARE	37
ATARIWRITER PLUS by Stephen Roquemore Spelling checker, mail merge and 130XE super-files	81

SOFTWARE LIBRARY TYPE-IN LISTINGS SECTION

ST RESOURCE VOLUME 1, NUMB	ER 9
3-D FRACTALS by Patrick Bass Three-dimensional ST landscapes TYPE-IN SOFTWARE	52
ST CARTRIDGES by Patrick Bass How to program plug-ins	57
CONTROLLING GEM WITH ST BASIC by James Luczak Part I: VDI Calls TYPE-IN SOFTWARE	60
THE FINAL WORD by Ian Chadwick New ST word processor	68
ST PRODUCT NEWS	72

DE	P/	A R	Т	M	Ε	Ν	Т	S				
GAME OF	TAC	TOE t		rre D	eslo	over						83
	4		and a	ONE	by	Vale		Jarmo		TYPE-IN S	SOFTWAR	44
Hands-on STARTING	review								etterinte Marinetteri Castrandari			44
NEW O				AN b	y Da	vid F	Plotk	in		TYPE-IN S	SOFTWAR	47 RE
I/O BOAR HELP ANTIC ON EDITORIA				Sales of the second sec		6 9 9 51	NEW	DUCT R / PRODI ERTISER	JCTS_	ACCENT OF ALL		86 112 114



Publisher James Capparell Editorial

Nat Friedland, Editor; Jack Powell, Associate Editor; Charles Jackson, Program Editor; Patrick Bass, ST Program Editor; Gigi Bisson, Assistant Editor; Ron Luks, Online Editor.

Contributing Editors Ian Chadwick, Carl Evans, Ken Harms, Suzi Subeck, Anita Malnig.

Art

Marni Tapscott, Art Director; Diane Lindley, Production Supervisor; Julianne Ososke, Debonh Onodera, Gregory Silva, Production Assistants.

Circulation

Les Torok, Manager, Cathy Sulak, Subscription Coordinator; Eve Gowdey, Daniel Barrett and Steve Kulin, Dealer Sales.

Administration

Clay Selland, Controller; Christina Reinke, Accounting Manager; Lorene Kaatz, Credit & Collections; Juanita Melrose, Personnel; Brenda Oliver, Accounts Receivable; Maria Chavez, Order Processing; Nelly Rodriguez, Data Processing; Fidez Bituin, Cash Receipts; Mary Jane Tayo, Accounts Payable; Diane Comen, Administrative Assistant; Anne Jenkel, Receptionist.

Marketing

Gary Yost, Director; Lisa Wehrer, Product Distribution Manager; Sherrill Spurgeon, Retail Sales Manager; Brad Kershaw, Product Specialist; Rebecca Hale, Customer Relations.

Advertising Sales John Taggart, Director Northwest

Harvey Bernstein, (415) 957-0886 Southwest (Charles Durham & Associates) Charles Durham (714) 756-1984 East (Garland & Associates) Peter Hardy, (617) 749-5852 Midwest The Pattis Group (312) 679-1100 General Offices & Catalog Customer Service

(415) 957-0886 Subscription Customer Service

(614) 383-3141 Antic, P.O. Box 1919, Marion, OH 43306 Credit Card Subscriptions & Catalog Orders (800) 443-0100 ext. 133 (Continental U.S. & Hawaii)

April 1986, Volume 4, Number 12

Antic—The Atari Resource is published twelve times per year by Antic Publishing. Editorial offices are located at 524 Second Street, San Francisco, CA 94107. ISSN 0745-2527. Second Class Postage paid at San Francisco, California and additional mailing offices. POSTMASTER: Send address change to Antic, P.O. Box 1919, Marion, OH 43306.

Editorial submissions should include program listing on disk or cassette, and text file on media and paper if text was prepared with a word processor. Media will be returned if self-addressed stamped mailer is supplied. **Antic** assumes no responsibility for unsolicited editorial material.

No part of this publication may be reproduced, stored in a retrieval system, or transmitted, in any form or by any means, electronic, mechanical, photocopying, recording, or otherwise, without the prior written permission of the publisher.

Antic is an independent periodical not affiliated in any way with Atari Corp. ATARI is a trademark of Atari Corp. All references to Atari products are trademarked and should be so noted.

> Antic is a registered trademark of Antic Publishing, Inc. Copyright ©1986 by Antic Publishing. All Rights Reserved. Printed in USA.

i/o board

ABOUT THE COVER

The fractal images on **Antic's** cover and inside this issue's **ST Resource** were created with our own *3-D Fractals* program, then altered with DEGAS software. The 32K of pure screen information was then transferred to an IBM PC capable of converting it to magnetic tape, which was then processed by a Scitex Response 350 system, resulting in four-color separated film. The Scitex system is a sophisticated combination of computer and laser in which the actual film dots are placed by computer-controlled laser.

APPOINTMENT CALENDAR PRINTOUTS

Several Antic readers have sent in modifications for *Appointment Calendar* (Antic, January 1986), to make it work with additional printers. Two of these modifications are printed below. However, please note that if Antic does not have these printers in-house we are unable to test the modifications.

James K. Briant of Tuxedo, NY modified the program for his **Panasonic KX-P1091** printer. The lines listed below are modified from the original listing. The printer must be operated in the Std.Pgm. mode when printing the calendar. If you want faster printouts, then replace "n" in lines 900 and 1050 with "P" for draft quality print. CHR\$(27); "n"; could also be added to line 790 for a Date printout in near letter quality print.

4 REM APPOINTMENT CALEN DAR MODIFICATION FOR PA NASONIC KX-P1091 PRINTE

REM BY JAMES BRIANT REM (c) 1985, ANTIC 5 6 1985, ANTIC P UBLISHING 870 OPEN #F2,F4,F0,"P": ? #F2:? #F2:? #F2;CHR\$(27);"A";CHR\$(F10);CHR\$(27>;"Q";CHR\$(137):E=F0 900 ? #F2;CHR\$ (18);CHR\$ (27);"n";CHR\$(F14);D\$:? #F2 1000 NEXT A:? #F2;D\$;CH R\$ (27) ; "P"; CHR\$ (F15) 1050 ? #F2;CHR\$ (F18);CH R\$ (27) ; "n"; : IF D(F7) AN D D CF7> CDAYS THEN 940

Larry Kubo of Santa Rosa, CA sent the following modification that will enable *Appointment Calendar* to print out on a Hewlett Packard Thinkjet printer. It produces three pitches: expanded, normal and compressed.

4 REM APPOINTMENT CALEN DAR MODIFICATION FOR HP THINKJET PRINTER 5 REM BY LARRY KUBO

5 REM BY LARRY KUBO 6 REM (C) 1985, ANTIC P Ublishing

900 ? #F2;CHR\$(F14);D\$: ? #F2:? #F2;CHR\$(20):RE M CANCEL EXPANDED PITCH

910 GOSUB 1080:FOR A=F1 TO 67 STEP (F11-0.5):D \$(A,A)="+":NEXT A:D\$(76))="+":? #F2;D\$:REM PRIN T HEADER LINE 920 D\$=BK\$:FOR A=F1 TO 67 STEP (F11-0.5):D\$(A, A)=U\$:NEXT A:D\$(76)=U\$ 930 RESTORE 180:FOR A=F1 TO F7:READ A\$:C=LEN(A 5):B=A*(11-0.5)+0.5-INT (C/F2+0.5)-F4:D\$(B,B+C-F1)=A\$:NEXT A 935 ? #F2;CHR\$(18);D\$:R EM PRINT WEEK DAYS 940 GOSUB 1080:FOR A=F1 TO 67 STEP F11-0.5:D\$(A,A)="+":D\$(A+F6,A+F6)= "+":NEXT A:D\$(76)="+":? #F2;D\$ 950 D\$=U\$:FOR A=F2 TO 1 04 STEP 16.5:D\$(A)="

\$ (A+F6) ="-10 0":D\$ (A +F14) =CHR\$ (27)

NO WRITER'S CRAMP

I have always wanted to send a message to the editors of **Antic** but couldn't find the energy to write. Imagine my amazement to find online feedback. This is great!

> Ken Cheek Fort Lauderdale, FL PPN 72337,375

For those of you who think mailboxes and paper and pens are implements from the dark ages, we have an I/O Board on CompuServe's ANTIC ONLINE. Some of those questions are answered here in the print version of Antic, accompanied by the writer's CompuServe electronic mail "address" (PPN) number.—ANTIC ED

MORE FONTS, PLEASE

I was interested in your article *ST Font Loader* but failed to see its practical use. I am searching for a word processor which

continued on page 8

GUMBALL EXPRESS rolls out four sweet deals for work or play.

At last, powerful business software for your powerful new Atari ST.



If you like Atari ST, you'll love VIP Professional. Identical in features and commands to Lotus 1-2-3, including spreadsheet analysis and information management. Uses files created with other computers using Lotus 1-2-3 format, too. Extraordinary graphics with more characters per line, more color, different fonts.

VIP Professional for Atari ST computers. Limited Time Only – save \$30! Just \$149.95 (regular price \$179.95) + \$3.50 shipping & handling.

FREE! 3 color ribbons when you order our great new color printer!

The SPC 700CI is the only full-size, commercially available color printer that can screen dump in over 120 colors off the Atari ST. Centronics interface makes it compatible with most other personal computers, also. Made by Seikosha, the SPC 700CI is fast, quiet, uses standard paper, and is inexpensive to operate.

SPC 700Cl Color Printer, \$299.95 + \$7.50 shipping and handling. Order now and receive 3 color ribbons (\$44.85 value) absolutely FREE!

Aspiring rock stars – compose your own tunes with Soundwave's musical notepad.



For FAST delivery use this order form or call

800-423-9442

Address.

City_

Soundwave (for Atari ST only). Now just \$44.95 + \$2.50 shipping and handling.

The Soundwave Digital Midi Sequencer is a 1-track polyphonic Midi Data Recorder which records and plays any melody. Watch your performance via the on-screen keyboard. Soundwave records up to 15,000 notes with perfect reproduction. Simple to operate – ideal way to teach or learn about music.

Integrated management software that does it all for under \$200.

IS-2000 features a superb spreadsheet, database manager, mail merge, report & forms generator, 4-function memory calculator, directory system with file management, and line graphics generator. For IBM PC & XT compatibles only, IS-2000 runs on MS-DOS. (Also available for Atari ST).

Special offer – Save \$20. Specify either IBM PC, XT compatible or Atari ST version. Only \$179.95 + \$3.50 shipping and handling.

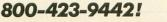
State___ Zip.



-Gumball Express Order Form

□ Check enclosed (NOTE – order will be shipped when check clears). Make check payable to Gumball Express 707 S.W. Washington Street, Suite 200, Portland, OR 97205

VISA Mastercard	QTY.	Product description	Price each	P&Leach	TOTAL
Name on card	-	VIP Professional for Atari ST	\$149.95	\$3.50	
nterbank # (Mastercard only)	- bread and a ball	SPC 700Cl Color printer	299.95	7.50	
Expiration Date	State of the state of the	IS-2000 for IBM	179.95	3.50	
Signature		IS-2000 for Atari ST	179.95	3.50	
•		Soundwave for Atari ST	44.95	2.50	Kast B
SHIP TO: (please print) Name	Sure equipment outer		TOTA	LORDER	



All products will be shipped prepaid UPS ground.



continued from page 6

would permit use of various character sets, so I could do word processing in French and Greek, for example. I'm sure many Atarians in North America and elsewhere have a need for such a word processor. Is such a product in the making?

> Elias Leousis Kirkland, Quebec Canada

Font Loader was designed as a tutorial program to demonstrate ST font structure. It will load ST fonts to the screen in any software that maintains the GEM desktop menu. A truly practical font program, such as the one you described, would require a printout of the redefined fonts and a graphics-capable printer. We do not know of any software developer undertaking such a project at this time.— ANTIC ED

BIG LETTERS

This program helps you make letters two times the normal size by modifying the Atari special characters set. The [CON-TROL] characters form the top portion of the larger letters, and the lowercase letter character set becomes the bottom portion of each letter.

> Dorian Garson East Brunswick, NJ

1		R	E	M		Т	A	L	L		T	E	X	T								
2		R	E	M		B	Y		D	0	R	I	A	N		G	A	R	5	0	Ν	
3										1	9	8	5	,		A	N	T	I	С		P
U							N															
5		G	R	A	P	H	1	C	5		0	:	P	0	K	E		8	2	,	0	:
							0												-		1	
															•	Z				•		
		-	-	-	-	_		1000														
									C			t	h	e		a	t	a	Г	i		r
																		-		_	1	
													4					3	8	9	1	2
													=									
													H					-		-		-
													5									
													+	X	-	C	H	B	A	5	,	P
							N								_		_	_		_	_	
													5							-	0	
													P							8		_
					R		L	=	0		T	0		4	:	F	U	R		T	=	0
	T					_		-						-		-		-		-		-
													-								H	۲
													E									
6	U		N	E	X	1		I	:	N	E	X	T		L	•	N	E	X			X
-	~		-	-	-		~		~		-	-	-		~	-	-	-		-	-	
?													S							T	U	
U	н	Ы	H	5	+	L	H	P	5	+	1	U	P		5		E	P		8		

80 FOR L=4 TO 8:FOR T=0 TO 1 90 POKE CH+CAP5+(X-CHBA 5+CAP5>+(L-4)*2+T,PEEK(X+L) 100 NEXT T:NEXT L:NEXT X

ON WRONG TRAK?

A few weeks ago, a not-so-brilliant friend of mine jammed two diskettes into my once-great, Trak AT-D2 disk drive. Obviously, the drive no longer works. It acts as though there is no disk in the drive, except for when it reads the first sector after about five minutes. None of the local shops know how to fix it and American TV says it can't be done. I would really appreciate any help to trak (ha ha) down someone who can fix it. I don't want to throw away a \$400 drive.

> Jason Knapp Fresno, CA PPN 74746,1331

According to Computer Support, our Northern California Atari Service Center, even before Trak went out of business over one year ago the company did not furnish necessary schematics and parts to independent repair outlets. If your drive requires a proprietary part, such as a chip, no repair shop will be able to fix it. You may be in luck, however. Computer Support says it sounds as if you simply have an alignment problem. If you send the drive to them at 52 S. Linden Ave. #1, South San Francisco, CA 94080-via UPS with your day and evening telephone numbers-they'll take a look at it for free. And if it can't be serviced, they will send the drive back to you. - ANTIC ED

POLAND TEACHER

I am 27, a teacher of English at the University of Krakow and I have my own Atari 800XL which I have tried to use for the purpose mainly of teaching vocabulary. I have also used some adventure games which is interesting for how it makes students involved in the plot. When this happens, they forget their native tongue and start speaking English all of a sudden.

I would gladly subscribe to your magazine and pay a subscription fee. But what can I do in a country in which currency cannot be exchanged for any other Western one? Maybe some **Antic** readers could provide me with some spare back copies of the magazine, which would be doubly used by my students and myself.

> Tadeuszn Menert ul.Rozyckiego 5/7 31-324 Krakow Poland

DOS 3 IMPERFECT

I am having trouble making a backup copy of Data Perfect by LJK Enterprises. The program is not protected and the manual states that a back-up copy can be made. When I use the duplicate function of DOS 3 with my Atari 800XL computer and 1050 disk drive, I get Error Message 176. I called LJK and they said it should work—but it doesn't!

> Steven Chandler Nanuet, NY

Antic has consistently recommended that readers should not use DOS 3.0. It's incompatible with virtually everything. Trade in your DOS 3.0 for 2.5 by contacting Atari Corp. Customer Service at 1196 Borregas Ave., Sunnyvale, CA 94086, or obtain a public domain version of compatible DOS 2.0 from a users group or any Antic monthly disk. See the April and July 1985 issues of Antic for more information.—ANTIC ED

STAY WITH ATARI!

I had been looking at both the Amiga and the ST for the past few months, trying to decide which to buy in replacement for my Atari 800. Last weekend I saw an ad for the ST and decided to give it another look. The computer store owner was very enthusiastic and gave me an extensive demonstration of the ST's features. But af-





ter a while, I noticed something strange everything else in the store was Commodore!

It turns out that although the store specialized in Commodore hardware and software, their initial enthusiasm for the Amiga quickly waned when the first two demo machines kept crashing and had to be returned. They claim the Amiga has some extensive bugs in the operating system and that promises for Amiga software went unfullfilled. Disillusioned by Commodore, they decided to try out an Atari 520ST. Now they claim it can do virtually everything the Amiga can do at half the price, right down to the bouncing ball demo.

I had basically decided on the ST before I visited them (Atari loyalty plus a tight wallet). But after leaving, I was positive I had made the right choice. So to all of you Atari hackers who are still on the fence I say—stay with Atari!

> Steve Marshall Las Vegas, NV

WELCOME BACK, ELECTRONIC ARTS!

The response of your readers to **Antic** editorials is growing. We have received quite a few letters, and because of the interest shown by Atari users, we are planning the following hit products for the Atari 800 in 1986:

Adventure Construction Set Heart of Africa Mail Order Monsters Marble Madness Racing Destruction Set Skyfox . Software Golden Oldies (Software Country) Ultima IV (Origin Systems)

We hope to see at retail the kind of response we have seen in our mailbox! Trip Hawkins President Electronic Arts



Tax Template Help Online Plus Latest Atari News From Hanover Fair

antic online

TAX TEMPLATE HELP

Type GO ANTIC when you log onto CompuServe in March. ANTIC ON-LINE is where you'll find any lastminute changes or new instructions for the *1985 Federal Income Tax Template* that's published in this issue.

And yes, your time charges for accessing any online tax preparation information are tax deductible!

HANOVER BULLETINS

Atari expects to premiere some powerful new hardware in mid-March at West Germany's Hanover Fair, the largest electronics trade show in the world. For the fastest and most detailed Atari news from Hanover, type GO ANTIC when you log onto CompuServe in March. **Antic** publisher James Capparell will have a full report about the latest European Atari activities on ANTIC ONLINE, the news service that brings you all the in-depth Atari information *first*.

SIGNING UP

If you're not a CompuServe subscriber yet, see your local computer dealer or phone (800) 848-8199 for information about signing up. Ohio residents phone (614) 457-0802. There is no extra charge for accessing ANTIC ONLINE.

JOYSTICK QUEST

I cannot find a single original Atari joystick anywhere. Can anyone help me? Harry T. Edwards PPN 72337,400

See "De Re Atari" article in next month's Antic.—ANTIC ED.

XE-TERM XMODEM

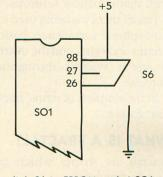
Sig * Atari Sysop Ron Luks tells us that the Atari XM301 modem review (Antic, March 1986) was incorrect in stating that the modem's XE-Term software downloads CompuServe .BIN extender files by working with the 'A' file transfer protocol. Instead, XE-Term users should select CompuServe's own version of XMODEM for .BIN file downloading.

EPROG WIRING

There are two errors in the *EPROG* instructions (December 1985). Pin 9 of IC 9 is not labeled on the schematic. Pin 9 is connected to Pin 10 of the same chip. R3 in the parts list for the power supply should read 10K. The part number is correct.

Reader Elmo Ferguson suggested this *EPROG* modification for those who wish to burn a 27128. (See *Figure 1*.) This will allow you to burn the 16K EPROM by switching the 27128 in two 8K banks. You burn the lower 8K as if it was a 2764 and then switch and burn the upper 8K. This is accomplished by switching address line 13 (pin 26) to low (ground) or high (+5V) on the 27128.

Figure 1



Add switch S6 to EPROM socket SO1

FRACTALS FOR YOUR ATARA

MATHEMATICS IN PICTURE FORM

verybody's talking about fractals—what a breakthrough these complicated "non-Euclidean" mathematical shapes are for creating realistic computer graphics.

But few people really understand what fractals are, or how they're used to simulate natural phenomena in new computer games such as Lucas-Film's **Rescue on Fractalus** and **Koronis Rift**.

WHY STUDY FRACTALS?

Fractal theory forms a primary link between mathematics and nature, a link that conventional mathematics had long been straining to achieve.

Coastlines are *not* curves, trees are *not* tubes, and clouds are *not* globes. But, all of these are fractal shapes which can be described and simulated with mathematical formulas.

Fractal theory is being used to study atmospheric turbulence, patterns of arteries and veins, and the distribution of stellar systems throughout the universe.

In the simplest of terms, fractals imitate nature.

WHAT IS A FRACTAL?

Fractals are shapes which are "infinitely squiggly." Imagine a shape with an infinite perimeter (outer edge), but a finite area. You might draw a circle around such a shape in a moment, but you'd need an eternity to trace it precisely.

The coastline of Britain is a popular example of a fractal. In the following mental exercise, our task will be to find the *exact length* of this coastline.

This is not as simple as it sounds. Coastlines are usually quite irregular, and cannot be represented with smooth curves. Every inlet, bay and peninsula contributes to the total length of a coastline.

We can estimate the length of a coastline with a satellite picture of the island. Unfortunately, a photograph taken from that altitude would not show all of the bays and peninsulas which would contribute to the length of the coastline.

So let's come a little closer.

If we drove a car around the coastline of Britain, keeping our left wheels in the water and our right wheels on the beach, our total mileage would be a better estimate of its length. But it

> BY CHARLES JACKSON ANTIC PROGRAM EDITOR

would still be an estimate. We'd still miss the countless tiny bumps and irregularities too small to drive around accurately.

We'd run into the same problem if we walked around the coastline, crawled around the coastline with a ruler, or measured every bit of the coastline through a microscope. No matter how closely you examined it, there would always be wrinkles and bulges beyond the range of your instruments, and these wrinkles and bulges would contribute to the coastline's length.

In the real world, we can imagine "zooming in" on a coastline until we're looking at molecules and atoms. In the realm of mathematics, we deal with numbers, and our imaginary "zoom lens" is no longer limited by the size of atomic particles. We can "zoom-in" on a mathematical coastline *infinitely*. The shape defined by such a coastline is *fractal*.

EXAMPLE:

Consider points A and B on this mathematical coastline. From a satellite picture taken at an altitude of 200 miles, we estimate that there are 10 miles of coastline between the two points. A satellite picture taken at 100 miles reveals many smaller bays and peninsulas too small to be seen at higher levels. From this new information, we now estimate the length of the coastline between A and B to be 15 miles.

HAUSDORFF DIMENSION

Mathematicians put both estimates into a complex formula which yields a number called the *Hausdorff Besicovitch dimension*—D. The Hausdorff dimension acts like a ratio of the new estimate to the old estimate. (In the previous example, D is approximately equal to 1.176.)

In other words, if we are zooming in on a coastline at a constant speed, the Hausdorff dimension is proportional to the rate at which our coastline estimates grow. If we discover only a handful of new bays and peninsulas each time we zoom, D will be slightly greater than one.

On the other hand, if we discover a great many bays and peninsulas with each zoom, D will be slightly less than two.

As D approaches two, however, the coastline become so irregular that our bays begin to close into lakes, and our peninsulas begin to split off into islands. Since lakes and islands are not part of a coastline, D must be greater than one, but less than two.

The topological dimension, D_T , refers to the definition of "dimension" we learn in basic geometry, such as two-dimensional shapes and threedimensional shapes. Circles, for example, have a topological dimension of two, while spheres have a topological dimension of three.

The Hausdorff dimension of all simple geometric shapes (including circles, polygons and ellipses) is always equal to the topological dimension.

A *fractal* is defined as a shape whose Hausdorff dimension is greater that its topological dimension.

In other words, fractals have *fractional Hausdorff dimensions*. Although Benoit Mandelbrot created the term *fractal* from the Latin *fractus*, meaning "fragmented" or "irregular," many authors have also used the term as a mnemonic device for "fractional Hausdorff dimension."

JULIA FRACTAL CURVES

Perhaps the most celebrated fractal shapes are the *Julia Fractal Curves*, nicknamed the *Mandelbrot Set*. The fractal images in this issue are examples of such curves.

The curves are created through an iterative process published in 1906 by French mathemeticians Gaston Julia and Pierre Fatou.

An iterative process is a task done over and over again until one or more conditions are met. A FOR-NEXT loop is a good example of an iterative process.

This iterative process we're concerned with, called *self-squaring*, is based on the formula:

 $Z \rightarrow Z^2 + \mu$

Here, Z and μ are complex numbers. Z refers to a particular point in the complex plane, and μ is a complex constant. (See the accompanying story for more information about complex numbers).

Our iteration has several steps: For every point Z, we will:

- 1. Set a counter equal to zero.
- 2. Multiply Z by itself, and add μ .
- 3. Set Z equal to this new value.
- 4. Calculate the size of Z.
- 5. Increase the counter by one.
- 6. If the size of Z is greater than or equal to 2, jump to step 9.
- 7. If the counter is greater than 100, jump to step 9.

continued on page 13

COMPLEX NUMBERS EXPLAINED Meet the square root of -1

Engineers and mathematicians use complex numbers to deal with many involved functions and algorithms. A complex number, such as 4+6i, is a number made of two parts—a *real* part (4) and an *imaginary* part (6i).

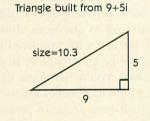
A real number is a common, ordinary number, such as 12, -.003 and 22/7. We count with real numbers, do our taxes with them and use them for numbering magazine pages.

An imaginary number is a real number multiplied by i, where i is the square root of -1. In the physical world, negative numbers do not have square roots—hence the name "imaginary." Although it's difficult to visualize i, it is frequently used in many equations, including the ones which generate our self-squared Julia fractal curves.

These curves are mapped onto the complex coordinate plane or grid. A complex coordinate plane looks like a piece of graph paper. One coordinate represents the real part of a complex number, and the other coordinate represents the imaginary part. For example, the complex number 9 + 5i would be plotted nine places to the right, and five places up. This is analagous to plotting the point (9,5) on an (x-y) grid. The complex number 0+0i would be plotted at the (0,0) point of this graph.

COMPLEX NUMBER SIZE

The *size* of a complex number refers to its distance from 0+0i. We can visualize this by imagining a right triangle in which the length of one leg is equal to the real part of a complex number, and the length of the other leg is equal to the length of the imaginary part. The size of this complex number would be equal to the length of the triangle's hypotenuse.



We can use the Pythagorean Theorem to determine this value. In the above example, we used the complex number 9+5i. The size of this number is equal to: $SQR(9^2+5^2)$ or approximately 10.3.—Charles Jackson

GUESS THE ANNUAL A DECISION-TREE IN YOUR ATARI

This is an Atari BASIC adaptation of a well-known artificial intelligence simulation game. The program tries to guess what animal you are thinking of—and it "learns" by remembering your answers. Animal Intelligence will work on all 8-bit Atari computers of any memory size, with disk or cassette.

nimal Intelligence is a BASIC version of the classic textoriented artificial intelligence game. Put your Atari's barnyard brainpower to the test by answering its questions about an animal. Armed with simulated intelligence, the program will try to guess the animal you're thinking of. By learning from its mistakes and the data you give it, the program amasses a large database of knowledge. The longer you play the game, the smarter the database gets. After you've been at it a while, you may be surprised at the apparent "intelligence" of your computer.

However, at the start of the game, while your computer is less educated, the conversations can be unintentionally hilarious. COMPUTER: Is it a mammal?

YOU: No.

COMPUTER: Does it swim?

YOU: No way.

COMPUTER: Is it extremely stupid?

YOU: Yes.

COMPUTER: Is it a computer?

YOU: Boy are you dumb!

COMPUTER: Come on, yes or no?

YOU: Yes!

COMPUTER: That was fun! Want to try again?

BIT OF HISTORY

Text-based games like Animal Intelligence are among the earliest examples of artificial intelligence programs.

The first successful attempt at

BY RANDY DEARDORFF

simulating a verbal exchange between computers and human beings was Eliza, programmed by Joseph Weizenbaum in the mid'60s. Considered the first computer "therapist," Eliza interacted with her patients by simply rephrasing and reflecting what they said.

Animal Intelligence is actually more advanced than Eliza. It has the ability to store and call upon a substantial database of information and learn from its mistakes.

Programs like Animal Intelligence and Eliza are most easily written in word-oriented languages such as LISP or Logo. These languages support list processing, a method of processing data in long, chained lists. I wanted a version in good old BASIC, a more universal but number-oriented language. Unable to find a BASIC version, I set about writing one of my own.

PLAYING THE GAME

Type in Listing 1, ANIMAL.BAS, check it with TYPO II and SAVE a copy before you RUN it.

The computer will ask you, "Think of an animal. I will try to guess it by asking questions about it. Is it a mammal?" After you answer YES or NO, you can respond with any word that begins with Y or N or simply the letters Y or N. The computer considers your response and asks another question. This process continues until the computer runs out of questions and makes an "educated" guess.

If the computer guesses correctly, it will ask whether you want to play again. If it guesses incorrectly, it will give up and ask you what kind of animal you were thinking of. Then it asks you to type a question that would be answered YES for the correct animal and NO for the wrong animal it guessed.

For example, suppose you were thinking "zebra" but the computer guessed "horse." The computer adds the new animal to its knowledge base, but still needs a way to distinguish the two. Now suppose you typed the question, "Does it have stripes?" in response to the computer's request. The program now knows that zebras have stripes and horses don't. It will use that information later to discriminate between the two.

It's vital to save your computer's knowledge base to disk or tape—this knowledge is what makes the game fun. To save, type [CONTROL] [S] and you'll be prompted for a device to save the file to, and a filename. Cassette users should simply type C: at the prompt. Disk drive owners type D: and then the filename. To LOAD a previously saved knowledge base, press [CONTROL] [L] and respond to the prompt as explained just above.

KNOWLEDGE TREE

You don't need to know how Animal Intelligence works in order to use it. But for those interested, here is a brief description of the theory behind the game:

The game's intelligence is rooted in a tree-like knowledge structure. Each point where the tree has "branches" (or nodes) consists of three bits of information—a question to ask, a YES branch, and a NO branch. The terminations (tips) of the branches consist of a single bit of information—in this case, an animal.

During play, the program branches through the tree from the bottom to the top, stopping at each node to ask a question and branching according to the user's response. When it reaches a termination, its guess is the animal it finds there.

When the computer guesses incorrectly, the tree "grows" by creating a new node at the termination. Remember that a node is formed of a question, a YES branch, and a NO branch. To create the new node, the program uses the question you provide. It then places the new animal you have given it at the termination of the YES branch. The animal that was at the old termination gets pushed up the NO branch. Thus, what was previously a single termination becomes a node with two terminations, and the tree grows a little taller.

To get Animal Intelligence to work properly in BASIC, a language which lacks list processing ability, I had to divide the knowledge base into three parts. The first and second are simulated string arrays—AX\$ holds the animals, and QX\$ holds the questions. The third part, TREE\$, is the knowledge tree.

Though it is an ordinary string, TREE^{\$} functions as a matrix of pointers. Every three bytes comprise a node or termination. The first byte of a node is a pointer to a question held in QX^{\$}. The second and third bytes point to the YES branch and NO branch respectively. The first byte of a termination is a pointer to an animal held in AX^{\$}, while the second and third bytes are just dummies at the start. Later they will be used as pointers when the termination grows into a node.

Animal Intelligence isn't limited to animals, however. With some simple modifications, I've created knowledge bases of plants, rocks and minerals, even famous people. Kids seem to especially enjoy the program. And as an educator, I can attest to its value as a tool for learning.

Randy Deardorff is a former science teacher currently employed in laboratory information management by the U.S. Environmental Protection Agency. He has been programming the Atari since 1982.

Listing on page 96

FRACTALS continued from page 11

- 8. Goto step 2.
- 9. *Stop iterating* and remember the value of the counter.

Once we reach step nine, if the value of the counter is greater than 100, our point lies within the Julia curve. Such points are conventionally colored black.

Other counter values will produce other colors. For example, points which yield counter values between 0 and ten may be colored red, values between 11 and 25 might be colored blue, and so on.

By performing this iteration on every point on the computer screen, we can create our own Julia curves. We can also vary our starting coordinates and the complex constant, μ , to create an infinite variety of fractal shapes.

The programs in this issue will help you create your own Julia curves. The 3-D fractal program, written for the 520ST, creates striking threedimensional fractal images which closely resemble rugged mountain ranges, colorful valleys and winding rivers.

The Fractal Zoom program, written for 8-bit Atari computers, creates fractal shapes in a variety of graphics modes, and then lets you continually "zoom-in" on any part of them.

MEGAMAX C for the Atari ST Megamax C is a complete development system for the Atari ST[™]. This package includes all

that is necessary to develop executable programs within the GEM environment.

Compiler Features Include:

- Run it once to compile your text down to an object One Pass Compilation file ready for linking; no more multi-pass compiling.
 - In-Line Assembly
 - The Megamax C compiler also acts an an assembler. You are able to intermix 68000 assembly code with C code to achieve optimal speed when desired. Variables defined under C may be directly referenced from assembly code.
 - Register Variable Support Six register variables are available. Use of register variables, while optional, significantly increase speed and reduce code size when using pointers
 - If desired, the code may be improved by running an and integers. Optional Code Improver optional post process. This process performs peephole optimizations on the code making it
 - faster and more compact.
 - Full GEM documentation All GEM routines are documented. Including AES,
 - Mouse-based program editor
 - Multi-window and "C" specific.

A Resource Construction Program is The Resource Construction program allows the creation of menus, dialog boxes, icons, and other Included

GEM objects.

The Software Package Includes:


- Full-Scale Implementation (K&R) C Compiler • Code Improver • Linker • Librarian • Standard C Library • GEM Routines Library • Disassembler • Editor • Make • Resource Construction Program
- Full Documentation (C System and GEM)

A

Be

	+109	95	
II only	\$197	tion	Size
	110	Execution	
	Complie	Time	5095
nchmark	Time	2.78	4691
	70	N/A	
ieve	63	inter variab	JIES.

*Times in seconds, Sieve with reg "Hello, world"




Megamax, Inc Box 851521 • Richardson, TX 75085 • (214) 987-493

Make April 15th just another day. Get The Tax Advantage™

The #1 best-selling tax program









April 15 doesn't have to throw you into a cold sweat anymore. Now you can sail through the task you've been dreading all year long. With The Tax Advantage.

This program is so easy, you'll be able to use it right away. Even if you've never done your taxes by yourself or used a computer before.

HERE'S HOW IT WORKS

The Tax Advantage takes you line-by-line through Form 1040 and the other most common tax forms. It asks you for information in plain English, and you type in the numbers. Additionally, all forms and schedules (including Form 1040) are printed in IRS acceptable format.

The Tax Advantage

automatically computes your taxes with each entry you make. So you know exactly how each line affects your overall tax picture. Additionally, The Tax Advantage does complex operations like income averaging and the new

Alternate Minimum Tax with a few simple commands. What's more, you can use these

features to help you plan what your tax would be if your income, deductions, or other figures changed.

And each year, as tax laws change, you (as a registered owner) can get the newest version of The Tax Advantage at a special rate.

If you think The Tax Advantage sounds fantastic, you're right. But there's more.

THE TAX ADVANTAGE "TALKS" TO THE HOME ACCOUNTANT.

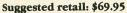
If you own The Home Accountant, the #1 best-selling home finance program, you can transfer your records to The Tax Advantage at tax time. It'll make doing your tax even faster.

You'll be surprised how simply and efficiently you'll knock off the dreaded tax return.

So get The Tax Advantage.

And have a terrifically ordinary April 15.

The Tax Advantage is available for: Apple II/IIc/IIe, Atari 400/800/800XL/130XE, IBM PC/ PC XT/PC AT, and Commodore 64 and 128.





For your free product brochure call or write:

Arrays, Inc.

6711 Valjean Avenue Van Nuys, California 91406 Business Office (818) 901-8828

FRACTAL ZOOM

SPECTACULAR ZOOM-LENS EFFECTS

by CHARLES JACKSON, Antic Program Editor

We've read about fractals. Now let's make some! This BASIC program lets you create, save and zoom in on your own Julia fractal curves. You can also load and zoom in on fractal curves created previously. The program runs on all 8-bit Atari computers with 32K and a disk drive.

fractal is a complex geometric shape that has an infinite number and variety of corners, twists and curves. These shapes are used to study and simulate natural phenomena, such as turbulence, blood circulation, or landscapes.

The LucasFilm game **Rescue On Fractalus** (\$40, Epyx) uses a fractal algorithm to generate a realistic landscape. The closer you "fly" to this landscape, the more detail you see. The game uses fractal algorithms to create an entire planet of intricate mountainous landscapes.

Rescue On Fractalus plots several lines of a fractal curve to create an initial horizon line. Then, the program alters the scale of the graph to simulate flying "to" and "from" this horizon.

Fractal Zoom will draw self-squared Julia fractal curves in any one of five different graphics modes. Once a fractal curve is drawn, the program lets you repeatedly "zoom in" on any piece of it.

Type in Listing 1, FRACTAL.BAS, check it with TYPO II and SAVE a copy before you RUN it. If you have trouble with the special characters in lines 610, 730, 980-982, and 1630, don't bother typing them in. Listing 2 will create these lines for you, and store them in a disk file called LINES.LST. Simply RUN Listing 2, type NEW and LOAD Listing 1 (without the above lines) and then ENTER "D:LINES.LST". Remember to SAVE the completed program before RUNning it.

Fractal Zoom is probably the most time-consuming program you'll ever run. It takes a *long* time to generate a fractal image. Although some images can be created in as little as 40 minutes, these fractal curves aren't very interesting to look at. For the really attractive fractal curves, you should allow 12-48 *hours* for each image.

An entire Julia fractal curve is displayed in Figure 1. This is the image you get when you use the program's default data. Zooming in on the framed area in Figure 1 produces Figure 2. The result of several more zoom cycles is seen in Figure 3. The arrow in Figure 2 points to the area depicted here.

SELF-SQUARING

The algorithm used to create these images centers on an iterative process called "self-squaring." This process, described in detail in the previous article, is based on the formula:

$Z \rightarrow Z^2 + \mu$

Here, Z and μ are complex numbers. Z represents a point in the complex plane, μ is a complex constant. Since computers cannot work with complex numbers directly, we must write our own complex number routines. These routines are in lines 320 and 330 in the BASIC listing, and in the *draw_fractal()* routine in the C listing for ST fractals appearing elsewhere in this issue.

If you're not comfortable with complex numbers, you can think of self-squaring as a "black box." You put your Z value into the top of the box, and two values come out of the bottom. One of these is the new value for Z, the other is a measurement of Z, called Size.

Every point on the screen has its own unique Z value. To process a point on the screen, we take its Z value and stick it into our self-squaring black box. If the resulting Size value is less than two, take the new value of Z, place it back in the black box and try again. If Size remains less than two after 100 tries (or iterations), then the point on the screen is inside the Julia curve, and should be colored black. Points for which Size reaches two after 10 iterations, for example, will have a different color. The color of a point depends entirely on the iteration count.




Figure 1

THE MATH

In our complex number routines, AZ and BZ correspond to Z, a number in the complex plane. AZ is the real part of Z, and BZ is the imaginary part. Likewise, AC and BC correspond to μ , the complex constant, where AC is the real part of μ , and BC is the imaginary part. See this issue's Complex Numbers Introduction for more details.

Step 1:

The first step in self-squaring is to multiply Z by itself (hence the term "self-squaring"). Since BASIC doesn't know how to deal with complex numbers, we'll have to break each complex numbers into real and imaginary parts, and separately process each part.

In this example, the complex value Z^2 becomes:

 $(AZ+BZ)^2$ where AZ is the real part of Z, and BZ is the imaginary part. This expression is equivalent to:

 $(AZ+BZ)\times(AZ+BZ)$ and expands into:

 $AZ^2 + 2 * AZ * BZ + BZ^2$

An imaginary number can be expressed as a real number multiplied by *i*, the square root of (-1). (In other words, $i^2 = -1$.) Since BZ is an imaginary number, squaring it yields BZ² × i^2 , which is equal to BZ² × -1, or $-(BZ^2)$. And $-(BZ^2)$ is a real number.

Since AZ^2 and BZ^2 are both real numbers, we can add them together to find the real part of our solution to Z^2 . (Remember, BZ^2 is a *negative* value, so we'll be subtracting BZ^2 from AZ^2 .) We're still left with the 2*AZ*BZ term, which is the imaginary part of our solution to Z^2 .

Step 2:

The second step in self-squaring is to add the complex constant μ . In our BASIC program, AC represents the real part of this constant, and BC represents the imaginary part.

Once we've determined the real and imaginary values for Z^2 , we simply add AC to the real part of our answer, and BC to the imaginary part. Line 320 calculates the real part of our answer, and line 330 calculates the imaginary part. These become the real and imaginary values for our new Z.

We calculate the Size of our answer in line 350. The Size of a complex number is equal to:

SQR(real part² + imaginary part²)

If the Size of our answer does not exceed two, we take our new Z value and put it through our self-squaring algorithm again. Keep inserting each new Z value into the

> algorithm until its Size is greater than two, or until we've been through the algorithm 100 times.

> In the BASIC program, COUNT keeps track of how many times we've been through the algorithm. If COUNT reaches 100, the corresponding point on the screen is colored black. Other values of COUNT yield other colors. In Fractal Zoom,

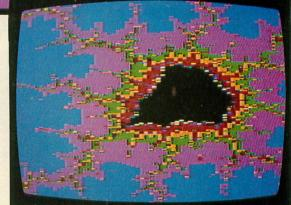


Figure 3

COUNT may range between 1 and 101. The program uses a series of formulas to convert COUNT into an appropriate color value. These formulas lie in lines 1500-1550.

These formulas expect COUNT to range between 1 and 101. Many times, however, COUNT will have a much smaller range. If we're zooming in on a very tiny portion of the curve, for example, COUNT may only range between 40 and 60. This range would only use the middle colors of our available color spectrum.

If we know the maximum and minumum values of continued on page 19




Figure 2

Graphic Arts


The Next Step in the Evolution of Software

Imagine combining the functions of Computer Aided Design (CAD), Business Graphics, free-hand drawing, and tupesetting programs into ope package. Include functions of a simple spreadsheet for data many ipulation. Add abilities of a simple word processor for text annotation in various fonts, sizes, and rotations. Mix all these features into a single package instead of "integrating" separate packages. The result is a new breed of software: Graphic Arts. The only graphic arts program available: The Graphic Artist.

The Graphic Artist is menu, macro, command, and language driven. You read correctly. Menus for beginners, commands and macros for experts. And an optional language interpreter for creating custom applications.

Support for dot matrix printers, color plotters, and laser printers is standard, of course.

Impressed? Wait until you see a demo at a dealer near you!



The Graphic Artist

Graphic Arts has finally arrived.

2002 McAuliffe Drive Rockville, Maryland 20851

(301) 340-8398

*Language \$245 additional

The Graphic Artist is a trademark of Progressive Computer Applications, Inc. 520ST is a trademark of Atari Corp.

continued from page 17

COUNT, however, we can re-scale our color formulas to work over any range. To do this, we must plot the entire Julia curve, remembering the maximum and minimum COUNT values, modify our color formulas according to these values, then re-plot the curve using the new colors.

To save a little time, we'll also store each COUNT value in a disk file. This way, we only have to compute COUNT once for each point. Once the program creates its new color formulas, it can retrieve the values of COUNT from the disk file, instead of recomputing the entire curve. These routines are in lines 502-508.

If you're plotting your curve in Graphics 8 (a two-color mode), or if your COUNT values range between 1 and 101, the replotting is not necessary and is skipped.

When the computer is done, your curve is saved to disk as a 62-sector picture file. The data you used to create the picture is also saved as a one-sector data file. The file used to store your COUNT values is erased.

You'll need 62 sectors for the picture file, and up to 246 sectors for COUNT's temporary data file.

OVERNIGHT SUCCESS

This is why Julia curves take so much time (and disk space) to create correctly. The computer must cycle through the self-squaring routine up to 100 times for every point on the screen. That's from 15,360 points for a GTIA screen, to 61,440 points for a screen in Graphics 8 (ANTIC Mode F).

We've streamlined the program to increase its speed. For example, we've removed the SQR operation from the Size routine in line 350. Now, instead of comparing the square root of the variable SIZE to two, we eliminate the square root operation, and compare it to four. The math is the same, but we've eliminated BASIC's snail-paced SQR routine.

You may also want to turn off the display screen and the ANTIC chip, which increases processing speed by up to 30 percent. If you want to turn off ANTIC, answer N at the SCREEN ON (Y/N)? prompt. If your screen is off and you want to take a glimpse of your "fractal curve-inprogress", you can re-enable the screen display by holding down the [SELECT] key. Once you release it, the screen will go black again.

If this is the first time you're using the program, you should leave the screen *on*. This way, if a mistyped program line causes the program to crash, an error message will appear. (Error messages are invisible when the screen is shut off).

THE PROGRAM

Make sure you've got *plenty* of disk space before running the program. Your picture file will require 62 sectors, and your temporary data file will need between 123 and 246 sectors. When the program is through, this data file will be replaced by a one-sector data file. This file will contain the information the computer used to draw the curve.

When RUN, the program first asks whether you want to create a fractal curve, or to load one from disk. Antic Disk subscribers will find a ready-made fractal curve on the disk, under the filename D:JULIA.

CompuServe subscribers can find the same files in the Atari 8-bit forum, Data Library 4, under the filenames JULIA1.XMO and JULIA2.XMO. (Identical .BIN versions are also available for TSCOPE users). JULIA1 is the 62sector picture file, and should be renamed D:JULIA. JULIA2 is the one-sector data file, and should be renamed D:JULIA.DAT.

If you're running the program for the first time and you don't have an Antic disk subscription or access to Compu-Serve, you'll have to create a fractal curve from scratch.

CREATING A FRACTAL

When you choose to create a fractal curve, the computer will ask you what graphics mode you'd like to use. Fractal Zoom can draw Julia curves in Graphics Mode 8 (high resolution, two colors), Graphics 9 (medium resolution, 16 shades of one color), Graphics 10 (medium resolution, 9 colors), Graphics 11 (medium resolution, 16 colors of one luminance) and Graphics 15 (ANTIC mode E, medium-high resolution, 4 colors).

Next, you'll be asked if you want to leave the screen on during processing. Again, if you're using the program for the first time, answer by typing Y.

Now, you'll be prompted for a filename for the completed image. Make sure your filename does not have an extender! For example, D:FRACTAL is an acceptable filename, but D:FRACTAL.PIC is not. If you enter an improper filename, the computer will beep and reply BAD FILE NAME, and then ask you for another filename.

Finally, you should enter values for ACORNER, BCORNER and SIDE. ACORNER and BCORNER are the real and imaginary Z values which correspond to the upper-left corner of your screen. SIDE determines the magnification value. Large values of SIDE yield smaller fractal curves, while smaller values of SIDE yield larger images. If you don't know which values to use, just press [RETURN] to use the default values printed at the bottom of the screen.

The computer will plot the fractal curve, beginning at the top left corner of the screen. When it's done, the computer will automatically save the image to disk, and a DONE message will appear. Press [START] to view the image and to begin the ZOOM routine.

DISK FRACTAL LOADING

You can load and zoom in on any fractal curve previously created with this program. Just choose the LOAD ONE FROM DISK option and type in the filename of the image to be loaded (no extenders allowed). The computer will load the picture data. It will also examine the corresponding data file to determine the graphics mode to be used and the values for ACORNER, BCORNER and SIDE. Press the [START] key to view the image.

ZOOMING

Once you've created or loaded a fractal curve as described continued on next page

above, press the [1] key, and a small frame will appear in the upper-left corner of the screen. This is your zoom window. You can move the window with a joystick plugged into port 1. You can vary the size of the window by pressing any of the number keys (0-9). The [1] key will produce the smallest window, and the [0] key yields a fullscreen window.

Fractal Zoom will take the image within the zoom window, and expand it to fill the entire screen.

Choose an appropriately sized window, move it over an interesting portion of the Julia curve, and press the joystick button. The screen will clear, and you'll be asked for a filename for your new image. You'll also be asked whether or not you want the screen display turned on.

This done, the computer will begin plotting your new fractal image, starting at the top-left corner of the screen. When it's done, it will save the picture and data to disk. You can continue zooming in on an image almost indefinitely.

NOTES & HINTS

If you own a 130XE and are familiar with its RAMdisk, you can use it to hold your temporary data files. Just change line 55 to read RAMDSK = 1 and your scratch files will be written to D8: but your picture file and the permanent data file will still be written to a floppy disk.

Fractal curves are self-similar. That is, the edge of a fractal curve viewed at low magnification will look just about as jagged as one viewed at high magnification. Until you become familiar with the program and the Julia curve you're working with, you should only use the larger zoom windows. When using the smaller zoom windows, it's too easy to "get lost" inside an unfamiliar fractal curve.

Each time you zoom, you reveal curves and squiggles too small to be seen previously. When you use large zoom windows (lower magnifications), you'll only see a handful of new squiggles. If you use small zoom windows (higher magnifications), you'll reveal so many new squiggles that your new image may be unrecognizable.

There are many Julia curves throughout the complex plane. The one generated by the default data in Fractal Zoom is only one of many possible curves. The more adventurous (and patient) users may want to enter their own values for ACORNER, BCORNER and SIDE, and search for their own Julia curves.

The most interesting parts of Julia curves seem to lie in the filaments—the tiny "hairs" that appear to grow out of the body of the curve. Zoom in on one of these for a special treat. And don't be surprised if you discover a few miniature Julia curves hiding in these filaments!

(Kudos to any programmer who finds a way to replace the self-squaring loop—in lines 310-400—with one or two mathematic equations. The equations should accept variables AZ, BZ, AC, BC and return a COUNT value. An algebraic proof of the equations must also be submitted. The best solution, in the judgement of the editors, will be published in these pages.—ANTIC ED)

Listing on page 94



Advan BASIC

***FAST:** Programs compiled; many run 5 to 20 times faster than in ATARI BASIC.

*POWERFUL: Real, integer and string variables and arrays. Only arrays are dimensioned. Real & integer may be mixed. Supports structured programming with IF THEN ELSE, WHILE, REPEAT, CASE, and multi-line IF. User defined functions and named subroutines with up to 4 arguments. 8 PM commands let you define & insert figures into PMs, auto. move them horizontal &/or vert. at rates you specify. Even auto. change displayed figures for animation effects. 3 sound commands. You can set up and auto. play tunes. Two BASIC commands for displaylist interrupts. Built-in assembler. Can access BASIC variables. Ramdisk for 130XE.

*EASY TO USE: Programs entered and edited same way as ATARI BASIC. Lines are error checked when entered. English error messages. DIR, KILL, & RENAME built into BASIC and used without effecting program in memory. RUN command compiles and executes program.

***ONLY \$49.95.** Includes backup disk, 119 pg. manual, and program which converts many ATARI BASIC programs to Advan form. Needs 1 disk drive & 800XL/XE. Free shipping in N. Amer. \$3.00 outside N. Amer. VISA/MC accepted.

ADVAN LANGUAGE DESIGNS Box 159 Baldwin, KS 66006 (913)-594-3420

ATARI is a registered trademark of ATARI, Inc.

0-41					
Son	ware	Disc	ounte	ers	SD of A
of A	meric	2	Open Sat		
For Orders	Only—1-800-	225 7629		ping on orders	over \$100 in
PA Orders-	-1-800-223-77	784	continent	al USA	
	Service 412-30		 No surcha Your card 	arge for VISA/M is not charged	asterCard until we ship
ACCESS	DATAMOST	Phone Book 520ST \$35	MICROLEAGUE	Acct. Receivables (D) \$44	
ACADEMY Typing Tutor ST\$23		Sargon III (D)\$33 HBJ	1984 Team Data Disk (D) \$16	General Ledger (D) \$44 PENGUIN Crimson Crown 520ST \$25	Battalion Commander (D) . \$25 Battle of Antietam (D) \$33 Brouktheauth in the
ACTIVISION	Alternate Reality (D) \$25 Bruce Lee (D) \$15 The Goonies \$15	INFOCOM Cutthroats (D) \$23	MINDSCAPE	Oo-Topos 520ST \$25 Transylvania 520ST \$25 PRECISION	Ardennes (D)
Great American Cross Country Road Race (D) . \$16 Hacker (D)	Zorro (D) \$19 DAVIDSON Math Blaster (D) \$33 Spell It (D) \$33	Hitchhiker's Guide	A Mission in Our	Superscript (D)\$49 PROFESSIONAL SOFTWARE	Colonial Conquest(D)\$25 Combat Leader (D)\$25 Computer Ambush (D)\$37
Master of the Lamps(D) . \$16 Mindshadow (D)	Word Attack (D) \$33	Infidel (D)\$25 Planetfall (D)	Tinka's Mazes (D) \$19 Tink's Adventure (D) \$19	Fleet System 2 WP w/70,000 Word Spell Checker (D) \$39 PRYORITY	Field of Fire (D) \$25
AMERICAN EDUCATIONAL COMPUTER Biology (D)\$16	Archon (D)	Seastaiker (D)	Tonk in the Land of Buddy-Bots (D)\$19	Forbidden Quest 520ST . \$25 Gateway 520ST Call REGENT Regent Word 520ST \$33	Kampfgruppe (D)\$37
French (D)	Hard Hat Mack (D) Movie Maker (D) Murder Zinderneuf (D)	Suspect (D)	Atari ST Tool Box Vol. 1	Regent Spell 520ST \$33 SCARBOROUGH Mastertype (D) \$23	Questron (D) \$33 NAM (D) \$25 Panzer Grenadier (D) \$25 Rails West (D) \$25
Science: Grades 5/6 (D) . \$16 Science: Grades 7/8 (D) . \$16 Spanish (D) \$16	Music Const. Set (D) One-on-One (D)	Witness (Ď) \$23 Zork I (Ď) \$23	MICO	Net Worth (D)\$44 SIERRA ON LINE Kings Quest II 520ST \$33	Reforger '88 (D) \$37 Six-Gun Shootout (D) \$25 U.S.A.A.F. (D) \$37
U.S. Geography (D) \$16 U.S. History (D) \$16 World Geography (D) \$16		01			War In Russia (D) \$49 SUBLOGIC Flight Simulator II (D) \$32
ARTWORX Bridge 4.0 (D) \$16 Strip Poker (D) \$21		Saka	ta F		SYNAPSE Essex (D) \$25 Lode Runner's
Female Data Disk 1 \$16 Male Data Disk 2 \$16 Female Data Disk 3 \$16		promise perform	ance		Rescue (D) \$19 Mindwheel (D) \$25 Syn-Calc (D) \$33
AVALON HILL Computer Title Bout (D) . \$19 Jupiter Mission 1999 (D) \$33 Panzer Jagd (D) \$19	I A THE REAL PROPERTY				Syn-Chron (D) \$26 Syn-Comm (D) \$26 Syn-File (D) \$33 Syn-Stock (D) \$26
Superbowl Sunday (D). Call T.A.C. (D). \$26 BATTERIES INCLUDED			C-100		Syn-Trend (D) \$26 TELLARIUM Amazon 520ST \$33
B-Graph (D)	The SC-100 is	• monitor cables availadesigned to work with A			Fahrenheit 451 520ST\$33 Nine Princes in Amber 520ST\$33
Degas 520ST \$26 BRODERBUND	dard earphone	jack; provides the most	cludes audio speaker a	nd stan.	Perry Mason Case of the Mandarin Murder 520 ST\$33 TRONIX
Bank St. Writer (D)\$33 Championship Loderunner (D)\$19	proven, and rat	ed as the best color mo	onitor available.	CHEROMETER STREET	S.A.M. (D)
Karateka (D) \$19 Print Shop (D) \$26 Print Shop Graphics Library #1 (D) \$16	Sold to th	9 ⁹⁵ Madnes	s Price °149	00	Stickybear Numbers (D). \$19 Stickybear Opposites (D)\$19 WINDHAM CLASSICS
Print Shop Graphics Library #2 (D) \$16 Print Shop Graphics	The second	Zork II or III (D)\$25 * All titles in stock for	Hard Hat Mack (D) \$9	Ultima I (D)\$23	Treasure Island ST \$25 Wizard of Oz ST \$25 XLENT
Library #3 (D) \$16 PS Paper Refill \$14 Spelunker (D) \$19	Realm of Impossibility (D) Seven Cities of Gold (D)	520 ST—Call for prices KOALA Light Pen w/Painter (D) .\$35	Hole in One Golf (D) \$9 Miner 2049'er (R) \$7 Monster Maze (R) \$7 Omnitrend Universe \$59	Ultima II (D)	Megafont (D)
Stealth (D)	Prices too low to advertise!!	Touch Tablet w/Painter (D)\$29.95 LJK	Omnitrend Universe II ST . \$49 Popeye (R)	SIMON & SCHUSTER N.Y. Times Crossword Puzzles Vol. 1 or 2 (D) . \$16 Spy Hunter (R) \$29	Typesetter (D)
Addition/Subt. (D) \$16 Astro Grover (R)	Ballblazer (D)\$25 Gateway Apshai (R)\$9 Jumpman Jr. (R)\$9	Data Perfect (D) \$39 Letter Perfect (D) \$39 Spell Perfect (D) \$29	Star Warrior (D)	SPINNAKER Adventure Creator (R)	Interface
Big Bird's Spc. Delivery (R)	Koronis Rift (D)	*All three titles \$89 LEARNING COMPANY Bumble Games (D) \$25 Colorasaurus (D) \$19	Action (R)	Cosmic Combat (R) \$9 Delta Drawing (R) \$9 Facemaker (R) \$9	Compuserve Starter Kit (5 hrs.) \$19 D. D. U-Print A \$54
Decimals: Add/Subt (D) . \$16 Decimals: Mult/Div (D) \$16 Ernie's Magic Shapes (R) \$7 Fractions: Add/Subt (D) . \$16	Rescue on Fractalus (D) \$25 Temple of Apshai Trilogy (D) \$25 The Eidolon (D) \$25	Magic Spells (D) \$23 Reader Rabbit (D) \$23 Word Spinner (D) \$23	Basic XL (R)	Fraction Fever (R) \$9 Homework Helper 520ST. Call Kung Fu-Exploding	Disk Case (Holds 50) \$9 Dows Jones News Retrieval Membership
Fractions: Mult/Div (D) \$16 Math Mileage (R)	FIRST STAR Spy vs. Spy (D) \$19 Spy vs. Spy 2 (D) \$19	MARK OF THE UNICORN Hex 520ST Call PC Intercomm 520STCall	MAC 65 Tool Kit (D) \$19 Personal Disk Kit 520ST \$25	Fist 520ST Call Letter Scrambler (R) \$9 Math Busters (D) \$17 Snooper Troops	Kit (5 hrs.)
Sesame St. Letter Go Round (R)\$7 Timebound (R)\$7	GAMESTAR Baseball (D) \$16 Football (D) \$16	The Final Word 520ST Call MICHTRON Flip Side 520ST \$25	Personal Pascal 520ST . \$59 Writer's Tool w/ Spell Checker (R) \$44	1 or 2 (D)\$17 Story Machine (R)\$9 SPRINGBOARD	MPP1000E Modem Cheap
Webster Word Game (D) . \$7 CONTINENTAL/ARRAYS Home Accountant (D) \$44	On Track Racing (D) \$16 HABA SYSTEMS Check Minder 520ST Call	Gold Runner ST \$25 M-Disk 520ST \$25 Mudpies 520ST \$25	ORIGIN Ultima III (D)\$34 Ultima IV (D)\$39		Microprint Printer Int \$37 Nibble Notcher \$7 Sakata 13'' Color
Tax Advantage (D) \$44 Book of Adv. Games II \$16	Haba Word 520ST Call Hippo C Compiler 520ST . \$47	Soft Spool 520ST \$25 Time Bandit 520ST \$33	PEACTREE Acct. Payables (D)\$44	Music Maestro (D) \$23 Piece of Cake Math (D) \$23	Monitor\$149
	P.O. BOX 1	11327-DEPT. A	T – BLAWNOX, I	PA 15238	

*Ordering and Terms: Orders with cashier check or money order shipped immediately. Personal/company checks, allow 3 weeks clearance. No C.O.D.'s. Shipping: Continental U.S.A.—Orders under \$100 add \$3; free shipping on orders over \$100. PA residents add 6% sales tax. AK, HI, FPO-APO—add \$5 on all orders. Sorry—no international orders. Defective merchandise will be replaced with same merchandise. Other returns subject to a 15% restocking charge—NO CREDITS! Return must have authorization number (412) 361-5291. Prices subject to change without notice. MODEM OWNERS: Type Go SDA on Compuserve's Electronic Mail to see our On-Line Catalog of over 500 software titles for Atari, Commodore & Apple.

ATARI USERS

"We are the Backup Experts!"

We specialize in backup Hardware & Software.

THE HACKER'S **TREASURE CHEST** On Disk

18 Utility Programs on disk. Each program is specifically designed to The olimity Higglam's designed to aid you in backing-up your soft-ware collection. You Will be able to duplicate disks, cartridges and cas-settes. Any one program is worth the price of all 18. It has taken us over one year to put together this fine collection on the Hacker's Treasure Chest disk. Some of the programs you will receive are: Cartridge Copy, Bootape Maker, Tape to Disk, Sector Copy, The Un-protector, Sector Disassembler, Bad Sector Finder, Modem Pro-gram...plus more. All of these programs plus 10 more on this disk. You will also receive a menu that will run basic and binary files just by will run basic and binary files just by typing the number of the program. Any file on any disk will load auto-ALL FOR ONLY

95 Plus \$2.50 Shipping Add 7% outside U.S.A

835 & 1030 MODEM **BULLETIN BOARD**

This BBS Bulletin Board system will run on any ATARI Home Computer including the XL. No costly inter-face needed. All you will need is an 835 or 1030 Modem and any disk 835 or 1030 Modem and any disk drive (printer optional). Auto Answer feature will allow you to leave the BBS running unattended. This BBS has over 25 functions including: XMODEM Upload/Down-loading, User Passwords, Full Function Message Base plus many man features. more features.

This package comes on a double sided disk, full documentation included plus a fully assembled and tested ring detector. Nothing else will be needed. BBS software and ring detector.



80 COLUMN SCREEN FOR XL & XE A MUST FOR WORD PROCESSING! Available April 1st 95

At last a sophisticated **EPROM BURNER.** Duplitec's **EPROM BURNER** will make 8k, 16, and new 32k bank-selected cartridges. We believe this is the first device ever to duplicate basic XL for the Atari.

J 30 DAY UNCONDITIONAL

GUARANTEE

Allow 6 - 8 weeks for delivery

EPROM BURNER PLUS

32K CARTRIDGE

COPIER & CREATOR

The EPROM BURNER will be shipped with two blank cartridge boards. One is for 16k and the other for bankselected cartridges. We also sell extra blank boards if needed. This **EPROM BURNER** will program 2716, 2732, 2732A, 2764, 27128 and many other popular EPROMS.

BEST of all, you can just use the copy function in your DOS to read and program Proms, without any special program (other than the device handler). No need to open a car-tridge case in order to make a copy of your favorite cartridge.

> Plus \$2.50 Shipping Add 7% outside U.S.A.

95 0



TECHNOLOGIES inc. Formerly Gardner Computing

99 Jericho Tpke., Suite 302A Jericho, N.Y. 11753

Order Business Hrs. (516)333-5805, 5807, 5808 Order Eve's. and Weekends (516) 333-5950

TERMS: We accept American Express, Visa, MasterCard and C.O.D. orders. Foreign orders must be in U.S. dollars. All personal checks allow 14 days to clear. Most items shipped within 24 hours

The 1050 DUPLICATOR IS HERE...

THE 1050 DUPLICATOR: The most powerful diskdrive copy system ever developed for the ATARI.

The only Copy System You will ever need! What will it do?

The main purpose of the Duplicator is to copy disks! You will be able to copy just about any disk! The copies you make will run on any Atari drive. The Duplicator need not be present to run your backup copies. The Duplicator is fully automatic. You need only insert source and destination disks. Custom formats will be read and in turn reproduced on the backup copy disk. Our device will reproduce any custom format or heavily copy guarded scheme, bad sectors, double sectors. 19 through 24 sector format will present no problem to the Duplicator.

► You will still have single density, density and one half, and double density. When you have a Duplicator installed in a 1050 drive that drive will be turned into true double density. You will have twice the disk storage. Your drive will be compatible with other double density drives such as The Rana Indus. Percom, etc. High speed read & write. Your disk drive will read and load all of your software, saving wear and tear on your drive. The 1050 drive now reads one sector at a time. This is slow and inefficient. With the duplicator installed you will be able to read eighteen sectors in the time it takes standard, unenhanced drives to read one.

> ► Included with every Duplicator will be user friendly disk software. A simple, menu driven program will allow you to copy all of your software. A Duplicator enhanced

software. A Duplicator enhanced drive will be a SMART drive. We plan to write many new and exciting programs that can only be run on an enhanced drive, eg. sending a copyguarded disk over the phone. Since the drive is now fully programmable, future upgrades can be made available to you on disks, should the need arise. No further hardware changes will ever be needed. The Duplicator comes with a full hardware and software guarantee.

• 149995 Plus \$2.50 for shipping and handling. Add 7% outside U.S.A. N.Y. State Residents add 7½% Sales Tax. * Dealer inquires are welcome call for quantity price quote

HARDWARE POWER

The Duplicator for The New "ST" is now available

EASY 5 MINUTE INSTALLATION

NO HARM TO YOUR DRIVE OR INCOMPATIBILITY PROBLEMS CAN EVER ARISE AS A RESULT OF THE INSTALLATION OF OUR DUPLICATOR.

IMPORTANT:

Only a hardware device like the DUPLICATOR can backup heavily copyguarded disks. Don't be fooled by software programs that claim to do this.

Fully Compatible with the XL & New XE Series.



"Our competition promises tomorrow..." We Deliver Today!

DUPLICATING TECHNOLOGIES inc. Formerly Gardner Computing



99 Jericho Tpke., Suite 302A Jericho, N.Y. 11753 Business Hrs. (516) 333-5805, 5807, 5808 and Weekends (516) 333-5950 TERMS: We accept American Express, Visa, MasterCard and C.O.D. orders. Foreign orders must be in U.S. dollars. All personal checks allow 14 days to clear. Most litems shipped within 24 hours.

VERSION SAVER

TRACK ALL YOUR PROGRAM REVISIONS AUTOMATICALLY

For those BASIC programmers who can't keep track of which version of code they're working on, we present V-Saver. Append V-Saver to any BASIC program in progress. Each modified version of your program will be saved with an incremented version number added to the filename, and the date and time will be included in the code. Works on any 8-bit Atari, with disk or cassette.

ost programmers develop a habit of SAVEing intermediate versions of a program under development. Making copies of your program every half-hour or so could prevent immense frustration and wasted time if a power failure or similar mishap occurs.

But with all these different SAVEs, it's hard to keep track of which version you are working on, or what filename to use next. Using the same name over and over is no good because sometimes it is necessary to go back to a previous version and start again. The solution: Let your computer do the work. V-Saver will keep a record of which version of your program is active, and decide what filename to use next. It will also, optionally, put a date and time stamp in the program.

TYPING THE PROGRAM

Type LISTING 1, VSAVER.LST, check it with TYPO II, then LIST a copy to disk by typing LIST "D:VSAVER.LST". Because V-Saver will modify itself each time it is RUN, be sure you have a disk copy before trying it out.

USING THE PROGRAM

After you have begun to create a new program, merge V-Saver to it by typing ENTER "D:VSAVER.LST". This will append a 12-line BASIC program to your own program in lines 31499 to 31600. As long as you don't use any line numbers in this range it will not interfere with your own program.

When you are ready to save a copy of your program type GOTO 31500 [RETURN] in the immediate mode (no line number). You will be

BY DONALD WAHL

prompted for a date and time in the following format: 09/13/85 06:00. You may also choose *not* to type in this information.

Press [RETURN] and V-Saver will modify itself to include the new date/time (if you added it) and a version number. It will then save itself, along with your program, under a new filename.

V-Saver is set up to create files called, TESTPROG.VS#, where # starts at 0 and increases by 1 each time your program is SAVEd. After 9 is reached, V-Saver will reset the version number to 0. To see the current filename and date, type LIST 31570,31575 [RE-TURN] from immediate mode.

The V-Saver program only needs to be ENTERed once and it will remain in your program until removed. It can be removed at any time by typing GOTO 31590 [RETURN] from immediate mode. When the final version of your program is ready, type GOTO 31590 [RETURN] then SAVE your program under its final name.

PROGRAM TAKE-APART

The normal mode of operation for Graphics Mode 0 is for the editor device (E:) to read from the keyboard and write to the screen using IOCB0.

By changing bit 0 of IAUX1 in IOCB0 we can force the editor to read from the screen. The net result is the same as the result of repeatedly pressing the [RETURN] key. This is often referred to as "forced read mode." V-Saver modifies itself by printing the new lines on the screen, then entering the forced read mode.

Line 31499—Protects your own program from falling through to V-Saver.

Line 31500—Establishes a Graphics 0 screen.

Line 31510—Gets date and time from user and prints it on the screen. If you don't want a date/time stamp, leave this line out. The line also clears all strings and variables which could cause problems during debugging. If you want to examine your variables after a trial run you'll have to do it before RUNning V-Saver.

Line 31520—LISTs the current file name from line 31570 on screen and

positions the cursor over the version number. Changing the POSITION 26,3 statement will allow different file name lengths. If you use 3 fewer characters in the file name, then change 26 to 23.

Line 31530—Determines the character under the cursor held in address 93, and checks whether it is numeric. The values in the range check, 16 to 25, are the internal codes for the numbers 0 to 9. You can change these to allow any range of single character numbers or letters to be used.

Line 31540—Increments the version number and stores it in the cursor save location. Resets the number to minimum value if maximum is met. If you changed the internal codes in line 31530 then put your high and low values here also.

Line 31550—Sets up forced read mode to input new lines 31570 and 31575 and starts it with POKE 842,13.

Line 31560—Stops forced read mode.

Line 31570—Saves file under new file name.

Line 31575—Date and time.

Line 31590—Establishes a Graphics 0 screen and prints the line numbers needed to delete V-Saver

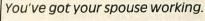
Line 31600—Prints the last line numbers and POKE 842,12 to stop the forced read mode then starts a forced read mode to actually delete V-Saver.

RENUMBER UTILITIES

If you use a renumber utility, LIST lines 31570 and 31575 to disk (LIST "D:VLINES",31570,31575). Then delete VSAVER by typing GOTO 31590. Renumber your program. Finally, reenter VSAVER (ENTER"D:VSAVER. LST) and lines 31570 and 31575 (EN-TER"D:VLINES).

Donald Wahl of Dunkirk, Maryland is making his first appearance in Antic.

Listing on page 100



The kids have paper routes.

Even the dog provides stud service for a fee.

Times are hard.

So Why is Your Computer Still Unemployed?

Let Your Atari Contribute To The Family Income

The OPPORTUNITY DISK Will Tell You How \$2.95 Plus \$1.00 Postage and Handling NYS Residents Add Sales Tax



Dept. 39, 13 White St., Seneca Falls, N.Y. 13148 \$2.50 Shipping for Orders Outside USA and Canada Atari[®] is a trademark of Atari, Inc.

Complete "No-Nonsense" New Business Program

SIMPLICITY — Intelligent, fully automatic account set-up/field definition as you enter records. Intelligent interface uses English menus/entries - no computerese.

CAPACITY — 8000 + records/disk. Up to 500 accounts. Up to 5 levels of auto account organization. Unlimited spread sheet.

SPEED — Condensed files, block I/O for fast disk I/O. ASSEMBLER speed, smart interface requires fewer time-consuming entries.

FLEXIBILITY — User directory categories, any labels, mail, auto color dot/line/bar graphs. User spread sheet/calendar/statement formats for all forms, schedules, memos. Time window. Any printer. 100 + "customized" optional integrated business modules for INV, A/P, point-of-sale, statistics at mail-order prices. Integrated ASSEMBLER chapter-length word processor pkg. with coding/decoding for ultimate privacy. Free setup help, problem solving, converting existing files from most other programs, hot-line.

800/XL/XE. One 1050 or better drive, or any drives if 2 or more. List hardware. Uses XE RAMDISK. Barebones operational demo version, \$5 (refundable). Full program \$19.95. With word processor pkg, \$39.95. Send order to: MicroMiser Inc., 1635-A Holden Ave., Orlando, FL 32809. Tel. (305) 857-6014 12-9 PM EST.

810 ON A PLATE DISK DRIVE \$100.

	Tax any
Printed Circuit Boards (PCB) w/parts	
800 Main \$10 16K RAM \$10 810 Analo	g \$10
800 Power \$5 10K 0S \$10 810 Powe	r \$15
CPU w/GTIA \$10 810 side w/DS \$40 1200 XL	\$35
800 XL \$50	
IC \$5. ea GTIA, 800 ANTIC, 800 CPU, XL CPU, POKE	Y, 6520
PIA, 6507, 444, 6532, 6810, 810 ROM C	
IC \$10. ea XL ANTIC, MMU, XL/XE OS, BASIC C, 85	
1050 ROM, 1771	
1050 ROM, 1771 Complete working 810 Less case	\$99.95
With B&C Black Anodized Case	\$120.00
With Case and Happy Upgrade	\$220.00
Field Service Manuals 800/400, 800XL or 810	. \$25. ea
For 1050, 1025, 1027, 825, 850 or 1200XL	\$20 ea
Diagnostic Cartridges Computer or Disk	. \$25. ea
⁰ P •C	3)

3283 Kifer Rd., Santa Clara, CA 95051



(T) Tape, (C) Cartridge, (D) Disk. EDUCATION

	Atari	
9.95	A0420 ATARI MUSIC I (D)	\$19.95
9.95	A0421 ATARI MUSIC II (D)	
9.95	A0422 INTRO PROG I (T)	
9.95	A0423 INTRO PROG II (T)	
9.95	A0424 INTRO PROG III (T)	\$14.95
9.95	A0425 ATARI LAB STARTER (C)	\$44.95
	A0426 ATARI LAB LIGHT MOD (C)	\$33.95
Contractory of the	A0428 SKYWRITER (C)	\$16.95
	A0429 CONVERSATIONAL FRENCH (T)	\$16.95
	A0430 CONVERSATIONAL SPANISH (T)	\$16.95
	A0431 MY FIRST ALPHABET (D)	
9.95	A0432 SPEED READING (T)	\$19.95
9.95	A0433 TYPO ATTACK (C)	\$16.95
9.95	A0435 VERBAL MODULE SAT (D)	\$29.95
0.95	A0436 SAT SAMPLE PRETEST (D)	\$17.95
0.95	A0437 MATH MODULE SAT (D)	\$29.95
9.95	A0438 TOUCH TYPING (T)	\$14.95
9.95	A0439 JUGGLES RAINBOW (D)	\$16.95
9.95	A0440 JUGGLES HOUSE (D)	\$16.95
1.95	A0442 TOUCH TABLET/SOFTWARE	
1.95	A0443 PAINT (D)	\$19.95
1.95	A0315 PILOT/TURTLE GRAPHICS (C)	\$29.95
4.95	A0316 LOGO (C)	\$39.95
9.00	A0318 ASSEMBLER/EDITOR (C)	\$19.95
9.00	A0319 MACRO ASSEMBLER (C)	\$19.95
9.00	Spinnaker	
2.95		£14 OF
4.95	A0444 LINKING LOGIC (C)	\$10.95
2.95		

CALL

312-382-5050

A0444 LINKING LOGIC (C)	\$16.95
A0445 DANCE FANTASY (C)	\$16.95
A0446 MEMORY MANOR (C)	
A0447 LOGIC LEVELS (C)	
A0448 KINDERCOMP (D)	
A0449 FACEMAKER (D)	
A0450 KIDS ON KEYS (D)	\$16.95
A0451 GRANDMAS HOUSE (D)	\$16.95
A0452 KIDWRITER (D)	\$16.95
A0453 FRACTION FEVER (D)	
A0454 IN SEARCH AMAZ THING (D)	
A0455 TRAINS (D)	
A0456 ALPHABET ZOO (D)	
A0457 AEROBICS (D)	
A0710 DELTA DRAWING (C)	
A0711 ADVENTURE CREATOR (C)	

American Educational Computer

Antonican Euseanonai compon	
A0459 VOCABULARY WORD BLDR (D)	\$16.95
A0460 GRAMMAR WRK USE SKILLS (D)	\$16.95
A0461 WORLD GEOGRAPHY FACTS (D)	\$16.95
A0462 SPANISH VOCAB SKILLS (D)	\$16.95
A0463 FRENCH VOCAB SKILLS (D)	\$16.95
A0464 WORLD HISTORY FACTS (D)	\$16.95
A0465 US HISTORY FACTS (D)	\$16.95
A0466 US GEOGRAPHY FACTS (D)	
A0467 US GOVERNMENT FACTS (D)	\$16.95
A0468 A PLUS LEARN TO READ (D)	\$24.95
A0470 A PLUS READING COMPREHENSION (D)	
A0471 COMPUTER LEARNING PAD	
A0418 BIOLOGY FACTS (D)	\$16.95
A0493 ELEM SCIENCE 3 & 4 (D)	\$16.95
A0494 ELEM SCIENCE 5 & 6 (D)	\$16.95
A0495 ELEM SCIENCE 7 & 8 (D)	

DIAA

A0680 SPELLING WIZ (D)\$1	9.95
A0681 ALIEN ADDITION (D)\$1	9.95
A0682 METEOR MULTIPLICATION (D)\$1	9.95
A0683 ALLIGATOR MIX (D)\$1	9.95

Artworx

A0738 LINKWORD LANGUAGE-SPANISH (D) \$17.95
A0739 LINKWORD LANG-FRENCH (D)\$17.95
A0740 LINKWORD LANG-GERMAN (D)\$17.95
A0741 LINKWORD LANG-ITALIAN (D)\$17.95
A0663 MONKEYMATH (D)\$15.95
A0664 MONKEY NEWS (D)\$15.95

Xerox

	STICKYBEAR							
	STICKYBEAR							
A0414	STICKYBEAR	BKST BOUN	CE (D).	 	 		\$19	.95
	STICKYBEAR							
A0416	STICKYBEAR	ABC (D)		 	 		\$19	.95
A0417	STICKYBEAR	SHAPES (D)		 			\$19	.95

	RU.	20.4	1	(1128)	1. 10	1 31	2010
RI	П	S			F	5	5

DOSINE	33
A0201 ATARI WRITER (C)	\$39.95
A0203 VISICALC (D)	
A0204 HOME FILING MANAGER (D)	\$19.95
A0206 FILEWRITER (D)	\$20.95
A0207 REPORT WRITER (D)	\$20.95
A0208 MENU WRITER (D)	\$19.95
A0209 FAMILY FINANCE (D)	\$19.95
A0210 HOME INTEGRATOR (D)	\$19.95
A0211 SMALL BUS INVENTORY (D)	\$11.95
A0212 SALESMAN'S EXPENSES (D)	\$11.95
A0214 RETAIL INVOICE (D)	\$11.95
A0215 TIMEWISE (D)	\$14.95
A0216 PEACHTREE G/L (D)	\$49.00
A0217 PEACHTREE A/R (D)	\$49.00
A0218 PEACHTREE A/P (D)	\$49.00
A0717 SYN CALC (D)	\$32.95
A0718 SYN CALC TEMPLATES (D)	\$14.95
A0672 APPT PLNR/WKLY SCHEDULE (D) \$12.95
A0673 ACCOUNTS RECEIVABLE (D)	\$11.95
A0674 ACCOUNTS PAYABLE (D)	\$11.95

Synansa

synapse		
A0534 ENCOUNTER (D)\$	14.95	
A0535 BLUE MAX 2001 (D)\$	18.95	
A0536 QUASIMODO/AIR SUPPORT (D)	16.95	
A0537 NEW YORK CITY/ELECTRICIAN (D)\$	16.95	
A0538 RAINBOW WALKER/COUNTDOWN (D)\$	16.95	
A0539 FORT APOCALYPSE (D) \$	20.95	
A0540 BLUE MAX (D)\$	20.95	
A0715 MIND WHEEL (D)\$	25.95	
A0716 ESSEX (D)\$	25.95	
Ерух		

	JUMPMAN (D)	
A0521	DRAGON RIDERS OF PERN (D)	\$18.95
A0522	SUMMER OLY GAMES (D)	\$24.95
A0523	PITSTOP II (D)	\$24.95
A0524	BALL BLAZER (D)	\$24.95
A0525	RESCUE ON FRACTULUS (D)	\$24.95
A0693	KORONIS RIFT (D)	\$24.95
A0692	THE FIDOLON (D)	\$24 05

Strategic Simulations, Inc.

ORDER

TODAY

A0601	SHOOTOUT AT OK GALAXY (D)	\$17.95
A0602	DNIEPER RIVER LINE (D)	\$24.95
A0603	SPACE COWBOY (D)	\$18.95
A0526	KNIGHTS OF THE DESERT (D)	\$24.95
A0527	FIELD OF FIRE (D)	\$24.95
A0528	FORTRESS (D)	\$22.95
A0529	COSMIC BALANCE (D)	\$24.95
A0530	IMPERIUM GALATUM (D)	\$24.95
A0531	RAILS WEST (D)	\$24.95
A0532	TIGERS IN THE SNOW (D)	\$24.95
A0533	50 MISSION CRUSH (D)	\$24.95
A0590	BROADSIDES (D)	\$24.95
A0591	COMPUTER QUARTERBACK (D)	\$24.95
A0592	COMPUTER AMBUSH (D)	\$34.95
A0593	COMPUTER BASEBALL (D)	\$24.95
A0712	COLONIAL CONQUEST (D)	\$24.95
A0713	COMBAT LEADER (D)	\$23.95
A0714	KAMPFGRUPPE (D)	\$34.95

Add \$3.00 for shipping, handling and insurance. Illinois residents please add 6% tax. Add 56.00 for CANADA, PUERTO RICO, HAWAII, ALASKA, APO-FPO orders, Canadian orders must be in U.S. dollars. WE DO NOT EXPORT TO OTHER COUNTRIES. EXCEPT CANADA. Enclose Cashiers Check, Money Order or Personal Check, Allow 14 days for delivery. 2 to 7 days for phone orders. 1 day express mail! VISA — MASTER CARD — C.O.D. No C.O.D. to Canada, APO-FPO.

COMPUT ECT •

We Love Our Customers 22292 N. Pepper Rd., Barrington, Ill. 60010 312/382-5050 to order

312-382-5050	Software Sale	
GAMES	mediano	EDUCAT

Electronic Arts

CAL

actionic Alls	
0684 DR. J & LARRY BIRD GO 1 ON 1 (D) \$2	4.95
0685 MOVIE MAKER (D)\$2	3.95
0686 SEVEN CITIES OF GOLD (D)\$2	
0687 PINBALL CONSTRUCTION SET (D) \$1	
0688 MUSIC CONSTRUCTION SET (D)\$1	6.95
0689 FINANCIAL COOKBOOK (D)\$2	7.95
.0690 M.U.L.E. (D)\$1	6.95
0691 MURDER ON THE ZINDERNUEF (D)\$1	6.95

Atari

Atari	
A0544 STAR RAIDERS (C)	\$14.95
A0545 MISSILE COMMAND (C)	\$14.95
A0546 GALAXIAN (C)	\$14.95
A0547 DEFENDER (C)	\$14.95
A0548 DIG DUG (C)	\$16.95
A0549 DONKEY KONG (C)	\$16.95
A0555 PENGO (C)	\$16.95
A0556 MILLIPEDE (C)	\$16.95
A0557 JUNGLE HUNT (C)	\$16.95
A0559 MOON PATROL (C)	\$16.95
A0560 FINAL LEGACY (C)	\$16.95
A0561 FOOTBALL (C)	\$14.95
A0562 TENNIS (C)	\$14.95
A0563 TRACK & FIELD (C)	\$29.95
A0564 EASTERN FRONT (C)	\$14.95
A0566 ADVENTURE WRITER (D)	\$19.95
A0567 STAR VOYAGER (D)	\$14.95
A0568 SARGON II (D)	\$16.95
A0569 MS PACMAN (C)	\$16.95
A0570 DONKEY KONG JR (C)	\$16.95
A0571 POLE POSITION (D)	\$18.95
Broderbund	

Broderbund

A0514 MASK OF THE SUN (D)\$	24.95
A0515 OPERATION WHIRLWIND (D)\$	24.95
A0516 SPELUNKER (D)\$	18.95
A0517 LODE RUNNER (D)\$	20.95
A0518 WHISTLERS BROTHER (D)\$	18.95
A0502 STEALTH (D)\$	18.95
A0670 CHAMPIONSHIP LODE RUNNER (D) \$	26.95
A0671 KARATEKA (D)\$	23.95

Activision

A0597	PAST FINDER (D)	\$20.95
A0598	SPACE SHUTTLE (D)	\$19.95
A0599	GHOSTBUSTERS (D)	\$18.95
A0665	HACKER (D)	\$19.95
A0666	MIND SHADOW (D)	\$18.95
A0667	MASTER OF THE LAMPS (D)	\$19.95
A0668	GR AMER CROSS CNTRY RD RACE (D)	18 95

Suncom

A0190 PARTY QUIZ (D)	\$14.95
A0193 GENL EDITION 2 (D)	\$14.95
A0194 GENL EDITION 3 (D)	\$14.95
A0195 SPORTS EDITION (D)	\$14.95
A0196 EDUCATION EDITION (D)	\$14.95
A0197 BIBLE EDITION (D)	\$14.95
A0198 ENTERTAINMENT EDITION (D)	\$14.95

Avalon Hill

A0573 TGIF (D)	\$16.95
A0574 FLYING ACE (D)	\$22.95
A0575 MIDWAY CAMPAIGN (T)	\$12.95
A0576 B-1 NUCLEAR BOMBER (T)	\$18.95
A0577 LEGIONNAIRE (D)	\$20.95
A0578 TAC (D)	\$26.95
A0579 MARKET FORCES (D)	\$14.95
A0580 PANZER JAGD (D)	\$20.95
A0604 FREE TRADER (D)	\$19.95
A0605 EMPIRE OF THE OVERMIND (D)	\$26.95
A0606 QUEST OF THE SPACE BEAGLE (D)	\$22.95
A0607 CLEAR FOR ACTION (D)	\$26.95
A0608 PARIS IN DANGER (D)	\$26.95
A0609 GULF STRIKE (D)	\$22.95
A0504 GALAXY (D)	\$16.95
A0505 ANDROMEDA CONQUEST (D)	\$16.95
A0506 COMPUTER STOCKS & BONDS (D)	\$18.95



15 DAY FREE TRIAL. We give you 15 days to try out this ATARI COMPUTER SYSTEM!! If it doesn't meet your expectations, just send it back to us prepaid and we will refund your purchase price!! 90 DAY IMMEDIATE REPLACEMENT WARRANTY. If any of the ATARI COMPUTER SYSTEM equipment or programs fail due to faulty workmanship or material within 90 days of purchase we will replace it IMMEDIATELY with no service charge!!

Best Prices • Over 1000 Programs and 500 Accessories Available • Best Service • One Day Express Mail • Programming Knowledge • Technical Support

Add \$25.00 for shipping and handling!!

Enclose Cashiers Check, Money Order or Personal Check. Allow 14 days for delivery. 2 to 7 days for phone orders. 1 day express mail! We accept Visa and MasterCard. We ship C.O.D. to continental U.S. addresses only. Add \$10 more if C.O.D., add \$25 if Air Mail.

COMPUTER DIRECT

We Love Our Customers 22292 N. Pepper Rd., Barrington, Ill. 60010 **312/382-5050 to order**

FEATURE REVIEW ADVAN COMPILER BASIC

POWERFUL NEW ATARI LANGUAGE

his is important. Advan Compiler BASIC is a spectacular new language for 8-bit Atari computers. Yes, another BASIC—but never has a language given the programmer such an effortless command of the special sound and graphics capabilities of the Atari.

Advan Language Designs' BASIC is not a compiler for Atari BASIC, like the MMG Compiler. It is an expanded BASIC with powerful new commands. I suspect that Advan BASIC will revolutionize public domain programming. It is even suitable for certain kinds of commercial software development. But most of all, Advan is the ideal language for hackers who program for the pure joy of it.

COMPILED BASIC

A compiler "translates" BASIC into machine language after you write the program, instead of "interpreting" it every time the program is run. That's what makes Advan so much faster than an ordinary interpreted BASIC. This translating (called compiling) usually involves an extra step that can often be complicated and inconvenient. But Advan BASIC has followed the lead of the ACTION! language, with a compiling step that is effortless. Programming Advan BASIC feels just like Atari BASIC. The commands and the screen editor work pretty much the same way and it is all very familiar. However, you get syntax checking with English error messages when you type in a line. When you finish the program, you type RUN. The screen goes blank while the program compiles, and then the program RUNs. If there is a runtime error you are dumped back into BASIC and the offending lines are LISTed with English error messages. Very convenient, very neat, very fast.

BUILT-IN P/M

Graphics are one of the Atari's strengths and Advan BASIC puts that power at your fingertips. For example the GRAPHICS command, in addition to its normal uses, can enable Player/Missiles and declare a custom character set. The SETCOLOR command has separate parameters for hue and luminance. No more reaching for the calculator to figure your color code.

Player/Missile graphics are supported with a command that moves

BY CHARLES CHERRY

your player for you (just specify the direction and speed), automatically changes your player to create animation (just tell it how fast to change) and can either move your players independently or synchronize them. Other commands detect collisions, create and locate your players. The PDISPLAY command lets you design your players with binary digits. For example the following fragment creates player #2 starting on 105th line of your screen.

10 PDISPLAY 2%,ADR(30),105% 20 GOTO 40 20 CODE¹¹⁴ 8 10000001

30 CODE"4,&10000001,

&01000010,&00100100,

&00011000"

40 REM the rest of the program

If you are familiar with players, you will recognize the bit map for a player that's four lines high in the shape of a V. This kind of code will be a breeze to debug.

The percent signs [%] after some of the numbers indicate that these are integers. By specifying which numbers are integers and which are real (floating point), you can make your program much smaller and faster.

More graphics power: Advan BASIC will do Display List Interrupts for you! This means you can display dozens of colors or players or character sets or almost anything else on a single screen. And nothing could be easier. Use the SETINT@ command, tell it what register, what value to put in it and when to do it. You are allowed eight interrupts, but each of them can be changed as often as you wish. This is a truly wonderful feature. Creating Display List Interrupts and changing them are things which many assembly language programmers find difficult. Promised future enhancements will do custom Display Lists and smooth scrolling. Creating these effects in BASIC will make the owners of other computers curl up and die.

Sound only gets three commands, but they allow you to play entire songs. Also, the songs play in the background during the Vertical Blank Interrupt and do not affect the rest of your program. The ASOUND command assigns the voice and a line number where the program can find coding for the music (not unlike the PDISPLAY command above). SCON-TROL starts and stops the voices independently or together. The SOUND command is the same as in Atari BASIC.

FAST AND EASY

Everyone says benchmarks are meaningless. But this time they are instructive because of the way the code is written. The benchmarks time themselves. Here are the lines of code that do it:

Every other Atari BASIC— 10 POKE 18,0:POKE 19,0: POKE 20,0 20 REM the benchmark goes here 30 SECONDS=(PEEK(20)+256* (PEEK(19)+256*PEEK(18)))/60

Advan BASIC— 10 RTIME 20 REM the benchmark goes here 30 SECONDS=TIME/60

Advan BASIC is filled with shortcuts like this. By the way, it ran my version of the Sieve of Eratosthenes in 13.8 seconds. The MMG compiler took 9 seconds, BASIC XL took 67 seconds and Atari BASIC hasn't finished yet. If that isn't fast enough, you can rewrite key routines in assembly language from within BASIC. Advan BA-SIC recognizes assembler mnemonics almost as if they were BASIC keywords. Not only is this great for people who know assembly language, but it can be a teriffic learning environment too.

Of course people use their Ataris for things besides games and graphic demos. Is Advan BASIC up to "serious" programming? It has all the commands of Atari Basic. It also has string arrays. Although strings are limited to 255 characters, string and numeric arrays can go to 64 dimensions! It supports lots of Microsoft-style string functions—including LEFT, RIGHT, MID—and search functions that find bytes and sub-strings within strings. It also has commands to insert bytes and words into strings.

COMMAND COMPLEMENT

Program control is very comprehensive. Commands include IF-THEN-ELSE, a multi-line variation IF-DO-ELSE-ENDIF, the very powerful CASE, WHILE-WEND, REPEAT-UNTIL and WAIT. If you have only used Atari BA-SIC, you won't recognize some of these, but once you have used them, you will wonder how you got along without them.

A complete complement of algebraic functions are included. So are I/O commands. Binary loads and saves are done by a special usage of the GET and PUT commands. The INPUT command can print a prompting message, and there's a variation that accepts strings containing commas. The LOAD and SAVE commands assume a disk drive, so all you have to type is LOAD Myfile. No "D:—what a relief. DOS commands which can be called directly from BA-SIC are DIRectory, KILL (delete), RE-NAME, LOCK, and UNLOCK.

If all this is not complete enough for you, Advan BASIC supports userdefined functions and named subroutines (procedures). These can pass as many as four parameters. You can build a library of your own commands, just as you would with PAS-CAL, ACTION!, or C. Advan promises that programmer's utility disks are coming soon.

The price of Advan's power is paid

in memory space and Atari BASIC incompatibility. Advan has been very clever in optimizing memory usage. But the BASIC appears to take up about 17K. On the XL and XE models, 14K of this will flip up under the operating system to give you more runtime room. On the 800 this 14K is erased. Advan is not yet recommending the language for the 800, because you have to reload BASIC after each run. I found this only a minor nuisance and recommend it heartily. Advan's built-in DOS is Atari 2.5 compatible and supports the 130XE RAMdisk. But you will not be able to use any other DOS, a disappointment to owners of double-density and highspeed disk drives.

Advan BASIC is not compatible with Atari BASIC and that is a real shame. So many good programs are waiting to be transformed by the Advan magic. Even when saved in an untokenized form, Advan programs are not the same as Atari BASIC programs. I just hope Advan produces a conversion utility without delay. Also, Advan BASIC compiles to a pseudo-code that requires a 3K runtime package. The copy protection prevents you from duplicating this package. While I sympathize with the author's desire to protect his brilliant work, I do feel that Advan BASIC must produce stand-alone programs. Advan promises an extra-cost runtime package. I hope they will reconsider and include it on the original disks.

I do not have space to detail all of the other treasures to be found in this wonderful and unique language. The Atari community owes author William Graziano a large measure of gratitude for this super creation. In today's market, it will be very hard to succeed in establishing a new 8-bit BASIC language. I wish Advan the very best. In the meantime, send away for your copy today. You will not regret it.

ADVAN BASIC

Advan Language Designs P.O. Box 159 Baldwin, KA 66006 (913) 594-3420 \$49.95, 48K disk

A

Free software from Electronic Arts.

It's easy!

Buy any of these 12 smash hits from your participating dealer between February 1, 1986, and May 31, 1986. Then just mail in your proof of purchase, \$5 for shipping and handling, and the official "Get One Free" coupon. So what are you waiting for?

In case of emergency...

If you can't find a participating dealer, you can order direct from us by telephone or mail. Just call toll-free 800-227-6703. In California call 800-632-7979. Have your Visa or MasterCard number ready. Just tell us what you want to buy, and what you want for free. It's simple. And there's a 14-day "satisfaction or your money back" guarantee on all products ordered direct.

In case your participating dealer runs out of "Get One Free" coupons, use this.

cut here

Yes! I want free software from Electronic Arts!

□ No thanks. I'm using my computer as a doorstop.

(Check one)

Apple II, II+, //c, //e	Commodore 64 & 128	Atari 400-1200 series	IBM PCjr, PC, & comp.
Dr. J. & Larry Bird Go One-On-One	Dr. J. & Larry Bird Go One-On-One	□ Dr. J. & Larry Bird Go One-On-One	Dr. J. & Larry Bird Go One-On-One
□ Archon	□ Archon	🗆 Archon	□ Archon
🗆 Financial Cookbook	🗆 Financial Cookbook	🗆 Financial Cookbook	🗆 Financial Cookbook
□ Music Construction Set	☐ Music Construction Set	☐ Music Construction Set	□ Music Construction Set
□ Pinball Construction Set	□ Pinball Construction Set	□ Pinball Construction Set	□ Pinball Construction Set
□ Seven Cities of Gold	Seven Cities of Gold	□ Seven Cities of Gold	□ Seven Cities of Gold
🗆 Archon II : Adept	Archon II : Adept	Archon II : Adept	
🗆 Movie Maker	🗆 Movie Maker	🗆 Movie Maker	
	M.U.L.E.	M.U.L.E.	
	Realm of Impossibility	□ Realm of Impossibility	
	□ Mail Order Monsters		

Please send my free software to the following address. I have enclosed the required Proofs of Purchase and \$5 (check or money order payable to Electronic Arts) to cover the cost of shipping and handling (\$7 Canadian).

□ Racing Destruction Set

PLEASE PRINT
Name Name
Address
City State Zip
Phone ()- -
Signature
Proof of Purchase: Send us the following two items: 1) the dated cash register tape or receipt showing the product you purchased, and 2) find the Command Summary or Reference Card inside the package you purchased. Cut off the part number on the back, lower-left-hand side of the card, or the product name from the front of the card. Send these two items and \$5 for shipping and handling (\$7 Canadian), along with the coupon, to Electronic Arts, "Buy 1, Get 1 Free ,"

the front of the card. Send histo the package you parenased, cut of the part funder on the back, lower/left and side of the card, of the product name from the form of the card. Send hese two items and \$5 for shipping and handling (\$7 Canadian), along with the coupon, to Electronic Arts, "Buy 1, Get 1 Free," P.O. Box 7530, San Mateo, CA 94403. This offer expires May 31, 1986. Open to residents of the U.S.A. and Canada only. Only the products listed are available for this promotion. No substitutions will be accepted.

Let's face it. Buying home software can be a risky proposition. Good software costs a lot of money. Cheap software practically rolls over and barks. But look at this. The titles listed below are Electronic Arts' greatest hits. They've all scored on the "top twenty" best-seller charts. Between them they've won over 60 product guality awards - making them the most honored products in the home software industry. Best of all, there's no longer any reason to swallow hard when you think about treating yourself to quality software. Because now you can:

Buyl, Get 1 Free.



DR. J. & LARRY BIRD GO ONE-ON-ONE" The best-selling computer sports simulation of all time "Game of the Year" - Electronic Games Apple // family, C-64 & 128, Atari, IBM PCjr, PC, and comp.



SEVEN CITIES OF GOLD" Play Conquistador in this educational adventure of history and geography. Best Role-Playing Adventure Family Computing Apple // family, C-64 & 128, Atari, IBM PCjr, PC, and comp.



MOVIE MAKER Create your own high-quality animated movies. "A masterpiece Creative Computing Apple // family, C-64 & 128, Atari.



PINBALL CONSTRUCTION SET" Build your own video pinball games. "Best Game Generator" - Infoworld Apple // family, C-64 & 128, Atari, IBM PCjr, PC, and comp.

ARCHON

ARCHON"

Like chess with arcade battle action.

'Game of the Year'

Apple // family, C-64 & 128, Atari,

IBM PCjr, PC, and comp.

IMP

Creative, Computing

LM OF



MUSIC CONSTRUCTION SET™ Composition for anyone who can point a joystick. 'Best Music Generator" - Infoworld Apple // family, C-64 & 128, Atari, IBM PCjr, PC, and comp.

RCHONI

E

ARCHON II: ADEPT

Graduate school for Archon addicts.

Even more strategy and magic.

'Best Strategy/Arcade Game

- Family Computing Apple // family, C-64 & 128, Atari.



RACING DESTRUCTION SET" Land mines, oil slicks, animated spin-outs, collisions and crashes. . the ultimate racing game ... - Computer Entertainer. C-64 & 128



MAIL ORDER MONSTERS™ New. Like an "Archon Construction Set. 'Best Construction Set'' - Family Computing C-64 & 128.



REALM OF IMPOSSIBILITY" Action and adventure in a world of Escher-like illusions. Includes a unique 2-player cooperative mode. C-64 & 128, Atari.



M.U.L.E.™ The best multi-player computer game of all time. "Best Strategy Game" - Infoworld Best Multi-Player Game' - Electronic Games C-64 & 128, Atari.



FINANCIAL COOKBOOK" Take control of your personal finances. Like a calculator, spreadsheet, and _ financial advisor combined. Apple // family, C-64 & 128, Atari, IBM PCjr, PC, and comp.



Remember—this offer is good only on these 12 products for the Apple // family, C-64 and 128, Atari, and IBM PC, PCjr, and compatible computers. No substitutions will be accepted. For details, see the accompanying coupon. For a complete Electronic Arts Catalog, send 50% and a stamped, self-addressed envelope to Electronic Arts Catalog, 1820 Gateway Drive, San Mateo, CA 94404. IBM is a registered trademark of International Business Machines. Inc. Apple // is a registered trademark of Apple Computer Inc. Commodore 64 & 128 are registered trademarks of Commodore Business Machines, Inc. Atari is a registered trademark of Atari Computer Corp. Electronic Arts. Dr. J & Larry Bird Gone-on-One. Archon. Financial Cookbook, Music Construction Set, Pinball Construction Set, Seven Cities of Gold. Archon II – Adept, Movie Maker, M.U.L.E., Realm of Impossibility, Mail Order Monsters, and Racing Destruction Set are registered trademarks of Electronic Arts.

INCOME TAX SPREADSHEET ANTIC'S ANNUAL L.R.S. SYNCALC TEMPLATE

Antic's 1984 Federal Income Tax spreadsbeet template was one of the most popular features we ever publisbed. So we asked Contributing Editor Ken Harms to prepare a 1985 IRS template as soon as the year's tax information was finalized. Now you can do your '85 federal tax on your 8-bit Atari. Requirements are: minimum 48K memory, a disk drive and SynCalc spreadsbeet software (\$49.95, Broderbund/Synapse).

ome things are inevitable. Death, taxes—and Antic's annual Federal Income Tax spreadsheet template. This issue's type-in template—and monthly disk—includes:

1985 IRS 1040 Long Form Tax Tables X, Y and Z Schedule A (Itemized Expenses) Schedule B (Interest & Dividends) Schedule G (Income Averaging) Form 2441 (Child Care Deduction) Schedule W (Working Couples)

To use the 1985 template, you'll need an 8-bit Atari with at least 48K

memory, a disk drive and **SynCalc** spreadsheet software (\$49.95, Broderbund/Synapse). You'll also need your official Internal Revenue Service 1985 tax instructions and forms.

You don't *need* a printer to benefit from this template. Just copy the figures from the screen to your printed IRS forms by hand. But if you do use a printer, SynCalc lets you enter control characters for creating special printout effects—such as boldface, underlines, double-width, boxes and arrows, page breaks, etc.

FIVE EXTRA FORMS

Five specialized additional schedules and forms—which couldn't fit into this month's Listing Section or Antic Disk—are also available on disk from the Antic Catalog by mail. See the advertisement elsewhere in this issue for details about ordering. The disk costs \$15 and contains all forms published in this issue—plus these extras:

BY K.W. HARMS ANTIC CONTRIBUTING EDITOR Schedule C (Business Income & Expense)

- Schedule SE (Self Employment) Form 2106 (Employee Business Expenses)
- Schedule D (Capital Gains) Schedule E (Rents & Royalties)

And if you can't find SynCalc at your local retailer, you can also purchase this software by mail from the Antic Catalog. This issue's advertisement for the template disk also explains a special SynCalc offer.

FINDING HELP

Even if you've never used SynCalc before, you should be able to work your way through the well-written manual in a few hours and learn enough to use the tax template. However, if you are a first-timer, you could be letting yourself in for unnecessary aggravation if you load in the spreadsheet and start working on your taxes without becoming familiar with SynCalc first.

To look for any last minute fixes, changes, or new instructions *on the template itself*, log onto ANTIC ON-LINE on CompuServe by typing GO ANTIC. And yes, your online timecharge for accessing tax preparation information is tax deductible! But please—phone Broderbund, not **Antic**, if you need help learning how to operate SynCalc.

THE TAX FORMS

You'll need the 1985 IRS tax instructions and forms close at hand. There isn't enough memory in the Atari to duplicate the forms exactly, so abbreviations are used wherever possible. The template follows the IRS line numbers, so you won't get lost.

Most of us would use the Tax Tables on pages 34-39 of the '85 IRS instruction booklet to figure out exactly how much we owe. Again, there just isn't enough room in your computer for all that information. So I use the Tax Rate Schedules on page 40which are actually the formulas from which the detailed Tax Tables are created. Figure out your Net Taxable Income on the template, and then just look up the matching Tax Table amount as you fill out your actual 1040 paper form-you'll probably find that the template results are accurate within \$5-10 of the Tax Tables, no matter what your taxable income is

But please examine your template results with great care. If you have any doubt about the accuracy of the template findings, get advice from a registered tax preparer. Data entry mistakes by users and programmer errors (even by me) have been known to occur. **Antic** and the author can't take responsibility for any mistakes that might be made in your tax payments as a result of using this template.

TAX SPREADSHEETS

Spreadsheet programs are ideal for preparing tax returns. You provide personal data such as income and deduction amounts. And then customized formulas can tell the program how to add, subtract and compute tax obligation from your data. The template in this issue does the necessary mathematics for calculating Federal Personal Income Taxes on the 1040 Long Form and the most widely used supporting forms.

Each data element or formula is en-

tered in a spreadsheet "cell" with an address—similar to the lines and columns on the tax form. As your data changes (you find another receipt, for example), go to the proper cell, type in that single piece of data, press [START] and your entire tax return begins to recalculate.

PRESS 5 TIMES: Please note that SynCalc calculates by rows or columns—so this template must be calculated at least five times. Press [START] *five times* after changing any figure.

The spreadsheet template in this issue can be re-used for many different 1985 taxpayers. Just retain a blank version on disk. Entering the personal data for a taxpayer should be the work of only an hour or so, for most returns. Save each individual's completed tax template on disk under a different filename.

This template is narrow but quite long—nearly 250 rows (SynCalc fits only 255 rows) arranged in five columns. It starts with Form 1040. Below Form 1040 are Tax Tables X, Y and Z, Schedule A (Itemized Expenses), Schedule B (Interest & Dividends), Schedule G (Income Averaging), Form 2441 (Child Care Deduction) and Schedule W (Working Couples).

These all fit on one single spreadsheet (although there are only about five rows to spare). Therefore, the totals from any calculation (income averaging, for instance) are automatically included in the 1040 Tax Due line. You *don't* have to type in any schedules or forms that you won't be using, the 1040 form will work without them. But if you type in sections that you later decide *not* to use, just don't enter any taxpayer data into those sections and they won't become part of the overall calculations.

TEMPLATE TYPE-IN

Load your SynCalc disk into your Atari and format a blank disk for data, following the instructions in the Syn-Calc manual. Press [OPTION] and type the command LOAD/SAVE for the disk FORMAT command.

(Antic Disk subscribers: You'll find this template on your monthly disk

under the filename TAX1040.SC. However, you'll need to boot SynCalc into your Atari before you can load TAX1040.SC as a template file, following the instructions in the SynCalc manual.)

In this article, I'm assuming that you're familiar with SynCalc. For instance, you should know how to start a command sequence by pressing [OPTION], how to move around within the spreadsheet, etc. Please consult your SynCalc manual when in doubt.

Before typing anything in, set all column widths to seven—except column E, which should be set to nine. Set GLOBAL FORMAT to PRE-CISION 0 (to round off cents to the nearest dollar) and COMMA (to insert commas in numbers like 1,000). To speed up data entry, issue the command GLOBAL RECALCULATE MAN-UAL. Also, set calculation to ROWS.

To simplify template entry, I've placed the IRS form line numbers in column A and the labels (text descriptions) in column B, with text overflow in column C. All figures and calculations are in columns D and E.

While entering titles in columns A and B, set FORMAT JUSTIFY LEFT. When entering the numbers and formulas in columns D and E, set FOR-MAT JUSTIFY RIGHT.

The template is separated into seven sections, one for each tax form, schedule, or table. Each section has two parts. Part A is the format setup—titles, labels, etc., with zeros [0] temporarily standing in for number and formula locations. Part B contains the formulas for that section.

I'd suggest starting at cell A1 and working down column A using Syn-Calc's automatic cursor movement. Then go to column B and enter the titles (some titles appear in column A on other forms). If a title extends past its column, just type it in—SynCalc's overflow feature handles the long material automatically. (But you need to erase each overflow cell manually if you move the title.)

You might consider typing Part A of one section first, then Part B. And then test that section before proceed-

ARE YOU LOOKING FOR A DRIVE...

That is fast, quiet, reliable? That has a built-in printer interface? That holds 360 KBYTES of information? That is compatible with Atari® 400, 800, 600XL, 800XL,1200XL and 130XE computers?

THEN, THIS IS THE "ONE"."

Single or double density (software selectable).

THE "ONE"

- Single or double-sided (software selectable).
- Direct drive motor.
- Printer interface built-in.

FREE "TOPDOS." I30XE SUPPORT WITH:

- Standard 64K RAM disk.
- Expanded 78K RAM disk.
- Special 90K buffer for one pass disk duplication with only one drive.

WISE DENSITY

 Automatic selection between single density, double density, and double-sided double density.

AUTO RAM DISK INITIALIZATION FOR ATARI 130XE.

*ASTRA SYSTEMS, INC.

2500 South Fairview/Unit L Santa Ana, California 92704

*Atari is a reg. trademark of Atari Corporation.

Call (714) 549-2141

INCOME TAX

continued from page 33

ing to next section. Reading from the left, Part A of each section starts with the SynCalc row number. (*DON'T* type in these row numbers.) The tax form line numbers are under the dashes for column A. You *must* enter all numbers and formulas in the exact cells shown—otherwise the template won't work.

Here's a data compression tip: Syn-Calc uses 16 bytes to store every number. Text entries take only four bytes, plus one byte per character. Unless you will use a number in a calculation, make it a text entry. On this template, all form line numbers must be text. Start each entry with a quote ["] or you'll run out of memory.

The last step in Part A is to enter all the zeros and FORMAT \$ the indicated cells. The zeros "hold open" the cells for formulas and values that will come later. All the zeros are in columns D and E. As you enter them, use this undocumented tip: the /K command toggles automatic cursor movement on and off! One more tip: In a SynCalc menu you can use the cursor arrows without holding down [CONTROL].

FORMULA TYPE-IN

Now that the template format is typed in, use Part B of each section to type in cell formulas. The listing shows each cell address, followed by the entry. DON'T type the cell addressessuch as E169-shown in the first three or four spaces at the left. Instead, go to that spreadsheet cell and type in the formula, typing over the spaceholding zeros you entered earlier. A formula element like E179 is not text-type it as "+ E179" so that Syn-Calc will know it's a numeric entry. As you enter each formula, protect it with a /FO (Formula Protect Entry) so you won't accidentally write over it.

TIPS & TRICKS

Because this template pushes SynCalc to its limits, in order to get everything working properly you'll probably need to use at least some of the advanced spreadsheet operation techniques described below: The seven template sections barely fit onto a single spreadsheet. As you work on a template, SynCalc occasionally wastes a few cells and may give you the famous ERROR 100 NOT ENOUGH MEMORY message. If this happens, immediately SAVE the file *properly*. Now ERASE memory with the /E# command and then reLOAD the file. This SAVE/ERASE/LOAD process automatically does the "garbage collection" to delete unnecessary entries.

You'll need to pull a few tricks to squeeze in some of the longer cell formulas—such as the one in cell E71. First of all, don't type spaces between words. Even more important, leave out words like THEN, ELSE or LOOK-UP when you first type in the formula. Then press [RETURN] and you will get the SYNTAX ERROR message because of your missing words. Now go back and use the [CONTROL] [IN-SERT] keys to enter the missing words in their proper places. If you use this method, SynCalc lets you put an "illegal" number of characters into a cell. The final characters will be pushed off the screen, but they're still in memory. (There are limits, of coursedon't insert more characters than you need to.)

The next three paragraphs are primarily for experienced SynCalc users:

The Tax Table formulas use Syn-Calc's absolute address braces, [] to COPY material to cells E74 through E78, and then edit the table references. There wasn't enough space to absolute the LOOKUP table.

The following shortcut will cut typing time substantially: Enter cells E87 through E95 (or COPY and patch) and then COPY the entire block to E103 and then to E119. Be sure that the copied formulas refer to the correct spaces by moving the cursor to each cell and pressing [RETURN] to edit.

Just for your information, the formula in cell E172 illustrates multiple IFs, each with multiple conditions. SynCalc allows linking many conditions by AND or OR. Always put the conditions between the IF and the THEN. Place the next IF after the ELSE. These linked IFs and conditions give you the logic power needed to handle almost any problem.

WRAP-UP

After the complete spreadsheet template is typed in correctly, SAVE a blank copy under a name like BLNK1040 before entering any taxpayer data. Calling up the blank will let you do returns for many different taxpayers—just SAVE each return with a different filename.

Best of luck. Here's hoping that this year you get your biggest refund ever. And don't forget to deduct a portion of the cost of your computer, SynCalc and the tax template.

SYNCALC

Broderbund/Synapse Software P.O. Box 12947 San Rafael, CA 94913 (415) 479-1185 \$49.95, 48K disk

Antic Contributing Editor Ken Harms recently became president/ CEO of MedicAlert after a lengtby tenure as Finance/Administration Vice President of the American Cancer Society California Division.

Listing on page 108

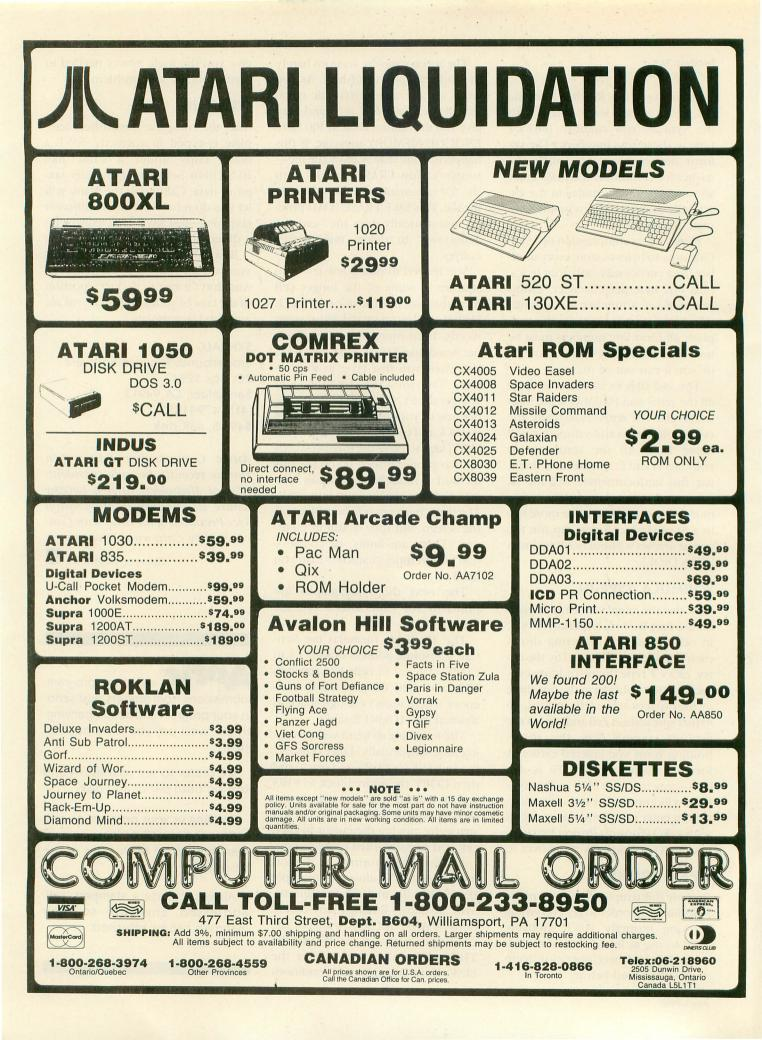
A

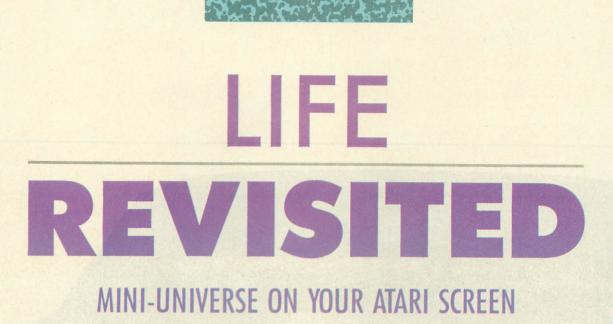


We prefer to see your listing and text on both *paper and disk.*

Sending us your program on cassette is also okay. But please put program copies on *both* sides of the cassette.

Always include a stamped, selfaddressed envelope so your materials can be returned.





Life is a classic computer simulation in which "cells" live and die according to a set of mathematical rules. These cells form fascinating and sometimes beautiful color patterns that continue changing—perhaps forever. This BASIC listing works on all 8-bit Atari computers with disk or cassette. A joystick is required.

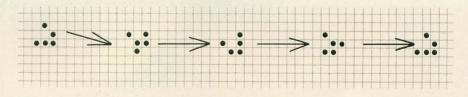
ife," as philosopher Thomas La Mance said, "is what happens while we're busy making other plans." But to the computer user, **Life** is something altogether different. William Poundstone, author of *The Recursive Universe*, calls this mathematical computer simulation "a video kaleidoscope—the Life screen is a world unto itself. It has its own objects, phenomena and physical laws. It is a window onto an alternate universe."

LEGEND OF LIFE

The Life game, created in 1970 by Cambridge mathematician John Horton Conway, was introduced to the world by Martin Gardner's column in the February, 1971 issue of Scientific American magazine. The program has had a cult following ever since and holds a place in history as one of the earliest achievements in both computer gaming and artificial intelligence.

Without mention of Massachusetts Institute of Technology computer wizard Bill Gosper, the history of Life would be incomplete. Conway offered a \$50 prize to the first person who could prove or disprove that a population could grow without limit. In the early '70s, Gosper zealously hacked Life on a PDP-1 computer for 18 months, to the point of believing continue growing, dying and multiplying forever.

Some computer hackers found fantastic philosophical and mathematical implicatons in Life. They would experiment idly with different patterns. A Star of David on screen multiplied and then died after 247 generations. A crucifix lasted just 121 generations. Did this reflect Judaism's earlier lineage? The MIT whiz-kids experimented with spaceships and



it could potentially generate life itself.

"It could run off and do something incredibly random," Gosper later told Steven Levy, author of *Hackers*. Obsessive tinkering with Life was virtually the beginning of U.S. research into what would later be called Artificial Intelligence. MIT Life hackers would sit mesmerized, staring at the pulsating screen, wondering if Life would

PROGRAM BY CHARLES JACKSON ARTICLE BY GIGI BISSON swastikas, stars and "stoplights" (patterns that would flash on and off repeatedly), searching for the meaning of Life. Gosper imagined a super computer dedicated to Life. In his hypothetical world of computer Darwinism, only the fittest cells would survive against impossible mathematical odds. After billions of generations, he theorized, the computer might create intelligent lifeforms.

Today, Life is a public-domain program you can play on an Atari computer in your own home, instead of continued on page 40



THE ST COMPUTER LINE FROM ATARI.

IT'S LIKE GETTING THE POWER AND SPEED OF A FERRARI® FOR THE PRICE OF A FORD.

When Atari introduced the 520STTM, we set the personal computer industry on its ear.

Nobody had ever produced a machine so powerful and technically advanced for such an incredibly low price. Nobody but Atari has done it yet.

The competition was stunned. The critics wrote rave reviews. And consumers were ecstatic.

We could have rested on our laurels, but we didn't.

Instead, Atari extended the ST concept to a new computer called the 1040STTM.

The amazing new 1040ST is even more powerful than the 520ST and years ahead of all the competition at almost any price. The only question in

Read part for the	ATARI ® 1040ST *	COMMODORE ® AMIGATM	IBM® PCAT™	APPLE® Macintosh TM	APPLE IIC®
Price	\$999	\$1795	\$4675	\$1995	\$1295
CPU Speed MHz	68000 8.0	68000 7.16	80286 6.0	68000 7.83	65002 1.0
Standard RAM	1 MB	256K	256K	512K	128K
Standard ROM	192K	192K	64K	64K	16K
Number of Keys	95	89	95	59	63
Mouse	Yes	Yes	No	Yes	Optional
Screen Resolution (Non-Interlaced Mode) Color Monochrome	640 x 200 640 x 400	640×200*** 640×200***	640×200 720×350**	None 512 x 342	560×192 560×192
Color Output	Yes	Yes	Optional	None	Yes
Number of Colors	512	4096	16	None	16
Disk Drive	3.5"	3.5 "	5.25 "	3.5″	5.25 "
Built-in Hard Disk (DMA) Port	Yes	No	Yes	No	No
Midi Interface	Yes	No	No	No	No
# of Sound Voices	3	4	1	4	1

Atari 520ST with 512K RAM, \$799.

Connects to standard color TV. For RGB color monitor add \$200.
 With optional monochrome board (non bit-mapped).
 Interlace Mode – 640x400.

Ferrari is a registered trademark of Ferrari Italia SpA and Ferrari of America, Inc. Ford is a registered trademark of Ford Motor Company, IBM and POAT are registered trademarks of International Businessy. Machines Corp. Commodore and Amiga are trademarks of Commodore Electronics LTD. Apple, Apple IIc, and Macintosh are trademarks of Apple Computer, Inc. Atari, 520ST, 1040ST, and ST are trademarks of Atari Corp. 1986 isn't which company to buy a computer from, but which computer to buy from Atari. At \$799, the

ST NED V.O. 30

520ST gives you 512 Kbytes of RAM, a high-resolution monochrome monitor, 2-button mouse, and 3.5" disk drive.

At \$999, the 1040ST gives you 1024 Kbytes of RAM, an ultra high-resolution monochrome monitor, 2-button mouse, and a built-in double-sided 3.5" disk drive, plus built-in power supply. Both the 520ST and the 1040ST can be connected directly to your own color T.V. Or you can add an Atari RGB color monitor to get the sharpest, most colorful images possible. Add \$200 for color monitor.

It's simply a matter of choosing which model best fits your needs.

And whether you choose the 520ST or the 1040ST, you'll be getting the power and speed of a Ferrari for the price of a Ford.

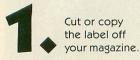
In fact, you'll save hundreds and in some cases thousands of dollars over comparable computers. Which is why consumers are still ecstatic. Why the critics are still writing rave reviews. And why the competition is still stunned.

JLATARI° POWER WITHOUT THE PRICE."

ATTENTION!

SUBSCRIBERS WHO WANT TO CONVERT TO A DISK SUBSCRIPTION

Follow these steps:





Tape or staple the label to the disk subscription form, "THE ACTION EDITION," in the magazine.



Mail in the new form.

Antic will bill the difference to you personally or charge your Visa or Mastercard. Please indicate which you prefer on the disk subscription form.

LIFE REVISITED continued from page 37

requiring an MIT computer lab. You may find, alas, that Life is pretty dull stuff by 1986 standards. Or, you might go Conway, Gosper and the MIT hackers one better, and create a pattern that multiplies and lives and dies and mutates into a more complex form—computer life itself.

CREATING LIFE

Life is more like a lava lamp than a game. The player is virtually nonexistent. Life simply plays itself like a self-perpetuating game of computerized cellular solitaire.

The core of Life is a growing, dying population of "living" computer organisms. Think of this as a metaphor for a colony of micro-organisms multiplying and dividing under a blown-up electronic microscope display.

To create Life, type in Listing 1, LIFE.BAS, check it with TYPO II and SAVE a copy before you RUN it.

When the program runs, a blinking asterisk [*] cursor will appear on screen. Using your joystick, move the asterisk to the section of the screen where you want to place the first cell, and press the trigger. The cell will look like an X. To erase any X, move the asterisk on top of it and press the trigger again. The X won't be visible until you move the asterisk away from it with the joystick.

Continue doing this to create a pattern of cells onscreen. You might try a box formed of four sets of clusters of three cells each, or a crucifix composed of six cells—just about any two-dimensional shape can be used. The fewer cells you use, the faster the pattern will regenerate and grow. Watching a pattern made of 35 cells, for example, will be about as exciting as watching grass grow, and not much faster.

The fun here is in discovering which patterns will mutate and multiply—and which patterns will die after a few short generations. The shape that Bill Gosper invented, the Glider, will actually "glide" accross the screen, and return for many generations. The Glider is a simple "V" pattern composed of five cells. A hexagon formed from six cells is a "stable form"—once created, it will never change.

Unlike the complexities of real life, simulated Life has but three simple rules. Each move (or "generation") changes the pattern of cells according to these rules. The generations will alternate colors between gold and black cells on a blue screen.

1. The rule of death—A cell with four or more adjacent neighbors dies of over-population. A cell with one or zero adjacent neighbors dies of loneliness. In this version of Life, cells will also die if they hit the edge of the screen.

2. The rule of survival—If a cell has two or three cells for neighbors, it lives to the next round.

3. The rule of birth—If exactly three neighbors are adjacent to an empty cell-sized space, a new cell will be born.

Your Atari will follow these rules and do all the necessary calculations for you in a matter of seconds. Without the computer's help, you would be required to tediously figure out all possible birth and death combinations for each cell on the screen. When the computations are completed, the computer moves on to the next generation of the cell colony, and a new pattern appears.

This continues—perhaps for only a few more generations, perhaps forever—until the entire cell colony dies, or you get tired of the everchanging display and turn off the computer.

RECOMMENDED BOOKS

WHEELS, LIFE & OTHER MATHEMATICAL AMUSEMENTS by Martin Gardener W. H. Freeman, 1983

HACKERS, by Steven Levy Anchor Press/Doubleday, 1985

THE RECURSIVE UNIVERSE by William Poundstone Morrow & Co., 1984

Listing on page 97

A



DO YOUR '85 TAX ON THE ATARI 1985 Federal Income Tax SynCalc Template \$15 (as seen in this issue of Antic) INCLUDES: IRS 1985 Long Form 1020, with Tax Tables, 1985 Schedules A, B, C, D, E, G, SE, W. Forms 2106, 2441. (Requires SynCalc program and 48K Atari with Disk Drive) Tax Template \$15 TX001 Tax Template and CALL Antic at (800) 443-0100, ext. 133 (Continental USA and Hawaii). Pay with VISA or TO ORDER: imenial USA and Hawall). Pay with VISA of MasterCard. (Note \$3 shipping per title, or \$5 per set. Californians add 6/2% sales tax. Capadian order: require a \$40 chinaina So per ser. Comornians and 07278 sales to Canadian orders require a \$10 shipping WRITE Antic at 524 Second Street, Dept. and handling fee. APPS, San Francisco, CA 94107. INCLUDE name, address, daytime phone NCLUDE name, dadress, daytime phone number, product and quantities. Be sure to add \$3 shipping per title or \$5 per set. Californians add 61/2% sales tax, Canadian orders require a sta shipping and bay orders require a \$10 shipping and han-orders require a \$10 shipping and han-dling fee. Please allow 2-3 weeks for doliverst delivery. 524 Second Street, Dept. APPS San Francisco, The ATARI Resource CA 94107

Cincological Constrained on the second secon

YES! An Atari 1030 Modem guaranteed to work with your Atari Computer can be yours all you need is at least 16K and a telephone line—you don't even need a disk drive.

The Atari 1030 Modem is an easy to use, high tech, high quality modem which automatically uploads to your Atari Computer.

And, with a disk drive you

can take advantage of the disk communication software (included at no extra cost). This free package also includes introductory subscriptions to Compuserve (access to hundreds of free programs) and Dow Jones Retrieval Services at no additional cost.

> Cut it out! Don't wait! Act now! Take advantage of this incredible offer—Atari quality at a lower price than any other modem!

NO INTERFACE REQUIRED

ATARI 1030

Send coupon to: ADD-ON Systems • 524 2nd St., San Francisco, CA 94107

YES! I want this extraordinary communications value! I'm ordering now so I can receive: • 1 ATARI 1030 300 baud modem with built in software • Free Introductory Time on: Dow Jones, Compuserve • Disk Communications Software

The suggested retail value is \$199.95 MY PRICE IS ONLY \$59.95. Send me ______ number of packages at \$59.95 per package to:

Name Address

City

Zip

State

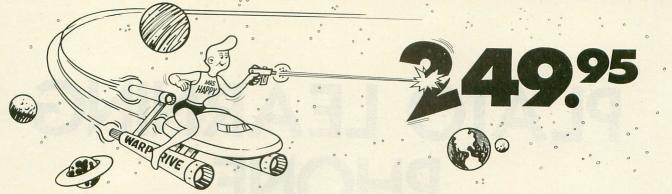
Expires

Credit Card Orders Only Call Toll Free (800) 443-0100 ext. 133

California residents add 6½% sales tax. Add shipping charges of \$2.75 per modem. Canadian residents please send U.S. dollars . Allow 2-4 weeks for delivery. Prices subject to change without notice. Delivery subject to availability.

ID#

ATARI DISK DRIVE OWNERS . . . HAPPY BLASTS RETAIL PRICE—ORDER TOLL FREE!



THE FAMOUS HAPPY ENHANCEMENT NOW ONLY \$149.95 for 1050 order number HC1A, for 810 order number HC8A

Makes your disk drive read and write faster, and allows you to execute the HAPPY WARP SPEED SOFTWARE. Available only for ATARI 1050 and 810 disk drives. 1050 version allows true double density plus the original single and enhanced density. PRICE INCLUDES WARP SPEED SOFTWARE BELOW, installation required.

HAPPY WARP SPEED SOFTWARE REV 7 (not sold separately)

Includes the famous HAPPY BACKUP and COMPACTOR which are the most powerful disk backup utilities available for your ATARI computer, plus MULTI DRIVE which allows high speed simultaneous reading and writing with up to 4 HAPPY ENHANCED drives, plus SECTOR COPIER which is the fastest disk copier that supports the 130XE RAMDISK, plus the WARP SPEED DOS which improves ATARI DOS 2.0s to allow fastest speed, plus HAPPY'S DIAGNOSTIC which allows comprehensive disk drive testing.

HAPPY 1050 CONTROLLER \$64.95 order number HC2A

For use with HAPPY ENHANCED 1050 disk drives only. Allows easy access to HAPPY 1050 slow and fast speeds and ultimate control of disk drive write protect, including writing to disk back side and protecting valuable data disks. Printed circuit board has switches and write protect indicator LED, installation required.

GET YOUR FAVORITE HIGH SPEED DOUBLE DENSITY DOS

Both of these disk operating systems support the fastest speed with both HAPPY 810* and 1050, and with HAPPY 1050 you get true double density. WARP SPEED DOS XL is HAPPY's own version of OSS DOS XL, and includes. under cartridge, under ROM and AXLON RAM disk version, and is order number HC4A at \$29.95. TOP DOS version 1.5 from ECLIPSE SOFTWARE has more menu driven features, operates in all three densities, supports the 130XE RAMDISK, and is order number HC6A at \$39.95. *Note: 810 requires upgrade below.

810 VERSION 7 UPGRADE \$49.95 order number HU3A -XXXX

Allows older 810 HAPPIES to use newer software. Includes custom plug in IC and rev 7 WARP SPEED SOFTWARE. Same price for all HAPPY 810s registered or not. When ordering replace XXXX in part number with the serial number of your HAPPY COMPUTERS manufactured 810 board, or with a 2732 or 2532 which corresponds to the EPROM part number in your HAPPY 810 socket A102 of your side board modified HAPPY (not made by HAPPY COMPUTERS), installation required. Upgrade not needed for new 810 HAPPYS and serial number over 8000.

SUPER PACKAGE SPECIALS

Get a HAPPY 1050 ENHANCEMENT and CONTROLLER and WARP SPEED DOS XL for just \$199.95 order number HS5A, or get the same with TOP DOS 1.5 instead of DOS XL for just \$214.95 order number HS7A. If you already have the 1050 ENHANCEMENT you can get the HAPPY 1050 CONTROLLER and WARP SPEED DOS XL for \$74.95 order number HXL9A, or get the HAPPY 1050 CONTROLLER and TOP DOS 1.5 for just \$84.95 order number HTD9A. For other specials and dealer pricing call (408) 779-3830.

All prices include UPS shipping in USA, add \$10.00 for shipment outside USA. California residents add sales tax. No extra charge for credit cards or COD, VISA or MASTERCARD accepted. Our toll free number is an order taking service, not our line. To ORDER ONLY call (800) 538-8157 outside California, or (800) 672-3470 inside California, ask for extension 817 and have your credit card, part number and quantities ready. Toll free hours 6 am to 12 pm Mon.–Fri., 8 am to 8 pm Sat. & Sun., Pacific Time. For answers to questions call HAPPY COMPUTERS at our number below. Office hours 9–5 Mon.–Fri. Pacific Time.

HAPPY COMPUTERS, INC. * P.O. Box 1268 * Morgan Hill, CA 95037 * (408) 779-3830

PLATO LEARNING PHONE

Hands-on review by an 8th grader

Reviewed by VALENCY HARMS

When Atari's long-awaited **Learning Phone** cartridge for the Plato online service finally arrived at **Antic**, the editors decided they wanted a student user to write this review. Luckily for me, my name popped up and I got to use Plato for quite a few hours.

I'm fairly typical of the potential Learning Phone user. I'm in the 8th grade, not a hacker but a frequent computer user (especially all the new games) and with pretty good grades. And as a female, I break the malesonly stereotype of many computer users.

Developed over many years by the Control Data Corporation, Plato is the largest educational online service in the world. Over 200,000 hours of courseware covers topics such as languages, mathematics, computer science, physics, social science, etc. The catalog lists several hundred titles ranging from the elementary (Addition & Subtraction) to way beyond me (Numerical Quadrature Methods).

(Plato Rising, by David and Sandy Small in the July, 1984 issue of Antic, provides nearly seven pages of detail about Plato's structure, contents, technology and history.—ANTIC ED)

The Atari is one of the very few per-

sonal computers that can connect with Plato. You need any 8-bit Atari computer and any Atari-compatible modem (300 or 1200 baud)—along with the Learning Phone cartridge that makes the Atari work like a Plato terminal. A printer is handy for printing out instructions.

And you'll need a major credit card in order to take advantage of the free 1-year subscription and 1-hour connect time (\$32.50 value) that comes with the package.

Of course you also need a telephone to connect to all those programs on CDC's big computers in Minneapolis. In our family that was a problem. Imagine me telling my three sisters that they couldn't use the phone for a few hours because I was Platoing! If someone picks up the phone, you'll be disconnected. If you have call waiting, notify the phone company to disconnect it or suffer disconnects every time someone calls you.

Educational programs always seem expensive. Purchased programs cost \$20-40 each. Plato costs \$25 per year plus a user cost of \$7.75 for each hour online. In my area, the phone call to the Plato access number costs an additional \$6 per hour. That comes to \$13.75 per hour—more than enough to quickly break my babysitting income!

Unfortunately, Plato isn't available until after 6 pm on weekdays. That means that I can't use it in my study time right after school. But it can be used just about all day on weekends and holidays.

I found that connecting the modem was simple and fully explained in the manual. Logging on was also easy to do and to remember—the manual was excellent on this topic.

Selecting programs was also fully explained in the manual, complete with pictures. The simple main menu included Plato Programs, Electronic Mail, Graphics Design, User Information, Text Processing, File Management, Reference Aids, and Other Features. Whew! Simple commands let me explore many sub-choices easily. (I was disappointed to find that the "terminal tickler"—an online joke wouldn't work for me.)

Although it was easy to select a program, I found that some of the titles were misleading. For instance, I chose That's Entertainment and what to my continued on page 46

WHERE'S THE **ANTIC CATALOG?**

WHERE'S THE ANTIC CATALOG?	NEW ST PRODUCTS
	RIL BLE CTS
Computer Advantures Sneet Previews Unima IX: Content of the Stand Adventure Programs Adventure Stand	
Start Assembly language FREE Inside IO Type-in Program	
MT X 5 by JD Caston 5. ME Cultorison Tirz in Sartin 53 Thinks STORE 10 Stormas 3 wide The Sources	

It's not gone, it's just getting better.

Don't worry, we'll be back soon. From now on, each quarter we will deliver a catalog that is chock full of new and classic titles. Like never before, Antic is paving the way towards an edge-of-the-art software frontier-bringing you the latest in some of the world's hottest and innovative Atari XL/XE and 520ST software.

We figured you might be curious about some of the new products to be unveiled in the next catalog. So, like good worker bees, we snuck a peek into the product development department and this is what we found.

THE FIRST GEM-BASED SPREADSHEET FOR THE 520ST.

A-CALC, By Kuma, is a multiple-window high-performance spreadsheet with ST/GEM features, for \$59.95.

3D GRAPHICS ARE AS EASY AS CLICKING A MOUSE.

CAD-3D, by Tom Hudson, will create, view and animate 3-dimensional solid or wire-frame objects (with or without hidden line removal) and save them to disk. With multiplepoint light source modelling in color! \$49.95.

CROSSTALK™, WATCH OUT! ST TELECOMMUNI-**CATIONS POWER IS HERE!**

FLASH is to the 520ST as CrossTalk is to the IBM PC. But there's one big difference. FLASH is a programmable terminal package with a host of ST/GEM features (including DEC emulation and Compuserve graphics). But then, it was

designed with the ST owner in mind. Totally automate your telecommunications workstation for only \$39.95.

XL/XE OWNERS GET A SEEMINGLY ENDLESS SELECTION OF NEW AND CLASSIC TITLES. Over 100 to choose from!

BULLETIN BOARD CONSTRUCTION SET-NOW FOR EVERY MODEM

Now, for 1030/XM301 and MPP modem owners-complete with all of BBCS 2.0's features. Use your imagination to build the ultimate personalized BBS. \$24.95.

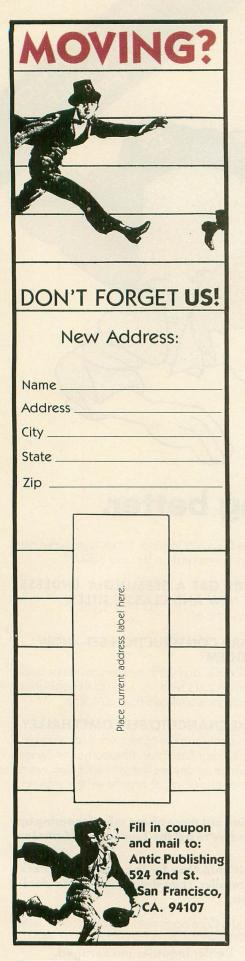
DON'T MISS THE CHANCE TO SEE COMET HALLEY.

Pinpoint the exact location of the comet with Antic's powerful Halley Patrol, by Jeff Mehlman (the author of Space Base). A software must for anyone with an XL/XE who wants to be a part of meteorological history in the making. \$17.95.

If you want to find out more about what's coming up in the spring, be sure to get the June issue of Antic (on sale May 1st).

If you can't wait until May for the new titles, check with your local retailer. They should be on your dealer's shelves soon.

Oh... if you need a Catalog to hold you over, call or write Antic Catalog, 524 Second St., San Francisco, CA 94107. (415) 957-0886. Dealer inquiries encouraged. CrossTalk is a trademark of Microstuff.



education

continued from page 44

wondering eyes should appear but a screen talking about Foreign Military Sales! And I hadn't even called the Pentagon!

Once into the programs, I found that some were more difficult than others. When I tried Factoring Quadratic Polynominals, I first tried to read the introduction. Unfortunately, it had yet to be written. At least, it was simple to back out—just press [SHIFT] [START] [S]. This set of keys was often used when I got bored with a program, or found out that the program I had selected was wrong for me.

I also used the Graphing Linear Equations set of programs. I liked them but found that using the same formula over and over was quite boring. I tried an English lesson on semicolons; it was very educational. Lots of the writing was script—fancy but illegible on our monitor. All in all, this was a good lesson with good content, but it got boring after a while.

On the 300 baud modem Antic loaned us, Plato's slowness made some programs boring. Letters echoed to the screen even slower than I type—and that's slooow! (Dad says Plato is as fast as most terminal programs, but that I had been spoiled by Atari's fast responses.) Plato's special graphic characters were painfully slow.

I tried a text file named Computer Notes and read on and on about Plato's disk file organization. Maybe it was useful for some but it was based on CDC's weird 6-bit bytes rather than the 8-bit bytes used in the rest of the world.

One of the harder problems I had to surmount was translating Plato's special command keys like [LAB] and [DATA] into Atari keystrokes. Most were simple, such as [START] [L] for [LAB]. Some were more difficult— [MICRO] was the Atari inverse video key, for instance. Then I had to remember to use [SHIFT] with some of the commands, and special character keys for mathematical and geometric commands. Looking up these keys in the manual took lots of time. Perhaps putting little labels on the keyboard would have helped.

The Plato games were mostly fun, once I got used to no color, no sound, no animation and only primitive graphics. The unique and most enjoyable part of the games was playing with other players. All players could see the same screens and talk to one another, yet take independent action. I had a problem learning the more difficult games (Moria and Empire) and found it impossible, at first, to talk and play. David Lepage of the Izbug users group tried to teach me Empire but I couldn't figure out how to talk back. Thanks anyway, David! Later, I read and practiced more and found the multiple player teams most fun-we had players from around the entire country.

There is much more to Plato than I have space or energy to describe. I didn't try all the programs (no one could!) or the electronic mail, text processing, graphics design and file management. Special features such as zooming in on a part of the screen seemed like fun too. Despite the drawbacks for the beginner, I found Plato a good learning source for kids and adults alike. I am sure that it would improve my grades. Since I was only testing Plato, I have to give it back. But my birthday is coming up really soon...

LEARNING PHONE Atari Corp. 1196 Borregas Avenue Sunnyvale, CA 94086 (408) 745-2000 \$24.95, 16K cartridge

With this professional writing debut of Valency Harms, the Harms clan from Danville, CA becomes the first family to have three members published in Antic.

starting out

NEW OWNERS COLUMN Lesson II: BASIC commands

by DAVID PLOTKIN

New Owners Column, which began in our last issue, will teach you how to program in BASIC on Atari 8-bit computers like the 800XL and the 130XE. To start out, you don't need to know anything more than how to turn on your computer. David Plotkin, the author of this series, is a chemical engineer and a longtime Antic author/programmer_ANTIC ED

In this month's lesson, you will start to learn the essential concepts you must understand before you can write your own programs in BASIC. Now is a good time to take a look at a BA-SIC program listing, if you have never done so. You will find quite a few BA-SIC listings in the Software Library section of Antic, including the demonstration program that is part of this month's column. Just as a reminder, when you see "D:FILE-NAME" in reference to a file on your disk, you should replace the word FILENAME with the name you picked for your file when you SAVEd it.

STRUCTURED BASIC

Probably the first thing you will notice about any BASIC listing is that each line begins with a **line number**. (NOTE: The BASIC listings published in **Antic** also have TYPO II code letters which we'll ignore for now. These TYPO II codes are highlighted in white, just to the left of the line numbers.) BASIC line numbers are absolutely necessary. Each program line *must* start with a line number, which can be any number between 0 and 32767. Good programming practice is to normally number your lines by 10s. That is, follow line number 10 with 20, then 30, then 40, etc.

The line number is more than just a way of directing various commands to a specific line. The line numbers also tell BASIC in what order the lines are supposed to go. For example, suppose you have two lines such as the following. (Use the [BREAK] key to get out of this program after you are done.)

10 PRINT "HELLO THERE, READER!!" 20 GOTO 10

After entering these two lines (don't forget to press [RETURN] at the end of every program line), you add another line such as the following:

15 PRINT "OF THE NEW OWNER'S COLUMN"

If you LIST your program, you will find that line 15 has been included *between* lines 10 and 20, just as you would expect. By choosing line numbers which begin every 10, you will have room to add in-between lines later—when you remember something that must be included.

Line numbers are also important when using the editing keys discussed in last month's column. You've already used the LIST command to put your program on the screen. But you can just LIST a single line by typing the line number you want to LIST after the command. For example, LIST 15 [RETURN] will put line number 15 on the screen.

To change a line, all you need to do is put the cursor on that line, type in the changes over the existing characters, and press [RETURN]. If you change only the line number and press [RETURN], you will have two lines—one with the original line number and one with the new line number. To erase a line from your program altogether, simply type the line number and press [RETURN].

continued on next page

starting out

continued from page 47

Finally, a warning about line numbers. You cannot have two different program lines with the same line number. If you give a new line the same line number as one already in your program, the old line will disappear and be replaced by the new line! So be careful.

Each line which requires a line number can be up to 120 characters long, including all commands and spaces. Since your screen can only display 40 characters on each line, each BASIC line can be up to 3 screen lines long.

When you are typing a BASIC line and you reach the end of a screen line, your cursor will automatically jump down to the next line. Near the end of the third screen line from where the line number is, a warning buzzer will sound. (Don't forget to turn up your volume.) Your Atari will allow you to type past the end of the third screen line, but everything past that line will be ignored-probably generating an error. A full program line, from line number to [RETURN], is called a logical line and can be as much as three physical lines long. A physical line is a row of characters from one side of the screen to the other.

As mentioned earlier, a BASIC program consists of many **commands**. Line 10 above (the PRINT statement) is an example. Line 10 contains only one command, but you may put more than one command on each line. To put additional commands on a line, they must be separated by a colon [:] as in this example:

10 GRAPHICS 0:PRINT "HELLO THERE, READER":PRINT "THIS IS ANTIC MAGAZINE"

FIRST COMMANDS

Last month we talked about LIST, which will display your program on the screen. However, there are additional tasks you can accomplish with LIST besides LISTing your whole program or LISTing a single line. You may also LIST a range of line numbers by specifying both ends of the range:LIST 0,100 [RETURN] will display all lines with line numbers between 0 and 100. Note that it isn't actually necessary to have lines with numbers 0 or 100!

If your Atari is connected to a printer, you can send a listing of your program to the printer by typing the following:

LIST "P:" will list the whole program.LIST "P:",0,100 just lists the lines with line numbers between 0 and 100.

Finally, you can LIST your program to the disk drive by typing:LIST "D:FILENAME" or LIST "D:FILE-NAME",0,100. A program LISTed to the disk instead of SAVEd (see last month) can be read with a word processor or sent easily to another computer.

An even bigger advantage comes when you reload a LISTed program back into your Atari. To do this, you type ENTER "D:FILENAME" instead of LOAD. This will merge the program you are ENTERing with the one already in the computer. After ENTERing the new program, the program in the computer will consist of all the lines from BOTH programs. If the two programs had any lines with the same line numbers, only the line from the ENTERed program will be kept.

The RUN command was also introduced last month. This command will cause the program in the computer to execute. You can RUN a program which was SAVEd to disk **without** LOADing it first by typing: RUN "D:FILENAME". Make sure the disk containing this program is in the disk drive when you type this command. If the computer cannot find the file on disk, you will see an ERROR 170 message which means "file not found." Perhaps you misspelled the filename. Try again.

To clear out all the information that is currently in the computer, you will type **NEW**. *Be very careful* about the use of NEW—there is no going back. Make sure you have SAVEd a copy of the program to disk if you are going to need it again!

One of the most useful BASIC commands is **REM**, which is short for RE-Mark. It tells BASIC to *ignore everything* after the REM statement on that line. Programmers use the REM statement to put comments into their programs, usually explaining how the program works. This can be very useful for teaching others, and also for making changes to your own program six months later! While REM statements do not execute, they do use up memory, so you don't want to get long-winded with your explanations.

DEMO PROGRAM II

This month's demo program is another demonstration of the sound and graphic capabilities of your Atari. You still won't be able to understand a lot of the programming commands, but the program has many REM statements to explain what is going on.

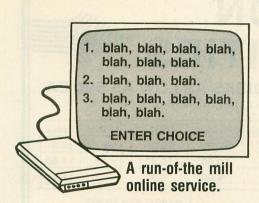
When the program asks for your name, type it in and press [RETURN]. Then it will give you a message using your name in the colorful display. When you are done looking at the message, press [RESET] to get out of the program. If you use the [BREAK] key, the program will stop, but the sound will continue.

Next month, I will teach you how to use **variables**, and how to get the computer to make decisions and perform loops during the execution of the program.

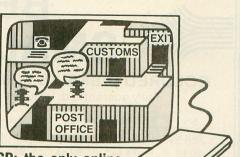
New Atari Owners will find additional details about topics covered by this series in Lon Poole's excellent book, **Your Atari Computer**, \$17.95 from Osborne/McGraw-Hill Publishing, Berkeley, CA. – ANTIC ED

Listing on page 98

A



MODEM OWNERS: Tired of Text? Go for Graphics!



GCP: the only online service combining interactive graphics with electronic mail, downloads, AND games!

What is an online service?

An online service consists of a large, multiuser computer which your computer can access through the telephone lines. Since many people can access it at one time, you can interact and exchange information with other computer owners.

How is GCP different from other online services?

All other online services are out-growths of business information services. GCP was designed from the ground up to be a service for home computer owners. This means that GCP is easy to learn and fun to use. You can do everything you want with the joystick and function keys on your computer.

In order to provide all these capabilities, we have implemented the entire system using full color graphics. GCP is set up as a City, with buildings for the Post Office, GCP offices, Games and other services. You, and the other customers, are figures which you move around in the City with your joystick.

You mean the City is shown on my TV screen?

Yes, indeed. Not only the City, but the inside of the buildings and the games are shown on your screen in full color graphics. Additionally, the other customers are shown on your screen as they move around the City and buildings.

Isn't it slow downloading the graphics?

No, because we do not download the graphics. All the pictures of the City, buildings and games are supplied on disk. When you go from one building to another, the graphics are accessed at disk drive speeds.

Do I need special software?

Yes, very special. But don't worry, we provide it with your signup.

Can I download public domain programs?

Yes, GCP has a public domain archive in its Post Office with about a Megabyte of Atari programs you can download.

What games do you have?

At the moment, we have BioWar, CyberTank and CyberShip. Lords of Space is under development and may be done by the time you read this. All the games are played online against other customers, so you are matching wits with humans from all over the country.

BioWar is a multi-player adaptation of Conway's game of Life. Each player has a cell colony which he tries to expand, often at the expense of the other players, while contending with the problems of under- and over-population.

CyberTank and CyberShip are tactical design and combat games set on the CyberWorld, an artificial battleground for cybernetic machines. You design your own tank or ship and battle it out with up to 15 other players on a scrolling map.

Do the games use graphics also?

Extensively. For example, in CyberTank, when you design your tank, the hull is shown on the screen, as are all the equipment

choices, in full color graphics. You select and place the items by using your joystick.

In the combat phase, your screen shows the status of your tank, the 1 mile area around your tank (only a part of the larger battlefield), and any enemy tanks inside that area.

What equipment do I need?

GCP supports any member of the 8 bit Atari line with 48K of memory. You will also need a disk drive and a modem. We support all the available modems for the Atari.

How much does it cost?

The signup kit includes the software and documentation you need, plus 5 free hours at standard rates. This kit costs \$30. After the free hours are used up, the standard rates are \$6 per hour (weekday evenings after 6pm local time and all day Saturday and Sunday) for either 300 or 1200 baud access. Daytime hours during the week are \$15/hour.

Is it a long distance call?

Not from most U.S. cities. GCP is accessed through Tymnet, a national data service with over 500 locations in the U.S. The Tymnet charges are included in the standard rates, so you don't have to worry about add-on charges.

How do I sign up?

Just fill out the information requested below and send it to us with your credit card number or check/money order. For faster response, call us at:

(717) 848-2660 (VOICE)

and give us your logon name, password and credit card number over the phone.

Logon name (letters/numbers only) [hint: keep it short]

Choices:

Password (must be 6-10 chars):



112 East Market Street, York, PA 17401 717-848-2660 (VOICE)

BEST BUY ON SMALL QUANTITIES

COLORED DISKS AS LOW AS 79¢ EA. - FLOPPY DISKS AS LOW AS 59¢ EA.

Fully guaranteed. Includes sleeves and hub rings. DISKETTES (2 box minimum) 10 per box

51/4"	Black Ger	neric Bulk	Colored Generic Bulk		51/4"	Black Generic	Color. Generic	BASF	31/2"	Nashua
BULK	SS/DD	DS/DD	SS/DD	DS/DD	Boxes (10)	SS/DD	SS/DD	SS/DD	Box (5)	SS/DD
20-69	.74 ea.	.99 ea.	.89 ea.	1.09 ea.	2 - 6	8.90	10.90	10.90	2-6	11.90
70+	.59 ea.	.85 ea.	.79 ea.	.99 ea.	7+	7.40	9.90	9.90	7+	11.29

ATARI 520 ST HARDWARE **CALL FOR PRICES**

ATARI 520 ST SOFTWARE	
DRAGON GROUP	the un
4X Forth	89
4X Forth Accelerator	69
MIRAGE	
Express (Word Processor)	39
VIP Technologies	
SST SYSTEMS	oun
Chat	18
MARK OF THE UNICORN	
Mince	119
PC Intercom	
Final Word	
Hex	
INFOCOM	
Zork I	28
Zork II	
Zork III	
Cutthroats	
Deadline	
Enchanter	28
Hitchhiker's Guide	
Seastalker	
Sorcerer	
Suspect	
Witness	28
Wishbringer	28
Infidel	
Mind Forever	
HIPPOPOTAMUS SOFTWARE	
Hippo Computer Almanac	23
Hippo Jokes & Quotes	
Hippo ST Disk Utilities	
Hippo ST Ramdisk	
Hippospell	
Hipposimple	
Hippoart	
Hippobackgammon	
Hippo - Lock	
Hippo Eprom Burner	
MICHTRON	
M-Disk	28
Mudpies	
Soft Spool	29
Flip Side	
Calendar	
Mi-Term	
Gold Runner	24
Time Bandit	33
НАВВА	
Business Letters	35
Wills	
Hippo 'C' Compiler	54
EPSON PRINTERS	010

219

1 X-90

FX-85

extra charge

MasterCard

SG-10 229 SG-15 399 SD-10 359 SR-10 519 Powertype 319 PANASONIC PRINTERS KX-1091 KX-1091 259 KX-1080 199 CALL FOR PRICES! PRINTER INTERFACE CABLES Microprint 39 1150 Parallel Printer 1 Interface 49 U-Print A 59 A-16 Interface/Buffer 89 APE Face XLP 49 Microbits Microstuffer 109 PRINTER RIBBONS Gemini Printers (Black) 4 Gemini Printers (Black) 4 Gemini Printers (Black) 9 Panasonic Printers (Block) 9 Panasonic Printers (Color) 12 MONITORS 7 Feknica M J-10 189 Nap Green with/sound 99 Sanyo 12" Green 79 Sanyo 12" Green 79 Sanyo 12" Green 79 Monitor Cable 5 5 59 Matari 1030 Dir. 30	STAR MICRONICS	
SG-15 399 SD-10 359 SR-10 359 SR-10 519 Powertype 319 PANASONIC PRINTERS KX-1091 KX-1091 259 KX-1080 199 CALL FOR PRICES! PRINTER INTERFACE CABLES Microprint 39 1150 Parallel Printer Interface 49 U-Print A 59 AA-16 Interface/Buffer 89 APE Face XLP 49 Microbits Microstuffer 109 PRINTER RIBBONS Gemini Printers (Black) 4 Gemini Printers (Black) 4 Gemini Printers (Black) 9 Panasonic Printers (Black) 9 9 9 Panasonic Printers (Black) 9 9 9 Panasonic Printers (Color) 12 MONITORS Teknica M.J-10 189 Nap Green with/sound 99 Sanyo 12" Green 79 Sanyo 12" Green 79 Monitor Cable 5		000
SD-10 359 SR-10 519 Powertype 319 PANASONIC PRINTERS XX-1091 KX-1091 259 KX-1080 199 CALL FOR PRICES! PRINTER INTERFACE CABLES Microprint 39 1150 Parallel Printer Interface 49 U-Print A 59 A-16 Interface/Buffer 89 APE Face XLP 49 APE Face XLP 49 APE Face XLP 49 Microbits Microstuffer 109 PRINTER RIBBONS Gemini Printers (Black) 4 Gemini Printers (Black) 4 Gemini Printers (Black) 9 Panasonic Printers (Block) 9 Panasonic Printers (Black) 9 Map Green with/sound 99 Nap Green with/sound 99 Sanyo 12" Green 79 Monitor Cable 59 MODEMS 59 Atari 1030 Dir. 300 BAUD 59 R-Verter </td <td>56-10</td> <td>229</td>	56-10	229
SR-10 519 Powertype 319 PANASONIC PRINTERS KX-1091 259 KX-1080 199 CALL FOR PRICES! PRINTER INTERFACE CABLES Microprint 39 1150 Parallel Printer 39 1150 Parallel Printer 49 U-Print A 59 A-16 Interface/Buffer 89 A-PE Face XLP 49 A-PE Face 12XLP 49 Microbits Microstuffer 109 PRINTER RIBBONS Gemini Printers (Black) 4 Gemini Printers (Black) 4 Gemini Printers (Black) 9 Panasonic Printers (Black) 9 Nap Green with/sound 99 Nap Amber 12' Green 79 Sanyo 12'' Amber 79 Monitor Cable 5 MODEMS Atari 1030 Dir. 300 BAUD 59 R-Verter 39 Compuserve Starter Kit 19 Avatex (Hayes Compatible) 199 Racal Maxwell XII Hayes 249 MPP 1000E 59 Atari XM 301 39 UPGRADES/ACCESSORIES Filip n' File 10 4 Filip n' File 10 5 Power Strip (6 outlet) 16 Lineguard Spike Suppressor 13 Disk Bank (Holds 10) 5 Power Stand (wire) 16 Dust Covers Califoravailability Disk Coupler (notch) 6 Fac Pace 51%' (holds 50) 15	SG-15	
Powertype 319 PANASONIC PRINTERS KX-1091 259 KX-1080 199 CALL FOR PRICES! PRINTER INTERFACE CABLES Microprint 39 1150 Parallel Printer 1150 Parallel Printer 39 1150 Parallel Printer 39 4150 Parallel Printer Interface 49 49 A'16 Interface/Buffer 89 APE Face XLP 49 APE Face 12XLP 49 Microbits Microstuffer 109 PRINTER RIBBONS Gemini Printers (Black) 4 Gemini Printers (Black) 4 Gemini Printers (Black) 9 Panasonic Printers (Bloc/Red/ Purple/Brn /Grn.) Purple/Brn /Grn.) 5 Epson Printers (Bol) Series) 6 Panasonic Printers (Color) 12 MONITORS Teknica M.J-10 189 Teknica M.J-10 189 Nap Green with/sound 99 Sanyo 12" Green 79 Sanyo 12" Green 79 Monitor Cable	SD-10	
PANASONIC PRINTERS KX:1091 259 KX:1080 199 CALL FOR PRICES! PRINTER INTERFACE CABLES Microprint 39 1150 Parallel Printer Interface 49 U-Print A 59 AAF E Face XLP 49 APE Face 12XLP 49 APE Face 12XLP 49 Microbits Microstulfer 109 PRINTER RIBBONS Gemini Printers (Black) 4 Gemini Printers (Black) 4 Gemini Printers (Black) 4 Purple/Brn./Grn.) 5 Epson Printers (Block) 9 Panasonic Printers (Block) 9 Panasonic Printers (Block) 9 Nap Green with/sound 99 Nap Amber 79 Monitor Cable 5 MODEMS 5 Atari 1030 Dir. 300 BAUD 59 Atari 1030 Dir. 300 BAUD 59 Avatex (Hayes Compatible) 199 Atari M 301 39 UP	SR-10	.519
KX-1091 259 KX-1080 199 CALL FOR PRICES! PRINTER INTERFACE CABLES Microprint 39 1150 Parallel Printer Interface 49 U-Print A 59 A-16 Interface/Buffer 89 APE Face XLP 49 Microbits Microstuffer 109 PRINTER RIBBONS Gemini Printers (Black) 4 Gemini Printers (Black) 4 Gemini Printers (Black) 9 Panasonic Printers (Block) 9 Panasonic Printers (Color) 12 MONITORS 79 Teknica M.J-10 189 Nap Green with/sound 99 Sanyo 12" Green 79 Sanyo 12" Green 79 Sanyo 12" Green 79 Monitor Cable 5 MODEMS 199 Atari 1030 Dir. 300 BAUD 59		.319
KX-1080 199 CALL FOR PRICES! PRINTER INTERFACE CABLES Microprint 39 1150 Parallel Printer Interface 49 U-Print A 59 A-16 Interface/Buffer 89 APE Face XLP 49 APE Face 12XLP 49 APE Face 12XLP 49 Microbits Microsulfer 109 PRINTER RIBBONS Gemini Printers (Black) 4 Gemini Printers (Black) 4 Gemini Printers (Black) 9 Panasonic Printers (Black) 9 Panasonic Printers (Black) 9 Panasonic Printers (Black) 9 Map Green with/sound 99 Nap Green with/sound 99 Nap Green with/sound 99 Sanyo 12" Amber 79 Sanyo 12" Amber 79 Monitor Cable 59 MODEMS 199 Atari 1030 Dir 300 BAUD 59 R-Verter 39 Compuserve Starter Kit 19 Avatex (Hayes Compatible) 199		
CALL FOR PRICES!PRINTER INTERFACE CABLESMicroprint391150 Parallel Printer1Interface49U-Print A59A-16 Interface/Buffer89APE Face XLP49Microbits Microstuffer109PRINTER RIBBONS6Gemini Printers (Black)4Gemini Printers (Black)4Gemini Printers (Black)4Gemini Printers (Black)9Panasonic Printers (Black)9Panasonic Printers (Black)9Panasonic Printers (Black)9Monitor RS189Teknica M.J-10189Nap Green with/sound99Nap Green with/sound99Sanyo 12" Green79Sanyo 12" Green79Monitor Cable5MODEMS199Atari 1030 Dir. 300 BAUD59R-Verter39Compuserve Starter Kit19Avatex (Hayes Compatible)199Racal Maxwell XII Hayes249MPP 1000E59Atari XM 30139UPGRADES/ACCESSORIES71Flip n' File 104Flip n' File 104Flip n' File 1014Disk Bank/5 (Holds 50)12Disk Bank/5 (Holds 50)12Disk Bank/5 (Holds 50)10Printer Stand (wire)16Lineguard Spike Suppressor13Disk Coupler (notch)6Fac Pace 51%" (holds 50)15 </td <td></td> <td></td>		
PRINTER INTERFACE CABLES Microprint 39 1150 Parallel Printer Interface 49 U-Print A 59 A-16 Interface/Buffer 89 APE Face XLP 49 Microbits Microstuffer 109 PRINTER RIBBONS 6 Gemini Printers (Black) 4 Gemini Printers (Black) 4 Gemini Printers (Black) 9 Passonic Printers (Black) 9 Panasonic Printers (Color) 12 MONITORS 79 Teknica M.J-10 189 Nap Green with/sound 99 Sanyo 12" Green 79 Sanyo 12" Green 79 Sanyo 12" Green 79 Monitor Cable 5 MODEMS 199 Actari 1030 Dir. 300 BAUD 59 R-Verter 39 Compuserve Starter Kit 19	KX-1080	.199
Microprint 39 1150 Parallel Printer Interface 49 Interface 49 47 U-Print A 59 A-16 Interface/Buffer 89 APE Face XLP 49 APE Face 12XLP 49 APE Face 12XLP 49 Microbits Microstuffer 109 PRINTER RIBBONS Gemini Printers (Black) 4 Gemini Printers (Black) 4 Gemosonic Printers (Black) 9 Panasonic Printers (Black) 9 Panasonic Printers (Black) 9 Nap Green with/sound 99 Nap Green with/sound 99 Sanyo 12" Green 79 Sanyo 12" Green 79 Sanyo 12" Amber 79 Monitor Cable 5 MODEMS 199 Actari 1030 Dir. 300 BAUD 59 R-Verter 39 Compuserve Starter Kit 19 Avatex (Hayes Compatible) 199 Racal Maxwell XII Hayes 249		R
1150 Parallel Printer Interface 49 U-Print A 59 A-16 Interface/Buffer 89 APE Face XLP 49 APE Face XLP 49 APE Face XLP 49 Microbits Microstuffer 109 PRINTER RIBBONS Gemini Printers (Black) 4 Gemini Printers (Black) 4 Gemini Printers (Black) 9 Panasonic Printers (Black) 9 Panasonic Printers (Black) 9 Panasonic Printers (Black) 9 Monitor Cable 189 Nap Green with/sound 99 Nap Green with/sound 99 Sanyo 12" Green 79 Monitor Cable 59 Atari 1030 Dir 300 BAUD 59 R-Verter 39 Compuserve Starter Kit 19 Avatex (Hayes Compatible) 199 Racial Maxwell XII Hayes 249 MPP 1000E 59 Atari X301 39 UPGRADES/ACCESSORIES Flip n' File 10	PRINTER INTERFACE CABLE	S
1150 Parallel Printer Interface 49 U-Print A 59 A-16 Interface/Buffer 89 APE Face XLP 49 APE Face XLP 49 APE Face XLP 49 Microbits Microstuffer 109 PRINTER RIBBONS Gemini Printers (Black) 4 Gemini Printers (Black) 4 Gemini Printers (Black) 9 Panasonic Printers (Black) 9 Panasonic Printers (Black) 9 Panasonic Printers (Black) 9 Monitor Cable 189 Nap Green with/sound 99 Nap Green with/sound 99 Sanyo 12" Green 79 Monitor Cable 59 Atari 1030 Dir 300 BAUD 59 R-Verter 39 Compuserve Starter Kit 19 Avatex (Hayes Compatible) 199 Racial Maxwell XII Hayes 249 MPP 1000E 59 Atari X301 39 UPGRADES/ACCESSORIES Flip n' File 10	Microprint	. 39
U-Print A 59 A-16 Interface/Buffer. 89 APE Face 12XLP 49 APE Face 12XLP 49 Microbits Microstuffer. 109 PRINTER RIBBONS Gemini Printers (Black). 4 Gemini Printers (Black). 4 Gemini Printers (Black). 4 Gemini Printers (Black). 9 Parasonic Printers (Black). 9 Panasonic Printers (Black). 9 Panasonic Printers (Black). 9 MonitORS 12 Teknica M.J-10. 189 Nap Green with/sound 99 Nap Amber with/sound 99 Sanyo 12" Green 79 Sanyo 12" Green 79 Monitor Cable 5 MODEMS 199 Atari 1030 Dir. 300 BAUD 59 R-Verter 39 Compuserve Starter Kit 19 Avatex (Hayes Compatible) 199 Racal Maxwell XII Hayes 249 MPP 1000E 59 Hip n' File 10 <	1150 Parallel Printer	317151
U-Print A 59 A-16 Interface/Buffer. 89 APE Face 12XLP 49 APE Face 12XLP 49 Microbits Microstuffer. 109 PRINTER RIBBONS Gemini Printers (Black). 4 Gemini Printers (Black). 4 Gemini Printers (Black). 4 Gemini Printers (Black). 9 Parasonic Printers (Black). 9 Panasonic Printers (Black). 9 Panasonic Printers (Black). 9 MonitORS 12 Teknica M.J-10. 189 Nap Green with/sound 99 Nap Amber with/sound 99 Sanyo 12" Green 79 Sanyo 12" Green 79 Monitor Cable 5 MODEMS 199 Atari 1030 Dir. 300 BAUD 59 R-Verter 39 Compuserve Starter Kit 19 Avatex (Hayes Compatible) 199 Racal Maxwell XII Hayes 249 MPP 1000E 59 Hip n' File 10 <		49
A-16 Interface/Buffer	U-Print A	
APE Face XLP	A-16 Interface/Buffer	89
APE Face 12XLP 49 Microbits Microstuffer 109 PRINTER RIBBONS Gemini Printers (Black) 4 Gemini Printers (Black) 4 Gemini Printers (Black) 4 Gemosti Printers (Black) 9 Panasonic Printers (Black) 9 Panasonic Printers (Black) 9 Panasonic Printers (Black) 9 MONITORS 12 Teknica M.J-10 189 Nap Green with/sound 99 Nap Amber with/sound 99 Sanyo 12" Green 79 Sanyo 12" Amber 79 Monitor Cable 59 R-Verter 39 Compuserve Starter Kit 19 Avatex (Hayes Compatible) 199 Racal Maxwell XII Hayes 249 MPP 1000E 59 Flip n' File 10 4 Flip n' File 15 7 Original Flip n' File 50 14 Disk Bank/5 (Holds 50) 12 Disk Bank (Holds 10) 5 Power Strip (6 outlet) 16 Lineguard Spike Suppressor	APE Face XI P	
Microbits Microstuffer 109 PRINTER RIBBONS Gemini Printers (Black) 4 Gemini Printers (Blue/Red/ Purple/Brn./Grn.) 5 Epson Printers (80) Series) 6 Panasonic Printers (Black) 9 Panasonic Printers (Color) 12 MONITORS Teknica M.J-10 189 Nap Green with/sound 99 Nap Amber Spank/S (Holds 50) 12 Disk Bank/ (Holds 10) 5 Power Strip (6 outlet) 16 Lineguard Spike Suppressor 13 Disk Drive Cleaning Kit 9 MicroMate Paper (20#, 540 sheets.) 10 Printer Stand (wire) 16 Dust Covers Califoravallability Disk Coupler (notch) 6 Fac Pac 51% (Molds 50) 15	APE Face 12XLP	
PRINTER RIBBONS Gemini Printers (Black) 4 Gemini Printers (Blue/Red/ Purple/Brn /Grn.) 5 Epson Printers (Blosk). 9 Panasonic Printers (Black). 9 Panasonic Printers (Black). 9 Panasonic Printers (Color) 12 MONITORS 189 Teknica M.J-10. 189 Nap Green with/sound 99 Sanyo 12" Green 79 Monitor Cable 5 MODEMS 79 Atari 1030 Dir. 300 BAUD 59 R-Verter 39 Compuserve Starter Kit 19 Avatex (Hayes Compatible) 199 Atari X301 39 UPGRADES/ACCESSORIES 7 Flip n' File 10 4 Flip n' File 15 7 Original Flip n' File 50 14 Disk Bank/5 (Holds 50) 12 Disk Bank/5 (Holds 50) 12 Disk Bank/5 (Holds 10) 5 Power Strip (6 outlet) 16 Lineguard Spike Suppressor 13	Microbits Microstuffer	
Gemini Printers (Black) 4 Gemini Printers (Blue/Red/ Purple/Brn./Grn.) 5 Epson Printers (Blo) Series) 6 Panasonic Printers (Block) 9 Panasonic Printers (Color) 12 MONITORS Teknica M J-10. 189 Nap Green with/sound 99 Nap Amber with/sound 99 Nap Amber with/sound 99 Sanyo 12" Green 79 Sanyo 12" Green 79 Sanyo 12" Green 79 Monitor Cable 5 MODEMS Atari 1030 Dir. 300 BAUD 59 R-Verter 39 Compuserve Starter Kit 19 Avatex (Hayes Compatible) 199 Racal Maxwell XII Hayes 249 MPP 1000E 59 Atari XM 301 39 UPGRADES/ACCESSORIES Flip n' File 10 4 Flip n' File 10 4 Flip n' File 10 5 Disk Bank/5 (Holds 50) 12 Disk Bank/5 (Holds 50) 12 Disk Bank (Holds 10) 5 Power Strip (6 outlet) 16 Lineguard Spike Suppressor 13 Disk Drive Cleaning Kit 9 MicroMate Paper (204, 540 sheets.) 10 Printer Stand (wire) 16 Dust Covers Califoravallability Disk Coupler (notch) 6 Fac Pac 51%" (holds 50) 15		
Gemini Printers (Blue/Red/ Purple/Brn./Grn.) 5 Epson Printers (80) Series) 6 Panasonic Printers (Black) 9 Panasonic Printers (Black) 9 Panasonic Printers (Black) 9 Nap Creen with/sound 99 Nap Amber with/sound 99 Nap Amber with/sound 99 Sanyo 12" Green 79 Sanyo 12" Green 79 Monitor Cable 5 MODEMS 1 Atari 1030 Dir. 300 BAUD 59 R-Verter 39 Compuserve Starter Kit 19 Avatex (Hayes Compatible) 199 Racal Maxwell XII Hayes 249 MPP 1000E 59 Atari XM 301 39 UPGRADES/ACCESSORIES 71 Flip n' File 10 4 Flip n' File 10 4 Sank/5 (Holds 10) 5 Power Strip (6 outlet) 16 Lineguard Spike Suppressor 13 Disk Bank (Holds 10) 5 Power Strip (6 outlet)		A
Purple/Brn /Grn.) 5 Epson Printers (80) Series). 6 Panasonic Printers (Black). 9 Panasonic Printers (Color) 12 MONITORS 12 Teknica M.J-10. 189 Nap Green with/sound 99 Sanyo 12" Green 79 Sanyo 12" Green 79 Monitor Cable 5 MODEMS 199 Atari 1030 Dir. 300 BAUD 59 R-Verter 39 Compuserve Starter Kit 19 Avatex (Hayes Compatible) 199 Racal Maxwell XII Hayes 249 MPP 1000E 59 Atari X 301 39 UPGRADES/ACCESSORIES Flip n' File 10 Flip n' File 15 7 Original Flip n' File 50 14 Disk Bank/5 (Holds 50) 12 Disk Bank (Holds 10) 5 Power Strip (6 outlet) 16 Lineguard Spike Suppressor 13 Disk Drive Cleaning Kit 9 MicroMate Paper (20#, 540 shee		
Epson Printers (80) Series) 6 Panasonic Printers (Black) 9 Panasonic Printers (Color) 12 MONITORS Teknica M.J-10. 189 Nap Green with/sound 99 Nap Amber with/sound 99 Sanyo 12" Green 79 Monitor Cable 5 MODEMS 5 Atari 1030 Dir. 300 BAUD 59 R-Verter 39 Compuserve Starter Kit 19 Avatex (Hayes Compatible) 199 Racal Maxwell XII Hayes 249 MPP 1000E 59 Atari XM 301 39 UPGRADES/ACCESSORIES Flip n' File 10 Flip n' File 15 7 Original Flip n' File 50 14 Disk Bank/5 (Holds 50) 12 Disk Bank/5 (Holds 10) 5 Power Strip (6 outlet) 16 Lineguard Spike Suppressor 13 Disk Drive Cleaning Kit 9 MicroMate Paper (20#, 540 sheets.) 10 Printer Stand (wire) 18		
Panasonic Printers (Black). 9 Panasonic Printers (Color) 12 MONITORS Teknica M.J-10. 189 Nap Green with/sound 99 Nap Amber with/sound 99 Sanyo 12" Green 79 Sanyo 12" Green 79 Monitor Cable 5 MODEMS 4 Atari 1030 Dir. 300 BAUD 59 R-Verter 39 Compuserve Starter Kit 19 Avatex (Hayes Compatible) 199 Nater XM 301 39 UPGRADES/ACCESSORIES 7 Flip n' File 10 4 Flip n' File 15 7 Original Flip n' File 50 14 Disk Bank/5 (Holds 50) 12 Disk Bank/5 (Holds 50) 12 Disk Bank/5 (Holds 10) 5 Power Strip (6 outlet) 16 Lineguard Spike Suppressor 13 Disk Drive Cleaning Kit 9 MicroMate Paper (20#, 540 sheets.) 10 Printer Stand (wire) 16 Dust Covers Califoravailability Disk Coupl	Fulple/Brin/Gill.)	5
Panasonic Printers (Color) 12 MONITORS Teknica M.J-10 189 Teknica M.J-10 189 Nap Green with/sound 99 Nap Amber with/sound 99 Sanyo 12" Green 79 Monitor Cable 5 MODEMS 30 Atari 1030 Dir. 300 BAUD 59 R-Verter 39 Compuserve Starter Kit 19 Avatex (Hayes Compatible) 199 Racal Maxwell XII Hayes 249 MPP 1000E 59 Atari X301 39 UPGRADES/ACCESSORIES Flip n' File 10 Flip n' File 15 7 Original Flip n' File 50 14 Disk Bank/5 (Holds 50) 12 Disk Bank/5 (Holds 50) 12 Disk Bank/5 (Holds 50) 12 Disk Bank (Cleaning Kit 9 MicroMate Paper (20#, 540 sheets.) 10 Printer Stand (wire) 18 18 Dust Covers Califoravailability 18 Dust Covers Califoravailability 15		
MONITORS Teknica M.J-10. 189 Nap Green with/sound 99 Nap Amber with/sound 99 Sanyo 12" Green 79 Sanyo 12" Amber 79 Sanyo 12" Amber 79 Monitor Cable 5 MODEMS 4 Atari 1030 Dir. 300 BAUD 59 R-Verter 39 Compuserve Starter Kit 19 Avatex (Hayes Compatible) 199 Racal Maxwell XII Hayes 249 MPP 1000E 59 Atari XM 301 39 UPGRADES/ACCESSORIES Flip n' File 10 Flip n' File 10 4 Flip n' File 10 4 Sank/5 (Holds 50) 12 Disk Bank (Holds 10) 5 Power Strip (6 outlet) 18 Lineguard Spike Suppressor 13 Disk Drive Cleaning Kit 9 MicroMate Paper (20#, 540 sheets) 10 Printer Stand (wire) 16 Dusk Coupler (notch) 6 <		
Teknica M.J-10. 189 Nap Green with/sound 99 Nap Amber with/sound 99 Sanyo 12" Green 79 Sanyo 12" Green 79 Monitor Cable 5 MODEMS 1 Atari 1030 Dir. 300 BAUD 59 R-Verter 39 Compuserve Starter Kit 19 Avatex (Hayes Compatible) 199 Racal Maxwell XII Hayes 249 MPP 1000E 59 Atari XM 301 39 UPGRADES/ACCESSORIES Flip n' File 10 Flip n' File 15 7 Original Flip n' File 50 14 Disk Bank/5 (Holds 50) 12 Disk Bank/5 (Holds 10) 5 Power Strip (6 outlet) 16 Lineguard Spike Suppressor 13 Disk Drive Cleaning Kit 9 MicroMate Paper (20#, 540 sheets.) 10 Printer Stand (wire) 16 Dust Covers Califoravailability 19 Disk Coupler (notch) 6		12
Nap Green with/sound 99 Nap Amber with/sound 99 Sanyo 12" Green 79 Sanyo 12" Green 79 Monitor Cable 5 MODEMS 5 Atari 1030 Dir. 300 BAUD 59 R-Verter 39 Compuserve Starter Kit 19 Avatex (Hayes Compatible) 199 Racal Maxwell XII Hayes 249 MPP 1000E 59 Atari XM 301 39 UPGRADES/ACCESSORIES Flip n' File 10 Flip n' File 15 7 Original Flip n' File 50 14 Disk Bank/5 (Holds 50) 12 Disk Bank/5 (Holds 51) 5 Power Strip (6 outlet) 16 Lineguard Spike Suppressor 13 Disk Drive Cleaning Kit 9 MicroMate Paper (20#, 540 sheets.) 10 Printer Stand (wire) 18 Dust Covers Callforavailability Disk Coupler (notch) 6 Fac Pac 5¼" (holds 50) 15		100
Nap Amber with/sound 99 Sanyo 12" Green 79 Sanyo 12" Amber 79 Monitor Cable 5 MODEMS 5 Atari 1030 Dir. 300 BAUD 59 Artari 1030 Dir. 300 BAUD 59 Avatex (Hayes Compatible) 199 Adari XM 301 39 UPGRADES/ACCESSORIES Flip n' File 10 Flip n' File 15 7 Original Flip n' File 50 14 Disk Bank/5 (Holds 10) 5 Power Strip (6 outlet) 16 Lineguard Spike Suppressor 13 Disk Drive Cleaning Kit 9 MicroMate Paper (20#, 540 sheets.) 10 Printer Stand (wire) 16 Dust Covers	Teknica M.J-10	.189
Sanyo 12" Green 79 Sanyo 12" Amber 79 Monitor Cable 5 MODEMS 5 Atari 1030 Dir. 300 BAUD 59 R-Verter 39 Compuserve Starter Kit 19 Avatex (Hayes Compatible) 199 Racal Maxwell XII Hayes 249 MPP 1000E 59 Atari XM 301 39 UPGRADES/ACCESSORIES Flip n' File 10 Flip n' File 15 7 Original Flip n' File 50 14 Disk Bank/5 (Holds 50) 12 Disk Bank/5 (Holds 50) 12 Disk Bank/5 (Holds 50) 12 Disk Bank/5 (Holds 10) 5 Power Strip (6 outlet) 16 Lineguard Spike Suppressor 13 Disk Drive Cleaning Kit 9 MicroMate Paper (20#, 540 sheets.) 10 Printer Stand (wire) 16 Dust Covers Califoravailability Disk Coupler (notch) 6 Fac Pac 5¼" (holds 50) 15		
Monitor Cable 5 MODEMS Atari 1030 Dir. 300 BAUD 59 Atari 1030 Dir. 300 BAUD 59 R-Verter 39 Compuserve Starter Kit 19 Avatex (Hayes Compatible) 199 Racal Maxwell XII Hayes 249 MPP 1000E 59 Atari XM 301 39 UPGRADES/ACCESSORIES Flip n' File 10 Flip n' File 15 7 Original Flip n' File 50 14 Disk Bank/5 (Holds 50) 12 Disk Bank/5 (Holds 50) 12 Disk Bank/5 (Holds 50) 12 Disk Bank/5 (Holds 10) 5 Power Strip (6 outlet) 16 Lineguard Spike Suppressor 13 Disk Drive Cleaning Kit 9 MicroMate Paper (20#, 540 sheets.) 10 Printer Stand (wire) 16 Dust Covers Callforavailability Disk Caupler (notch) 6 Fac Pac 5¼" (holds 50) 15	Nap Amber with/sound	. 99
Monitor Cable 5 MODEMS Atari 1030 Dir. 300 BAUD 59 Atari 1030 Dir. 300 BAUD 59 R-Verter 39 Compuserve Starter Kit 19 Avatex (Hayes Compatible) 199 Racal Maxwell XII Hayes 249 MPP 1000E 59 Atari XM 301 39 UPGRADES/ACCESSORIES Flip n' File 10 Flip n' File 15 7 Original Flip n' File 50 14 Disk Bank/5 (Holds 50) 12 Disk Bank/5 (Holds 50) 12 Disk Bank/5 (Holds 50) 12 Disk Bank/5 (Holds 10) 5 Power Strip (6 outlet) 16 Lineguard Spike Suppressor 13 Disk Drive Cleaning Kit 9 MicroMate Paper (20#, 540 sheets.) 10 Printer Stand (wire) 16 Dust Covers Callforavailability Disk Caupler (notch) 6 Fac Pac 5¼" (holds 50) 15	Sanyo 12" Green	. 79
MODEMS Atari 1030 Dir. 300 BAUD 59 R-Verter 39 Compuserve Starter Kit 19 Avatex (Hayes Compatible) 199 Racal Maxwell XII Hayes 249 MPP 1000E 59 Atari XM 301 39 UPGRADES/ACCESSORIES Flip n' File 10 Flip n' File 15 7 Original Flip n' File 50 14 Disk Bank/5 (Holds 50) 12 Disk Bank/5 (Holds 50) 12 Disk Bank (Holds 10) 5 Power Strip (6 outlet) 16 Lineguard Spike Suppressor 13 Disk Drive Cleaning Kit 9 MicroMate Paper (20#, 540 sheets.) 10 Printer Stand (wire) 18 Dust Covers Califoravailability Disk Coupler (notch) 6 Fac Pac 5¼" (holds 50) 15		
Atari 1030 Dir. 300 BAUD 59 R-Verter 39 Compuserve Starter Kit 19 Avatex (Hayes Compatible) 199 Racal Maxwell XII Hayes 249 MPP 1000E 59 Atari XM 301 39 UPGRADES/ACCESSORIES Flip n' File 10 Flip n' File 10 4 Flip n' File 50 14 Disk Bank/5 (Holds 50) 12 Disk Bank/5 (Holds 10) 5 Power Strip (6 outlet) 18 Lineguard Spike Suppressor 13 Disk Drive Cleaning Kit 9 MicroMate Paper (20#, 540 sheets.) 10 Printer Stand (wire) 18 Disk Coupler (notch) Disk Coupler (notch) 6 6 Fac Pac 5¼" (holds 50) 15		. 5
R-Verter 39 Compuserve Starter Kit 19 Avatex (Hayes Compatible) 199 Racal Maxwell XII Hayes 249 MPP 1000E 59 Atari XM 301 39 UPGRADES/ACCESSORIES Flip n' File 10 Flip n' File 15 7 Original Flip n' File 50 14 Disk Bank/5 (Holds 50) 12 Disk Bank/5 (Holds 50) 12 Disk Bank/5 (Holds 50) 5 Power Strip (6 outlet) 16 Lineguard Spike Suppressor 13 Disk Drive Cleaning Kit 9 MicroMate Paper (20#, 540 sheets.) 10 Printer Stand (wire) 16 Dust Covers Califoravailability Disk Coupler (notch) 6 Fac Pac 5¼" (holds 50) 15		14 2
Compuserve Starter Kit 19 Avatex (Hayes Compatible) 199 Racal Maxwell XII Hayes 249 MPP 1000E 59 Atari XM 301 39 UPGRADES/ACCESSORIES Flip n' File 10 Flip n' File 15 7 Original Flip n' File 50 14 Disk Bank/5 (Holds 50) 12 Disk Bank (Holds 10) 5 Power Strip (6 outlet) 16 Lineguard Spike Suppressor 13 Disk Drive Cleaning Kit 9 MicroMate Paper (20#, 540 sheets.) 10 Printer Stand (wire) 16 Dust Covers Califoravailability Disk Coupler (notch) 6 Fac Pac 5¼" (holds 50) 15		
Compuserve Starter Kit 19 Avatex (Hayes Compatible) 199 Racal Maxwell XII Hayes 249 MPP 1000E 59 Atari XM 301 39 UPGRADES/ACCESSORIES Flip n' File 10 Flip n' File 15 7 Original Flip n' File 50 14 Disk Bank/5 (Holds 50) 12 Disk Bank (Holds 10) 5 Power Strip (6 outlet) 16 Lineguard Spike Suppressor 13 Disk Drive Cleaning Kit 9 MicroMate Paper (20#, 540 sheets.) 10 Printer Stand (wire) 16 Dust Covers Califoravailability Disk Coupler (notch) 6 Fac Pac 5¼" (holds 50) 15	R-Verter	. 39
Racal Maxwell XII Hayes 249 MPP 1000E 59 Atari XM 301 39 UPGRADES/ACCESSORIES Flip n' File 10 Flip n' File 15 7 Original Flip n' File 50 14 Disk Bank/5 (Holds 50) 12 Disk Bank/5 (Holds 50) 12 Disk Bank/5 (Holds 10) 5 Power Strip (6 outlet) 16 Lineguard Spike Suppressor 13 Disk Drive Cleaning Kit 9 MicroMate Paper (20#, 540 sheets.) 10 Printer Stand (wire) 16 Dust Covers Califoravailability Disk Coupler (notch) Disk Coupler (notch) 6 Fac Pac 51%" (holds 50) 15	Compuserve Starter Kit	19
Racal Maxwell XII Hayes 249 MPP 1000E 59 Atari XM 301 39 UPGRADES/ACCESSORIES Flip n' File 10 Flip n' File 15 7 Original Flip n' File 50 14 Disk Bank/5 (Holds 50) 12 Disk Bank/5 (Holds 50) 12 Disk Bank/5 (Holds 10) 5 Power Strip (6 outlet) 16 Lineguard Spike Suppressor 13 Disk Drive Cleaning Kit 9 MicroMate Paper (20#, 540 sheets.) 10 Printer Stand (wire) 16 Dust Covers Califoravailability Disk Coupler (notch) Disk Coupler (notch) 6 Fac Pac 51%" (holds 50) 15	Avatex (Hayes Compatible)	. 199
Atari XM 301 39 UPGRADES/ACCESSORIES Flip n' File 10 4 Flip n' File 10 4 Disk Bank/5 (Holds 50) 12 Disk Bank (Holds 10) 5 Power Strip (6 outlet) 16 Lineguard Spike Suppressor 13 Disk Drive Cleaning Kit 9 MicroMate Paper 10 (20#, 540 sheets.) 10 Printer Stand (wire) 16 Dust Covers Califoravailability Disk Coupler (notch) 6 Fac Pac 5¼" (holds 50) 15	Racal Maxwell XII Hayes	249
UPGRADES/ACCESSORIES Flip n' File 10 4 Flip n' File 15 7 Original Flip n' File 50 14 Disk Bank/5 (Holds 50) 12 Disk Bank (Holds 10) 5 Power Strip (6 outlet) 16 Lineguard Spike Suppressor 13 Disk Drive Cleaning Kit 9 MicroMate Paper (20#, 540 sheets.) 10 Printer Stand (wire) 16 Dust Covers Califoravailability 0 Disk Coupler (notch) 6 Fac Pac 5¼" (holds 50) 15	MPP 1000E	. 59
Flip n' File 10 4 Flip n' File 15 7 Original Flip n' File 50 14 Disk Bank/5 (Holds 50) 12 Disk Bank/5 (Holds 50) 12 Disk Bank (Holds 10) 5 Power Strip (6 outlet) 16 Lineguard Spike Suppressor 13 Disk Drive Cleaning Kit 9 MicroMate Paper 10 Printer Stand (wire) 16 Dust Covers Callforavailability Disk Coupler (notch) 6 Fac Pace 51%" (holds 50) 15	Atari XM 301	. 39
Flip n' File 10 4 Flip n' File 15 7 Original Flip n' File 50 14 Disk Bank/5 (Holds 50) 12 Disk Bank/5 (Holds 50) 12 Disk Bank (Holds 10) 5 Power Strip (6 outlet) 16 Lineguard Spike Suppressor 13 Disk Drive Cleaning Kit 9 MicroMate Paper 10 Printer Stand (wire) 16 Dust Covers Callforavailability Disk Coupler (notch) 6 Fac Pace 51%" (holds 50) 15		
Flip n Hie 15 7 Original Flip n' File 50 14 Disk Bank/5 (Holds 50) 12 Disk Bank (Holds 10) 5 Power Strip (6 outlet) 16 Lineguard Spike Suppressor 13 Disk Drive Cleaning Kit 9 MicroMate Paper 10 Printer Stand (wire) 16 Dust Covers Califoravailability Disk Coupler (notch) 6 Fac Pac 5¼" (holds 50) 15		
Original Flip n' Flie 50 14 Disk Bank/5 (Holds 50) 12 Disk Bank (Holds 10) 5 Power Strip (6 outlet) 16 Lineguard Spike Suppressor 13 Disk Drive Cleaning Kit 9 MicroMate Paper (20#, 540 sheets.) 10 Printer Stand (wire) 16 Dust Covers Call foravallability Disk Coupler (notch) 6 Fac Pac 5¼" (holds 50) 15	Flip n' File 10	. 4
Original Flip n' Flie 50 14 Disk Bank/5 (Holds 50) 12 Disk Bank (Holds 10) 5 Power Strip (6 outlet) 16 Lineguard Spike Suppressor 13 Disk Drive Cleaning Kit 9 MicroMate Paper (20#, 540 sheets.) 10 Printer Stand (wire) 16 Dust Covers Call foravallability Disk Coupler (notch) 6 Fac Pac 5¼" (holds 50) 15	Chining File 15	
Disk Bank (Holds 10) 5 Power Strip (6 outlet) 16 Lineguard Spike Suppressor 13 Disk Drive Cleaning Kit 9 MicroMate Paper (20#, 540 sheets.) 10 Printer Stand (wire) 16 DustCovers Callforavallability Disk Coupler (notch) 6 Fac Pac 5/4" (holds 50) 15	Original Flip n' File 50	. 14
Power Strip (6 outlet) 16 Lineguard Spike Suppressor 13 Disk Drive Cleaning Kit 9 MicroMate Paper (20#, 540 sheets.) (20#, 540 sheets.) 10 Printer Stand (wire) 16 Dust Covers Call foravallability Disk Coupler (notch) 6 Fac Pac 5¼" (holds 50) 15	DISK Bank/5 (Holds 50)	. 12
Lineguard Spike Suppressor 13 Disk Drive Cleaning Kit 9 MicroMate Paper (20#, 540 sheets.) 10 Printer Stand (wire) 18 Dust Covers Call for availability Disk Coupler (notch) 6 Fac Pac 51%" (holds 50) 15	Disk Bank (Holds 10)	. 5
Disk Drive Cleaning Kit 9 MicroMate Paper (20#, 540 sheets.) 10 Printer Stand (wire) 18 18 DustCovers Call foravallability 18 Disk Coupler (notch) 6 5 Fac Pac 54/* (holds 50) 15		. 16
Disk Drive Cleaning Kit 9 MicroMate Paper (20#, 540 sheets.) 10 Printer Stand (wire) 18 18 DustCovers Call foravallability 18 Disk Coupler (notch) 6 5 Fac Pac 54/* (holds 50) 15		13
(20#, 540 sheets.)		. 9
Printer Stand (wire)		
Dust Covers Call for availability Disk Coupler (notch) 6 Fac Pac 5 ¹ / ₄ " (holds 50) 15	(20#, 540 sheets.)	. 10
Disk Coupler (notch) 6 Fac Pac 5¼" (holds 50) 15	Printer Stand (wire)	. 16
Disk Coupler (notch) 6 Fac Pac 5¼" (holds 50) 15	DustCovers Callforavaila	bility
Fac Pac 5¼" (holds 50) 15	Disk Coupler (notch)	6
	Fac Pac 51/4" (holds 50)	15
Fac Pac 5¼" (holds 10) 7	Fac Pac 5¼" (holds 10)	7
Fac Pac 31/2" (holds 25) 12	Fac Pac 31/2" (holds 25)	12
Fac Pac 31/2" (holds 12) 7	Fac Pac 31/2" (holds 12)	7
Monitor Stand 19	Monitor Stand	. 19

/+	7.40	9.90	9.90
ATARI SOF	TWARE		MICRO-LEAGUE SPORTS
			Baseball
NEW ATARI F			Team/Player Disk
ACTIVISION			Manager's Disk
			MICROPROSE
	Lamps		Acrojet
Great Am	er. Road Race	17	F-15 Strike Eagle (D)
Star Bowl	Football	20	
Ghostbus	ters	20	Solo Flight (D)
BATTERIES	NOLUDED		Kennedy Approach
		24	Decision in the Desert
	· · · · · · · · · · · · · · · · · · ·		Crusade in Europe
			Silent Service: Sub sim.
B/Graph		28	OSS
BRODERBUN	ID		Action (R)
Printshop		29	Action Tool Kit (D)
	Graphics Library		Basic XL (R)
	3 (ea.)	17	DOS XL (D)
	Paper Refill		Basic XE
			Mac 65 (R)
	nship Lode Runne		Mac/65 Tool Kit (D)
			Writer's Tool Kit
ELECTRONIC			Basic XL Tool Kit
	onstruction (D)		SCARBOROUGH
	(D)		Mastertype (NEW)
			Net Worth
	ne (D)		Mastertype Filer
	(D)		SIERRA ON LINE
Music Co	nstruction (D)	17	Ultima I
Realm/Im	possibility (D)	17	Ultima II
Seven Cit	ties of Gold	24	SSI
EPYX			Battalion Commander
		20	Computer Quarterback
	Rift		Kampfgruppe
	Games		Objective Jursk
			Italian Commander
	r (D) n Fractalus (D)		Computer Ambush
Hescue o	n Fractaius (D)	21	Rails West
INFOCOM			Colonial Conquest
Cut Throa	ats (D)	23	Panzer Grenadier
Deadline	(D)	29	
Enchante	er (D)	23	Gemstone Warrior
Hitchhike	r's Guide to	min solution	SUBLOGIC
the Gal	axy (D)	23	Jet Simulator
Sea Stalk	er (D)	23	Flight Simulator II
	(D)		SYNAPSE
	D)		Alley Cat
	ed (D)		Syn-File +
	ger		Syn-Calc
	D)		Syn-Trend
			Syn-Comm
	III (D)		Syn-Stock
	s Hint Books		Mindwheel (needs 2 dri
XLENT			Essex
ALENI		1003 201	THE OF AGER DEVELOPMENT

Team/Player Disk

F-15 Strike Eagle (D) Solo Flight (D) Kennedy Approach

SAction (R)

Action Tool Kit (D)

Basic XL (R)

DOS XL (D)

Basic XE

Mac 65 (R)

Mac/65 Tool Kit (D)

Writer's Tool Kit 45 Basic XL Tool Kit

Mastertype (NEW) Call Net Worth Call Mastertype Filer Call

Ultima I

Battalion Commander

Computer Quarterback

Kampfgruppe

Objective Jursk

Italian Commander

Computer Ambush

Rails West

Colonial Conquest

Panzer Grenadier 27 Gemstone Warrior 23

Ultima II 38

Silent Service: Sub sim.

Manager's Disk 28

27

14

24

23 23 23

23

49

19

38

19

49

49

19

19

24

27

27

39

27

27

39

27

27





COMPREHEND INTERACTIVE NOVELS with graphics


depth. vocabulary, and understanding previously found only in all-text adventures

bring your journey to life with stunning graphics. Polarware / Penguin Software's longtime specialty, created with The Graphics Magician^{*}









room, Stair the crossroa meander all

ds of twisting directions.

Paths

which the

he the

d house. A crute and

Put a small universe into your computer. then climb right in!



from Polarware/Penguin Software, Inc.

COMPREHEND Interactive Novels are or will be available for Apple, Macintosh, Atari XL, XE, and ST series, Commodore 64 and 128, Amiga, and IBM PC and compatibles.

Apple is a trademark of Apple Computer, Inc. and Macintosh is a trademark licensed to Apple Computer. Inc.; Commodore is a trademark of Commodore Business Machines. Inc; Atari is a trademark of Atari Inc.; IBM is a trademark of International Business Machines. Corp.; Amiga is a trademark of Commodore Business Machines, Inc.; The Graphics Magician is a registered trademark and COMPREHEND. Transylvania, The Crimson Crown, Oo-Topos, and Polarware are trademarks of Polarware/Penguin Software, Inc.; Penguins work in a Polarwarehouse.

CONTENTS

CONTENTS
VOLUME 1, NUMBER 9
ANTIC, THE ST & YOU51
3-D FRACTALS
ST CARTRIDGES57
CONTROL GEM WITH ST BASIC
THE FINAL WORD68
ST PRODUCT NEWS72
The ATARI [®] Resource Publisher James Capparell
Antic —The Atari Resource is published twelve times per year by Antic Publishing. Editorial offices are lo- cated at 524 Second Street, San Francisco, CA 94107.

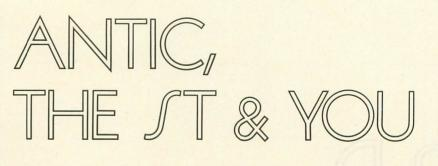
And the start resource is published twelve times per year by Antic Publishing. Editorial offices are located at 524 Second Street, San Francisco, CA 94107. ISSN 0745-2527. Second Class Postage paid at San Francisco, California and additional mailing offices. POSTMASTER: Send address change to **Antic**, P.O. Box 1919, Marion, OH 43306.

Editorial submissions should include program listing on disk or cassette, and text file on media and paper if text was prepared with a word processor. Media will be returned if self-addressed stamped mailer is supplied. **Anti**: assumes no responsibility for unsolicited editorial material.

No part of this publication may be reproduced, stored in a retrieval system, or transmitted, in any form or by any means, electronic, mechanical, photocopying, recording, or otherwise, without the prior written permission of the publisher.

Antic is an independent periodical not affiliated in any way with Atari Corp. ATARI is a trademark of Atari Corp. All references to Atari products are trademarked and should be so noted.

> Antic is a registered trademark of Antic Publishing, Inc. Copyright ©1986 by Antic Publishing. All Rights Reserved. Printed in USA.



Wanted: reader comments

The Atari 520ST is a hit in the marketplace. As we go to press, Atari Executive Vice President Mike Katz confirms Jack Tramiel's estimate that "at least" 100,000 STs were sold through Christmas 1985. Whatever the number, it's clear there are many new ST owners. Some of them are previous Atari users and **Antic** readers, while others are new blood attracted by the power of the ST.

But the ST isn't simply a hit, it's a whole new ballgame. Power without the price is not just the Atari Corporation slogan—it's a phenomenal achievement. Now there's an Atari computer so different that we've been covering it with a separate section in the magazine. And this is why I'm asking **Antic** readers to write and tell me how we can best serve you in such a fast-changing market.

If you are an ST owner (or intend to be), let us know:

• Which languages interest you most—BASIC, C, Assembler, Forth?

• What will you use your ST for business, study, recreation?

• Do you want to learn 68000 assembly language?

• What other computers do you own or use?

• What kind of special information do you want **Antic** to provide?

And if you're an 8-bit Atari computer owner who choses to stay with your present model for some time to come, we want to hear from you too! The potential of the 6502-based Atari computers has still not been fully explored. **Antic** pledges to continue supporting *all* Atari models with creative programs, information and products.

Antic became the best-selling Atari magazine by providing the best service for all Atari users. I ask for your opinions now to help us continue providing the best service for two dramatically different lines of Atari computers.

One big question we'll need to face eventually is: Would it be better to have one large, thick magazine that covers both the STs and the 8-bit Ataris? Or should all ST coverage be moved to a smaller, separate magazine when the user base is large enough? Either approach has both advantages and disadvantages, from a publishing business standpoint. So please let me know what *your* preferences are.

Whichever direction **Antic** ultimately chooses, you can rest assured that we will be here for a long time to come—with programs, new products and support for whatever Atari computer model *you* own.

Address your comments to me personally. If email is more convenient for you than sending a letter, you can reach me via the ANTIC ONLINE I/O Board. I promise that your effort won't be wasted. After all, **Antic** is successful because of our shared interests, enthusiasm and ideas.

Thanks,

for Copport

James Capparell Publisher



Three-dimensional ST landscapes

by PATRICK BASS, Antic ST Program Editor

Don't ask me to explain 'em.

Elsewhere in this issue, Charlie Jackson does a good job of introducing the concept of fractals. But I *can* move colorful, graphic images around a computer screen. So when **Antic** decided to cover fractals, I opened my mouth and said, "How about three-dimensional fractals?" All eyes swiveled expectantly in my direction, and I realized I had just volunteered.

I went off, sat down, scratched my head and began figuring how to use fractal information to create a 3-D effect.

And that, folks, is what I'm a-gonna pass on to you now...

JUST LIKE MAGIC

There is no magic in twisting an object on the video screen. Most of you have plotted dots onscreen in a topdown, left-right pattern, right?

Using an X,Y plotting system to get a horizontal line, you keep Y constant, and sweep X from the left to the right edge. If you add or subtract a third value, Z, to the Y component just before you plot the dot along the line and consider the Z component the *altitude*—the resulting line will rise and fall as the Z component rises and falls. We may liken this Z line to the ridge-line of a mountain chain. To make a diagonal line, each time you step up X, add or subtract a constant amount to Y. The result is a line that descends irregularly from upper left to lower right while carrying the Z component along with it.

HIT THE SLOPES

To simulate the slope of the view, when it comes time to start plotting the next line down, either subtract (to slope left), or add (to slope right) a small constant value to the left edge and the right edge of the display rectangle.

When we've plotted each dot, drop one dot down and draw a line from there to the *bottom* of the display, which is a value we have previously selected to cover the deepest possible valley. By drawing from back to front, we don't need to solve the "hidden-line" removal problem encountered when drawing from front to back.

That's all there is to it. No division or multiplication, just add or subtract every value except where we get the value for the Z (height) component.

HIGH/LOW COLORS

Most published fractal images have had color added to them to make the different regions stand out. On the 520ST, we have at least 16 available color values ranging from 0 to 15. If we pass the resulting color number of each X,Y point to the plotting routine as the Z component, the resulting different "altitudes" in the final image will each be a different color. In each of our images the sea-level, or *infinity region*, is colored jet black.

Now let's put all of this together into a program. We will use the Developers (Alcyon) C package, because Hippo-C does not support floating-point math as of this writing. If you have the disk version of **Antic**, you can port the program (FRACTL3D.PRG) over into your 520ST and run it. (You'll find an ST porting HELP file on side 2 of the monthly disk.) Otherwise type in the program from the listings section.

Save the program on disk, then compile and assemble it down into a ".o" file. Link and Relmod this ".o" file together with **apstart**, **aesbind**, **vdibind**, **osbind**, and **libf** into an executable program, (.pgm).

RUNNING IN 3-D

FRACTL3D is completely mouse-driven and pretty much self-explanatory. It will work in any resolution. You have a choice of creating two-dimensional or three-dimensional fractals in three color palettes and then saving the images to disk as DEGAS picture files.

After you get through the introductory Alert boxes, you choose your magnification. We're going to work on the familiar Mandlebrot equation for Julia curves.

Click on the > or < to increase or decrease magnification. You can choose any value. But if you use all the default values the first time through, you are guaranteed to get a good image.

The next two boxes select the X and Y coordinates of our magnification window. Following that we must choose the vertical offset scale for the Z coordinate. This will be ignored if we later choose a two-dimensional fractal.

Now we choose between a two or three-dimensional fractal. It may be a good idea to first choose the twodimensional image, so you can better see the differences in the three-dimensional fractal.

If you choose a three-dimensional representation, you will next be asked if you want hills or valleys. Finally, choose one of three color palettes and off you go!

The full fractal will take about 20 minutes to an hour to draw, depending on how much black space (infinity) is in the image. The more black, the longer it will take. You can abort any image in process by pressing and holding either mouse button.

When the image is complete, a box will appear permitting you to save the picture. Whether or not you choose to save your picture, you are given the choice to start all over again with the original default values.

PROGRAM TAKE-APART

The only **#include** file we need here is **osbind.h**. Below that we have a block of **#define** statements, which simply cause the compiler to replace the first constant (wherever it sees one) with the second constant. This means, for example, each time the pre-processor finds the string TRUE in the source code it will replace it with the string 1. It is a convention of C to make defines all upper-case.

The first two declaration lines save space for the in and out arrays. (See sidebar on BASIC VDI calls). Then the rest of the integers are declared—including three color palettes, Earth, Wind and Fire. The **char** declarations include all the alert box strings, and the path and filenames.

Note: Although our published listing of **alert()** breaks at the word "written," you should type the entire alert string on a single line without a carriage return.

continued on page 55

C ROUTINE IDENTIFICATIONS

In published C listings for the ST, it is often difficult to distinguish between subroutines supplied by the GEM libraries and subroutines written by the user. We therefore offer the following guide:

Generally, any function call in C that starts with the small letter **v** will be a call to the VDI Library. Such calls would include **v_pline()**, **vst_effects()** and so forth. Even though there are a lot of them, only a few are used frequently and they can be easily spotted.

The AES Library is broken into 11 different sublibraries, each of which are identified by their own fivecharacter prefix on the call name. The 11 different Libraries are:

- 1. APPL_ Applications Library
- 2. EVNT_ Event Library
- 3. MENU_ Menu Library
- 4. OBJC_ Object Library
- 5. FORM_ Forms Library
- 6. GRAF_ Graphics Library
- 7. SCRP_ Scrap Library
- 8. FSEL_ File Selector Library
- 9. WIND_ Window Library
- 10. RSRC_ Resource Library
- 11. SHEL_ Shell Library

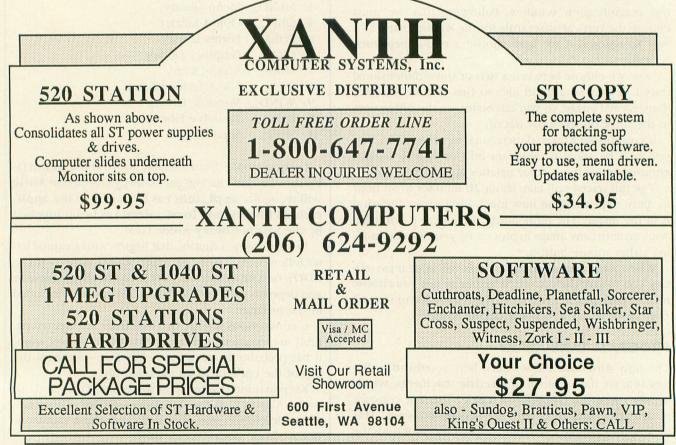
Using examples from the table above, those of you familiar with the C listings previously published in Antic will recognize appl_init() as belonging to the applications library, and form_alert() as being supplied by the forms library inside GEM.

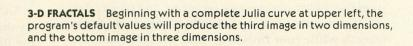
In most cases, a routine that begins with a capital letter followed by lower-case letters will be either a BIOS, BDOS, or XBIOS routine. But this is not always the case and depends on whether OSBIND.H has been included in the program.

C conventions require that **#defines** are written entirely in capital letters. So when you see an all-caps word, it has probably been defined elsewhere—either at the top of the code or in an included file.

Keep in mind that much of this is based on standards set by Alcyon C in the developer's toolkit. Other language developers may choose to alter these standards. But we hope not.—Patrick Bass







12

continued on next page

3-D FRACTALS continued from page 55

Next is the required C function, **main()**. This is a very short one, unlike our previous programs, and merely does exactly what it says. First, **initialize()**, then, **do (draw fractal) while (not finished)**. And when finished, **terminate()** the program.

INITIALIZATION

The starting sequence of instructions is found here. We open our virtual workstation and determine the width and height of the screen. We save the color palette currently in use, get the output resolution (0, 1, 2), present a Hello box, save space for a second screen and then leave.

DRAWING THE FRACTAL

Our biggest routine here is **draw_fractal()**. First it will save space for a **button** and make sure **finished = FALSE**, then it will erase the video screen, ask for the ranges of the picture and determine how the picture is displayed.

graf_mouse(256, 0x0L); will hide the mouse from view. Next we enter a double-nested loop, **yp** and **xp**, in which we figure and plot each fractal point in turn, from left to right and from top to bottom.

Again, the logarithm for figuring each point can be found Charles Jackson's introductory fractal article in this issue. evnt_mouse() tests the mouse buttons for an early exit if either button is pressed, graf_mouse(257, OxOL); will cause the mouse to reappear. We inquire whether the user wishes to save the resulting image, and then test if the user wishes to draw another fractal. If not, we are finished, and fall out of this section back to main(). If the user wants to save the picture, the next routine, save_it(), does the job in DEGAS format and the routine comes to an end.

PLOT RIGHT ALONG

Inside **plot_point()** is where we figure the Z component offset and either add or subtract it. The first **switch(terrain)** statement sorts that out. **Terrain** is where I execute the choice of whether HILLS (1) or VALLEYS (2) are desired.

If HILLS are desired, the scaled color number (0-15) is *subtracted* from **YP** in the **XP,YP** pair. This causes the resulting point to be proportionally *bigher* on the screen. If VALLEYS are wanted, the color number is *added*, thus moving the point *lower*. We keep track of the last point known in **old_xp** and **old_yp**. We **v_pline()** from the old point to the newly computed point and then go down to the computed **bottom**. And right before we leave, we set the **old_xp**, **old_yp** point to the new pair now that we're finished with them.

ALERT BOXES

Inside **get_ranges()** there are four sections of code that each do more or less the same thing. We'll go over the first in detail. First we set the value we are interested in to a default value, here **side=.11**;. Next we set **button** to FALSE, making sure it's turned off. The following statement opens a loop by doing exactly what it says: **while (button does_not_equal SELECT)** perform the block of code between the braces.

And since the button is FALSE the first time through we drop to the next statement. This statement says: Take the floating-point number **side**, convert it to an ASCII string with five numbers to the right of the decimal point and place down the string starting at memory location **numbuff**. The next line transfers the first five characters of that number inside the matching **alert** string, starting with the alert string's twentieth character.

The line below puts the Alert box on the screen and waits for a user response. The button number (1,2,3) is returned to the user inside **button**. The call takes the form: **x** = form_alert(icon, string);, where icon is the number of the icon desired (1-3), or 0 if no icon is wanted. string is the location of the alert string.

After the user clicks an Alert button, we test for two of the values in the two **if** statements below the **form_ alert()** line. Again, they do exactly what they say they do.

QUESTIONABLE PRACTICES

The next block of code is called **ask_questions()**, where we first determine if the final picture will be displayed in TWO_DEE or THREE_DEE. The code then determines the slope_rate and slope_amount, and figures the image left and right side.

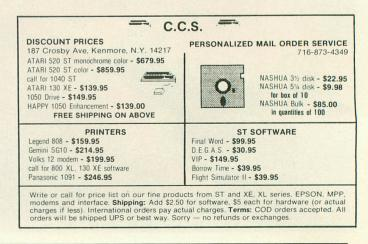
Next, if the user wants a TWO_DEE picture, certain variables are reset. The default type of terrain is determined, and changed if desired. The **switch(resolution)**; block of code will determine the proper color_step value and correct the filename extender to conform to DEGAS standard. Finally, we decide which palette to use and implement it in the **switch(palette)**; block.

The last procedure in the listing is the **clear_screen()** code which does exactly that. Actually, it fills a rectangle with a solid background pattern.

TERMINATION

Leaving is even easier. **terminate()** automatically closes the virtual workstation, restores the original color palette and exits this application.

Listing on page 101



ST CARTRIDGES

How to program plug-ins

by PATRICK BASS, Antic ST Program Editor

If you own an Atari 520ST, you have probably noticed an opening towards the back of the left side that looks as if it might hold a program cartridge.

Well, that's what the opening is there for, pardner. And in this article we are going to discuss not only how the two types of ST cartridges differ—but also how the 520ST recognizes when a cartridge is there, and how to place your own code inside a cartridge so the ST will use it.

WHAT ARE CARTRIDGES?

These days, most programs are stored on disks. However, cartridge programs are stored in a type of memory chip that you can only read. And ROM (Read Only Memory) chips won't "forget" the program when power is shut off or the cartridge is removed.


Unlike programs stored in RAM, cartridge code can't be hurt or destroyed by accidentally writing to the memory area it lives in. Also, since the program on a cartridge doesn't have to load in from a disk, it is instantly available for use as soon as the computer is turned on. Cartridges are also considerably more rugged than disks. You don't have to worry quite so much about spilling coffee on them.

Cartridges for the Atari 8-bit computers normally store 8K to 16K programs—unless you use special tricks such as bank-selection. Atari ST Cartridges can be as large as 128K without any trickery. Cartridge address space in the 520ST is found in memory beginning at \$FA0000 (16384000) and ending at \$FBFFFF (16515071).

There are two types of cartridges for the 520ST, Diagnostic and Application. Application cartridges have everyday runnable programs stored on them, and there may be more than one application on each cart. Diagnostic cartridges, however, are a different breed and we shall examine them first. Figure 1 Cartridge Application Header

(\$0) CA_NEXT	Next Header
(\$4) CA_INIT	Init code
(\$8) CA_RUN	Run code
	DOS time
(\$E) CA_DATE	DOS date
(\$10) CA_SIZE	Size appl
(\$14) CA_NAME	Asciz name
entra dani beli ni ola di tito comi Stati dalla di mana di tito comi Stati di Stati di Stati di Stati	

continued on next page



DIAGNOSTICS

Whenever you turn on the power or press [RESET], the operating system inside the ST checks for a diagnostic cartridge before practically anything else is done. This allows the diagnostic cartridge to "take over" the entire system, if desired.

The ST can tell if a diagnostic cartridge is inserted when the first four bytes of the cartridge (found at \$FA0000) contain the value \$FA52235F. If these four bytes are found, the computer will transfer control to memory location \$FA0004, where you should start placing your MC68000 machine language instructions.

Address register #6 (a6) will contain a return address if the cartridge ever wishes to return control to the regular operating system. The stack pointer will contain garbage. Most of the hardware registers will not have been touched, and RAM will not have been sized or cleared. The responsibility for initializing the memory controller is up to you.

APPLICATIONS

If the four bytes at \$FA0000 are \$ABCDEF42 the ST assumes that an application cartridge has been inserted, rather than a diagnostic cartridge. The ST attempts to read in the first ''application header,'' which is found starting at \$FA0004.

An application header contains information about the application(s) on the cartridge. (See *Figure 1*.) There can be as many applications on the cartridge as will fit into its ROM. But there must be one application header for each application.

The header is set up as follows: **CA_NEXT** is a long pointer to the next application's header, if any. If there are no more application headers on the cartridge, this value is \$00000000. **CA_INIT** is the long pointer to the application's initialization code. Again, a value of \$00000000 signals that no initialization is needed.

However, if there is initialization code, it is executed at startup time, as controlled by bits in the high byte of the **CA_INIT** longword. These high bits (24...31) are as follows:

Bit 0 (24)—If set, the initialization code is performed before the initialization of the interrupt vectors and display memory.

Bit 1 (25)—If set, cartridge initialization is performed before GEMDOS is initialized.

Bit 2 (26)-Unused.

Bit 3(27)—If set, the initialization is performed just before a disk boot is performed. This may change in the ROMmed TOS.

Bit 4 (28)-Unused.

Bit 5 (29)—If set, the application is considered to be a desk accessory.

Bit 6 (30)—If set, the ST will treat the application as a TOS program, and it is assumed that no AES calls will be performed.

Bit 7 (31)—If set, the ST will treat the application as a "TOS-takes parameters" application.

CA_RUN is a long pointer to the application's main entry point. **CA_TIME** and **CA_DATE** are DOS-format time and date stamps for tracking when the cartridge was last updated. **CA_SIZE** is a longword which states the amount of bytes in the application, and **CA_NAME** is the DOS-acceptable filename of the application ending with a single zero byte. By DOS-acceptable, we mean a maximum of eight characters, a period, and a three-character extender.

ROLLING YOUR OWN

When you decide you want to create your own 520ST cartridge, you'll need two basic items. At this writing, one is widely available and the other isn't.

The first is an EPROM burner and EPROM memory chips. An EPROM burner will "burn" a new program into the EPROM chip, which will then remember the program (even without power) until it is erased. These chips may be used over and over.


The other thing you need is the small circuit board you plug the EPROM chips into and the plastic case that encloses the cartridge. Both these items are currently pretty rare birds. **Antic** has been unable to locate a manufacturer or distributor of these boards in the United States. In fact, it was all we could do to find just one board for our own use.

But after stalking the elusive quarry for some time, we discovered that Computer Support of South San Francisco (an authorized Atari repair center for Northern California) had a diagnostic cartridge. We snapped the photo you see here just to prove its existence.


EXIT STAGE LEFT

We have described here all the information you need to decode any existing cartridge, or create your own. Cartridges are probably the handiest and most durable form of program storage. But although they aren't as fragile as disks, they are more expensive to produce. This leaves the basic decision to you. As for me? Here come the bad guys, pass me the cartridges, Ma . . . the ST cartridges, that is.





Essential guide to learning the inside information on the ATARI ST. Written for the user who wants thorough and complete descriptions of the inner workings of the ST. Detailed descriptions of the sound and graphics chips, the internal hardware, the Centronics and RS-232 ports, GEM, important system addresses and plenty more. Also included is a complete documented BIOS assembly listing. This indispensible reference is a required addition to your ATARI ST library, 450 pages. \$19.95



For the serious programmer in need of detailed information on the GEM operating system. Written especially for the Atari ST with an easy-tounderstand format that even beginners will be able to follow. All GEM routines and examples are written in C and 68000 assembly language. Covers working with the mouse, icons, Virtual Device Interface (VDI), Application Environment Services (AES) and the Graphics Device Operating System. Required reading for the serious programmer intrested in understanding the ST. 450 pages. \$19.95



MACHINE LANGUAGE Program in the fastest language for your Atari ST. Learn the 68000 assembly language, its numbering system, use of registers, the structure & important details of the instruction set, and use of the internal system routines. 280pp \$19.95 TRICKS & TIPS Treasure trove of fascinating tips and tricks allows you to make full use of your ATARI ST. Fantastic graphics, refining programs in BASIC, assembler, and C, learning advanced programming techniques and more. \$19.95

GRAPHICS & SOUND A comprehensive handbook showing you how to create fascinating graphics and suprising music and sound from the ATARI ST. See and hear what sights and sounds that you're capable of producing from your ATARI ST. \$19.95 LOGO Take control of your ATARI ST by learning LOGO-the easy-to-use, yet powerful language. Topics covered include structured programming,

graphic movement, file

handling and more. An

excellent book for kids as

well as adults.

\$19.95

PEEKS & POKES Enhance your programs with the examples found within this book. Explores using the different languages BASIC, C, LOGO and machine language, using various interfaces, memory usage, reading and saving from and to disk, more. \$19.95 PRESENTING THE ST Gives you an in-depth look at this sensational new computer. Discusses the architecture of the ST, working with GEM, the mouse, operating system, all the various interfaces, the 68000 chip and its instructions, LOGO. \$16.95

Abacus **Software** P.O. Box 7219 Grand Rapids, MI 49510 - Telex 709-101 - Phone (616) 241-5510

Optional diskettes are available for all book titles at \$14.95

Call **now** for the name of your nearest dealer. Or order directly from ABACUS with your MasterCard, VISA, or Amex card. Add \$4.00 per order for postage and handling. Foreign add \$8.00 per item. Other software and books coming soon. Call or write for **free** catalog. Dealer inquiries welcome—over 1200 dealers nationwide.

Part I: VDI calls

by JAMES LUCZAK Article by JACK POWELL and PATRICK BASS

ST BASIC has the potential to be a pretty powerful language—if you can get to it. Right now, it's buried under several windows and a particularly bad screen editor. But one very handy thing ST BASIC provides—to all programmers—is a fast way to test GEM's VDI and AES routines.

Unfortunately, Atari's ST BASIC Sourcebook only mentions the GEM routines in passing and gives just a few examples of how to use them. There's a good reason for this. The entire VDI and AES system consists of over 200 calls. Pretty daunting. But we all have to start someplace, so let's get at it.

In this issue, we will show you most of the GEM VDI calls and how to access them from BASIC. Next month, we'll finish up any leftover VDI material. Although we will be displaying our examples for ST BASIC, with a little effort, programmers of any language should be able to use the information.

But before we get our hands dirty, lets take a look at what we're playing with.

GEM IN A NUTSHELL

We refer you to the **Antic** January 1986 ST Section, *TOS Roadmap* for greater details. Briefly, GEM—which stands for Graphics Environment Manager—is a software interface between the ST operating system and the user. GEM, in turn, is made up of two parts: VDI and AES.

AES, which is mnemonic for Application Environment Services, is made up of VDI elements. And VDI, meaning Virtual Device Interface, consists of some even smaller routines. But for our current purposes, we will consider VDI to be the smallest building blocks in GEM.

When we speak of building blocks, we are really talking about machine language routines in the ST operating system which may be pointed to for accomplishing certain tasks. We might, for example, go to a VDI routine to draw one line in a desktop window. But we would go to an AES routine to draw the entire window.

WHY GEM?

When Digital Research, Inc. (DRI) sat down to write GEM, they decided to write it so that any applications program written according to the GEM guidelines would run on *any other computer that also had GEM installed*.

Not an easy task. The way DRI solved the problem was to set GEM up as a "virtual" computer. They decided what the perfect computer—regardless of manufacture—should perform like. They choose the perfect resolution, how many colors could be displayed, what devices could be driven, how information is exchanged and so forth. The "software" computer they designed is GEM.

For each version of GEM—such as the 520ST or IBM PC—DRI programmed GEM to translate the commands for the virtual computer into commands that came as close as possible to the machine they had GEM running on. The result is that the same set of instructions should perform the same job on either the IBM PC or the 520ST.

So it turns out that when you think you're programming your 520ST using GEM calls, you're really programming some super software computer deep inside the 520ST, and GEM is translating the commands from GEM to 520ST specific.

VIRTUALLY THERE

As mentioned, GEM consists mostly of machine language routines—or subroutines. These routines are accessed from higher languages in a way very similar to machine language routines in BASIC. This implies we will need to pass information to GEM and get information back.

DRI has classified the information into five different

groups: Contrl, Intin, Intout, Ptsin, and Ptsout. All five of these groups are arrays which hold integer (16-bit) values. Each array is much like a blackboard. The user writes values-or instructions-to GEM, which then acts upon them. The blackboard also provides a place for GEM to reply.

Intin and Intout (Integers In, Integers Out) are arrays for input and output parameter passing. Ptsin and Ptsout (Points In, Points Out) are for passing and receiving point coordinates. Contrl provides a place for passing and receiving Control values, such as opcodes and identification numbers.

Each VDI and AES routine contains an identification number, or opcode. When you wish to use a particular routine, it must be identified by its opcode number which is always placed in the zeroth element of the Contrl array.

Beyond that, the elements of the input arrays will require certain information, depending upon that routine's function. And certain output array elements may or may not return values which also may or may not be used by the programmer.

For practical purposes, what you as a programmer need to know is the name of the routine, the identifying opcode (taken care of by link files in most C languages), what the routine does, what input parameters it expects and where to put them, plus what output parameters are returned and whether to use them.

BASIC AND C

We're going to concentrate on BASIC here, but we'll throw in some details for you C programmers. Although there are currently no published sources of information on VDI and AES (outside of the Atari Developer's Kit), we fully expect there will be some available by the time this article appears in print.

To see how the arrays are used, let's follow, in BASIC, a VDI routine which is called v_pline in C. v_pline, which stands for VDI Polyline, has an identifying opcode of 6 and is used to draw one or more lines between points.

We're going to draw a diagonal line from X,Y coordinates 0.0 to XY coordinates 100 100

kes the form:
What it does
v_pline OPCODE number.
num is the number of
points to plot.
should always be zero.
X-coordinate of first point.
Y-coordinate of first point.
X-coordinate of second point.
Y-coordinate of second point.
Transfers control to GEM VDI

BASIC thinks in 8-bit bytes, and the GEM arrays are set up as 16-bit integers. Therefore, when POKEing VDI instructions in BASIC, we need to double each register number to point to the proper location to poke.

For contrast, let's look at a C listing for the same call. In C, you must also open a workstation before you can use any of the GEM system calls. We're not showing this here, but you will see it in any C listing in Antic. Look for the v_opnvwk() call.

In C, we put our instructions in the elements of an integer array, then place the entire array within the parentheses of the VDI call. Since the opcode number for the call is taken care of in a separately linked file, we used a pre-established label to identify the call. Alcoon C and its DRI developers' documentation have chosen the name v_pline in this case (which stands for VDI Polyline). Antic hopes these labels will remain standard, though some language developers may (shudder) choose to rename them.

Our v_pline call in C is:

points[4]; int

declare our points array.

```
points[0]=0;
points[1]=0;
points[2]=100;
points[3]=100;
```

v_pline(handle, 2, points);

THE VDI CALLS

We have arranged the VDI functions in four groups-Polymarkers, Polylines, Text, and Graphics.

Polymarkers are routines which plot one or more single points of a chosen shape to the screen. Polyline routines draw one or more lines to the screen. v_pline() is a polyline. The text routines manipulate text in a variety of ways. Graphics is a catch-all category of routines not covered in the first three categories.

Each of the functions, as listed, contains the name of the routine, the necessary BASIC code to set up the parameters, and a description of what the routine does. Many of the functions also have a list of attributes that will modify the action of the routine. You may also see notes referring you to related VDI calls.

Let's take a look at our familiar v_pline call. You'll find it in the polylines subgroup under the title "Polyline." The BASIC pokes are in the left column and their description is in the right. C programmers can identify the routine from its opcode number in Line 1.

The description gives you some idea of what polyline will do. The list of attributes tells you that you may adjust, among other things, the polyline's color, the type of line it is drawn with, that line's width, and so on. Looking elsewhere in the polyline section, you will find VDI calls-such as "Set Polyline Line Type"-that will adjust these attributes. On the bottom of the polyline description is a note pointing you to "Extended Inquire" for related information. continued on next page

CONTROL GEM continued from page 61

THE DEMONSTRATION

Listing 1 is an ST BASIC program that demonstrates some VDI routines. Type it in and SAVE a copy before you RUN it. (No, we don't have a TYPO II for ST BASIC yet.)

We are going to draw a rounded and filled rectangle, then draw a trapezoid polyline within it, using a thickened line. Next, we will randomly place 100 multi-colored and shaped polymarkers on the screen. Finally, we alter the text output to skewed, underlined and green, and print a message to the screen.

In lines 1060 to 1180 we initialize some variables mostly setting them up as reminders of their functions. But, in line 1060, the **pxy** array must be dimensioned since more than 10 array elements are going to be used in our program.

We briefly check for resolution in lines 1210 to 1240, then on to the main portion of our program.

Without going into line-by-line detail, you can see that we've placed the various VDI calls in labeled subroutines in the last two-thirds of the listing. (Our labels are the same as those used by Alcyon C, with the exception that there are no underline characters.) You might try collecting all your VDI calls in subroutine files which later can be used in any program you write. The rounded rectangle is created in lines 1330 to 1380. Since we are going to do a filled rectangle, we first choose the fill color, then choose the fill interior style, and finally the index into that fill style. You can find the fill pattern styles and indexes in your ST BASIC Sourcebook.

Having set up our rectangle, we work out the proper X,Y coordinates for its upper-left and lower-right corners and then go off and actually draw the box.

In lines 1420 to 1550, we use the polyline routine to draw an odd-shaped box with thick, red lines. (Those with monochrome monitors will find that any color value that is not zero will be black.) Notice that although there are only four corners to our polyline, we have five vertices (or X,Y points) because we must include both the beginning and ending points in our array.

Lines 1580 to 1770 place various polymarkers in random places on the screen. Then, in lines 1810 to 1880, we print skewed, underlined, green text on the screen. Note that we go to subroutine VSWRMODE to adjust the write mode of the text to transparent, so it won't look blocky if printed over a polymarker.

At the end of the program, we set our text effects back to normal, close our window and leave. It's always good programming practice to leave your work area the way you found it.

Listing on page 106

POLYMARKERS

POLYMARKER

BASIC CODE

1 poke contrl,7 2 poke contrl+2,num 3 poke contrl+6,0 4 poke ptsin,x 5 poke ptsin+2,y 6 vdisys(1) DESCRIPTION OPCODE NUM=Number of markers

X=Coordinate of first marker Y=Coordinate of first marker

A POLYMARKER plots a point expressed by it's X and Y coordinates. More than one point can be plotted at the same time. Enter the number of points to be plotted in LINE 2 (num), then give the X and Y coordinates for each point as in LINES 4 and 5. Increase the offset for PTSIN by 2 for each additional X and Y coordinate pair. For example, to plot 2 separate points, follow the above code. In LINE 2 give the variable num a value of 2 (for 2 points). Add LINES 6 and 7 as follows. LINE 6 poke ptsin+4,x1 LINE 7 poke ptsin+6,y1.

ATTRIBUTES:

Color Scale Type Writing Mode NOTE: See EXTENDED INQUIRE for maximum number of POLYMARKERS.

SET POLYMARKER COLOR INDEX

BASIC CODE

X DESCRIPTION

OPCODE

1 poke contrl,20 2 poke contrl+2,0 3 poke contrl+6,1 4 poke intin,x 5 vdisys(1)

X=Color Index (See COLOR INDEX)

SET POLYMARKER HEIGHT

BASIC CODE

1 poke contrl,19 2 poke contrl+2,1 3 poke contrl+6,0 DESCRIPTION OPCODE

continued on page 64

HIPPO DIGITIZERS AND MORE...

1

1

1

1

1

HI	Р	P	0	s	Т		S	0	U	N	D		D	I	G	I	T	I	Z	E	R	:				ECS . ■ 2.5µ
Digitall time ec and pla oscillos and sou	thos, j tybacl scope	chase crates . Usef	shifts S. Soft ul for	, voic ware analo	inc inc og la	ynthe clude ab m	esis a es ma neasu	ind re ny fui ireme	cogr 1 der nt ar	nition non: nd co	n, an strati ontro	d fou ons i ol too	nclue.	analy ting ludes	sis. a re sof	Adj al-ti twa	ustal	ole s grap	amphic				allows 400,0 secon peak s Har printe	s sampl 00 san d. = 1 signal a dware	ing u ples volt p und s plugs for h	per eak-to- ource. s into igh spee
HI	PF	0	v	IS		0	N		vī	D	E	0		D		2 1	1	' I	Z	E	R		T	HE	SPI	ECS
Digitize grabbe: and art Contact	r "sna ists. S	ups" c end vi	olor p ideo p	oictur	e in	n a si over	ngle the p	video	fran (rec	ne. (juire	Create es a r	es Ne node	eo file m)! I	s. Pe	erfec des	ct fo har	r gai dwai	ne-o	lesi 1d s	gner oftw	are.		resolu color) 1 volt compo Softwa system color to ima into pu	peak-to osite sy re colo picks ST pale ge. ■ H rinter p	bits ndar o-pea or si or "ve optimette ad lardvoort f	per d NTSC ik gnal.
0	U	R		0		T	H	E		R		S	Т		Р		R		0	D		U	С	Т		S
Profe HIP		al Serie ORD																			rue	multip	le fonts	, colui	nn	
Profe	ession	al Serie ONCE	s					Tl	ne ori	ginal	ST ide		cesso	r lead	s you	fror	n vag	ie id	eas t	hrou		afts to	clear, v	vell-		
		MPLI						Po	owerfi	ul, fle	xible		isy-to-	use d	ataba	ise. N	Aous	e-bas	ed s	creen	edit	or, 16-	level so	ort, me	erge,	
HIP	IPPO DISK UTILITIES TM					Re	sum, data compression, 10+ programmable commands. \$49.95 Recovers deleted or lost files, reconstructs damaged disks; find files, edit RAM, files, and track & sectors. Floppies and hard disks. Disk and memory map. \$49.95																			
HIP	POB	ACKG	AMM	ON TA	м			Sc	Sophisticated A.I. algorithm for challenging play. Play yourself or create rob watch them play. Learn A.I. theory. Full-color or B&W animation. \$39.95									te rob								
HIP	POSI	PELL [®]	м					Fi	Finds misspellings and suggests corrections. Word frequency stats, 30,000-word dictionary.																	
■ HIPPO RAMDISK™					R	User-defined dictionary. Works with most wordprocessors. \$39.95 Runs programs 10 to 100 times faster. You choose 1K to 4 megabytes to serve as ultra-fast drive.																				
■ HIPPO COMPUTER ALMANAC™				It	RAMdisk automatically appears on boot-up. \$34.95 It understands English, uses an A.I. parser and knows over 35,000 useful, intriguing facts.																					
■ HIPPO JOKES & QUOTES [™]			In	Many diverse topics from area codes to sports trivia, etc. \$34.95 Insulting jokes, dirty jokes, one-liners, puns and quotations. Search by keyword/author. Select rating of PG, R or X. May not be suitable for children. \$34.95																						
- 110	POAL	KL I™	4					A	rare o	collec	tion o	of full-	color	maste	rpiec	ce ar	t. Mo	e th	an 3() deta	iled	pictur	es in ov	er 10		
a nir	-							SC	reens	. 511d	e sho	w prog	gram.									39.95	,			
• HIP		PRO	M BUI	RNE	R ™																d 27	512. C	onnects	s to pr	inter	
	PO E			RNE	R TM			po Di	ort. El	ROM	l cartı g kit p	ridge l	boards ts hea	s avail d wea	able r and	sepa 1 pro	rately tects	\$1	39.9	5			onnects ad-clea			



Dealer inquiries invited. See your local dealer or contact Hippopotamus. VISA and Mastercard accepted. California residents add local sales tax. Please include \$3 for shipping. Allow 1–2 weeks for delivery. Price, availability and specifications subject to change without notice.

HIPPOPOTAMUS 985 University Avenue, Suite #12 Los Gatos, CA 95030 Phone: 408/395-3190 Telex: 650-284-0701

		COLOR INDEX	
Y=Height in vertical units 1-199 for LOW & MED 1-399 for HIGH		COLOR	PIXEL VALUE
	0	White	0
T of POLYMARKER TYPE 1	1	Black	15
	2	Red	1
	3	Green	2
DECONDENSI	4	Blue	4
	5	Cyan	6
OPCODE	6	Yellow	3
	7	Magenta	5
X-Polymarker type	8	Low White	7
	9	Grey	8
	10	Light Red	9
3=Asterisk	11	Light Green	10
4=Square	12	Light Blue	12
5=Diagonal Cross	13	Light Cyan	14
6=Diamond	14	Light Yellow	11
	15	Light Magenta	13
	1-199 for LOW & MED 1-399 for HIGH T of POLYMARKER TYPE 1 DESCRIPTION OPCODE X=Polymarker type 1=Dot 2=Plus 3=Asterisk 4=Square 5=Diagonal Cross	Y=Height in vertical units 1-199 for LOW & MED 1-399 for HIGHCOLOR INDEXT of POLYMARKER TYPE 10T of POLYMARKER TYPE 1123DESCRIPTION5OPCODE6X=Polymarker type 1=Dot 2=Plus103=Asterisk 4=Square 5=Diagonal Cross 6=Diamond11	1-199 for LOW & MED 1-399 for HIGHINDEXCOLOR0White0White1Black2Red3Green4Blue5CyanOPCODE6X=Polymarker type81=Dot92=Plus103=Asterisk114=Square125=Diagonal Cross136=Diamond14

NOTE: If the marker type is out of range TYPE 3 is automatically selected.

INQUIRE CURRENT POLYMARKER ATTRIBUTES

BASIC CODE

DESCRIPTION

1 poke contrl,36	OPCODE
2 poke contrl+2,0	
3 poke contrl+6,0	
4 vdisys(1)	
5 a=peek(intout)	Polymarker Type
6 b=peek(intout+2)	Polymarker Color
7 c = peek(intout + 4)	Writing Mode
8 d=peek(ptsout)	Polymarker Width
9 e=peek(ptsout+2)	Polymarker Height
10 vdisys(1)	

NOTE: You need only PEEK at the attributes that are of interest to you.

POLYLINES

Index

POLYLINE

BASIC CODE

DESCRIPTION

1 poke contrl,6 2 poke contrl+2,num 3 poke contrl+6,0 4 poke ptsin,x 5 poke ptsin+2,y 6 poke ptsin+4,x1 7 poke ptsin+6,y1 8 vdisys(1) OPCODE NUM=Number of X & Y pairs in the polyline. X=Coordinate of first point in polyline. Y=Coordinate of first point in polyline X1=Coordinate of second point in polyline. Y1=Coordinate of second point in polyline.

The POLYLINE function draws a line from one point expressed by it's X and Y coordinates to another point expressed by it's X and Y coordinates. The variable num in LINE 2 must have a miminum value of 2. You can draw more than one line by giving the appropriate X and Y coordinate pairs.

ATTRIBUTES:

Color Line Type Line Width End Style Writing Mode NOTE: See EXTENDED INQUIRE for maximum number of POLYLINES.

SET POLYLINE COLOR INDEX

BASIC CODE

1 poke contrl,17 2 poke contrl+2,0 3 poke contrl+6,1 DESCRIPTION OPCODE

4 poke intin,x 5 vdisys(1)

SET POLYLINE END STYLE BASIC CODE

1 poke contri,108 2 poke contrl+2,0 3 poke contrl+6,2 4 poke intin,x 5 poke intin+2,x

OPCODE

End style for begining point of polyline End style for ending point of polyline 0=Squared (DEFAULT) 1=Arrow 2=Rounded

6 vdisys(1)

SET POLYLINE LINE TYPE **BASIC CODE**

1 poke contri,15 2 poke contrl+2,0 3 poke contrl+6,1 4 poke intin,x

DESCRIPTION

DESCRIPTION

OPCODE

LINE STYLE 1=Solid 2=Long Dash 3=Dot 4=Dash,Dot 5=Dash 6=Dash,Dot,Dot 7=User Defined

5 vdisys(1)

SET USER DEFINED LINE TYPE PATTERN

BASIC CODE

DECRIPTION OPCODE

1 poke contrl.113 2 poke contrl+2,0 3 poke contrl+6,1 4 poke intin,x 5 vdisys(1)

Line style pattern word

The most significant Bit of the LINE STYLE PATTERN WORD is the first pixel in the line. For example a DASHED line style pattern word: BINARY : 1111111100000000 DECIMAL: 65280

SET POLYLINE LINE WIDTH

BASIC CODE 1 poke contrl,16 DESCRIPTION OPCODE

2 poke contrl+2,1 3 poke contrl+6,0 4 poke ptsin,x 5 poke ptsin+2,0 6 vdisys(1)

X=Line width in horizontal units

NOTE: Line widths are expressed in ODD NUMBERS. Default is 1. (1 pixel wide).


INQUIRE CURRENT POLYLINE ATTRIBUTES

BASIC CODE	DESCRIPTION
1 poke contrl,35	OPCODE
2 poke contrl+2,0	
3 poke contrl+6,0	
4 vdisys(1)	
5 a=peek(intout)	Polyline Type
6 b=peek(intout+2)	Polyline Color Index
7 c=peek(intout+4)	Writing Mode
8 d=peek(intout+6)	End style for begining point of polyline
9 e=peek(intout+8)	End style for ending point of polyline
10 f=peek(ptsout)	Line Width
11 vdisys(1)	

NOTE: You need only PEEK at the attributes that are of interest to you.

A (VDI listings will be continued next month.)

ATTENTION 800, XL, 400 and XE OWNERS: THE RAT* GIVES YOUR ATARI[™] A GREAT FUTURE!



Actual screen shows graphic versatility and resolution of ACCU-DRAW.

\$114⁹⁵ Gets you the complete system:

You love your ATARI and you like the idea of using a mouse in a computer system, like some of the more expensive systems.

The RAT SYSTEM has software that gives you fast and easy control of the cursor during programming. And we are now developing some exciting new waves of software that will set a new standard for the Atari 8-bit computers. And at good prices!

WE'RE GROWING. GROW WITH US.

- The RAT, the hi-res mouse
- ACCU-DRAW, the easy-to-use drawing program [used to make the drawing in the photo!](Vision software, 48K)
- CONTROL, the program that gives the RAT cursorcontrol_during programming!
- Text , the booklet that helps you use your RAT SYSTEM, (and shows you how to use your RAT in your programs, too!)
- ATARI-ARTIST[™], a very comprehensive drawing program, and a new addition to the RAT SYSTEM!

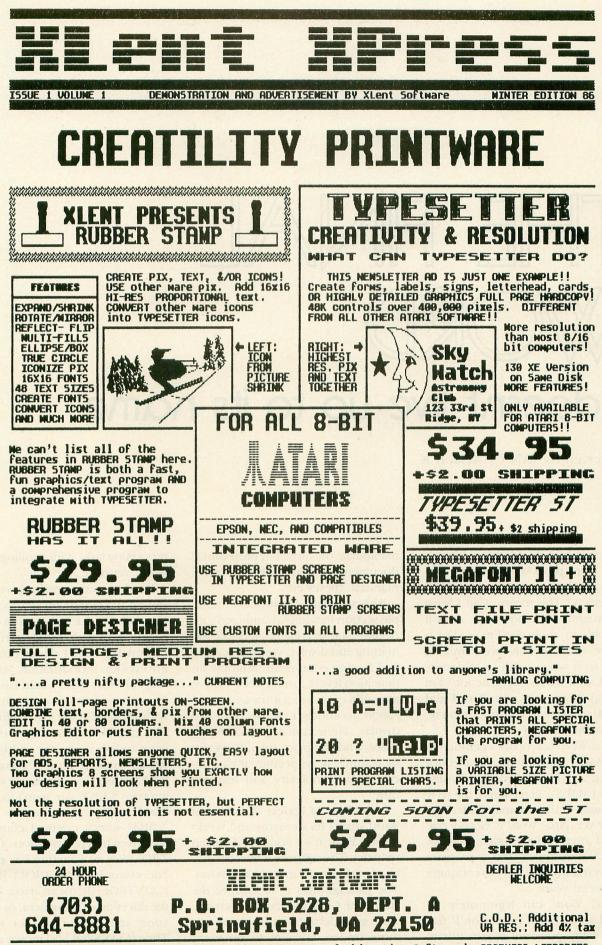
SEND check or M.O. + \$3.00 shipping to:

ZOBIAN-CONTROLS

P.O. Box 6406 Wyomissing, PA 19610 (215) 374-5218 10:00 AM to 3:00 PM

*RAT is a registered trademark for Zobian Control's mouse device. Patent Pending.

PA residents add 6% sales tax.



This ad was created by Ira Brickwan using TYPESETTER & White Lion Software's GRAPHICS LIBRARIES



Reviewed by IAN CHADWICK

My first rule of thumb when evaluating a word processing program is can I use the program itself to write the review? This means: Can I learn the program in a short time, does it resemble anything else I'm used to, is it free from serious programming flaws so it won't crash in mid-write and does it do an adequate job? I'm writing this review with **The Final Word**, so it satisfies my minimum requirements at least.

Final Word is actually a grandchild of EMACS, a mainframe text editor created at MIT. ST developers using Micro-EMACS will recognize the style and much of the command interface. Better yet, Final Word is closely patterned after Perfect Writer, another EMACS descendant and a program I've been using on a Kaypro computer for several years.

Final Word can legitimately be called a document processor. It features many powerful commands to manipulate the format of professional documents such as books, contracts, manuals, theses etc.

This software can produce multiple section headings (numbered), indexing, table of contents, intricate formatting and display, variable heading and footing commands, multiple indentation levels, form letter creation, appendices, enumeration and itemization, footnotes, multiple print and display environments, and much more. And the price for this wealth of features is an accompanying increase in complexity and learning time.

As a clone of Perfect Writer, Final Word shares its strengths and weaknesses. First, it's a command driven program. The software is translated almost verbatim from its IBM version, The package tries to rationalize the lack of a GEM interface by saying, "The great debate about whether it is more or less efficient to do word processing tasks with a rolling rodent is not yet over.".

I've done serious writing with both mouse and command styles of word processor and I feel it's a matter of taste. However, the GEM interface uncontestably makes things easier and involves less memorization. Many features of Final Word could have been incorporated into drop-down menus without the slightest loss of efficiency. This would have enhanced the program and overcome the multiple keystrokes required for some commands. If GEM was a deciding factor for buying your 520ST, you won't like Final Word at all.

Most screen oriented commands are driven by a combination of [CON-TROL] key or Function key presses. For example, [CONTROL] [F] and [CONTROL] [R] (or an arrow key) set the direction of movement, or display commands to forward or reverse. Then [CONTROL] [V] moves the display one screen in that direction.

Although I'm accustomed to using this kind of word processor, many people might consider Final Word to be a dinosaur compared to today's mouse-controlled or menu-controlled word processors. The command structure isn't difficult, but it is not mnemonic and is often awkward.

For example, although you can get a list of buffers, you have to remember their names in order to delete them rather than pointing to one with a mouse or a cursor. Also, this process—as well as many others requires two steps when one should suffice. It is not an intuitive system.

Format commands such as headers, footers, line spacing, and so on must be marked in the text with a "@" sign and enclosing fences such as curly braces or parentheses.

Marking a word this way: @b(bold) will cause **bold** to be printed in boldface. @i is for italics, @u is one method of underlining. Chapters, sections, subsections, paragraphs, appendices and appendix sections are numbered at print time, and a table of contents is automatically generated at the end of the document.

Enclosing a word with @index and fences will put it into an index, also printed at the end. Numbered footnotes can be generated within the text, at the bottom of a page or at the end of a chapter. Although you can center and justify text and set flush right or left margins for any line onscreen, you don't see the effect of most format commands until print time.

Surprisingly, there is no indication of end-of-page such as provided in WordStar, Word Perfect or even HabaWriter. You can get a line count, but no visible mark to locate page breaks. This little feature is sorely needed. You can force the program to jump a page break over a given space so graphs and charts are divided onto two pages, but it's still nice to be able to recognize the page end by sight.

There are two printer commands. One prints out the text exactly as seen on the screen without numbering, typefaces or the like. The other is the advanced "format" feature which incorporates all the @ command formatting features. The latter can also format your text for devices other than the configured printer—say for printing to disk.

One of the strengths of Final Word is its ability to open and maintain multiple buffers—each with a separate document or text. Up to 12 can be opened at once, but the program uses one for disk directories, another for "kill" text (which can be recalled with the [UNDO] key at the cursor location) and one for the Help file.

You can switch between buffers, moving text between them easily. I always maintain a "notes" buffer when I write, to jot down thoughts for later use or editing. You can also open two windows on screen, each showing a different buffer, and move between them. Not as elegant as the GEM windows, this is nonetheless a major advantage over other non-GEM word processors like ST Writer.

To gain memory for the multipledocument buffers, Final Word uses a virtual memory technique. It keeps a "swap" file on disk and frequently goes to it, swapping onscreen text with the disk file to keep in memory only the current buffer and to update the disk file with changes and additions.

A RAMdisk is almost essential to keep this frequent swapping from being annoying. The maximum size of the swap file is limited by disk space and must be created in eight-page increments (a 96 "page" file is roughly 100K which translates to about half that in single-spaced, printed pages).

The maximum document size I was able to load before getting told that my 96-page swap file was full was only about 48K. The program also fails to recognize my additional 512K upgrade, a serious drawback for the writer who may want a larger file in memory at once. The 512K upgrade ought to preclude a swap file altogether but it doesn't. Final Word holds less text than ST Writer in a single file. Also, the disk with the swap file MUST be kept in the drive and not removed, or the program crashes and you lose your text not currently saved. A recover program usually repairs your swap file, but it's a pain.

When you load the program, the previous contents of the swap file are brought into memory and shown on screen. Not always a desired occurence. If you were working with multiple buffers, you have to delete them now, or remember to do so at the end of a writing session. Otherwise, they're all recalled. This is sloppy programming. The swap file should appear empty when the program is loaded and avoid this nonsense.

Also, I found you can't delete the kill buffer or the directory buffer once you call for a disk directory! In order to get a directory of a new disk in the same drive, you must do a directory of the *other* drive first, then the second drive. Otherwise it retains the directory in a buffer and can't be coerced into forgetting it!

The translation from IBM PC to Atari ST was less than perfect, despite the company's claim to have created "crash-proof" software. For example, any attempt at highlighting will generate the alternate character set onto the screen—a jumble of mathematical symbols, Greek and international letters.

Final Word's Documentation is impressive—but not particularly good. You get a big, IBM-style box, three-ring binder and new-smelling, glossy paper. A large tutorial and a larger reference guide provide the answers to almost any questions you can imagine, with only a few oversights. Unfortunately you often have to dig deeper than you should to get an answer to a simple question.

Because this word processor demands more effort than most, care should be given to reading the manual before trying out more advanced options such as output device configuration and altering the default installation mode. But since the documentation was originally designed for the PC, it is less than complete when dealing with the ST. What files are required on your disks and what continued on next page parameters must be entered when loading are just two of the items missing. Much of the manual is barely adequate for ST users and sometimes requires experimentation to discover what's required.

Considerable wordage describes numerous IBM PC keys which aren't available on the ST, then neglects others which the ST sports. Also, several features don't seem to work such as the menu item "capitalization." And the Help feature is given no commentary at all. Worse, there is not enough room in the command line to include all the characters of disk ID, folder (path) name and filename, so wild cards are a necessary, though not always viable, solution.

Final Word uses separate format and print programs which can be run from the desktop (as TOS-takesparameters files—poorly documented but understood with a little tinkering) or from within the editor. This is unlike most other all-in-one programs. But it allows greater flexibility for output, although there is not a subsequent gain in memory as would be expected.

The program is protected, with which I have no disagreement, but one of the original disks is needed to validate and run a copied file. No mention is made of purchasing extra "originals" from the company. This would be better than carrying around an original in case of an accident.

Also, if there's a problem with the swap file, you must load the program, exchange the backup disk with an original, then insert the program disk again only to be told there is a problem and be deposited back at the desktop. It would have been friendlier if it checked the swap file before it bothered checking for the protection scheme!

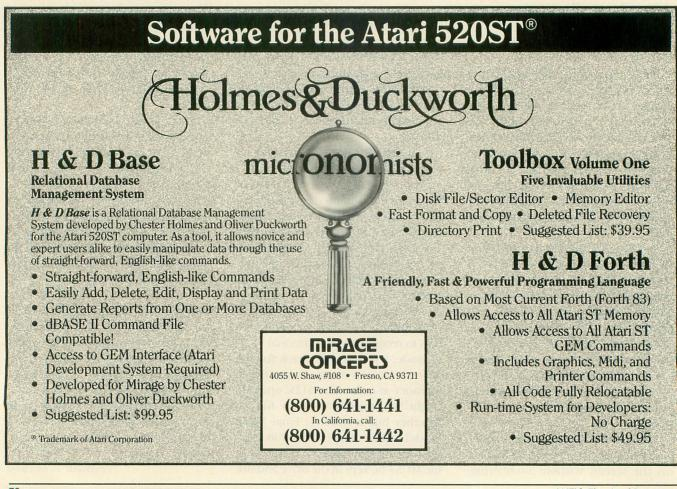
Final Word is a lot of work but will ultimately prove an excellent (if cur-

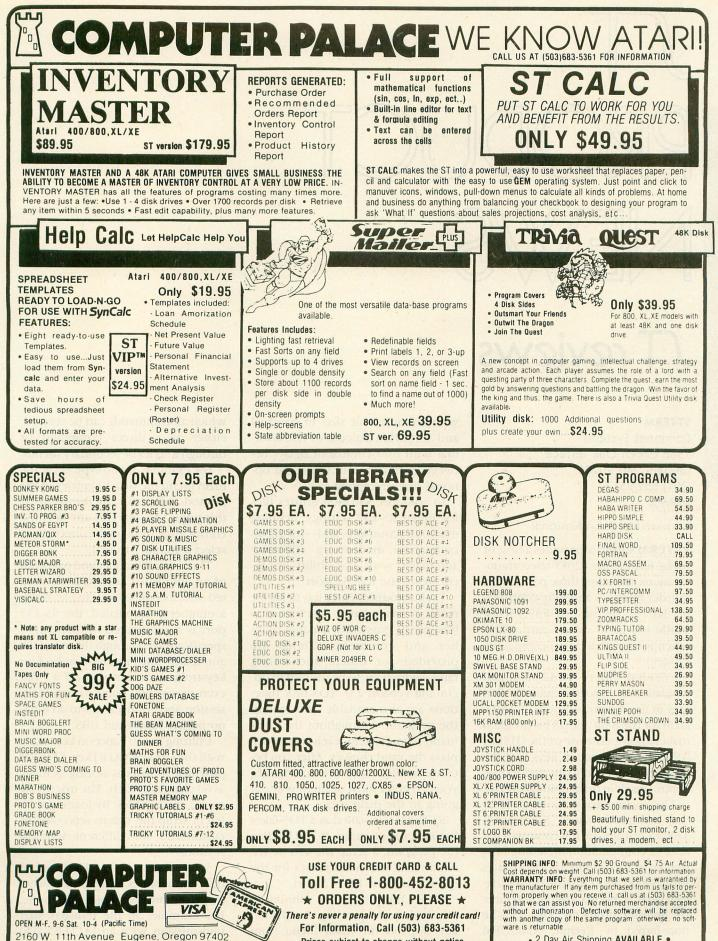
rently flawed) tool for the serious writer. However, the name is overly pretentious for the quality you get. And, once again, Mark of the Unicorn has pasted a hefty price-tag on their software. As it stands, Final Word (version 1.17) needs to be more thoroughly debugged. The documentation should be re-written for the ST, and the buffer management re-programmed. When all this is done, I will recommend Final Word to anyone who wishes to write in a "document" environment or to any professional writer. Until then, I'd continue to use ST Writer if I were you.

FINAL WORD

Mark of the Unicorn 222 Third Street Cambridge, MA 02142 (617) 576-2760 \$145

A





Prices subject to change without notice.

• 2 Day Air Shipping AVAILABLE •



ST reviews

ST-TERM

Commnet Systems 7348 Green Oak Terrace Lanham, MD 20706 (301) 552-2517 \$39.95

Reviewed by John Kosiorek

ST-TERM software provides a host of useful features for 520ST telecommunications, including three popular file transfer methods and fully controllable RS-232 settings. At \$39.95, ST-TERM is a good value—particularly when used with a Hayes-compatible modem.

STTERM offers VT52 terminal emulation in a program with similarities to the design and flow of AMO-DEM for the 8-bit Atari. This program makes appropriate use of the [HELP], [UNDO] and Function keys, but the lack of color, GEM icons and mouse control result in drab-looking screens.

The documentation consists of 20 well-organized pages. Among ST-TERM's features are full control of the RS-232 configuration including host remote echoing and six baud rates from 300 to 9600, 16K buffer for toggled capture, printer logging and three file transfer protocols. Files can be transferred by Kermit; XMODEM with unlimited file size; in standard and AMODEM dialects; or ASCII format with user control of delays between characters and lines, and optional line prompting.

In addition, ST-TERM utilizes files for initial RS-232 settings, defining macro function keys and—for Hayes compatible modems—a 400-entry autodialer with the ability to reconfigure the RS-232 port.

Each autodialer entry has fields for name, number, baud, data bits, stop bits, parity, password, account number and comments. Fields are provided for timers and billing rates—which are to be utilized in upcoming version 2.0. TOS disk functions are also available from within the program. Throughout the command menu system, each screen displays the valid choices. After you become familiar with the commands, you can enter most of them without going to the main menu.

STTERM is installed as a TOS-Takes Parameter application. When loading the program, a setup file can be entered to set the initial values for the macros and the RS-232 port.

When the program is running in terminal mode, pressing the [HELP] key displays the main menu from which all commands can be entered, either as a direct command or through a series of secondary menus.

For example, if you type [A] at the main menu the first 10 entries of the [A]utodial directory are displayed. At this point you can edit any of those entries, page through the directory, or select a number to dial.

The account number and password of an autodialed entry are transmitted once a connection is made. When a number is autodialed, the RS-232 port is re-configured to that entry's specifications. Through the use of the autodialer and macros, only four keystrokes can sign you off a 7-bit, even parity, 300 baud CompuServe session and connect you to an 8-bit, no parity, 1200 baud BBS.

Utilizing the 10 Function keys along with the [ALTERNATE] key, STTERM provides 20 macros storing as many as 60 characters each. The macros are stored in setup files. By loading a different setup file, macro sets could be customized for different terminal sessions.

While there are no GEM interface bells-and-whistles, many little touches make the program enjoyable to use. For example, all file transfers start transmission with an [ALTERNATE] [T] key entry. All editing is accomplished with the same keys, regardless of the data being entered—macros, autodialer or disk functions. If you accidentally press the [UNDO] key which will exit the program—you are asked, "Exit, Are you sure?". This is certainly one appropriate time for the much overused confirmation request.

The manual warns against selecting any printer function when a printer is not online. The ST's operating system waits for the printer to respond and the result is computer lock-up. (Actually, there is a BIOS call that will check for device availability. The software, not the computer, is at fault here for not checking to see if the printer is there.—ANTIC ED)

The 520ST is a very powerful computer. It would be nice to have modem software that takes advantage of more of its features. ST-TERM version 2.0 promises various improvements that are not currently included—such as connect timers and a billing calculator.

Also, having an autodialer with 400 entries almost requires some form of automated search capability beyond the current method that merely displays 10 entries at a time. In addition, the main menu or a status screen could display all the current RS-232 settings and translation modes, making it easy to scan this data if things aren't going right.

The ST-TERM disk is copy-protected but Commnet Systems will provide a backup disk for \$10.

TRANSYLVANIA, CRIMSON CROWN

Polarware/Penguin Software P.O. Box 311 Geneva, IL 60134 (312) 232-1984 \$34.95 each

Reviewed by Mike Fleischmann

In **Transylvania** you are a brave traveler journeying to Transylvania to search for the king's daughter who disappeared under mysterious circumstances. You receive a letter from King John (in your program documentation) asking for your help, as well as a business card from Zin the Wizard and a page from the local newspaper.

Beginning your trek at an ancient stump, you are almost immediately confronted by the land's monstrous inhabitants. There are bats, floating figures, voices from nowhere, strange forces, witches—and an annoying werewolf that incessantly hounds you (excuse the pun) until you find a way to dispose of it.

Now, in **The Crimson Crown** (Further Adventures in Transylvania) you are once again a bold adventurer. But this time the king has died and the evil vampire has taken his magic crown. You must somehow find the crown and get it back before the vampire learns of its magical powers and bends them to his will.

In this adventure you have two traveling companions, Eric the Crown Prince and the Princess Sabrina. Each has a definite role to play in the adventure, but it is up to you to find out what those roles are and to use them to succeed in your quest.

Included with your disk is a full color poster, a map of the country-

side, a journal, and a sealed parchment. Do not open the parchment! In the game there are definite instructions for what to do with the parchment and you lose some of the fun when you peek early.

You start the game on the shore of a lake, but soon fall into a trap. It seems as if the entire land is out to get you!

You will also see some old familiar places and animals from the earlier Transylvania adventure. I found that this gave Crimson Crown a nice feeling of continuity. But you don't need to have played the previous adventure to enjoy this one.

Crimson Crown is a riddler's delight. At least four major riddles need to be solved. Also, during your journeys you will occasionally come across a hooded sage who gives you cryptic hints—more riddles, of course—about how to solve the adventure.

Of the two adventures, I would rate Transylvania as easy-to-medium. Crimson Crown is definitely continued on next page

ELECTRONI	CONE*	
STAR S.G. 10 219.99 PANASONIC 1091 219.99 EPSON LX80 219.99 ATARI 1027 99.99 (LETTER QUALITY) 4TARI 1025 ATARI 1025 149.99 ATARI 1020 19.99 ATARI 1025 149.99 APE FACE INTERFACE 49.99 UPRINT INTERFACE 49.99 MPP 1150 INTERFACE 49.99 MODEM 37.99 1030 MODEM 49.99 MPP 1000E MODEM 49.99 MAXELL DISK (S.S./D.D.) 9.99 BULK COLORED DISK 9.00		ECTRONIC BEST SERVICE ONE CALL 0. Box 13428 • Columbus, Oh. 43213 SOFTWARE/HARDWARE FOR ATARI ST. 9 520 S.T. COLOR MON. 788800 DRIVE KEYBOARD 5 FREE PROGRAMS 5 FREE PROGRAMS 5 ST. SOFTWARE VI.P. 119.99 HIPPO C 49.99 TYPESETTER 25.99 TYPESETTER 25.99 TYPESETTER 29.99 FAHRENHEIT 451 29.99 FAHRENHEIT 451 29.99 FAHRENHEIT 451 29.99 FAHRENHEIT 451 29.99 FAHRENHEIT 451 29.99 FOR THE ALL COLLECT
ATARI WRITER 1C PRINTER BOVE 95 HOW TO ORDER: CASHIER CHECK, or VISA* (Add 4% for charge cards). C.O.D.'s. SHIPPED U.P.S. PRICE SHIPPING: Prompt one day shippin residents add 5.5% sales tax. Add §3 Add §5.00 on all orders over \$100.00 INTERNATIONAL: Actual freight cha tinental United States including A.P.C. <i>CALL OR WRITE FO</i>	. NO PERSONAL CHECKS NO ES SUBJECT TO CHANGE. ng on in-stock merchandise. Ohi .00 on all orders under \$100.00 arge on all orders outside the con D. R FREE CATALOG	9 HRANSYLVANIA 25.99 HABA WRITER 39.99 FLIPSIDE 22.99 CHAT 15.99 INFOCOM (ALL) 26.99 HACKER 24.99 0
	IC ONE * CALL (6 lox 13428 • Columbus, Of	to the second territor and contraction and the

harder—especially if you have trouble with riddles, as I do.

The graphics are good in both programs but Crimson Crown's screens are somewhat superior. Nevertheless, both adventures contain colorful, atmospheric and well-detailed pictures. In one screen, there is even a small spider on a web that is clear and distinct.

Both Transylvania and Crimson Crown use an interpretive parser called "Comprehend" which allows use of full sentence commands and has a vocabulary of over 1,000 words. I found Comprehend easy to use. It understood what I wanted to do about 80 percent of the time—which meant that I wasted very little time rephrasing my instructions so the programs could understand them.

The adventures are not without their flaws. The worst is probably the text scroll. When there is enough text to fill the area at the bottom of the screen, the program waits for you to press the mouse button or a key. I often found myself typing in commands twice. Also, if you try to type while the text is being put on the screen, the type-ahead buffer captures only a few characters randomly. This annoyed me at first, but I soon adapted and the problem became only a minor inconvenience. In all fairness, when running the programs in text mode, covering ground you are familiar with, you don't experience this problem.

Crimson Crown has a few logic flaws. As an example, I had been trying to get some flies to feed a hungry frog. In a cellar, when I felt the ceiling, I had bugs raining down on me, but I couldn't get any to feed the frog with.

The programs let you save as many as four games on the game disk, so you don't have to constantly switch disks. Also the company is supportive. You can get a free book of hints just by writing in.

Overall I think these two programs are worth the money and quite enjoyable to play. Even my wife (who is no adventure fan) liked the pictures and enjoyed the text.



You can enter until March 31

You still have a chance to win some of the \$2,000 worth of cash and software prizes in the **DEGAS** Art Competition, sponsored by Batteries Included and judged by **Antic** magazine. Create an Atari 520ST picture with BI's powerful new DEGAS paint program, reviewed in the February 1986 **Antic**.

There are two grand prizes of \$500 cash—one each for the best color and best monochrome picture. Five runner-ups receive a selection of ST software from the Antic Catalog and BI, plus one-year subscriptions to Antic Magazine.

Entries must be received by March 31, 1986 at **Antic**, 524 Second St., San Francisco, CA 94107. Only registered owners of DEGAS software may enter the DEGAS Art Competition. Complete rules can be found inside specially-marked DEGAS software packages, along with the official entry form which must accompany each disk entered in the competition.

WORD FOR WORD

Bay View Software 177 Webster Street, A-295 Monterey, CA 93940 (408) 373-4011 \$39.95

Reviewed by Sol Guber

Why buy a computer Scrabble game? Well, it's fun to test your wits and vocabulary against the 520ST. And maybe you have trouble finding opponents at your own level.

Word for Word is a Scrabble-type game that even lets you design your own boards. It is almost completely mouse-driven and can be played by as many as four people simultaneously. Or the ST can take on three human opponents—at three different levels.


The board used for the game can be a normal Scrabble board with squares that double or triple the value of letters or words. There are also bonus squares that increase the value of a letter by a fixed amount.

The computer plays at three levels—beginner, intermediate, and advanced. And it thinks "out loud." You can see the words and their placement on the board as the ST considers its move. At the beginner level, the software plays a mediocre game and can easily be beaten. (*Note: this is the reviewer's opinion. We didn't find the beginners level all that easy!*—ANTIC ED) At the intermediate level, the computer plays well. At the advanced level, the fun really starts.

Word for Word can help increase your vocabulary. You can let the computer suggest words for you, using your letters. This will teach you some new (and often arcane) words.

Another vocabulary booster is based upon the rule of Scrabble that lets you challenge your opponent as to the validity of his words. This option is built into Word for Word. The computer can challenge one of your words and vice versa. The computer has a 50K dictionary built into the system. However, it cheats! Every so of-

Incellicom



A COMPLETE Communications System

Now you can tap any of the countless telephone data based INFO sources, EXTRACT and FILE that data away for use later. Suddenly, your computer is the smartest terminal around because INTELLICOM emulates such terminals as:

- Digital VT51/VT100
- TeleVideo 910 ADM3 A/5
- ADDS Viewpoint/25
- CompuServe Executive
- TeleVideo 925

Now you can transfer both binary and text files, using simple ASCII, ASCII Capture, Xon/Xoff, XMODEM (both Checksum and CRC are supported),

tax. Add \$5 shipping for all orders.

KERMIT or CompuServe A Protocols. Operate at any speed up to 9600 baud without ever being outdated as higher speed/lower priced modems are introduced.

Simple menu selections, with a built in **HELP** facility keep it easy forever.

Autodial directories and auto login are supported along with simultaneous printing.

Additional features: Variable Buffer Size reduces disk activity, while utilizing RAM capacity. Customizing utility program included to ease installation and use. Persistence feature for autodialing and auto login. Auto login script files can be used to support almost any smart modem and/or automatically log into your favorite remote system. User defined function keys. Color support. Remote access.

Best of all, the entire versatile INTELLICOM package costs you only **\$69.95**. FOR YOUR 520 ST!!

INTELLICOM is currently being used by ARMCO Steel, General Motors, Smithsonian Institute and countless other large corporations and government agencies worldwide. INTELLICOM is also available for use on IBM PC, Jr., AT and other true IBM compatibles as well as the Sanyo 550 series.





PRODUCT NEWS continued from page 74

ten in the advanced version, it will throw in a bogus word. I do not feel that this is an error on the part of the programmer, but a feature to keep human players on their toes.

You can, of course, also use made up words and when the computer challenges the word, explain that you have looked up the word in a dictionary. You do this by clicking the COR-RECT box. But it takes a mighty low person to cheat a trusting 520ST.

It's easy to use the mouse to design and save your own board layout and your own letter values and frequencies. This feature makes the game even more fun.

For example, I always thought it was unfair to have only one highvalue X. And now I regularly play with 12 Xs. This makes for a much higher-scoring game. Or you can increase the amount of letters taken by each player per turn. Add more blank tiles, lots of triple word squares and higher values for exotic letters—the whole character of the game is changed. Word for Word uses drop-down menus for commands, so the clear and complete manual is not really needed at all. The play is quick and exciting and uses the capabilities of the 520ST very well. The mouse is used to good advantage both in manipulating the letters and pointing to the spot where they should go. When there are more than one human players, you can hide your words from the other person when you take your turn.

My only complaint is that Word for Word came from an IBM PC version, and there is not a word in the manual about the ST. Otherwise, this is a good, solid version of a board classic.

A MIND FOREVER VOYAGING

125 Cambridge Park Drive Cambridge, MA 02140 (617) 492-6000 \$44.95

Reviewed by Harvey Bernstein

As any longtime reader of **Antic** probably knows by now, I have been an avid Infocom text-adventure freak

PARTS / SERVICE FOR ATARI* COMPUTERS						
FLAT SERVICE RATES BELOW INCLUDE PARTS & LABOR, 60-DAY WARRANTY						
	\$49.50 810 \$79.					
	KL\$49.50 800XL\$49.5					
	anged with rebuildable exchange. Include \$7.00 r	eturn snipping and insurance.				
INTEGRATED CIRCUITS	BARE BOARDS					
C014805 \$11.50	With parts list					
C012294 \$8.50	850 INTERFACE BOARD \$12.50	10K Rev. "B" O.S. Upgrade				
C012296 \$8.50	Build your own interface!!	for older 800/400's				
C014795 \$8.50 C014806 \$8.50	810 Analog Board \$2.00	End printer/disk drive timeouts &				
C010745 \$8.50	810 Rear Board \$3.00	OTHER ERRORS. Many new programs				
C010750 \$8.50		require Rev. B. Type the following				
	DISK DRIVES, Etc.	peek in Basic to see if you have Rev.				
MODULES/CIRCUIT BOARDS	810 Custom Drive w/o Case \$95.00	B. PRINT PEEK(58383). If the result 56 you have the old O.S. Three Chip				
complete with IC's	850 Custom Interface PCBA \$79.50	ROM set with instructions				
16KRAM Memory Module - CX853	Replacement 810 Drive Mech \$70.00	\$10.00. Complete 10K Rev. B				
\$15.00		module				
800 10K Rev. B OS Module \$15.00						
800/400 CPU Board with GTIA \$15.00	SOFTWARE					
800 Main Board \$15.00		GTIA Upgrade For 800/400				
400 Main Board \$15.00	Basic Cartridge \$15.00	Add additional graphics modes and				
800 Power Supply Board \$10.50 810 Data Separator Board	Editor/Assembler w/Manual \$15.00 Q + Bert Cartridge \$10.00	make your older computer compatible				
upgrade with instructions \$15.00	Popeye Cartridge \$10.00	with the latest software.				
810 Sideboard w/o Sep. & 1771 \$37.50	Kindercomp Cart \$10.00	Instructions included \$11.50				
810 Rear Power Board \$19.50	Buck Rogers Cart	in and age Persistence				
Replacement transformer for 800/400,	Donkey Kong Cart \$5.00	and a local stands				
810, 1050, 1200XL, 1020 \$15.00	Crossfire Cart \$5.00	810 Drive Upgrade				
800XL/600XL.130XE	Chicken Cartridge \$5.00	Greatly improve the performance of				
Power Supply \$25.00	Picnic Paranoia Cart \$7.50	your older 810, stabilize the speed				
SAMS Service Manual	Clown & Balloons disk or cass \$5.00	with the addition of an analog and				
for 800, 400 or 800XL \$19.95 ea De Re Atari \$12.00	Stratos disk	redesigned rear board.				
Inside Atari Basic \$6.50	The Factory disk \$5.00	Instructions included \$32.50				
800 OK Board Set \$37.50	Frogger cassette \$5.00	Instructions included \$32.50				
810 Board Set	The Pond disk \$5.00	the second				
800 48K Board Set \$59.50	Pac-Man cart \$5.00					
AMER	AMERICAN TV — 415 - 352-3787					
Mail Order and Renair	Mail Order and Repair 15338 Inverness St., San Leandro, CA 94579 Retail Store 1988 Washington Avenue, San Leandro, CA 94577					
Retail Store	1988 Washington	Avenue, San Leandro, CA 94577				
Terms: We accept money orders, perso	nal checks or C.O.D.'s VISA, MasterCard ok	av on orders over \$20.00 No personal				
checks on C.O.D.						
	on orders under \$150.00. Add \$2.00 for C.C	D.D. orders. California residents include				
6-1/2% sales tax. Overseas shipping ex	ktra.					
Prices subject to change without notice. We reserve the right to limit quantities. Sales limited to stock on hand. Foreign shipping						
extra.	and an Hat	internal to a dama de la dama de				
Much more: Send SASE for free	price list. * Atari is a reg	istered trademark of Atari Corp.				

ever since I bought my Atari 810 disk drive and Zork I on the same day. Thus it was with great anticipation that I greeted **A Mind Forever Voyaging**—Infocom's first 128Kminimum game and its first original release for the ST. Written by the venerated Steve Meretzky, whose previous credits include Planetfall, AMFV is the most original game to come out of the Infocom stables in ages.

The game begins in the year 2031, when you make the shocking discovery that your life and memories until now are just electronically implanted delusions-that you are actually a sophisticated computer known as PRISM! The reason for revealing your true origin is somewhat sinister. Society is on the verge of collapse, so the ruling powers have instituted the Plan-a complex series of sociopolitical steps designed to put civilization back on the right course. Your job is to enter a series of simulations-10, 20, 30 years into the future-in order to test the long-term effects of the Plan. But what is the Plan. and who is really behind it? Is the Plan truly a boon to mankind, or does it need to be stopped? And if so, how can it be stopped? Answering these questions becomes the ultimate goal of A Mind Forever Voyaging.

As expected, AMFV makes no use of the GEM interface and contains the usual Inocom parser, only larger. Command structure is actually twofold. In the early parts of the game, you cannot move or pick up objectsdon't forget, you are a computer. Instead you can enter different "modes," allowing you to tie into a worldwide news service, communicate with human beings, review your own message banks, or even interface with other terminals. In this manner, AMFV is very much like Suspended. Once inside the simulations, however, it becomes a standard adventure.

AMFV is considerably more openended than your average text adventure. You can wander almost anywhere, and you don't get killed (at least not that I've discovered). The bad news is that this game continues the trend started with Cutthroats and Hitchiker's Guide—if you don't do the right thing at the right time, everything comes to a standstill. Oh, you can walk around, all right, but nothing happens to advance the story and the other characters can't be found. At least with a locked door you have some idea of what to try next.

The expanded memory of the ST allows for one of the nicest upgrades of the Infocom parser—the "oops" command. If, like me, your mind works faster than your fingers, you might type something like "Unlock the doob." Rather than retype the whole command, simply typing "oops door" will correct it. Nifty!

A Mind Forever Voyaging is an essential addition to the library of any ST owner who loves Infocom games as much as I do. Whatever else they may have in the works for 128Kminimum computers will have to go a long way to beat this.

New Products

Rising Star Industries has announced the first of what will apparently be a series of software development utility packages. **Resource Disk—Volume 1** (\$79.95) contains a command line interpreter called COMMAND.PRG that's similar to the interpreter in the Developer's Toolkit. The disk also contains a modem program, a file comparison utility and other goodies.

Rising Star Industries, 25500 Hawthorne Boulevard, Suite 2000, Torrance, CA 90505. (213) 373-9112. PRESS.

Activision's **Hacker** (\$44.95), demonstrated at COMDEX, has reached the **Antic** offices in final form. Nice graphics. A real improvement over the 8-bit version. We're still awaiting **Borrowed Time** (\$49.95) and **Mindshadow** (no price at press time).

Activision, P.O. Box 7286, Mountain View, CA 94043. (415) 960-0410. FINAL/PRESS.

After all the publicity on **Brataccas** (\$44.95), it's nice to see that the game has made it into the marketplace. From Psygnosis LTD, this sci-fi animated graphics epic includes very nice packaging and a bonus poster by Roger Dean.

Distributed in U.S. by Apex Resources, 17 St. Mary's Court, Brookline, MA 12146. (617) 232-9686. FINAL.

Polarware/Penguin Software has more graphics adventure games coming. The Coveted Mirror, Frank and Ernest's Adventure, and Oo-Topos are all currently in development. Prices are not yet available. Oo-Topos is a space-pirate adventure by Michael Berlyn of Infocom fame. We can't wait.

Polarware/Penguin Software, 830 Fourth Avenue, P.O. Box 311, Geneva, IL 60134. (312) 232-1984. PRESS.

In what is hopefully the continuation of a recent trend, another Macintosh developer is announcing software for the ST. Assimilation, Inc. has officially announced the development of four software applications/utilities and two hardware products. The company, which has not yet named the new ST products, created a macro-key programmer and a printer spooler for the Mac. Also in the works is an ST version of their successful Macintosh **Turbo Touch**—a trackball-like device—for the ST.

Assimilation, Inc., 485 Alberto Way, Los Gatos, CA 95030. (408) 395-7679. PRESS.

Firestorm (\$15) is a new arcade game from inner fire software. Written entirely in 68000 machine language, Firestorm features a three-track music sequencer, smooth colorful animation and 19 levels of multiple rounds. User groups ordering 10 or more copies of the game directly from inner fire will pay only \$10. The company has also announced that the complete source code for the game, music sequencer and custom graphics drivers is available for \$100.

inner fire software, P.O. Box 36503, #259, San Jose, CA 95158. PRESS.

Monarch Development has created a Shape & Icon Editor for the ST called **SHICED** (\$19.95). This programmer's utility should help you customize your icons. It can also be used to create small graphics shapes to be manipulated by your programs.

Monarch Development, 3927 Fisher Road N.E., Salem, OR 97305. FINAL.

For those game players with monochrome monitors, The Other Valley Software presents **Monkey Business** and **Delta Patrol** (\$24.95 each). Delta Patrol is a helicopter arcade blaster and Monkey Business bears a marked resemblance to the classic Donkey Kong.

The Other Valley Software, 8540 Archibald, Suite A, Rancho Cucamonga, CA 91730. (714) 980-0440. FINAL.

Holmes & Duckworth, the unusual programming duo from Mirage Concepts, have thrown their hats into the ST language arena with **Holmes & Duckworth Forth** (\$39.95). This is an 83-standard Forth which is fully relocatable with a 32bit stack and full GEM access. The language was used by Holmes & Duckworth to develop their **ST Toolbox** (\$39.95) utilities.

Mirage Concepts, 4055 W. Shaw, #108, Fresno, CA 93711. (209) 227-8369. FINAL.

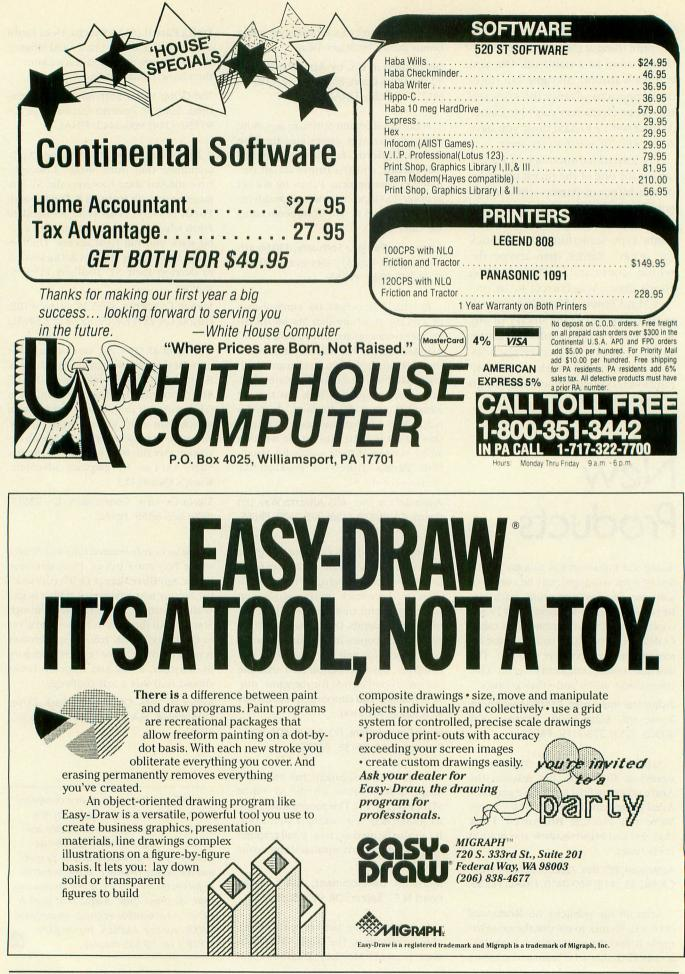
Ultima II (\$59.95), one of the most popular fantasy role-playing games in the 8-bit market, has been translated to the ST. The popular Lord British adventure sits in GEM with full drop-down menus, from which you may choose your armor, weapons, or make other life-and-death decisions. (See this issue's review of another Sierra On-Line ST graphics adventure, **King's Quest II**.)

Sierra On-Line, Coarsegold, CA 93614. (209) 683-6858. FINAL.

The anxiously awaited final installment of the Enchanter trilogy, from Infocom, is here. **Spellbreaker** (\$44.95) concludes the fantasy text adventures which began with Enchanter and continued through Sorcerer. All three are very close relatives to the famed ZORK trilogy. Spellbreaker is rated up there in the "expert" category by Infocom. So all you Infocom freaks should find this a real challenge.

Infocom, 125 Cambridge Park Drive, Cambridge, MA 02140. (617) 492-6000. FINAL.

New ST product notices are compiled from information provided by the products' manufacturers. Antic assumes no responsibility for the accuracy of these notices or the performance of the product. Each mention is followed by a code word indicating that, at press time, Antic bad seen a FINAL marketable version, near-final BETA, earlier ALPHA, incomplete DEMO, or PRESS release.





4xFORTH [™] Level 1

\$99.95

Software

Atari ST

for the

Multiuser, Multitasking system based on the 83 Forth Standard with high level compiler, full screen editor, an error checking assembler, access to the Atari file system, and much much more.

4xFORTH Level 2

\$149.95

Including all of Level 1 plus floating point mathematics and an easy to use GEM interface.

Forth Accelerators TM \$75.00 Optimizer for 4xFORTH which improves the execution speed of high level 4xFORTH by 30 to 80%.

ST Coloring Book [™], The Sampler \$34.95 Two diskettes of Neochrome clip art, The Sample is a preview of future Coloring Books such as World Atlas, Paper Dolls, Animals, Birds, Graphic Arts, & Architect's Symbols.

The Dragon Group, Inc. 148 Poca Fork Road, Elkview, WV 25071 304/965-5517 Dealer Inquires Invited ©1985

Atari 520 ST & Neochrome are trademarks of Atari Corp. 4xFDRTH, Forth Accelerator, & ST Coloring Book are trademarks of The Dragon Group, Inc.

Software for the

DISK LIBRARY

This program is based on the card catalog in public libraries that you reference to find a book or subject of your choice.

What You Do:

- * put each of your disks in a drive so the directory can be read
- * add comments to describe disk, folder & file uses
- * allows you to add or change names of your disks

What The Program Does:

- * FILES, CATEGORIZES & CROSS REFERENCES each disk. each folder, & each file in your library creates a **PERMANENT** file of your library
- * automatically UPDATES information when changed * provides on screen or printed LISTING of the complete file, disks only, folders only, folders & files, files only
- view or print by filename, type, size or date
 SHOWS: total disks, total folders, total programs and total
- bytes used and free for each disk and in complete library
- * SEARCH (like a word processor) in all or any fields * LOOK-UP TIME from "desktop", under one minutel
- * Look-up time from a running program, 20 SECONDS OR LESS
- * supports single or multiple drives
- * supports multiple files; over 1000 names per file

Operates completely in GEM with drop-down menu, icons and

rubber windows. DISK (allows you to make your own back-ups) \$39.95

SATISFACTION GUARANTEED - If you are not completely satisfied, you may return the program within 15 days for a full refund of your purchase price.

Write or call for detailed free catalog of ST programs. VISA & MASTERCARD ACCEPTED - C.O.D. Shipments add \$2.00 Price includes shipping, handling and tax. Orders normally shipped in 24 hours Dealer inquiries invited - Programmer inquiries invited. ATABL and ST are trademarks of Atari Corporation

Extended Software Company 11987 Cedarcreek Drive - Cincinnati, OH 45240 (513) 825-6645

FOURTH ANNIVERSARY SPECTACULAR and the winner is FIRST ANTIC

COMING IN MAY

AWARDS ISSUE

Antic recognizes outstanding user groups, products, people and more



- **Graphics Posters on your** daisywheel printer
- Chemistry Calculator
- **Joystick Programming**
- Atari Coffee Shop

INCLUDES THE ST RESOURCE

ST ADVERTISERS

ABACUS SOFTWARE	59
COMNET SYSTEMS	77
COMPUTER PALACE	71
COMPUTER TOOLBOX	63
CONSUMER COMPUTER SOFTWARE	
DRAGON GROUP	79
EXTENDED SOFTWARE	79
HIPPOPOTAMUS SOFTWARE	54
MILLER COMPUTER PRODUCTS	75
MIRAGE	70
MIGRAPH	78
PENGUIN SOFTWARE inside ST cov	/er
XANTH	75

SOFTWARE'S NEW LINE-UP!!

Pascal Products for the Atari Family .

\$69.95

kyan pascal for the Atari kyan pascal is a DOS 2.5 based compiler for the Atari 800/1200XL and 130XE. It's a full Jensen-Wirth and designed for both beginning and advanced programmers. It's easy to use, lightning fast, and loaded with features like: Optimized 6502 machine code compiler
 Full screen text editor
 String handling and Atari graphic support,
 Built-in assembler for inline or

included assembly source code, and Complete tutorial/reference manual.

kyan pascal comes on a non copy-protected, single density disk and requires only 64K of memory.

kyan pascals' New Line-Up!

toolkit includes utilities to generate random numbers, load binary files, sort lists, control screen and cursor functions, and more. It also includes utilities for disk directories, catalogues, and other file management functions. (Available 2/1/86)

To Order Call: Send Check/ Money Order:

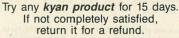
(415) 626-2080 kyan software, Dept. W 1850 Union Street, #183 San Francisco, CA 94123

Please include \$4.50/order for shipping/ handling; \$12 outside North America. CA residents add 6.5% sales tax. Purchase orders accepted. Sorry, no COD's Advanced Graphics Toolkit \$49.95 Adds stunning graphics to your kyan pascal programs! The graphics primatives in this toolkit let you develop your own custom graphics. Or, you can use the library routines to enhance your programs with windows and clipping, shading, curves, and 2 and 3 dimensional transformations (with scaling, rotation, and projections). (Available 2/1/86)

15 DAY TRIAL

We Guarantee Your Satisfaction!

Visa/MC Accepted





We will beat any price. Anywhere.

Atari 520ST Monochrome System Call
Atari 520ST RGB
System Call
Atari SF354 Disk Drive \$169.00
Atari SF314
Disk Drive \$219.00 Atari SC1224
RGB Monitor \$349.00
Software
D B Master \$78.00
D B Master \$78.00 Gem Write \$78.00
D B Master
D B Master
D B Master \$78.00 Gern Write \$78.00 Express \$32.00 Chat \$15.00 4xForth \$72.00 Hex \$24.00
D B Master \$78.00 Gem Write \$78.00 Express \$32.00 Chat \$15.00 4xForth \$72.00 Hex \$22.00 Mable \$22.00 Haba Writer \$45.00
D B Master \$78.00 Gem Write \$78.00 Express \$32.00 Chat \$15.00 4xForth \$72.00 Hex \$24.00 M-Disk \$22.00

Final Word \$85.00 Habadisk 10MB Call

Atari 520ST Hardware

Haba Modem Gem Paint *VIP Professional Habaword 2Key Accounting H & D Base Business Letters Forth Accelerator Hippo-C Compiler Mince Haba Wills PC/Intercomm Degas	\$39.00 . Call \$59.00 \$62.00 \$65.00 \$35.00 \$45.00 \$45.00 \$98.00 \$30.00 \$70.00 \$27.00
4x Forth Level 2	
Haba Phonebook	\$35.00
Haba Calendar	\$27.00
Fuji 3.5"	\$22.00
Atari 400/800 130X Hardware	
Atori 100VE	Call

Hardware
Atari 130XE Call
Atari 1027 \$89.00
Indus GT \$195.00
Ape-Face \$45.00
Supra Micronet \$149.00
Pocket Modem \$80.00

P:R: Connection Atari 1050 Atari XM301 U-Print Supra Microprint Supra 1000E Amdek Amdcii Software	Call \$39.00 \$49.00 \$35.00 \$68.00	Syncalc For 130XE \$33.00 Paperclip \$31.00 Printers/Monitors/ Modems/Supplies Amdek Color 300 \$179.00 Amdek 500 \$269.00 Teknika MJ/10 \$179.00 Epson LX-80 \$238.00 For 125 \$469.00
Kayan Pascal Rubber Stamp Typesetter Disk II Printshop Graphics 1,2,3, Basic XL Silent Service Synfile For 130XE Homepak Typesetter Page Designer Typesetter Disk I Printshop Basic XE Kennedy Approach	\$44.00 \$16.77 \$14.00 \$25.00 \$37.00 \$33.00 \$33.00 \$33.00 \$19.57 \$16.77 \$20.00 \$28.00 \$49.00 \$21.00	Epson FX-185 \$469.00 Panasonic 1092 \$335.00 Hayes 300 \$145.00 Epson MX, RX, \$1499 FX Ribbons \$4.99 Flip-N-File 3.5 Micro \$8.25 Paper #20 1000 Sheets \$10.00 Taxan 220 \$249.00 LX-80 Tractor \$24.00 Panasonic 1091 \$238.00 Panasonic 3131 \$274.00 Payes 1200 \$377.00 Epson LX-80 Ribbon \$6.50 Amaray 5.25 \$9.98 Disks 5.25 \$9.90

Paperclip	. \$31.00
Printers/Monito Modems/Suppl	
Amdek Color 300	
Amdek 500 Teknika MJ/10	
Epson LX-80	
Epson FX-185	
Panasonic 1092	
Hayes 300	. \$145.00
Epson MX, RX, FX Ribbons	\$4.99
Flip-N-File 3.5 Micro .	
Paper #20	
1000 Sheets	
Taxan 220	
LX-80 Tractor Epson FX-85	
Panasonic 1091	
Panasonic 3131	. \$274.00
Hayes 1200	
Epson LX-80 Ribbon Amaray 5.25	
Disks 5.25	
a seal ballateb to th	

Black Patch Systems

TO ORDER (Visa, MasterCard): Call TOLL FREE 1-800-ATARI-02

For technical information, order inquiries, or for MD orders call 301-757-1329, or write

Black Patch Systems, P.O. Box 501, Arnold, MD 21012

Risk Free Policy: In-stock items shipped within 24 hours of order. No deposition C.O.D. orders. Free shipping on prepaid cash orders within the continental U.S. Volume discounts available. MD residents add sales tax. APO. FPO. and international orders and \$5.00 plus 3% for priority mail service. Advertised prices show 4% discount for cash, add 4% for MasterCard or Visa. Personal checks require 4 weeks clearance before shipping. Ask about UPS Blue and Red label shipping. All merchandise carried under manufacturer's warranty. Free catalog with order. All items subject to change without notice. Description: D

FEATURE REVIEW ATARIWRITER PLUS

BUILT-IN SPELLING CHECKER, MAIL MERGE, SUPER-FILES FOR 130XE

tariWriter Plus is a diskbased upgrade of the good old reliable cartridge AtariWriter. But this enhanced word processing software now includes a spelling checker and mail merge—as well as allowing 130XE owners to take advantage of their computer's full 128K memory.

AtariWriter Plus comes on two disks. The program disk has the 48K version on one side and the 130XE version on the other. The second disk contains the dictionary file for the built-in Atari Proofreader. This spelling checker is easy to use and has its own menu options. It also loads from the Main Menu without wiping out your text buffer!

The manual is well-written, although certainly not as "pretty" as its predecessor. However, it is utilitarian and explains all the features adequately—particularly the new enhancements such as a mail merge option for SynFile + files, the proofreader, 130XE buffer management, etc. I find this documentation a definite improvement over the original.

All commands from AtariWriter's

cartridge version remain unchanged. The new features are controlled by additional command sequences. The manual clearly explains all functions in which the 130XE version is different from the 48K version. It should be pointed out that the 48K version works just fine on a 130XE, it's simply unable to utilize the extra RAM.

AtariWriter Plus allows use of two disk drives, and is totally compatible with old AtariWriter files. All you have to do is load in your AtariWriter file, delete the format line at the top, and choose Global Format options from the Main Menu. The Main Menu also has lead-ins for the Proofreader and the mail merge functions.


The program disk includes a module for constructing your own printer driver. When you select Print File from the Main Menu, you are presented with a choice of Atari printers, which include the upcoming XMM series and a model known as the 1029 (??). If you select Other, you are then

BY STEPHEN ROQUEMORE

allowed to choose from a list of popular third-party printers or the printer driver file you previously created from the construction module.

AtariWriter Plus allows you to "print" to a device other than "P:". For instance, you may print to "R1:", the modem port, to transfer your file to another Atari computer. Or you may print your file to a disk using the standard Atari format. The program also allows as many as nine print fonts instead of three. One of the nicest new features is its ability (a la Paper-Clip) to do double-column printing, even if your printer cannot do reverse line feeds. You also now have a choice between type-over mode and continuous insert mode for text editing.

The Proofreader is easy to use. If you have two drives, the program automatically uses drive 2 for the dictionary file. There are three ways of finding errors—highlight, print and correction. You can search the dictionary and build your own personal dictionary files. The program searches your text file very quickly. When it finds what it thinks is an error, it halts, continued on page 84



THE AMAZING VOICE MASTER® Speech and Music Processor

Your computer can talk in your own voice. Not a synthesizer but a true digitizer that records your natural voice quality-and in any language or accent. Words and phrases can be expanded without limit from disk.

And it will understand what you say. A real word recognizer for groups of 32 words or phrases with unlimited expansion from disk memory. Now you can have a two way conversation with your computer!

Easy for the beginning programmer with new BASIC commands. Machine language programs and memory locations for the more experienced software author.

Exciting Music Bonus lets you hum or whistle to write and perform. Notes literally scroll by as you hum! Your composition can be edited, saved, and printed out. You don't have to know one note from another in order to write and compose!

Based upon new technologies invented by COVOX. One low price buys you the complete system-even a voice controlled black-jack game! In addition, you will receive a subscription to COVOX NEWS, a periodic newsletter about speech technology, applications, new products, up-dates, and user contributions. You will never find a better value for your computer.

ONLY \$89.95 includes all hardware and software. For telephone demonstration or additional information, call (503) 342-1271. FREE audio demo tape and brochure available. Available from your dealer or by mail. When ordering by mail add \$4.00 shipping and handling (\$10.00 for foreign, \$6.00 Canada).

The Voice Master is available for the C64, C128, all Apple II's, and Atari 800, 800XL and 130XE. Specify model when ordering.

For Faster Service on Credit Card Orders only:

ORDER TOLL FREE 1-800-523-9230

(503) 342-1271

COVOX INC. 675-D Conger Street, Eugene, OR 97402 Telex 706017 (AV ALARM UD)

NOW ON ATARIST MODULA-**Building with "Software Chips** De-Developed signed to encourage by Professor the user to write Nicklaus Wirth, in modules to make father of the UCSD Pascal language. programs easy to design write and maintain. Complete with full screen Full GEM interface and editor linked to the graphics support with access to GEM compiler for Also rapid error DOS, GEM AES available: and GEM detec-Andra (a doc-VDI. tion. ument processor) and UCSD Pascal soft ware. Software, Inc. Contact your nearest Atari ST Dealer or call: (214) 340-4942 Suggested Retail \$79.95 TDI Software, Inc., 10410 Markison Rd., Dallas, TX 75238

Atari is a trademark of Atari Corporation. GEM is a trademark of Digital Research, Inc. UCSD Pascal is a trademark of the Regents of the University of California

COMPUTEREYES[™]

VIDEO IMAGES ON YOUR COMPUTER!

Finally—an inexpensive way to capture real-world images on your computer's graphics displayl COMPUTEREYES[™] is an innovative slow-scan device that connects between any standard video source (video tape recorder, video camera, videodisk, etc.) and your computer. Under simple software control, a b/w image is acquired in less than six seconds. Unique multi-scan modes also provide realistic grey-scale images. Hundreds of applications!

Package includes interface module, complete easy-to-use software support on disk, owner's manual, and one warranty all for \$129.95 plus \$4.00 S&H (USA).

Also available as a complete package

- including: COMPUTEREYES'
 - Quality b/w video camera
- Connecting cable
 for only \$399.95 plus \$9.00 S&H.

Demo disk available for \$10.00 postpaid (refundable)

See your dealer or order direct. Mass. residents add 5% sales tax. Mastercard, Visa accepted. To order, or for more information, write or call:



ONLY \$129.95

- Available for
- Apple II series Commodore 64/128
- Atari 800/800XL/65XE/130XE

DIGITAL VISION, INC. 14 Oak Street – Suite 2 Needham, MA 02192 (617) 444-9040, 449-7160



Can you beat your Atari?

3-D Tic Tac Toe is a three-dimensional computerized version of the classic strategy game. This BASIC program can play a rather pedestrian human vs. human game, or a highly challenging match between you and your computer. It will work on any 8-bit Atari computer with 32K memory.

3-D Tic Tac Toe is crafty enough to beat you, yet smart enough not to win all the time! (After all, if your Atari starts getting too smug about its tic tac toe prowess, you're likely to call a halt by pulling the plug.)

To get started, type in Listing 1, TTT.BAS, check it with TYPO II and SAVE a copy before you RUN it.

After the title screen appears, three green grids will appear on the screen. Select [A] for ho-hum human vs. human tic-tac-toe. Or be daring and select [B] to battle a formidable opponent—your Atari computer.

HOW TO PLAY

Pick a level of difficulty. Level one is easier than level three. After you have chosen, some of the squares in the grids will randomly fill up in solid green. The filled squares are your difficulty handicap and cannot be used to make a match.

From here on, it's classic tic tac toe with the added challenge of three dimensions. Match up three squares in a row horizontally, diagonally or vertically—among any (or all) of the three nine-square boards. Meanwhile, try to keep one step ahead of your Atari by blocking any rows it tries to fill.

You're blue. The computer is red. Enter a number 1-27 to move onto a space, then press [RETURN]. If you win by placing three squares in a row in any direction, you'll be prompted to move to a more difficult level.

The only hitch is that the squares aren't numbered. Going from upper left to lower right (just as you do when you're reading) the highest board is numbered 1-9, the middle board is 10-18, and the bottom board is 19-27. You can refer to *Figure 1* as you play.

The computer will keep score (without cheating) for as many matches as you care to play. When you're ready to quit, just type [0] to end the game.

by PIERRE DESLOOVER

HOW IT WORKS

The algorithm used in 3-D Tic Tac Toe is nothing more than a set of rules that the computer blindly follows. Modeled after the way a human would play tic tac toe, it begins at line 1280 as a series of subroutine calls.

Imagine that a game is in progress and it's your turn. As a crafty tic tac toe player you would probably go through the following procedures:

1. Examine the boards to determine if selection of one square can produce a winning combination on this turn. If not:

2. Examine the boards to determine if it's necessary to block your opponent from winning on the next turn. If not:

3. Examine the boards to determine which square would most likely advance you towards a winning combination.


The algorithm needs to recognize, examine and interpret developing cubic tic tac toe patterns on the playing boards, as well as matching and comparing them with established winning patterns. So it's necessary to find an

continued from page 83

efficient way to represent this information and make it available to the algorithm. This is accomplished in 3-D Tic Tac Toe with a combination of arrays (indexes subject to minimum and maximum allowable values) and Atari BASIC's LOCATE command.

Every possible win is stored in every conceivable order in a twodimensional array called TR. Each row of the array stores the X and Y screen coordinates corresponding to a point (or pixel) within the interior surface of a square represented on the actual screen. Each pair of X,Y coordinates defines one square. Three of these pairs in a row, horizontally, diagonally, etc., make up a winning pattern.

Figure 1



Numbered Square Layout .

An index, or pointer, Z1, enables the program to selectively access and compare any individual square or combination of squares stored within array TR. Z1 is assigned initial minimum and maximum values to define the range of the search and to limit the number of combinations checked. This greatly reduces the ammount of time the computer needs to find a winning row. Index Z1 is incremented or decremented by the algorithm as needs require. You'll find SSI, the subroutine that sets up this search index, located at line 230.

The program uses the LOCATE command extensively as a convenient way to extract information directly from the screen. Also the square currently being used by the game is noted internally, using a one-dimensional array (or list) CH. Each element of CH corresponds to a single square and is used to record a unique number. The algorithm interprets the number as a square's usage (or state) code. Four of these state codes are possible. After each player takes a turn, CH and its values are updated.

CH has one-to-one correspondence with TMB, a third array used in the program. TMB provides unique X,Y coordinates to be used by the square as a go-between for the one-to-many relationships existing between TMB and TR.

PROGRAM TAKE-APART

Lines 50-190—Reset and draw boards for new game.

200-220—XIO fill square and sound.

230-250 - Set search index limits.

260-280 - Convert index S1 to MOVE.

290-460 - Inspect for existing win combination.

470-620 - Block opponent if necessary.

630-810 - Choose a winning square.

820-990 - Advance towards win with logical choice.

1000-1210 - Game end detect, user options.

1220-1470 - Main playing control loop.

1480-1490 - Flash colors.

1500-1510 - Sound slide whistles.

1520-1880 - Game initializations, data.

Pierre Desloover of Seattle, Washington is a programmer for Micro-Phonics Technology, a maker of speech recognition systems for IBM PC's and compatibles. He is the author of Anti Pong, available on Antic Public Domain Disk #PD009. ATARIWRITER PLUS continued from page 81

highlights the word, and gives you a choice between Accept, Correct, or Search the dictionary. If you accept the highlighted word as is, the proofreader doesn't stop at later occurrences of the same word.

The mail merge feature is actually a mini-database/filer program. It has all the features and capabilities of a small database program, including creating a "form" for data entry of records. These records can then be incorporated into your AtariWriter Plus files. You may also merge files created with SynFile +.

AtariWriter Plus is a great improvement over the cartridge version. However, it does have a few drawbacks. The heavy copy protection prevents backup copies, and there's no double density DOS capability for file storage. The 48K version's maximum file buffer size is only 15K, considerably smaller than the 25-30K text buffers found in competing software such as PaperClip and Letter Perfect.

The advantage of the 130XE version is that it uses the extra RAM as additional text buffer space, allowing the creation of very large documents. However, the 130XE's extra memory is merely divided into three 15K buffers. And switching between the buffers is not automatic, you must press [START] B.

Overall, AtariWriter Plus is an example of Atari-built software at its best. If you are in the market for a powerful, easy-to-use word processor, or if you are dissatisfied by the other word processors available, you owe it to yourself to check out AtariWriter Plus. By the way, this review was written entirely with AtariWriter Plus and verified using the Proofreader.

ATARIWRITER PLUS Atari Corp. 1196 Borregas Avenue Sunnyvale, CA 94086 (408) 745-2000 49.95, 48K disk

Listing on page 98

A

A

HE MOST CHALLENGING GAMES HE MOST REASON EP RI R 1

LIST OUR PRICE PRICE

INFOCOM

SSI	LIST	OUR
Antietam NEW	\$50	\$33
Battalion Commander NEW		\$27
Battle for Normandy	\$40	\$27
Breakthrough/Ardennes	\$60	\$40
Broadsides	\$40	\$27
Carrier Force	\$60	\$40
Colonial Conquest	\$40	\$27
Combat Leader Computer Ambush (2nd Ed.)	\$40 \$60	\$27 \$40
Computer Baseball	\$40	\$27
Computer Quarterback	\$40	\$27
The Cosmic Balance	\$40	\$27
Field of Fire	\$40	\$27
50 Mission Crush	\$40	\$27
Galactic Adventures	\$60	\$40
Gemstone Warrior	\$35	\$23
Imperium Galactum	\$40 \$60	\$27 \$40
Kampfgruppe Knights of the Desert	\$40	\$27
Objective Kursk	\$40	\$27
Operation Market Garden	\$50	\$33
Panzer Grenadier NEW	\$40	\$27
Questron	\$50	\$33
Rails West	\$40	\$27
Reforger 88	\$60	\$40
Ringside Seat Six Gun Shootout	\$40 \$40	\$27
Tigers in the Snow	\$40 \$40	\$27 \$27
U.S.A.A.F. NEW	\$60	\$40
War in Russia	\$80	\$53
		1.11
ACTIVISION	LIST	OUR
ACTIVISION	PRICE	PRICE

MICROPROSE

Conflict in Vietnam NEW \$40 \$27 **Crusade in Europe** \$27 \$40 \$27 **Decision in the Desert** \$40 F-15 \$35 \$24 Kennedy Approach Mig Alley Ace \$35 \$24 \$24 \$35 \$24 **Silent Service** NEW \$35 Solo Flight \$35 \$24

BRODERBUND/SYNAPSE DRICE PRICE

Brimstone (2 disk drives) NEW	\$40	\$27
Essex (2 disk drives) NEW	\$40	\$27
Championship Lode Runner NEW	\$35	\$23
Lode Runner	\$35	\$23
Lode Runner's Rescue	\$30	\$20
Mask of the Sun	\$40	\$27
Mindwheel (2 disk drives)	\$40	\$27
Serpent's Star	\$40	\$27
Stealth	\$30	\$20
FTO	LIST	OUR

EIG	PRICE	PRICE	
Service and the service of the servi		in all and	ľ
Beachhead	\$35	\$23	
Chickamauga	\$35	\$25	
Clash of Wills	\$40	\$30	
Flight Simulator II	\$50	\$36	
Halley Project	\$40	\$27	
Micro League Baseball	\$40	\$27	
Napoleon at Waterloo	\$35	\$25	
Raid Over Moscow	\$40	\$27	
Spy vs Spy	\$30	\$20	
Star Fleet I NE	w \$50	\$33	
Plank Dicke Box of 10	nenn e	12	

INFUCUIVI	PRICE	PRICE
Cutthroats Deadline Enchanter Hitchhikers Guide/Galaxy Infidel Planetfall Seastalker Sorcerer Spellbreaker Suspect Wishbringer Zork I Zork I, III Four-in-one-Sampler Invisiclues	\$35 \$35 \$35 \$35 \$35 \$35 \$35 \$40 \$35 \$40 \$35 \$40 \$35 \$40 \$35 \$40 \$35 \$40 \$35 \$40 \$35 \$40 \$35 \$45 \$35 \$45 \$35 \$45 \$35 \$35 \$45 \$35 \$35 \$35 \$45 \$35 \$35 \$35 \$35 \$35 \$35 \$35 \$35 \$35 \$3	\$24 \$30 \$24 \$27 \$24 \$27 \$24 \$27 \$24 \$27 \$24 \$27 \$24 \$27 \$24 \$27 \$24 \$27 \$24 \$27 \$24 \$27 \$24 \$27 \$24 \$25 \$24 \$25 \$24 \$25 \$24 \$25 \$25 \$25 \$25 \$25 \$25 \$25 \$25 \$25 \$25
EPYX	LIST	OUR
Ballblazer Eidolon NEW Koronis Rift NEW Rescue on Fractalus Summer Games Temple Apshai Trilogy	\$40 \$40	\$27 \$27 \$27 \$27 \$27 \$27 \$27 \$27 \$27
ELECTRONIC ARTS	LIST PRICE	OUR
Archon Archon II: Adept M.U.L.E. One on One Seven Cities of Gold Ultima III	\$24 \$35 \$24 \$35 \$35 \$35 \$60	\$16 \$23 \$16 \$23 \$23 \$23 \$40

LIST OUR

Blank Disks — Box of 10 DSDD \$12

ELECTRONIC ARTS INFOCOM BRØDERBUND MICROPROS⁵ EPYX SSI

CALL FOR FREE CATALOG

Georgia residents call 404-441-3045. ORDERING AND TERMS: C.O.D. orders welcome. When ordering by phone use VISA or MASTERCARD. When ordering by mail send personal check or money order. Include phone number. SHIPPING: Add \$2.00 for shipping and handling charge. Georgia residents add 4% sales tax. Shipping for Canadian, APO, FPO orders is \$3.00 or 5% of order. Shipping for all other foreign orders is \$10.00 or 15% of order. * On all orders before 4:00 pm. © Tevex, Inc., 1985.

ATARI

Atari-all models

Great American CC Race	\$25
Ghostbusters	\$30
Hacker	\$25
Master of the Lamps	\$25
Mindshadow	\$25
Space Shuttle	\$25
Star League Baseball	\$25
Star Bowl Football	\$25



BEST SELECTION - We have carefully selected the best titles from the most challenging software available.

\$17

\$20

\$17 \$17 \$17 \$17

\$17 \$17

404-441-3045

CALL TOLL-FREE - Call us anytime to place an order or just to ask a question. Every call is always welcome on our 800 line.

SAME DAY SHIPPING - We ship every order the same day it's placed. Just call before 4:00 and we'll ship your order via UPS. DISCOUNT PRICES - Save up to 1/3 off the retail price when you buy

from Tevex. Why pay more for the same software? FRIENDLY, KNOWLEDGEABLE STAFF - We are always available

to answer your questions and keep you up to date on new & upcoming games.

We also carry software for Apple, C-64 and IBM CALL TOLL FREE 1-800-554-1162 SAME DAY SHIPPING*

product reviews

GOONIES

Datasoft/H.P. Software 19808 Nordhoff Place Chatsworth, CA 91311 (818) 886-5922 \$29.95, 48K disk

Reviewed by Brad Kershaw

Goonies is a run, jump and climb game with a twist. I enjoyed playing even though I haven't seen the movie it is based on.

Your task is to make it through all eight screens, solving the puzzle each one presents—until you finally find One-eyed Willy's Pirate Ship with its treasure that will save the homes of your family and friends from foreclosure. All the while you must avoid the evil Fratelli gang. This sounds easy, but it's not. The twist that I spoke of earlier is that there are *two* little Goonies characters that you must successfully guide through the perils of each screen.


The Goonies are multi-colored animated figures, each with its own distinctive look. Every time you advance to a new screen, the computer randomly selects a new pair of the movie characters—Mikey, Brand, Mouth, Data, Stef, Andy and Chuck.

You can shift back and forth between Goonies by pushing the joystick button. You may also choose between left-handed or right-handed play. This is done by simply choosing that option at the beginning of the game, a nice feature for all you southpaws out there.

Goonies is also different in that it is based on cooperation between the pairs of little people which you control. For example, you might move one of your characters to a device that keeps the opposition busy while you move your other character to a safe area. It is actually impossible to get through any screen without teamwork between friends.

The graphics are fairly good. Each

of the eight levels is a different cutaway view of a house, mountain, or cavern. The obstacles in each level are also detailed and animated. Another plus for this game is that the music is from the film's popular soundtrack. I also noticed that unlike Conan, another Datasoft game, having a lot of animated characters and objects on the screen don't slow down the action.



I played this game for a number of hours and never made it all the way to the pirate treasure. Despite help from the hint book and the official treasure map, Goonies is very challenging—even for an old arcade gamer like me. But that's what I enjoyed about Goonies. It doesn't get boring and should keep you playing into the wee hours of the morning.

I hope other games adopt this onscreen teamwork style. It makes for some very interesting challenges. You have to use your head and be quick on the draw to get two chararacters out of a hopeless situation.

Q-MODEM I

Quantum Microsystems, Inc. P.O. Box 179 Liverpool, NY 13088 (315) 451-7747 \$149.95, 48K disk

Reviewed by Brad Kershaw

For lower budgets, the 300 baud **Q-Modem** by Quantum Microsystems is a powerful but convenient modem for Ataris. Q-Modem connects directly to your Atari computer and does NOT require the Atari 850 interface. It can be daisy-chained like any other Atari peripheral.

No larger than two packs of extralong cigarettes, Q-Modem will autodial and autoanswer. It has a telephone database and a real-time clock built into its software. The software also allows you to listen in on your connection via your video speaker.

Even though this is not a smart modem, the software does a good job of emulating many of the features found on the more expensive models. Quantum is planning a 1200 baud upgrade kit (\$79), plus a new modem for the ST.

DECISION HERE

MicroProse Software 120 Lakefront Drive Hunt Valley, MD 21030 (301) 667-1151 \$39.95, 48K disk

Reviewed by Rich Moore

Decision in the Desert is a fastpaced simulation of the Allied and Axis campaign in North Africa during World War II. The second of MicroProse's Command Series wargames, it does an outstanding job of portraying engagements between swift, mechanized forces in the open desert. This is a very tactical game. Players must employ (and expect) fast maneuvers over relatively long distances. Victory is not at all certain for either side. The fortunes of war shift rapidly as battles develop and each side's forces reach the limits of their resources.

The game can be played solo against the computer or "head to head" with another player. You can



even let the computer play against itself and just sit back to watch the action! Three game speeds can be selected, the fastest running about 70 minutes of game time for every minute of real time. The simulation is fully interactive and runs continuously, based upon the last orders given.

Players select from a total of 11 variations of five major North African operations. Most are historical, but some allow you to play "what if..." Play balance can be adjusted by increasing the power of either side's units. You can see all enemy units or select "limited intelligence" to display only enemy units in recent contact. Games can be saved to disk and reloaded at any time during play.

A broad range of infantry, armor, artillery and air units are under the player's command. They vary in size from brigade to division level. Some crack units have experience, which greatly increases their effectiveness. Some are manned by green troops who can barely hold their own. As units engage, their effectiveness is reduced by losses. Resupply will eventually restore their capabilities, but you must continuously ensure that your supply lines remain clear. Terrain, weather and night all effect each unit's abilities to move and fight.

The graphics are truly superb and make the game a real pleasure to play. Each scenario has its own appropriately scrolling high-resolution, multicolored map. Cities, roads and many different types of terrain features are clearly represented. The screen takes on a sandy color during the day and turns dark at night. Units may be displayed by standard military symbols or by icons which "picture" the unit type. Resupply at midnight is shown by rapidly moving truck icons. Text messages announce arrival at objectives, capture of important points, combat losses and lack of supplies.

All in all, Decision in the Desert is

a simulation that should be in every wargamer's library. It is well thought out and documented, including the excellent historical narratives for each operation. The mechanics of the simulation are very easy to learn and are fully consistent with the player's role. It can be played so fast that people who normally prefer arcade games should find it both interesting and challenging—even addictive. In fact, I've got to quit now and get back to those Panzer divisions trying to sweep around my southern flank...

CROSSWORD | MAGIC

Mindscape, Inc. 3444 Dundee Road Northbrook, IL 60062 (800) 221-9884 \$39.95, 48K disk

Reviewed by Michael Lasky

Crossword puzzles maintain their vast popularity year after year. These puzzles—in which intersecting words are placed in blank squares in a grid—are now the single most published type of game in the world.

No matter how good you are at solving crosswords, the actual creation of a new crossword puzzle is guaranteed hard work. You need to verify that the cross-hatch of words with letters common to the horizontal and vertical columns fit accurately into a balanced geometric pattern and are supported by logical clues.

Crossword Magic is a software tool that takes the drudgery out of trial and error testing of up and down word patterns. Essentially, it is a word processor dedicated to the connection of words that share the same letters.

You'll still need to keep a good dictionary and almanac handy because the program doesn't select your words or invent your clues. The 30page instruction booklet is written clearly with straightforward explanations that take you step-by-step through the eight part menu-driven program.

Crossword Magic starts you with a 3×3 grid (nine boxes). As you enter the answers, for which clues will be added later, the grid adjusts in size to fit your words. A single-key command will lock this adjustment anytime you want. If you don't like where a word has been placed, pressing [CON-TROL][R] will start the computer searching for another position to fit it.

If you type a word that does not fit into the puzzle (as you fill up the grid, this will happen more often), a buzz sounds and the word goes into an unused word file. If you later add a word to your puzzle that allows the unused word to fit, both are immediately highlighted on your working grid.

One confusing program design has the [RETURN] key as a space tab and the [SPACEBAR] as the across/down word toggle. Movement of the cursor is done with the usual [CONTROL] and arrow keys.

At any point you can test-play the puzzle without committing it to final save on a disk. Printed copies, however, are the only ones that will have numbers in the answer boxes, a shortcoming since onscreen numbers would make composition easier.

Crossword Magic configures with more than two dozen dot-matrix and inkjet printers. To save puzzles—either completed or in progress—a separate blank disk is needed which the program formats.

Designing your own crosswords can be just as challenging as solving them. And with the steady demand for crossword puzzles in newspapers and other publications, Crossword Magic could be an income-producing tool as well.

A

YME MICR A DIVISION OF MICRO PERIPHERALS, INC. P.O. BOX 368 **KETTERING, OHIO 45409** ATAD ATARI ATARI 520 ST's C'mon Now, Do It! CALL SF 314 Double Sided Drive CALL

SF 354 Single Sided Drive SH 327 20 Megabyte Hard Disk CALL CALL SC 1224 RGB Color Monitor CALL . . (8-bit Wonder of the World!) 130 XF 139 1050 Disk Drive 142 1020 Color Printer / Plotter 22 NEW "X" and "S" series Printers CALL Power Supply 400/800/810 1050/850 15 Power Supply 600/800 XL 19 INDUS GT 219 NEW Power Supply for Indus GT. . 19 PANASONIC PRINTERS KX-P1080 219 . . NEW KX-P1091 Rated the No. 1 Printer! 230 KX-P1092 80 col, True 180 cps KX-P1093 136 col, True 180 cps 339 54 KX-P3131 L.Q. Daisy, 80 col 269 KX-P3151 L.Q. Daisy, 136 col KX-P110 Ribbon, Blk (for 1090/1091/1092) 419 COLOR RIBBONS for 1090/1091/1092 **EPSON** LX-80 (80 col) 229 FX-85 (80 col) 359 FX-185 (135 col) 49 JX-80 COLOR (80 col) 539 **STAR MICRONICS** SG-10 (80 col) 23 SG-15 (135 col) 429 MODEMS ATARI 1030 4 XM-301 Direct Connect HAYES 300 Smartmodem 13 HAYES 1200 Smartmodem. 39 HAYES 2400 Smartmodem 59 US ROBOTICS COURIER 2400-100% Hayes! 39 PRENTIS P212ST-1200 bps, 100% Hayes! SIGNALMAN Express (1200 bps, Smart) 24 29 VOLKSMODEM 1200 U CALL Pocket Modem AT 300. 19 8 1200 bps Upgrade for AT 300 6 U CALL Pocket Modem AT 1200 14

INTERFACES/BUFFERS

ATARI 85011	9
P:R: CONNECTION (100% 850 compatible) 6	6
U CALL (For Hayes, etc.)	
U PRINT A	
U PRINT A-16 with 16K Buffer	
U PRINT A-64 with 64K Buffer9	
APE FACE XLP	
Supra/MPP MICROPRINT	
Supra/MPP MICROSTUFFER (64K Buffer) 10	
Supra/MPP 1150	4
A STATE AND A STAT	

VISA

AIAKI
SOFTWARE and BOOKS
ST SOFTWARE TOO MUCH TO LIST CALL
ALL titles from: Haba, VIP, Broderbund,
Mark of the Unicorn, Hippopotamus, Dragon
Group, Infocom, Accolade, Michtron, SST
Systems, Mirage Concepts, Martin, etc.
We will have everything WORTH having!
"THE C PROGRAMMING LANGUAGE" by B.W.
Kernighan and D.M. Ritchie
8 BIT SOFTWARE FOR THE LATEST, CALL
PAPERCLIP
PRINTSHOP
GRAPHICS LIBRARY #1, #2, or #3 (each) 16
0.S.S. BASIC XE
0.S.S. BASIC XL

MONITORS

9	MONITORS	
9	TEKNIKA MJ-10 Composite Color	189
9	TEKNIKA MJ-22 RGB / Composite	269
9	AMDEK Color 300	189
9	TAXAN 410 Composite Color	369
9	N.A.P. Green Screen with Audio	.94
9	N.A.P. Amber Screen with Audio	.99
1	ACOFCODIFC	
	ACCESSORIES	-
	ST- COVERS, Heavy Grade Vinyl ST- MOUSE MAT, Matching ST Color	
9		
9	ST- 6' Printer Cable. ST- Modem Cable (to Hayes, etc.)	
9	ST- Monitor Stand, Swivel & Tilt	
9		
	Disk File for 3.5'' disks (holds 40) Flip N File DATA CASE (holds 50)	
0	Disk File, with Lock (holds 100!)	
9	Rotary Disk File (holds 72)	
9	Power Strip, 6 outlet, (15 amp Surge)	
	Printer Stand, Heavy Duty, Sloping	
9	ATARI Deluxe Joystick, CX-43	
8	6' Atari Serial I/O Cable	
9	Compuserve Starter Kit (5 Hours)	10
3	U.S. DOUBLER (Dbl. Density for 1050)	
9	U.S. DOUBLER (DDI. DENSILY IOF 1050)	. 49
9	PRINTER SUPPLIES	
9	MAILING LABELS, White, 500 pack	3
9	per 1000	
9	Blu, Pnk, Gn, Yel, 800 pack (200 ea)	
9	per 500, any 1 color	
5	per 1000, any 1 color	
9	Big Labels, 1-7/16x4'', White, per 500	4
	PRINTER PAPER, Micro-Fine perfs, 20 lb.	
	500 sheets, Pure White Bond	
9	1000 sheets, same as above	
6	Carton (2600 sheets), as above	. 23
9	PRINTSHOP "Rainbow" Color Paper Packs	
9	Pastels (5 colors), 50 sheets of ea	. 12
9	Matching Envelopes, 20 of each	
9	Brights (8 colors), 50 sheets of ea	
9	Matching Envelopes, 20 of each	
9	ALL 13 colors, 50 sheets of each	
9	Matching Envelopes, 20 of each	
4	(Deduct 20% for 100/color paper packs)	
-	the second s	

Q

00000000



Rainbow Colored Centech Disks (2 ea of 10 colors per pkg)

TO ORDER, CALL TOLL FREE 200-2

M-F 9 am-9 pm • SAT 10 am-4 pm EST Ohio Residents Call (513) 294-6236 MasterCard

TERMS AND CONDITIONS items • NO EXTRA CHARGES FOR CREDIT CARDS! • Minimum 3 • Ohio residents add 6% sales tax tax • Please allow 3 weeks for
Handling: Hardware, \$4 minimum: Software, and most accessories,
, Puerto Rico, ARO, and FPO • Canadian orders, add 5% for shippin order \$20 . C.O.D. to n \$10 ·

New 520ST & 1040ST **Database Management** System

TM Database Management System, brings modern database

technology to your fingertips. dbOne™ is fast, efficient, easy to use, and gets down to business right away. And there's no programming!

dbOne's quick response lets you power through mailing lists, invoices, payrolls, sales orders, or inventory. Change your mind in the middle of a project, and dbOne will revise the entire file structure without losing data.

dbOne indexes your files by any field, and searches out just the records you want to see. And all indexes are automatically updated whenever you add or change data.

dbOne builds data input screens automatically! Custom reports come together in no time. What you see is always what you get!

dbOne automatically generates mailing labels, and mail merges with form letters to give your correspondence a thoroughly professional look.

dBASE II[®] files are 100% compatible

dbOne reads and writes dBASE II files immediately; there's no need for messy data conversion!

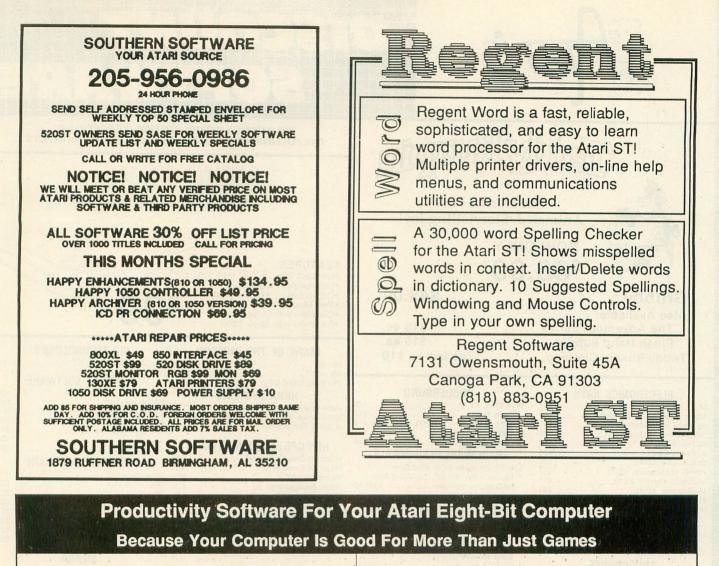
dbOne comes with 6 ready-made data files including screens and reports. Put them to work just as they are, or modify them to suit your exact needs.

- **Inventory Control**
- Checkbook Manager
- Credit Card Record Address Book
- . Mail Merge Builder
 - · Mailing Label Generator

dbOne's powerful report writer produces clear and professionally formatted reports complete with headings, columns, sub-totals, totals, and page breaks.

dbOne's documentation is second to none. It's like a short course in database management, with clear explanations and hands-on examples. And experienced power users can jump to the quick reference section to get right to work.





The Computer Gourmet

No more soiled recipe books, ingredient juggling, or endless searches for the right recipe. With The Computer Gourmet you can:

- · Save and later find your recipes in seconds.
- Change or remove your recipes after you have saved them.
- Print a copy of your recipe, or of just the ingredients (for your shopping trips).
- Automatically adjust your recipe for a different serving size.

The Computer Gourmet even comes with a complete set of recipes - a whole disk full. Organize your kitchen today!

Requires:

Atari 400/800/XL/XE with at least 48K of memory Disk drive Printer recommended

To order, write or call us at:

New Horizons Software PO Box 180253 Austin, TX 78718 (512) 280-0319 Visa and MasterCard accepted. Please include \$2.00 for shipping. Texas residents include sales tax.

29.95

Dealer inquiries invited. Atari is a registered trademark of Atari Corp.

Genie

29.95

Now, while you are in the middle of using your favorite program, you can instantly have:

- A Notepad to let you jot down your sudden inspirations (you can save and print them too).
- · A five function decimal/hex Calculator with memory.
- A table of Atari keyboard codes.
- A mini DOS menu that lets you see a list of files, examine a file's contents, lock, unlock, rename, and delete files, and format disks.

And when you are through, you can return to *exactly* where you left off! Once loaded, Genie is completely invisible to most programs, and does not appear until you summon it. Every XL and XE computer needs a Genie!

Requires: Atari 800XL or 130XE computer *only* Disk drive Printer recommended





SOFTWARE LIBRARY

from this issue. Listings are easier to type and proofread, easy to remove and save in a binder if you wish.

► SPECTACULAR "ZOOM-LENS" EFFECT
FRACTAL ZOOM
► A DECISION-TREE GROWS IN YOUR ATARI
GUESS THE ANIMAL
► CLASSIC MINI-UNIVERSE SIMULATION
LIFE REVISITED
► STARTING OUT
NEW OWNERS COLUMN II
► GAME OF THE MONTH
3-D TIC TAC TOE
TRACK YOUR PROGRAM REVISIONS AUTOMATICALLY
VERSION SAVER 100
THREE-DIMENSIONAL ST LANDSCAPES
3-D FRACTALS
► VDI SHOW
CONTROLLING GEM WITH ST BASIC 106
> ANNUAL IRS SYNCALC TEMPLATE
INCOME TAX SPREADSHEET 108
TYPING SPECIAL ATARI CHARACTERS
HOW TO USE TYPO II

No part of this publication may be reproduced, stored in a retrieval system, or transmitted, in any form or by any means, electronic, mechanical, photocopying, recording or otherwise, without the prior written permission of the publisher.

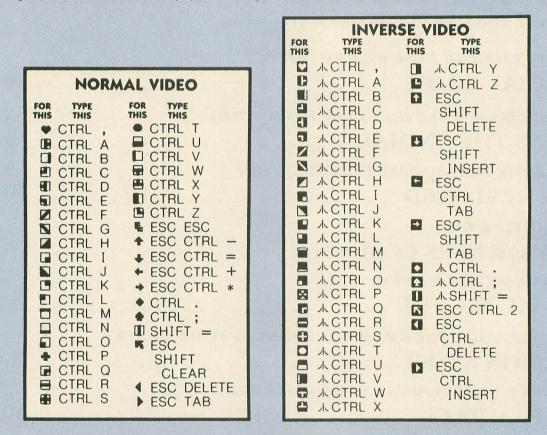
Antic program listings are typeset on the Star's SB-10 printer—from Star Micronics, Inc., 200 Park Avenue, New York, NY 10166.

TYPING SPECIAL ATARI CHARACTERS

Antic printed program listings leave a small space between each Atari Special Character for easier reading. Immediately below you will see the way Antic prints all the standard Atari letters and numbers, in upper and lower case, in normal and inverse video.

ABCDEFGHIJKLMNOPQRSTUVWXYZABCDEGDHUKLMNOPQRSTUVWXYZAbcdefghijkimnopqrstuvwxyzAbcdefg

The Atari Special Characters and the keys you must type in order to get them are shown in the two boxes below.



Whenever the CONTROL key (CTRL on the 400/800) or SHIFT key is used, *hold it down* while you press the next key. Whenever the ESC key is pressed, *release* it before you type the next key.

Turn on inverse video by pressing the Reverse Video Mode Key . Turn it off by pressing it a second time. (On the 400/800, use the Atari Logo Key instead.)

Among the most common program typing mistakes are switching certain capital letters with their lower-case counterparts—you need to look especially carefully at P, X, O and O (zero).

Some of Atari Special Characters are not easy to tell apart from standard alpha-numeric characters. Usually the Special Characters will be boxed. Compare the two sets of characters below:

SPECIAL			5	TAN	ANDARD		
		CTRL F	1		1		
		CTRL G	1		SHIFT +		
		CTRL N			SHIFT -		
		CTRL R	-	E	-		
	•	CTRL S	+	D	+		

HOW TO USE TYPO II

TYPO II is the improved automatic proofreading program for Antic's type-in BASIC listings. It finds the exact line where you made a program typing mistake.

Type in TYPO II and SAVE a copy to disk or cassette. Now type GOTO 32000. When you see the instruction on the screen, type in a single program line without the two-letter TYPO II code at left of the line number. Press [RETURN].

Your line will reappear at the bottom of the screen with a two-letter TYPO II code on the left. If this code is not exactly the same as the line code printed in the magazine, you mistyped something in that line.

To call back any line previously typed, type an asterisk [*] followed (without in-between spaces) by the line number, then press [RETURN]. When the complete line appears at the top of the screen, press [RETURN] again. This is also the way you use TYPO II to proofread itself.

To LIST your program, press [BREAK] and type LIST. To return to TYPO II, type GOTO 32000.

To remove TYPO II from your program, type LIST "D:FILENAME",0,31999 [RETURN] (Cassette owners LIST "C:). Type NEW, then ENTER "D:FILENAME" [RETURN] (Cassette-ENTER "C:). Your program is now in memory without TYPO II and you can SAVE or LIST it to disk or cassette.

Owners of the BASIC XL cartridge from O.S.S. type SET 5,0 and SET 12,0 before using TYPO II.

on't type the C E.

Don't type the

ET

- 32000 REM TYPO II BY ANDY BARTON 32010 REM VER. 1.0 FOR ANTIC MAGAZINE 32020 CLR :DIM LINE\$(120):CLOSE #2:CLO WB UM HS 32030 OPEN #2,4,0,"E":OPEN #3,5,0,"E" 32040 ? "5":POSITION 11,1:? "NURDER BN YC FM 32050 TRAP 32040: POSITION 2,3:? "Type
- in a program line" 32060 POSITION 1,4:? " ":INPUT #2;LINE \$:IF LINE\$="" THEN POSITION 2,4:LIST B HS
- :60T0 32060 32070 IF LINE\$(1,1)="*" THEN B=VAL(LIN E\$(2,LEN(LINE\$))):POSITION 2,4:LIST B: XH
- GOTO 32060 32080 POSITION 2,10:? "CONT" 32090 B=VAL(LINE\$):POSITION 1,3:? " "; TH MF
- NY
- 32100 POKE 842,13:5TOP 32110 POKE 842,12

32120 ? "K":POSITION 11,1:? "WWWWWWWW ":POSITION 2,15:LIST 8 32130 C=0:ANS=C 32140 POSITION 2,16:INPUT #3;LINE\$:IF LINE\$="" THEN ? "LINE ";8;" DELETED":G 0T0 32050 32150 FOR D=1 TO LEN(LINE\$):C=C+1:ANS= CE QR

- UU 32150 FOR D=1 TO LEN(LINE\$):C= ANS+(C*ASC(LINE\$(D,D))):NEXT D 32160 CODE=INT(ANS/676) 32170 CODE=ANS-(CODE*676) 32180 HCODE=INT(CODE/26) 32190 LCODE=CODE-(HCODE*26)+65 32200 HCODE=HCODE+65 32210 POSITION 0,16:? CHR\$(HCO (LCODE) 32220 POSITION 2,17:2,416 CODE
- LM LM
- EH
- BH
- HR POSITION 0,16:? CHR\$ (HCODE); CHR\$ IE
- 32220 POSITION 2,13:? "If CODE does no t match press BEBUUURN and edit line a bove.":GOTO 32050 UG

ERROR FILE

ATARI 'TOONS

August 1985

The 22nd character in line 1090 of listing 2 is an A. Also, to load nonstandard character sets, change NUMBER = 1024 in line 1140 to: NUMBER = 2050, and change line 1150 to: 1150 GOTO 1170.

GUESS THAT SONG

July 1985

The September, 1985 **HELP!** section contains an easier-reading listing of some of the tougher data lines in Guess That Song.

STAR VENTURE

July 1985

Change line 380 to:

380 IF PEEK(53279)=6 THEN SOUND 0, 0,0,0:GOTO 80

MUSICIAN

June 1985

Change line 790 to:

790 IF A=54 THEN POSITION 4,22:? # 6;"song cleared": **GOTO 810**

And if you're having tempo problems, remove line 1720 and add the following:

1715 IF A=14 THEN TEMP0=-0.25:GOT0 1700 1720 REM REMOVE T HIS LINE

MANEUVER

April 1985

If you get hearts on the title screen, LIST the program to disk or cassette, type NEW, then ENTER and SAVE it.

FONT MAKER **FOR SG-10**

March 1985

The July 1985 issue of ANTIC contains a listing which, when merged with FONT MAKER,

makes that program work on the Star SG-10. See the HELP section of that issue for instructions.

CUSTOM PRINT

March 1985

Custom Print has problems printing certain characters using redefined characters. Change line 5 to:

5 C5=PEEK(106)-8: POKE 106, C5-1: GRA PHICS 0:DIM CSTS(20) : CST5=""

spectacular zoom-lens effects

FRACTAL ZOOM Article on page 16

LISTING 1

Don't type the TYPO II Codes!

TM	10 REM FRACTAL ZOOM
KZ	20 REM BY CHARLES JACKSON
FW	30 REM (c) 1985, ANTIC PUBLISHING 50 BRK=1:IF PEEK(53279)=5 THEN BRK=0
KH	55 RAMDSK=0
ХТ	60 DIM PLY1\$(229),PLY2\$(229),PM\$(100), F\$(18),P\$(1),DAT\$(18)
TT	52 COTO 20
JG	65 POKE 77,0:IF BRK THEN POKE 16,112:P OKE 53774,112
AI	66 RETURN
LJ	70 GOSUB 65:? "K@reate a New fractal": ? :? "@oad one from disk";:INPUT P\$
EY	80 IF NOT (P\$="C" OR P\$="L") THEN 70
KT	90 IF P\$="L" THEN 1320 100 ? "MODE (8 - 11, 15)"; INPUT MODE
MC	IF NOT (MODE>7 AND MODE(12) OR MODE
110	=15> THEN 100 110 GOSUB 1210:GOSUB 1280:GOSUB 1180
MQ	120 ? """:POSITION 2,15:? "DEFAULTS AR
10	E:":LIST 160,162
JG	130 FOR X=17 TO 19:POSITION 1,X:? "KKKK KI":NEXT X
LR	140 POSITION 2,2:? "ENTER ACORNER, BCO
ZT	RNER, SIDE" 150 TRAP 160:INPUT ACORNER,BCORNER,SID
1.00	E:GOTO 170
WU OU	160 ACORNER=-2 161 BCORNER=-1.145288
0A BZ	162 SIDE=0.253866
IN	170 TRAP OUT 180 IF MODE=15 THEN GOSUB 600
RX	190 IF MODE=8 THEN GRAPHICS 8+16:POKE
SY	710,0 200 IF MODE=9 THEN GRAPHIC5 9
AY	210 IF MODE=11 THEN GRAPHICS 11 220 IF MODE=10 THEN GRAPHICS 10:FOR X=
UK	0 TO 8:POKE 704+X, 18*X:NEXT X
IC	230 GOSUB 65:GOSUB 1600 250 UP=1/2.1:COLFACT=(COL-1)/(MAXITER^
	UP)
RJ	255 OPEN #2,8,0,DAT\$:5CR=PEEK(88) +PEEK (89)*256
LU	260 FOR N=0 TO HEIGHT
MD	270 FOR M=0 TO LNGTH 280 BC=N*GAPH+BCORNER
RT	290 AC=M*GAPL+ACORNER
IH	300 AZ=0:BZ=0 310 COUNT=1:POKE 77,0
JG	320 AZ2= (AZ*AZ) - (BZ*BZ) + AC
TA	330 BZ2=2*AZ*BZ+BC 340 AZ=AZ2:BZ=BZ2
GI	350 SIZE=AZ2*AZ2+BZ2*BZ2
51	360 IF SDMCTL THEN POKE 559,0:IF PEEK(53279)=6 THEN POKE 559,34
RK	370 IF BRK THEN POKE 16,112:POKE 53774
но	,112 380 IF PEEK(53279)=2 OR PEEK(53279)=3
	THEN IOCTL=8:POP :POP :GOTO 480
FOYL	390 IF SIZE>4 THEN 410 400 Count=Count+1:IF Count<=Maxiter TH
	EN 320
SV HU	410 GOSUB 1500 420 IF MODE=15 THEN GOSUB 1660:GOTO 45
JX	1 4FO DLOT M N
VU	450 PLOT M,N 451 IF MODE<>8 THEN PUT #2,COUNT
IH DN	454 IF COUNTERACHT THEN MAXCHI=COUNT
HU	460 NEXT M
IG OE	470 NEXT N 480 CLOSE #2:MF=100/(MAXCNT-MINCNT):BF
	=1-MF*MINCNT
AF	490 POKE 559,34:5KIP=0 492 COUNT=MAXCNT:GOSUB 1500:KLR1=KLR:C
10	
	94 * ANTIC SOFTWARE LIBRARY

\sim		
BY	OUNT=101:GOSUB 1500:SKIP=(KLR1=KLR) 493 COUNT=MINCNT:GOSUB 1500:KLR1=KLR:C	
ZH	OUNT=1:GOSUB 1500 500 TRAP OUT:CLOSE #1:IF ((SKIP AND (K	
ZD	LR1=KLR>> OR (MODE=8>> THEN 509 501 OPEN #1,4,0,DAT\$	
DT	S02 FOR N=0 TO HEIGHT:FOR M=0 TO LNGTH :GET #1,A:POKE 77,0	
RL JT	503 COUNT=INT (MF*A+BF+0.5): GOSUB 1500 504 IF MODE=15 THEN GOSUB 1660: GOTO 50	
KD	6 505 PLOT M.N	
50	506 IF 5DMCTL THEN POKE 559,0:IF PEEK(53279)=6 THEN POKE 559,34	
MX ML	507 GOSUB 65 508 NEXT M:NEXT N	
KE KP	509 IOCTL=8:GOSUB 650 510 IF RAMD5K THEN DAT\$(2,2)=5TR\$(DRV)	
СТ	514 CLOSE #1:0PEN #1,8,0,DAT\$	
NL	515 ? #1;MODE:? #1;ACORNER:? #1;BCORNE R:? #1;SIDE:CLOSE #1	
HCBN	520 GRAPHICS 0:POKE 752,1 530 ? F\$;" IS DONE":? :? "Press #600000	
ZX	<pre>to continue." 540 IF PEEK(53279)<>6 THEN 540 550 IOCTL=4:IF MODE=15 THEN GOSUB 600:</pre>	
JX	550 IOCTL=4:IF MODE=15 THEN GOSUB 600: GOSUB 650:GOTO 690 560 IF MODE=8 THEN GRAPHICS 8+16:POKE	
U U	710,0:GOSUB 650:GOTO 690	
PZ	570 IF MODE=9 THEN GRAPHICS 9:GOSUB 65 0:GOTO 690 580 IF MODE=11 THEN GRAPHICS 11:GOSUB	
UN	650:GOTO 690	
UN	590 IF MODE=10 THEN GRAPHICS 10:FOR X= 0 TO 8:POKE 704+X,18*X:NEXT X:GOSUB 65 0:GOTO 690	
JA	600 GRAPHICS 8+16 610 JNK=USR (ADR ("hB013011300 PDNC0 Z00	
MF		
CA	640 POKE 710,0:POKE 709,148:POKE 708,5 2:POKE 712,196:RETURN 650 CLOSE #1:OPEN #1,IOCTL,0,F\$	
ac	660 ID=848:POKE IO+2,IOCTL+3:POKE IO+4 ,PEEK(88):POKE IO+5,PEEK(89):POKE IO+8	
KL	0:POKE 10+9,30 670 JNK=USR(ADR("hhh¤LV@"),16):CLO5E #	
ZS	1 680 RETURN	
FBRU	690 X=XZ:Y=XZ 700 POKE 559,46:POKE 764,255	
WD	710 PMBASE=124:POKE 54279,PMBASE:PMB=P MBASE*256	
PWXI	720 POKE 559,46:POKE 53277,3 730 JNK=USR(ADR("hB0])(PD0)(*")):REM SET	
СК	5 BIT 1 OF GPRIOR 740 PX1=47:PX0=211:HITE=97:DI5T=77:Z00	
BD	M=1 750 ST=STICK(XZ):IF PFFK(764)=255 THFN	
RF	870 760 IF PEEK(764)=50 THEN HITE=97:DIST=	
КJ	77:200M=1 770 IF PEEK(764)=48 THEN HITE=88:DIST=	
YD	70:200M=0.9091 780 IF PEEK(764)=53 THEN HITE=78:DIST=	
BN	62:200M=0.8051 790 IF PEEK(764)=51 THEN HITE=72:DIST=	
GA	57:200M=0.7415 800 IF PEEK(764)=27 THEN HITE=59:DIST=	
JA	47:200M=0.6415 810 IF PEEK(764)=29 THEN HITE=54:DIST=	
YC	43:200M=0.5585 820 IF PEEK(764)=24 THEN HITE=44:DT5T=	
OG	820 IF PEEK(764)=24 THEN HITE=44:DIST= 35:200M=0.4546 830 IF PEEK(764)=26 THEN HITE=34:DIST=	
	000 11 FLER (1047-20 INEN NIIE-34:015]=	

```
27:200M=0.351
840 IF PEEK(764)=30 THEN HITE=29:DIST=
23:200M=0.299
850 IF PEEK(764)=31 THEN HITE=19:DIST=
EY
LY
       850 IF PEEK(764)=31 THEN HITE=19:DIST=
15:200M=0.196
860 PDKE 764,255
870 PX0=2*DIST+PX1
880 IF Y+HITE>97 THEN Y=97-HITE
890 IF NOT (PEEK(644)> THEN 1110
900 IF (Y>0) AND (ST=10 OR ST=14 OR ST
=6) THEN Y=Y-C1
840 IF (Y=Y-C1)
XA
QK
MO
85
BY
       =63 THEN Y=Y-C1

910 IF (Y+HITE(97) AND (ST=13 OR ST=9

OR ST=53 THEN Y=Y+C1

920 IF PX1>47 AND ST>8 AND ST<12 THEN

X=X-1:PX1=PX1-1:PX0=PX0-1

930 IF (PX0<201) AND (ST>4 AND ST<83

HEN X=X+1:PX1=PX1+1:PX0=PX0+1

940 IF Y<X2 THEN Y=X2
RY
KF
                                                                                                               T
AX
CKZG
        950
                 PY1=15+Y
                 IF HITE+PY1>111 THEN PY1=112-HITE
IF PX0>201 THEN PX1=201-2*DIST:PX0
        960
RM
80
        970
        =201
       JF
NW
AB
FG
        5,14
       1000 GOSUB 1040

1010 JNK=USR (MOVE, XZ, PMB, ADR (PLY1$), PX

0, PY1, LEN (PLY1$)

1020 JNK=USR (MOVE, C1, PMB, ADR (PLY2$), PX

1, PY1, LEN (PLY2$)

1030 GOTO 750

1040 PLY1$="\": PLY1$ (HITE) = PLY1$: PLY1$

(2) = PLY1$: PLY2$= PLY1$

1050 PLY1$ (1,8) = "DEFINETING"

1060 PLY1$ (LEN (PLY1$) - 7, LEN (PLY1$) = "F

HEHMAHD": PLY2$= PLY1$: PLY2$ (1,8) = "DECOD
        1000
                    GOSUB 1040
YN
PO
ZO
RX
AP
TY
SD
       1090 PLY2$(LEN(PLY2$)-7,LEN(PLY2$))="0
COCCOCCD":RETURN
1110 KOL=INT(MFACT*PX1+BFACT+0.5):ROW=
MA
CZ
        INT (2*PY1-30+0.5)
       1120 IF KOL<0 THEN KOL=0
1130 IF ROW<0 THEN ROW=0
ZH
UE
       1140 ACORNER=ACORNER+ (GAPL*KOL)
BG
        1150 BCORNER=BCORNER+ (GAPH*ROW)
SJ
        1150 BCORNER=BCORNER+(GAPH*RUW)

1160 SIDE=SIDE*ZOOM

1170 POKE 53248,1:POKE 53249,1:GOSUB 1

180:GOTO 170

1180 GRAPHICS 0:? "SAVE filename";:INP

UT PLY1$:IOCTL=8

1190 GOSUB 1380:IF ERR THEN 1180

1195 DAT$=F$:DAT$(LEN(F$)+1)=".DAT"

1200 RETURN

1210 MAXITFR=100:HEIGHT=191:LNGTH=159:
US
CL
LP
HU
 JU
 AD
        1210 MAXITER=100:HEIGHT=191:LNGTH=159:
COL=4:C1=1:X2=255:XZ=0:IO=848:OUT=4000
 CM
       1220 MFACT=0.501275368:BFACT=-24.06121
LZ
        1230 IF MODE=8 THEN HEIGHT=191:LNGTH=3
WP
        19:COL=2
1240 IF
 AC
                              MODE=10 THEN HEIGHT=191:LNGTH=
         79:COL=9
        1250 IF (MODE=9) OR (MODE=11) THEN HEI
 EE
        1250 IF (MODE=9) OR (MODE=11) THEN HEI
GHT=191:LNGTH=79:COL=16
1260 IF MODE=8 OR MODE=15 THEN MFACT=M
FACT*4:BFACT=BFACT*4
1270 RETURN
1280 ? "SCREEN ON (Y/N)"; :INPUT P$
1290 IF NOT (P$="Y" OR P$="N") THEN 1
 AL
 AY
 PR
         280
       200
1300 SDMCTL=(P$="N"):RETURN
1320 ? "KFile to Load";:INPUT PLY1$:GO
SUB 1380:IF ERR THEN 1320
1330 PLY1$=F$:PLY1$(LEN(F$)+1)=".DAT"
1340 TRAP 1320:CLOSE #1:OPEN #1,4,0,PL
 TK
 UO
 XT
 JA
        1350 INPUT #1,MODE:INPUT #1,ACORNER:IN
PUT #1,BCORNER:INPUT #1,SIDE:CLOSE #1
1360 GOSUB 1210:GOSUB 1280:GOSUB 1600
1370 TRAP OUT:? :? "Press MANARA to b
 KU
 WS
 KX
        1370 TRAP OUT: 7 "Press mention to b
esin":GOTO 540
1380 IF LEN(PLY1$><3 THEN 1390
1382 IF PLY1$(1,1)="D" AND PLY1$(3,3)=
":" THEN F$=PLY1$:GOTO 1400
1385 IF PLY1$(1,2)="D:" THEN PLY1$=PLY
  PE
  SI
  ST
          1$ (3)
         1390 F$="D1:":F$ (4) =PLY1$
  RH
        1400 ERR=0:FOR X=1 TO LEN(F$) : IF F$(X,
  ZC
```

```
1530 IF MODE<>15 THEN 1550
1540 KLR=<3*<COUNT>99>>+<2*<COUNT<100
AND COUNT>25>>+<COUNT>2 AND COUNT<26>
      1550
               COLOR KLR
 NY
                RETURN
 BB
      1560
               GAPL=10*(SIDE/LNGTH)
GAPH=10*(SIDE/HEIGHT)
MAXCNT=0:MINCNT=MAXITER
UP=1/2.1:COLFACT=(COL-1)/(MAXITER
      1600
 CH
      1610
 RM
     1620
 TΥ
      ~UP>
                IF RAMDSK THEN DAT$(2,2)="8"
 UE
     1640
 BA
      1650
               RETURN
 ID 1660 X=(N*40+INT(M/4>):V=PEEK(SCR+X):F
AC=USR(ADR("hhh∰NNDÛD♥D(0+"),V)+KLR
P0 1670 POKE SCR+X,FAC:RETURN
LISTING 2
```

X)="'." THEN ERR=1 1410 NEXT X:IF ERR THEN ? :? "BBAD FIL

ENAMLEW 1420 DRV=VAL(F\$(2,2>):RETURN 25 1500 IF (MODE=9) OR (MODE=11) THEN KLR =25-(INT((100/SQR(118-COUNT))+0.8)) 5J 1510 IF MODE=10 THEN KLR=17-(INT((100/ SQR(139-COUNT))+0.8))

PR 1520 IF MODE=8 THEN KLR=0:IF SIZE>4 TH

JB

YY KO ENAMED"

EN KLR=1

1540

KZ	0 REM BY CHARLES JACKSON	
FW	0 REM BY CHARLES JACKSON 0 REM (c) 1985, ANTIC PUBLISHING	
AZ	5 REM CREATES LINES 610, 730, 98	
	AND 1660	.0 .0
CQ	0 REM (LINES 10-220 MAY BE USED	WITH
	THER BASIC LOADERS IN THIS ISSUE	
IS	5 REM CHANGE LINE 70 AS NECESSAR	14.2
MG	0 DIM FN\$(20),TEMP\$(20),AR\$(93) 0 DPL=PEEK(10592):POKE 10592,255	
HO	0 DPL=PEEK(10592):POKE 10592,255 0 FN\$="D:LINES.LST":REM THIS IS	
NU	ME OF THE DISK FILE TO BE CREATE	
YS	0 GRAPHICS 0:? " ANTIC'S GEN	
	ASIC LOADER"	
CD	0 ? , "BY CHARLES JACKSON"	
PW	00 POKE 10592, DPL : TRAP 170	
PO	.10 ? :? :? "Creating ";FN\$:? " e stand by."	. PIE
LQ	20 RESTORE :READ LN:LM=LN:DIM AS	CLN2
	=1	
BK	.30 AR\$="":READ AR\$	
XM	40 FOR X=1 TO LEN(AR\$) STEP 3:PO	JKE 7
DG	2,255 .50 LM=LM-1:POSITION 10,10:? " <co< th=""><th></th></co<>	
00	InT-"; INT (LM/10);") "	iunicu
UY	.60 A\$ (C, C) = CHR\$ (VAL (AR\$ (X, X+2)))	:C=C
	NEXT X:GOTO 130	
MZ	70 IF PEEK(195)=5 THEN ? :? :? *	
	IANY DATA LINES!":? "CANNOT CREAT	C FI
CZ	80 IF C <ln+1 "stoo="" :?="" ?="" fel<="" th="" then=""><th>DAT</th></ln+1>	DAT
	LINES!":? "CANNOT CREATE FILE!":	
AL	200 OPEN #1,8,0,FN\$	
PP	10 POKE 766,1:? #1;A\$; POKE 766,	
AF	20 CLOSE #1:GRAPHICS 0:? "MODDOD	
HD	000 DATA 333	
DP	010 DATA 05404904803207407807506	1085
	30820400650680820400341041730480	0213
	08173049002133209160003169	ADAE
LL	020 DATA 07814520816000617720820 180041690141452082010792080041690	
	208200192205144233169007133	11014
UL	030 DATA 08709603404104115505505	51048
-	20740780750610850830820400650680	8204
	34104173111002009001141111	
FN	040 DATA 00209603404104105808200	59077
	20830690840830320660730840320490	3201

- 070032071080082073079082155 1050 DATA 0570560480320800770360400490 44053048041061034216104104104133213104 024105002133206104133205104 00
- 1868 DATA 1332841841332831841841332881 KF

03

2

5

000

0

APRIL 1986



96034155049054054048032088061040078042 052048043073078084040077047 MM 1100 DATA 0520410410580860610800690690 75040083067082043088041058070065067061 085083082040065068082040034

1110 DATA 1041041040240100101332121690 00133213096034041044086041043075076082 0P 155

a decision-tree in your Atari

GUESS THE ANIMAL Article on page 12

LISTING 1

Don't type the Ju. TYPO II Codes!

- DF 10 HK 20 REM ANIMAL REM BY RANDY DEARDORFF REM (c) 1985, ANTIC PU
- 30 REM (c) 1985, ANTIC PUBLISHING 40 BRK=1:IF PEEK(53279)=5 THEN BR FW 30
- OK THEN BRK=0 50 DPL=PEEK(10592): POKE 10592,255 HN
- 100 0M
- 100 GOTO 860 110 ? :? "Think of an animal. I will try to":? "guess it by asking guestion 5.":? :N=N1:TRAP 40000 TY 120 NODES=TREES (N*NL-2, N*NL) : Q=ASC (NOD
- E\$ (N1, N1)) : Y\$=NODE\$ (2, 2) : N\$=NODE\$ (3, 3)
- 130 IF Y\$=""\" THEN A=Q:G=A:GOTO 170 140 Q\$=QX\$(Q*QL-36,Q*QL):? Q\$:GOSUB 52 00 TL Ø
- Image: MM
 Image: Solution
 Image: Solution< MU
- 170 A\$=AX\$(A*AL-14,A*AL) 180 T=LEN(A\$):IF T>N1 AND A\$(T,T)=" " QF
- 170 A\$=AX\$(A*HL 17, N1 AND A\$ 180 T=LEN(A\$):IF T>N1 AND A\$ THEN A\$=A\$(N1,T-N1):GOTO 180 THEN A\$=A\$(SOSUR 550:? "Is it KB
- THEN A\$=A\$ (N1, I N1) :GUID 180 190 T\$=A\$:GOSUB 550:? "Is it";P\$;A\$;"? ":GOSUB 520:IF R\$="n" THEN 230 200 ? "That was fun!" 210 ? "Want to try asain?":GOSUB 520:I F R\$="y" THEN 110 212 ? :? "Shall I SAVE this data?":GOS UB 520:IF R\$="y" THEN K=19:? :GOTO 390 KI **NII**
- RU
- 220 POKE 82,2:GRAPHICS 0:POKE 10592,DP SU L:END 230 ? "1 give up. KO
- Just what sort of b 240 GOSUB 350:IF LEN(R\$) AL OR R\$="" T HEN ? "1 to 15 letters please.":GOTO 2 WD
- 40 250 H\$=R\$:T\$=R\$:GOSUB 550:? "Please FY
- tu Pe a question whose answer is YES for"
 ;P\$;H\$;" and"
 260 T\$=A\$:GOSUB 550:? "NO for";P\$;A\$;"
- 270 GOSUB 350: IF R\$ (LEN (R\$)) (>"?" THEN
- "That's not a guestion!":GOTO 270 280 QS=RS:NA=NA+N1 LK
- 290 IF NA>MAX OR NN>251 THEN ? "Buffer full, record ignored":NA=MAX:GOTO 110 MF
- PL 300 LQ=Q:Q=NA:GOSUB 600:A\$=H\$:A=NA:GOS UB 580 TA
- 310 NODE\$=CHR\$(A):NODE\$(2,2)=CHR\$(NN+N 1):NODE\$(3,3)=CHR\$(NN+2):GOSUB 620 320 NN=NN+N1:NODE\$=CHR\$(A):NODE\$(2,3)= CI
- 330 NN=NN+N1:NODE\$=CHR\$(G):NODE\$(2,3)= "**":N=NN:GOSUB 620:GOTO 210 340 REM USER INPUT 350 C=N0:X\$=">" LK
- L.J MO
- 360
- R\$="":L=N0:POSITION C, PEEK(84):? X 370 IF BRK THEN POKE 16,112:POKE 53774 RK
- 112
- LN 375 GET #2,K:IF K=155 THEN ? :GOTO 480 96 * ANTIC SOFTWARE LIBRARY
- GP 380 IF K=126 THEN 450 LI 390 IF K=19 THEN T=8:R\$=''阿瓜切哥'':GOTO 67 OL 400 IF K=12 THEN T=4:R\$="[[[0]:0]:0]::GOTO 67 410 IF K<32 OR K>122 THEN POKE 694, NO: RQ GUTO 370 420 IF L **THEN 370** L=QL 10 L=L+N1:? CHR\$ (K) ; : IF K>64 AND K<91 RU 430 THEN K=K+32 1 HEN K-K+32 440 R\$(L,L)=CHR\$(K):GOTO 370 450 IF R\$="" THEN 370 460 ? "4";:IF L=N1 THEN 360 470 L=L-N1:R\$=R\$(N1,L):GOTO 370 LB PI TG HA 480 IF L=N0 THEN RETURN 490 IF R\$(LEN(R\$))="?" FN K.J THEN K=ASC (R\$ (N 1, N1>>: IF K>96 THEN K=K-32:R\$ (N1, N1)=C HR\$ (K) ZB **500 RETURN** REM YES/NO OG 510 GOSUB 350: IF R\$> "" THEN R\$=R\$ (N1, N 520 KI 520 GUSUB 350:IF R\$>"" THEN R\$=R\$(N1,N 1):IF R\$="y" OR R\$="n" THEN RETURN 530 ? "Come on, yes or no.":GOTO 520 540 REM A/AN 550 P\$=" a ":X\$=T\$rN1,N1):IF (X\$="a" O R X\$="e" OR X\$="i" OR X\$="o" OR X\$="u") THEN P\$=" an " EY 530 AU 540 PE ZN 560 RETURN TD 570 REM FILE ANIMAL 87 580 TS=AS:L=AL:GOSUB 640:AXS(A*AL-14,A *AL>=T\$:RETURN MD 590 REM FILE QUESTION T\$=Q\$:L=QL:GO5UB 640:QX\$(Q*QL-36,Q RY 600 *QL>=T\$: RETURN REM FILE KNOWLEDGE NODE TREE\$(N*NL-2,N*NL)=NODE\$:RETURN REM PAD WITH BLANKS T=LEN(T\$):IF T<L THEN T\$(T+N1)=BL\$ All 610 620 LD UP 630 640 BQ (N1, ZM 650 RETURN IH TY 660 REM LOAD/SAVE 675 ? R\$;" Device:filename";;C=21:X\$=" ":605UB 360:TRAP 110 680 IF L>=2 AND R\$(2,2)=":" THEN 710 690 IF L>=3 AND R\$(3,3)=":" THEN 710 700 Q\$=R\$:R\$="D:":R\$(3)=Q\$:L=L+2 **UR** 51 690 700 UO **NF** 710 FOR X=N1 TO L:B=A5C(R\$(X,X)):IF B) 96 THEN R\$(X,X)=CHR\$(B-32) 720 NEXT X:POKE 195,N0:TRAP 790:OPEN # **WN** MQ N1, T, N0, R\$ 730 IF T=8 THEN QLEN=LEN(QX\$):ALEN=LEN (AX\$):? #N1,NA:? #N1,NN:? #N1,QLEN:? # 50 CHASS () ANT, ANT, ANT, ANT, ANT, ALLEN, ALLE .IN UT \$:AX\$=QX\$(N1,ALEN):TREE\$="":TREE\$(765) =TREE\$:TREE\$(2)=TREE\$ IY. 760 ADDR=ADR (QX\$):SIZE=QLEN:GOSUB 810 MQ 770 ADDR=ADR (AX\$): SIZE=ALEN: GOSUB 810
 - **APRIL 1986**

DO 780 ADDR=ADR (TREE\$):SIZE=765:GOSUB 810

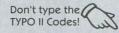
- 790 CLOSE #N1:X=PEEK(195):IF X=N0 THEN ? "Okay.":GOTO 110 800 ? "ERROR ";X:GOTO 110 810 IOCB=848:POKE IOCB+2,T+3 IN
- AY
- GT
- 0 IOCB=848:POKE IOCB+2,T+3 HI=INT(ADDR/256):L0=ADDR-HI*256:PO IOCB+4,L0:POKE_IOCB+5,HI 820 YU KE JZ 830
- HI=INT(SIZE/256):LO=SIZE-HI*256:PO IOCB+8,LO:POKE IOCB+9,HI KF 840 JT
- TJ=USR (ADR ("hhhaLV@"), 16) : RETURN 850 REM INITIALIZE CU
- N0=0:N1=1:GRAPHICS 0:POKE 710,12:P 860 DC 712,12:POKE 709,0:POKE 82,N1:POKE OKE 83,39
- AS 865 MAX=128:QL=37:AL=15:NL=3:CL05E #2:

- OPEN #2,4,N0,"K:" DA 870 DIM QX\$(QL*MAX),AX\$(AL*MAX),TREE\$(766), Q\$ (QL), A\$ (AL), NODE\$ (NL)
- 880 DIM H\$ (AL), R\$ (AL), T\$ (AL), BL\$ (AL), Y \$ (N1), N\$ (N1), P\$ (4), X\$ (N1) 890 TREE\$="\$":TREE\$ (NL*255-N1)=TREE\$:T KE 880
- LT REE\$ (2) = TREE\$: BL\$ - " ": BL\$ (QL - N1) = BL\$: B \$ (2) = BL\$
- 900 A\$="horse":A=N1:GDSUB 580:A\$="crow ":A=2:GDSUB 580:NA=A:NN=3 XZ KP
- 910 Q\$="Is it a mammal?":Q=N1:GO5UB 60 XF
- 920 NODE\$=""# #"":N=N1:GOSUB 620:NODE\$=" H*****N=2:GOSUB 620:NODE\$=**1*****N=3:GOS **UB 620** MF 930 GOTO 110

mini-universe on your Atari screen

LIFE REVISITED Article on page 37.

LISTING 1



XB


- KJ 2 ZX
- FG
- 2 REM LIFE 4 REM BY CHARLES JACKSON 6 REM (C) 1985, ANTIC PUBLISHING 10 GRAPHICS 0:DIM FIRST(22,14),SECOND(JO 22,141
- 15 20 MJ LZ
- BL
- DG
- 22,143 15 GOSUB 10000 20 FOR X=1 TO 22:FOR Y=1 TO 14 30 FIRST(X,Y)=0:SECOND(X,Y)=0 40 NEXT Y:NEXT X 50 GRAPHICS 2+16:POKE 712,148 60 OLDX=0:OLDY=0:CURX=0:CURY=0:MAXX=1: QG KL MTNX=22
- 65 MX=1:MI=22 EJ COLOR 10:PLOT CURX, CURY D=STICK(0) YQ 70
- ZP 80
- CF
- 81 IF STRIG(0) THEN 90 82 FIRST(CURX+2,CURY+2) = NOT (FIRST(CU RX+2,CURY+2)) EY RR
- 83 IF CURX+2>MAXX THEN MAXX=CURX+2 84 IF CURX+2<MINX THEN MINX=CURX+2 87 FOR TIME=1 TO 100:NEXT TIME 90 IF D/2=INT(D/2) THEN CURY=CURY-1 MX
- MO
- HT D=9 OR D=13 OR D=5 THEN CURY=CU KG 100 IF
- RY+1 FK 110
- IF D>8 AND D<12 THEN CURX=CURX-1 IF D>4 AND D<8 THEN CURX=CURX+1 CURX=CURX*(CURX>=0):CURY=CURY*(CUR CU 120 NJ 130 C Y>=0)
- PB 140 IF 150 DW
- IF CURX>19 THEN CURX=19 IF CURY>11 THEN CURY=11 COLOR 0:PLOT OLDX,OLDY:IF FIRST(OL 160 KW DX+2, OLDY+2>=1 THEN COLOR 120:PLOT OLD X, OLDY
- QD UY
- 165 COLOR 10:PLOT CURX,CURY 170 OLDX=CURX:OLDY=CURY 175 IF PEEK(53279)=6 THEN COLOR 0:PLOT OLDX,OLDY:D=1:GOTO 200 180 GOTO 70 200 EVT-1:00VC 200 KC
- 50 NR
- 200 210 215 MP
- EXT=1:POKE 709,30:POKE 711,0 FOR X=2 TO 13:FOR Y=MINX TO MAXX IF FIRST(Y,X)=0 THEN 250 EXT=0:FOR X1=-1 TO 1:FOR Y1=-1 TO XH 220 OI
- SM
 221
 GOSUB
 500

 JB
 222
 TRAP
 40000

 UN
 230
 IF
 FIRST(Y+Y1, X+X1)=1
 THEN
 IF
 NBO

 5=2
 OR
 NBORS=3
 THEN
 SECOND(Y+Y1, X+X1)
 NBOR
- 1:GOSUB 300 232 IF NBOR5=3 THEN SECOND(Y+Y1,X+X1)= AR 232 IF 1:G05UB
- DSUB 300 NEXT Y1:NEXT X1 NEXT Y:NEXT X:MINX=MI:MAXX=MX:IF E THEN RUN 245 250 XT SN YX
- 260 FOR X=2 TO 13:FOR Y=2 TO 21 DD

- 265 COLOR (120+128*D)*5ECOND(Y,X) 270 FIRST(Y,X)=5ECOND(Y,X):PLOT Y-2,X-2:5ECOND(Y,X)=0 280 NEXT Y:NEXT X 290 D= NOT (D):GOTO 200 300 IF Y+Y1>MX THEN MX=Y+Y1 310 IF Y+Y1<MI THEN MI=Y+Y1 320 PETUDN EP UP TB FH JR IF Y+T+VIA TRANSFORMENT RETURN POKE 77,0:NBOR5=0:FOR A=-1 TO 1:FO =-1 TO 1:IF A=0 AND B=0 THEN 520 IF Y+A+Y1>22 OR X+B+X1>14 THEN 520 ZD 320 MA 500 R B = -1.10 505 IF UB 510 NBOR5=NBOR5+FIR5T(Y+A+Y1, X+B+X1) 520 NEXT B:NEXT A:RETURN 10000 GRAPHICS 2:POSITION 7,4:? #6;"LI RU QN FE":POKE 710,0:POKE 752,1 10010 ? " Atari Version by Charles Jac 10010 HM kson' 10020 ? :? " HB (c) 1985, Antic Publis hing
- DU **10060 RETURN**



continued on next page

starting out

NEW OWNERS COLUMN Article on page 47

LISTING 1

Don't type the En. TYPO II Codes!

- RO 10 20
- NT PR 30
- 40 FX
- NB 60
- REM THE NEW OWNERS COLUMN REM DEMO PROGRAM NUMBER TWO REM BY DAVID PLOTKIN REM (C) 1985, ANTIC PUBLISHING REM SET UP THE VARIABLES DIM NAME\$(20), ANS\$(2), DRAW\$(4), HOLD 70 FZ \$ (100) , M5G\$ (20) 80 RFM SFT UP T DI
- \$ (100), MSG\$ (20) 80 REM SET UP THE SCREEN 90 GRAPHICS 0:POKE 752,1:PRINT :REM TU RN OFF THE CURSOR 100 REM CYCLE THE SCREEN COLORS AND MAKE SOME NOISE 110 FOR W=10 TO 250 STEP 10:POKE 710,W :SOUND 0,W,12,4 120 FOR WAIT=0 TO 20:NEXT WAIT:NEXT W: POKE 710,148:SOUND 0,0,0:POKE 752,0 130 REM GET THE NAME OF THE READER 140 POSITION 2,5:? "PLEASE TYPE IN YOU R NAME":INPUT NAME\$ 150 IF LEN(NAME\$>>18 THEN POSITION 2,8 WE
- QU
- GR
- GQ
- NS 14
- HE
- 150 IF LEN(NAME\$>>18 THEN POSITION 2,8 PRINT "OOPS...YOU HAVE A LONG NAME!" 160 POSITION 2,10:? "YOUR NAME IS ";NA ME\$:POSITION 2,11:? "IS THIS CORRECT (Y OR N>"; INPUT ANS\$ PN

- QA 170 IF ANS\$<>"Y" AND ANS\$<>"y" THEN GR APHICS 0:GOTO 140 PD 180 DRAW\$="**NG":REM ASTERISK,CONTROL-J,INVERSE CONTROL-J,INVERSE ASTERISK EV 185 REM DRAW THE MARQUIS IZ 190 GRAPHICS 2+16:FOR PS=0 TO 17 STEP 4:POSITION PS,3:PRINT #6;DRAW\$:POSITIO N PS,8:PRINT #6;DRAW\$:NEXT PS XP 200 HOLD\$=" AT LEAS T I HAVE ONE READER NAMED ":HOLD\$(54)=
- T I HAVE ONE READER NAMED ":HOLD\$(54)= NAME\$:CNT=1
- KT 205 HOLD\$ (LEN (HOLD\$) +1) ="
- QN 210 M5G\$=HOLD\$ (CNT, CNT+20) : CNT=CNT+1:I

- QN
 210
 MSG\$=HOLD\$(CNT, CNT+20): CNT=CNT+1:I

 F
 CNT>LEN(HOLD\$)-20
 THEN CNT=1

 IH
 215
 REM PRINT THE SCROLLING MESSAGE

 AN
 220
 POSITION 0,5:PRINT #6;MSG\$;

 YZ
 225
 REM ROTATE THE COLORS!

 HA
 230
 HLD=PEEK(708):POKE 708,PEEK(709):P

 OKE
 709,PEEK(710):POKE 710,PEEK(711):P

 OKE
 711,HLD

 SP
 235

 REM
 SOUND

 F
 230 ND

 A
 SOUND 0,HLD,10,2:SOUND

 ON
 240 SOUND 2,HLD+10,10,2:GOTO

game of the month

3-D TIC TAC TOE Article on page 83

LISTING 1

Don't type the TYPO II Codes!

LL		-	OVE, 1) : GOSUB 200 : NEXT T: GOTO 1220
HC	20 REM BY PIERRE DESLOOVER		199 REM FILL
UU	30 REM (C) 1985, ANTIC PUBLISHING	MM	200 X1=TMB (MOVE, 0) -1: Y1=TMB (MOVE,
PH	40 GOSUB 1520		SQ=SQ-1:COLOR K:POKE 765,K:PLOT X
TY	49 REM PLAY		Y1: DRAWTO X1+7, Y1+5: PLOT X1-5, Y1+
ĠŤ		TE	210 POSITION X1, Y1: XIO 18, #6,0,0,
OT	WIN=0:TIE=0:LN=5AU5:LN2=5AU4:TX\$=" WON		SOUND 0, X1, 10, 6: SOUND 1, Y1*2, 10, 6
			T1=1 TO 35:NEXT T1:50UND 0,0,0,0
	!":FOR Z1=0 TO 27:CH(Z1)=0:NEXT Z1	0.14	
JN		OM	220 SOUND 1,0,0,0:CLOSE #6:OPEN #
	DRAWTO X1+40, Y1: DRAWTO X1+25, Y1+15: DRA		7,"5:":X1=X1+1:Y1=Y1+1:RETURN
	WTO X1-15, Y1+15: DRAWTO X1, Y1	PC	229 REM 551
GT	70 PLOT X1+13, Y1: DRAWTO X1-2, Y1+15: PLO	II	230 IF 51<=9 THEN Z1=1: MAX=147: RE
	T X1+27, Y1: DRAHTO X1+12, Y1+15: PLOT X1-	XK	240 IF 51>=19 THEN Z1=148:MAX=294
	5, Y1+5: DRAWTO X1+35, Y1+5	AL	RN 21-19 INEN 21-140-140-140-294
UB		UH	
00	NEXT Y1: IF CN=50 THEN GOSUB 1480: GOTO		
		YB	259 REM CONU
	1140	XI	260 51=1
MI		SV	270 IF TMB(51,0)=TR(Z1,0) AND TMB
AD	100 CN=0		>=TR(Z1,1) THEN MOVE=S1:RETURN
ON	110 FOR T=0 TO 1	GS	280 51=51+1:GOTO 270
LA	120 MOVE=INT(RND(0)*9)+1:IF CH(MOVE)()	ZI	289 REM INSP
	0 THEN 120	YX	290 Z1=1
HT		ŮĤ	300 IF Z1>MAX THEN RETURN
	OVE, 1> : GOSUB 200 : NEXT T	KZ	
DI	140 FOR T=0 TO 2	EG	
00	150 MOVE=INT(RND(0)*9)+10:IF CH(MOVE) <		320 IF R=1 THEN 21=21+1:GOTO 350
Ue	>0 THEN 150	BM	330 IF R=3 THEN Z1=Z1+1:GOTO 410
11.7		GJ	340 Z1=Z1+3:GOTO 300
HZ		LH	350 LOCATE TR(21,0), TR(21,1),R
	OVE, 1>: GOSUB 200:NEXT T	ID	360 IF R=1 THEN Z1=Z1+1:GOTO 380
	170 FOR T=0 TO 1	GE	370 Z1=Z1+2:GOTO 300
DB	180 MOVE=INT (RND (0) *9) +19:IF CH (MOVE) <	LN	380 LOCATE TR(21,0), TR(21,1), R
	>0 THEN 180	QD	390 IF R=1 THEN WIN=1:RETURN
YO	190 CH (MOUE) = 3: X1=TMB (MOUE, 0) : Y1=TMB (M	FG	400 71=71+1:6010 300

ILL IB (MOVE,0)-1:Y1=TMB(MOVE,1)-1: OLOR K:POKE 765,K:PLOT X1+12, X1+7,Y1+5:PLOT X1-5,Y1+5 ION X1,Y1:XIO 18,#6,0,0,"5:": 1,10,6:SOUND 1,Y1*2,10,6:FOR 5:NEXT T1:SOUND 0,0,0,0 1,0,0,0:CLOSE #6:OPEN #6,44, =X1+1:Y1=Y1+1:RETURN SI <=9 THEN Z1=1:MAX=147:RETURN >=19 THEN Z1=148:MAX=294:RETU

- 5:MAX=453:RETURN ONV
- B(51,0)=TR(Z1,0) AND TMB(51,1 > THEN MOVE=51:RETURN +1:GOTO 270
- NSP
- >MAX THEN RETURN
- E TR(21,0),TR(21,1),R 1 THEN 21=21+1:GOTO 350 3 THEN 21=21+1:GOTO 410

- 3 THEN 21=21+1:50TU 410 +3:GOTO 300 E TR(21,0),TR(21,1),R 1 THEN 21=21+1:GOTO 380 +2:GOTO 300 E TR(21,0),TR(21,1),R 1 THEN WIN=1:RETURN +1:GOTO 300

LOCATE TR (21,0), TR (21,1), R IF R=3 THEN Z1=21+1:GOTO 440 Z1=Z1+2:GOTO 300 LOCATE TR (21,0), TR (21,1), R IF R=3 THEN WIN=2:RETURN LA 410 FA 420 FX 430 LG 440 RL 450 FS 460 Z1=Z1+1:GOTO 300 REM BLK S1=MOVE:GOSUB 230 IF Z1>MAX THEN RETURN IF TR(Z1,0>=X1 AND TR(Z1,1>=Y1 THE 469 470 MO UY 480 490 WZ N 510 500 Z1=Z1+3:GOTO 480 MR 510 Z1=Z1+1:LOCATE TR(Z1,0), TR(Z1,1),R GII IF R=0 THEN 550 IF R=3 THEN 590 Z1=Z1+2:GOTO 480 AO 520 EO 530 MO 540 550 Z1=Z1+1:LOCATE TR(Z1,0), TR(Z1,1),R EC 560 IF R=3 THEN 580 Z1=Z1+1:GOTO 480 Z1=Z1-1:GOSUB CONV:CH(MOVE)=1:K=1: :GOSUB 200:GOTO 1220 MJ 570 580 DB POP Z1=Z1+1:LOCATE TR(Z1,0),TR(Z1,1),R HK 590 ZA 600 IF R=0 THEN 620 21=21+1:GOTO 480 GOSUB 260:CH<MOVE>=1:K=1:POP :GOSU 610 LY 620 IL 200:GOTO 1220 629 EE REM MU1 TZ 630 Z1=1:51=1 RG 640 **IF 51>MIN THEN RETURN** 650 IF CH(51)=1 THEN SAV1=TMB(51,0):SA V2=TMB(51,1):GOTO 670 660 S1=S1+1:GOTO 640 ZT 660 670 HH 80 IF Z1>MAX THEN 51=51+1:GOTO 640 90 IF TR(Z1,0)=5AV1 AND TR(Z1,1)=5AV2 THEN 710 IG BT 680 DG 690 OD Z1=Z1+3:GOTO 680 Z1=Z1+1:LOCATE TR(Z1,0),TR(Z1,1),R 700 GW 710 720 IF R=0 THEN 780 IF R=1 THEN 750 Z1=Z1+2:GOTO 68 EA 730 CK DA 680 750 Z1=Z1+1:LOCATE TR(Z1,0), TR(Z1,1), R HF PC 760 IF R=0 THEN WIN=1:GOSUB 260:CH < MOU E)=1:K=1:POP : GOSUB 200:GOSUB 1000 770 Z1=Z1+1:GOTO 680 780 Z1=Z1+1:LOCATE TR(Z1,0),TR(Z1,1),R NU HK IF IF R=1 THEN 810 Z1=Z1+1:GOTO 680 Z1=Z1-1:WIN=1:GO5UB 260:CH<MOVE>=1 AT 790 800 NI IC 810 :K=1:POP :GOSUB 200:GOSUB 1000 EP REM MU2 819 Z1=1:51=1:GOTO LN GOTO 840+(CH(14)(>0)*10)+((CH(5)(FG 820 MW 830 >0>*10>+(CH(23)(>0)*10) 840 IF CH(5)=0 THEN LN=870:CH(5)=1:MOV NH

 040
 IF
 LH(S)=0
 THEN
 LN=070:CH(S)=1:HU0

 E=5:K=1:POP
 :GOSUB 200:GOTO 1220

 850
 IF
 CH(14)=0
 THEN
 LN=870:CH(14)=1:H

 0VE=14:K=1:POP
 :GOSUB 200:GOTO 1220

 860
 IF
 CH(23)=0
 AND
 CH(5)=0
 THEN
 LN=87

 0:CH(23)=1:MOVE=23:K=1:POP
 :GOSUB 200:
 :GOSUB 200:
 :GOSUB 200:
 :GOSUB 200:

 LC HA 870 IF 51>MIN THEN RETURN 880 IF CH(51)=1 THEN SAV1=TMB(51,0):5A V2=TMB(51,1):GOTO 900 890 51=51+1:GOTO 870 RO QP LE GOSUB 230 IF Z1>MAX THEN 51=51+1:GOTO 870 IF TR(Z1,0>=5AV1 AND TR(51,1>=5AV2 SP 900 HU 910 920 DU 940 THEN 930 Z1=Z1+3:GOTO 910 Z1=Z1+1:LOCATE TR(Z1,0),TR(Z1,1),R LK 940 HE EY 950 IF R=0 THEN 970 Z1=Z1+2:GOTO 960 910 LF HK 970 Z1=Z1+1:LOCATE TR(Z1,0), TR(Z1,1),R 980 IF R=0 THEN Z1=Z1-1:GOSUB 260:CH<M OVE>=1:K=1:POP :GOSUB 200:GOTO 1220 990 Z1=Z1+1:GOTO 910 999 REM WINCK UZ LA 990 21=21+1:60T0 910 999 REM WINCK 1000 IF WIN=0 AND TIE=0 THEN RETURN 1010 IF WIN=1 AND MODE=1 THEN WIN\$=PLY 1\$:PLY1=PLY1+1:60T0 1060 1020 IF WIN=2 AND MODE=1 THEN WIN\$=PLY FZ MH IW 00 PLY2=PLY2+1:GOTO 1060 30 IF WIN=1 AND MODE=2 THEN WIN\$=ACO OF 1939 TE

APRIL 1986

MP\$:PLY1=PLY1+1:GOTO 1060 1040 IF WIN=2 AND MODE=2 THEN WIN\$=PLY 2\$:PLY2=PLY2+1:GOTO 1060 PU CK 1050 TIES=TIES+1:WIN\$="TIE!":TX\$=" 1060 POP :CLOSE #6:OPEN #6,56,7,"5:":G MS=GM5+1:? :? WIN\$;TX\$:GOSUB 1490+(WIN *10>+(TIE*10> IS 1070 TRAP 1070:? :? "NEXT GAME (Y/N)";: SK 1070 TRAP 1070:7:7 NEAT ONNESTING INPUT R\$ 1080 IF R\$="Y" THEN GOTO PLAY 1090 ?:? :? "MODE ";CHR\$(MODE+64);" LEVEL ";LEV;" STATS":? :? "GMS ";GMS;" ";PLY1\$;" ";PLY1;" ";PLY2\$;" "; 1100 ? PLY2;" ";"TIES ";TIES 1110 TRAP 1110:? "NEW MODE/LEVEL(Y/N)" ;:INPUT R\$:IF R\$="Y" THEN OMOD=MOD:OLE U=LFU:GOTO 1140 CR 00 PW OR V=LEV:GOTO 1140 U=LEU:GOTU 1140 1120 TRAP 1120:? :? "EXIT PROGRAM(Y/N) ";:INPUT R\$:IF R\$="N" THEN 1070 1130 ? :? :? "BYE!":GOSUB 1500:END 1140 TRAP 1140:? :? "SELECT MODE(A/B)" ;:INPUT R\$:IF R\$<>"A" AND R\$<>"B" THEN IL LU TL 1140 AU 1150 MODE=ASC(R\$>-64:IF MODE=1 AND MOD E=OMOD THEN GOTO PLAY 1160 IF MODE=1 THEN PLY1\$=" RED-SQR":L TF N1=1230:LEV=0:TURN\$=PLY2\$:GO5UB 1550:G 0TO PLAY+CN 1170 PLY1\$=ACOMP\$:TRAP 1170:? :? "SELE CT LEVEL(1/2/3)"; INPUT LEV:IF LEV(1 O R LEV>3 THEN 1170 1180 LEV=INT(LEV):IF MODE=OMOD AND LEV UZ =OLEV THEN GOTO PLAY+CN 1190 GOSUB 1550:LN1=1310:IF LEV=1 KR THEN LN=840: SAV5=LN: LN2=1400: SAV4=LN2: GOTO PLAY+CN 1200 LN=830:5AV5=LN:IF LEV=2 THEN LN2= 1320:5AV4=LN2:GOTO PLAY+CN MU 1210 LN2=1340: 5AV4=LN2: GOTO PLAY+CN 00 DS **1219 REM LOOP** HZ 1220 POP :MAX=453:CLOSE #6:OPEN #6,56, ,"S:":GOTO LN1 1230 IF TURN\$=PLY1\$ THEN TURN\$=PLY2\$:K =3:GOTO 1250 1240 TURN\$=PLY1\$:K=1 1250 TRAP 1250:? IN5T\$:? :? TURN\$;"'S MOVE...":INPUT MOVE:IF MOVE<0 OR MOVE> MJ KU JS **THEN 1250** 1255 IF MOVE=0 THEN TIES=TIES+1:GMS=GM 5+1:GOTO 1070 1260_MOVE=INT(MOVE>:IF CH(MOVE><>0 THE TD FP N 1250 1270 CH (MOVE) =9: GOSUB 200: IF SQ>=16 TH UU EN 1300 GC 1280 GOSUB 290:GOSUB 1000 1290 IF SQ=0 THEN TIE=1:GOTO 1000 IL GOTO 1220 GOTO LN2 05 1300 NT 1310 1320 MOVE=INT (RND(0)*27)+1:IF CH(MOVE) <>0 THEN 1320 1330 LN2=1400:CH(MOVE)=1:K=1:GO5UB 200 **NP** AM GOTO LN2 1340 MOVE=INT (RND (0) *27) +1: IF CH (MOUE) SR <>0 **THEN 1340** 1350 KN IF MOVE=5 OR MOVE=14 OR MOVE=23 T 1390 HEN 1360 IF CH(5)<>0 AND CH(14)<>0 AND CH(23)<>0 THEN 1380 TL 1370 GOTO 1340 1380 MOVE=INT(RND(0)*27)+1:IF CH(MOVE) 07 AU <>0 **THEN 1380** 1390 LN2=1400:CH (MOUE)=1:K=1:G05UB 200 NY MT 1400 CLOSE #6:OPEN #6,56,7,"5:":TRAP 1 400:? INST\$:? :? PLY2\$;"'S MOVE...":IN PUT MOVE 1405 IF MOVE<0 OR MOVE>27 THEN 1400 1406 IF MOVE=0 THEN TIES=TIES+1:GMS=GM 5+1:GOTO 1070 1410 MOVE=INT(MOVE>:IF CH(MOVE><>0 THE TP SW ZD 1400 N 1420 CH (MOVE) = 2: K=3: GOSUB 200: IF 50>=1 ZP THEN 1440 6 1430 GOSUB 290:GOSUB 1000 1440 GOSUB MV1:GOSUB 470:GOSUB MV2 FR SM ID 1450 IF SQ=0 THEN TIE=1:GOTO 1000

- Y5 1460 MOVE=INT (RND (0) *27) +1:IF CH (MOVE) <>0 THEN
- THEN 1460 CH (MOVE) = 1 : K=1 : GOSUB 200 : GOSUB 29 1470 **NB** 0:GOSUB 1000:GOTO 1220 FLASH COLORS WP 1479 REM
- 1479 REM FLASH COLORS 1480 SAV3=PEEK(REG):FOR HUE=0 TO 12:F0 R LUM=0 TO 16 STEP 2:POKE REG,HUE*16+L UM:NEXT LUM:NEXT HUE 1490 POKE REG,SAV3:RETURN 1499 REM SLIDE WHISTLE 1500 SOUND 1,50,6,5:FOR T=0 TO 76:SOUND 2,0,0,0:GOSUB 1480:RETURN 1510 SOUND 2,50,6,4:FOR T=76 TO 1 STEP -1:SOUND 1,T,10,5:NEXT T:SOUND 1,0,0, 0:SOUND 2,0,0:GOSUB 1480:RETURN LG
- FT
- HG SL
- **UF**
- 0:50UND 2,0,0,0:GOSUB 1480:RETURN 1519 REM GAME INITIALIZATIONS 1520 GRAPHICS 18:POSITION 9,3:? #6;"SE ":POSITION 5,5:? #6;"EDEEDEEDEE" 1530 REG=709:GOSUB 1560:MIN=27:CN=50:P PS
- LO 702,64 OKE
- UKE 702,64 1540 PLAY=50:FILL=200:55I=230:CONV=260 :INSP=290:BLK=470:MV1=630:MV2=820:WINC K=1000:LOOP=1220 1550 PLY1=0:PLY2=0:TIE5=0:GMS=0:RETURN TT
- BU
- 1560 DIM TR(454,1),TMB(27,1),CH(27),R\$ (1),WIN\$(8),PLY1\$(8),PLY2\$(8),ACOMP\$(8),TURN\$(8),TX\$(5),INST\$(37) CK
- PLY2\$="BLUE-SQR":ACOMP\$="COMPUTER EQ 1570 ":INST\$="Enter 59.11-271 or 101 to ter . .. game
- JR
- DT
- ST UG
- YI.
- TT
- ZH
- 87 YU
- DF 2,91,16,77,34,63,52,58,21,63,16,68,11, 58,21,72,21,86,21,58,21,77,16,96,11 1680 DATA 58,21,58,39,58,57,58,21,63,3 4,68,47,58,21,72,39,86,57,58,21,77,34,
- 96,47,72,21,56,21,86,21,72,21,77,16 BE 1690 DATA 82,11,72,21,72,39,72,57,72,2 1,77,34,82,47,86,21,77,16,68,11,86,21 72,21,58,21,86,21,77,16,68,11,86,21 HD 1700 DATA 86,39,86,57,86,21,77,34,68,47, 68,47,63,52,58,57,68,47,82,47,96,47 HI 1710 DATA 68,47,77,52,86,57,68,47,68,2 9,68,11,68,47,77,34,86,21,82,47,68,47,82,29, 9,68,11,68,47,77,34,86,21,82,47,68,47,82,29, 9,68,11,68,47,77,34,86,21,82,47,68,47,96,47 PA 1720 DATA 96,47,82,47,77,52,72,57,82,4 7,82,29,82,11,82,47,77,34,72,21,96,47 YI 1730 DATA 77,52,58,57,96,47,96,29,96,1 1,96,47,91,34,46,21,96,47,82,29,68,11 96,47,77,34,58,21,63,52,58,57,68,47 ZI 1740 DATA 63,52,77,34,91,16,77,52,82,47, 72,57,77,52,63,52,91,52,77,52,96,47 UI 1750 DATA 58,57,75,291,52,63,52,63,3 4,63,16,63,52,77,34,91,16,77,52,82,47, 72,57,77,52,63,52,91,52,77,52,96,47 UI 1750 DATA 58,57,77,52,96,47,86,57,77,5 2,77,34,77,16,91,52,96,47,86,57,91,52, 77,52,63,52,91,52,91,34,91,16,91,52 D5 1760 DATA 77,34,63,16,58,57,63,52,68,41 US 1770 DATA 58,57,72,59,58,57,77,52,96,47, UI 1780 DATA 77,34,63,16,58,57,63,52,68,41 US 1770 DATA 58,57,72,59,66,27,75,52,96,47, 86,57,72,57,72,57,86,57,77,52,96,47,86,57,73 4,96,11,72,57,77,52,86,57,77,52,96,47,86,57,73 4,96,11,72,57,77,52,86,57,77,52,96,47,86,57, 72,57,58,57,86,57,77,52,96,47,86,57,73 4,96,11,72,57,77,52,86,21,58,57,73,34,66,57,77,34 4,760 DATA 68,29,73,34,58,39,68,29,82,29,96,29, 68,29,77,34,86,39,96,29,77,34,72,39,82,29,68,21 1,68,29,63,34,58,39,68,29,82,29,96,47,86,57 77,34,58,39,96,29,77,34,72,39,82,29,68,21 1,63,34,58,57,68,11,77,34,72,39,82,29,68,22 9,96,29,82,29,82,47,82,11,86,57,77,34,66,57 11,63,34,58,57,68,11,77,34,77,52,77,34,63,34 120 DATA 62,29,77,34,66,39,47,96,11,63,34, 124 DATA 63,29,96,29,91,34,63,34,72,39 154 100 DATA 63,16,63,52,63,34,76,34,29,96,29 1,73,4,58,57,68,11,77,34,96,47,58,21,77,3 4,63,34,77,34,86,39,96,29,77,34,63,34 11800 DATA 77,34,96,29,58,39,77,34,96,29,77,34,65,34 11800 DATA 77,34,96,29,58,39,77,34,62,27,34 82,29,77,34,58,39,96,29,77,34,65,27,7,34 82,11,72,57,77,34,96,29,73,34,96,29,58,39,77,34,68,39 10,68,11,8 4,68,11,86,57,77,34,63,16,91,52,77,34, 82,11,72,57,77,34,96,11,58,57,77,34 BR 1850 DATA 91,16,63,52,77,34,86,21,68,4 7,77,34,72,21,82,47,91,34,96,29,86,39, 91,34,77,34,63,34,91,34,91,52,91,16 TC 1860 DATA 91,34,96,47,86,21,91,34,86,5 7,96,11,58,39,63,34,68,29,58,39,72,39, 86,39,58,39,77,34,96,29,58,39,58,57 RM 1870 DATA 58,21,72,39,77,34,82,29,72,3 9,86,39,58,39,72,39,72,57,72,21,72,39, 86,57,58,21,72,39,58,57,86,21,86,39 CP 1880 DATA 91,34,96,29,86,39,72,39,58,3 9,86,39,77,34,68,29,86,39,86,57,86,21, 0,0
 - 0.0

track all your program revisions automatically

VERSION SAVER Article on page 24

LISTING 1

TYPO II Codes! E.

- REM VERSION SAVER REM BY DONALD WAHL GU XJ 10 20
- (c) 1985, ANTIC PUBLISHING FW 30 REM
- PE 31499 STOP
- LV 31500 GRAPHICS 0 VI 31510 CLR :DIM DATETIME\$(14):? "INPUT DATE/TIME"; INPUT DATETIME\$:POSITION 2 ,2:? "31575 REM ";DATETIME\$ UJ 31520 POSITION 2,2:LIST 31570:POSITION
- 26,3:?
- 1530 KEYCODE=PEEK(93):IF KEYCODE<16 O KEYCODE>25 THEN ? :? "BAD NAME":STOP TL 31530 R

100 * ANTIC SOFTWARE LIBRARY

- HG 31540 POKE 93,KEYCODE+1:IF KEYCODE=25 THEN POKE 93,16
- 2,4:? "CONT": POSITION 2 31550 POSITION IIII 842,13:5TOP ,0:POKE
- 31560 POKE 842,12 31570 SAVE "D:TESTPROG.VS0" DR 31560
- AA 31580 NK STOP
- 31590 GRAPHICS 0:POSITION 2,4:? 31499 FOR X=31500 TO 31600 STEP 10:? X:NEXT X:? 31575 31499: 0 E
- 31600 ? "POKE 842,12": POSITION 2,0: POK JM. 842,13:5TOP E



3-D FRACTALS Article on page 52

LISTING 1

* 3-D Fractal Landscapes * Ver. 122385/11:39 * (c) 1985 Antic Publishing * Written by Patrick Bass -245 *-- Alcyon Include Files -----*/ #include "osbind.h" /*-- Definitions ------*/ #define TRUE 1 #define FALSE 0 ndefine YES 1 #define NO 2 ndefine CANCEL 0 #define LESS 1 #define MORE 2 #define SELECT 3 #define HILLS 1 #define VALLEYS 2 #define EARTH 1 #define ETA 2 3 ndefine LOREZ 0 #define MEDREZ 1 adefine HIREZ 2 #define THO_DEE 1 THREE_DEE 2 adefine #define not adefine equals == adefine does_not_equal != /*-- Declarations, Constants ----*/ contr1[12], intin[128], intout[128], int Ptsin[128], Ptsout[128], handle, write_handle, status, finished, Plot_color, max_color, gem_pal[16], plot[4], type_dimension, slope_rate, Which_palette, earth_palette[] = { 0x053, 0x670, 0x460, 0x250, 0×040, 0×030, 0×220, 0×320, 0×230, 0×330, 0×430, 0×340, 0×440, 0×450, 0×560, 0×000 >, wind_palette[] = { 0×707, 0×607, 0×407, 0×007, 0×037, 0×057, 0×075, 0×072, 0×070, 0×370, 0×570, 0×770, 0×750, 0×730, 0×700, 0×000 >, fire_palette[] = { 8×343, 8×288, 8×388, 8×488, 0×500, 0×600, 0×700, 0×720, 0×740, 0×750, 0×760, 0×770, 9×772, 9×774, 9×776, 9×899 >,

> a, b, i, workinfl

workin[]={ 1,1,1,1,1,1,1,1,1,2 }, workout[57],
left_side, right_side,

continued on next page

ANTIC SOFTWARE LIBRARY * 101

```
ch, cw, dum,
          count, count_limit, size_limit,
          xres, xp, old_xp, Mx,
          yres, yp, old_yp, my,
color_step, scale, terrain, resolution,
          color_offset[]={ 0,2,3,6,4,7,5,8,9,10,11,14,12,15,13,1 >;
float
          x, x_corner, x_end, gap_x, side,
          y, y_corner, y_end, gap_y, imag_range,
          x_temp, y_temp,
          x_real, y_real,
          x_constant, y_constant,
          size, temp_size, fscale, slope, slope_amount;
long
          file_handle, primary_screen, secondary_screen;
           talert[]="[2][ Type of representation? ][ 2-D | 3-D ]".
char
          palert[]="[2][ Which palette should I use? ][ Earth | Wind | Fire ]"
          alert0[]="[1][ 3-D Fractal Landscapes | (c)1985 Antic Publishing | W
ritten by Patrick Bass | V. 122385 ][ Fractalize ]",
alert1[]="[2][ Type of terrain wanted? ][ Hills | Valleys ]",
           alert2[]="[2][ Magnification:
                                                              1[ < | > | Select ]",
           alert2a[]="[2][ Real Corner:
                                                             1[ < 1 > | Select ]",
           alert3[]="[2][ Imaginary Corner:
                                                              1[ < | > | Select ]",
           alert5[]="[2][ Want me to save this pic? ][ Yes | No ]",
          alert6[]="[2][ Want me to draw another? ][ Yes | No ]",
alert8[]="[2][ Current scale: ][ < | >
                                                             1[ < | > | Select ]",
          numbuff[ 80 ], path[]="a:\*.*", filename[ 20 ],
          alt_screen[ 32768 ];
1*---
                                    main()
*
      initialize():
      do{ draw_fractal(); )while( not finished );
      terminate();
3
1----
                                ----*/
initialize()
•
     appl_init():
     handle=graf_handle( &ch, &cw, &dum, &dum );
     v_opnvwk( workin, &handle, workout );
      xres=workout[ 0 ]; yres=workout[ 1 ];
     max_color=workout[ 13 ];
     for( i=0; i<16; gem_pal[ i ]=Setcolor( i++, -1 ));</pre>
     resolution=Getrez();
      if( resolution equals HIREZ )
             { Wind_palette[ 0 ]=0x707; Wind_palette[ 15 ]=0x000; }
     clear_screen();
      form_alert( 0, alert0 );
     primary_screen=Physbase();
     secondary_screen=( 0xffff00 & alt_screen )+0x0100;
     vsm_type( handle,1 );
      finished=FALSE;
3
1----
                                     --*/
Draw_fractal()
€
      int button:
      finished = FALSE;
```

```
clear_screen();
     get ranges():
     ask_questions();
     graf_mouse( 256, 0x0L );
     for( yp=0, y=y_corner; left_side>=0; y=y+gap_y, yp++ ){
          Old UP=UP:
          old_xp=left_side;
          x=x_corner;
          slope=0;
          for( xp=left_side; xp<right_side; xp++, x=x+gap_x ){</pre>
               x_real=0; x_constant=x;
y_real=0; y_constant=y;
               count=0; size=0;
               while([ count< count_limit )&&( size< size_limit )){</pre>
                    x_temp=x_real*x_real-y_real*y_real;
                    y_temp=x_real*y_real*2;
                    x_real=x_temp+x_constant;
                    y_real=y_temp+y_constant;
                    size=x_real*x_real+y_real*y_real;
                    count++;
               3
               plot_color=count/color_step;
               if( plot_color>15 ) plot_color=15;
                     plot_point();
               slope=( slope+slope_amount );
               evnt_mouse( 0, 0, 0, xres, yres, &mx, &my, &status, &dum );
               if( status does_not_equal FALSE ){
                     left_side=(-1);
                    xp=right_side;
               3
          3
          if( type_dimension equals THREE_DEE ){
               left_side=( left_side-slope_rate );
               right_side=( right_side-slope_rate );
          3
     3
     graf_mouse( 257, 0×0L );
     save_it();
     button=form_alert( 1, alert6 );
     if( button equals NO ) finished=TRUE;
/*--
                                -*/
save_it()
     int
         delay, keypress;
     for( delay=0; delay<10000; delay++ );
     keypress=form_alert( 2, alert5 );
     if( keypress equals YES ){
       Setscreen( secondary_screen, secondary_screen, -1 );
       file_handle=(-1);
       fsel_input( path, filename, &keypress );
       Setscreen( primary_screen, primary_screen, -1 );
       iff keypress does_not_equal CANCEL ){
          file_handle=Fcreate( filename, 0 );
          if( file_handle>=0 ){
```

3

·C

```
write bandle=file bandle:
            Fwrite( write_handle, 2L, &resolution );
            switch( which_palette ){
              case EARTH: Fwrite( write_handle, 32L, &earth_palette ); break;
              case WIND: Fwrite( write_handle, 32L, &wind_palette ); break;
              case FIRE: Fwrite( write_handle, 32L, &fire_palette );
            3
            Fwrite( write_handle, 32000L, primary_screen );
            Fclose( write_handle );
          3
       3
     3
3
134-
                            ----*/
plot_point()
•€
     int
         temp_yp, bottom;
     switch( terrain ){
          case HILL5: temp_yp=yp+( (int)slope )-( scale*plot_color ); break;
          case VALLEYS: temp_yp=yp+( (int)slope )+( scale*plot_color );
     3
     bottom=yp+( (int)slope )+( scale*15 );
     vsl_color( handle, color_offset[ plot_color ]);
     Plot[0]=01d_xp;
     Plot[1]=0ld_yp;
     Plot[2]=xp;
     Plot[3]=temp_yp;
     v_pline( handle, 2, plot );
     Plot[0]=xp;
     Plot[1]=temp_yp+1;
     Plot[3]=bottom;
     if(( resolution equals HIREZ )||( fscale<(0.2))) vsl_color( handle, 0 );
     v_pline( handle, 2, plot );
     01d_XP=XP;
     0ld_yp=temp_yp;
>
13-
                               get_ranges()
-€
     int
         i, button;
     Side=.11;
     button=FALSE;
     while( button does_not_equal SELECT ){
          ftoa( side, numbuff, 5 );
          for( i=0; i<5; alert2[ 20+i ]=numbuff[ i++ ] );</pre>
          button=form_alert( 3, alert2 );
          if( button equals LESS ) side=( side-.002 );
          if( button equals MORE ) side=( side+.002 );
     3
     x_corner=(-1.02);
     button=FALSE;
     while( button does_not_equal SELECT )(
          ftoa( x_corner, numbuff, 5 );
          for( i=0; i<5; alert2a[ 18+i ]=numbuff[ i++ ] );</pre>
          button=form_alert( 3, alert2a );
          if( button equals LESS ) x_corner=( x_corner-.01 );
          if( button equals MORE ) x_corner=( x_corner+.01 );
     3
    x_end=x_corner+( side*2 );
    9ap_x=( side /( xres-1 ) );
    y_corner=( -.31 );
```

APRIL 1986

104 * ANTIC SOFTWARE LIBRARY

```
button=FALSE;
     while( button does_not_equal SELECT ){
          ftoa( y_corner, numbuff, 5 );
          for( i=0; i<5; alert3[ 23+i ]=numbuff[ i++ ] );
         button=form_alert( 3, alert3 );
          if( button equals LESS ) y_corner=( y_corner-.01 );
          if( button equals MORE ) y_corner=( y_corner+.01 );
     3
     y_end=y_corner+( side*1.5 );
     gap_y=( side*.75 )/( yres-1 );
     fscale=2.0;
     button=FALSE;
     while( button does_not_equal SELECT ){
          ftoa( fscale, numbuff, 5 );
          for( i=0; i<4; alert8[ 20+i ]=numbuff[ i++ ] );</pre>
          button=form_alert( 3, alert8 );
          if( button equals LESS ) fscale=( fscale=0.1 );
          if( button equals MORE ) fscale=( fscale+0.1 );
     3
     scale=((int)fscale);
3
1--
                                   ask_questions()
-C
    type_dimension=THREE_DEE;
     if(resolution does_not_equal HIREZ) type_dimension=form_alert(2,talert);
    slope_rate=2; slope_amount=(.5);
     if( resolution equals HIREZ ) slope_amount=(.6);
     count_limit=100; size_limit=4;
     left_side=( xres/2 ); right_side=xres;
     if( type_dimension equals TWO_DEE ){
          slope_amount=0; slope_rate=0;
          fscale=0; scale=0;
         left_side=( xres/4 );
         right_side=( left_side*3 );
     3
     terrain=VALLEYS;
     if( type_dimension equals THREE_DEE ) terrain=form_alert( 2, alert1 );
     switch( resolution ){
          case LOREZ: filename[ 11 ]='1'; color_step=count_limit/16; break;
          case MEDREZ: filename[ 11 ]='2'; color_step=count_limit/4;
                                                                       break:
          case HIREZ: filename[ 11 ]='3'; color_step=count_limit/16;
     3
     which_palette=WIND;
     if( resolution does_not_equal HIREZ) which_palette=form_alert(1, palert );
     SWitch( Which_palette ){
          case EARTH: Setpallete( earth_palette ); break;
          case WIND: Setpallete( wind_palette ); break;
          case FIRE: Setpallete( fire_palette );
     3
3
1-
                                 -*/
clear_screen()
.
     int temp[4];
     vsf_interior( handle, 2 );
    vsf_style( handle, 8 );
     vsf_color( handle, 0 );
     temp[0]=0; temp[1]=0;
     temp[ 2 ]=xres; temp[ 3 ]=yres;
                                                                     continued on next page
                                                           ANTIC SOFTWARE LIBRARY * 105
   APRIL 1986
```

```
v_hide_c( handle );
v_bar( handle, temp );
v_show_c( handle );
}
/*----*/
terminate()
{
```

```
v_clsvwk( handle );
Setpallete( gem_pal );
appl_exit();
```

JT RESOURCE

3

CONTROL GEM WITH JT BASIC

Article on page 60

LISTING 1

1020 , VDI SHOW	1470 PXY(6)=Xres/7
1030 , V.010286	1471 PXY(7)=Yres-(yres/5)
1040 , by Patrick Bass	1480 PXY(8)=Xres/5
1040 , by Patrick Bass 1050 , c> 1985, ANTIC PUBLISHING 1060 , FOR THE 520 ST ONLY!	1482 PYU(9)=UPPS/5
1050 FOD THE 520 ST ONLY!	1490 numpointe=5
1000 , FOR THE 520 ST UNET:	1500 gosub VPLINE
1080 dim pxy(100)	1510 '
1090 numpoints=0	1520 '
1100 linecolor=0	1530 .
	1570 for i=0 to 00
1110 linewidth=2	1530 for i=0 to 99
1120 textcolor=1	1550 ' First select a color. 1560 markercolor=rnd(9)*16
1130 texteffects=2	1560 markercolor=rnd(9)*16
1140 fillcolor=1	1562 gosub VSMCOLOR
1150 TILISTALE-1	1570
1160 fillindex=1	1580 ' Then select marker height.
1170 writemode=1	1590 markerheight=rnd(9)*15
1180 markertupe=3	1592 GOSUN USMHETCHT
1190 warkercolor=5	1600 '
1170 Harkerturior	
1200 Markerheight=4	1010 ' Next select a type.
1210 .	1620 markertype=rnd(9)*7
1220	1621 gosub USMTYPF
1230 pez=peek(custab)	1630 '
1150 fillstyle=1 1160 fillindex=1 1170 writemode=1 1180 markertype=3 1190 markercolor=5 1200 markerheight=4 1210 '	1640 I Nou plat the weekee
1240 IT 122-1 then x123-037. 9123-377	1040 NUW PIUT THE MARKER
1250 if rez=2 then xres=639: 9res=199	1650 PX9(0)=rnd(9)*xres
1260 if rez=4 then xres=319: yres=199	1652 pxy(1)=rnd(9)*yres
1270 '	1660 numpoints=1
1280	1670 docub UDMODVED
1200	1010 JUSUD VEHMAKLA
1270	1000
1300 MAIN:	1690 next i
1310 fullw 2: clearw 2	1700 '
1320 '	1710 '
1770 · Create a filled	1720 dotovu 15 10
1330 Dicate a milear	
1331 Founded Fettangle.	1722 WriteMode=2: 90SUB VSWRMUDE
1340 fillcolor=/: 90sub VSFCULUR	1/30 texteffects=4+8
1350 fillstyle=2: gosub VSFINTERIOR	1732 gosub VSTEFFECTS
1360 fillindex=5: gosub USFTNDFX	1740 textrolor=6
1370 PYU(0)=30: PYU(1)=30	1742 gocub USTCOLOD
1700 FAS (0) - 500 FAS (17 - 50	AJEO J
1200 by 23, -100, by 3, 2, -100	1750
1390 905UB VRFBUX	1760 Print "Antics' VDI Demo!"
1400 '	1770 '
1410 ' Draw a box with thick,	1780 '
	1792 upitowada=0
1270 ' 1280 ' 1290 ' 1300 MAIN: 1310 fullw 2: clearw 2 1320 ' 1330 ' Create a filled, 1331 ' rounded rectangle. 1340 fillcolor=7: gosub VSFCOLOR 1350 fillstyle=2: gosub VSFINTERIOR 1360 fillindex=5: gosub VSFINDEX 1370 pxy(0)=30: pxy(1)=30 1380 pxy(2)=100: pxy(3)=100 1390 gosub VRFBOX 1410 ' Draw a box with thick, 1411 ' red lines. 1420 linewidth=6: gosub VSLWIDTH 1420 linewidth=6: gosub VSLWIDTH	
1420 linewidth=6: 90sub V5LWIDTH	1704 905Ub VSWRMUDE
1430 linecolor=2: gosub VSLCOLOR	1790 for i-0 to 5000; port i
1440 PYU(0)=YP85/5	1000 to 100 1-0 to 5000 Hext 1
1441 044(1)=406/5	1000 TEXTEFFECTS=0
	1802 90SUB VSTEFFECTS
1450 PX9(2)=Xres-(Xres/5)	1810 closew 2
1420 linewidth=6: 90sub V5LW1DTH 1430 linecolor=2: 90sub V5LCOLOR 1440 pxy(0)=xres/5 1441 pxy(1)=yres/5 1450 pxy(2)=xres-(xres/5) 1451 pxy(3)=yres/5	1820 end
1460 PXY(4)=Xres-(Xres/7)	1830 '
1461 PXY(5)=yres-(yres/5)	1940 1
TAOT 6Y2 (2) - 21.62 (31.62.2)	1840 '

```
1850 UPLINE:
1850 VPLINC:

1860 Poke contr1,6

1870 Poke contr1+2, numpoints

1880 for vindex=0 to numpoints*2

1890 vpoint=vindex*2

1890 ecko etciptupoint, pyu(uindex)
1900 Poke Ptsin+vPoint, Pxy(vindex)
1910 next vindex
1920 vdisys(1)
1930
        return
1940
1950
1960 VSLCOLOR:
1970 Poke contr1,17
1980 Poke contr1+2,0
1990 Poke contrl+6,1
2000 Poke intin, linecolor
2010 vdisys( 1 )
2020 return
2030
2040
2050 VSLWIDTH:
2060 poke contr1, 16
2070 poke contr1+2, 1
2080 poke contr1+6, 0
2090 Poke Ptsin, linewidth
2100 Poke Ptsin+2, 0
2110 vdisys( 1 )
 2120 return
2130
 2140
2150 VSTCOLOR:
2160 Poke contr1, 22
2170 Poke contr1+2, 0
2180 Poke contr1+6, 1
2190 Poke intin, textcolor
2200 vdisys( 1 )
 2210 return
2220 2230
 2240 USTEFFECTS:
2250 Poke contrl, 106
2260 Poke contrl+2, 0
 2270 Poke contr1+6, 1
 2280 poke intin, texteffects
2290 vdisys( 1 )
 2300 return
 2310
         ....
 2320
 2330 VRFBOX:
2330 VRFBUX:
2340 Poke contr1, 11
2350 Poke contr1+2, 2
2360 Poke contr1+6, 0
2370 Poke contr1+10, 9
2380 Poke Ptsin, Pxy(0)
2390 Poke Ptsin+2, Pxy(1)
2400 Poke Ptsin+4, Pxy(2)
2410 Poke Ptsin+6, Pxy(3)
 2410 Poke Ptsin+6, Pxy(3)
2420 vdisys( 1 )
 2430 return
 2440
 2450
 2460 VSFCOLOR:
2470 Poke contr1, 25
2480 Poke contr1+2, 0
2490 Poke contr1+6, 1
2500 Poke intin, fillcolor
 2510 vdisys( 1 )
 2520 return
 2530 2540
 2550 USFINTERIOR:
  2560 poke contri, 23
  2570 poke contr1+2, 0
  2580 Poke contri+6,
  2590 Poke intin, fillstyle
2600 vdisys( 1 )
  2610 return
  2620
  2630
  2640 VSFINDEX:
  2650 Poke contr1, 24
2660 Poke contr1+2, 0
2670 Poke contr1+6, 1
  2680 poke intin, fillindex
```

```
2690 vdisys( 1 )
2700 return
2710 '
2720 '
2730 VSWRMODE:
2730 Poke contr1, 32
2750 Poke contr1+2, 0
2760 Poke contrl+6, 1
2770 Poke intin, writemode
2780 vdisys( 1 )
2790 return
2800
2810
2820 UPMARKER:
2830 Poke contrl, 7
2840 Poke contrl+2, numpoints
2850 Poke contrl+6, 0
2860 for vindex=0 to numpoints*2
2870 vpoint=vindex*2
2880 poke ptsin+vpoint, pxy(vindex)
2890 next vindex
2900 vdisys( 1 )
2910 return
2920 '
2930 '-----
2940 VSMCOLOR:
2950 Poke contr1, 20
2960 Poke contr1+2, 0
2970 Poke contr1+6, 1
2980 poke intin, markercolor
2990 vdisys( 1 )
3000 return
 3010
3020
3030 VSMHEIGHT:
3040 poke contri,
                                       19
3040 POKE CONTRI, 19
3050 POKE CONTRI+2, 1
3060 POKE CONTRI+6, 0
3070 POKE Ptsin, 0
3080 POKE Ptsin+2, Markerheight
3090 Vdisys( 1 )
7190 Poterse
 3100 return
 3110
3120 -----
3130 VSMTYPE:
3140 Poke contr1, 18
3150 Poke contr1+2, 0
3160 Poke contr1+6, 1
 3170 Poke intin, markertype
3180 vdisys( 1 )
 3190 return
                                                         continued on next page
```

ST HELP! AND I/O

Be sure and look in the Antic HELP! section for any ST program error corrections. Also, future ST correspondence from readers will appear in Antic's I/O BOARD pages.

INCOME TAX SPREADSHEET

Article on page 32

Section 1 part A

	A 1	B E-	!
1 2	1985 II FORM	NCOME TAX CALCULATOR	
34	LINE	CALC THIS SHEET 5 TIMES!	
5		FILING STATUS (1= SINGLE	
	1-5	(2= MARRIED-JOINT,	
7		(3= MARRIED-SEPARATE	
8		(4= HEAD/HOUSEHOLD,	
9		(5= WIDOW(ER)	ø
1Ø 11 12	6f	TOTAL EXEMPTIONS =	ø
13	7	WAGES	ø
14	8	INTEREST (Sched B)	\$Ø
15	- 9a	DIVIDENDS(S.B) \$Ø	
16	96-C	EXCLUSION	\$Ø
17	10	TAX REFUNDS	ø
18	11	ALIMONY RECEIVED	ø
19	12	BUSINESS (Sch C)	ø
	13	CAPITAL GAIN (Sch D)	Ø
21	14	40% CAP GAIN	ø
	15	SUPPLEMENTAL GAINS	Ø
23 24	16 17b	FULLY TAXABLE PENSION	ø
25	18	OTHER PENSION, TAXABLE RENTS, ETC. (Sch E)	Ø
	19	FARM (Sch F)	Ø
27		UNEMPLOYMENT, TAXABLE	ø
28	21b	SOCIAL SEC., TAXABLE	ø
29	22	OTHER INCOME	ø
30	23	TOTAL INCOME	\$Ø
31	24	MOVING EXP	ø
32	25	EMPLOYEE BUS. (2106)	ø
33	26	IRA DEDUCTION	ø
34	27	KEOGH	ø
35	28	WITHDRAWAL PENALTY	ø
36	29 3Ø	ALIMONY PAID SCHED W COUPLE DED	Ø \$Ø
38	31	TOTAL INCOME ADJ	\$Ø
39			\$Ø
40	34a	ITEMZED DED. (Sch A)	\$Ø
41	34	CONTRIB - CASH Ø	
42		c – NÓN-CASH Ø	
43		e - NET DEDUCTIBLE	\$Ø
44	35	NET INCOME	\$Ø
45	36	EXEMPTION VALUE	\$Ø
46 47	37 38	NET TAXABLE INCOME RATE SCHED TAX \$0	\$Ø
48	30	RATE SCHED TAX \$Ø SCHED G TAX \$Ø	\$Ø
49	39	ADDITIONAL TAXES	эр Ø
50	40	*** TOTAL TAX	\$Ø
51	41	CARE CRED 2441 \$Ø	

52	42/45	MISC CREDITS	ø	\$Ø
53	46	NET TAX +- CRED		\$Ø
54	47/49	BUSINESS CRED		ø
55	50	NET TAX +CRED		\$Ø
56	51	SELF EMPLOY (Sch	SE)	ø
57	52/55	OTHER TAXES		ø
58	56	TOTAL TAX		\$Ø
59	57	WITHHELD	ø	
60	58	85 EST PAYMNTS	ø	
61	59	EARNED INCOME	ø	
62	60	FORM 4868	ø	
63	61	EXCESS FICA	ø	
64	62/63	MISC TAXES	ø	
65	64	*** TOTAL PAYME		50
66	65	OVERPAID		\$0
67	68	OWED		\$0

Section 1 part B

D15 E19Ø
D47 E71+E89+E105+E121
D48 E218
D51 E237
E14 E18Ø
E16 D15-D16
E3Ø @SUM(E29:E13)
E37 E246
E38 @SUM(E37:E31)
E39 E30-E38
E4Ø E173
E43 @SUM(D41:D42)/2
E44 E39-E4Ø
E45 1Ø4Ø*E11
E46 E44-E45
E48 @IF D48>Ø AND D48 <d47 d4<="" th="" then=""></d47>
8 ELSE D47
E5Ø E49+E48
E52 D52+D51
E53 @IF E50-E52>0 THEN E50-E52 EL
SE Ø
E55 @IF E53-E54>Ø THEN E53-E54 EL
SE Ø
E58 E57+E56+E55
E65 @SUM(D64:D59)
E66 @IF E65>E58 THEN E65-E58 ELSE
E67 @IF E58>E65 THEN E58-E65 ELSE
0

Section 2 part A Section 2 part B

----A--- | ---- B--- | ---- D--- | ---- E----- |

68	SCHEDULE X SINGL	E
69	1 Ø	Ø
7Ø	2,390 Ø	Ø.11
71	3,54Ø 127	Ø.121Ø4ØTAX Ø
72	4,58Ø 251	Ø.14
73	6,760 557	Ø.15SCHED G TAXES
74	8,850 870	Ø.16LINE 19 Ø
75	11,240 1,252	Ø.18LINE 17 Ø
76 77	13,430 1,647	Ø.20LINE 16 Ø
78	15,610 2,083 18,940 2,849	Ø.23LINE 8 Ø Ø.26LINE 1Ø Ø
79	24,460 4,284	0.30
80	29,970 5,937	Ø.34
81	35,490 7,814	Ø.38
82	43,190 10,740	0.42
83	57,550 16,771	Ø.48
84	85,130 30,009	Ø.5Ø
85	SCHEDULE Y MARRI	ED & WIDOW(ER)
86	1 Ø	0.00
87	3,540 Ø	Ø.11 FLAG Ø
88	5,720 240	Ø.12
89	7,910 503	Ø.141Ø4ØTAX Ø
90	12,390 1,130	Ø.16SCHEDULE G TAXES
91	16,650 1,811	Ø.18LINE 19 Ø
92	21,020 2,598	Ø.22LINE 17 Ø
93 94	25,600 3,606 31,120 4,986	Ø.25LINE 16 Ø Ø.28LINE 8 Ø
95	36,630 6,528	Ø.28LINE 8 Ø Ø.33LINE 1Ø Ø
96	47,670 10,172	Ø.38
97	62,450 15,788	Ø.42
98	89,090 26,977	Ø.45
99	113,860 38,123	0.49
100	169,020 65,152	0.50
1Ø1	SCHEDULE Y SEPAR	ATE
1Ø2	1 Ø	0.00
1Ø3	1,77Ø Ø	Ø.11 FLAG Ø
1Ø4	2,860 120	Ø.12
105	3,955 251	Ø.141040TAX Ø
106	6,195 565	Ø.16SCHEDULE G TAXES
107	8,325 906	Ø.18LINE 19 Ø
1Ø8 1Ø9	10,510 1,299 12,800 1,803	Ø.22LINE 17 Ø Ø.25LINE 16 Ø
110	15,560 2,493	Ø.28LINE 8 Ø
111	18,315 3,264	Ø.33LINE 1Ø Ø
112	23,835 5,086	Ø.38
113	31,225 7,894	Ø.42
114	44,545 13,488	Ø.45
115	56,930 19,062	Ø.49
116	84,510 32,576	Ø.5Ø
117		OF HOUSEHOLD
118	1 Ø	0.00
119	2,390 0	Ø.11 FLAG Ø
120	4,580 241 6,760 503	Ø.12 Ø.141040TOY Ø
121 122	6,760 503 9,050 823	Ø.141Ø4ØTAX Ø Ø.17SCHEDULE G TAXES
123	12,280 1,372	Ø.18LINE 19 Ø
124	15,610 1,972	Ø.20LINE 17 Ø
125	18,940 2,638	Ø.24LINE 16 Ø
126	24,460 3,962	Ø.28LINE 8 Ø
127	29,970 5,505	Ø.32LINE 1Ø Ø
128	35,490 7,272	Ø.35
129	46,520 11,132	Ø.42
130	63,070 18,083	Ø.45 Ø.49
131	85,13Ø 28,01Ø 112,72Ø 41,253	Ø.48 Ø.50
102	112,720 41,253	0.50

E71 @IF [E9]=1 AND [E46]>2300 THE N @LOOKUP ([E46], A69: A84, 1) +@LOOKU P([E46], A69: A84, 2) *([E46]-@LOOKUP ([E46], A69: A84, Ø)) ELSE Ø E74 @IF [E9]=1 AND [E210]>2300 TH EN @LOOKUP([E210], A69: A84, 1) +@LOO KUP ([E21Ø], A69: A84, 2) * ([E21Ø]-@LO OKUP([E210], A69: A84, 0)) ELSE 0 E75 @IF [E9]=1 AND [E208]>2300 TH EN @LOOKUP([E208], A70: A84, 1)+@LOO KUP([E208], A70: A84, 2) *([E208]-@LO OKUP([E208], A70: A84, 0)) ELSE 0 E76 @IF [E9]=1 AND [E207]>2300 TH EN @LOOKUP([E207], A69: A84, 1)+@LOO KUP([E2Ø7], A69: A84, 2)*([E2Ø7]-@L0 OKUP([E207], A69: A84, 0)) ELSE 0 E77 @IF [E9]=1 AND [E199]>2300 TH EN @LOOKUP([E199], A69: A84, 1) +@LOO KUP([E199], A69: A84, 2)*([E199]-@LO OKUP([E199], A69: A84, Ø)) ELSE Ø E78 @IF [E9]=1 AND [E201]>2300 TH EN @LOOKUP([E2Ø1], A69: A84, 1)+@LOO KUP([E2Ø1], A69: A84, 2)*([E2Ø1]-@LO OKUP([E201], A69: A84, Ø)) ELSE Ø E87 @IF [E9]=2 OR E9=5 THEN 1 ELS EØ E89 (@LOOKUP([E46], A86: A100, 1)+@L OOKUP([E46], A86: A100, 2)*([E46]-@L OOKUP([E46], A86: A100, 0))) *E87 E91 (@LOOKUP([E210], A86: A100, 1)+@ LOOKUP([E210], A86: A100, 2)*([E210] -@LOOKUP([E210], A87: A100, 0)))*E87 E92 (@LOOKUP([E2Ø8], A86: A1ØØ, 1)+@ LOOKUP([E208], A86: A100, 2)*([E208] -@LOOKUP([E2Ø8], A87: A1ØØ, Ø)))*E87 E93 (@LOOKUP([E2Ø7], A86: A1ØØ, 1)+@ LOOKUP([E207], A86: A100, 2)*([E207] -@LOOKUP([E207], A87: A100, 0)))*E87 E94 (@LOOKUP([E199], A86: A100, 1)+@ LOOKUP([E199], A86: A100, 2)*([E199] -@LOOKUP([E199], A87: A100, 0)))*E87 E95 (@LOOKUP([E2Ø1], A86: A1ØØ, 1)+@ LOOKUP([E2Ø1], A86: A1ØØ, 2)*([E2Ø1] -@LOOKUP([E2Ø1], A87: A1ØØ, Ø)))*E87 E103 @IF [E9]=3 THEN 1 ELSE Ø E105 (@LOOKUP([E46], A102: A116, 1)+ @LOOKUP([E46], A1Ø2: A116, 2)*([E46] -@LOOKUP([E46], A102: A116, 0)))*E10 3 E107 (@LOOKUP([E210],A102:A116,1) +@LOOKUP([E210], A102: A116, 2)*([E2 10]-@LOOKUP([E210],A103:A116,0))) *E103 E108 (@LOOKUP([E208], A102: A116, 1) +@LOOKUP([E2Ø8], A1Ø2: A116, 2)*([E2 Ø8]-@LOOKUP([E2Ø8],A1Ø3:A116,Ø))) *E1Ø3 E109 (@LOOKUP([E207], A102: A116, 1) +@LOOKUP([E207], A102: A116, 2)*([E2 Ø7]-@LOOKUP([E2Ø7],A1Ø3:A116,Ø))) *E103

E110 (@LOOKUP([E199], A102: A116, 1) +@LOOKUP([E199], A102: A116, 2)*([E1 99]-@LOOKUP([E199],A1Ø3:A116,Ø))) *E1Ø3

E111 (@LOOKUP([E2Ø1], A1Ø2: A116, 1) +@LOOKUP([E2Ø1],A1Ø2:A116,2)*([E2 Ø1]-@LOOKUP([E2Ø1],A1Ø3:A116,Ø))) *F103

E119 @IF [E9]=4 THEN 1 ELSE Ø E121 (@LOOKUP([E46],A118:A132,1)+

@LOOKUP([E46], A118: A132, 2)*([E46] -@LOOKUP([E46],A118:A132,Ø)))*E11 9

E123 (@LOOKUP([E210],A118:A132,1) +@LOOKUP([E210], A118: A132, 2)*([E2 10]-@LOOKUP([E210],A119:A132,0))) *E119

E124 (@LOOKUP([E2Ø8],A118:A132,1) +@LOOKUP([E2Ø8],A118:A132,2)*([E2 Ø8]-@LOOKUP([E2Ø8],A119:A132,Ø))) *E119

E125 (@LOOKUP([E2Ø7],A118:A132,1) +@LOOKUP([E2Ø7],A118:A132,2)*([E2 Ø7]-@LOOKUP([E2Ø7],A119:A132,Ø))) *E119

E126 (@LOOKUP([E199], A118: A132, 1) +@LOOKUP([E199], A118: A132, 2)*([E1 99]-@LOOKUP([E199],A119:A132,Ø))) *E119

E127 (@LOOKUP([E2Ø1],A118:A132,1) +@LOOKUP([E2Ø1],A118:A132,2)*([E2 Ø1]-@LOOKUP([E2Ø1],A119:A132,Ø))) *E119

Section 3 part A

	A-	!B !C !D !	E
133	SCHED	ULE A	
134	MED	ICAL	
135	1	PRESCRIPTIONS	ø
136	2a	DR, DDS, ETC.	ø
137	2b	TRANSPORTATION	ø
138	2c	OTHER	ø
139	2c		ø
14Ø	2c		ø
141	3	TOTAL	\$Ø
142	4	LESS 5%	\$Ø
143	5	DEDUCTION	\$Ø
144	TAX	ES	
145	6	INCOME	Ø
146	7	REAL ESTATE	ø
147	8a/b	SALES	Ø
148	9	OTHER	ø
149	1Ø	DEDUCTION	\$0
150	INT	EREST	
151	11a	INT. FINANCIAL	ø
152	11b	INT. OTHER	ø
153	12	CREDIT CARDS	Ø
154	13	OTHER	Ø
155	13		ø
156	14	DEDUCTION	\$Ø
157	CON	TRIBUTIONS	
158	15a	CASH SMALL	Ø

159	15b	CASH LARGE	ø
160	16	NON-CASH	Ø
161	17	CARRYOVER	ø
162	18	DEDUCTION	\$Ø
163	19 (CASULTY LOSS	ø
164	M	ISC	
165	2Ø	DUES	ø
166	21	TAX PREP	Ø
167	22	OTHER	ø
168	22		Ø
169	23	DEDUCTION	\$Ø
17Ø	TOT	TALS	
171	24	SUM ABOVE	\$Ø
172	25	STATUS DEDUCTION	\$Ø
173	26	TOTAL DED 1040 LINE 34a	\$Ø

Section 3 part B

E141 @SUM(E140:E135) E142 E39*Ø.Ø5 E143 @IF E141-E142>Ø THEN E141-E1 42 ELSE Ø E149 @SUM(E148:E145) E156 @SUM(E155:E151) E162 @SUM(E161:E158) E169 @SUM(E168:E165) E171 E169+E163+E162+E156+E149+E14 3 E172 @IF E9=2 OR E9=5 THEN 354Ø E LSE @IF E9=1 OR E9=4 THEN 239Ø E LSE @IF E9=3 THEN 177Ø ELSE Ø E173 @IF E171-E172>Ø THEN E171-E1 72 ELSE Ø

Section 4 part A

	A B C	E!
174	SCHEDULE B	
175	INTEREST PART I	
176	1 SELLER-FINANCED	ø
177	2 OTHER INTEREST	ø
178	2	ø
179	2	ø
180	3 TOTAL INT, 1040 LN 8	\$0
181	DIVIDENDS PART II	
182	4 PAYOR	ø
183	4	ø
184	4	ø
185	5 TOTAL	\$0
186	6 GAIN DISTRIB Ø	
187	7 NONTAXABLE Ø	
188	8 UTILITY EXCL Ø	
189	9 SUB TOTL EXCLUDABLE	\$Ø
190	10 NET TO 1040, LINE 9	\$Ø

Section 4 part B

E18Ø @SUM(E179:E176) E185 E184+E183+E182 E189 @SUM(D188:D186) E19Ø E185-E189

110 * ANTIC SOFTWARE LIBRARY

Section 5 part A Section 6 part A

	AIBIE-	!
191	SCHEDULE G INCOME AVERAGING	
192	1 '82 1040 L 37	ø
193	4 '83 1040 L 37	ø
194	3 '84 1040 L 37	ø
195	4 OUTSIDE US INCOME 82-84	ø
196	5 TOTAL INCOME	\$Ø
197	6 DIVIDE BY 3	\$Ø
198	7 MULTIPLY BY 1.4	\$Ø
199	8 85 INCOME 1040 L37	\$Ø
200	9 PREMATURE DISTRIBUTION	ø
2Ø1	10 NET OF DISTRIBUTION	\$Ø
202	11 COMMUNITY STATE	ø
203	12 NET OF LINES 11 & 10	\$Ø
2Ø4	13 1.4 FROM LINE 7	\$Ø
205	14 AVERAGABLE INCOME	\$Ø
206	15 25% OF AVERAGABLE INCOME	\$Ø
2Ø7	16 AMOUNT ON LINE 7	\$Ø
2Ø8	17 TOTAL OF LINES 15 & 16	\$Ø
209	18 AMOUNT ON LINE 11	\$Ø
210	19 TOTAL OF LINES 17 & 18	\$Ø
211	20 TAX ON LINE 19	\$Ø
212	21 TAX ON LINE 17 \$Ø	
213	22 TAX ON LINE 16 \$Ø	
214	23 NET LINES 21 & 22 \$Ø	
215	24 300% OF LINE 23	\$Ø
216	25 TAX ON LINE 8 \$Ø	
217	26&27 TAX ON LINE 1Ø \$Ø	\$Ø
218	28 SCH G TAX TO 1040, LN 38	\$Ø

Section 5 part B

D212 E75+E92+E1Ø8+E124 D213 E76+E93+E109+E125 D214 D212-D213 D216 E77+E94+E11Ø+E126 D217 E78+E95+E111+E127 E196 @SUM(E192:E195) E197 E196/3 E198 E197*1.4 E199 E46 E2Ø1 E199-E2ØØ E203 @IF E201-E202>0 THEN E201-E2 Ø2 ELSE Ø E2Ø4 E198 E205 @IF E204>0 THEN E203-E204 EL SE Ø E206 Ø.25*E205 E2Ø7 E198 E2Ø8 E2Ø7+E2Ø6 E209 E202 E21Ø E2Ø9+E2Ø8 E211 E74+E91+E1Ø7+E123 E215 3*D214 E217 @IF E200>0 THEN D216-D217 EL SE Ø E218 @IF E205<3001 THEN Ø ELSE E2 17+E215+E211

-A-- | ----B-- | ----C-- | ----D-- | ----E----- |

219	CHILD CARE CREDIT SCHED 2441	
220	3 EXPENSES PAID	ø
221	4a OWN EARNED INCOME Ø	
222	4b SPOUSE'S E. INCOME Ø	\$Ø
223	5 EXPENSE BASE	\$Ø
224	PERCENT Ø Ø.3Ø	
225	TABLE 10,000 0.29	
226	12,000 0.28	
227	14,000 0.27	
228	16,000 0.26	
229	18,000 0.25	
230	20,000 0.24 LINE 6	
231	22,000 Ø.23DEDUCTIBLE	
232	24,000 0.22PERCENT	Ø.3Ø
233	26,000 0.21	
234	28,000 0.20	
235	7 1984 PERCENTAGE AMOUNT	\$Ø
236	8 84 EXP PAID IN 85 @ 84'S%	ø
237	9 TOTAL CREDIT 1040,LN 41	\$Ø

Section 6 part B

E222 @IF D221<D222 AND D222>Ø THE N D221 ELSE @IF D222=Ø THEN D221 ELSE D222 E223 @IF E220<E222 THEN E220 ELSE E222 E232 @LOOKUP(E39, B224: B234, 1) E235 E223*E232 E237 E236+E235

Section 7 part A


----A--- | ----B--- | ----C--- | -----D--- | ----E----- |

238	SCHEDULE W - MARRIED COL	JPLES	
239	•	YOU	SPOUSE
240	1 WAGES, ETC 1040, L7	Ø	Ø
241	2 PROFIT, SCH C,F,K	ø	ø
242	3 TOT EARNED INCOME	\$Ø	\$Ø
243	4 ADJ 1040, L26-27, 31	ø	ø
244	5 NET QUALIFD INCOME	\$Ø	\$Ø
245	6 SMALLER FROM LINE 5		\$Ø
246	8 DEDUCTION 1040 L 30		\$Ø

Section 7 part B

D242 +D241+D24Ø D244 D242-D243 E242 +E241+E24Ø E244 E242-E243 E245 @IF D244<Ø OR E244<Ø THEN Ø ELSE @IF D244<=E244 THEN D244 EL SE E244 E246 @IF E245>30000 THEN 3000 ELS E Ø.1*E245

new products



CHROMA PRO MONITORS, C-310 PRINTER

(peripherals) C.Itoh Digital Products 19750 S. Vermont Avenue Torrance, CA 90502 (213) 327-2110 (800) 423-0300

The C.Itoh CM1000 and CM2000 **Chroma Pro** monitors share hidden control panels, 640×240 RGB word processing mode and a 16-color mode. The CM1000 (\$499) can connect to a videorecorder, and has a full-range audio speaker. The CM2000 (\$599) has a non-glare black screen for business use and is ST-compatible. The Epsoncompatible **C-310** dot matrix printer (\$599) prints 300 characters per second in draft mode, 28 cps letterquality. Semi-automatic paper feed, 240×144 resolution, 8-bit parallel interface.

BOWLING LEAGUE

(software) Scott Sheck 9075 Centerway Road Gaithersburg, MD 20879 (301) 977-3792 \$29.95, 32K disk

Keep track of weekly scores for up to 36 teams, 255 bowlers and 40 substitutes with **Bowling League Secretary**. Handles bowler and team forfeits, vacancies, blind scores and absentees. Fast entry, modification and printing of scores. New Products notices are compiled by the **Antic** staff from information provided by the products' manufacturers. **Antic** welcomes such submissions, but assumes no responsibility for the accuracy of these notices or the performance of the products listed.

HORSERACE HANDICAPPING

(software) Softech Group, Inc. P.O. Box 582 Keego Harbor, MI 48033 (313) 851-4925 \$29.95, disk or cassette

This three-program set includes Thoroughbred and Harness Racing Forecasts and Wager Return Analysis. Your Atari performs the analysis, prints out ratings and sorts the favorites.

SOLO FLIGHT (Enhanced)

(software) Microprose Software 120 Lakefront Drive Hunt Valley, MD 21030 (301) 667-1151 \$34.95, 48K disk

Enhanced edition of the popular flight simulator now includes a mail pilot mission, instructor pilot option, a new and improved cockpit, new navigation maps, and 42 different airports.

PRICE BUSTER

(publication) CAT Systems Publishing 21115 Devonshire Street Chatsworth, CA 91311 Voice (805) 251-4197 Modem (818) 709-4095 \$9 yearly, 13 issues

Place a classified ad in **Price Buster** electronically via your modem, and it's printed and distributed nationwide. Classified ads are free to private parties.

RAT SYSTEM

(mouse and software) Zobian Controls P.O. Box 6406 Wyomissing, PA 19610 \$99.95, 48K disk

The **Rat**, a high-resolution mouse system for all 8-bit Atari computers, comes with the Accu-Draw icon-driven graphics program; Control, a mouse cursor control program; and BASIC subroutines showing you how to use the Rat in your own programs.

SAFETY SCREEN

(screen filter) Novotek 14 Commercial Blvd. Novato, CA 94947 (800) 235-6686 (415) 382-1115 \$65

VLF and ELF radiation emanating from video terminals has been linked to skin rashes and miscarriages. Eliminate 99% of hazardous radiation, reduce static charge and glare with this safety screen woven of conductive nylon.



EPSON FX-286

(Printer) Epson America 2780 Lomita Boulevard Torrance, CA 90505 (213) 539-9140 (800) 421-5426 \$749

Epson's new wide-carriage dot-matrix

new products

model prints graphics and text on same page in 136-column printouts. Faster in draft and near letter quality modes than the FX-185. Built-in parallel interface, 8K buffer, friction and tractor feed.

GRADESCAN

(educational software) Gradescan 1722 Golden Court Crofton, MD 21114 \$29.95, 48K disk

Menu-driven, simple-to-use program allows teachers get help from their Ataris to identify assignments, record grades, keep a running record of students' averages and print out reports.

YOU GUESSED IT!

(online service) CompuServe P.O. Box 20212 Columbus, OH 43220 (800) 848-8199 \$3 hourly surcharge

Bob Illuminati, in all his plaid polyester glory is the pithy electronic host of **You Guessed It!**, the first online game show. Win big brand-name prizes by answering quesions spanning every conceivable category of general knowledge. Or tune in to chat with Gus the Bartender, Aida Glottis the Torch Singer and Hostess Connie La Bomba.

AMERICAN PEOPLE LINK

(online service) American Home Network, Inc. 3215 N. Frontage Road, Suite 1505 Arlington Heights, IL 60004 (800) 524-0100

People Link is a videotex service "full of people partying online, not screen after screen of boring data." It features electronic gossip columns, partylines, personal ads, color graphics and games. Installation is \$29.95 with five free hours.



COMPUTEREYES GRAPHICS 9

(software) -Digital Vision 14 Oak Street, Suite 2 Needham, MA O2192 (617) 444-9040 \$15, 48K disk

Computereyes Graphics 9 software is a new higher-resolution enhancement for the Computereyes Video Digitizer (sold separately) to create images of superior, almost photographic, clarity in 16 separate shades of gray. Images can be digitized from any video source. See **Antic**, December 1985 for a review of Computereyes.

TINY TOTS, LITTLE FOLKS, SMALL FRY, SPANISH PRETERIT

(educational software) Athena Software 1001 Hysell Court Turlock, CA 95380 \$12 each, 32K disk

This software series was originally created by a teacher for her grandchildren. **Tiny Tots** is a collection of eight programs to help preschoolers learn letters and numbers. **Little Folks** teaches kindergarten-level spelling and math, **Small Fry** introduces multiplication and word games for second and third grade. **Spanish Preterit** is suitable for classroom Spanish drills.

R-TIME 8

(hardware) ICD, Inc. 1220 Rock Street, Suite 310 Rockford, IL 61101-1437 (815) 229-2999 \$69.95, cartridge

R-Time 8 provides automatic time and date stamping on files running under ICD SpartaDOS on any 8-bit Atari. It also provides continuous time/date display accessible from BASIC and other computer languages, Bulletin Boards, terminal programs and home control systems. Has its own expansion port, so no cartridge access is lost.

MIDI MUSIC SYSTEM I

(software) Synthetic Software 189 Duncan Street San Francisco, CA 94110 (415) 285-8832 \$69.95, 48K disk

Much like a word processor, **MIDI Music System** is a music processor that lets both amateurs and professional musicians arrange and compose music on 8-bit Atari computers. Requirements are 48K memory, a Hybrid Arts MidiMate interface, and any MIDIequipped synthesizer. Utilize 99 editing tracks and 20 output voices, cut, paste, transpose, save your compositions to disk and play them back on electronic keyboards.

Return the favor. When you call a manufacturer or supplier about a product you've seen advertised or otherwise mentioned in ANTIC, please tell them so. This will belp us to continue to bring you the latest information about products that will make your Atari computer an even more valuable investment in the future. —ANTIC ED



Advertisers List

This list is provided as a convenience and as a courtesy to ad	
tisers. ANTIC does not guarantee accuracy or comprehensive	
Abacus Software	
Abby's	
Add-On Systems	. 42
Advan Language Designs	
American TV	. 76
Antic	. 41
Antic Catalog	
Astra Systems	
Atari	38.39
B & C Computervisions	
Batteries Included	
Black Patch Systems	
Coast to Coast	
Computer Creations	50
CompuClub	41
Computer Mail Order	36
Computer Palace	
Computer Toolbox	
Consumer Computer Software	. 56
Digital Vision	. 81
Dragon Group	. 79
Duplication Technology	
Electronic Arts	
Electronic One	. 73
Extended Software	. 79
Games Computers Play	. 49
Gumball	
Haba Systems/Arrays	
Happy Computing	. 43
Hippopotamus Software	
Kyan Software	. 80
Lyco Computers	. 4
Megamax	
Microcube	
Micromiser	
Microtyme	
Migraph	
Miller Computer Products	. 75
Mirage Concepts	
New Horizons	
Oxxi	
Penguin/Polarware	50
Progressive Computer Applications	. 18
Protecto Enterprizes	26,27
Regent Software	
Senecom	
Software Discounters	21
Southern Software	89
Strategic Simulations	115
SubLogic	
TDI	81
Tevex	
White House Computers	
Xanth	75
Xlent Software	67
Zobian Controls	
We encourage you to patronize our advertisers-all of whom	sup-
port the ATARI computer. We will appreciate your mentioning	3
ANTIC when you contact these firms.	

This time you won't be fighting to stay even. You'll be fighting to win.

New from SSI: A Tactical Wargame of U.S. and Allied Forces in Vietnam.

In NAM, you command units of American, South Vietnamese, and South Korean infantry, artillery, paratroopers, marines, rangers and air cavalry in six historical operations. The computer directs the elusive Viet Cong and battlehardened regulars of the North Vietnamese Army.

On diskette for 48K APPLE®II Series, ATARI® Home Computers, and COMMODORE 64[™] \$39.95. At your local computer/software or game store today.



Two of the six scenarios: An ambush by Viet Cong forces near Suoi Cat on December 2, 1966...



U.S./ARVN units attempt to retake Hue during the Tet Offensive, February 1968.



MORE \$39.95 TACTICAL WARGAMES FOR THE APPLE[®], ATARI[®] & C-64™



© 1986 by STRATEGIC SIMULATIONS, INC.

TODAY.

I there are no convenient stores near you, VISA & M/C holders can order all SSI games by calling tell-tree 800-44-0100, X335. To order by mail, send your check to: SSI, 1046 N. Rengstorff Ave, Mountain View, CA 94043. (California residents, add 7% sales tax.) Please specify computer format and add \$2.00 for shipping and handling. All our games carry a "14-day satisfaction or your money back" guarantee. WIGTALOR OF ALL OUR GAMES

APPLE, ATARI, and COMMODORE 64 are trademarks of Apple Computer, Inc., Atari, Inc., and Commodore Electronics, Ltd., respectively.

Flight Simulator II

Put yourself in the pilot's seat of a Piper 181 Cherokee Archer for an awe-inspiring flight over realistic scenery from New York to Los Angeles. High speed color-filled 3D graphics will give you a beautiful panoramic view as you practice takeoffs, landings, and aerobatics. Complete documentation will get you airborne quickly even if you've never flown before. When you think you're ready, you can play the World War I Ace aerial battle game. Flight Simulator II features include = animated color 3D graphics = day, dusk, and night flying modes = over 80 airports in four scenery areas: New York, Chicago, Los Angeles, Seattle, with additional scenery areas available = user-variable weather, from clear blue skies to grey cloudy conditions = complete flight instrumentation = VOR, ILS, ADF, and DME radio equipped = navigation facilities and course plotting = World War I Ace aerial battle game = complete information manual and flight handbook.

See your dealer . .

or write or call for more information. For direct orders please add \$1.50 for shipping and specify UPS or first class mail delivery. American Express, Diner's Club, MasterCard, and Visa accepted.

Order Line: 800/637-4983

Sub LOGIC

713 Edgebrook Drive Champaign IL 61820 (217) 359-8482 Telex: 206995

With a scondulers