

THE SECRETS OF PERFECT MEMORY: ONE AND ONE HALF EARTH DOLLARS

AT LAST: THE WHOLE TRUTH ABOUT FLOPPIES.

Amazing book reveals all!

How to keep from brainwashing your disk so it never loses it's memory.

memory. How fingerprints can actually damage disks. Unretouched Kirlian photographs of UFO's (Unidentified Floppy Objects)! The incredible importance of making copies: the Department of Redundancy Department— and what goes on when it goes on! Powerful secret methods that scientists claim can actually prevent computer amnesia! All this, and much more In short, it's an 80page plain-English, graphically, stupping

THE

335

-

-

22

20

3 0

h

> 1 1

7

NINOR

In short, it's an 80page plain-English, graphically stunning, pocket-sized definitive guide to the care and feeding of flexible disks.

For The Book, ask your nearest computer store that sells Elephant[™] disks, and bring along one and one half earth dollars.

For the name of the store, ask us.

Elephant Memory Systems[®] Marketed exclusively by Dennison Computer Supplies, Inc., 55 Providence Highway, Norwood, MA 02062. Call toll free 1-800-343-8413. In Massachusetts, call collect (617) 769-8150. Telex 951-624.

OUT OF THIS WORLD ENTERTAINMENT FOR A DOWN TO EARTH PRICE.

Datasoft[®] has added a new dimension to computer game enjoyment. Each of Gentry's[™] 12 software products are available at prices that are sure to take the gamble out of the game. From \$14.95 to \$19.95, each selection incorporates the same quality and playability of far more expensive software. See your nearest dealer and find out how Gentry really does give you more than you bargained for.

JTR

GENTRY

ROSEN'S BRIGADE

Face an array of war planes and choppers that come at you in wave after wave. If you can face up to the

rigors of battlefield action, you'll face a hero's welcome at home. Penetrate behind enemy lines and rescue your crew. Not only must you fight off the steady onslaught of aircraft, but be crafty enough to pinpoint enemy tanks and battleships below. Your mission. To beat the clock and save your troops.

ALIEN Available for Atari® Computer Systems

ALIEN MUNCHIES™

This is the space age cookout that cooks with excitement. It takes quick decisions and fancy footwork to catch these little morsels in the barbecue grill. They are downright dangerous on the ground. But let them drink your supply of propane and the tables are suddenly turned. Try Alien Munchies. It's the latest protein diet craze, but be careful, they're habit forming.




Available for Apple® 11, 11+, 11e

Gentry, Rosen's Brigade, Maniac Miner, Alien Munchies and Handy Dandy are all trademarks of Datasoft, Inc.

MANIAC MINER[™]

Jumping, turning and hovering in mid-air are your only defenses as you dodge dangerous bats and spiders in search of valuable jewels and treasures. And if you're lucky, defying gravity will be your only chance at defying death. The Magic Pole suddenly appears and takes you deeper and deeper into the mine. The game play is

magical, the sounds, maniacal. Maniac Miner will make you crazy for more.



Available for Atari® Computer Systems

HANDY DANDY

A game of many levels with four completely different screens. As the fearless fix-it man, you find yourself busy at work in a multi-level boiler room. Wild rats, leaking hot steam, falling debris, pounding pile drivers and disappearing floors will earn you an honest day's work. Race to the top of each room before the clock runs out. But watch out! As handy as you are with tools, you could find yourself in a real fix. You can't swim and the water level is rising.

(Carlos and		
	18 Martin Car	
EI	I	
and the second		
LEAST		
		Eller
and the		
Second VIII	Constitution (10	
00005	000 HI-C	eedebee

Available for Apple® II, II+, Ile

You'll Find The Best in Home Computer Software Entertainment, Home Management, Graphics, Education from




Datasoft is a registered trademark of Datasoft, Inc. © 1983 Datasoft, Inc.

9421 Winnetka Avenue, Chatsworth, CA 91311

(213) 701-5161

GENTRY



WOULD YOU SHELL OUT 1000 TO MATCH WI S? SUSPENDED.[™] The WIT-NESS, PLANETFALL, ENCHANTER,[™] and INFIDEL[™]has become an instant best-

Meet your match. Meet Infocom games: perhaps the best reason in software for owning a personal computer.

In fact, people have been known to purchase computers and disk drives solely for the purpose of playing our games. And they haven't been disappointed. Because Infocom's prose stimulates your imagination to a degree nothing else in software approaches. Instead of putting funny little creatures on your screen, we put you inside our stories. And we confront you with startlingly realistic environments alive with situations, personalities, and logical puzzles the like of which you won't find elsewhere. The secret? We've found the way to plug our prose right into your imagination, and catapult you into a whole new dimension.

If you think such an extraordinary experience is worth having, you're not alone. Everything we've ever written-ZORK^{*} I, II, and III, DEADLINE,[™] STARCROSS,[™]

seller. For the simple reason that Infocom offers you something as rare and valuable as anything in software-real entertainment.

At last, you can fritter away your evenings playing a computer game without feeling like you're frittering away your computer investment.

Step up to Infocom. All words. No pictures. The secret reaches of your mind are beckoning. A whole new dimension is in there waiting for you.

(For more information on Infocom games contact: Infocom, Inc., P.O. Box 855, Garden City, NY 11530.)



For your: Apple II, Atari, Commodore 64, CP/M 8; DEC Rainbow, DEC RT-11, IBM, MS-DOS 2.0, NEC APC, NEC PC-8000, Osborne, TI Professional, TI 99/4A, TRS-80 Model I, TRS-80 Model III.



From the creators of Frogger,[™] Scramble,[™] Super Cobra,[™] Tutankham[™] and Time Pilot[™]...

KONAMÍS

by DATASOFT

Datasoft brings you POOYAN, the popular arcade game from Konami, for home computers. Enjoy all the fun, fast action, colorful, high-resolution graphics and arcadestyle play without all the guarters.

Quick reflexes and fast thinking will protect your helpless piglets in the forest valley from a pack of vicious, hungry wolves who travel up and down the valley clinging to balloons and throwing objects at you. Shoot your arrows to burst their balloons or throw chunks of meat to get them to let go, but don't give up, because the wolves won't!

0

POOYAN[®] is a super challenge that will keep any experienced gamer glued to the screen. And Datasoft[®] will be making it available for Apple, Atari[®] 400/800/1200, Radio Shack Color, Commodore 64 and VIC 20 computer systems.

utal latt the



9421 Winnetka Avenue Chatsworth, California 91311 (213) 701-5161

© 1983 Datasoft * Inc. Datasoft * is a registered trademark of Datasoft Inc. POOYAN* is a registered trademark of Konami* Industries Company Ltd.

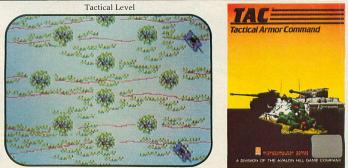
Wargames Not the movie the real things!

The Avalon Hill Game Company, America's premiere strategy game maker, has combined their years of experience designing military strategy board games with the latest in artificial intelligence for home computers. The resulting computer games are designed to assist you, the player, with combat results, lines of fire and double hidden movement in two player games and provide a worthy opponent in solitaire games.



Paris in Danger: A simulation of Napoleon's 1914 campaign in France. One of Napoleon's finest, against the invading Allied Armies. (Austrian, Prussian and Russian). You can choose to take the role as Napoleon, Commander Schwarzenberg, or play both sides to re-create the actual campaign. PARIS IN DANGER is unique, in that it allows the players to compete on both the strategic and tactical levels, on a full-color scrolling map of France and surrounding countries.

For all Atari Home Computers, 48K Disk: \$35.00



T.A.C.: Tactical Armor Command during World War II. You control individual tanks, anti-tank guns, and infantry squads. For one or two players featuring outstanding Hi-Resolution graphics, enhanced sound, and stimulating challenge. Five different scenarios are available from Meeting Engagement, Rear Guard, and Static Defense, to Breakout and Stalemate. The players control up to eight vehicles, guns and squads simultaneously, utilizing the equipment of either the German, British, Russian or American forces. Atari & Apple Disks (48K): \$40.00

Atari 4/800 (40K), TRS-80 (48K) cassettes: \$30.00

> TRS-80 I/III (48K) diskettes: \$35.00

Atari Home Computers (48K)

Apple II (48K)



LEGIONNAIRE (by Chris Crawford):

Consumer Electronics Showcase Award for Innovative Programming Wargame of the Year, VIDEO GAMES PLAYER Magazine Nominee for Wargame of the Year, Game Manufacturers' Association

"On a scale of 1 to 100, this is a 95" SOFTLINE Magazine, March '83. "Legionnaire is a wonderful game that combines the graphics and movement of arcade games with the depth of strategy games" BYTE, March '83. "An entertaining, attractive game in which thinking is more important than fast reflexes" COMPUTE!, July, '83.

For all Atari Home Computers, 16K Cassette: \$35.00 32K Diskette for Atari Home Computers: \$40.00 Apple II Computer Diskette (48K): \$40.00

*Trademarks of Warner Communications, Apple Computers Inc. and Tandy Corporation.

AVAILABLE AT LEADING COMPUTER GAME STORES EVERYWHERE or call Toll-Free: 1 (800) 638-9292 for the name of the dealer near you.

Ask for Operator A.



CLOSE ASSAULT:

Advanced wargame of tactical infantry combat. Russian, German, and American forces are represented in this WWII simulation which blends the allure of computerization with tabletop gaming. **CLOSE ASSAULT** permits original scenario development or pre-programmed ones. Features include double hidden movement, solitaire or two player option, morale factors, and most unique, a game system that actually lets you control squad level units in life-like situations.

Microcomputer games A DIVISION OF **The Avalon Hill Game Company** 4517 Harford Road • Baltimore, MD 21214 • (301) 254-5300

THE MAGAZINE FOR ATARI® COMPUTER OWNERS

FINELS.

FEATURE ARTICLES

Transporting Programs to the 5200 Claus Bucholz	59
Software Piracy: A Survey Allen Harberg	64
Disk Users: Don't Let This Happen Jerry White	94
Fine Scrolling Part III Kyle Peacock	104
Index to ANALOG ComputingBrian Moriarty	131

PRODUCT REVIEWS

Professional Business Graphics	14
Magic Storybook Tony Messina	28
Rally Speedway Lee Pappas	28
Star Trek Simulator Patrick J. Kelley	30
Inside the New Atari 600XL Brian Moriarty	32
Eagles Edward Bever	48


PROGRAM LISTINGS

BASIC Cassette Recovery	Bob Fine	18
Knights and Chalices	Bruce Willard	74
Music Synthesizer	Ken Collier	83
Alternative Keyboard Handler	Steven Howard	96
Bricklayer's Nightmare	Gordon Robson	110

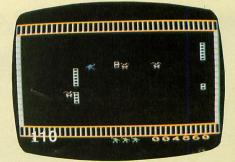
COLUMNS

EditorialBrian Moriar	ty 8
Reader Comment	10
Ask Sally Forth Sally For	th 20
Griffin's Lair Braden Griffin, M.	D. 24
Our Game Joel Gluo	ck 40
BASIC Training Tom Hudso	on 50
Boot Camp Tom Hudso	on 124
D:CHECK2/C:CHECK	70
Control Characters	71
Index to Advertisers	139









John Anderson's

SLIP INTO SOMETHING **TURBO-CHARGED**

like the road-scorching speedster in RALLY SPEEDWAY - the game that turns your ATARI into a full-blown, fourwheeled demon! Take on our demanding course, or use the unique Construct-A-Track option to design your own. Push yourself to the limit for a better lap time, or get a friend in on the action for a one-on-one duel to the finish line - it's your choice!



MAKE TRACKS TO YOUR DEALER TODAY! ATARI 400/800/1200 CARTRIDGE 053-0171 \$49.95

If your dealer doesn't have Rally Speedway in stock, phone 1-800-327-7172 with your order, or write us at Adventure International, P.O. Box 3435, Longwood, FL 32750 for your FREE catalog. **DEALER ORDERS WELCOME**

155 COPYRIGHT 1983

Adventure.

INTERNATIONAL A DIVISION OF SCOTT ADAMS, INC.

ANALOG STAFF

Editors/Publishers MICHAEL DESCHENES LEE H. PAPPAS

Managing Editor JON A. BELL

Technical Editor BRIAN MORIARTY

Contributing Editors JOEL GLUCK BRADEN GRIFFIN, M.D. TONY MESSINA

Art Director **BOB DESI**

Contributing Artist LINDA RICE

Technical Division CHARLES BACHAND TOM HUDSON **KYLE PEACOCK**

Advertising Manager MICHAEL DESCHENES

Distribution PATRICK J. KELLEY

Typography HENDRICKX & LARRIVEE Co., Inc.

Production/Distribution LORELL PRESS, INC.

Contributors EDWARD BEVER CLAUS BUCHOLZ KEN COLLIER **BOB FINE** AUSTIN FRANKLIN ALLEN HARBERG STEPHEN HOWARD TOM KELLEY **ROBIN E. NOWELL** GORDON ROBSON JERRY WHITE BRUCE WILLARD

ANALOG Magazine Corp. is in no way affiliated with Atari. Atari is a trademark of Atari, Inc.

L TITLE OF PUBLICATION ANAL OG COPPUTING 3 PROVENCT OF ISSUE BL-MONTHLY (AS OF 1/3/AV MONTHLY) 4 COMMATY MAAMA ADDRESS OF KNOWN OFFICE OF PUBLICATION (A PUBLICATION	E8/51/P	
3 PREQUENCY OF ISSUE BI-MONTHLY (AS OF 1/1/64 MONTHLY)	A NO. OF ISSUES PUBLIS		
(YUHTNON MALLY TO ZA) YUHTNON-IB	ANINUALLY	HED B ANNUAL SUBSCRIPTION	
4 COMPLETE MAILING ADDRESS OF ENOWN OFFICE OF PUBLICATION OF	P (V2 04 1/1/8	6 48 12 1/1/84 12 528	
	Street, City, County, State and 21P Code)	(Not printers)	
SLS Main Street Cherry Valley MA Ol			
S COMPLETE MAILING ADDRESS OF THE HEADQUARTERS OR GENERAL	BUSINESS OFFICES OF THE PUBLISHE	RS (Net printers)	
SAME			
& FULL NAMES AND COMPLETE MAILING ADDRESS OF PUBLISHER, EDIT	OR AND MANAGING EDITOR (THE Res	MUST MOT be Mark!	
PUBLISHER (Name and Complete Mailing Address)			
Michael J Des Chenes 565 Main St Cherry	Valles MA DILL		
EDITOR (Name and Complete Mailing Address)	vorrey no usess		
Lee Pappas SL5 Main St Cherry Valley			
MAAAGING EDITOR (Name and Complete Melling Address)	IN UNITE	Contraction of the second	
Jon Bell SLS Rain St Cherry Valley 7 DWNER III owned by a concention, its name and address must be state	MA 01611		
Connects for severe by a supportant, its name and address must be that parving or holding. I parents ar more of head amount of hock. If not to be given. If owned by a partnership or other unincorporated from, its na tion is published by a nonprofile organization, its name and address must be a published by a nonprofile organization, its name and address must be a support.	wheid by a corporation, the names and a one and address, as well as that of each of		
FULL NAME	COMPLETE	MAILING ADDRESS	
Richael J Des Chenes	SLS Bain St Cherry	Valley MA 01611	
Lee Pappas	the second se		
& KNOWN BONDHOLDERS, MORTGAGEES, AND OTHER SE	CLIENTY HOLDERS OWNING OF HOLDE	NS I PERCENT OR MORE OF	
TOTAL AMOUNT OF BONDS MORTGAGES C	IN OTHER SECURITIES IN there are none	, ao stata)	
NONE	COMPLETES	AARLING ADDRESS	
100 COMPLETION BY NONYROFT ORGANIZATIONS AUTHORIZED THE PURPORE INFORMATION UNITS OF THE SERVICE AND	engl status for Federal econe tas purpos	os (Chack one) Mahar must automit applanation of	
EXTENT AND NATURE OF CIRCULATION	AVERAGE NO COPIES EACH ISSUE DURING PRECEDING 12 MONTHS	ACTUAL NO COPIES OF SING ISSUE PUBLISHED NEAREST FILING DATE	
A TOTAL NO COMES (Not Press Run)	58000	70000	
R PAD CIRCULATION 1 ALLS THEORIE IN ALLS AND CAMBERS STREET VECONS AND COURTS SALES	42000	53000	
2 MAK SUBSCRIFTION	9000	13000	
C T014L PAD CIRCULATION (Sum of 1081 and 1082)	51000	66000	
D PART DISTANDUTION BY MAK, CARNER OR OTHER MEANS SAMPLES, COMPLIMENTARY, AND OTHER FREE COPIES	430	655	
TOTAL DISTRIBUTION (See of C and D)	51430	ыыы	
COMES NOT DISTRIBUTED	5000	0005	
ATTER PRINTING			
2 RETURN FROM NEWS AGENTS	1570	1825	

(617) 892-9230

ABOUT THE COVER

This issue's cover shows the flagship of the new Atari computer line: the 600 XL. To produce this image, a slide of the 600 XL was composited onto a tinted circuit board pattern. Will the 600 XL start a new era of Atari computer products? How well does it stack up against the venerable 400 and 800? See our review on page 32 and judge for yourself.



ANALOG Computing 565 Main Street, Cherry Valley, MA 01611

ANALOG COMPUTING (ISSN 0744-9917) is published monthly for \$28 per year by ANALOG Magazine Corp., 565 Main Street, Cherry Valley, MA 01611, Tel. (617) 892-3488. Second-class postage paid at Worcester, MA and additional mailing offices. POSTMASTER: Send address changes to ANALOG COMPUTING, P.O. Box 615, Holmes, PA 19043. No portion of this magazine may be reproduced in any form without written permission of the publisher. Program listings should be provided in printed form. Articles should be furnished as typed copy in upper and lower case with double spacing. By submitting articles to ANALOG COMPUTING, authors acknowledge that such materials, upon acceptance for publication, become the exclusive property of ANALOG. If not accepted for publication, the articles and/or programs will remain the property of the author. If submissions are to be returned, please supply self-addressed, stamped envelope. U.S.A. Newstand distribution by Eastern News Distributors, Inc., 111 Eighth Ave., New York, NY 10011. Contents copyright © 1983 ANALOG Magazine Corp.

EDITORIA

by Brian Moriarty

You're holding the first monthly issue of ANA-LOG Computing. It's our way of saying thanks to the 80,000+ Atari users who have helped make our magazine one of the finest machine-specific journals in the industry. We're going to do everything we can to deserve your continued support. Want proof? This overview of Issue 15 will give you an idea of what to expect in the future:

The 1983 Christmas season will be over by the time you read this, and final figures will be coming in on which home computers grabbed the biggest chunk of the market. The 600XL computer was Atari's do-or-die entry in the Santa Claus Sweep-stakes. Can the new XL Series (or what's left of it) revive Atari's sagging stance in the home computer market? Read our 600XL review on page 32 and decide for yourself.

This month's Utilities Department features an elegant solution to an exasperating problem. Steve Howard's **Alternative Keyboard Handler** gets rid of DLI glitches, unwanted clicks and other nasties that have plagued Atari programmers for years. Cassette users will be kissing the feet of Bob Fine, whose **BASIC Recovery Program** can save hours of retyping when your program recorder is on the blink.

Tom Hudson fans will be happy to discover **BASIC Training**, a new companion for his already popular **Boot Camp** column. **BASIC Training** will help beginners get the most out of Atari BASIC while providing a useful refresher course for us old-timers who think we know everything. **Sally Forth** takes a quick squint at the FORTH systems available for the Atari, and the esteemed Dr. Griffin continues his monthly survey of educational software.

Ever wonder why the 5200's **Pacman** looks virtually identical to the 400/800 version? Claus Bucholz got out a screwdriver and came up with an in-depth technical comparison of the two hardware systems. His superb article reveals much of what you need to know about **Transporting Atari Computer Programs To The 5200**.

No issue of **ANALOG Computing** would be complete without a couple of public-domain games. You'll find an entertaining and instructive example of character set animation in Bruce Willard's **Knights And Chalices**. It's an action-adventure with the professional touches that prove how much can be accomplished with Atari BASIC. Assembly hackers will want to study the source for **Bricklayer's Nightmare**, Gordon Robson's fast-moving arcade fantasy that takes up only about 2K of object code. Just think, you could fit four games like **Nightmare** into a single **Super Breakout** cartridge! Don't overlook Joel Gluck's **Our Game** column, either. His little ''Bounce'' demo is good for hours of fun and experimentation.

We hope you enjoy our new monthly format. Don't hesitate to send in ideas, articles and programs — we need your input now more than ever before. In the meantime, keep an eye out for Issue 16, when we'll present some of the most advanced Atari graphics utilities ever published. \Box

ISSUE 14 CORRECTIONS

A sincere apology to John Euker of Houston, Texas, co-author (with Bernard Ertl) of the game program **Lumberjack**. His name was accidentally omitted from the article's byline, although it did appear in the table of contents.

A few of our readers reported difficulties with **Lumberjack** on the higher levels of play. Replacing line 1360 of the published BASIC listing with the following will eliminate this problem:

1360 FISH=C1:RAN=INT(C12*RND(C0)+C1):0 N RAN GOTO 1400,1400,1400,1400,1490,14 90,1490,1490,1580,1580,1580,1580

Ron Bishop of Tulsa Regional Atari Computer Enthusiasts (TRACE) discovered an obscure problem with **mUse**. If the BASIC code you're analyzing has a PRINT-comma statement in it, and you try to RUN the program after executing **mUse**, the system will lock up. The fix turns out to be very simple. Replace line 260 and add line 265 to the published BASIC listing as follows:

260 RESTORE LINE:FOR I=1 TO 24:READ BY TE:IF LINE=1210 AND BYTE=77 THEN BYTE= 73 265 PUT #2,BYTE:NEXT I:READ CHECK

The fix is even easier to implement if you're working with the assembly version of **mUse**. Just adjust the BASIC warmstart entry address in line 250 to read:

0250 WARM = \$4049

and the PRINT-comma glitch will disappear. \Box

incredible Great Software • Great Service • Great Prices



from Synapse

Quasimodo

32K Tape or Disk \$23.88

Soldiers pursue Quasimodo believing that he stole the jewels-but he didn't. As Quasi's alter-ego, you must avoid the manhunt and grab the jewels to prove your innocence. All Synapse programs including Rainbow Walker, Dimension X and Blue Max available at similar savings.



Planetfall

from Infocom

32K Disk \$34.88

Join the Patrol! Maybe your luck will change. Maybe you'll narrowly escape disaster or travel to an unknown corner of the universe, where you'll save a doomed planet or die trying. There's danger and the famous Infocom wit and humor in this one.

All Infocom releases including Infidel, En-chanter and The Witness in stock and available at similar savings.



from Datasoft Zaxxon

16K Tape or Disk \$25.88

The long-awaited version of the 3-D arcade hit of 1983. A must-have program for the space gamer.

All Datasoft programs, including Pooyan and Moon Shuttle in stock and available at similar savings



from Thorn- EMI

Home Financial Management 16K Tape \$19.88

Set up a budget and then see where you stand financially either in figures or through bar charts. This program should pay for itself! All Thorn-EMI programs including Computer War, Jumbo Jet Pilot and Soccer in stock and available at similar savings.

Prices good thru Jan. 31, 1983

HOW TO ORDER:

Use mail or phone. For immediate shipment pay by Money Order. Certified Check, Cashiers Check, VISA, or Master Card (add 4%) for credit card). Personal checks are accepted but require 1-3 weeks to clear 10% deposit required for COD

SHIPPING & HANDLING:

250 for orders under 500 free shipping over 500 Mass residents add 5% sales tax. Prices are mail order only and are subject to change without notice.



from Koala Koala Pad **Touch Tablet** w/Micro Illustrator

reg. 48K Disk \$69.88

One of the only truly "new" products of 1983. The Koala Pad attaches to the joystick port enabling you to draw, play music or play games (depending on the Koala Software being used) by using a stylus, or your finger, on the pad. Comes with the Micro Illustrator, an incredible disk-based drawing program. You can save the masterpieces you create to disk.



from SSI Eagles

48K Disk \$27.88

Fly yesterday's planes today. Fulfill your dream of being a WWI flying ace. Fly thru balloon-busting missions, one-on-one dogfights, and melees involving up to 20 planes. Play with a friend or against the computer. The skies await you!

All SSI programs including Combat Leader and Battle for Normandy in stock and available at similar savings.



ROM Cart. \$34.88

Rated the top arcade game cartridge of 1983 by the staff of this magazine and by the staff at Software Plus. Ask us why we think it's so great-but be prepared for a long answer!



from Sirius **Bandits**

48K Disk \$22.88

Bouncing nerve gas balloons, energy shields, space bandits attempting to steal your supplies - they're all on the screen in one of the best space arcade games yet. All Sirius Software including Capture the Flag

and Way Out in stock and available at similar savings Call or write for FREE CATALOG



from Broderbund


Arcade Machine

48K Disk \$39.88

This program contains several sample arcade games, which are fun by themselves, but, more importantly, it is a utility that lets you develop and play your own arcade games without requiring experience as a machine language programmer.

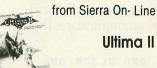
All Broderbund Software including Lode Runner, Choplifter and Bank Street Writer in stock and available at similar savings.

from Parker Brothers



The official Atari cartridge version of the smash coin-op hit. Excellent graphics and game play.

All Parker Brothers programs including Q*bert and Popeye also available at similar savings



48K Disk \$39.88

After a long wait, fantasy role-playing game fans have a top-notch Atari program of their own. Disk comes with cloth map of the fantasy realm of Ultima and extensive rules. All Sierra On-Line programs including B.C.'s Quest for Tires, Oil's Well and Homeword available at similar savings.



from Lightning Mastertype

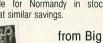
32K Disk \$25.88

A breakthrough in interactive educational software. Learn to type as you battle wave after wave of invading words riding in hi-res spaceships! 17 pre-programmed lessons, plus others that you can create, guarantee continuous challenge and help you develop mastery of the Atari Keyboard.

> Mail order prices do not apply at our retail location



Miner 2049er



from Big Five

READER COMMENT

I recently picked up my first copy of **ANALOG Computing** Magazine. I was delighted and impressed, and have since subscribed. I wish you continued success with your fine publication.

I read with interest Sheila Neece Spencer's article **Sound Effector** (Issue #12), as the Atari's sound potential was one reason in my choosing it. I enjoy the program, but would respectfully submit a few minor enhancements. In order to achieve a gradual decay, the volume loop must step down with a negative number (e.g., vol=15 to 0 step -.5). By changing lines 230 thru 280 as shown, **Sound Effector** can accommodate this effect.

230 IF PL3 AND DL3=0 AND V L3=0 THEN 330 240 IF DL3 AND PL3=0 AND V L3=0 THEN 380 250 IF VL3 AND PL3=0 AND D L3=0 THEN 430 260 IF PL3 AND DL3 AND VL3 =0 THEN 500 270 IF PL3 AND VL3 AND DL3 =0 THEN 610 280 IF DL3 AND VL3 AND PL3 =0 THEN 720

Also, lines 540, 650, 760, 880, 940, 1000, 1060 and 1120 should all read:

G05UB 1200:G0T0 470

And now for a suggestion: Why not make **The ANALOG Compendium** available on disk or tape? Looking forward to your next issue.

> David J. Kessel Asst. General Manager KAZM Sedona, AZ

Thanks for the **Sound Effector** enhancement. A multi-disk edition of the **Compendium** is available; no cassette edition is planned. Look for details in the **Compendium**.

—B.M.

On Omnimon...

It was with both relief and concern that I read Brian Moriarty's review of Electronic Arts' games and their ridiculous protection against our product, Omnimon!. It is obviously an asset to have Brian's endorsement as to the advantages of having Omnimon! installed in one's system. However, the reader is left with the impression that it is not possible to run these games in the same system with the monitor. Instructions are provided in the **Omnimon!** documentation for the addition of a simple toggle switch, which makes the monitor invisible and thus compatible with all software.

But lest software publishers become too upset, let me point out that there are ways of making protection schemes less vulnerable to people using **Omnimon!** to break them. We have always given out this information freely to anyone taking the trouble to ask.

1) **Omnimon!** uses the bottom of the stack as its terminal input buffer. Any code down there will get wiped out when one enters **Omnimon!**

2) **Omnimon!** must use the top of memory for its graphics mode 0 screen data. Any code up there will likewise get wiped out upon entry to the monitor.

3) During execution of critical parts of the protection mechanism, the program could monitor the SELECT button to see if someone is fixing to interrupt the program with **Omnimon!**. The program would then have plenty of time to scramble itself before it was actually interrupted.

After public reaction to the outrageous protection scheme **Zaxxon** initially came out with, Datasoft has become much more discriminating and their products are now, as far as I know, compatible with everybody else. I hope Electronic Arts will now take the same course of action. By making the above information available by sending them an **Omnimon!** unit free of charge, I have done my best to cooperate.

Sincerely, David Young CDY Consulting Richardson, TX

Instructions for installing a disable switch were not provided in the origin a l documentation for **OMNIMON!**, which I reviewed in Issue 12. Mr. Young assures me that the latest version of the product does include this information. His candidness and responsible attitude towards the Atari community set an example which other software and hardware manufacturers would do well to emulate.

-B.M.

Software Piracy: The last word?

As soon as I saw the letter in ANALOG Issue 13, I knew I had to write. I'd seen many letters like this one (variations on a theme, you might say), but this was the one that broke the programmer's back, if you'll pardon the mangled metaphor. What was in the letter that got me so steamed? Some quotes:

"... most software is grossly overpriced, especially when you consider the price of media and documentation."

"If software companies would reduce...a \$35 program to...the low twenties I think there would be less piracy."

"It's harder to justify spending... money on a copying system if the price of legally buying the program is low."

If I hear any more of this swill in defense of theft, I'm gonna puke. And make no mistake, pirating software is theft. But first, an introduction. I'm a games designer and programmer. I make my living by writing games. I don't do it in my spare time. I'm not a programmer for IBM by day and a hacker by night. I sit at my desk, writing, programming, designing, sometimes 20 hours a day, in an effort to write the best and most fun games that I know how. And what's the result? "Gee, man, I just can't see paying \$34.95 for your game, so I stole it. I mean, if it was \$24.95 then I would've bought it, but that extra ten bucks..." Bull. This person would have stolen it, regardless of the price. Yes, I know that \$34 or \$40 is quite a bit of money, but the "it's too expensive" line is just an excuse. In fact, all of the arguments quoted above are just excuses. And so that they can't be bandied about quite as easily anymore, I want to look at a few excuses, and the facts behind them.

Excuse #1: The all-time champ. "It's too expensive. If it were just \$25 (or \$20, or \$15, or...)." People look at the cost of disk (about \$2), the cost of packaging

(add another \$2), and voila! decide that it costs the company about four bucks to make a game. They then look at the \$34.95 selling price, and in a lightning-quick burst of mathematical insight, conclude that the manufacturer is getting around \$31 profit. Well, I hate to break the news, gang, but that ain't how the real world works. First of all, the media and packaging costs are not the only expenses a software manufacturer has. They're not even the largest part of the cost. Here are some other items that your friendly neighborhood pirate hasn't been taking into account:

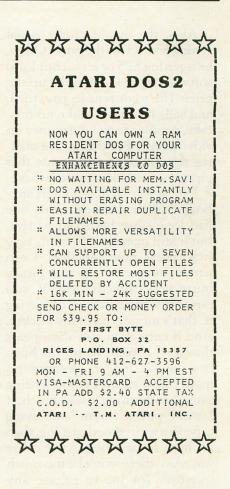
Advertising. You think all those 4-color super-graphic ads that you see every month in 15 different computer magazines are free? Let's not be absurd.

Artwork. Let's see, the artist does all that artwork for nothing, right?

Inventory, shipping, overhead. All of these are extremely unglamorous (and easily ignored) costs. The manufacturer has to have a place to put all these umpty-ump copies of **Galactic Death** and **Mega-Ants**. He also has to pay to have them shipped to distributors and stores, he has to pay insurance, salaries, building rental, and on and on. And all of these costs have to be made up by the sale of the games. Otherwise we've got one more belly-up video game company.

(continued on next page)





COST EFFECTIVE SOFTWARE

"The Best Little Software House In Texas" HOMEBASE by SOFT SECTRE is a versatile database program for the home, small business or lab. In a 'USER FRIENDLY' MENU driven format HOMEBASE utilizes TWENTY COMMANDS: CREATE, ADD. LIST, CLIST, CHANGE, CONCATENATE, SEARCH, SUM, SORT, DELETE, LABELS, LOAD, PRINT, SAVE, DIRECTORY, HELP, DRIVE, AUDIO, LOWER CASE, END. An optional SECURITY CODE prevents unathorized data file refrieval and manipulation. Optional AUDIO FEEDBACK signals the end of a command response. The ATARI version uses a MACHINE LANGUAGE SORT!

HOMEBASE is ideal for: MAILING LISTS (we use it ourselves); household, insurance and equipment IN-VENTORIES; MAINTENANCE schedules; a PRESCRIP-TION list; refund COUPON and GROCERY lists. Readyto-use data files for these tasks are included. Why buy several programs? Purchase the ONE program that will handle all of your database needs. HOMEBASE by SOFT SECTRE will SAVE you TIME and MONEY!

SELECTRE by SOFT SECTRE is included in the disk based package at no additional charge (a \$29.95 value!). Disk DIRECTORIES and PROGRAMS are loaded with numeric key input allowing even the most inexperienced person to easily operate the computer.

> ATARI OR PET DISK 32K \$49.95 PET TAPE 16K \$49.95 Add \$2.00 for shipping.

SOFT SECTRE P.O. BOX 1821, PLANO, TX 75074 Send for FREE catalog! VISA/MasterCard WELCOMED

Also, the manufacturer is not getting \$34.95 for the game. Often, he's getting \$25 or less. Your local software store then marks up the price (he's got rent to pay, too), and sells it to you. Make no mistake, people are making money on video games. But they're not making the outrageous amounts that pirates would like you to believe.

Excuse #2: "It doesn't hurt anybody." Well, I thought this one had long since been laid to rest, but it still manages to rear its ugly head every now and then. I can name you one person that piracy hurts very directly. Me. If you pirate my game instead of buying it, that's money out of my pocket. And if enough money disappears that way, I won't be in this business much longer. Because no matter how much I enjoy writing games, and I enjoy it very much, if I can't pay my rent and living expenses with game designing, then I'll have to pay them some other way. And there won't be too much incentive for me to release any designs that I do come up with. If your attitude is "Gimme," then why shouldn't mine be "Get lost?"

Excuse #3: "The game isn't worth \$34.95. The (game play/ graphics/design) are lousy." Fine. Feel free not to buy it. After all, nobody has a gun at your head, saying "Buy this game." And if the excuse is "Well, it isn't worth \$34, but I still like it," you have to make a decision. Either you like the game enough to pay 34 bucks for it, or you don't, in which case you don't get to play it at all. You can't have some in-between area. like "I like it 25 bucks worth." There are lots of games out there that are worth far MORE than their purchase price. Buy one of them. But as I said before, if you don't like a game enough to buy it, don't buy it.

Excuse #4: "There's nothing wrong with making a copy of a game." This excuse has the dubious virtue of at least being honest about the situation. The person employing it sees nothing wrong with stealing someone else's work. There's only one problem with this excuse. It's dead wrong. There is everything wrong with stealing someone else's work. It is a morally, ethically and socially indefensible position. We are not talking about a life-threatening situation here. Nobody is going to die if we don't steal the game, and no one is going to be saved if we do. It is a little bit like asking Leonardo Da Vinci to paint a picture for us, and then telling him "Well, Leo, it isn't worth \$34.95, but tell you what, I'm going to take it anyway." What about his time? What about mine?

In the final analysis, this is the position. You, as a pirate, have no right to any particular game. I don't care what its price is, if you are not willing to pay it, you have no ground to stand on, none. Not legal. Not moral. Not ethical. You have no right to steal someone's efforts, and then rationalize that theft with vague (and, as we have seen, spurious) arguments about "excessive price" and "moral right." I don't know which of the arguments above you use, and frankly I don't care. Whichever one it is, I don't want to hear it.

Piracy is not a monetary issue, nor a legal one. It is a moral issue. It is wrong to steal someone else's program, and until the pirates have the maturity to realize this and cease their piracy, manufacturers will have to spend ever-increasing. amounts of money to protect their programs (doesn't sound like the price is coming down, does it?), magazines will continue to print letters like this, and the pirates will continue to whine about how abused they are.

> Alexander Leavens Fremont, CA

Send letters to: Reader Comment P.O. Box 23 Worcester, MA 01603


Programmers -Our rapidly growing company is looking for software authors skilled in originating and developing products for home computers. Bram has a growing network of dealers, distributors and advertisers. If you have a program that is not yet market quality we can offer technical support and expert marketing. As a free lance author you can work where you are and send your programs to us. We would like to work with you to help you develop your programs under the BRAM label. Direct all inquiries to: **Beverly Martarella Director of Program Development** BRAM Inc 18779 Kenlake Place NE Seattle, WA 98155 (206) 486-8428 **EZ*STAR SOFTWARE** ATARI 16K Tape Programs EZ*EDIT 6K Global Search/Replace EDITOR w/ real time HELP 29.95 EZ*DBUGR 5K Atari BASIC Stepping DEBUGGER. Display/Mod Variables & Subr. Stack 34.95 EZ*XREF 3K BASIC X-REFERENCE. Maps 29.95 ariables & Line Refs to Statement Nos. EZ*DOCUM ISK DOCUMENT PREPAROR / PROC. 49.95 ESSOR. Disk/Cass. based, Multi-File Input, Rt-Justify, Tabs, Margins, Top-End Page Processor & real time HELP

EZ*TELCOM 13K Communicate: Multi-Bd. Rate, req. 850, Up/Down Load, Directory, Auto Dial/Answer 49.95 EZ*BILLR 10K BILLING Statement. Multi-Copy, Tax %, S/H, Balance, Advertisement Line 29.95 EZ*INVOIC 10K INVOICE Statement, Multiple Copy 29.95 & Item Entry, Balar EZ*PROPLN 10K PROJECT PLANNER. Evaluate & 49.95 Report Time/Costs, User Defined Phases & Elements, Menu Driver EZ*HAMR 13K RADIO AMATEUR Code Translator, 34.95 Split-Screen, Clock, Vari-WPM, User Messages, Disk/Cass., w/ Interface Schematic. EZ*PORTST 5K Tests Ports: Trigger, Stick, Pots A/B 29.95 EZ*CRTST 2K Tests Screen functions with "barber 24.95 pole" character display in steps or free-running Colorado residents add 61/2 % tax. Add \$3.00/Item for S/H of CASSETTE.

Send Check or Money Order to:

P.O. BOX 26013 Drawer A Lakewood, Co. 80226

Start off on the right foot with an ATR8000 for your Atari. In the long run, it makes more sense.



You're going to expand your Atari[®]... So why not do it right.

Your first step, purchase of an Atari 400 or 800, was smart. Your next logical step is to buy a SWP ATR8000[™] interface unit.

An ATR8000 gives you more capability for less money. You can start small, but you can build big . . . from an outstanding home computer to a powerful CP/M[™] machine. And prices for the ATR8000 start at only \$349.95.

SWP's ATR8000 and CO-POWER-88 for my Atari 400/800 computer. Please rush me free literature. Send to: SWP Microcomputer Products, Inc. 2500 E. Randol Mill Rd 125 Arlington, Texas 76011 200
Please rush me free literature. Send to: SWP Microcomputer Products, Inc. 2500 E. Randol Mill Rd 125 Arlington, Texas 76011
SWP Microcomputer Products, Inc. 2500 E. Randol Mill Rd 125 Arlington, Texas 76011
Arlington, Texas 76011 200
name
street address
city state zip
MAIL TODAY!

DEALER INQUIRIES INVITED.



We used to be Software Publishers, Inc.

ATR8000 and CO-POWER-88 are trademarks of SWP Microcomputer Products, Inc.; CP/M and CP/M-86 are trademarks of Digital Research Corporation; MSDOS is a trademark of Microsoft Corporation; Z-80 is a trademark of Zilog Corporation; Atari 400, Atari 800 and Atari 810 are trademarks of Atari, Inc.

PRICES AND SPECIFICATIONS SUBJECT TO CHANGE WITHOUT NOTICE.

What you get first, in the amazingly adaptable ATR8000, is plug-together interfacing to all ordinary system devices:

- To floppy disk drives The ATR8000 lets you hook up from one to four low-cost add-on drives, 5" or 8", one- or two-sided, in any mix ... and go right to work with either a single- or double-density DOS. (DOS is optional.)
- To a printer The ATR8000 parallel "Centronics-interface" is supported by a ROM driver program that you can access from Atari Basic.
- To a modem, to a serial data terminal or to any other RS-232 communicating device The comprehensive users manual includes an Atari Basic serial printer driver.
- To Atari peripherals such as the 810 Disk Drive.

And of course the ATR8000 interfaces to the 400 or 800 computer itself. But system versatility is just the beginning; the ATR8000 also opens the door to another world of microcomputing.

Atari[®]CP/M[®] — A whole new world of personal computing

Quite simply, CP/M is the dominant operating system of the 8-bit microworld. Make the ATR8000 your first system expansion unit, and you can put the CP/M world in your own little jug.

Since the ATR8000 is actually a self-contained Z-80 computer, a low-cost upgrade converts your Atari-ATR8000 system into a full-capability CP/M machine. Of course you can also start right off with a CP/M-ATR8000. In either case, you get CP/M program-development capability, plus access to an enormous base of proven application programs that just load and go. The CP/M upgrade, which includes 64 Kbytes of RAM, costs just \$249.95.

And it doesn't end there!

You can further upgrade your CP/M-ATR8000 to 16-bit microprocessing power . . . to CP/M-86 or MSDOS operation. Moreover, with SWP's CO-POWER-88™ upgrade, you not only retain your 8-bit processing capability, but you also can use CO-POWER-88 RAM — up to 256 Kbytes — as fast, simulated disk storage for CP/M operation.

Like the ATR8000, CO-POWER-88 comes with comprehensive documentation. Prices begin at \$749.95 with 128 Kbytes of RAM and CP/M-86 operating system.

PROFESSIONAL BUSINESS GRAPHICS FOR THE ATARI -AT LAST!

by Tom Kelley

B/GRAPH

by Michael Reichman and Robert Wilson INHOME SOFTWARE 2485 Dunwin Drive, Unit 8 Mississauga, Ontario Canada L5L 1T1 48K BASIC and machine language Two disks and manual, \$99.00

"These numbers are just fine, and you've done a good job, Tom, but a few graphs could really sharpen the picture."

Those comments were true, but I sure could have done without them. I grumbled at the Atari 800 sitting near my desk as I walked into my office. I thought to myself: If it had a rear end, I'd kick it.

My Atari 800 was purchased with enthusiasm when only a few micros were available in the winter of 1980. The only real competitor close in price at the time was the Apple II, and the design of the 800 was clearly 'second generation' by comparison. Little did I know that business-oriented software writers would flock to the Apple II and ignore the Atari 800.

Even so, I still use Visicalc, Text Wizard and Filemanager+ and, except for limited spreadsheet size, I can manage project planning, sales analysis, sales and promotion tracking, and field communications just fine. I've just never been able to make good graphs.

Sure, I've tried Atari's **Graph It**, but quite frankly, it's pathetic; and even with a screen dump routine for my Epson printer, it can only do fair graphs at best. No custom labels, and forget about altering data, or going from a line graph to a bar chart.

What a paradox! A great graphics machine, competitive with \$4000 business micros, and no decent graphing software! If I sound disillusioned, I am. But let me get off my soapbox. Enter B/Graph, a professional graphicscharting and statistical analysis program. Is it the answer? Read on and find out.

Hardware requirements.

The first menu of **B**/**Graph** is unique among Atari software. It asks you to define your printer, and then loads the appropriate "printer driver" into your machine. It's nice to see a software company acknowledge that computer purchasers don't always buy the same printer. In fact, you don't need any special boards, chips or other fancy accessories to run **B**/**Graph**. You will need a 48K Atari computer, a disk drive, Atari BASIC, and an 850 Interface (if you want hard copy).

Here's a partial list of printer manufacturers that **B/Graph** supports:

Centronics Epson with Graftrax C.Itoh N.E.C. Seikosha AT/100 Okidata 92 Gemini Prowriter

Once you've selected the appropriate printer, then you move to the main **B**/**Graph** menu. **B**/**Graph** is actually 9 different programs. Together, they allow you to format the data in the most meaningful visual format. If you have straightforward data, you will be using Graphing, Pie Charts, and the Graph Imaging/-Labeling programs the most. These are the graphics generating programs.

Is it easy to use?

I was using the graphing module to make graphs within 10 minutes of receiving the package in the mail, and I'm no computer wiz or hacker. Just a user.

The graphing modules (both graphing and pie chart) are outstanding. The sample graphs in **Figure** 1 were generated on my system and printed with my Epson MX printer. **B/Graph** uses a unique combination of single key commands plus menus to manipulate the graphs. This format allows for detail, yet it's fast. The functions are in English, and logical. For example, should you forget a command while the graph is on screen, pushing OPTION returns you to the prompting menu, but don't worry, pushing "R" instantly re-displays your graph. **B/Graph** uses the Atari's highest resolution mode to draw with. By using artifacting, color is sharp and clear, and the graphs have excellent detail on color TVs as well as monitors.

Once you've plunked in some basic data called "factors," you can begin drawing graphs. And what graphs! Your choices include: line graphs, point graphs, bars (in 3D), segmented bar (with bars stacked), and market (either tic or connected) for stock charting. I will assume the reader has some knowledge of graphs, and if you don't, the **B**/**Graph** manual contains an excellent tutorial on common types of graphs.

Graphing features.

Here's the real power of **B**/**Graph:** Any graph can be changed almost as fast as you can type. If your data isn't meaningful as a point graph, press s (for switch) and choose a bar, and **B**/**Graph** will draw you a new bar chart with the same data. You can change your mind as often as you like, or draw your graph several different ways and then decide which is the most effective graph. To change actual data is just as easy as using the standard Atari editing features. You are allowed up to 3 factors for any particular graph. More than this tends to get messy anyway. Plus, you can have up to 100 data points for each factor. That large a data file would only be needed for a complex analysis, but it deomonstrates the author's dedication to making the program useful.

Bar graphs are brilliantly displayed in 3-D until you reach a total of 21 columns or bars, at which time they automatically become two-dimensional. 48 columns are the limit for bar charts. Segmented bar charts are simply bar charts with 2 or 3 factors, stacked on top of each other. The segmented bars will be 3-D up to 21 columns, and then switch to two-dimensional.

B/**Graph** sets all the scaling automatically, including negative numbers. However, you can rescale to a scale of your own choosing any time. To enhance your graph you can FILL in under a line graph (or between factors), ATTACH points (point graph only), add or remove a GRID, add BORDERS, ALTER LABELS, CHANGE INTENSITY, CHANGE HUE, add or remove vertical GRIDS, or even OVERLAY a previously stored graph. If you need lots of labels you can use the Imaging/Labeling program to add countless variations to your basic graph.

B/**Graph** contains one more important graphing/image processing capability in its IMAGING program. This module allows you to set up a simple slide show format, and instruct the computer to place your graphs on the screen in sequence. Each can be called up to the screen on your command. Imagine those board room presentations!

While all this graphics power is exciting, B/Graph's power would be limited without its FILE MANIPULATION module. This function lets you format your data and perform algebraic functions on it, including simple statistics. One utility allows you to load and convert Visicalc files to B/Graph format. There is even a function to "browse" your data when you are done, which prevents you from jumping out of the manipulation module and back to the graphing module only to find that your data was not properly prepared. This can prevent lots of frustrating mistakes.

Statistics.

Graphing and fancy images are only half the story with **B**/**Graph**. The other half is *statistics*. While many of the functions are mathematically complex, their usefulness to a researcher or statistician is outstanding. You can perform regression analysis (often used in forecasting), CHI square tests, T tests, F tests, and most of the standard functions found in a college statistics text book. It is important to note that you don't have to have much knowledge of statistics to make good use from these **B**/**Graph** modules, because the manual provides excellent descriptions of their practical uses.

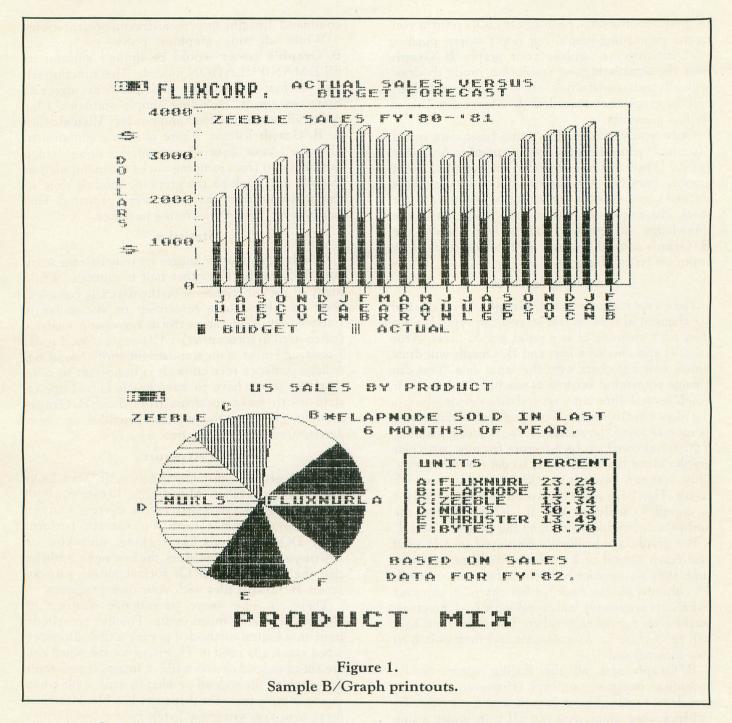
File structure.

B/**Graph** uses an edited version of Atari DOS 2.0; the authors call it "Mini-DOS." In case you built forget to format a data disk before starting, you can do it from within **B**/**Graph**. You can also perform other DOS functions like locking, unlocking or deleting a file. For some users, the best news could be that the standard DOS file format means you can access **B**/**Graph** files with your own programs.

There is one more remarkable feature of **B/Graph** that I must salute. Finally, somebody built in a logical method of getting a disk directory when you really need it. That is, of course, when you are about to load or save a file or image. If you don't know which file to load or what to name a file when saving, simply leave the title entry box blank and just hit return! You will immediately be presented with a screen with all the titles available on the disk in your drive. **B/Graph** even tells you how much room is left on the disk. At this point you can continue your disk load or save, or even hit escape to return to a main menu. How simple and logical!

Inhome Software is providing support for B/Graph and has produced an excellent manual. It is written for the uninitiated user by an author that speaks English (as opposed to computerese), Ian Chadwick. It is an easy manual to understand. Inhome has even published a phone number for registered users who need help.

With a call to Inhome, I discovered that they plan to release more software, and when extentions/im-



provements become available for **B/Graph**, registered owners will be notified and offered an upgrade for a nominal fee (\$20). One of the first upgrades will include support for some of the new low-priced plotters about to hit the market.

Will there be a B/ series? As of this writing, Inhome isn't talking, but I would not be surprised if they were encouraged to write a B/CALC, B/WORD, B/TERM or B/FILE. I can think of a dozen improvements I'd like to see with things like Visicalc, and a terminal or data base management program. I hope their software development direction will come in part from what their customers encourage them to try. Inhome Software's B/Graph is comparable to **PFS:GRAPH** and **Visiplot**, neither of which is available for the Atari. I've used **Visiplot** on my company's Apple II, but it is slow and awkward to use compared to **B/Graph**. While **B/Graph** is not quite as fancy or detailed as **Chart/Draw** on our multi-million dollar mainframe Hewlett Packard 3000, it is more user-friendly by far!

B/**Graph** is clearly the best package of Atari business software to appear since **Visicalc**. It's a little late in coming, but it represents an excellent value and sets a new standard of performance for products of this type. Now, excuse me while I start shopping for a color plotter. \Box

ATARI SOFTWARE FOR THE WHOLE FAMILY

Here are four software packages designed for the different people in your family.

A BASIC COMPILER FOR THE PRO-GRAMMER ABC (A BASIC

Compiler) automatically translates Atari BASIC programs into high-performance integer P-code that runs up to 12 times faster!

Perfect for developing system software and commercial games, ABC accepts most BASIC programs (unless floating point dependent) with little or no modification. Compiled P-code is a self-standing DOS object module that is unLISTable and runs without the BASIC cartridge.

ABC allows expressions in DIM, GOTO, GOSUB, and RESTORE statements, doesn't require you to re-order lines, and fully supports string and sub-string operations.

Give your BASIC programs the look and "feel" of professional products with ABC. 40K Disk **\$69.95**. Manual alone **\$9.95** (credited toward compiler purchase).

MAKEBOOT lets you create selfbooting disk or cassette versions of your ABC compiled software. Reduces overall program load time and saves memory and disk space by eliminating DOS. 40K Disk **\$14.95**.

AN EDUCATIONAL TOY FOR PRE-SCHOOLERS

Monarch is proud to present **SofToy**, an educational program smart enough to act simple.

Bells ring, balls bounce, owls hoot as SofToy and its colorful interactive display gently introduce children (two years and older) to spatial relations, letters, numbers, even elementary programming! SofToy lets kids become familiar with computers, without arbitrary demands, competition, or intimidation. SofToy grows with children, too. At more difficult levels, the match game is a real challenge for the whole family. 24K Disk **\$29.95**.

TOOLS FOR THE SERIOUS USER

Power Tools I combines four sophisticated text processing tools on one easy-to-use utility disk.

DIFF shows you differences between two ATASCII text files: for example, changes you made in a program or document from one version to the next.

Manually searching for a particular text file can take hours. But now, with SEARCH, you specify a search string and a list of files. SEARCH examines the files and points out which ones have that string. You'll never lose your Fudge Brownie recipe again! CHANGE is a powerful search and replace utility that operates on multiple files with

could change character names throughout your novel with a single command, even if each chapter is a separate file.

The special pattern-matching and multiple disk capabilities of SEARCH and CHANGE are an added plus.

TRANSLIT lets you swap one character set for another (for example, upper case for lower case) throughout a file with one command.

Power Tools I is ideal for professional business and software development text applications. 40K Disk **\$34.95**.

Look for these fine products at your nearest ATARI dealer, or order direct. Include \$2.00 for shipping and handling in U.S. (Canada, Checks or money or

handling in U.S./Canada. Checks or money orders accepted. MasterCardVisa add 3%. COD higher. MA residents add 5% tax. Dealer and distributor inquiries invited. ATARI is a trademark of Atari, Inc. ABC, Makeboot, Power Tools, and SofToy are trademarks of Monarch Data Systems, Inc.

MONARCH DATA SYSTEMS

MONARCH DATA SYSTEMS, INC., P.O. Box 207, Cochituate, MA 01778 (617) 877-3457 Copyright © 1983 by Monarch Data Systems, Inc.

BASIC CASSETTE RECOVERY PROGRAM

16K Cassette

by Bob Fine

So, you've just finished typing in your thousand line ULTIMATE PROGRAM, and decided to take a break. You save the program to cassette, and go. Later, in an attempt to impress your friends with the program, you are greeted with ERROR-148 or ERROR-133. Not only do you feel a bit foolish trying to explain where the program is, but angry that you have to type the whole thing over again.

BASIC Recovery is a program that resides on page six, and will retrieve as much of your BASIC CSAVEd program as possible. Very often, the error occurs in the part of the program flagged as the final frame — which contains no data. This is the frame that tells the ATARI when to stop reading the tape. If there is an error in the final data frame, the entire program is erased and all of the BASIC pointers are reset. This program will help you recover most of your "lost" program as long as the first data frame is complete.

There is an excellent discussion about the format of BASIC tokenized tape files in *De Re Atari*, so I will only briefly go into it.

The most important information in a CSAVEd BASIC file is in the first data frame (a frame is the noisy part of the tape between the short silences). Each frame consists of two timing bytes, followed by one control byte, followed by 128 data bytes, and finally a checksum byte. The operating system takes care of the first three and the last byte.

The first frame's first fourteen data bytes deal with seven BASIC pointers: LOMEM; VNTP, or Variable Name Table Pointer; VNTD, or Variable Name Table Dummy end pointer; VVTP, or Variable Value Table Pointer; STMTAB, the Statement Table; STMCUR, the Current Statement pointer; and lastly STARP, the String/Array area Pointer.

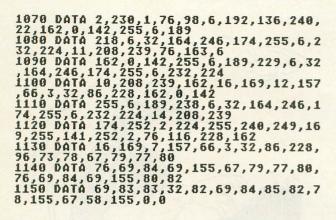
As you can gather from the names, these pointers are necessary for the running of a BASIC program. The **BASIC Recovery Program** opens the cassette, reads the above mentioned pointers, performs the necessary calculations and then proceeds to read as much of the file as it can, byte by byte. When it's done, it will tell you if the load was complete or incomplete, and wait for you to press a key. When you do, it jumps through the SYSTEM RESET vector, and you will have your program up to the error. It is just a matter of typing in the remainder of your program and resaving it. You can also load a CSAVEd program with no errors.

In order to use the **BASIC Recovery Program**, type in the BASIC program provided, save it (since it removes itself from BASIC), and type 'A=USR (1536)'. Any time until you turn off the machine or modify page six, you can use this program.

If you have any questions, please write to me at: Bob Fine, P.O. Box 76, Tomkins Cove, NY 10986.□

BASIC listing.

1 REM BASIC RECOVERY PROGRAM 2 REM by BOB FINE May 5, 1983 3 REM SAVE PRIOR TO USE 4 REM CALL WITH I A=USR(1536) 1 5 REM Each line of data has 16 numbers 10 TRAP 100:RESTORE :I==0 20 READ A:POKE 1536+I,A:I=I+1:GOTO 20 100 TRAP 40000:NEW 1000 DATA 104,165,128,133,0,165,129,13 3,1,230,1,162,16,169,3,157 1010 DATA 66,3,169,251,157,68,3,169,6, 157,69,3,169,4,157,74 1020 DATA 3,169,128,157,75,3,32,86,228 48,75,160,0,140,255,6 1030 DATA 32,207,6,48,65,72,32,207,6,4 8,59,170,104,172,255,6 1040 DATA 24,101,128,153,128,0,200,138 101,129,153,126,0,200,192,14 1050 DATA 208,219,165,140,133,142,133, 144,133,14,165,141,133,143,133,145 1060 DATA 133,15,32,207,6,48,15,160,0, 145,0,230,0,166,0,208



CHECKSUM DATA (see p. 70)

1 DATA 409,435,115,334,512,276,813,663 ,824,245,366,301,91,472,32,5888 1070 DATA 351,857,909,624,719,25,262,1 75,101,4023

Electro NOTC	H Jahren
ELECTRONIC WRITE PROTECT OPTIC FOR YOUR ATARI 810 DISK DRIV	
Eliminate CUTTING NOTCHES	to use the reverse side of disks
Eliminate nuisance tabs for	TEMPORARY WRITE PROTECT
Eliminate peeling GUMMY TA	BS to write on protected disks
ALL at the flip of your ELECTR	o NOTCH switch !!!
\$31.95 p	pd USA
NORMAL OPERATION, WRITE PROTEC FRONT PANEL SWITCH WITH LED IN	DICATORS
PLUG-IN INSTALLATION; NO SOLDE COMES FULLY ASSEMBLED WITH COM	
Name	
State Zip MASTERCARD # VISA # Exp. Date Signature	COMPU ARE 1704 Princess St. Wilmington, NC 28405

Put a Monkey Wrench into your ATARI 800

Cut your programming time from hours to seconds, and have 18 direct mode commands. All at your fingertips and all made easy by the MONKEY WRENCH II. The MONKEY WRENCH II plugs easily into the right slot of your ATARI and works with the ATARI BASIC cartridge.

Order your MONKEY WRENCH II today and enjoy the conveniences of these 18 modes:

- Line numbering
- Renumbering basic line numbers
- Deletion of line numbers
- Variable and current value display
- Up and down scrolling of basic programs
- Location of every string
- occurrence String exchange
- Move lines

- Copy lines
- Special line formats and page numbering Disk directory display
- Margins change
- Memory test
- Cursor exchange
- Upper case lock
- Decimal conversion
- Machine language monitor
- Hex conversion

The MONKEY WRENCH II also contains a machine language monitor with 16 commands that can be used to interact with the powerful features of the 6502 microprocessor.


> 3239 Linda Dr. Winston-Salem, N.C. 27106 (919) 924-2889 (919) 748-8446 Send for free catalog!

ATARI 800

\$59.95







by Sally Forth

My original plan for this month was to talk about the concept of modular programming, and what it means to you, the Atari FORTH programmer. But Joel Gluck's column **Our Game** (page 40) is coincidentally devoted to the same subject; and I've got lots of reader mail piling up in my hopper. So let's violate the "age before beauty" maxim just this once, and allow Joel to extoll the wonders of modular programming. Rest assured that everything he says applies in principle to FORTH as well as BASIC. Where's my letter opener?

Please review different implementations of FORTH for the Atari. This would enable new FORTH users to select their version, and would let present users know what features are available in other variations (I have **PNS-FORTH**).

> Howard Brazee Lakewood, CO

That's a tall order, Mr. Brazee. It turns out that there are no less than six commercial implementations of FORTH available for the Atari, plus a number of "underground" systems available through various grapevines and user groups. The cruel editors won't give me enough space to review all of them in depth, so you'll have to contact the publishers at the addresses provided if you need more information. Extended fig-FORTH Rev. 2 by Patrick Mullarky ATARI PROGRAM EXCHANGE P.O. Box 3705 Santa Clara, California 95055 16K Cassette/24K Disk \$39.95 Extension Packages Additional

This is an unspectacular but usable version of standard 6502 fig-FORTH, modified for the Atari. It comes complete with a Ragsdale-type assembler, fig's clumsy Editor, a handful of debugging tools and a nice little set of operating system and floating point definitions. The graphics words provided with APX FORTH give you about as much picture-drawing power as Atari BASIC. Thankfully, APX also offers a couple of extension packages (fun-FORTH by Joel Gluck for \$24.95; FORTH Turtle Graphics Plus by William Volk for \$17.95) which make the basic system a lot more attractive as far as graphics are concerned. Another accessory package, FDOS by George Schwenk, allows APX FORTH users to access standard Atari DOS files (\$39.95 from Superware, 2028 Kingshouse Road, Silver Spring, MD 20904). APX FORTH's 50-page reference manual assumes prior familiarity with FORTH; a copy of fig's Handy Reference Guide with printouts of all extension screens are thoughtfully included.

QS FORTH by James Albanese QUALITY SOFTWARE 6660 Reseda Blvd., Suite 105 Reseda, California 91335 24K Disk \$79.95

QS FORTH was the first FORTH system offered commercially for the Atari. Like **APX FORTH**, it offers limited graphics support and very few bells and whistles. An assembler and LOCATEing screen editor are included, but there are no provisions for floating-point math and minimal debugging facilities. The documentation for **QS FORTH** is better than average. It's a 160-page notebook, professionally printed and arranged like a mini-tutorial on FORTH, with many useful examples and a good description of the internal workings of the system. Too bad the only printed source listing is for the assembler.

PNS fig-FORTH 1.4 by Robert Gonsalves PINK NOISE STUDIOS P.O. Box 785 Crockett, California 94525 32K Disk \$90.00

This FORTH (marketed chiefly by Mountain View Press) is crammed full of goodies for the Atari stacker, including a sophisticated player/missile graphics system that uses vertical blank interrupts (VBIs) to simulate multi-tasking. Ragsdale's assembler, a very usable screen editor (second only to val-FORTH's), a system glossary, complete source listings and a strange but serviceable string-handling vocabulary are also included. Surprisingly, there is no floating-point support. The photocopied reference manual is impressively thick and comprehensive but very poorly packaged; where did they find a stapler mighty enough to handle one solid inch of paper?

ECS/MVP-FORTH by Phil Koopman Jr. MOUNTAIN VIEW PRESS P.O. Box 4656 Mountain View, California 94040 32K Disk \$100.00 Extended Version \$175.00

Unlike most Atari FORTHs, which are based on the familiar fig-FORTH subset, Mountain View Press's official FORTH system implements the full FORTH-79 standard. It's also the only Ataricompatible FORTH that offers any potential for transportability: the MVP dialect is available on just about every micro you can name. The basic \$100.00 ECS/MVP system is competent and includes a reasonable screen editor, but it lacks the special audiovisual features that make Atari folks sit up and take notice. \$75.00 more will get you a package of interesting graphics and animation extensions, a "multitasking" sound vocabulary and an unlimited runtime license. Neither system supports floating-point. The scant reference manual assumes that you have access to the Haydon book *All About FORTH* (available, like most important FORTH literature, from MVP). If Mountain View and ECS Software decide to support Atari **MVP-FORTH** as well as the IBM-PC and Apple II versions (with source listings, target compilers and other professional delights), MVP could become the FORTH of choice for serious Atari software authors.

Extended FORTH ELCOMP PUBLISHING, Inc. 53 Redrock Lane Pomona, California 91766 32K Disk \$39.95

Aside from the usual editor and I/O access features, this fig-based system includes limited player/ missile graphics support, a couple of sound definitions and a few handy debugging words. If you need floating point math, purchase the optional Floating Point Package (\$29.95). Elcomp also offers a beginner's mini-system called **Learn-FORTH** on either disk or cassette; its \$19.95 price tag makes it one of the least expensive introductions to FORTH programming on the Atari.

valFORTH 1.1 by Steven Maguire and Evan Rosen VALPAR INTERNATIONAL 3801 East 34th Street Tucson, Arizona 85713 32K Disk \$59.95 Extension Packages Additional

I've saved the best for last. **valFORTH** is the most complete FORTH implementation available for the Atari. It's a language *system* in the truest sense of the word: everything you need to develop, debug and sell finished FORTH applications is included. Valpar's basic \$59.95 introductory package includes a choice of two screen editors (fig's and a slightly better custom version), a souped-up 6502 assembler, a good floating-point package plus operating system I/O and memory allocation words. Documentation and packaging are superb; they even supply dividers for the notebook and little labels for the dividers!

Valpar's extension packages really make valFORTH sing. Must-haves include the Editor/Utilities package (\$49.95, containing Valpar's magnificent 1.1 Video Editor and a nifty string-handling system) and the Player/Missile Graphics package (\$49.95). Other interesting but less essential options include the Display Formatter (a custom display list generator, \$39,95); valGraphics (high-speed turtles, \$54.95); Text Compression/Formatting (an adventurewriting toolkit, \$39.95); and valDOS (\$59.95). <text><text><section-header><text><text><text><text>

COM IAR AIR* SHIPPING WITHIN 2 DAYS
小ATARI
MAIANI
MONARCH ABC COMPILER (D) 40K 57
EASTERN HOUSE MAE ASSEMBLER (D)
MONKEY WRENCH II (C)
VALFORTH (D) 24K
MICROBITS MODEM (MPP-1000C) (C)
MICROBITS PRINTER INTERFACE (1150)
BANANA PRINTER (80 COLUMN)
ALIEN GROUP VOICE BOX II (D) 40K
48K RAM (INTEC) FOR 400
64K RAM (INTEC) FOR 400 109
TECHNICAL REFERENCE NOTES
NEWPORT PROSTICK 23
KOALA PAD
STARBOWL FOOTBALL (D,T) 24K
STAR LEAGUE BASEBALL (D,T) 32K
DUST COVER (800, 400, 1010 OR 810)
KID STUFF FANCY WRITER (D) 48K29ALOG PAGEWRITER (D) 32K34
STRIP POKER (D) 40K
BRIDGE 3.0 (D) 24K
MINER 2049ER (C)
CHOPLIFTER (C)
C = CARTRIDGE D = DISK T = CASSETTE * MOST ITEMS
COMSTAR [805] 964-4660 ORDERS ONLY: 800-558-8803 or send check or money order. VISA, MC add
5120 HULLISTER AVE. 3%. Shipping—\$2 for software (call for
SANTA BARBARA, CA 93111 hardware). Calif add 6% tax. COD add \$2.50.

The power and accessibility of **valFORTH** have already established it as the de facto FORTH standard of the Atari community. Until somthing better comes along, I'll continue to use it for all of the FORTH demos appearing in this column.

The only underground FORTH system worth mentioning goes by a number of different names. "Free FORTH," "Sunnyvale FORTH" and "Team FORTH" all stand for the same public-domain package developed somewhere in the San Francisco Bay area by Steve Calfee, Harold Striepe, Peter Lipson and Robin Ziegler (among others). The system consists of two disks: a system disk with bare-bones kernel and several utility screens, and a tutorial disk with all the utilities in compiled form. It's not the best documented or most advanced FORTH system in the world, but it's dandy for experimenting and the price is hard to beat. Where to find it? Your local user group library is the likeliest place. Failing that, check your local bulletin board system or computer store for leads.

One of the main reasons I got an Atari was so that I could learn how to program games, and I don't doubt that this is true of many ANALOG readers. Although I've read that FORTH is good for writing game programs, I have yet to see any code in FORTH for an "arcade type" game. So here is a question for you: Where can I find an example of a FORTH game program, similar to those which appear in every issue of ANALOG in BASIC and machine language? How about treating ANALOG's FORTH audience to a complete game, instead of just a few example screens and snatches of code?

Joe Rockey Highwood, IL

Your hopes are shared by many of my readers, Joe. I certainly have no objection to publishing a game in FORTH, and neither do the editors of **ANALOG** as long as the source code is of reasonable length. If any of my readers would like to share their FORTH shoot-em-ups with the rest of us, send me the source screens (on disk, please) in care of **ANALOG** and I'll be happy to publish them with your name on the top.

Old Sally's been working on a few game ideas of her own. Next month, I'll present a super-high-speed PLOT routine that will form the basis for a very ambitious entertainment program. \Box

Sally welcomes your comments about the FORTH programming language, and will publish her most interesting letters in future issues. Write to her c/o ANALOG Computing Magazine, P.O. Box 23, Worcester, MA 01603.

IF YOU HAVE THE ATARI, WE HAVE THE PRINTERS.

GP-700AT Full Color Printer — \$599.

COLOR — is the big feature of our GP-700AT Atari direct-connect printer. It's fast, quiet and the bright colors will make any presentation come alive. We provide cable and screen dump programs to eliminate any installation problems. 850 interface is NOT required, even if you daisy-chain a disk drive or cassette recorder. You can print, plot and screen dump in 25 colors with Axiom's GP-700AT.

GP-550AT Dual Mode Printer - \$399.

QUALITY — is the keynote in our near letter quality mode with a density normally costing twice as much. You get friction, fully adjustable tractors, and even bottom feed for label printing. 850 interface is NOT required. We supply cable, manual and screen dump programs to get you off to a flying start. You can even daisy-chain a disk drive or cassette with the GP-100AT Atari directconnect printer.

GP-100AT Economical Printer — \$299.

COST — is small but features are many. You get graphics and adjustable tractors. Uses full size standard fan-fold paper. Just take it home, plug it in and you'll be printing in minutes. The GP-100AT Atari direct-connect printer comes with screen dump to provide spectacular graphics, and you can daisy-chain other peripherals. Again, NO 850 interface is required.

AT-WORDSTORE Printer Buffer — \$299.

EFFICIENCY — is what you get with our 32K printer buffer. Features include pause and copy. WORDSTORE can be connected to Atari computers WITHOUT an 850 interface. Other peripherals can be daisy-chained. Accepts any Centronics-parallel input printer. Two year warranty. Best of all, WORDSTORE is priced well below other printer buffers.

AT-846 Expansion Interface - \$99.

SIMPLICITY — it's just like Atari's 850 interface, but without the four funny serial ports. Great for interfacing any parallel printer to your Atari computer. Can daisy-chain other peripherals, too. By the way, if you think up a name for this product, drop us a line. If we use it, we'll send you a color printer free. Contest ends 12-31-83.



1014 Griswold Avenue San Fernando, CA 91340 (213) 365-9521 • TWX: 910-496-1746

AT-846 Expansion Interface

GP-700AT Full Color Printer

GP-100AT Economical Printer

AT-WORDSTORE Printer Buffer

STICH IN -MO

GP-550AT Dual Mode Printer

GP-Series Printers Built for Lasting Quality by SEIKOSHA.

<section-header>GRIFFIN'S LAIR EDUCATIONAL PROGRAMS REVIEW

by Braden E. Griffin, M.D.

I must begin this issue's column with an apology. In the last issue, I implied that most of the educational software available was being produced by people who were not primarily concerned with education, but had entered this arena solely for monetary reasons. Though this may be true for some, there is an abundance of excellent educational software for the Atari being produced by a variety of manuacturers.

The editors of **ANALOG** have provided me with such an enormous volume and assortment of programs that it has become a chore just deciding what to review. If I feel a product is not worthwhile, I will not waste your time or this space reviewing it. For some software companies, this may be a good news-bad news scenario. The bad news is "we think your product stinks." The good news is "we think your product stinks." If I do not review some current item, it is either because I do not think it is well done, or I have not had the time to get to it yet. Next issue, I hope to show you what some real heavyhitters, like Random House and others, are doing in educational software.

Before beginning the reviews, I would like to discuss an area of concern to me. We have all noticed the recent barrage of advertisements pushing the educational aspects of home computers. Most of these carry the message that if your child is struggling in school you should buy him or her a computer. We are made to feel guilty about our child's failure. What better way to assuage our guilt than to spend money?

Well, if a child is really having difficulty in school, the proper solution may be to spend more quality time with him or her. Many of the programs reviewed here may be of assistance to children, but they certainly will not solve these problems alone, and we should not expect them to. The development of children through adolescence offers an example of how we must take care in responding to problems. Acceptance by the social group in which he or she lives is a very dominant and personal drive for the adolescent. When deprived of this acceptance, there is often withdrawal into a shell.

A computer may act in a negative way, generating further isolation, a common, though mostly inaccurate, Hollywood characterization of teenage computer enthusiasts. However, if a computer can enhance the adolescents's self image by promoting success, whether with educational programs or otherwise, it may result in a much less tramatic period both for parent and child. We are responsible for much of what our children learn and how they learn it. Educational software is no exception. Now, off my soapbox and on to the reviews.

SAT PREPARATION SERIES KRELL SOFTWARE 1320 Stony Brook Road Stony Brook, New York 11790 48K Disk \$299.95

Every winter, thousands of students take the "College Boards" hoping to improve their chances of college acceptance. Because of varying standards of grading in secondary schools, and even different grading techniques among teachers within the same school, college admissions committees have begun to rely heavily on the SAT scores. With greater competition at the entry level to college, success on this test is very important. This set of forty-two programs on ten disks from Krell is available to assist in the preparation for this test.

Of all the software I have reviewed, I feel the most comfortable in this arena. I have taken so many "Boards" (College, Medical entrance, National Medical, Pediatric, Neonatal-Perinatal, and recertification) that studying for this particular kind of exam has become second nature to me. I must say at the start that this series takes much of the drudgery out of the process.

The SAT is a test of general intellectual ability, not an achievement test. It is designed to measure verbal and mathematical abilities felt to be important for success in college. The scores in these two areas are used in the selection process by colleges. A measure of the ability to use standard written English is included in the test, but this is used for placement of students, not selection. There is also an additional part, either math or verbal, that is used for the writing of future tests and is usually quite different. This series of programs encompasses all of the areas included in the SAT.

Vocabulary.

Eight programs with a thousand questions each provide more than ample practice here. The format is the same as in the real exam; e.g., one is asked which of the following words is most nearly opposite in meaning of *inedible*: A. educe; B. increase; C. prototype; D. hale; E. comestible. After typing in the response, the correct answer is given and one's score is recorded. Although I did not go through all eight thousand examples, those that I did were challenging and frequently required use of a dictionary, a procedure suggested by the authors to enhance the learning process.

Word relationships.

Again, from one to one thousand questions in three programs test proficiency in this area. An example follows:

1. Which pair of words most nearly bear the same relationship to each other as:

fuel:gasoline

- A. treason:ruler
- B. behavior:psychologist
- C. orthodoxy:heretic
- D. disease:smallpox
- E. insects:entomologist

After entering one's answer, the correct one is displayed and the relationship is presented. In the above example, the answer is "D", and the relationship, set:subset. A wide variety of relationships from synonyms to different verb tenses are used. This is a very difficult type of question for many and practice here will be quite beneficial.

Sentence completion.

Here are two programs which seek to find the word or word pair best used in the sentence shown. Example:

1. Because it was	the work was
by the critics.	

A. vindictive — dismayed

B. opulent — denounced

C. implicit — decried

D. enigmatic — rebuked

E. reprehensible — bated

Another difficult type for some people and, as in the previous section, this exercise lends itself well to computer assisted instruction.

Reading comprehension.

This set requires use of an accompanying booklet which contains fourteen reading selections. There are two programs, and the questions are presented in groups of fifteen each. Each question begins by referencing the reading selection in the booklet. Then, one is asked to select one of five multiple choice answers to a question, such as:

The author states or implies all of the following except: or,

The author's views on this issue cannot be determined from the reading.

In general, this type of question is not geared for the computer as the screen fills up quickly with the responses. It is a well done section, but skipping back and forth from booklet to screen is somewhat tiresome.

Math.

The mathematics portion of the SAT tests one's understanding of the following:

Fractions Conversion of Units Ratio and Proportion Averages Interest and Percent Time and Work Rate, Time, and Distance Series Decimals

Algebra Geometry Graphs, Charts, and Tables

No advanced knowledge in Algebra, Solid Geometry, Trigonometry or Calculus is required. This group of fifteen programs provides sufficient material for review and practice. I was amazed at how much I had forgotten as I began to review this section. The format used was extremely helpful in reacquiring atrophied skills.

One thousand examples in each program encompass the mathematical concepts mentioned above. Use of paper and pencil to draw diagrams and perform calculations, as with the actual test, is necessary. No extraneous materials are permitted while sitting for the SAT. This includes notes, slide rules (the sun dial of calculators) or calculators. This opportunity should be used to practice calculating without mechanical assistance. Time is a factor in the test and dependence on calulators must be eliminated. The questions are presented much in the same way as the others, with a notable exception. After being given the correct answer, one is given the option to see the solution. Unlike many other preparatory aids, where one must leaf through the back of the book for the answers and through another section for examples of solutions, the solution to the problem in question is presented immediately. The solutions are straightforward and clear. One is then given the opportunity to immediately select another problem of the same type. The same kind of problem can be repeated until its solution has been learned. After just a few examples in each area, I was back in stride with what used to be my best subject. I am quite sure that students will find this section of great assistance in reviewing and enhancing their mathematical abilities.

Test of standard written English.

As mentioned previously, this section is not included in the overall score, but is utilized for placement. A good performance here may avoid having to take "Bonehead English" or whatever it is called now. There are twelve programs offering the student the opportunity to practice the recognition of the following:

Pronoun errors Verb tense or mood errors Diction errors Sentence fragments Dangling modifers Completeness and consistency errors Punctuation errors Parallelism errors

The first six lessons each consist of fifteen sentences in which there are four underlined and lettered (A-D) parts. If there is an error of standard written English in any underlined part, the appropriate letter is entered. There is no more than one error per sentence, or the sentence may be entirely correct. After answering, the correct response is supplied with an explanation and the error cited. Using *whom* instead of *who* might elicit the following:

The sentence should read "....who the man is."

"Who" is a subjective complement and thus in the subjective case.

Pronoun Error

In the second six programs, one is presented a long paragraph or series of paragraphs continuing the same story. One potential error at a time is presented and three words or phrases are offered as correct substitutes. The context of the story is quite important in these examples. Both parts of this section are well done and instructive. As may be obvious from my writing, I did well in math and not so well in standards of written English. This is a good review, whether you are taking the Boards or not.

2, A MAN BUYS T DOZEN PENCILS FOR X Dollars Per Dozen, and sells them For Z cents Each.
IF HE SELLS A TOTAL OF R PENCILS,
WHAT IS HIS TOTAL PROFIT, IN DOLLARS.
A. RZ/100-X B. RZ-XT C. 12TZ/100 D. T(Z-X)/100 E. RZ/100-XT
FOR NO ANSWER, PRESS 'F'
YOUR ANSWER?

Questions on Math.

2, A MAN BUYS T DOZEN PENCILS FOR X POLLARS PER DOZEN, AND SELLS THEM FOR Z CENTS EACH. IF HE SELLS A TOTAL OF R PENCILS, WHAT IS HIS TOTAL PROFIT, IN DOLLARS. PROFIT EQUALS REVENUE MINUS THE COSTS. REVENUE IN CENTS EQUALS R*Z. COST IN CENTS =100*T*X. THEREFORE, PROFIT EQUALS RZ - 100TX CENTS. TO OBTAIN THE REQUIRED ANSHER IN DOLLARS, YOU MUST DIVIDE BY 100. THE CORRECT ANSHER IS: RZ/100-XT ANOTHER PROBLEM OF THIS TYPE?

Answers on Math.

Scoring.

The questions are scored in similar fashion to the SAT. Four points are awarded for a correct answer, none for an unanswered question, and one point is deducted for an incorrect response. After each question, a display of the total score, correct answers, errors, and unanswered questions is shown.

An additional feature may be used with the programs in Math and Vocabulary. If this feature is selected, Learning Coefficients are generated based on previously demonstrated success and are saved to the disk. Subsequently, problems on which there has been difficulty will be repeated. Conversely, those areas where the student has demonstrated success will be encountered less frequently.

Options.

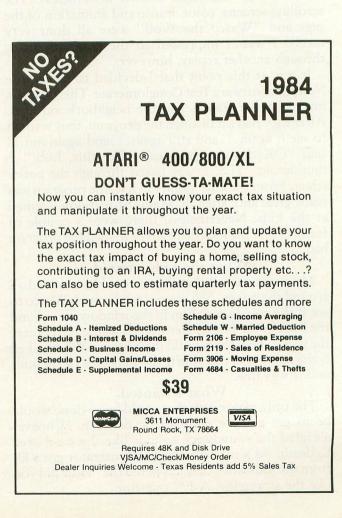
A number of options are said to be available for additional cost. It is not specified how to obtain these, what the cost, or if they are available for every computer. They include a Worksheet Generator, which may be used with a printer to create worksheets, a Vocabulary Builder, and a Classroom Record Management System. Another seemingly useful option is the Diagnosis and Study Prescription which keeps track of the user's performance by skill types.

Is it worth \$300?

This SAT preparation series is well done. The accompanying documentation includes sample worksheets and the reading selections mentioned. It is easy to use, and requires no special instructions. I compared it to a number of the readily available workbooks filling the shelves of bookstores. Basically, the same material is covered and, although the test format more closely resembles the books (it is on paper) it seems much easier to review using the computer. The quick response of the computer makes it much less tiresome and the immediate reward of a correct answer is encouraging. There is no doubt that much more material can be covered in a shorter period of time using this program than in any other way. Interestingly enough, a local TV station has just begun a series on preparation for the SAT. At the expense of missing a rerun of Gilligan's Island, I tuned in. Preparing for this test is more a matter of review than a new learning process, and an instructor slows the pace down. Attention spans shorten when an area is being covered that is known, and to suddenly kick it into gear when something new comes up is tough. The computer permits one to go at the pace desired.

A Limited Warranty is provided which guarantees a gain in score of seventy points (combined verbal and math), or the purchase price will be refunded. Transcripts of previous tests, proof of purchase, a statement certifying that the materials were utilized for a minimum of six hours, residency in North America, and the return of all materials are among some of the conditions necessary to receive the refund. This is probably not too bold an offer, since studying any of the available aids would most likely achieve similar results.

You may have noticed that I have been avoiding the question stated above. Is it worth the price? This is obviously an individual decision. This series of programs is of top quality and will certainly be of enormous assistance to anyone preparing for the SAT. It is easy to use and even makes the review process pleasurable. Spending this much money may ensure that the studying is done, just out of guilt. More importantly, if a high score is desired for admission to a particular school, or a higher score is sought after a mediocre performance, it may very well be worth the investment. Frequently, the stiffer the academic requirements, the higher the tuition. If one is willing to pay the higher tuition, the price of this package may be very reasonable. Krell Software has provided the Atari owner with a superb educational tool. I hope other producers of educational software emulate these high standards. \Box



MAGIC STORYBOOK AMULET ENTERPRISES, Inc. P.O. Box 25612 Garfield Heights, OH 44125 16K Cassette \$29.95

by Tony Messina

Programs which utilize the Atari computer along with the cassette drive to produce music and instruction have been around for quite a while. **Moonbase Io** and the Atari language series are but a few examples. **Magic Storybook**, a new program from Amulet Enterprises, combines both recorded music and hi-res graphics to tell one of my favorite children's stories, "The Three Little Pigs."

The program.

Loading the program cassette was not a problem. The screen was soon filled with a **Magic Storybook** castle logo, and the program continued to load with music playing in the background. Finally, a voice announced the story and we were off.

I admit that sitting through the computerized edition of this story seemed a bit strange, and I did get a few heads popping into my office with strange looks. I was impressed with it nonetheless. The scrolling screens, color, music and animation of the pigs and "Wasco the Wolf" were all done very nicely. I wasn't impressed to the point of sitting through another replay, however.

It was at this point that I decided to call in the Newport Software Test Conglomerate. This includes my niece, her friends and the neighborhood kids. After they had sat through the program, they wanted to see it again...and still again...and again until I said "OK, I guess you really like this, huh?" A thundering "YES!!" was heard through the entire street. From the kids' point of view, the program was really great and, after all, **Magic Storybook** is aimed at the kids. Nevertheless, there were a couple of features that the kids themselves wished the program had.

What the kids wanted.

My niece wished that Wasco could be moved all around the screen. She wanted to play with Wasco to see if she could sneak him in the window, or around the back of the house. Her friends wanted to control the pigs to help them build their house. When asked if the story was too short, the majority of the kids said it was fine.

What I wanted.

The only major item that could be re-done would be to get a more enthusiastic narrator. Whoever narrated the soundtrack sounds like she was bored to death. As a matter of fact, the narrator got a Dfrom the kids when they answered the "How did you like the storyteller, A-F?" question.

The verdict.


Overall, this program rated very high with the kids, as evidenced by the fact that I couldn't drag them away from the computer. The program could use an upgrade in the narration department, but otherwise **Magic Storybook** is certainly worth-while and will keep your kids entertained until you can't stand it anymore!

RALLY SPEEDWAY by John Anderson ADVENTURE INTERNATIONAL P.O. Box 3435 Longwood, FL 32750 16K Cartridge \$49.95

by Lee Pappas

Rally Speedway is a one or two player, 16K cartridge where you have a birds-eye view of a small portion of a large scrolling screen. In the one player version, your race car remains in the center of the screen as you negotiate hairpin turns and scream down straightaways. Should you "miss" a turn you'll likely pile-up into a tree, building, or someone's swimming pool, with the poor driver frantically rolling on the ground to extinguish his flames.

When the game first "boots up," you can select an option list allowing you to tailor the game to your own tastes and abilities. From here you select between a one or two player game, dry, wet, or icy roads, or speeds ranging from 40 to 100 MPH in 20 MPH increments. The player can also choose slow,



Rally Speedway.

normal or fast acceleration, and real life or only in a computer jaunts. Only in a computer means your

(continued on page 130)



ATARI 5200



ATARI 400



ATARI 800



ATARI 600XL



TI99/4A



ATARI 2600



INTELLIVISION





COLECOVISION

ARCAPE/ACTION

EVERYON SYSTEM FOR HASTHEI **IGPOF**

Atari.[®] Intellivision.[®] ColecoVision.[™] T.I.[™] Now you can play POPEYE, one of the most fun and challenging arcade games yet, on any one of them. Run through three screens of non-stop action, where you try to capture Olive Oyl's heart while avoiding untold dangers, including Brutus and the Sea Hag. Run down to your local store for Popeye today. And while you're there, check out TUTANKHAM,™ FROGGER,™ Q*bert™ and SUPER COBRA,™ also from Parker Brothers' Arcade Action Series.

ColecoVision is a trademark of Coleco Industries, Inc. © 1983 Parker Brothers, Beverly, MA 01915. Intellivision is a trademark of Mattel, Inc. Texas Instruments 99/4A is a trademark of Texas Instruments, Inc. Atari, * Atari Video Computer System, ** Atari 400/800/600XL** and Atari 5200** Video Game System are trademarks of Atari, Inc. ©1983 King Features Syndicate, Inc. ©1983 Nintendo America, Inc. Popeye is a registered trademark of and is licensed by King Features Syndicate, Inc.

STAR TREK: STRATEGIC OPERATIONS SIMULATOR SEGA CONSUMER PRODUCTS 5555 Melrose Avenue Los Angeles, California 90038 16K Cartridge \$39.95

by Patrick J. Kelley

It is the 23rd Century.

You are at the helm of the United Federation of Planets' Cruiser Enterprise, traveling through deep space. You have just received orders to dock with one of the Federation's starbases to be briefed on an upcoming mission. As you approach the station, it becomes obvious that something is very wrong. A score of Klingon Katinga-Class heavy cruisers has descended from warp space; the starbase is under heavy bombardment. You must make a decision that could spell intergalactic war on one hand, or the death of hundreds of innocent persons aboard the station on the other. Grimly, you prepare yourself and your ship to do battle with the Klingon invaders.

If this situation sounds like an outline for the next Star Trek film, you may be half right. Sega's new Star Trek: Strategic Operations Simulator takes many familiar elements from the Trek films and TV series and combines them into an arcade-style action game.



Star Trek.

The **Operations Simulator** puts you in the shoes of a cadet trainee at the Federation Academy's training school. You are in command of the *Enterprise* and all of its defensive weaponry. Using either the joystick or the keyboard, you must lead the Enterprise into the thick of battle, using photon torpedoes and phasers to combat the Klingons and save your beleaguered starbases. You also have the ability to use warp speed, a feature that allows you to outdistance your Klingon adversaries, or to speed to the defense of an overwhelmed starbase.



Klingon ship.

The display screen is divided into three parts. The lower third represents the *Enterprise's* bridge viewer. The upper right third is a bird's-eye scanner that shows your relationship with the Klingons, starbases and other nearby objects. The remaining third is a bar-graph display that indicates your remaining photon torpedoes, warp energy, and the power remaining in your deflector screens. This particular gauge is one to watch, because if your shields become depleted, a disruptor-torpedo from a Klingon cruiser will mash you and your ship to jelly.

To be a seasoned Atari space-gamer, Star Trek may sound a lot like Star Raiders (a classic worth aspiring to). Purists will shake their heads and say "The first is always the best," and in this case I must agree with them. Although I am a big fan of Sega's Star Trek arcade game, this home version does not live up to the promise of its big brother. Game play is gratifyingly fast as you blast Klingons, dock with starbases, avoid asteroids and engage in a stellar dogfight with the killer space probe "Nomad." (Trek fans will recall that Nomad originally menaced menaced the Enterprise in "The Changeling" episode.) But the home Simulator is much too easy to master. I was able to rack up well over 200,000 points the second time I picked up my joystick. There is no multiplayer mode and only one skill level.

This incarnation of **Star Trek** probably won't impress a hard-core Atari computer gamer. Its lack of challenge would soon relegate it to the "I'm Very Bored" pile of cartridges. As for myself, it will certainly be a long time before my next voyage on Sega's Starship *Enterprise*. □



UTOF GE J 0

If you've been wanting to play Q*bert, but haven't been able to find it available for your home system, your time has come. Because now you can keep things hopping with any of these popular home video and computer formats. ARCADE/ACTION Get going to your nearest video store and get Q*bert today. And while you're there, check out Parker Brothers' POPEYE,[®] FROGGER,[™] TUTANKHAM,[™] and SUPER COBRA.[™] All the great Arcade Action [®]

games, now in all the great home formats. BROTHERS

Coleco Vision is a trademark of Coleco Industries, Inc. © 1983 Parker Brothers, Beverly, MA 01915. Intellivision is a trademark of Mattel, Inc. Commodore VIC 20 and Commodore 64 are trademarks of Commodore Business Machines, Inc. Texas Instruments 99/4A is a trademark of Texas Instruments, Inc. Atari, * Atari Video Computer System, ** Atari 400/800/600XL** and Atari 5200** Video Game System are trademarks of Atari, Inc. © 1983 MyIstar Electronics, Inc.



INSIDE THE ATARI 600XL

by Brian Moriarty with Robin E. Nowell and Austin Franklin

Autumn 1983 was a period the microcomputer industry would probably like to forget about. Osborne went under. IBM's PCjr turned out to be the best computer of 1978. TI threw the market into a feeding frenzy by dumping thousands of obsolete 99/4As at \$49 each. And Atari delighted the hostile press by reporting massive operating losses, selling 400s and 800s at bargain-basement prices, putting the 1400, 1450 and 1600XL projects on "indefinite hold" and failing to keep up with Christmas orders for the 600 and 800XLs.

As this article goes to press in late November, the 800XL has yet to appear on the shelves of Massachusetts retail outlets. The 600XL is available, but quantities are so limited that it's almost impossible to obtain. We did manage to snare a single unit at a nearby Toys-R-Us store. (Woe for the days when Ataris were sold at real computer stores, by people who knew what they were talking about.) We pulled the 600 out of its surprisingly small carton with a mixture of hope and fear. Would the new machine maintain the high engineering standards set by the 400 and 800 systems? Or was it a rework of the ill-fated 1200XL, destined for a glass case in the Microcomputer Hall of Shame? The fate of Atari's home computer division (and yes, even of our magazine) could ultimately depend on the success of the new XL series. So we tore the beast to pieces and puzzled over its entrails.

On the outside.

The 600XL weighs about five pounds and measures $6\frac{1}{2} \times 15\frac{1}{2} \times 2\frac{1}{2}$ inches, no bigger than an 800 from the front edge to the back of the cartridge slots. It feels encouragingly substantial when you pick it up. The cosmetics are superb; beige and dark chocolate with brushed aluminum accents. The Commodore 64 and Tandy CoCo look like toys by comparison.

The full-stroke keyboard consists of 57 plastic keys mounted on springs, which in turn depress a flat flexi-circuit membrane. The entire assembly is backed by a solid metal plate to make it feel solid as a rock. Atari wisely abandoned the clumsy layout of the 1200XL keyboard; users who are accustomed to a 400 or 800 will feel right at home on a 600XL. The height, positioning and overall "feel" of the 600XL keyboard are very, very good — almost comparable to the old 800 systems. Funny how Atari can sell a unit with such a nice keyboard for under \$200 retail, while IBM's PCjr comes with rubber "chiclets" and costs over three times as much.

The familiar RESET, OPTION, SELECT and START keys are located in a vertical column on the right edge of the console. There's also a HELP key which you can read by PEEKing location 732 decimal (\$2DC hex), and an LED power-on indicator. The RESET key is backed by an extra-hard spring to make it difficult to press by accident. If you



ATARI 5200



INTELLIVISION



COMMODORE 64



COMMODORE VIC 20

1186

YEB1

TI99/4A

HIGHO



ATARI 400/800/600XL



ATARI 2600



COLECOVISION

SWAYS YOU CAN PLAY FROGGER AT YOUR PAD.

FROGGER is one of the all-time great award-winning home video games. And now Parker Brothers has programmed it into all the most popular video and computer formats so you can keep things hopping in your own home.

dille i

mume

Catch Frogger along with POPEYE,® Q*bert,[™] TUTANKHAM[™] and SUPER COBRA[™] where you buy your video and com- **® © PARKER** puter games. You'll find it absolutely ribbitting. **BROTHERS**

ColecoVision is a trademark of Coleco Industries, Inc. © 1983 Parker Brothers, Beverly, MA 01915. Intellivision is a trademark of Mattel, Inc. Commodore VIC 20 and Commodore 64 are trademarks of Commodore Business Machines, Inc. Texas Instruments 99/4A is a trademark of Texas Instruments, Inc. Atari, & Atari Video Computer System, " Atari 400/800/600XL " and Atari 5200" Video Game System are trademarks of Atari, Inc. *TM designates a trademark of Sega Enterprises, Inc. © 1983 Sega Enterprises, Inc.



BOOKS for ATARI 400/600XL/800XL

1200XL ATARI BASIC – Learning by Using An excellent book for the beginner. Many short programs and learning exer-cises. All important features of the ATARI computers are described (screen drawings, special sounds, keys, paddles, joysticks, specialized screen routines, graphics, sound applications, peeks, pokes, and special stuff). Order-No. 164 \$7.95

Games for the ATARI Computer This book describes advanced program-ming techniques like player-missile-graphics and use of the hardware-registers. Contains many ready to run programs in BASIC and one called GUNFIGHT in machine longuage machine language. Order-No. 162 \$7.95

How to program your ATARI in 6502 Machine Language Introduction to machine language for the BASIC programmer. Order-No. 169 \$9.95 FORTH on the ATARI – Learning by Using Introduction, programs, applications, learning exercises. Order-No. 170 \$7.95

All programs from book No. 170 on disk Order-No. 7319 \$22.00 only!

A Look into the Future-ASTROLOGY on your ATARI 800. How to calculate your own horoscope. Including listing of the program. Order-No. 171 \$9.95

HACKERBOOK for your Atari computer Tips+tricks-Very important subroutines in 6502 machine language. How to make bootable cassettes, disks, and EPROMs. Complete construction article and soft-ware on how to build an EPROM burner. Order-No. 172 \$9.95

SMALL BUSINESS SOFTWARE FOR ALL ATARI COMPUTERS

SUPERMAIL (500 addresses on 1 disk) Completely written in FORTH. Comes on autoboot disk. No cartridge, no DOS, no FORTH language required. Order-No. 7312 \$49.00

SUPERINVENTORY (1000 items p.disk) Completely written in FORTH. Same as above. (Disk only) Order-No. 7320 \$49.00

BUSIPACK-1 (written in FORTH). Com-plete order entry, inventory, mailing and invoicing, (Disk only). Order-No. 7313 \$98.00

Microcomputer Hardware Handbook Order-No. 29 \$ 14.95

ATCASH

convert your ATAI	RI 800 into	a powerfu
Order-No. 7303	onny).	\$49.9
Invoicing program i Order-No. 7201 Order-No. 7200	n BASIC (C) (D)	\$29.9 \$39.9
Mailing List in BAS Order-No. 7212 Order-No. 7213	IC (C) (D)	\$19.9 \$24.9
Inventory control in Order-No. 7214 Order-No. 7215	(C) (D)	\$19.9 \$24.9
SOFTWARE IN MA	ACHINE L	ANGUAGI
ATMONA-1		

monitor (C) Order-No. 7022 \$19.95

ATMONA-2 ATMONA-2 This is a tracer (debugger) that lets you explore the ATARI RAM/ROM area. You can stop at previously selected address, opcode, or operand. Also very valuable in understanding the micropro-cessor. At each stop, all registers of the CPU may be changed.includes Atmona-1. Order-No. 7049 cassette \$49.95 Order-No. 7050 disk \$54.00

ATMAS Macro-As

ATMAS Macro-Assembler for ATARI-800/48K. One of the most powerful editor assemblers on the market. Versatile editor with scrolling. Up to 17k of source-code Very fast, translates 5k source-code in about 5 seconds. Source code can be saved on disk or cassette (Incl.Atmona-1). Order-No. 7099 disk \$89,00 Order-No. 7099 cartridge \$129,00 ATMS APPLICATION DISK All programs and machine language sub-All programs and machine language sub-routines from Book No.169 on disk. Order-No. 7311 \$20.00

ATAS Same as ATMAS but without macro-capability. (32K and 48K RAM) Order-No. 7098 \$49.95

ATEXT-1 This wordprocessor is an excellent buy for your money. It features screen oriented editing, scrolling, string search (even nested), left and right margin justification. Over 30 commands. Text can be saved on

disk or cassette. Order-No. 7210 Order-No. 7216 Order-No. 7217	cassette disk cartridge	\$29.95 \$34.95 \$69.00
	cartridge	369.00

Elcomp Publishing, Inc,

FORTH for the ATARI FORTH from ELCOMP PUBLISHING, Inc. is an extended Fig-Forth-version, Editor and I/O package included. Utility package includes decompiler, sector copy, Hex-dump (ASCII), ATARI filehandling, total graphic and sound, joystick program and player missile. Extremely powerful! Order-No.7055(D) reg.599.00sale £39.95 Floating point package with trianonmetric

Floating point package with trigonometric functions (0 — 90°), Order-No. 7230 disk \$29.95

Learn FORTH A subset of Fig-Forth for the beginner. On disk (32k RAM) or cass. (16k RAM). Order-No.7053 reg. 79.00 sale \$19.95 HARDWARE-ADD-ONs for ATARI PRINTER INTERFACE

This construction article comes with printed circuit board and software. You can use the EPSON printer without the ATARI printer interface. (Works with gameport 3 and 4). Order-No. 7211 \$19.95
 State No. 7211
 \$19.95

 300
 Baud serial interface (RS232+5V)

 Software with connector and construction article.

 Order-No. 7291
 \$19.95
 EPROM BURNER for ATARI 400/800 KIT. Printed circuit board incl. software and extensive construction article. Order-No. 7292 \$49.00 EPROM BOARD (CARTRIDGE) Holds two 4k EPROMs (2532). EPROMs not included. Order-No. 7043 \$29.95 EPROM BOARD KIT Same as above but bare board only with description. Order-No. 7224 \$14.95

Astrology and Biorhythm for ATARI Order-Nol 7223 D/C \$29.95 Birth control with the Atari (Knaus Ogino) Order-No. 7222 disk only! \$29.95 The APPLE in your Hand, BRAND NEW! Machine Language and FORTH, BASIC Programs never published before! Order-No. 178 (200 pages) \$12.95 CP/M --MBASIC and the OSBORNE computer

Business Applications, compl. listings of mailing list, datablock, inventory, in-voicing and more. Order-No. 177 \$9.95

SUPERSOFTWARE f.the Commodore-64 BLIZTEXTI – The best wordprocessor for the C-64 in the whole universe. In-cludes terminal software for electronic order-No. 4965 (62 pages manual)≴89.00 MACROFIRE — Editor/Assembler for the C-64 The best macroassembler you can buy! Order-No. 4963 \$89.00 SUPERBOOKS for your C-64 The Great Book of Games, Vol. I 64 programs for the Commodore-64, Order-No. 182 \$9.95 Programs from this book on disk \$19.95 MORE ON THE SIXTYFOUR Tips, tricks, hints, very important sub-Tips, tricks, filling, or protines. order-No. 182 \$9.95 Programs from this book on disk \$19.95 How to program in 6502 Machine Language on your C-64 Order-No. 184 \$12.95 Commodore 64 Tune-up, Vol. I Commodore-64 Tune-up, Vol. I How to expand your C-64. Order-No. 185 \$12.95 Small Business Programs for the C-64 Order-No, 186 \$12.95 HARDWARE ADD-ONs for your C-64 Parallel printer interface, KIT Order-No. 4990 \$19.95 Universal Experimenter Board Order-No. 4970 \$9.95 Expansion Board (holds 4 exp. boards) Order-No. 4992 \$29.95 BOOKS, SOFTWARE, ADD-ONs for VIC-20, APPLE II, OSBORNE, TIMEX + OSI computers Tricks for VICs (Book) Order-No. 176 \$9.95 Order-No. 176 \$9.95 Universal Experim.board for the VIC-20 (Save money with this great board). This board plugs right into the expansion slot of the VIC-20. Order-No. 4844 reg. \$19.95 sale \$9.95 Programming in BASIC and machine language on the ZX-81 (82) TIMEX1000 Order-No. 174 (book) \$9.95 The Custom APPLE + Other Mysteries A complete guide to customizing the APPLE software and hardware. Order-No. 680 \$24.95 We also stock the boards which are used in the book No. 680 (bareboards).

PAYMENT: Check, money order, VISA, MASTER CARD, Eurocheck, ACCESS, Interbank Prepaid orders add \$3.50 for shipping (USA)
 Prepaid orders add \$3.50 for shipping (USA)

 \$5.00 handling for C.O.D.

 All orders outside USA: add 15% shipping, California

 residents add 6.5% sales tax.

 Phone: (714) 623-8314, Telex: 29 81 91

ATARI is a reg. trademark of ATARI Inc., VIC-20 + Commodore-64 are trademarks of Commodore Business Machines, APPLE is a reg. trademark of APPLE Computer, Inc., CP/M is a reg. tradem. of Digital Research

do press RESET (accidentally or otherwise), a true hardware reset is performed instead of the pseudoreset of the 400 and 800 systems. That means you should be able to get out of even the nastiest lock-up without having to shut off the console.



Side view

Like the venerable Atari 400, the 600XL has a single cartridge slot, now located under a hinged door on top of the console. It's electronically identical to the 400 slot, and includes all of the signal lines necessary to use the new bank-select ROMs. Atari continues the questionable tradition of the 1200XL by supplying only two joystick ports, located on the right side of the console. So much for 4-way games of **M.U.L.E.** or **Ali Baba**.

The back panel has the standard 13-pin serial I/O connector, an RF video output jack, TV channel selector (2/3), a 5-pin DIN-type power jack and the main on/off switch. No composite monitor hook-up is provided, and none is possible without adding a lot of extra components. The back panel also has a small plastic door which, when removed, reveals what may well be the 600XL's most promising feature: the parallel bus. It's a 50-pin connector that provides complete access to the 6502's 16-bit address and 8-bit data busses, read/write, phase 2 clock and status lines. There's also an audio input and various other signal lines that allow you to control the system's memory configuration from off-board.

The XL bus connector actually makes the 600 more expandable than a 400 or 800. It gives the new XL line the hardware flexibility it needs to make potential Apple IIe and Commodore 64 customers take a serious look. Memory expanders, alternate video handlers, parallel disk I/O and real-time systems control are just a few of the fascinating possibilities. Let's hope Atari and the third-party suppliers don't wait too long to come out with peripherals that make use of this long-overdue option.

COMPUTER DISCOUNT SALES 4251 West Sahara Avenue, Suite E, Las Vegas, Nevada 89102 (1-800-621-6131 ORDER LINE ONLY) 1-702-367-2215

Buy • Sell • Trade • New • Used • Demo. "Computer Hot Line"

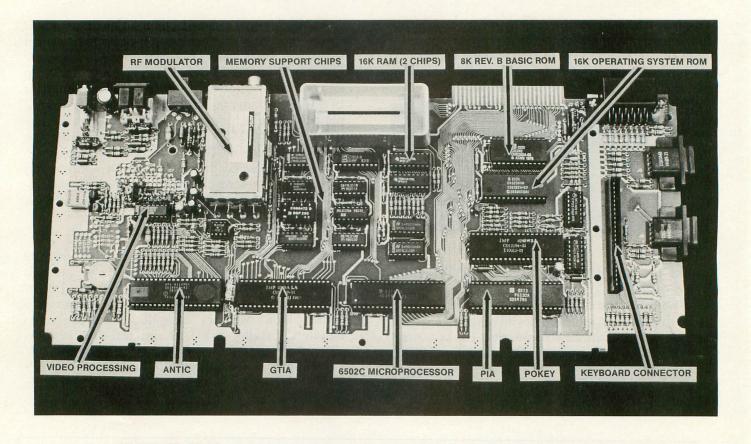
850 Interface	289 99 379 72 129 199
Atari Visicalc\$ SPECIAL OF THE MON	159 TH
ATARI SOFTWARE Bookkeeper Kit	5165 52 55 75 105 48 42
Atari Speed Atari Speed Reading Home File Manager Bookkeeper Pac-Man Centipede Qix Breakout Deluxe Space Invaders Asteroids Juggles House (D.C.) Juggles Rainbow	54 36 102 30 30 26 26 30 22 22 22

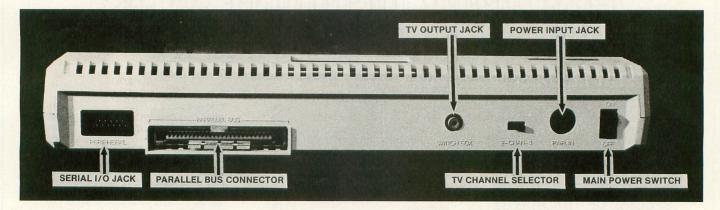
ATARI	
Preppie II	\$22
Frogger	23
Choplifter	23
Apple Panic	20
Zork I	. 27
Zork II	
Deadline	.34
APPLE	
Home Accountant	\$48
Multiplan	
Compiler	
HARDWARE	
C. Itoh Prowriter\$	379
Nec. 8023A	
Banana Printer	
Hayes 1200 Modem	489
COMM. 64 DISK	
Temple Of Apshai	\$33
Upper Reaches Apshai	
Jump Man	
Zork I	. 33
Zork II	. 33
Zork III	33
Frogger	30
Jawbreaker	24
Ft. Apocalyse	
Pharoh's Curse	
Type Attack	. 30
network and a should be	

Comm 64	\$219
1541 Disk Drive	. 249
1525 Printer	. 229
1701 Color Mont	.259
Hes Mon	29
Paper Clip w/p	.115
Calc Result	. 140
Sysres-Utility	90
Renaissance	30
Vic-20	90
Datasette	64
1600 Modem	
Word Processor	95
1311 Joystick	8
1312 Paddles	
1210 3k Expander	34
Apple Panic	34
Serpentine	34
Sargon Chess	29
Gorf	29
UMI-VIC 20	
Renaissance	\$30
Meteor Run	
Outworld	30
Super Amok	30
Video Vermin	
Amok	15
Subchase	15

Atari Conversational Languages • French • Italian • Spanish • German • \$42 each

Purchases can be made by check, money order, C.O.D., Carte Blanche and Diners Club.





On the inside.

All of the ICs, connectors and video circuitry are mounted on a single printed circuit board, which is enclosed in a vented metal chassis to reduce RF interference. To save space, Atari moved the AC line toroid out of the console and into the external power supply module, which is a little larger and heavier than its 400/800 counterpart.

The 600XL comes factory-equipped with 16K of RAM, implemented by a pair of 4416 8K x 8-bit ICs and a handful of support chips. Noise-reducing resistors and precision delay lines in the timing network make the 600XL memory circuits quieter and more reliable than the 400/800 systems. All of the chips are mounted in sockets for fast, easy servicing.

The keyboard is tied to the mother board with a

flexible ribbon-type edge connector. The connection is relatively fragile; half of the contacts on our sample wore away after six plug/unplug cycles. This is the only significant wear point we could find on the unit.

The 600XL's 16K operating system is contained in a single 28-pin mask-programmed ROM. Contrary to popular belief, the 600XL OS is *not* based on the old and comfortably compatible 400/800 OS. It is a direct descendant of the 1200XL OS, incorporating many of the silly, memory-wasting bells and whistles that helped send its creators to the unemployment lines. Chief among these is the Self-Test Mode, a series of three routines that let you "check the computer's memory, sound, colors and keyboard to ensure that they are working properly," to quote the *Owner's Guide*. It sounds great on paper, but in practice the routines constitute little more than a sales gimmick.

The Memory Test fails to inform you when it's done testing. It just keeps cycling. The simplistic Audio-Visual Test doesn't indicate which colors you're supposed to be seeing, and never turns on more than one sound channel at a time. Most annoying (and revealing) is the Keyboard Test, which displays a key pattern that does not match the layout on the 600XL console. Instead, it presents a totally different-looking keyboard that old-timers will immediately recognize as belonging to the 1200XL!

The 600XL's OS is also saddled with the foreign character set found in the 1200 system. This feature (which is not supported by any currently available word processor, including Atari's own **AtariWriter**) provides the oh-so-exciting ability to display many of those strangely-accented characters you've been dying to include in your letters to Aunt Matilda. Just POKE location 756 with 204 and amaze your friends.

We wouldn't gripe so much about the extra character set and Self-Test Mode if they didn't eat up so much space in the ROM chip. The Self-Test takes up about 2K (2,048 bytes); the funny characters, another K (1,024 bytes). Why not use those three thousand bytes to implement a nice little machinelanguage monitor, similar to the one supplied in every Apple II system? Or how about plain English error messages instead of meaningless numbers?

On the positive side, the 600XL OS eliminates the need for a separate BASIC cartridge by including the language right inside the console. It resides in an 8K ROM chip at location \$A000, and is automatically activated whenever you turn on the computer unless you hold down the OPTION key while powering up.

The 600XL marks the first appearance of the longawaited "Revision B" version of the Atari BASIC. Most of the bugs present in the original cartridge have supposedly been eliminated, including the notorious editing lockup problem. It remains to be seen whether Atari's fixes will cause any new bugs to appear; we've heard rumors about suspicious behavior in the ENTER and LOAD commands, among others. Let us know about anything you discover. Unfortunately, the changes wrought in Rev. B make Bill Wilkinson's Atari BASIC Sourcebook totally obsolete as far as the source listing is concerned.

Is the 600XL compatible with software written for the 400/800 OS? Our answer is a highly qualified yes. None of the "guaranteed" OS vectors have been changed in the new XL OS, so software using those vectors (and *only* those vectors) has a fair chance of working on the 600. Nevertheless, a lot of good stuff written for the 400/800 series makes use of undocumented ROM routines. Such programs will almost certainly crash on the new XL machines. Software publishers aren't likely to admit how their products misuse the OS; so the only foolproof way to find out if a particular piece of software is compatible is to try it out yourself.

Accessories, options, opinions.

The documentation provided with the 600XL computer is inadequate and frankly disappointing. The first third of the 20-page Owner's Guide tells you how to hook the thing up and turn it on; most of the remainder is devoted to thinly-disguised advertisements for all the wonderful Atari peripherals you didn't know you were going to need. Instead of the 120-page Atari BASIC Reference Manual, you get a 14-page pamphlet of BASIC keywords ("For Experienced Programmers") which contains a list of books you should consult in the apparently unlikely event that you want to learn more about your \$200 investment. Another little pamphlet explains how you can buy a 1-year service contract for just \$34.95. Also hidden in the styrofoam are the power supply module, the TV switchbox and a warranty card. And that's all, folks.

Atari has announced a Memory Expansion Module for the 600XL that will connect to the parallel bus connector on the back of the unit. This \$100(?) device will expand the 600 to its full effective RAM capacity of 48K. An expanded 600XL should be functionally identical to an 800XL, except for the monitor output. None of our local stores is carrying the Expansion Module yet, and nobody knows when to expect it. Look for a report in the pages of **ANALOG** when and if it appears.

Our first impression of the Atari 600XL system is mixed but mostly optimistic. The hardware is nicely engineered and solidly constructed. The operating system is flabby but serviceable; having a bug-free BASIC on board is a welcome relief. Whoever made the decisions about documentation ought to be ashamed of themselves. We'd rather see the cost of the unit go up by five or ten bucks if it will buy a reference manual that won't shortchange beginners or insult the experienced user. An XL Series hardware manual and OS listing would also be welcome options in the near future.

The 600XL isn't as exciting or advanced as the 400/800 series was when it first appeared in 1979. Let's face it, these new XL machines are nothing more than repackaged 800s. That does not change the fact that Atari home computers are still the most versatile graphics machines you can buy for less than five thousand dollars. Atari's Alan Alda ads fail to communicate the essential value these products represent; it is up to us, the Atari community, whose word of mouth can do more to sell computers than a box of Hawkeyes, to educate our innocent neighbors and overcome Atari's sluggish marketing. Otherwise we'll all end up marching to the beat of a drummer whose initials are IBM. □



Tired of high prices, poor service and hidden charges you get from other mail order companies . . .

Try RISING SUN SOFTWARE!

Battle for

Battle of

ENTERTAINMENT

ARTWORX

Strip Poker (D).				\$ 25.00
S.P. Data Disks				20.00

ATARI (ROM only)

Centipede \$32.00
Defender 32.00
Dig Dug 32.00
Donkey Kong 35.00
Eastern Front 35.00
Galaxian 32.00
Joust 35.00
Missle Command 27.00
Ms. Pac-Man 35.00
Pac-Man 32.00
Pengo 32.00
Qix 32.00
Robotron
Space Invaders 27.00
Star Raiders 32.00
BIG FIVE

Miner 2049er (R) \$35.00

BRODERBUND

A.E. (D) \$25.00
Arcade Machine (D) 42.00
Choplifter (D) 25.00
Choplifter (R) 32.00
Oper. Whirlwind (D) 25.00
Sea Fox (D) 21.00
Sea Fox (R) 28.00
Sky Blazer (D) 28.00

BUDGECO Raster Blaster (D) \$21.00

DATAMOST

Airstrike (D/C) \$28.00
Bilestoad (D) 28.00
Mating Zone (D) 25.00

DATAMOST

Micropainter (D) \$2	5.00
Pooyan (D/C) 2	1.00
Zaxxon (D/C) 2	B.00

DON'T ASK

Poker	Sam	(D/C)	 \$20.00
S.A.M.	(D)		 . 42.00

EDU-WARE

Prisoner 2 (D)	\$28.00
Rendezvous (D)	. 28.00

ELECTRONIC ARTS

Archon (D) \$28.00
Hard Hat Mack (D) 25.00
M.U.L.E. (D) 28.00
Murder on the
Zunderneuf (D) 28.00
Pinball Construction
Set (D) 28.00

Worms? (D) 25.00

A

EPYX Jumpman (D) \$28.00 Jumpman Jr. (D)..... 28.00

INFOCOM (disk only)

Deadline \$35.00
Enchanter 35.00
Planet Fall 35.00
Starcross 28.00
Suspended 35.00
The Witness 35.00
Zork I 28.00
Zork II 28.00
Zork III

INTELLIGENT STATEMENTS Pro. Blackjack (D) ... \$49.00

LIGHTNING SOFTWARE

Master Type (D) \$28.00

MUSE

Castle Wolfenstein ... \$21.00

ODESTA

Chess (D) \$49.00 Checkers (D) 35.00 Odin (D)..... 35.00

PARKER BROTHERS

Astrochase (R) \$35.00
Chess (R) 42.00
Frogger (R) 34.00
Popeye (R) 35.00
Q-Bert (R) 35.00
Risk (R) 42.00
Super Cobra (R) 35.00
Tutankam (R) 35.00

ROKLAN

Deluxe Invaders (R) \$28.0	1
Gorf (D) 28.0)(
Gorf (R) 32.0)(
Wizard of Wor (R) 32.0	0
Wizard of Wor (D) 28.0)(

SIERRA ON-LINE

Crossfire (R) \$25	.00
Crossfire (D/C) 21	.00
Frogger (D/C) 25	.00
Mission Asteroid (D) 20	.00
Sammy Lightfoot (R) 27.	.00
Ultima II (D) 42.	.00
Ulysses (D) 28.	.00
Wiz & Princess (D) 25.	.00

HARDWA	RE
DEALS	

MODEMS

Apple Cat II .. \$299.00 Micromodem II 265.00 Micromodem w/term-inal prog.... 295.00 212 Apple Cat . 580.00

MONITORS

PRINTERS C. Itoh

Okidata

Amdek
Color I\$299.00
Color II RGB 599.00
Color III RGB 399.00
RGB Card 149.00
USI
Pi1 9" Green .\$119.00
Pi2 12" Green . 149.00
Pi3 12" Amber. 159.00
Pi4 9" Amber 129.00
Calar 1400 200.00

Color 1400 299.00

GX-100.....\$229.00

Prowriter 399.00

Microline 80 ... 349.00 Microline 82A . 449.00 Microline 92 . . . 549.00

RISING SUN SOFTWARE

4200 PARK BLVD.

OAKLAND, CALIFORNIA 94602

(415) 482-3391

Shiloh (D/C)..... 28.00 Combat Leader (D).... 28.00 nic Balance (D/C) 28.00

STRATEGIC SIMULATIONS

Normandie (D/C) . . \$28.00

COSITIC Balance (D/C)	20.00
Cosmic Balance II	
(D/C)	28.00
Cytron Masters (D)	28.00
Galactic Gladiator (D) .	28.00
Knights of the	
Desert (D/C0	28.00
Shattered Alliance (D).	28.00
Tigers in the Snow	
(D/C)	28.00

SYNAPSE

Blue Max (D/C) \$25.00
Dimension X (D/C) 25.00
Ft. Apocalypse (D/C) 25.00
Necromancer (D/C) 25.00
Pharoah's Curse (D/C) 25.00
Shadow World (D/C) 25.00
Shamus (D/C) 25.00
Shamus (R) 32.00
Shamus II (D/C) 25.00
Survivor (D/C) 25.00
Zepplin (D/C) 25.00

THORN EMI

Hockey (R)\$	28.00
Jumbo Jet Pilot (R)	35.00
River Rescue (R)	28.00
Soccer (R)	35.00
Submarine Commander	
(R)	35.00

UTILITIES & LANGUAGES

ADVENTURE INTERNATIONAL

Diskey	(D)									\$35.00
Chonce,	(0)	•	-	•	•	•	•	•		400.00

ATARI

Assembler Editor (R) . \$45.00 Atari Basic (R) 42.00 Macro Assembler (R).. 68.00 Microsoft Basic II (R). . 68.00 PILOT (R) 60.00

DATASOFT

BASIC Compiler (D) . . \$63.00 Lisp Interpreter (D) ... 70.00 Edit 6502 (R) 125.00

OPTIMIZED SYSTEMS

Basic A+ (D)\$56.00
Bug 65 (D) 25.00
Mac/65 (D) 56.00

EDUCATION

ATARI

Conversational Languages
French (C) \$42.00
German (C) 42.00
Italian (C) 42.00
Spanish (C) 42.00
Educator Kit 117.00
Inv. to
Programming 1 18.00
Inv. to
Programming 2 23.00
Inv. to
Programming 3 23.00
Juggles House (D) 23.00
Juggles House (C) 18.00
Juggles Rainbow (D) 23.00
Juggles Rainbow (C) 23.00
My First Alphabet (D) . 27.00
Programmer Kit 53.00
Tough Typing (cass) 18.00

EDU-WARE

Compu-Read (D) \$21.00 Compu-Read (C) 15.00

SPINNAKER

Face Maker (D) \$28.00 Hey Diddle Diddle (D) . 21.00 Kindercomp (D) 21.00 Most Amazing Thing (D)..... 28.00 Rhymes & Riddles (D). 21.00

Snooper	Troops	1	(D)	32.00
Snooper	Troops	2	(D)	32.00





A TOOL SO POWERFUL, SO CONVENIENT, YOU WILL FIND IT INDISPENSABLE!



ANTIC, July '83: "Every microcomputer should have this sort of hardware monitor."

WHAT IS OMNIMON!

OMNIMON! is a PC board which plugs into your 400/800 and aives you complete control of your computer. Even though it is always available (by pressing SELECT and SYSTEM RESET) it takes up no user memory! Use it to interrupt, examine and manipulate any program whether it be disk, cassette, or cartridge based. The flexible disk I/O allows you to write to or read from disk in either single or double density. One of the most powerful features is the ability to recover from system lockup, meaning that when your computer freezes, you don't have to worry about losing the program or text file in memory because you can always go into OMNIMON! and dump memory to disk! You can also do things like load a file without DOS and edit raw sector data. Many debugging tools are available: Display/Alter memory or registers, Disassemble memory, Search memory, Hex/Char modes, Single Step execution, JSR or GOTO address, Push/Pull stack, Printer dump, etc. After intrrupting a program with OMNIMON!, many times it is possible to return to the program as if you had never left it (e.g., BASIC, DOS, etc.). Instructions are provided for the addiiton of a a simple toggle switch to make OMNIMON! invisible, thus making it compatible with all software.

Wordman

NOW YOU REALLY **ARE** THE BOSS! WORDMAN is WORD MANagement at its best! LETS YOU MANAGE EVERY WORD YOU EVER WANTED TO PROCESS.

Word Processing used to be a puzzle, a pain, and a printer predicament, but now, with WORDMAN, here's what you can do...

- * CREATE YOUR OWN PRINTER COMPATIBILITY
- * PRINT FROM OR TO DISK FILE
- * CONTROL RIGHT MARGIN TO YOUR SPECIFICATION
- * SELECT FUNCTIONS FROM 3 MENUS
- * CREATE, ADD, EDIT, AND COPY
- * PROGRAM SINGLE KEY FOR AUTOMATIC TEXT REPETITION
- * AUTOMATICALLY CENTER TITLES AND FORMAT PAGES
- * USE MIXED DENSITY DISK DRIVES
- * MERGE MULTIPLE FILES FROM DISK FOR DOCUMENT CREATION
- * CREATE DOCUMENTS WITH EMBEDDED GRAPHICS
- * SEARCH FOR AND REPLACE WORDS OR PHRASES
- * DELETE, INSERT, OR COPY BLOCKS OF TEXT

WORDMAN - THE NEW WORD MANAGEMENT PROGRAM WITH POWER, PREDICTABILITY, AND P-ZAZZ!

ONLY \$39.95 JIM CHANEY & ASSOCIATES 916 E. BERKELEY, RICHARDSON, TX 75081 Add \$2.00 PER ITEM For Shipping On Quantities Less Than 5 DEALER INQUIRIES INVITED

REQUIRES 40K RAM, BASIC CARTRIDGE, AND DISK DRIVE

ANALOG, Aug '83: "A godsend for serious programmers. Our staff programmers swear by it."

HOW TO ORDER

Base price of OMNIMON! is \$99.95. We accept checks, money orders, credit cards, or COD. Our toll free order desk is (800) 227-3800 ext. 561. If you have questions please call us direct or write:

CDY Consulting

421 Hanbee Richardson, TX 75080 (214) 235-2146

OPTIONS:

Advanced version (\$15 extra): Same as standard version with the addition of Hex conversion, Verify memory, Happy drive upload/download, and lockup recovery.

Ramdisk version (\$25 extra): Same as advanced version but it allows you to use your AXLON 128K Ramdisk with any DOS which uses standard SIO calls (e.g. ATARI, OSA+, MYDOS, etc.). Even reboot (coldstart) without disturbing the contents of Ramdisk! Single step is deleted.

OMNIMON 2 (8K version) early 1984 standard version required. Dealer/Distributor inquiries solicited.

SALE SALE SALE

FASTCHIP - ATARI 400/800* \$41.95 This month \$29.95

A custom floating point RDM that can give you up to 3½ times the speed of the original ROM. It can be installed in minutes

RAMROD MMOS - ATARI 800* \$189.95 This month \$149.95

A new operating system board that replaces the existing board. Allows use of standard roms or EPROMS. Comes with OSN OS. Features FAST CURSOR. GRAPHICS MODES 12-15, VARIABLE CASS BAUD RATE, CONTROL ON POWER UP. Also addresses 4K block of memory that is not currently accessbile in the system. PLUS, every board comes with OMNIMON!, a resident machine language monitor with commands like display alter memory, disassembler, printer and disk I/O, etc.

4KRAM \$15.95 OMNIMON! - ATARI 400/800*	2732 EPROM 350ns. \$10.00 \$99.95
	ggyback board that plugs into the operating system
52K RAM BOARD - ATARI 400/ REPLACES EXISTING RAM BOARD SOCKETED IC'S, 5 YR WARRANTY	300* SPECIAL \$89.95 's). FEATURES: 64K RAM, GOLD CONTACTS,
MYDOS 3.X DISK OPERATING	
	d supports 51/4 & 8 inch drives. A MUST.
PRO BOWLING VERSION THRE	EE (disk) \$17.95
SD/DD SECTOR COPIER (disk)	\$17.95
ATARI SOFTWARE SPECIALS:	
STARRAIDERS CARTRIDGE	\$20.00
MISSILE COMMAND CARTRIDG	\$20.00
STOCK ANALYSIS	\$11.00
BOND ANALYSIS	\$11.00
MORTGAGE & LOAN ANALYSIS	\$10.00
MAILING LIST CASS.	\$10.00
BUSINESS COMMUNICATIONS	\$12.00
JAWBREAKER DISK	\$12.00
COMPUMATH DECIMALS CASS.	\$12.00
COMPUMATH FRACTIONS CASS	S. \$12.00
JOYSTICKS (PAIR)	\$15.00
Call 214 422 1781 to order COD	or sond check or manay order to NEWELL

Call 214-423-1781 to order C.O.D. or send check or money order to NEWELL INDUSTRIES, 3340 Nottingham Ln., Plano, TX. 75074. Texas residents add 5% sales tax where applicable. Orders outside the U.S. add 3% (\$3 min) for shipping. C.O.D. orders add \$1.65. Call or write for additional information.

ATARI 400/800 are Trademarks of ATARI INC.

OURGAME

by Joel Gluck

This is **Our Game**, the column in which you and I collaborate in writing a video game. You mail in ideas, suggestions, criticisms and comments. I carefully read each letter I receive, always watching for original ideas and viewpoints. Some of the mail actually ends up in **Our Game**. But all of it, even the letters scrawled in crayon, affect what our game is going to be like.

Viewer mail.

Reader response has not exactly been overwhelming, but **Our Game** has definitely been receiving increasing amounts of mail. Here are some thought-provoking excerpts:

Derek McClintock of Pueblo, Colorado writes: "I often wonder how my ship, person, frog, etc., can become so totally obliterated and yet, through the magic of VLSI, a showroom model will inevitably reappear without a scratch. Why not, instead, have a sequence so that when the ship is blown to bits, a new one appears next to the wreckage and a little blip floats from one to the other, like the escape pods NASA is developing for their spaceships."

Derek is right — games in which a player has multiple lives usually leave the transition from one life to another unexplained; it would be interesting to see more elaborate or realistic rebirths.

From Manchester, New Hampshire, Scott Mitchell has this to say:

"A game I got to thinking about one day involves a day in the life of a bee. The main idea is to pollinate all the flowers and get back to the hive to start the next screen. Some flowers, would be more difficult to reach due to wandering enemies such as spiders, preying mantises and birds. Some flowers are poisonous — so don't touch the side or any part but the pollen. Some flowers clamp shut as well. There might be spider webs to become tangled in or flowers that open up only briefly and present a timing problem to pollinate." Now there's an original idea! Although it is somewhat violent, the violence is not of the standard arcade shoot'em-up style — the pollination is constructive, not destructive as are most video games.

Dave Mundy of St. Ann, Missouri, has his mind made up about one aspect of our game:

"I would like to see the game playable by two people at once, rather than two people alternately as is common in most every game on the market. I remember the old **Pong** game where two could play at once and both players were against each other, rather than against the machine. Half of the satisfaction in winning a game is making your opponent feel four inches tall. So let's make the opponent human, rather than the computer or some high score."

I feel the same way, Dave. Computer games are much more fun if you can play head-to-head with another person, whether it be competitive or cooperative.

George Price, of East Detroit, Michigan, proclaims himself to be a tried and true wargamer:

"My computer to me is my constant adversary, a fellow gamer who is always willing and waiting to thwart my latest and sometimes not so brilliant strategy. Unfortunately, except for a few companies, there are very few programmers writing to satisfy my gaming needs. That is where you come in. Hopefully, with the tools you will provide, I will be able to write my own simulations, filling a 155mm void in my computing life."

George, I like your attitude. Even if **Our Game** doesn't develop the sort of game you enjoy, you say that you can learn from this column and write games to your own liking. That is part of the aim of **Our Game**, not to create the ultimate video game but rather to write a game in such a way that the reader can really learn from the process.

Chris Sicks of Orchard Park, New York, wants to

see a game in which spirits — the servants of the "Supreme Being," as he puts it — travel down to earth to fight devils who are picking up and carrying off the populace (similar to "Landers" in **Defender**). The spirits' weapon? Writes Sicks: "The spirits summon down lightning bolts to destroy the devils..."

Chris's game idea is a refreshing change — the themes of the game are derived from myths of the supernatural instead of the usual science-fiction. I'm getting tired of space ships, myself.

Bob Mulholland writes from Jersey City, New Jersey:

"Everyone has seen at least one movie with a big spectacular stunt in it, and marveled at the way these stuntmen can coordinate such a stunt. So why not make a game that will include a wide range of stunts in which the player can participate. The stunts can range from a barroom brawl to a human fireball jumping out of a helicopter 20,000 feet in the air into a bucket of kerosene."

Not bad, Bob. I like the idea of play-acting a role from real life, whether it be stuntman, surgeon, mail carrier, or politician. More computer games may take advantage of this role-playing fantasy in the future — such games can be educational as well as fun. You also brought up the possibility of a game comprised of several small games. One of the best of this genre was a game for the Apple called **Olympic Decathlon**. In the arcades, **Tron** has been the most popular "multi-game." The advantage of such a game is variety — players confront different challenges in different environments. We'll probably be seeing more of these games, too, as arcade machines and home computers are built with increasingly larger memories.

This is how Larry Nocella, a Woodbury Heights, New Jersey resident, described the abilities of Herman, a user-controlled creature in his game idea, **The Adventures of Herman**: "...he can turn red with anger for ten seconds — this chases away the meanies — or he can turn blue and take 3 big steps."

Arcade games would have us believe that we spend our time shooting and blowing up people we dislike. Turning red with anger, though comical, is a realworld touch.

Claude Galinsky, of Watertown, Massachusetts, has this to say:

"My girlfriend thinks video games are for nerds. I can see her point. They exclude other people and can give socially inept players an easy way to avoid relating to others. There is no reason why an absorbing game has to be single-player.



more games, news & reviews for your money!

Games Datamag gives you more software value

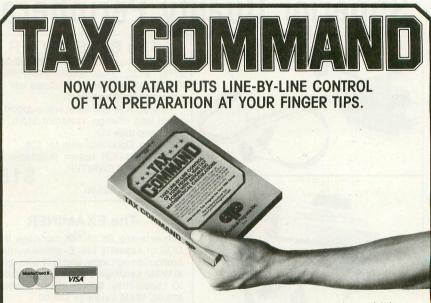
Discover new ways to use your ATARI computer and get more for your money.

Games Datamag is a new subscription on cassette featuring in each issue:

- 1. 16K GAME that's ready to run
- 2. DISKETTE version at no extra cost
- 3. NEWS on the latest games & techniques 4. Game reviews and contests

The Fall issue game is a treasure hunt called Treasure Palace. This winter we feature Battle CruiserNebula. Don't miss a single issue!

\$24 a year, quarterly; or sample issue for \$8 (overseas orders add \$8) from USCS Dept. 81, 1737 Walnut Grove, Decatur IL 62526



Calculations are automatic. All you do is enter your tax information. Tax Command does all mathematical calculations for you. Built-in tax tables eliminate guesswork. No more finding the right column down and right line across. Tax Command has the 1040 tax tables built right in. So

it zeros in on your refund (or tax payment) amount automatically. Tax Command is fast, easy! Just



fill in the blanks. If you make a mistake, no problem. Just go back and retype your entries. Everything is re-calculated for you. You'll find the 1040. Schedule A. Capitol Gains & Losses. Income Averaging. And more. Anyone who can read can use Tax

Command. And the best feature of all...just \$24.95 plus \$2.00 for shipping and handling. Wisconsin residents add 5% tax.

P.O. Box 93104-Y • Milwaukee, WI 53203 • (414) 278-0829 Available at fine computer stores everywhere, or by ordering direct. "Suppose we write a simulation of a road rally. Having driven a rally single-handed, I know it can be done, but you really need one person to drive and another to navigate. You have to cooperate and communicate; sometimes you even have to argue, but it's very absorbing and a whole lot of fun. Or how about a WWII bomber simulation where one player is the pilot, another is the navigator, and a third is the bombardier? Or a bank robbery game in which one player drives the getaway car while another shoots at the pursuers? Or a football game where one player passes while the other receives?

"Another thought on video/computer games: girls don't play them! This is an extremely bad state of affairs, for the simple reason that computer games are the primary means by which kids start to become computer-literate. Now, I would never claim to understand any member of the opposite sex, but it seems to me that they are less attracted to games involving violence and mayhem than are boys. Their hand-eye coordination seems to be directed more to achieving precision rather than speed. They seem to be creative more in interpersonal ways (making up stories about other people, for instance) than in person-machine ways (e.g., building a bridge). Something, I don't know what, should be done to appeal to them in **Our Game**."

The combination of player cooperation with the challenge of unique roles is intriguing. This is the kind of game that arcade manufacturers unfortunately have avoided (it simply doesn't seem to have the money-making potential) and that is perfect for home computers. It is an exciting possibility for **Our Game**.

As for the benefits of our game being equally enjoyable for both males and females, I agree totally. so that an 8-year-old can play as easily as his 30-yearold mother.

The **Our Game** mailbag is pretty empty at the moment, so don't hesitate to send in anything you think might be fun and different.

The hard facts.

This may come as a shock, but the computing power of your Atari is not infinite. As a matter of fact, the 400, 600, 800 and 1200 suffer from a severe case of limited resources. This may not seem obvious when playing a game written in machine language, the built in "language" of your machine's microprocessor. The balls and paddle in **Super Breakout** have no trouble moving at very high speed. But even machine language has its limitations — in **Star Raiders**, for example, things slow down quite a bit during explosions.

Atari BASIC is written in machine language. Its major purpose is to take the BASIC commands you type in, interpret them (figure out what they mean),

Superior Quality Peripherals from Convologic



and execute them (carry them out). BASIC is a middleman between you and the computer — you tell BASIC what you want, and BASIC tells the machine what you *really* want, in terms the machine understands.

Middle-men increase the cost of things. In the case of BASIC, you pay the price in speed. Machine language, for most tasks, runs at least 100 times faster than BASIC.

Our game, the game that we are going to write together, is going to be written in BASIC, not in machine language or some other language. There are several reasons for this:

1) Almost everyone has BASIC;

2) Almost everyone knows or is learning BASIC;

3) Teaching machine language is such a big job it could be the subject of a whole other column. [It already is. See **Boot Camp** on page 124.—Ed.]

BASIC is obviously the way to go, but we are up against the speed problem. Some would suggest that a BASIC compiler — software that turns a BASIC program into faster code — would be the answer. And often it is. But **Our Game** can't expect readers to go out and buy a BASIC compiler, and neither should we limit our program only to statements that a compiler can handle.

The answer to this mess is to stick with plain old Atari BASIC, and to write efficient code that avoids using up the resources of the machine.

This, however, gives us a new mess. With the limited resources available, we are *very* limited when it comes to moving objects — as a matter of fact, I'd say that three moving objects exceeds the limit for an ordinary BASIC game. For an object to move at a decent speed, we're limited to one, count'em, *one* object.

When writing **Attank!**, a two-player action game in BASIC, I found that two tanks moving simultaneously travel rather slowly. And when it came time to write the routine that fires a bullet, I had to stop movement of the tanks just to get a passable bullet speed.

Limited resources also means limited computation time. The computer does not enjoy thinking a lot in the midst of an action-packed game. This means that any computer-controlled opponent(s) or objects must have a fairly simple algorithm to control them; more than a few IF-THEN statements from top to bottom in the decision-making tree makes your action-packed game start to crawl.

Other elements of a program can bog your game down. For example, overly-complex sound effects can turn a silent, speeding space ship into a swooshing but soggily-slow space ship. Another slower-downer is to program a visible timer, or the like, to run constantly on the screen. Keeping time (and displaying it) takes time. Now don't get me wrong. There is nothing I enjoy more than sound effects and animation. But when writing our game, we're going to have to be careful when it comes to speed.

Keep these limitations in mind when thinking up ideas for our game. Remember, the more feasible your idea, the greater chance it has of appearing in these pages.

Fun 'n' games.

There have been requests in the **Our Game** mailbag that I print a small, sample game. After all, this is the fourth **Our Game** and not a single listing has appeared.

Feast your eyes on Listing 1, a program called Bounce.

Bounce is not strictly a game, even though it has graphics and sound-effects and is controlled with a joystick. **Bounce** does not give you a score, or allow you to achieve higher levels of difficulty. You do not play **Bounce**, you play with **Bounce**.

When I first wrote the program, I couldn't get enough of it. I must have played with the thing for a solid week. There are nuances, strategies, and goals you can set for yourself. But I'm not going to tell you any of them.

Play with it, learn from it, and enjoy it.

One more thought on this subject: If you've written a program along the lines of **Bounce** — short, fun, and interactive — don't hesitate to send it in. If it's any good, I won't hesitate to print it.

Programming with the top down.

Last time we discussed the idea of prototype which is kind of a "warm-up" for writing a major program. But there's more to programming than warming up. Are there right and wrong methods of programming?

There is no clear answer. It all depends on your reasons for writing the program, and the conditions under which the program is going to be used. You may, for example, be writing a short program to add some numbers. In that case, whatever gets the job done most simply is the "right" method.

But what about when you are writing a large program, like a game? There are a few important points that should be kept in mind:

1) Efficiency of the program in terms of memory and speed;

- 2) Debug-ability;
- 3) Ease of repair and/or modification;
- 4) Clarity;
- 5) Future usability.

Point one is pretty clear — if your program is efficient in terms of memory, you have more space to add features and make fixes. If it is speed-efficient, you have more processor time left over for extras. For a game, this could mean more elaborate special effects or game logic. Point two refers to the relative ease in locating bugs in the program. How easy it is to repair those bugs and make other modifications is the purpose of point three.

Point four asks the question, "How easy would it be for someone else to read and understand the program?" When you look at the program a year after you write it, you are, effectively, someone else — you probably don't remember how you wrote it.

Finally, point five asks "How reusable are the individual parts of the program?" For example, would a certain routine from program A be easily transportable to program B?

Points two through five are frequently ignored by programmers who are in a rush or don't care. In the long run, though, such careless programming can cost you time — in debugging and revising your software. There are, however, techniques to make careful programming easier.

Top-down programming is one such technique. When you program in the top-down manner, you start with the whole problem and proceed to break it down into smaller and smaller pieces, until what you have is essentially the outline of a program.

We do this all the time in everyday life — although we don't always think it through. For example, the simple task of giving Rover a bath can be broken down into sub-tasks:

Giving Rover A Bath

A) Prepare the bathtub.

B) Catch Rover.

- C)Get Rover into the tub.
- D) Clean Rover.

E) Dry Rover.

F) Thank Rover and clean up.

G)RETURN.

RETURN simply means to return to whatever you were doing. If giving Rover a bath was part of a bigger list of things to do, you would continue with the next thing on the list.

Each of these steps can, in turn, be broken down. Here's a possible breakdown for item "B":

Catching Rover

1) Walk around the house yelling "Yoo-hoo, Rover, time for your bath!"

- 2) IF Rover isn't in sight, THEN GOTO 1.
- 3) Say "There you are, you naughty boy!"
- 4) Make a grab for Rover, avoiding the tusks.
- 5) IF you got him, THEN RETURN.

6) Lead Rover to the bath with a trail of peanuts.

7) IF it worked, THEN RETURN.

8) Give up. POP. RETURN.

Notice that the list of sub-tasks begins to look like a program. There are IF-THENs, loops (the THEN GOTO 1), and of course RETURNs to allow you to continue back at step C (getting Rover into the tub). The POP command is a little strange. It means to pop out of the current level (or list of things to do) and continue the current list *as if we were on the next higher level list*, which in this case is the list "Giving Rover a Bath." So, in order to "give up" in step eight, we have to first POP out to the main list and then RETURN to exit that list. If we had said RETURN without the POP, it wouldn't have meant giving up — it would have meant, incorrectly, that we had succeeded in catching Rover (because it would only exit us from the current "Catching Rover" list.)

When thinking in a top-down fashion, there are a few problems, like the POP mechanism, but in general it is a good, logical way to solve problems and therefore a good way to program; for what is programming besides a systematic approach to problem solving?


Of course, for us game writers, the top level problem is not "Giving Rover a Bath" but rather "Telling My Computer How To Execute My New Game Idea, **Martian Big-Game Repairman**," or the like. But breaking a game idea down into steps differs little from what we did above to the problem of cleaning Rover. If anything, top-down design of the game is easier.

(continued on page 46)









Checks. Sorry No C.O.D's. **SHIPPING:** Add 3% UPS (\$3.00 Minimum). APO/FPO 5% (\$5.00 Minimum). International Orders 10% (\$10.00 Minimum). Credit Cards add 8% Optimie Residents add 6% Solao Tax





Here is what the reviews say:

ANTIC, July '83: "Every microcomputer should have this sort of hardware based monitor."

ANALOG, Aug. 83: "... a godsend for serious programmers." "Our staff programmers swear by it..."

OMNIMONI is not detectable by other software with the addition of a simple toggle switch. The many features include: Complete system control-Resident: Uses no memory but always available! Recover from lockup-Flexible disk I/O Single or double density Load file wo DOS-Edit raw sector data-Dump any program to disk-Supports Happe! Many debugging tools- Kery user friendly Price:\$99.95 Check or MO

Dealer/Distributor inquiries solicited Credit Card or COD: 18001227-3800 ext 561 Orders only please! 76080-714-2352146

RATED X

XBASIC by George Schwenk An extension of ATARI * BASIC. XBASIC provides 30 new functions, including: All this power for only \$29.95

- Integer and String Arrays
- Player Missile Graphics
- Special Graphics Modes
- Vertical Blank Sound
- Requires less than 3 K RAM

• Detailed Manual / 6 Examples XBASIC is ideal for tape users.

Available as disc or cassette- Please specify

FINE SCROLLING IN BASIC

SCROLL IT by George Schwenk

SCROLL IT is a relocatable machine language program which allows the BASIC programmer to do variable speed horizontal, verticle and diagonal fine scrolling with a simple POKE. SCROLL IT supports all 6 ANTIC character modes and handles the intricate details of display list maintenance. Available for ATARI® computers on tape or disk — \$19.95

Also available - FDOS - \$39.95

FDOS gives FORTH users named file handling (DATA FILE, FNT) and normal DOS functions Special features allow direct loading and/or conversion of DOS 2 0S files to FDOS Files, sector and screen copying Requires APX Fig — FORTH or compatible FORTH.

ORDER	SUPERware	Dealer
NOWI	2028 Kingshouse Rd. Silver Spring, MD 20904	Inquiries
	(301) 236-4459	invited

MC, VISA, AMX, Check, M.O. accepted. Include \$2.00 shipping, MD residents add 5% tax. One reason it's easier is that Atari BASIC gives you special commands to break things down into procedures. They are GOSUB, RETURN and POP (although we'll try to avoid POP).

The RETURN gets you back from a procedure, like we saw above. GOSUB gets you into a procedure. Unfortunately, BASIC doesn't let you use names like "Catching Rover" for procedures. Instead, you have to use line numbers. But you can put a REMark on the line that calls the procedure (next to the GOSUB) and on the first line of the procedure itself.

If "Giving Rover a Bath" were a BASIC computer program, here's what parts of it might look like:

```
1000 REM - Giving Rover A Bath
1100 REM - Version 1.0
1200 GOSUB 2000 : REM -
                             Prepare The Bathtub
1210 GOSUB 3000 :
                     REM -
                            Catch Rover
1220 GOSUB 4000 :
                     REM - Get Rover Into Tub
1230 GOSUB 5000 : REM - Clean Rover
1240 G05UB 6000 : REM - Dry Rover
1250 GOSUB 7000 : REM - Thank Rover/Clean Tub
1260 END
2000 REM - Prepare The Bathtub
2280 RETURN
3000 REM - Catch Rover
3100 GOSUB 3200 : REM - Walk And Yell "Yoohoo!"
3110 IF (Rover Not Found) THEN GOTO 3100
3120 GOSUB 3300 : REM - Say "Naughty Boy!"
3130 GOSUB 3400 : REM - Grab Him
3140 IF (Rover Caught) THEN RETURN
3150 GOSUB 3500 : REM - Lay Trail Of Peanuts
3160 IF (Rover Caught) THEN RETURN
3170 POP : END : REM - Give Up, End Program
3200 REM - Walk And Yell "Yoohoo!"
```

etc.

Notice that in BASIC, END means RETURN on the highest level; it returns control to BASIC, exiting your program/procedure.

Don't laugh, but the listing for our game is going to resemble the above fictional program quite a bit. Top-down programming is quite advantageous, making programs easier to read, understand, and debug, simply because it encourages a *modular* programming style. Not only that, these modules or procedures that you write are easier to transport to other programs; they are not tied to the rest of your program in the usual spaghetti of GOTOs. (Note that in truly modular programming, GOTOs are used only to perform loops that FOR-NEXT can't handle — never are they used to jump around.)

Next time in this tutorial part of **Our Game**, we'll be discussing the arcane art of debugging — don't forget to bring along your favorite insecticide!

Instant fame.

Do you crave fame? Have you always wanted to see your name in lights? Or, at least in A.N.A.L.O.G. Computing?

If the answer is yes, then all you have to do is write to **Our Game**. If you send in a decent game idea, game suggestion or comment on the state of computer/video games in general, it will almost definitely appear in these pages. And when it does, your name will appear with it, not to mention your home town (unless you are embarrassed about the whole thing, in which case we'll also print your social security number, shoe size, and favorite brand of toothpaste).

Share those ideas with us! Send your mail to:

Our Game

c/o A.N.A.L.O.G. Magazine P.O. Box 23 Worcester, Mass. 01603

Don't miss the next **Our Game** — we may actually start writing THE GAME itself. \Box

Listing 1.

Bounce rev 2.2 by Joel Gluck / June'83 160:REM - INIT 100 REM -110 REM -GOSUB 120 130 **GOSUB 280:REM** DRAW GOSUB 470:REM -Goto 130 REM - INITIALIZE 140 BOUNCE 160 170 DIM XD (15), YD (15) FOR Z=5 TO 15:READ A,B XD (Z)=A:YD (Z)=B:NEXT Z 180 190 XD(2)=A:YD(2)=B:NEX) 2 200 DATA 1,1,1,-1,1,0,0,0 210 DATA -1,1,-1,-1,-1,0,0,0 220 DATA 0,1,0,-1,0,0 230 GRAPHICS 5:POKE 752,1 230 GRAPHICS 5: POKE 752,1 240 SETCOLOR 0,0,13: SETCOLOR 1,9,2: SET COLOR 2,0,0 250 X=40: Y=24 260 COLOR 3: PLOT 0,0: DRAWTO 79,0: DRAWT 0 79,39: DRAWTO 0,39: DRAWTO 0,0 270 RETURN 280 RFM - DDAW 280 REM -290 SETCO DRAW REM - DRAW SETCOLOR 2,12,6 ? :? "* Use stick to draw walls," ? "* Hold trigger to erase," ? "* Hit ESC to clear screen," ? "* Hit SPACE to bounce."; ? "* Hit SPACE to bounce."; 300 310 320 330 340 COLOR 1:PLOT X,Y 350 J=STICK(0) 360 IF PEEK(764)=33 THEN POKE 764,255: RETURN 370 IF PEEK(764)=28 THEN POKE 764,255: GOSUB 230:GOTO 290 380 IF J<>15 THEN 400 390 LOCATE X,Y,G:COLOR 3-G:PLOT X,Y:GO TO 350 400 A=XD(J):B=YD(J) 410 IF X+A(1 OR X+A)78 OR Y+B(1 OR Y+B)38 THEN 350 420 SOUND 0, (200-X-Y)*STRIG(0), 8+2*STR 420 SOUND 0, 4200 H H IG(0),4 430 COLOR 3*STRIG(0):PLOT X,Y 440 X=X+A:Y=Y+B 450 COLOR 1:PLOT X,Y 460 SOUND 0,0,0,0:GOTO 350 470 REM - BOUNCE 480 ? :? :? "* Hit SPACE to draw.":? 120 COLOP 1:PLOT X,Y:A=1:B=1:L=0 490 COLOR 1:PLOT X, Y:A=1:B=1:L=0

500 IF PEEK(764)=33 THEN POKE 764.255: RETURN 510 LOCATE X+A, Y+B, G: IF G <3 THEN COLOR 2:PLOT X,Y:X=X+A:Y=Y+B:COLOR 1:PLOT X Y:L=L+1:GOTO 500 520 SOUND 0,L*4+20,10,8:LOCATE X+A,Y,P A:LOCATE X,Y+B,PB:SOUND 0,0,0,0:L=0 530 IF PA>2 THEN A=-A:GOTO 570 540 IF PB>2 THEN B=-B:GOTO 590 550 IF PEEK(53770)>127 THEN B=-B:GOTO 500 560 A=-A:GOTO 500 570 IF PB>2 THEN B=-B:GOTO 500 580 COLOR 2:PLOT X,Y:Y=Y+B:COLOR 1:PLO T X,Y:GOTO 500 590 IF PA>2 THEN A=-A:GOTO 500 600 COLOR 2:PLOT X,Y:X=X+A:COLOR 1:PLO T X,Y:GOTO 500

CHECKSUM DATA (see p. 70)

100 DATA 598,71,185,175,412,707,787,59 8,256,624,974,244,446,437,453,6967 250 DATA 982,576,604,886,743,256,63,30 8,794,719,920,756,796,739,751,9893 400 DATA 646,918,530,884,194,724,169,4 06,305,145,742,399,231,901,913,8107 550 DATA 925,144,895,257,898,229,3348

ADDRESS

CITY

STOP PLAYING GAMES

Calculate odds on HORSE RACES with ANY COMPU-



Calculate odds on HORSE RACES with ANY COMPU-TER using BASIC.
SCIENTIFICALLY DERIVED SYSTEM really works. TV Station WLKY of Louisville. Kentucky used this sytem to predict the odds of the 1980 Kentucky Derby See the Wall Street Journal (June 6. 1980) article on Horse-Handicapping. This system was written and used by computer experts and is now being made available to home computer owners. This method is based on storing data from a large number of races on a high speed large scale computer 10 see how they influenced race results. From theses 23 factors: ten were lound to be the most vital in determining winners. NUMERICAL PROBABILITIES of each of these 10 factors were then computed and this forms the basis of this. REVOLUTIONARY NEW PROGRAM. PROGRAM

- -SIMPLE TO USE Obtain Daily Racing Form the day before the races and answer the 10 questions about each horse. Run the program and your computer will print out the odds for all horses in each race. COMPUTER POWER gives you the advantage! YOU GET 1) Cassette

 - 5) Sample form

3G COMPANY, INC. DEPT. A G	(503) 357-5607
RT. 3, BOX 28A, GASTON, OR 97119 Yes, I want to use my computer for FUN and PROFIT. Please send me at \$24.95 each. Circle the cassette you need. PET/CBM. VIC-20.	
Sinclair Timex 1000. Atari. TRS-80. Color Computer	. or
Apple (Apple Disk available—add \$5.00) Enclosed is: Check or money order MasterCard Visa	
Card No.	Exp. date
NAME	

START USING YOUR COMPUTER FOR FUN and PROFIT

STATE

ZIP

RADICAL SYSTEMS™ proudly presents

16K Cartridge Maker™ EPROM BURNER for the ATARI® 800 with Cartridge Clone™ \$129

- Make your own cartridges for the ATARI®, on the ATARI®.
- Backup 8K and 16K cartridges to cassette, disk or EPROM by
- merely plugging cartridge into Cartridge Clone** Cassette or disk backup copy is not executable.
- Burn your own code Programs single voltage 2K, 4K, and 8K EPROMS - 2732, 2732A, 2532, 2716 (2516),

2564, 2764. Commands include Help menu, Blank check, Verify, Copy, Program, Display, Save to device, Exit to DOS, Exit to left cartridge, Load from device, Quickload into buffer



- Plugs into right Cartridge slot. No cabling required. Ready to run!
- Stands alone or can be used with ASSEMBLER/EDITOR Cartridge, DOS, or AMAC. Required memory 32K. Disk not needed but supported.
- . May be called from BASIC.
- Manual, EPROM resident software, and all adapters included

Also available - 8K EPROM cartridge boards which can be used in ATARI 400 or 800 in left or right slot. Uses 2532, 2732. without EPROMS \$15

16K EPROM cartridge boards

which can be used in ATARI 400 or 800 in left slot. Uses 2764. without EPROM \$25

BETLJUZ™ JAZZ MUSIC BOX \$25 Automatically generates over 50000 songs.

In the "automatic" mode, synthesizes a melody, harmony, snare drum, and bass part for each of the 50000 songs.

Capable of providing a computer arrangement of user melodies. In this "manual" mode, the user "plays" his melody on the keyboard, and the program provides a harmony, snare drum, and bass part to arrange the user melody.

Program source code is documented and is an excellent tool for experimenting with music synthesis. Requires 32K 810 disk drive, and BASIC cartridge.

SKETCHPAD™ \$25 A drawing tool for creating designs on ATARI® 400, 800. Joystick controller positions cursor in drawing area of TV display. 25 commands for drawing, coloring, and merging designs. Draw points, lines, boxes, circles, lines radiating from a common point, and solid areas. Change the hue and intensity of four pen colors. 128-color palette (16 hues and 8 luminosities) are available. May display four colors at a time. Merge a screen design with one stored on cassette or diskette. Requires BASIC cartridge, joystick, disk drive, 24K.

SKETCH PRINT™ \$25 Graphics printing program prints Sketchpad[™] files on EPSON printers with GRAFTRAX 12 different ways.

IRON-ON produces a printout which may be transferred to a T-shirt. Requires BASIC cartridge, EPSON MX-80 or MX-100 with GRAFTRAX-80 or GRAFTRAX-PLUS, 850 interface or equivalent, 24K, 810 disk.

DISTRIBUTORS WELCOMED!

RADICAL SYSTEMS[™]

2002 COLICE ROAD, S.E., HUNTSVILLE, ALABAMA 35801 - (205) 539-0521 CHECK OR MONEY ORDER, MINIMUM SHIPPING CHARGE \$3, COD ADD \$2, ATARI is a registered trade mark of Warner Communications.

EAGLES Strategic Simulations, Inc. 883 Stierlin Road Building A-200 Mountain View, CA 94043-1983 40K Disk \$39.95

by Edward Bever

Have you ever dreamed of flying a World War I biplane, twisting and turning in desperate combat against an enemy ace? If so, then **Eagles** was intended for you. Once you boot this introductory level game into your system, you and up to nineteen friends can dogfight to your hearts' content, and the only thing that can get hurt is your pride.

Before the game begins, the computer presents a wide variety of choices about the situation to be played: the number of pilots on each side, the period during the war the combat is to take place, the scale of the battle, the planes' initial positions, the weather conditions, and whether or not special aircraft like two-seaters and balloons are to be included. Each situation can be played as a discrete game, or they can be linked together as a 'campaign'' game. If you like, the computer will do enough of this decision-making itself that a beginner need not feel overwhelmed; at the same time, an experienced player can create just about any imaginable situation in the air during the Great War.

Once initialized, the program displays a "bird's eye view" of the first player's plane and any friends and enemies in the vicinity. It also presents a list of all the possible moves: straight ahead, climbs and dives, turns, diagonal slips, skids and rolls. Movement is calculated in terms of hypothetical "squares," and the probability that a plane will execute a maneuver successfully is a function of its maneuverability and speed ratings. Most maneuvers involve movement of one square at a time, but one allows two forward moves, while some others span two turns and may not be interrupted in the middle.

If a plane ends its movement heading at a nearby enemy, it may attempt to shoot it down. The computer displays the probability of a hit on all potential targets, and the player indicates which one his plane will attack and the length of the burst it will fire. The longer the burst, the greater the chances of damaging the target, but also the faster the machine guns use up their ammunition, and the greater the danger that they will jam. The computer then calculates and reports on the result, which will be a miss, a hit that merely leaves a few holes in the canvas, a hit that causes some kind of serious damage, or a kill. The computer may also report that the guns have jammed. The pilot may be able to clear them in a subsequent turn, or he may have to pray and head for home.

The computer can control all the planes on one side and/or wingmen for the players. Naturally, its moves are somewhat less elaborate since it does not have to interact with a person. Regardless of who controls it, though, each plane moves and fires in succession, first all the Allied aircraft, then all the Germans.

The birds eye view display shows the horizontal relationships between the moving plane and its neighbors, but it cannot convey their verticle relationships, and it does not stretch far enough to indicate all planes that might intervene in its battle. Therefore, players can flip to another display that lists all the aircraft in a wider area, along with each one's relative altitude, horizontal position, heading, and attitude (e.g. whether it is banking or executing a loop). This display is accessed by a single keystroke, and the player can return to the main display by tapping the space bar.

Some of **Eagle's** features are quite good: the variety of situations and aircraft, the simplicity of the game system, and the quality of the graphics on the main display. However, it suffers from a number of faults that seriously detract from its value as a simulation and as a game.

First of all, the program loads too slowly. It takes approximately one minute before the program asks which graphics chip is in the machine, a second full minute before it begins requesting decisions about the situation, and a third full minute after this information is supplied before the game begins. While such sluggishness would not be so bad if the program only had to be loaded once per session, **Eagles** must re-load before each dogfight, going all the way back to determining which graphics chip is in the machine. Particularly when a player is first learning the game, it can seem that more time is spent waiting for the game to load than playing it. This seriously detracts from its value for beginning gamers, its target audience. (continued on next page)



Secondly, the game plays too slowly. The computer must re-draw the screen for each move of each plane, even when it and its target square are already on the screen. This procedure is especially tedious because the screen displays all the possible commands. While this feature was obviously added to aid the novice, I believe it does not justify the extra time it takes. Particularly during long chases, players will find themselves entering the same command over and over, and would gladly trade the useless list for some extra speed of execution. The summary of commands would be just as handy printed on a piece of laminated cardstock.

Third, the use of two screens is time consuming and confusing, and worst of all, unnecessary. Flipping back and forth between them takes time, and it is hard to sort out and remember the information when there are a number of planes in the area. Such a cumbersome procedure is particularly unfortunate in a game designed for beginners. What is most frustrating, if the main screen did not include the list of commands, all the information on the screen could fit in its space. Or, better yet, a single display with smaller pictures could hold all the information by itself.

Finally, the game is not realistic. While a great deal of care obviously went into the research and design, the historical commentary that comes in the docu-

mentation itself mentions several maneuvers that were used to let a pursuing plane overshoot its target (and thereby become the pursued) that are not possible in the game. Furthermore, the commentary emphasizes the danger of overstressing the aircraft. but in Eagles the planes' maneuvers are rigidly bound by the limits of safety. Nevertheless, these problems are relatively minor, and would be unimportant if the game gave the "feel" of the situation. As the commentary itself notes: "Once the dogfight was joined, ability to maneuver quickly and correctly became all important. Moves had to be made so fast that there was no time to consider you merely had to sense the right action and, by using the stick and rudder-bar almost instinctively, to bring it off. Dogfighting seemed...a matter of elemental, nearly automatic reaction." Nothing could be further from the play of this game.

Perhaps the author set himself an impossible task trying to design a computerized dogfighting game that moves at the speed of Atari BASIC. **Eagles** is authentic without being particularly realistic; it is simple without being especially playable. I find it mildly enjoyable as a sort of three-dimensional chess, but no one else whom I have asked to try it has reacted at all favorably to it. SSI has brought us many fine war games, but **Eagles** does not rank among them. \Box

	A set and the set of t			
Why spend \$200 for a spreadsheet when you can buy HOME-CALC for under \$40				
	Available for all	Atari computers		
HOME ***	Car Expenses Budgets Finances Income Tax Investments Sports Records Payment Schedules Stock Portfolios Expense Accounts Cassette - \$29.95 Diskette - \$39.95	 See your dealer or order Phone orders—(215) 825-4250 HOME-CALC cassette—\$29.95 HOME-CALC diskette—\$39.95 Shipping and handling C.O.D. and credit card add \$1.50 6% sales tax (PA, NJ residents only) TOTAL Name	sz.00	
Home-Calc is a powerful, ir home and business calc numbers, labels, or fomula allows you to add, subtrac exponential guide, sum, an version also features a repl spreadsheet size is 510 cell sion. (Disk version require requires 16k memory.)	ulations. You can enter is in each cell. Home-Calc t, multiply, divide, use the id recalculate. The diskette icate command. Maximum s for the 48k diskette ver-	City State Phone MC# fresh ic VISA# Exp. Date Atari 400/800/1200 are trademarks of Atari, Inc. Dealer, Distributor, and	Leas in Software	

BASIC TRAINING

by Tom Hudson

With this issue, **ANALOG** begins a new column: **BASIC Training**. This column will concentrate on one or more features of Atari BASIC, while presenting a useful program or subroutine to illustrate the techniques discussed in the column. Readers are invited to send topic suggestions to **BASIC Training**, **ANALOG Computing**, P.O. Box 23, Worcester, MA 01603.

Just a souped-up calculator?

It has been said that computers are nothing more than glorified adding machines. True, computers can't do anything without explicit instructions, but they can do one thing most calculators can't: They can make decisions.

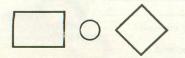
The computer's ability to make decisions is what allows it to crank out hundreds of paychecks one minute and play a championship-level game of chess the next. This article will examine BASIC's decisionmaking statement, "IF."

Go with the flow.

To illustrate some of the concepts presented in this column, I will be using a programming tool known as the FLOWCHART. Some readers may be familiar with flowcharts already, but for those not acquainted with this method, I will briefly summarize the technique.

For our purposes, we will use only three flowchart symbols, shown below.

Figure 1



The leftmost figure, a rectangle, is the general PROCESSING symbol. This symbol will be used to represent most operations performed by the computer.

The center figure, a circle, is the CONNECTOR symbol. It is used, not surprisingly, to show a logic connection between parts of a program.

The rightmost figure, a diamond, is the DECISION symbol. Decisions are what this article is all about. Whenever a decision must be made by the program, the DECISION symbol is used.

In order to see how these flowcharting symbols are used, let's look at a situation we're all familiar with: Making a phone call.

Figure 2



Figure 2 shows a simple flowchart for making a phone call. If you look at the flowchart closely, you will see that it is not very practical. What if there is an

A million laughs

SPARE CHANGE[™] You are the game-happy owner of the Spare Change Arcade. Two fun-loving, but overworked Zerks-the main characters in your most popular game-have broken loose and are trying to retire from the business. You try madly to stop them. If you can get a coin into the juke box, the Zerks get so caught up in the music, they drop everything and start dancing. You also try popping popcorn and making a pay phone ring-which immediately makes the Zerks stop, answer and start a wild con-

versation. If you "win" the game, there are rib tickling cartoons by the Zerks to reward your efforts. It's a game full of sight gags, surprises and comedy. From the best. Brøderbund! For the Apple[®] II/II + /IIe, Atari[®] Computers, and Commodore 64[™] in disk format.

and an endless challenge

score 000070



LODE RUNNER[™] Here's a game that will never stop challenging you. That's because Lode Runner is more than a spellbinding, fastaction game with its 150 different mind-boggling game screens. Lode Runner is also an easy-to-use Game Generator that lets you create your own games. Without any knowledge of programming, you can easily design unique Lode Runnner screens, then bring them to action-packed life. You will maneuver through scene



after scene, running, jumping, drilling passages and outfoxing enemy guards in a secret underground hideaway as you pick up chests of gold stolen from citizens of the Bungeling Empire. There's no end to the thrills, chills and challenge. Of course, it's from Brøderbund! For the Apple® II/II + /Ile; Atari® Computers; Commodore 64[™] (disk and cartridge); VIC-20™ (cartridge); IBM® PC.

Ask your Brøderbund dealer for sneak previews.

Broderbund Sof **Discover the Difference** 17 Paul Drive San Rafael, CA 94903 Apple II, II + , Ile are registered trademarks of Apple Computer, Inc. ATARI 400/800/1200, Commodore 64 and VIC-20 and IBM are trademarks of Atari, Inc., Commodore Electronics, Ltd., and International Business Machines Corporation, respectively.

ATARI SINGS YOUR FAVORITE SONGS!!!

THE Original VOICE BOX Speech Synthesizer by the ALIEN GROUP has received rave reviews: MICRO COMPUTING-"The VOICE BOX injects an endearing personality to your computer. The possibilities are enormous." COMPUTE-"The VOICE BOX offers more human-like tones and does not blank out the screen."

CREATIVE COMPUTING-"English text and phonetic code may be freely intermixed rather than requiring separate modes as is the case without exception with every other speech system. A mode called talking face displays an animated face with impressive lip sync animation."

ANTIC-"There is a great potential for teaching children to spell and an added dimension to games overall. I believe the VOICE BOX is well worth the price tag."

ANALOG-"For ATARI owners who want to add speech to their programs, the Alien Group VOICE BOX is probably the best choice."

POPULAR SCIENCE-"The speech quality is excellent. Besides creating speech, the software has a bit of fun with graphics."

and on the new VOICE BOX II.....

TIME MAGAZINE-"Machine of the Year" "The VOICE BOX by the Alien Group enables an ATARI to say aloud anything typed on its keyboard in any language. It also sings "Amazing Grace" and "When I'm 64" or anything else that anyone wants to teach it.

VOICE BOX II Speech & Singing Synthesizer

To order by mail send a check or money order to the ALIEN GROUP for \$169.

> THE ALIEN GROUP 27 West 23rd Street New York, NY 10010

(212) 741-1770



INCORPORATE THE SINGING HUMAN FACE INTO YOUR PROGRAMS AND GAMES

The New VOICE BOX II for ATARI plugs into the serial port of the ATARI 400/800 with sound coming out of the TV/monitor. 48K DISK is required. It has all of the features of the original VOICE BOX plus many exciting new hardware and software features:
The ability to sing with voice and 3 part music.

- A library of 30 famous songs.
- A comprehensive music system that allows the user to easily enter or modify new songs.
- Software that can convert the bottom two rows of the ATARI keyboard into a piano with a range of $3\frac{1}{2}$ octaves using the shift and control keys.
- Programmable musical sound effects such as tremolo, vibrato, glissando and click track.
- A singing human face with lip-sync animation designed by Jerry White
- A talking or singing ALIEN face with software that allows the user to change the face and 8 mouth patterns as he sees fit.
 The ability to speak with inflection and feeling.
- Can speak in a foreign language with correct foreign spelling as input.
- A talk and spell program by Ron Kramer. Users can program any vocabulary for this spelling game. In fact, this program can even speak in a foreign language like French, where the user must spell the correct word in English, or vice versa.
 GREEN GOBLINS-A talking arcade game by John Wilson.
- Random Sentence Generator—An amusing grammar game that helps teach school children to identify parts of speech and recognize a variety of sentence structures.
- NUMBER SPEAK-A subroutine by Scott Matthews that converts up to a 9 digit number into normal English pronunciation. Ideal for build-

- STUD POKER—A talking poker game by Jerry White.
 The screen never blanks out while talking or singing.
 Singing or speaking subroutines can be incorporated into your programs, requiring as little as 100 bytes of RAM plus 5 bytes for each word.
- Price \$169.00 includes VOICE BOX II and all of the above software.
- Inquire about our discounts for educational institutions.

ALSO AVAILABLE AT LEADING COMPUTER STORES THROUGHOUT THE WORLD.

Atari is a registered trademark of Warner Communications.

answer but the person you want to talk to is not home at the time? It soon becomes obvious that even a simple phone call requires many decisions.

Figure 3

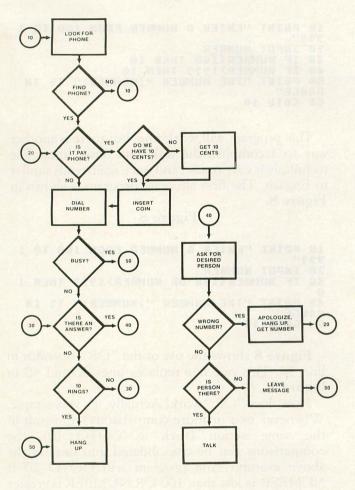


Figure 3 shows a more detailed phone call flowchart which contains 8 decisions. Note that each decision is structured to have a YES or NO answer. For example, the decision "IS IT A PAY PHONE?" has only two possible answers. If the phone is a pay phone, we must have 10 cents to make it operate. If it is not a pay phone, we can go ahead and dial the desired number.

Flowcharts are a valuable tool for outlining a program's vital functions. Unfortunately, most programmers are more excited about actually writing programs than sitting down and figuring them out. I hate to admit this, but I am as guilty as anyone of sitting down and writing programs at the keyboard, neglecting to plan the program out beforehand. The result is usually that a major restructuring of the program is necessary later to resolve unforseen problems. The moral: PLAN your programs—you'll be glad you did.

Decisions, decisions.

As pointed out earlier, even a simple phone call requires that several decisions be made by the caller in order to accomplish the task. It is not unrealistic to say that the normal person probably makes thousands of decisions every day.

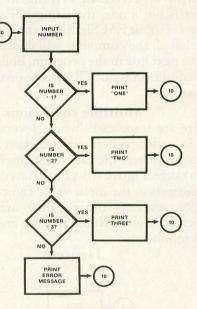
Your computer can make decisions, too, but quite a bit faster than any human. In fact, the ATARI computers, in machine language, can make hundreds of thousands of decisions every second! Of course, BASIC can't work this fast, but you can get the general idea — computers "think" circles around almost any human.

To let you help your computer make decisions, BASIC provides a program statement called "IF/THEN." This statement is incredibly versatile, and has many possible uses, depending on how it is structured. The general format of the IF/THEN statement is:

IF expression THEN (line number

(statement [:statement...]) The best way to learn how the IF/THEN statement is used is to actually try it. Let's start with the simple example shown in the flowchart in **Figure** 4.

Figure 4



This program will accept a number from the keyboard. After accepting the number, three comparisons are made. The first checks the number to see if it equals one. If it does, a message is printed verifying the number and the program branches back to accept another number. If the number is not one, the computer checks to see if the number is a two. If so, an appropriate message is printed and another number accepted. If the number is neither one nor two, a comparison is made to see if the number is a three. If it is, a message is printed and the program branches back to get another number. If the number was not a one, two or three, a message is displayed and another number is accepted. **Figure 5** shows a BASIC program corresponding to the flowchart in **Figure 4.**

Figure 5

10 INPUT NUMBER 20 IF NUMBER=1 THEN PRINT "ONE":GOTO 1 30 IF NUMBER=2 THEN PRINT "THO":GOTO 1 40 IF NUMBER=3 THEN PRINT "THREE":GOTO 10 50 PRINT "NUMBER NOT 1, 2 OR 3--TRY AG AIN":GOTO 10

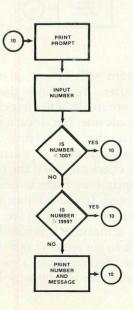
This program shows what is probably the simplest example of the IF/THEN statement. Lines 20, 30 and 40 are the comparison lines. Look at line 20. This line checks to see if the number entered was a one. If the number is equal to one then the program prints the word "ONE" and goes to line 10 to get another number. This comparison code reads almost like English, making the program very easy to understand.

What happens at line 20 if the number is not a one? Inside the computer, the results of comparisons are stored as either a one or zero, the binary number equivalent of TRUE or FALSE. In line 20, if the number is not a one, the computer's decision value will be a zero, or FALSE. Since the IF condition was not satisfied, the computer will continue processing with the next line in the program, line 30. Whenever the IF condition is not TRUE, the program will go to the next line.

Multiple conditions.

There are some cases where several decisions are made in order to perform a certain function. One such case is where the user must enter a number in a certain range. **Figure 6** is a flowchart of such a case. In this illustration the input value can range from 100 to 1999, and any other values are ignored. For simplicity we will assume that we are working with whole numbers.

Figure 6



We can handle this situation in several ways through BASIC. The first and most obvious is to have two separate IF/THEN statements, as shown in Figure 7.

Figure 7

10 PRINT "ENTER A NUMBER FROM 100 TO 1 999" 20 INPUT NUMBER 30 IF NUMBER100 THEN 10 40 IF NUMBER>1999 THEN 10 50 PRINT "THE NUMBER ";NUMBER;" IS IN RANGE" 60 GOTO 10

This program will work fine, but there is another way to accomplish the task with fewer lines. The technique is easy to use, and once again reads similar to English. The first alternate program is shown in **Figure 8.**

Figure 8

10 PRINT "ENTER A NUMBER FROM 100 TO 1 999" 20 INPUT NUMBER 30 IF NUMBER<100 OR NUMBER>1999 THEN 1 0 40 PRINT "THE NUMBER ";NUMBER;" IS IN RANGE" 50 GOTO 10

Figure 8 shows the use of the "OR" operator in line 30. This one line replaces lines 30 and 40 in Figure 7.

How does "OR" work? Actually, it's very simple. Whenever two or more comparisons will result in the same action (such as GOTO 10), the comparisons can be consolidated into one. In the above example, the program will GOTO 10 if NUMBER is less than 100 OR NUMBER is greater than 1999.

The "OR" operator will result in a TRUE result if any condition in the IF/THEN statement is TRUE.

The comparison we made in the above example branched to line 10 if the number was out of the specified range. Another way to program the above test would be to see if the number is INSIDE the specified range. The flowchart for such a test is shown in **Figure 9**, and the BASIC code in **Figure 10**.



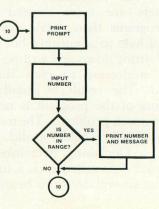


Figure 10

10 PRINT "ENTER A NUMBER FROM 100 TO 1 999" 20 INPUT NUMBER 30 IF NUMBER>=100 AND NUMBER<=1999 THE N PRINT "THE NUMBER ";NUMBER;" IS IN R ANGE" 40 GOTO 10

Looking at Figure 10, you will notice the user of the "AND" operator in Line 30. Unlike the "OR" operator, ALL conditions in a multiple comparison MUST be TRUE.. For example, if the number entered is 5, it satisfies NUMBER<=1999 but does not satisfy NUMBER>=100. Since the AND operator requires that both conditions be TRUE, the final result is that the IF statement is FALSE, and the program falls through to line 40. If the number entered is 540, it satisfies both NUMBER>=100 AND NUMBER<=1999, so the "in range" message will be printed. After the message is printed, the program continues to line 40, where the GOTO sends the program to line 10.

In this particular case, the AND operator saves us an additional line, with the program only using 4 lines total.

ON-ward and upward.

Many programs give the user several choices as to what the computer is to do. The list of options is usually referred to as a MENU. "Menu-driven" programs provide ease of use for people who are not familiar with computers.

Programming menu structures is very easy using the IF/THEN statement **Figure 11** shows the flowchart for a simple three-choice menu.

Figure 11

Now that we have covered IF/THEN statements, writing this routine in BASIC should be easy. Figure 12 shows one of the ways this flowchart can be handled in BASIC.

Figure 12

PRINT "WHAT DO YOU WANT TO DO?" 18 20 PRINT CALCULATE 2+2" SAY 'HELLO'" DO NOTHING" 30 ... 1. 40 2. PRINT 50 ... 3. 60 "ENTER THE NUMBER YOU WANT" "AND PRESS RETURN." 70 PRINT 80 PRINT INPUT NUMBER 90 NUMBER=1 NUMBER=2 NUMBER=3 100 IF THEN THEN THEN 1000 IF 2000 110 TF 120 PRINT "00P5 TRY AGAIN!" 130 140 PRINT 150 GOTO 10 1000 PRINT "2+2 = 4 ... 1010 GOTO 10 2000 PRINT "HELLO!" 2010 GOTO 10 3000 PRINT "O.K." 3010 GOTO 10

Three IF/THEN statements are all that are needed for this simple application, but let's consider what could happen with other circumstances. What if there were 20 choices instead of only three? Using the IF/THEN technique would require 20 lines of code for a simple menu! Surely there must be a better way, right? Luckily for us, ATARI BASIC contains two handy statements, ON/GOTO and ON/GOSUB. These statements are essentially a series of IF/THEN statements wrapped into a single statement. Let's take a close look at how they work.

The format of the ON/GOTO and ON/GOSUB statements is as follows:

ON expression (GOTO) lineno [,lineno...]

(GOSUB)

The interesting thing about the ON/ statements is that, depending on the value of the expression, they will automatically GOTO or GOSUB the corresponding line in the line number list. If the expression evaluates to 1, the program will GOTO/GOSUB the first line number. If the expression evaluates to 2, the program will pass control to the second line number in the list, and so on. If the expression evaluates to 0 or is larger than the number of line numbers in the list, the program will fall through to the next statement in the program after the ON statement.

The ON/GOTO statement is perfectly suited for menu applications, especially when many selections are available. **Figure 13** shows the program from **Figure 12** which has been modified to use the ON/GOTO statement.

Figure 13

10 PRINT "WHAT DO YOU WANT TO DO?"

```
20 PRINT
        PRINT "
                                        1. CALCULATE 2+2"
2. SAY 'HELLO'"
3. DO NOTHING"
30
 40
        PRINT "
                          ....
50
        PRINT
        PRINT
 60
       PRINT "ENTER THE NUMBER YOU WANT"
PRINT "AND PRESS RETURN."
 78
 80
 90 INPUT NUMBER

      30 INPUT NUMBER

      100 ON NUMBER GOTO 1000,2000,3000

      110 PRINT "00P5 -- TRY AGAIN!"

      120 PRINT

      130 GOTO 10

      1000 PRINT "2+2 = 4"

      1010 GOTO 10

      2000 PRINT "HELLO!"

      2010 IP

2010 GOTO 10
3000 PRINT "O.K."
 3010 GOTO 10
```

As you can see, lines 100, 110 and 120 in **Figure** 12 have been replaced by line 100 in **Figure** 13. If NUMBER is 1, control passes to line 1000; if it is 2, control passes to line 2000; and if it is 3, control goes to line 3000. If NUMBER was not 1, 2 or 3, control passes to line 110, where the error message is printed.

It is easy to imagine how much memory (and typing!) can be saved by using the ON/GOTO statement whenever possible.


Next issue we'll look at non-relational and string comparisons and apply all we've learned with a program that gives Atari BASIC a PRINT USING capability. Until then, try to apply some of the concepts we've already covered in your own programs.





DECISIONS...DECISIONS 48K disk incl. ship. \$37.50 YOU MAY ORDER DIRECT. SEND CHECK OR MONEY ORDER TO-





Outsmart your computer.

Show your computer who's boss. Earn its respect. With a Datamost book.

No matter what age or ability level you're at, we have the right book that talks just to you. And your computer. Whether you own an Apple.* An Atari.* Or just about any brand.

All our books are incredibly easy to understand.

Which will make it incredibly easy to understand your computer.

What If You're Scared Of Books About Computers?

Don't be.

Our books are written in friendly, familiar American English. Highlighted with cartoons. And illustrations. So they're fun to read. As well as educational.

And there's over 30 books to choose from. Basic computer learning books to programming books to coloring books.

You won't be bombarded with complicated programming routines until you're ready for

complicated programming routines. And no funny technical talk until you've reached the level where you don't think it's funny. We'll tell you what you need to know.

And then, when that's understood, you can take the next step toward outsmarting your computer.

Before You Spend Big Bucks On A Computer, Spend Little Bucks.

Once you've decided, kind of, almost, nearly, what type of computer you think you'd like to buy, buy a Datamost book.

It'll help you understand the Atari or the Commodore* or the Apple of your eye.

Before you spend a lot of money. Before you take your computer home.

You'll make a better purchase decision. Because you'll understand what you're doing. And what you and your computer can do together.

So there won't be any misunderstandings to ruin your new relationship.

How To Get The Most Out Of Your Computer. Get the most out of our minds.

W TU WRITE A

Datamost books for every computer. Everybody. Every level. Pretty smart, huh?

Datamost, Inc., 8943 Fullbright Ave., Chatsworth, CA 91311, (213) 709-1202 *Atari is a trademark of Atari Computer.*Apple is a trademark of Apple Computer. *Commodore 64 is a trademark of Commodore Business Machines, Inc.

he most out of ou

HOW TO WRITE AN IBM-PC



TRANSPORTING ATARI COMPUTER PROGRAMS TO THE 5200

by Claus Buchholz

When Atari designed the 5200 "Supersystem" as a successor to the aging 2600 VCS, they made use of the state-of-the-art hardware they put into their 400/800 home computers. As a result, the systems are quite similar. The differences are great enough, however, that transporting programs from one system to the other requires some effort.

The 5200 is a single-board machine with four controller jacks, a cartridge slot, an I/O expansion connector and a power/RF cable. It shares the same VLSI chips with the 400/800, except for the 6520 PIA (joystick/parallel I/O ports). The other chips (ANTIC, GTIA, POKEY and the 6502 CPU) are in the 5200, although some of their registers are in different memory locations than those in the 400/800. Also, some of the registers serve slightly different purposes. **Figure 1** is a block diagram of the 5200. Let's look at each section of the hardware in turn.

When a specific register is mentioned in the article, the name is taken from the Hardware Manual in the 400/800 Technical Reference Notes. With the exceptions listed in this article, the Hardware Manual applies also to the 5200.

6502 CPU.

Although it is a standard 6502 from the programmer's view, Atari has reworked this chip to save four support chips. Those four chips mediate access of the system bus by the 6502B and ANTIC in the 400/800, but that function is built into the 6502C in the 5200. Atari also uses the 6502C in the new XL series of computers.

16K RAM.

The 5200 contains 16K bytes of RAM addressed from \$0000 to \$3FFF, just as in an unexpanded 400. The memory circuit is nearly identical to that in the 400, except it uses 4516s, a 5V-only version of the 4116 16K-bit dynamic RAM.

The 5200 monitor program reserves locations \$0000 through \$0018 and \$0200 through \$021B for shadows and RAM vectors. And, of course, page \$01 is reserved for the 6502 stack. The rest of the RAM is available to the cartridge program.

ANTIC.

This is the same ANTIC chip used in the 400/800. Since ANTIC shares the address bus with the CPU and has no chip select input, its registers reside in the same place in the 5200's memory as in the 400/800's, page \$D4.

The 5200 has no System Reset key, so bit 5 of NMIST is useless and the 5200's interrupt handler ignores it.

GTIA.

The GTIA and its registers perform the same functions in the 5200 and 400/800, except as noted below. The registers, however, appear at page \$C0 in the 5200's memory, not at \$D0 as in the 400/800.

The trigger inputs, TRIGO through TRIG3, are wired to the controller ports, one to a port. The bottom button on either side of the leftmost controller zeroes the TRIGO register when pressed, and likewise for the other ports.

The bits in CONSOL, the 400/800's console switch port (START, OPTION, SELECT and speaker), are used as outputs in the 5200, Bit 3, the 400/800's

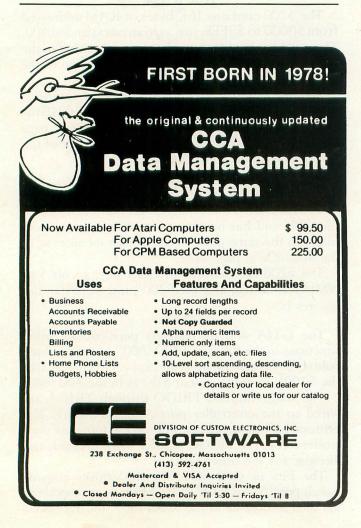
speaker control, can still be toggled in the 5200 to produce sounds through the TV speaker. Bit 2 controls the pots in the joystick controllers. It must be set high to enable the pots.

Bits 1 and 0 select which controller port is to be active at one time. 00 selects port #1 (the leftmost), 01 selects #2, 10 selects #3, and 11 selects #4. The trigger buttons and pots are independent of this selection; it applies only to the keypads and top side buttons on the controllers.

POKEY.

POKEY's registers are all addressed at page \$EB in the 5200 as opposed to \$D2 in the 400/800. Its functions are unchanged, however, except for two.

The eight pot inputs used for paddles in the 400/800 are wired to the 5200's controller ports, two to a port. Each controller has an analog joystick, using one port to sense horizontal position and a second pot for vertical position. The even pots (POTO-POT6) give the horizontal positions of range from 1 to 228; the maximum readings are to the right for the horizontal pot and at the bottom for the vertical pot. **Figure 2** shows the pinout for the 5200 controllers.



The keyboard scanning lines in the 400/800 are used in the 5200 to read the keypad keys to the one controller that is selected by bits 1 and 0 in CONSOL. Only four lines are used, though, so only bits 1 through 4 of KBCODE are valid. **Table 1** gives the keycode for each key on the controller. The top side buttons on the selected controller act like the 400/800 shift keys and also cause a BREAK-key interrupt, if that's enabled. Bit 0 of SKCTL, the debounce enable bit, need not be set in the 5200.

M	Table 1. Keypad C	odes.
Key	KBCODE bits 4-1	Keypad code
none	0000	\$FF
#	0001	\$OB
0	0010	\$00
*	0011	\$0A
Reset	0100	\$OE
9	0101	\$09
8	0110	\$08
7	0111	\$07
Pause	1000	\$OD
6	1001	\$06
5	1010	
4	1011	\$04
Start	1100	
3	1101	\$03
2	1110	\$02
1	1111	\$01
ol dina	single board machine	

POKEY's serial I/O lines are unused in the 5200, but they are wired to the I/O expansion connector, an edge connector hidden behind a small door in the rear of the 5200. This connector allows for more hardware registers addressed at page \$EO, and for peripherals using the serial port. See **Figure 3** for the pinout of this connector. Its existence demonstrates Atari's original plans to expand the 5200 system.

ROM.

The 5200 has a 2K ROM on board which holds the character set and monitor program. The character set, which is an exact copy of the 400/800's set, resides at pages \$F8 through \$FB, and the monitor sits at \$FC through \$FF.

The cartridge ROM can be 32K bytes long and resides in memory from \$4000 to \$BFFF. **Figure 4** shows the pinout of the cartridge slot. The two interlock connectors are wired together on a cartridge board. The 5200 uses this as a switch for the cartridge's power connections and as a Reset signal. Therefore, a cartridge may be safely removed or inserted while the 5200 is powered on.

PAGE 61

The 5200 monitor program.

The 1K monitor program in ROM has three functions: (1) to initialize the system before running the cartridge program, (2) to service interrupts as they occur, and (3) to maintain shadows of some important hardware registers. Recall that the 400/800 Operating System is 10K bytes long and performs the above functions. It also provides peripheral handlers, predefined graphics modes, a screen editor, and floating-point math routines. Those utilities do not exist in the 5200.

Table 2 shows the RAM locations used by themonitor for shadows and RAM vectors.

Table 2. 5200 Monitor RAM Locations.Page Zero Locations

	\$00	Shadow for IRQEN
	\$01	Real time clock (high byte)
	\$02	Real time clock (low byte)
	\$03	Critical code flag (if non-zero, VBI
		routine is abbreviated)
	\$04	Attract mode timer/flag
	\$05	Shadow for DLISTL
	\$06	Shadow for DLISTH
	\$07	Shadow for DMACTL
\$0	8-\$10	Shadows for COLPMO through
		COLBK
\$1	1-\$18	Shadows for POTO through POT7
		Page Two Vectors
	\$200	Immediate IRQ vector
	\$202	Immediate VBI vector
	\$204	Deferred VBI vector
	\$206	DLI vector
	\$208	Keyboard IRQ vector
	\$20A	Keypad routine continuation vector
	\$20C	BREAK key IRQ vector
	\$20E	BRK instruction IRQ vector
	\$210	Serial Input Data Ready IRQ vector
	\$212	Serial Output Data Needed IRQ
		vector
	\$214	Serial Output Finished IRQ vector
	\$216	POKEY Timer 1 IRQ vector
	\$218	POKEY Timer 2 IRQ vector
	\$21A	POKEY Timer 4 IRQ vector
2		

Upon Reset, the 6502 vectors through \$FFFC to the initialization routine. This routine performs the following sequence:

1. Disable maskable interrupts, clear the 6502 decimal flag, and set the stack pointer to \$01FF.

2. If the cartridge address \$BFFD contains \$FF, then jump immediately through the vector at \$BFFE (diagnostic cartridge).

3. Zero all hardware registers and page \$00,

set CHBASE to point to the character set at \$F8, and initialize the first six RAM vectors starting at \$0200.

4. Set up the Atari logo rainbow display. The cartridge title (20 characters) and copyright year (2 characters) in ANTIC mode 7 display code are taken from cartridge addresses \$BFE8 through \$BFFD.

5. Enable VBI (Vertical Blank Interrupt) and DLI (Display List Interrupt), and enable key scan.

6. Wait four seconds, then jump through the vector at \$BFFE to the cartridge program.

When the 6502 receives a non-maskable interrupt (NMI), it vectors through \$FFFA to the NMI handler. The following steps take place:

1. Check NMIST and strobe NMIRES to reset the interrupt status.

2. If a DLI is pending, jump through the DLI vector (initialized to point to the rainbow effect routine).

3. If a VBI is pending, jump through the immediate VBI vector (initialized to point to the VBI routine).

4. Else, return from the interrupt (no System Reset).

A cartridge program can change these vectors to point to its own DLI and VBI routines, if it must. The default VBI routine takes the following action:

1. Push A, X, and Y onto the stack, increment the real time clock, and update the attract mode timer.

2. If the critical code flag byte is non-zero, then pop Y, X, and A from the stack and return from the interrupt.

3. Update DLISTL, DLISTH, and DMACTL from their shadows.

4. Maintain the attract mode flag and update the GTIA color registers from their shadows.

5. Update the pot shadows from POTO through POT7, and strobe POTGO to start another pot scan.

6. Jump through the deferred VBI vector (initialized to point to the end-of-interrupt routine, which pops Y, X, and A, and returns from the interrupt).

If maskable interrupts (IRQs) are enabled and one is received, the 6502 vectors through \$FFFE to an instruction which jumps through the immediate IRQ vector. That vector is initialized to point to the IRQ routine, which performs the following tasks:

1. Push A and check IRQST.

2. For each of the 8 bits in IRQST, check for a pending interrupt. If found, then clear and status bit, update IRQEN from its shadow, and

jump through the appropriate IRQ vector.

3. If no interrupt found, then push X and check for a BRK instruction interrupt. If found, then jump through the BRK instruction IRQ vector.

4. Else, pop X and A and return from the interrupt.

The only IRQ vector that is initialized is the keyboard IRQ vector, which points to the keypad read routine. That routine does the following:

1. Push X and Y.

2. Read KBCODE and mask bits 1 through 4.

3. Convert to the keypad code given in **Table** 1, leaving that code in A.

4. Jump through the keypad routine continuation vector (initialized to point to the endof-interrupt routine).

Comparing the 5200 monitor's vectors to the 400/800's OS vectors, we see that Atari paid no attention to compatibility between the two. This further complicates the task of converting a program from one system to the other.

Transportability.

It would not be difficult, given the information in this article, to write a program in two versions, one for the 400/800 and another for the 5200. Nor would it be difficult, given the source code, to convert a finished program from the 5200 to the 400/800. The reverse is more difficult if the program takes advantage of special features in the 400/800 OS. Otherwise, the only task, aside from redefining some addresses, is to convert the keyboard/joystick input routines from one system to the other.

I acquired the information in this article by dissecting a 5200 and disassembling its ROM. The 400/800 schematics in the Hardware Manual were quite helpful. It is interesting to note the differences between the two machines and to guess Atari's motives for the design differences. But the similarities grossly outweigh the differences, so that a 5200 program can be developed and almost entirely debugged before testing on a 5200. With the addition of an EPROM burner, a 400/800 can be a powerful development system for 5200 programs. An adventuresome hacker can even bypass the EPROM by putting dual-port RAM on the cartridge board and downloading programs from the 400/800 development system into the 5200 for testing. □

(See charts on next page.)



A.N.A.L.O.G. COMPUTING

PAGE 63

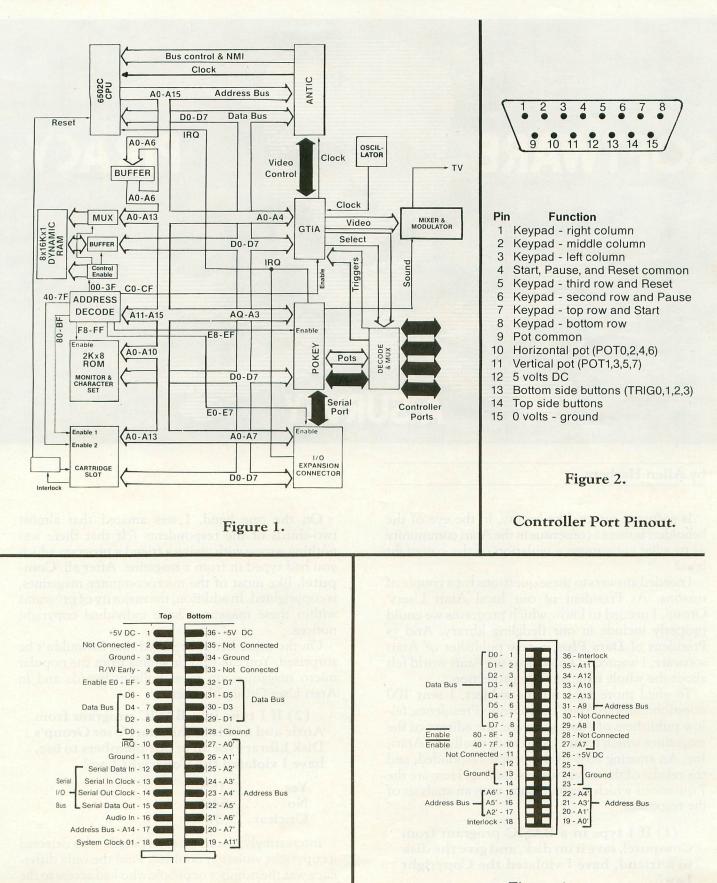



Figure 3.

I/O Expansion Connector

Figure 4.

5200 Cartridge Slot



by Allen Harberg

Is software piracy, like beauty, in the eye of the beholder? Is there a consensus in the Atari community as to what constitutes a violation of the copyright laws?

I needed answers to these questions for a couple of reasons. As President of our local Atari Users' Group, I needed to know which programs we could properly include in our fledgling library. And as President of **Data Plus**, a new publisher of Atari software, I wanted to know how the Atari world felt about the whole issue of copy protection.

To shed more light on the subject, I sent 100 questionnaires to Atari User Group Presidents, fellow publishers of Atari software, the editors of the magazines which feature Atari and, finally, to Atari, Inc. An amazing 78% of the people responded, and the results of the survey are fascinating. Here are the 7 questions which I asked, along with an analysis of the responses:

(1) If I type in a BASIC program from Compute!, save it on disk, and give the disk to a friend, have I violated the Copyright Law?

Yes						.9%	
						62%	
Unc	1	e	a	r		29%	

On the one hand, I was amazed that almost two-thirds of the respondents felt that there was nothing wrong with giving a friend a program which you had typed in from a magazine. After all, **Compute!**, like most of the microcomputer magazines, is copyrighted. In addition, the majority of programs within these magazines have individual copyright notices.

On the other hand, I realized that I shouldn't be surprised. You can find programs from the popular micro magazines on most bulletin boards and in Atari User Group libraries.

(2) If I type in a BASIC program from Antic and add it to the Atari User Group's Disk Library for all of our members to use, have I violated the Copyright Law?

Yes15%
No54%
Unclear31%

Interestingly, the number of people who detected a copyright violation doubled. And the only difference was the number of people who had access to the program. Evidently, a number of people believe that small give-aways are okay, but you run into trouble when your volume increases. Almost one third of the respondents continue to be unclear about the legality of swapping programs which were typed in from magazines.

(3) If I buy the Disk Version of Softside and give one of its BASIC programs to a friend, have I violated the Copyright Law?

Yes......45% No.....16% Unclear...39%

While a lot of people remained uncertain, a number of people "got religious" when they thought about the Disk Versions which some magazines provide. Unfortunately, there are 2 differences between this question and question #2. First, the consumer didn't type in the program; they received it on disk. Second, **Softside** includes a program on their Disk Version whose listing does not appear in the magazine. Despite this complication, people seem to have more respect for the copyright status of programs which they receive on an electronic medium.

(4) If I buy the Disk Version of ANALOG Computing and add it to the Atari Users Group's library for all of our members to use, have I violated the Copyright Law? Yes......55% No.....31% Unclear...14%

The good news is that most people have a 'clear' answer to this question. The bad news is that there is no consensus as to what that answer should be!

Almost one third of the respondents feel that it is okay to move **ANALOG Computing**'s Disk Version directly into their club library...despite the copyright notice in the magazine and in a large portion of the individual programs contained on the disk. More than half of the people feel that it is improper to distribute these programs through the club.

(5) If I buy a copy of Byte and lend the magazine to a friend, have I violated the Copyright Law?

Yes.....0% No.....77% Unclear...23%

While I was happy to see that nobody considered this to be a copyright violation, I was truly surprised to learn that nearly one quarter of the respondents weren't sure. I'll bet that **Byte** sends thousands of

A LIFETIME OF DISCOVERY **BEGINS WITH ATARI COMPUTERS** RANA 1000 DISK DRIVE 600 XL C 1050 Drive CALL 800 XI 1025 Printer Single/Double Density Drive \$CALL 000 1400XI L 1020 Color Printer Atari DOS \$CALL 1450XL L 1027 Printer Double Density Software \$CALL 1010 Recorder TRAK AT DISK DRIVE ATARI - 3rd Party Software ALL BRANDS - CALL Single Density AT-D1 \$CALL Double Density AT-D2 SCALL GENERIC DISKS Atari DOS SCALL Double Density Software \$CALL GENERIC 100% DEFECT-FREE/GUARANTEED MINI-FLOPPY DISKS Diskettes (1 Box Min.) - 10 per box PRINTERS SS/SD SS/DD DD/DD Gemini STX-80 (80 Column Thermal) \$169.00 1 or 2 Boxes 17.49/box 20.99 14.99/box Gemini 10X Printer (80 Column) 299.00 3 - 9 Boxes 19.99 13.99/box 15.99/box Gemini 15 Printer (136 Column) 399.00 10+ Boxes 18.99 13.49/box 14.99/box Silver-Reed EXP 500 Daisy Wheel Printer (80 Column) 399.00 Epson RX-80 (80 Column) Dot Matrix 359.00 Bulk Diskettes with Sleeves - Price Per Disk Epson FX-80 (80 Column) Dot Matrix 555.00 Epson FX-100 (136 Column) Dot Matrix 749.00 SS/SD SS/DD DD/DD Prowriter 8510 AP 375.00 10 - 29 1.99 1.39 1.59 Gorilla/Banana Printer (80 Column) 199.00 1.89 30 - 99 1.29 1.49 MPP-1100 Parallel Printer Interface (Eliminate need for Atari 850) 79.00 100+ 1.79 1.25 1.45 MONITORS TO ORDER CALL TOLL FREE: 1-800-824-7506 Gorilla" Hi Res 12" Non-Glare Green Screen \$ 89.00 COMPUTER CREATIONS, Inc. Amdek Video 300 Green Screen 130.00 MC P.O. Box 292467 VISA Amdek Video 300A Amber Screen 144.00 Amdek Color-I Screen 280.00 Dayton, Ohio 45429 COD. Monitor Cable 15.00 For Information Call: (513) 294-2002 (Add \$2.50) (Or to order in Ohio) MODEMS All Orders Add \$3.00 Shipping and Handling. Ohio residents add 6% for sales tax. MPP-1000 Modem \$169.00 ASK FOR OUR FREE CATALOG Signalman Mark II Modem 69.00

ISSUE 15

subscriptions to university-, business-, and publiclibraries for the sole purpose of allowing them to lend the magazine to their 'friends.' Most authorities are in agreement that there is no violation of the law here.

(6) If I buy a copy of Micro and make a photocopy of an article for a friend, have I violated the Copyright Law?

Yes54%
No16%
Unclear30%

Photocopying of copyrighted magazine articles was a major problem in the early sixties, one which received as much attention as the 'software piracy' issue receives today. At that time, the question was asked, "How could the small-sized, small-circulation, high-priced journals survive if libraries had photocopy machines?" Rarely will you find a photocopy machine in a public library which does not have a summary of the Copyright Law nearby.

The Copyright Law states that you have the right to make a personal copy of a copyrighted article; you do not have the right to give that photocopy to a friend.

(7) In their normal, day-to-day activities, do Atari User Groups violate the Copyright Laws?

All the time	.0%
Most groups do; some don't	
Some groups do; most don't	46%
Never knowingly	16%

Statistically, you'd have to call it a tie. Most people believe that a lot of Atari User Groups spend a lot of their energy swapping copyrighted code.

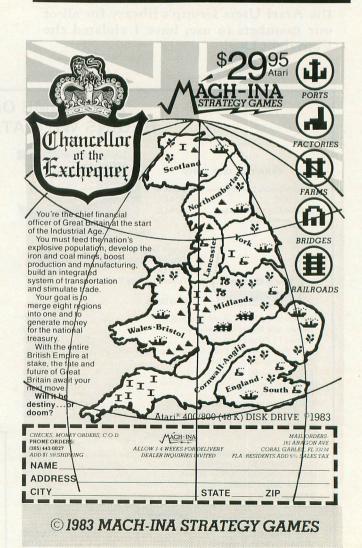
I hope they're wrong. User Groups who overtly exchange copyrighted programs are leaving themselves extremely vulnerable to prosecution. And anyone who has followed the way in which Warner Communications, Atari's parent company, addressed the issue of pirated videotapes would realize that Warner has no sense of humor when it comes to people stealing their products.

Some of the survey results don't pop out at you when you examine the raw data. For example, in analyzing the survey results, I found a strong correlalation between:

- People who felt that the situations described in questions 1-4 did not constitute violations of the copyright law, and
- People who gave the Atari User Groups a clean bill of health

Essentially, people who took the 'see no evil' approach to software piracy were consistent in their perceptions. I received a response from Atari, Inc. More specifically, I received a response from an employee from Atari, who pointed out in no uncertain terms that he was expressing his own feelings and not those of his employer. Understandably, his response reflected the conservative attitude which Atari takes in the field of software piracy.


I continue to be amazed by the tenacity of the pirates. There are software publishers who market disks which contain 500 unformatted disk sectors. To make an illegal copy of such a disk, you would have to search a sea of unformatted sectors to find a single sector of binary zeroes. Yet I know that there are individuals who will spend untold hours listening to their drives make the most horrifying sound imaginable while they search for an oasis in a desert of unformatted tracks. Eight hours and 1000 I/O errors later, they've created a back-up of a program which retails for a \$29.95! I guess that using leisure time effectively, like beauty, is in the eye of the beholder. \Box



NEW! For Your Atari Computer TRS 80 Color, I, III, 4 or Apple Computer









Over 1000 Programs with Full Time Audio Narration, Pictures & Text! **Interactive Tutorial Programs**

selection of low cost microcomputer courseware. Well, do you want to learn Physics, Psychology, or Philosophy? Accounting or Auto Mechanics? Sociology, Supervision or Statistics? Economics or Electronics? How about English as a Second Language? Would you like to teach your children Math or Reading? If you do, then we have the educational programs for you-and at affordable prices.

It's true there aren't many companies that offer full-length courses in subjects other than reading and arithmetic, and what is offered seems to be drills, tests, games, or simulations. What you really want is a course that covers the subject with, say, 16 full-length lessons called tutorial programs, where you interact with an expert programmer backed by a staff of experts. That's exactly what we have.

Is there something wrong with our software? Well, we don't ask you to enter your name so we can drop it into some later text. We don't ask you to type in your answer and refuse to accept it if it's not spelled just right. And, we don't branch around a lot when you make an error. Our programs simply let you know if you're wrong by proceeding only when you select the right multiple-choice answer

This proven learning-by-positive-reinforcement method lets you proceed quickly and smoothly through the programs, without a lot of cute tricks. But, if you're a devoted computerist or game freak you may be disappointed at the lack of motion in most of the pictures, or our special visual effects. We have some dandies, like the mushroom cloud that rises over Hiroshima in our History series, but your learning is not distracted by needless special effects.

OVER 1000 PROGRAMS

We have 64 courses of 16 half-hour programs: 1024 programs! All are easy-reading, upper- and lower-case. All are in color. All are illustrated by frequent graphics composed of special and regular characters. And, best of all, every frame of every program is accompanied by high-quality, full-time audio narration by professional voice talent. David Stanton, James Mathers, Pam Barrymore. Recorded and played back, not synthesized or digitized!

- All along you've heard there isn't much of a If your child is having trouble with Reading or Math, or if he or she is exceptional, and could benefit from professionally programmed lessons or courses, then you need our educational programs for your Atari, Apple, or TRS 80 to help your child.
 - If you want to build your math skills, we have programs on Numbers and their meanings, Addition, Subtraction, Multiplication, Division, Fractions, Decimals, Percents, Angles, Graphs, Word Problems, Algebra, Statistics. There are ten series in all, 160 math programs. Again, all with color, pictures, and a friendly tutor's voice-all the time
 - If your verbal skills need polishing, try our Talk & Teach programs on the alphabet, spelling skills, and every level of vocabulary; Sight Words or Learn by Phonics; develop Reading Comprehension skills from stories and articles. There's even a series on the Great Classics.
 - -For self-development, try a 16-program course in Economics or Psychology. Or Supervision, Sociology, Counseling (Personal, School, or Employee), Writing, Business, Philosophy, Government, World History, U.S. History, or Accounting

Office Skills-Statistics-First Aid/Safety

Economics-Business-Accounting-Psychology

And Many More!

Co

Re

Ma

Co

His

Alc

Sp Go -For vocational skills, study our 16-program courses in Electronics, Fluid Power, Auto Mechanics, Shop, Carpentry, Construction, Meat Processing, Military Skills (64 programs), and there are many more


There are 832 programs for your Atari, Apple and TRS 80 Mod I/III/4 and 160 for the Color Computer. Send for a free catalog.

Would you like to do something more than play games on your computer? Tired of squeaks and robotics and want to hear a human voice? Do you want to further your education or help your children along in theirs? Now you can. For just \$8.80, we'll send you one cassette with 2 programs from the course of your choice, 100% guaranteed to work in your Atari, Apple, or TRS 80 computer, and you can try us out. Better yet, get one full course of 16 programs on 8 cassettes for only \$59.90. Atari Master Cartridge, \$9.95; Apple T/T Board, \$99.00; and T/T Player, \$79.00. That's less than books and tuition for most college classes. And we offer a 10 day, 100% exchange allowance. Does your alma mater? Send us your check, or call us at 1-800-654-3871 with your Visa/Master Card number. We'll send your educational software pre-paid. Please allow 15 days delivery. Or see your computer dealer. He may have some of our courses in stock. You've got nothing to lose but your games!

	We're Your Education	nal Software Source.
ourse	No. of Programs	For your Atari 400/600/800/1200, you will
eading	256	need the Atari cassette recorder and the Dorsett
athematics	128	4001 Educational Master Cartridge, \$9.95. For
omprehension	48	your Apple II, you will need the Dorsett M402
story	32	T/T plug-in board, \$99.00, and the M401 stereo
gebra	16	cassette player, \$79.00. All programs listed are
pelling	16	available for TRS 80, I, III, 4, which require the
overnment	16	M203 speaker converter, \$99.00, and 401
	in each of the following: ectronics-Health Services	stereo cassette player, \$79.00.

Send for a catalog of over 1000 programs for Atari, TRS 80, Apple, etc.





Craftsmen Need Precision Tools ... Programmers! Demand Precision Software!

BASIC XL has twice the speed and twice the power of Atari® BASIC. And yet, as befits a fine craftsman's tool, BASIC XL is even easier to use and more dependable, while including such outstanding major additions as structured programming, string arrays, programming aids, enhanced graphics, and business capabilities.

Atari BASIC is a good starting point. We should know. We wrote it in 1978. Buy BASIC XL. Take advantage of five more years of experience!

So, prepare yourself for some exploration into imaginative programming with BASIC XL! Cartridge, excellent tutorial, reference manual...\$99.



Functional, honest, and beautiful describe the simple lines of a craftsman's tools. For the jeweler these tools are an extension of the human hand to better execute complex designs. For you, the programmer, Precision Software tools keep complications out of your programming while allowing you to produce intricate programs.



see the	e complete collection of OSS
Precision	Software [™] tools!
MAC/65:	The fastest 6502 macro assembler/editor package on cartridge \$99.
BUG/65:	A powerful debugger. On disk, with $OS/A+$ \$35.
C/65:	The first native mode "small c" compiler for Atari and Apple® computers. On disk\$80.
ACTION !:	The fastest, small computer language ever. A feature-packed cartridge at only\$99.

ATARI and APPLE II, are trademarks of Atari, Inc. and Apple Computer, Inc., respectively, MAC/65, BUG/65, C/65, BASIC XL, OS/A+, and OSS PRECISION SOFTWARE™ are trademarks of O.S.S. INC. ACTION! is a trademark of Action Computer Products.

CROSSWORD MAGIC A GAME DESIGNED TO GET YOU DOWN (AND ACROSS)

What's a five-letter word meaning report? The capital of a Baltic country, 6 letters, starts with W? If these questions get you thinking, you've obviously got the crossword bug. There is no cure, but Crossword Magic, from Softsmith™ Corporation, is just the treatment the doctor ordered. It is a challenging, intelligent game that will help you improve your vocabulary while you're having fun.

With Crossword Magic, you create your own puzzles to challenge your friends. First you choose a topic; then you enter words using the keyboard. Crossword Magic automatically fits the common letters together to form a familiar crossword grid. If there is no opening for the word you enter, the program saves it and fits it in later. Next comes the fun. After the puzzle is full, Crossword Magic prompts you for a clue to go with each word. Make your clues as obscure, humorous or serious as you want. You can save the puzzle and clues on disk for later play on the screen, or have them printed out to send to friends.

Crossword Magic runs on the Apple® II, II + and IIe; Franklin Ace™ and Atari 800® computers with 48K RAM. A disk drive is required; printer is optional.

More than just a game, Crossword Magic is also an excellent educational tool for helping children of all ages improve their spelling and vocabulary skills. It is one of the programs in the Softsmith library of quality software — the largest library of programs under one brand name. Softsmith has the most thoroughly tested, refined and clearly documented brand of personal computer software you can buy. You can depend on Softsmith programs for Education, Home Management, Entertainment, Word Processing, Business, Communications and Programming. And we back them with our Toll-Free customer service number.

Ask for Softsmith brand software wherever computers or software are sold. Or call us Toll-Free at (800) 341-4000 for the name and location of the dealer nearest you.

Dealer inquiries are invited.

Apple II, II + , and IIe are registered trademarks of Apple Computers, Inc. Franklin Ace is a trademark of Franklin Computer Corp. Atari 800 is a registered trademark of Atari, Inc.



KNIGHTS AND CHALICES



24K Cassette 32K Disk

by Bruce Willard

Chalices

Your King has been robbed by an evil Sorcerer of his Magic Chalice and, as a further insult, locked out of his own castle.

You are selected as his favorite Lord (or Lady) to retrieve the Chalice and the key to open his castle gates.

There are many obstacles in your path. Dragons, enemy archers, a troll, lakes and lava pools abound, not to mention the Evil Sorcerer himself. Of course there are also objects to aid your search, such as swords, a bow and arrow, and a magic necklace. However, you must have the right defense for the danger threatening you.

In the One Player game, your objective is to obtain the Magic Chalice and castle key while being delayed as little as possible by the dangers awaiting you. Then you must return to the castle where you will receive a Coat of Arms appropriate to your efforts.

In the Two Player game, you must find the Magic Chalice and key and return to your Castle before your opponent. If you should run into something nasty without the proper protection, you will lose a number of turns or be transported. An enemy archer will send you to the beginning of the screen you are on, and the Evil Sorcerer will send you to his abode at the corner of the screen.

There are two methods of using the joystick. The first, advised for more accurate movement and when first playing the game, is to move your joystick in the direction you wish to travel. Your Knight will then appear, flashing in that position. If that is the position you wish, then push the button. Your move is then made, If not, then just move your joystick in another direction.

The second method is to keep your button depressed while moving the joystick in the desired directions. Your Knight will then complete his move immediately. This will result in much faster play.

This game uses strings to display the playfield, and also to manipulate the playfield to show different areas for each player at the same time. All objects on the screen are part of an altered character set. Motion of individual characters, dragonfire, sorcerer's wisp and running motions are performed by changing the bytes in the character set making up that character during the motion routine.

One last note: when using a string as a screen display, make sure no part of the string crosses a 4K boundary or garbage may be displayed on the screen. If this problem is encountered, changing the order in which your strings are dimensioned may help. \Box

A\$ - Machine language routine to move character set.

SCR\$ - Full screen display.

SC1\$, SC2\$ - Holds obstacles for players. SC1A\$, SC1B\$ - First and second screens for player one.

SC2A\$, SC2B\$ - First and second screens for player two.

TEMP\$ - Holds reference characters for obstacles.

PL1\$, PL2\$ - Player titles and names.

SCREEN(N) - Which screen each player is on.

P1\$, P2\$ — Holds players' possessions. KN - Which Knight is moving. PLR - Number of players in game. POS1, PPS2 — Players' positions. POS - Player position during turn. **PR** — Which players' turn. MOVE - Which space to move to. LT1, LT2 - Lost turns. MR1, MR2 - Player sent to sorcerer's abode. CHAL1, CHAL2 - Player has Chalice. KEY1, KEY2 - Player has Key. S - Joystick position. P - Location of move in SCR\$. **TPOS** - Flashing Knight on or off. S1, S2 - Offset of player playfield from SCR\$. SC - Position of obstacle in SC1\$ or SC2\$. D - Position of dragonfire. M1, M2 - Positions of sorcerer's abode. ADDR - Address of new character set. CHBAS - High byte address of new character set. RAMTOP — New top of RAM. PAGE - Number of pages Ramtop moved.

DLL, DLH - Display list Low byte, High byte. **SA, SL, SH** - Address of SCR\$, Low byte, High byte.

A, B, C, D, I, L, X, Y, Z - Common variables.

Line documentation.

0-20 — Go to start.

30-130 — Joystick and lost turn.

140-150 — Disable break key.

160-192 — Galloping knight.

200-350 — Flash knight, check for obstacles and make move.

360-800 — Check for invisible objects, win and bridge.

810-917 — Dragon, check for right sword, breath fire.

1000-1060 — Enemy archer, check for bow and arrow.

1070-1080 — Lake or lava pool, lose turn.

1090-1190 — Sorcerer.

1200-1210 — Find sword.

1220-1280 — Troll, check for necklace.

1290-1300 — Find necklace.

1310-1365 — Find chalice.

1500-1530 — Position knight to beginning of screen.

1540-1570 — Display positions. 1600-1630 — Position knight after nonmovable obstacle. 2000-2380 — Construct new character set. 2400-2940 — Initialize, place obstacles. 3000-3250 — Initialize, display winner. 3400-3490 - If one player, score, coat of arms, high score. 0 REM >>KNIGHTS AND CHALICES<</ 1 REM >> by Bruce Willard <</ **3 REM** 10 GOTO 3000 30 KN=C2:PO5=PO51:IF PR=C1 THEN PO5=PO 52:KN=C1____ 40 MOVE=POS 50 S=STICK(PR):IF S=C15 THEN GOSUB 160 SO 3-311CK (PK):1F 3-C13 THEN G0508 160 :GOTO 50 60 MOVE=P05+(5(C8)-C1*(5)C8 AND 5(12)+ (S=C5 OR S=C9 OR S=13)*C20-C20*(5=C6 O R 5=C10 OR 5=14) 65 G05UB C200+80*PR 70 GOTO 50 80 IF NOT PR AND LT2 THEN PR=C1:LT2=L T2-C1:GOTO 100 90 IF PR AND LT1 THEN PR=C0:LT1=LT1-C1 100 IF LT1 AND LT2 THEN 80 110 IF PLR()C1 THEN PR= NOT PR 120 IF MR1 OR MR2 THEN G05UB 2540 130 POKE 77,C0:GOTO 30 140 I=PEEK(16):IF I)128 THEN I=I-128:P OKE 16,I:POKE 53774,I 150 RETURN 160 RE5TORE 191+CHAL1*(NOT PR)+CHAL2* PR:IF KN=C3 THEN RE5TORE 192 170 B=ADDR+(KN)*C8+C7:FOR Y=C8 TO C4 S TEP -C2:READ C:POKE B,C:SOUND C0,125,C 4*PR,Y GOTO 50 TEP -C2:REND OTTORE 2 4*PR,Y 180 FOR Z=C1 TO C4:NEXT Z:SOUND C0,C0, C0,C0:FOR Z=C1 TO C5*RND(C0)+C3:NEXT Z :NEXT Y:RETURN 191 DATA 34,68,136 192 DATA 68,34,17 200 P=S1-C1+MOVE:IF P(S1 OR P)S1+C139 THEM 360 200 P=51-C1+MOVE:IF P(51 OR P)51+C139 THEN 360 210 IF (MOVE-C1)/C20=INT((MOVE-C1)/C20)) AND PO5/C20=INT(PO5/C20) THEN 360 220 IF MOVE/C20=INT(MOVE/C20) AND (PO5 -C1)/C20=INT((PO5-C1)/C20) THEN 360 230 T=A5C(5CR\$(P)):IF T AND T()194 THE 230 1=450 (50K4 1776) N 370 240 TPO5= NOT TPO5:SCR\$(P,P)=CHR\$(194# TPO5):S=STICK(C0):IF S=C15 AND STRIG(C 0) THEN GOSUB 160:GOTO 240 250 IF NOT STRIG(C0) THEN GOSUB 500:P OP :GOTO 80 260 SCR5(P,P)=C05:MOVE=POS:RETURN 280 P=S2-C1+MOVE:IF P(S2 OR P)S2+C139 THEN 360 290 IF (MOVE-C1)/C20=TNT//MOUT CO 290 IF (MOVE-C1)/C20=INT((MOVE-C1)/C20) AND PO5/C20=INT(PO5/C20) THEN 360 300 IF MOVE/C20=INT(MOVE/C20) AND (PO5 -C1)/C20=INT((PO5-C1)/C20) THEN 360 310 T=ASC(SCR\$(P)):IF T AND T()129 THE N 370 320 TPO5= NOT TPO5:5CR\$(P,P)=CHR\$(129* TPO5):5=STICK(C1):IF 5=C15 AND STRIG(C 1) THEN GOSUB 160:GOTO 320 330 IF NOT STRIG(C1) THEN GOSUB 700:P 1) THEN GOSUB 160:GOTO 320 330 IF NOT STRIG(C1) THEN GOSUB 700:P OP :GOTO 80 340 SCR\$(P,P)=C0\$:MOVE=PO5:RETURN 360 FOR Y=C8 TO C0 STEP -C1:SOUND C1,C 200,C8,Y:FOR Z=C0 TO C5:NEXT Z:NEXT Y: MOVE=PO5:RETURN 370 T=ASC(SCR\$(P)):IF (T{>22 OR PO5{>5 8) AND T{>24 THEN 410 380 SCREEN(PR)= NOT SCREEN(PR):GOSUB 1 500+PR*C20+SCREEN(PR)*C10 385 FOR X=C1 TO C10:SOUND C0,C100,C8,C 8:FOR Y=C1 TO C5:NEXT Y

395 SOUND C0,C0,C0,C0:FOR Y=C1 TO C10: NEXT Y NEXT Y 400 NEXT X:POP :GOTO 80 410 T=ASC(SCR\$(P)):IF KEY1 AND CHAL1 A ND (T=205 OR T=206) THEN 3300 420 T=ASC(SCR\$(P)):IF KEY2 AND CHAL2 A ND (T=141 OR T=142) THEN 3300 430 GOTO 360 500 SC=MOVE+C140*SCREEN(PR):IF ASC(SC1 5(5C)) THEN 530 500 SC=MOVE+C140+SCREEN(PR):IF ASC(SCI \$(SC)) THEN 530 510 IF SCREEN(PR) THEN 520 515 SC1A\$(POS1,POS1)=C0\$:SC1A\$(MOVE,MO VE)=CHR\$(194):POS1=MOVE:SCR\$(S1,S1+C13 9)=SC1A\$:RETURN 520 SC1B\$(POS1,POS1)=C0\$:SC1B\$(MOVE,MO VE)=CHR\$(194):POS1=MOVE:SCR\$(S1,S1+C13 9)=SC1B\$:RETURN 530 TE ASC(SC15(SC1)()207 THEN 550 530 IF ASC(SC1\$(SC))(>207 THEN 560 540 KEY1=C1:GOSUB 1540:FOR X=C90 TO C1 00:SCR\$(P,P)=CHR\$(207):SOUND C0,C100,1 4,C10 550 FOR Y=C1 TO C15:NEXT Y:SOUND C0,C2 00,C10,C10-X/C10:SCR\$(P,P)=C0\$:NEXT X: G0T0 510 560 IF ASC(SC1\$(5C))(>208 THEN 580 570 GOSUB 1540:FOR X=C90 TO C100:SCR\$(P,P)=CHR\$(208):SOUND C0,C150,14,C10:GO TO 550 580 FOR X=C1 TO C20:IF A5C(5C1\$(5C))=A 5C(TEMP\$(X)) THEN 600 590 NEXT X:IF A5C(5C1\$(5C))=C8 THEN 13 18 600 ON X GOTO 810,810,810,810,1000,100 0,1070,1070,1090,1090,1200,1200,1200,1 200,1070,1070,1070,1070,1220,1290 610 RETURN 700 SC=MOVE+C140*SCREEN(PR):IF ASC(SC2 700 SC=MOVE+C140*SCREEN(PR):IF ASC(SC2 \$(SC)) THEN 730 710 IF SCREEN(PR) THEN 720 715 SC2A\$(PO52,PO52)=C0\$:SC2A\$(MOVE,MO VE)=CHR\$(129):PO52=MOVE:SCR\$(S2,S2+C13 9)=SC2A\$:RETURN 720 SC2B\$(PO52,PO52)=C0\$:SC2B\$(MOVE,MO VE)=CHR\$(129):PO52=MOVE:SCR\$(S2,S2+C13 9)=SC2B\$(RETURN 730 IF ASC(SC2\$(SC))()143 THEN 760 740 KEY2=C1:GOSUB 1560:FOR X=C90 TO C1 00:SCR\$(P,P)=CHR\$(143):SOUND C0,215,14 ,C10 C10 750 FOR Y=C1 TO C15:NEXT Y:SOUND C0,C1 00,C10,C10-X/C10:SCR\$(P,P)=C0\$:NEXT X: G0T0 710 760 IF ASC(SC2\$(SC))()144 THEN 780 770 GOSUB 1560:FOR X=C90 TO C100:SCR\$(P,P)=CHR\$(144):SOUND C0,120,14,C10:GOT 0 750 780 FOR X=C1 TO C20:IF ASC(SC2\$(SC))=A SC(TEMP\$(X)) THEN 600 790 NEXT X:IF ASC(SC2\$(SC))=C9 THEN 13 10 800 RETURN 810 D=P-C1:IF D/C20=INT(D/C20) THEN D= P+C1 820 SCR\$(P,P)=TEMP\$(X):SCR\$(D,D)=CHR\$(153):FOR Y=C0 TO C7:RESTORE 910+Y:FOR Z=C0 TO C7 1533; FOR Y=C0 TO C7; RESTORE 310T.FOR Z=C0 TO C7 830 READ A:POKE ADDR+C8*25+Z,A:SOUND C 0,C200,C0,Y*2:NEXT Z:NEXT Y 835 FOR Y=C7 TO C0 STEP -C1:RESTORE 91 0+Y:FOR Z=C0 TO C7 840 READ A:POKE ADDR+C8*25+Z,A:SOUND C 0,C100,C0,Y+C2:NEXT Z:NEXT Y:FOR Z=C2 TO C30 STEP C2 850 IF NOT PR AND ASC(P1\$(Z))=ASC(TEM P\$(X+C10)) THEM 880 860 IF PR AND ASC(P2\$(Z))=ASC(TEMP\$(X+ C10)) THEM 880 860 IF PR AND ASC(P2\$(Z))=ASC(TEMP\$(X+ C10)) THEM 880 870 NEXT Z:GOSUB 1600+PR*C20+SCREEN(PR)*C10:L11=L11+X*(NOT PR):LT2=LT2+X*PR :GOTO 510+PR*C200 880 FOR Y=-C150 TO C150 STEP C10:SOUND C0,ABS(Y),C6,C10-ABS(Y)/C15:POKE 5376 8,129:NEXT Y:POKE 53768,C0 890 IF PR THEN SC2\$(SC,SC)=C0\$:P2\$(Z,Z) =TEMP\$(X):SCR\$(450,479)=P2\$:GOTO 710

As Easy As Falling Off HIGH QUALITY PRODUCTS AT AFFORDABLE PRICES ALOG COMPUTING ADVANCED SOFTWARE DESIGNS FOR HOME COMPUTERS

Dealer and distributor inquiries invited.

We at **Alog Computing** wish to thank you for the response you have given us on our first product the **Alog Pagewriter**. (See Comments) Now we have two other utility programs available for Atari Home Computer users. We have tried to make them simple and fun to use. We hope you enjoy them.

Note: Although these programs were developed for the Atari 400/800 models, we have tested them on the 1200 and have no reason to believe they will not run on all Atari machines.

THE ALOG PAGEWRITER

Turns your ATARI computer and 80 column printer into a very easy to use electronic typewriter. Because the entire page layout is displayed while the user is typing and editing, the **ALOG PAGEWRITER** is ideal for simple word processing tasks such as letters, notes, memos, or the kid's book reports and term papers. The average learning time is about five minutes.

KEY FEATURES

• Uses standard Atari editing keys (e.g. INSERT, DELETE, TAB, etc.) • A HELP screen with command summary • Visible and fully adjustable margins • FILL command for right justification • Automatic return option (with word moving) • Line 'Split' and 'Splice' commands • Store 10 pages with no disk swapping • Not copy protected

REQUIRED EQUIPMENT

ATARI 400 or 800 Computer
 ATARI 850 Interface Box
 At least 32K of RAM
 One disk drive
 80 column printer

THE ALOG DISPLAYMAKER

A versatile color graphics program in Forth that you can use for making graphs, charts, displays or just have fun drawing pictures.

KEY FEATURES

Graphics Mode: • Circles, Ellipses, Rectangles • "Rubber Band" lines • Semiautomatic fill • Color pallette for easy variation • Zoom magnification

Text Mode: • Three sizes of characters • Three colors • Regular ATARI character set • Special character set • "Built-in" character editor (gives unlimited number of characters)

Disk Storage of 8 displays

"Slide Show" display features

Graphics dump to most dot graphics printers

(2 sizes) — Epson*, Gemini 10, Prowriter and others. *requires Graphtrax option

REQUIRED EQUIPMENT

• ATARI 400 or 800 Computer • At least 48K of RAM • One disk drive • Optional (joystick and graphics printer)

THE ALOG MAILLIST

A simple, easy to use data base program specifically designed for making and keeping mailing lists and printing out mailing labels.

KEY FEATURES

Multilevel fast search and sort
 Complete disk utility package
 Split & merge files
 Supports 1 or 2 disk drives
 Prints continuous form labels 1 to 2 inches high
 Uses standard ATARI Editing Keys
 Holds 130 records in memory and 500 records per disk
 Make your own backup copies

REQUIRED EQUIPMENT

• ATARI 400/800 Computer • At least 32K RAM (48K recommended) • One disk drive (works fine with two) of any manufacture that works with ATARI DOS 2.0S • ATARI BASIC Cartridge • ATARI DOS 2.0S • An ATARI 850 Interface Module • A printer with adjustable tractor feed

UNSOLICITED COMMENTS from users of the Alog Pagewriter (used with written permission)

"Great product. I wrote two pages the first time I sat down with it. I wish I had it a couple of years ago."

James Tanaka, Monterey Park, CA

"Refreshingly simple but adequate word processor at an affordable price — good work." Jay Carccarese, San Jose, CA

"Super, I am a Valforth programmer and I love it."

P.R.S., San Antonio, Texas

"Good, simple text processor for letters – great to be able to back up master disk."

Larry Cox, Floyds Knobs, IN

"Excellent, it makes letter writing a dream." M.H., Oaktown, VA

"Great price and easily learned."

Noel Brooks, Great Falls, MT

"As I have used **PAGEWRITER** I have grown to love it. After using WORDSTAR and LETTER PERFECT a truly user kind word processor is a wonderful experience."

"One feature which I feel sets it apart from all others is the capability to visualize the page. This feature is indispensable when designing tables for a report."

"Thanks again for an excellent piece of software."

John C. Goodman, Marblehead, PA

"Excellent for one or two pages of text. It's simple."

Richard E. Lane, Vandenberg AFB, CA

"Very Easy to use. It's very useful for letters" Florian C. Pulver, Riverside, California

"I have found your product to be quite easy to operate and understand, both in the written instructions and manual operation. I have the ATARIWRITER and BANK STREET WRITER and I find myself using your product more than either one of these two products."

"I have also found that for the price of your product versus that of the other companies that your product has paid for itself twice over." Edward Locke, Mentor, OH

"Very easy to use and perfect for my needs." J.B. Karluk, Throop, PA

All programs are only \$39.95 each. To order direct send check or money order to Alog Computing, 1040 Veronica Springs Road, Santa Barbara, CA 93105. We pay shipping. For information, credit card orders or C.O.D., call our distributor: COMSTAR (805) 964-4660, outside Calif. (800) 558-8803.

(ATARI is a trademark of Atari, Inc.)

900 5C1\$(5C,5C)=C0\$:P1\$(Z,Z)=TEMP\$(X): 5CR\$(C10,39)=P1\$:GOTO 510 910 DATA 0,0,0,0,0,0,0 911 DATA 0,0,0,2,2,0,0,0 912 DATA 0,0,4,6,6,0,0,0 913 DATA 0,0,12,14,6,8,0,0 914 DATA 0,16,12,30,6,24,0,0 915 DATA 0,48,12,62,6,24,32,0 916 DATA 64,48,12,126,6,88,32,64 917 DATA 192,48,12,254,6,88,160,64 1000 5CR\$(P,P)=TEMP\$(X):KN=C3:FOR I=C1 TO C6:GOSUB 160:NEXT I:KN=C1+(NOT PR 1010 FOR I=110 TO 80 STEP -C1:SOUND C0 ,I,C4,(110-I)/C2:POKE 53768,65:NEXT I 1015 FOR I=C0 TO 14:SOUND C0,125,C6,14 -1:NEXT I 1020 FOR Z=C2 TO C30 STEP C2:IF (PR AN D ASC(P2\$(Z))=144) OR (NOT PR AND ASC (P1\$(Z))=208) THEN 1050 1030 NEXT Z:LT1=LT1+(PR=C0):LT2=LT2+PR :GOSUB 1600+C20*PR+C10*SCREEN(PR):MOVE =SCREEN(PR)*43+(NOT SCREEN(PR))*81 1040 GOTO 510+C200*PR 1050 IF PR THEN P2\$(Z,Z)=TEMP\$(X):SCR\$ 1040 GOTO 510+C200*PR 1050 IF PR THEN P2\$(Z,Z)=TEMP\$(X):5CR\$ (450,479)=P2\$:5C2\$(5C,5C)=C0\$:GOTO 710 1060 P1\$(Z,Z)=TEMP\$(X):5CR\$(C10,39)=P1 \$:5C1\$(5C,5C)=C0\$:GOTO 510 1070 5CR\$(P,P)=TEMP\$(X):FOR Z=C50 TO C 150:5OUND C0,Z+C15,12,C15-Z/C10:SOUND C1,Z,C10,C15-Z/C10:NEXT Z 1080 LT1=LT1+C3*(NOT PR):LT2=LT2+C3*P R:GOSUB 1600+C20*PR+C10*5CREEN(PR):RET HDW URN 1090 SCR\$(P,P)=CHR\$(C10):FOR Z=C1 TO C 20:RESTORE 1190 1095 FOR I=C0 TO C2:READ A:POKE ADDR+C 8*C10+I,A:SOUND C0,C50,14,C6:NEXT I 1100 FOR I=C0 TO C2:READ A:POKE ADDR+8 0+I,A:SOUND C0,C10,14,C8:NEXT I:NEXT Z 1110 FOR Z=C50 TO C150:SOUND C0,Z,14,C 8:NEXT Z:FOR Z=C10 TO C0 STEP -C1:SOUND C0,C200,C0,Z:NEXT Z 1120 IF PR AND NOT SCREEN(PR) THEN SC 2A\$(POS2,POS2)=C0\$ 1130 IF PR AND SCREEN(PR) THEN SC2B\$(P 052.POS2)=C0\$ HRM 1130 IF PR AND SCREEN(PR) THEN SC2B\$(P 052,P052)=C0\$ 1140 IF NOT PR AND NOT SCREEN(PR) TH EN SC1A\$(P051,P051)=C0\$ 1150 IF NOT PR AND SCREEN(PR) THEN SC 1B\$(P051,P051)=C0\$ 1160 P=P05+(PR*52)+((NOT PR)*51)-C1:5 CR\$(P,P)=C0\$:G05UB 1600+C20*PR+C10*5CR FEN(PP) EEN (PR) 1170 P=SCREEN(PR)*M2+(NOT SCREEN(PR)) *M1:IF PR THEN PO52=P:P=S2+P-C1:SCR\$(P ,P)=CHR\$(129):MR2=C1:RETURN 1180 PO51=P:P=51+P-C1:SCR\$(P,P)=CHR\$(1 94):MR1=C1:RETURN 74): MR1-C1: KETURA 1190 DATA 160,78,170,64,174,74 1200 FOR Z=C1 TO C20: SOUND C0,C100,C10 ,Z/C2: SCR\$(P,P)=TEMP\$(X): FOR I=C1 TO C 10:NEXT I: SOUND C0,C50,C10,C10-Z/C2 1210 SCR\$(P,P)=C0\$: FOR I=C1 TO C10:NEX T I:NEXT Z:GOSUB 1540+C20*PR:GOTO 510+ C200*PR 1220 FOR Z=C1 TO C6:5CR\$(P,P)="]":FOR I=C200 TO C150 STEP -C1:SOUND C0,I,C8, C8:NEXT I:SCR\$(P,P)="[" 1230 FOR I=C100 TO C150:SOUND C0,I,C8, C6:NEXT I:NEXT Z:FOR Z=C2 TO C30 STEP 1240 IF (PR AND ASC(P2\$(Z))=C30) OR (NOT PR AND ASC(P1\$(Z))=C30) THEN 1260 1250 NEXT Z:SCR\$(P,P)=C0\$:LT1=LT1+C2*(NOT PR):LT2=LT2+C2*PR:RETURN NOT PR):LT2=LT2+C2*PR:RETURN 1260 FOR I=C1 TO C4:FOR A=C50 TO C20 S TEP -C1:SOUND C0,A,14,C8:NEXT A:NEXT I :SOUND C0,C0,C0 1270 IF PR THEN SC2\$(SC,SC)=C0\$:P2\$(Z, Z)=TEMP\$(X):SCR\$(450,479)=P2\$:GOTO 710 1280 SC1\$(SC,SC)=C0\$:P1\$(Z,Z)=TEMP\$(X) :SCR\$(C10,39)=P1\$:GOTO 510 1290 FOR Z=C1 TO C15:FOR I=C10 TO C0 S TEP -C2:SOUND C0,I*C10,14,I:NEXT I:SCR \$(P,P)=CHR\$(C30) 1295 FOR I=C10 TO C0 STEP -C1

1300 SOUND C0, I*C20, C10, I:SCR\$(P,P)=C0 \$:NEXT I:NEXT Z:GOSUB 1540+C20*PR:GOTO 510+C200*PR 510+C200*PR 1310 5CR5(P,P)=CHR\$(25):FOR X=-C5 TO C 5:Y=AB5(X):A=C0 1320 RESTORE 1360+Y:FOR Z=-120 TO 160 5TEP C40:I=AB5(Z):50UND C0,I,14,Y*C2:5 0UND C1,I+1,14,C2*Y 1330 READ D:POKE ADDR+C8*25+A,D:A=A+C1 :NEXT Z:NEXT X:50UND C0,C0,C0,C0:50UND C1,C0,C0,C0:IF PR THEN CHAL2=C1 1340 RESTORE 2380:FOR I=C0 TO C7:READ A:POKE ADDR+C8*(C1+(PR=C0))+I,A:NEXT I 1345 GOSUB 1540+C20*PR:IF NOT PR THEN CHAL1=C1 1345 GOSUB 1540+C20#PR:11 NOT FR 1.1.1. CHAL1=C1 1350 GOTO 510+C200*PR 1360 DATA 129,0,0,0,0,0,0,129 1361 DATA 129,66,0,0,0,0,66,129 1362 DATA 0,66,38,0,0,38,66,0 1363 DATA 0,0,38,24,24,38,0,0 1364 DATA 0,0,0,24,24,0,0,0 1365 DATA 0,0,0,0,0,0,0 1365 DATA 0,0,0,0,0,0 1365 DATA 0,0,0,0,0,0 1500 PO51=58:5C1A\$(PO51,PO51)=CHR\$(194):5C1B\$(PO5,PO5)=C0\$:5CR\$(51,51+C139)= 5C1A\$:RETURN 1510 PO51=43:5C1B\$(PO51,PO51)=CHR\$(194 1510 PO51=43:SC18\$(PO51,PO51)=CHR\$(194):SC1A\$(PO5,PO5)=C0\$:SCR\$(51,51+C139)= SC18\$:RETURN 5C1B3:RETURN 1520 P052=58:5C2A\$(P052,P052)=CHR\$(129):5C2B\$(P05,P05)=C0\$:5CR\$(52,52+C139)= 5C2A\$:RETURN 1530 P052=43:5C2B\$(P052,P052)=CHR\$(129):5C2A\$(P05,P05)=C0\$:5CR\$(52,52+C139)= 5C2B\$:RETURN SC2B\$:RETURN 1540 FOR Z=C2 TO C30 STEP C2:IF ASC(P1 \$(Z)) THEN NEXT Z:RETURN 1550 P1\$(Z,Z)=SC1\$(SC):SCR\$(C10,39)=P1 \$:SC1\$(SC,SC)=C0\$:RETURN 1560 FOR Z=C2 TO C30 STEP C2:IF ASC(P2 \$(Z)) THEN NEXT Z:RETURN 1570 P2\$(Z,Z)=SC2\$(SC):SCR\$(450,479)=P 2\$:SC2\$(SC,SC)=C0\$:RETURN 1600 SC1A\$(MOVE,MOVE)=TEMP\$(X):MOVE=P0 \$1:RETURN 1610 SC1B\$(MOVE,MOVE)=TEMP\$(V):MOVE=P0 1610 SC18\$ (MOVE, MOVE) = TEMP\$ (X) : MOVE=PO **51:RETURN** 1620 SC2A\$ (MOVE, MOVE) = TEMP\$ (X) : MOVE=PO 52 : Return 52:RETURN 1630 SC2B\$ (MOVE, MOVE) = TEMP\$ (X) ; MOVE=PO 52:RETURN 2000 GRAPHICS 17+(PLR=C1):GOSUB 140:PO SITION C3,C5:? #C6;"<u>DON THY ARMOR</u>" 2010 SETCOLOR C0,C0,C10:SETCOLOR C1,13 ,C6:SETCOLOR C2,C4,C4:SETCOLOR C3,C8,C 4:GOTO 2030 4:GO10 2030 2020 DIM A\$(C40):RAMTOP=PEEK(106)-C8:P OKE 106,RAMTOP:CHBAS=RAMTOP:ADDR=CHBAS #C256:PAGE=C4 2025 RESTORE 2055:FOR X=C1 TO C40:READ A:A\$(X)=CHR\$(A):NEXT X 2030 A=USR(ADR(A\$),ADDR,PAGE) 2040 RESTORE 2100:FOR X=C1 TO C30:IF X -17 THEN X=19 2040 RESTORE 2100:FOR X=C1 TO C30:IF X =17 THEN X=19 2050 FOR Y=C0 TO C7:READ A:POKE ADDR+X *C8+Y,A:NEXT Y:NEXT X 2055 DATA 104,104,133,207,104,133,206, 104,104,133,212,169,0,133,204,169,224, 133,205,162 2057 DATA 1,160,0,177,204,145,206,200, 208,249,230,205,230,207,232,228,212,20 8,240,96 2060 POKE C756,CHBAS 2070 DLL=PEEK(560)+C256*PEEK(561)+C4:D LH=DLL+C1 LH=DLL+C1 LH=DLL+C1 2080 IF NOT PLR THEN RETURN 2090 REM ALT CHAR SET 2100 DATA 0,18,20,155,125,125,124,136 2110 DATA 0,18,20,155,125,125,124,136 2120 DATA 0,18,20,155,125,125,124,136 2120 DATA 0,60,126,235,175,219,118,60 2140 DATA 0,60,126,235,175,219,118,60 2140 DATA 122,205,206,15,23,5,1,62 2150 DATA 56,126,251,95,238,126,24,24 2160 DATA 60,126,247,255,106,60,24,24 2160 DATA 0,255,60,126,60,24,24,60 2180 DATA 127,85,127,62,28,8,8,62 2190 DATA 64,174,74,0,126,14,62,127

 PUTING
 PAGE 79

 26800 SC25(V, V)=TEMPS(X):IF NOT A THEN A-C1:GOTO 2550
 ACC1:GOTO 2550

 2700 V:INT (C279*RND) CC0)+C1):IF Y=POS1 OF V=C261 OR ASC (SC25(Y)) THEN 2700
 ACC1:GOTO ASC (SC25(Y)) THEN 2700

 2710 SC15(V, V)=CHRS(Z07) OF V=C261 OR ASC (SC15(Y)) THEN 2700
 ACC1:GOTO ASC (SC25(Y)) THEN 2700

 2740 V:INT (C279*RND) CC0)+C1):IF Y=POS1 OF V=C261 OR ASC (SC15(Y)) THEN 2700
 ACC1:GOTO ASC (SC25(Y)) THEN 2700

 2760 V:INT (C279*RND) CC0)+C1):IF Y=POS1 OF Y=C261 OR ASC (SC15(Y)) THEN 2770
 ACC1:GOTO ASC (SC25(Y)) THEN 2770

 2760 SC15(Y, Y)=CHRS(IAC)
 THEN 2770

 2760 V:INT (C139*RND (C0)+C1):IF Y=POS1
 OF ASC (SC15(Y)) THEN 2770

 2760 SC25(Y, Y)=CHRS(IAC)
 THEN 2770

 2760 SC15(Y)=THEN 2770
 ACC3

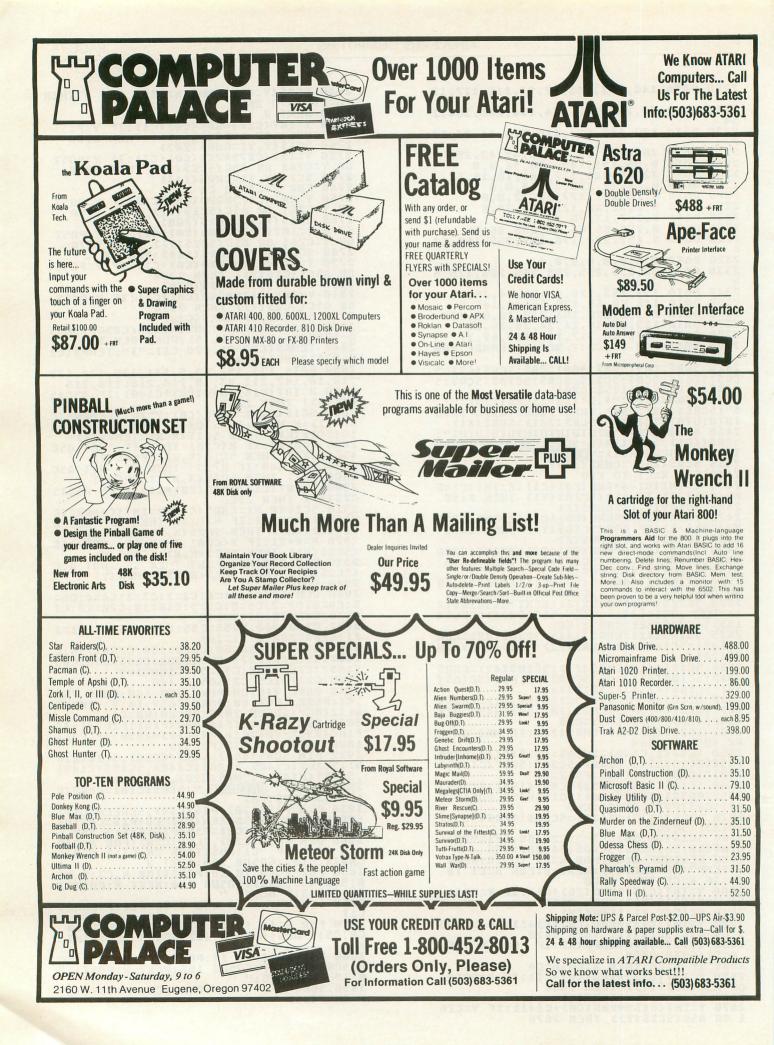
 2760 SC15(Y)=THEN 2770
 ACC3

 2760 SC15(Y)=THEN 2770
 ACC3

 2760 SC15(Y)=THEN 2770
 ACC3

 2760 ACC3
 Y=CHRS(C30)

 2760 ACC3
 Y=CHRS(C30)</ 2200 DATA 146,243,243,97,97,115,127,12 2210 DATA 73,207,207,134,134,206,254,2 54 2220 DATA 127,126,124,116,116,84,84,12 7 2230 DATA 254,126,62,46,46,42,42,254 2240 DATA 0,96,191,149,208,96,0,0 2250 DATA 32,16,146,127,146,16,16,32 2260 DATA 0,64,32,255,32,64,0,0 2270 DATA 0,24,102,177,48,32,0,0 2280 DATA 0,0,32,48,177,102,24,0 2290 DATA 0,3,7,13,25,255,5,1 2300 DATA 0,255,66,66,66,255,66,66 2310 DATA 0,192,224,176,152,255,160,12 8 2320 DATA 0,0,0,0,0,0,0,0 2330 DATA 60,126,255,255,255,255,126,6 2340 DATA 195,153,126,60,24,24,36,66 2350 DATA 146,40,68,130,68,40,146,0 2360 DATA 24,60,126,153,219,36,66,129 2370 DATA 129,66,36,24,24,36,36,24 2380 DATA 0,72,40,217,190,190,62,17 2400 POSITION C1,C8:? #C6;"PREPARE FOR BATTLE" R\$ (23) 2530 SC1B\$ (41) = CHR\$ (23) : SC1B\$ (42) = CHR\$ (24) : SC1B\$ (43) = C0\$: SC2A\$ (59, 60) = SC1A\$ (59) : SC2B\$ (41, 43) = SC1B\$ (41) 2540 M1=C140 : M2=C20 : SC1A\$ (M1, M1) = CHR\$ (28) : SC2A\$ (M1, M1) = CHR\$ (28) : SC1B\$ (M2, M2) = CHR\$ (28) : SC1B\$ (M1) = CHR\$ (28) : SC1B\$ (M2, M2) = CHR\$ (28) : SC1B\$ (M1) = CHR\$ (28) : IF MR1 OR M R2 THEN RETURN 2550 SC15\$ (1, C140) = SC1A\$: SC1\$ (C141, C280) = SC1B\$: SC2\$ (1, C140) = SC1A\$: SC2\$ (C141, C 280) = SC2B\$: PO51 = 81 : PO52 = 81 2560 SC1A\$ (PO51, PO51) = CHR\$ (194) : SC2A\$ (PO52, PO52) = CHR\$ (194) : SC1\$ (PO51, PO51) = C 0\$: SC2\$ (PO52, PO52) = c0\$ 2570 SCR\$ (S1, S1+C139) = SC1A\$: SCR\$ (S2, S2 + C139) = SC2A\$ R\$(23) 05:5C25(F052,F052,F052) 2570 SCR\$(51,51+C139)=SC1A\$:SCR\$(52,52 +C139)=SC2A\$ 2580 SC1\$(58,58)="]":SC2\$(58,58)="]":S C1A\$(58,58)=C0\$:SC2A\$(58,58)=C0\$ 2590 RESTORE 2850:FOR X=C1 TO 18:READ Y:TEMP\$(X)=CHR\$(Y):NEXT X:FOR X=C1 TO 18:IF X=C5 THEN A=C0 2600 Y=INT(C139*RND(C0)+C1):IF Y=P051 OR ASC(SC1\$(Y)) THEN 2600 2610 SC1\$(Y,Y)=TEMP\$(X) 2620 Y=INT(C139*RND(C0)+C141):IF Y=C26 1 OR ASC(SC1\$(Y)) THEN 2620 2630 SC1\$(Y,Y)=TEMP\$(X):IF NOT A THEN A=C1:GOTO 2600 2640 IF X=C5 THEN X=C6:A=C0 2650 Y=INT(C139*RND(C0)+C1):IF Y=P052 OR ASC(SC2\$(Y)) THEN 2650 2660 SC2\$(Y,Y)=TEMP\$(X) 2670 Y=INT(C139*RND(C0)+C141):IF Y=C26 1 OR ASC(SC2\$(Y)) THEN 2670 3070 FOR X=12 TO C1 STEP -C1:POSITION C0, C5:? #C6; 5CR\$ (X, 12) : G05UB 160: NEXT X 3080 FOR X=11 TO 18:POSITION X,C5:? #C 6;SCR\$(11,12):GOSUB 160:NEXT X:POSITIO N 19,C5:? #C6;" " 3090 SCR\$=" CHALICES ":SCR\$(19)=CHR\$(C1)



3100 FOR X=19 TO C1 STEP -C1:POSITION C0,C7:? #C6;5CR\$(X,19):GOSUB 160:NEXT 3110 GOSUB 160:POSITION 19,C5:? #C6;" 3120 SCR\$=" BY BRUCE WILLARD ":5CR\$(29)=CHR\$(34):KN=C2 3130 FOR X=29 TO C1 STEP -C2:POKE C656 _C0:POKE C657,C0:? SCR\$(X,29):GOSUB 16 0:NEXT 8:NEAT A 3140 POKE C656,C1:POKE C657,C10:? "PRE 55 1 FOR 1 PLAYER":POKE C656,C2:POKE C 657,11:? "OR 2 FOR 2 PLAYERS" 3150 OPEN #C1,C4,C0,"K:" 3160 GET #C1,PLR:IF PLR(49 OR PLR)C50 THEN POKE C764,C255:GOTO 3160 3170 PLP-48 CLOSE #C1

 THEN PUKE C/64,C255:GUT0 3160

 3170 PLR=PLR-48:CL05E #C1

 3180 ? "N":POKE C656,C0:POKE C657,C10:

 ? "PLAYER 1":POKE C656,C1

 3185 POKE C657,C10:? "LORD OR LADY":PO


 KE C656,C2

 3190 POKE C657,C10:INPUT PL15:? "K":PO

 C656,C0 KE C656,C0 3195 POKE C657,C10:? "AND YOUR NAME":P OKE C656,C1:POKE C657,C10 3200 INPUT TEMP\$:PL1\$(C6)=TEMP\$:FOR I= C1 TO LEN(PL1\$):PL1\$(I,I)=CHR\$(A5C(PL1 \$(I))+160):NEXT I:PL1\$(C5,C5)="" 3210 IF PLR=C1 THEN 3250 3220 ? "K":POKE C656,C0:POKE C657,C10: ? "PLAYER 2":POKE C656,C1 3225 POKE C657,C10:? "LORD OR LADY":PO KE C656,C2 3230 POKE C657,C10:TMPUT PL25:2 "K":PO KE **3230 POKE** C657,C10:INPUT PL2\$:? "K":PO KE C656,C0 X235 POKE C657,C10:? "AND YOUR NAME":P OKE C656,C1:POKE C657,C10 3240 INPUT TEMP\$:PL2\$(C6)=TEMP\$:FOR I= 1 TO LEN(PL2\$):PL2\$(I,I)=CHR\$(A5C(PL2\$ (I))+128):NEXT I 3250 PL25(C5,C5)=CHR5(128):GOTO 2000 3300 POKE 106, RAMTOP+C8: GRAPHIC5 17: GO SUB 140 3310 SETCOLOR C0,C0,C10:SETCOLOR C1,13 ,C6:SETCOLOR C2,C4,C4:SETCOLOR C3,C8,C 4:POKE C756,224:POSITION C2,C5 3320 ? #C6;"CONGRATULATIONS":IF PR THE N PL1\$=PL2\$ N PL15=PL25 3330 A=19-LEN(PL1\$):A=INT(A/C2):P05ITI ON A,C7:? #C6;PL1\$:IF PLR=C1 THEN GO5U B 3400:GOTO 3360 3340 POSITION C4,C10:? #C6;"you bested ":POSITION C4,11:? #C6;"your opponent" :POSITION C4,14:? #C6;"the realm" 3350 POSITION C4,C15:? #C6;"salutes yo u 3360 POSITION C1,C20:? #C6;"ANOTHER CH ALLENGE?":POSITION C7,22:? #C6;"(Y/N)" ALLENGE?":POSITION C7, 22:? #C6;"(Y/N)" :POKE C764,C255 3370 A=PEEK(C764):IF A=C255 THEN 3370 3380 POKE C764,C255:IF A=35 THEN END 3390 CLR :RUN 3400 A=C100-LT1:B=PEEK(1536):POSITION C4,C15:? #C6;"HIGH SCORE:" 3410 IF A>B THEN POKE 1536,A:FOR X=C1 TO LEN(PL15):POKE 1537+X,ASC(PL15(X)): NEXT X:POKE 1537,LEN(PL15) 3420 POSITION C2,C10:? #C6;"thy score was ";A:POSITION C2,12:? #C6;"thy coat of arms":POSITION C2,13 3430 ? #C6;"is a ";:IF LT1(C20 THEN ? #C6;"lion":GOTO 3480 3440 IF LT1(C30 THEN ? #C6;"kangaroo": GOTO 3480 3440 IF L GOTO 3480 3450 IF LT1<C40 THEN ? #C6;"goat":GOTO 3480 3460 IF LT1(C50 THEN ? #C6;"duck":GOTO 3470 ? #C6;"snail" 3480 B=PEEK(1536):C=PEEK(1537):FOR X=C 1 TO C:PL1\$(X,X)=CHR\$(PEEK(1537+X)):WE XT X 3480 3490 L=17-C:L=INT(L/C2):POSITION L,17: ? #C6;PL1\$(C1,C);" ";B:RETURN

CHECKSUM DATA (see p. 70)

(see p. 70) 9 DATA 168,747,991,648,576,728,142,28, 705,617,8,969,327,82,148,6869 130 DATA 55,270,596,516,599,932,283,87, 927,1,153,591,188,593,789,6589 280 DATA 958,25,149,598,187,596,785,61 107,262,884,848,669,239,539,6899 420 DATA 658,720,671,306,825,832,196,6 3,472,209,58,3,304,409,594,6198 700 DATA 680,312,846,853,202,782,477,2 15,844,8,310,595,258,774,480,7636 835 DATA 359,447,981,531,13,616,338,63 5,727,734,759,861,299,155,594,8049 917 DATA 981,783,185,666,672,379,618,4 5,806,563,214,478,246,638,556,8223 1120 DATA 52,420,797,79,16,232,129,386 669,323,272,744,871,748,869,6547 1270 DATA 52,420,797,79,16,232,129,386 669,323,272,744,871,748,869,6547 1364 DATA 52,420,797,79,16,232,129,386 669,323,772,744,871,748,869,6547 13764 DATA 52,420,797,79,16,232,129,386 669,323,772,744,871,748,869,6547 13764 DATA 52,420,797,79,16,232,129,386 669,323,772,744,871,748,869,6547 1376 DATA 452,428,98,583,160,95,6687 1364 DATA 19,933,262,258,279,275,84,7 1364 DATA 191,863,212,192,865,6637,938,6 87,664,743,754,956,681,526,687,938,6 87,664,743,754,576,681,526,687,938,6 87,664,743,754,930,196,197,817,8490 2130 DATA 191,863,212,192,865,683,713, 2435 DATA 882,428,835,773,84,776,854, 773,828,195,448,226,321,372,744,9299 2560 DATA 682,942,835,773,84,776,854, 773,828,195,448,226,321,372,744,9299 2560 DATA 69,954,373,234,632,8277 2760 DATA 767,554,554,558,96,8361 2710 DATA 773,746,761,778,771,751,762, 366,525,592,878,555,555,555,557,784,778,773 2660 DATA 7673,746,761,778,771,751,762, 376,561,6621,193,282,80,622,8735 366,22,8735 366,525,592,878,554,554,557,784,782,78 366,22,875 366,564,474,975,573,185,657,784,782,73 366,24,472,403,788,72,478,782,74 316,0044,624,472,463,788,72,478,782,74 316,0044,624,472,463,788,72,478,782,74 316,0044,624,472,463,788,72,478,782,74 316,0044,624,472,463,788,72,478,782,74 316,0044,624,472,463,788,72,478,782,74 316,0044,624,472,463,788,72,478,782,74 316,0044,624,472,463,788,72,478,782,74 316,0044,624,472,463,788,72,478,782,74 316,0044,624,472,463,788,72,



HAPPY WINS THE RACE WITH WARP DRIVE SPEED!

HAPPY 810 ENHANCEMENT

A LOT OF HYRE

- The only change needed to run all WARP DRIVE software
- Plug in P.C. board requires no permanent modifications
- Proven reliable in thousands of installations, reduces disk drive wear
- Comes completely assembled and tested, just plug in and use
- Full one year parts and labor guarantee, compatible with existing software High quality printed circuit board with gold connectors

NO ONE ELSE HAS THIS PERFORMANCE

Unenhanced whole disk (ATARI rev B format) read time: 112 seconds

Unenhanced whole disk (ATARI rev C fast format) read time: 89 seconds ENHANCED 810 whole disk (any format) read time with standard software: 68 seconds

ENHANCED 810 whole disk (any format) read time with WARP DRIVE software: 43 seconds Standard software whole disk write and verify time: 238 seconds

MARPS

WAS RPORT

WARP DRIVE software whole disk write and verify time: 62 seconds

NEW HAPPY WARP DRIVE SOFTWARE

WARP SPEED HAPPY BACKUP PROGRAM

- · Completely automatic: nothing to figure out, insert disks and press return
- Only program on the market guaranteed to backup any disk
- Can write to a blank disk: format write and verify in one operation
- Automatic program tracing: copies only the tracks that are used
- Efficient memory utilization: reduces the number of disk insertions
- Requires only one ENHANCED disk drive, backups will work on a standard drive
- WARP SPEED MULTI DRIVE HAPPY BACKUP PROGRAM
- Same features as above plus support of multiple ENHANCED drives
- Can be used with up to 4 ENHANCED drives
- Source and all destination drives read and write in parallel
- Format write and verify 3 complete disks in less than 3 minutes

WARP SPEED HAPPY COMPACTOR PROGRAM

- Reduces the number of disks required to backup your library
- Combines up to 8 self booting disks into 1 disk with a menu
- Compacted disks run only on an ENHANCED drive
- Pays for itself by saving on disks
- Single or dual ENHANCED drive operation
- HAPPY WARP DRIVE DOS
 - Improves ATARI DOS 2.0S to use warp speed reading and write with verify
 Use all features of BASIC, PILOT, FMS, and DUP at top warp speed

 - Warp speed I/O software module available separate from DOS
 - HAPPY WARP DRIVE SECTOR COPY PROGRAM
 - Standard format whole disk read, write and verify in 105 seconds
 - Use with sngle or dual drives, mix ENHANCED and NON-ENHANCED drives
 - HAPPY CUSTOMIZER PROGRAM (sold separately \$99.95)
 - Creates custom format disks of any specification
 - Any type bad sector, duplicate sector numbers, or interleave
 - Easy to use but requires an advanced level user to interpret the results

REVIEWED IN POPULAR MAGAZINES

A.N.A.L.O.G. COMPUTING—July/August 1983 "... The installation instructions for the Happy 810 Enhancement are among the best I have ever seen. ... The Happy 810 Enhancement is one of the most powerful hardware modifications available to ATARI computer owners.

ANTIC—July 1983 "The difference between a normal ATARI 810 disk drive and one equipped with Happy is like the contrast between mass transit and the automobile. A car costs you more initially, but improves the quality of your life. Similarly, if you use your disk drive a lot, installing Happy will markedly enhance your programming life.

SPECIAL SUGGESTED RETAIL PRICE BEFORE FEBRUARY 28, 1984: Get the HAPPY 810 ENHANCEMENT with the single and multi drive HAPPY BACKUP PROGRAM, plus the HAPPY COMPACTOR PROGRAM, plus the HAPPY DRIVE DOS, plus the HAPPY SECTOR COPY, all with WARP DRIVE speed, including our diagnostic for \$249.95. Existing registered ENHANCEMENT owners may upgrade to WARP DRIVE speed for \$15.00 with no hardware changes.

Price includes shipping by air mail to U.S.A. and Canada. Foreign orders add \$10.00 and send an international money order payable through a U.S.A. bank. California orders add \$16.25 state sales tax. Cashiers check or money order for immediate shipment from stock. Personal checks require 2-3 weeks to clear. Cash COD available by phone order and charges will be added. No credit card orders accepted. ENHANCEMENTS for other ATARI compatible drives coming soon, call for information. Please specify -H model for all drives purchased new after February 1982, call for help in ENHANCEMENT model selection. Dealers now throughout the world, call for the number of the dealer closest to you. ATARI 810 is a registered trademark of Atari, Inc.

HAPPY COMPUTERS, INC. • P. O. Box 1268 • Morgan Hill, California 95037 • (408) 779-3830



16K Cassette 24K Disk Requires Music Composer cartridge

by Ken Collier

In the two years I've owned my 400 computer, I have enjoyed experimenting with Atari's **Music Composer** cartridge. Unfortunately, it only makes an organ-like tone that can't be changed. Think how much nicer it would be if you could control the actual sound of the notes as well as their pitch!

I wrote **Music Synthesizer** for this very purpose. Used in conjunction with the **Music Composer**, I can orchestrate my own four-piece band that doesn't take breaks. Sound changes are just a keystroke away. Anything from piano to organ to bongos to science fiction "weird" can be created, from a melodic ditty to a noisy dirge.

Atari's **Music Composer** cartridge must be used to compose the music. After a music file has been saved on disk or cassette, it can be entered into the **Synthesizer**. Files containing up to approximately 5000 notes are accepted. All ten phrases are independently controllable, so each phrase can sound different if desired. All voices and all ''arrange music'' commands are supported during playback. Also available are adjustable tempo and the ability to repeat a song up to 255 times automatically.

Music Synthesizer works by altering four sound parameters: attack, decay, volume drop and vibrato. "Attack" is the time required for a note to rise from no volume to maximum volume. "Decay" is the time required for the note to drop to a steady (sustain) volume. In Music Synthesizer, a note remains at sustain volume until its duration is over. Then it drops instantly to zero volume. Sustain and release (zero-drop) times cannot be varied; the difference in sound is small.

"Volume drop" determines how far a note drops from maximum volume before sustaining, from no drop to a complete drop. "Vibrato" is a repeated shift to a new pitch, followed by a return to the original pitch. Both the vibrato range and speed are variable. The range determines how far from the original pitch the note travels before returning. The same range will create an apparently larger sound difference for high-pitched notes than it will for lower notes. The reason can be deduced from the chart of notes on page 58 of the *Atari BASIC Reference Manual*: the values for the lower pitches are farther apart. If the range you specify is large enough, the pitch will "wrap around" the scale. The result can sound rather like a crazed marimba player. Vibrato speed determines how fast this pitch exchange takes place.

Typing the program.

The Atari BASIC program in **Listing 1** is the main data and data checking routine. This listing is used to create both disk and cassette versions of **Music Synthesizer**. The DATA statements are listed in hexadecimal (base 16) to make the program fit in a 16K cassette-based system. It makes typing the program a little more difficult, but it's a necessary evil.

Listing 2 must be added to **Listing 1** if you're using a 410 or 1010 cassette recorder.

Listing 3 must be added to Listing 1 if you're using a disk drive.


Listing 4 is the assembly-language source code for Music Synthesizer, written with the Atari Assembler/Editor cartridge. You do *not* have to type in Listing 4 to use the Synthesizer! It's provided for those readers who are interested in seeing how the program works.

Cassette instructions.

1. Type Listing 1 into your computer and verify your typing with **C:CHECK** (see page 70).

2. With **Listing 1** correctly entered, type in **Listing 2**. The program lines will automatically

JUMPMAN'S A GREAT GAME. BUT YOU'VE GOT TO WATCH YOUR STEP.



Meet the Alienators. A fiendish bunch who've planted bombs throughout your Jupiter Command Headquarters.

Your job? Use your lightning speed to scale ladders, scurry across girders, climb ropes and race

through 30 levels to defuse the bombs before they go off. That's the kind of hot, non-stop action we've

packed into the award-winning," best-selling Jumpman," and into Jumpman Jr.," our new cartridge version with 12 all-new, different and exciting screens.

Both games force you to make tough choices. Should you avoid that Alienator, climb to the top *1983 C.E.S. award winner. and try to work your way down, or try to hurdle him and defuse the bombs closest to you before they go off?

If you move fast you'll earn extra lives. But if you're not careful, it's a long way down.

So jump to it. And find out why Jumpman and Jumpman Jr. are on a level all their own.

One to four players; 8 speeds; joystick control. Jumpman has 30 screens. Jumpman Jr. has 12 screens.





merge with **Listing 1**. Make sure these new lines were typed correctly! It's a good idea to CSAVE the entire program at this point.

3. Type RUN and press RETURN. The program will begin checking the DATA lines, printing each line number in turn. You will be alerted if there are any problems. Fix incorrect lines and re-RUN the program as necessary until all errors are eliminated.

4. When all DATA is correct, you will be prompted to "Ready cassette and press RE-TURN." Put a blank cassette into your recorder, press the RECORD and PLAY keys simultaneously and hit RETURN. The message "Writing file" will appear and the program will create a boot-tape version of **Music Synthesizer**, displaying each line number as it goes. When the READY prompt reappears, the **Synthesizer** is ready to use. Be sure you have CSAVEd the BASIC program on a separate tape.

5. Whenever you want to use **Music Synthesizer**, do the following: Rewind the tape created by the BASIC program to the beginning. Turn your computer OFF and remove all cartridges. Press the PLAY key on your recorder and turn your computer back ON while holding down the START key. The computer will "beep" once. Press RETURN and the **Synthesizer** will load and run automatically.

Disk instructions.

1. Type **Listing 1** into your computer and verify your typing with **D:CHECK2** (see page 70).

2. With Listing 1 correctly entered, type in Listing 3. The program lines will automatically merge with Listing 1. Make sure these new lines were typed correctly! It's a good idea to SAVE the entire program at this point.

3. Type RUN and press RETURN. The program will begin checking the DATA lines, printing each line number in turn. You will be alerted if there are any problems. Fix incorrect lines and re-RUN the program as necessary until all errors are eliminated.

4. When all DATA is correct, you will be prompted to "Insert disk with DOS, press RE-TURN." Put a disk containing DOS 2.0S in drive #1 and hit RETURN. The message "Writing file" will appear and the program will create an AUTORUN.SYS version of **Music Synthesizer**, displaying each line number as it goes. When the READY prompt reappears, the **Synthesizer** is ready to use. Be sure you have SAVEd the BASIC program.

5. Whenever you want to use **Music Synthesizer**, do the following: Turn your computer OFF and remove all cartridges. Insert the disk containing the AUTORUN.SYS file into drive #1 and turn the computer back ON. Music Synthesizer will load and run automatically.

Using the Synthesizer.

If everything worked, **Music Synthesizer**'s main menu will be displayed. Type the letter of your choice. The options are:

Listen. Listen to a song. Push SELECT to stop a song before it ends. If no Music Composer files have been entered, the Synthesizer will print "No Data."

Retrieve. Enter a **Music Composer** file from disk or cassette. When prompted for a device name, type "C" for cassette or "D(number):filename" for disk.

Number. Number of times to play a song. The program counts down to zero; the default value is one. Pushing SELECT during playback resets Number to one.

Phrase Number. Which phrase to change (0-9). Hitting RETURN here will bring you back to the top of the main menu. If the selected phrase wasn't used in your file, the program will display a "No Data" message. Otherwise, it will prompt you for sound parameters:

Attack Rate. 1 is the fastest, 255 the slowest. Decay Rate. Same as Attack.

Volume Drop. 0 is no drop, 7 is a complete drop (like a drum).

Vibrato Range. 0 is no vibrato, 1 is the smallest range, 255 the largest.

Vibrato Speed. 1 is the quickest, 255 the slowest.

Tempo. Speed to play the song. 1 is the quickest (useful for hyperkinetics), 255 is the slowest (for water torture).

Hitting RETURN over any parameter value will leave that value the same. Hitting SYSTEM RESET restores all default values.

The rest is up to you. Enjoy all the variations possible, but have some sympathy for your friends and neighbors, too. "99 Bottles of Beer on the Wall" might drive them crazy, no matter how nice it sounds.

Listing 1.

TATAL PRITE TE TOTAL 1999 THEN
40 TOTAL=TOTAL+BYTE:IF TOTAL>999 THEN Total=Total-1000
45 NEXT X:READ CHKSUM:IF TOTAL=CHKSUM Then 25
50 GOTO 110 50 TE DEEK(195) ()6 THEN 110
100 2 "WRITING FILE":PASS=2:LINE=990:K
ESTORE 1000:TRAP 60:GOTO 25 110 ? "BAD DATA: LINE ";LINE:END
1000 DATA D820E22020A32120A3264C3C25A2 30A97F9D4403A9289D450320B2263028A9079D
420309009044030928904503,888 1010 0010 090090480309209049032056E4C0
88D008A90C9D42034C56E484D4208C26A2BAA0 27209624A230203E2068684C,359
1020 DATA C521090085000028840108B100C9
AAD035C8D002E6A181A0300AAA9480A5A19581 4C8D20A90385A081A00A0404,11
1030 DATA 85C1A90085A0C80002E6A1B1A0C9 FFF008C8D0F2E6A14C8D20C8D002E6A1B1A0C9
FFD0BAA206BDDA2085A6A92A,36 1040 DATA 85A7A9FFA001914688859485A085
9585A1F00EB1A091A6C8B1A091A6C8C9FFD0F2 CACA10D460002A402A802AC0,708
1050 DOTO 20021809009580CA10F860A203A9
0685A88589F031C902D0034C3123202F21C907 801FA889152185A6891C2185,432
1060 DATA A7202F216CA600F245549D8EF297 20212121212021A90095B9CA840A85A810C460
FE1006BD412185A0A92A85A1,136 1070 DATA BC1006B1A0600040800038E9010A
DE2006F0A49D1C064CF220A8B934069D080689
3E069D0C06B948069D1006B9,317 1080 DATA 52069D1406B95C069D1806980AA8
A9019589902C0689800095808981009584F002 F6894CF2200A09A09D28064C,861
1090 DATA F2209D20064CF2209D24064CF220 A9FD8D3002A9268D3102A9628DC80260204925
20E22020D325200D20205C20,892 1100 DATA 4C242220C6264820482468C94CF0
16C952F0DEC94EF031C950F06BC954F049208C
264CC521A595059705990598,4 1110 DATA D0034C5324A265A02720712620CD
2420EC2020B1242038254C0A25A28FA0272071 262066251006209D264C0A22,348
1120 DATA D006AAF0F5CA86B82048244CC521 A5C1209024A212A027202B231006209D264C2A
22D0E40AF0F585C14C2422A2,368 1130 DATA 1FA027202B23D0D3C90A9006209D
264C4822AAF0F785A80AA8B98100D0034C5324
2048240608BD340620902402,848 1140 DATA 2C0027202B231006208C264C6022
D008AAF0F5A6A89D3406204824A6A8BD3E0620 9024A23AA027202B23100620,595
1150 DATA 8C264C8E22D008AAF0F5A6A89D3E 06204824A6A8A9AE38FD48064A209024A280A0
2720282330060017C9089006,188 1160 DATA 208C264C822200850FA90E38E50F
A6A89D4806204824A6A8BD5206209024A247A9
272028231006208C264CE322,450 1170 DATA 0005A6A89D5206204824A6A8BD5C
06209024A256A027202B231006208C264C0423 D008AAF0F5A6A89D5C064C24,691
1180 DATA 222071264C6625A4A8BD2C06D012 DE3006F0034C2721B59CD0069900D29901D2F6
B0D002F6B4B59CD011A90195,804 1190 DATA C6BD08069D0006A9A29901D295A9
A900A885AE95BD9D2C06BD18069D0406858085
A0858485A181A0C955D00898,255 1280 DATA 95C6A4A89901D24C1A24C956D005
A9244C0F24C97FD009F6B0D0ABF6B44C4A23C9 FFD010A90095C6A4A89901D2,117
1210 DATA A90195894CF2204A26AE4A26AEA0 00C9079006E907C84CC0234889012485AD68A8
89082465ADA4AE79052485AD,985 1220 DATA BD2406C981800865ADC9259024E9
244CE723297F85AFA5ADE5AFC925901369234C F823000C182400FF01000204,488
1230 DATA 0507090BA89D82695C2A4A89900 D2F6B0D002F6B4B5B085A0B5B485A1A000949C
B1A00A369C4AA8B93B249D30,276
1240 DATA 064C27210406080C101820304060 80C0A227A9009D5728CA10FA60204824A278A0
272071264CC521A203A006DE,941 1250 DATA 0406D021858DF00A85C29900D2D6
BD4C8424B5C2F00F38FD14069900D2F6BDBD18 069D04068888CA10D56085D4,490
assessessessessesses and a second sec

1260 DATA A2ABA02720682685D520AAD920E6
D8D8A0FFC8B1F3291F996628B1F310F460A5C1 85AFA90485A6A03088D0FD20,808
1270 DATA 1826C6A6D0F4206024C6AFD0E960 2029258D08D22065E4A203A006A900959C95B0
958495C69D24069D20069D1C.975
1280 DATA 0609019D2C069589A9AA9D2806A9 A095A9899500D0029589CA888810D160A58905
BAA5BBA5BCD012A5B8F005C6,498
1290 DATA B84CE7212048242029254CC5214C FE21A206A9009D01D29D00D2CACA10F660A511
D029C61120292585B8204824,988
1300 DATA 4CC521A209A9409D3E069D5C06A9 019D3406A9009D5206A9A29D4806CA10E660A9
0085AFCE7A2820C626C99BF0,796
1310 DATA 39C97ED013A5AFF0F1C6AFA6AFA9 FF9D7A28FE7B284C6D25A6AFE003F0DCC93090
D8C93AB0D4A6AF9D6606E91F,478
1320 DATA 9D7A28A9FF9D7B28E6AF4C6D25A6 AFD003E6AF60A96685F3A90685F4A9009D6606
85F22000D820D2D9D8A5D4A6,695
1330 DATA D5F002A28060A29EA02720682685 AFCE6B2820C626A6AFC97ED0108AF0F4C6AFA9
FF9D6A28FE6B284CDF259D7F,793
1340 DATA 28C998F01538E9209D6828A9FF9D 6C28E6AFE8E011D0CE4CE825FE6B2860A203A0
0685C6F042DE0006D03DC901,653
1350 DATA F007C902F0204C6226F6A9B5A999 01D2DD2806F006BD08064C4726F6C6BD0C069D
00064C6226B5A9DD1006F00C,488
1360 DATA 900AD6A985A99901D24C4426F6C6 8888CA108560A95785A4A9284C7726A96885A4
A92885A586A284A3A00081A2.297
1370 DATA F01938E92091A4C84C7F26A020A2 7F8E1FD08E0AD4CA10F78810F260208C264C48
24A220203E20A9C49D4403A9,290
1380 DATA 269D4503A9039D4203A9049D4A03 A9009D4B034C56E44B9BA220A9009D48039D49
03A9079D42034C56E4F3E6D9,696
1390 DATA CCC186ADA299908888079726C6660 5855514C4844403C3935322F2D2A282523211F
1D70707047CA270770700707,701
1400 DATA 0707077070070741FD2654454D50 4F20312D3235353A005048524153452023312D
393A0041545441434B20312D,338
1410 DATA 3235353000444543415920312D32 35353000562E52414E474520302D3235353009
562E535045454420312D3235,816
1420 DATA 353A005055534820425245414B20 544F2053544F50004E4F204441544100564F4C
2F2844524F58283820373688.526
1430 DATA 5245504541545320312D3235353A 00444556494345204E414D453F004355525245
4E542056414C55453A00492F,352
1440 DATA 4F204552524F5220434F44453A00 000060757369630073796F7468657369706572
00006D757369630073796E74686573697A6572 0000000062790006B656E00,536
1450 DATA 636F6C6C696572000000000002C69 7374656E000000000000000000000000000000032
65747269657665000000000,679
1460 DATA 00000000000002E756D62657200 0000000000000000000000000000000000
006368616E6765000000000,457
1470 DATA 000034656D706F00000000000000 000000000000000000000
000000000000000000000000000000000000000

CHECKSUM DATA (see p. 70)

.

-

1 DATA 353,955,686,427,745,192,617,545 ,276,445,496,549,150,536,720,7692 1020 DATA 29,320,981,723,704,675,689,6 23,563,432,681,654,517,704,729,9024 1170 DATA 745,704,992,56,935,803,904,4 41,866,967,735,932,625,970,467,11142 1320 DATA 153,284,95,914,846,793,840,5 19,158,167,295,209,207,938,802,7220 1470 DATA 471,471

2 REM **** DISK VERSION *** 65 IF P455=2 THEN PUT #1,224:PUT #1,2: PUT #1,225:PUT #1,2:PUT #1,0:PUT #1,32 :CLOSE #1:END 70 ? "INSERT DISK WITH DOS, PRESS RETU RN";:DIM IN\$(1):INPUT IN\$:OPEN #1,8,0, "D:SYN.0BJ" 90 PUT #1,255:PUT #1 255:PUT #1 0:PUT

LDX #6 LDA TRVTBL,X BTA TMP2 LDA #VC1/256 STA TMP2+1 LDA #255 LDY #1 BTA (TMP2),Y DEY LDA TABLE+22

TR1

LDX #6 LDA TRVTBL,X STA THP2 DA TRVTBL,X STA THP2 index lo index lo index lo index lo sta THP2+1 index hi LDA #VC1/256 end of rec flag LDY #1 STA (TMP2),Y init record DEY Zero Y register LDA TRUE+20,X voice addr lo record of set zero Y register LDA TRUE+20,X index lo

2 REM *** CASSETTE VERSION *** 65 IF PASS=2 THEN FOR X=1 TO 109:PUT # 1,0:NEXT X:CLOSE #1:END 70 ? "READY CASSETTE AND PRESS RETURN" ;:OPEN #1,8,128,"C:":RESTORE 200:FOR X =1 TO 35:READ N:PUT #1,N:NEXT X 200 DATA 0,18,221,31,255,31,169,60,141 ,2,211,169,0,141,231,2,133,14,169,56,1 41,232.2 41,232,2 210 DATA 133,15,169,0,133,10,169,32,13 3,11,24,96

*= \$0600

*= \$80

SYNCNT SYNCNT ATTACK DECAY DECAY DECAY VSCUUNT LINECNTE HIGHVOL HIGHVOL BURCACK DURCACK PDECAY PDECAY PDECAY PDECAY PDECAY PVSPEED NMBUF I

90 PUT #1,255:PUT #1,255:PUT #1,0:PUT #1,32:PUT #1,111:PUT #1,40 Input MUSIC COMPOSER files. MUSIC COMPOSER 4 LDX #IOCB3 LDA #IOCB3 LDA #IOCB4 LDA HAMME%FF STA ICBAL,X LDA #MAME/256 STA ICBAL,X LDA #MAME/256 STA ICCOM,X LDA #BUFF%FF STA ICBAL,X LDA #BUFF%FF STA ICBAL,X LDA #BUFF%FF STA ICBL,X LDA #BUFF%FF STA ICBL,X LDA #BUFS%FF STA ICBL,X LDA #BUFS%FF STA ICBL,X JPY #EOF DFY #EOF files. use IOCB #3 filename lo buffer addr lo filename hi buffer addr hi open file error? get characters command byte read buffer lo buffer addr hi buffer addr hi read unfer len lo buffer len lo buffer len hi read en hi buffer len hi read en hi buffer cata of file? yes. come and byte close file MUSIC SYNTHESIZER DATAIN Page Six variables. syn counter attack counter decay counter minimum volume vibrato range vibrato speed voice counter line counter line counter transpose value maximum volume need new note duration count phrase decay phrase decay phrase decay phrase v.speed numeric buffer CLOSEIT Input/output error handler. STY FRØ JSR BELL LDX #ETX&#FF LDY #ETX/26 JSR CURNT2 LDX #IOCB3 JSR CLOSEIT PLA JMP CHOICE save error code ring bell I/O err meg lo I/O err meg lo print megtode use IOCB 3 close file pull two byte return address choose option FPPNP Page Zero variables. voices/phrases tied note flags Read through data and find PHRASE data,VOICE data, and MISCELLANEOUS data and store location in table. I MISCELLANEOUS data and I location in table. PDINTERS LDA #Ø STA PTR LDY #BUFF/256 STY PTR+1 TAY SETI LDA (PTR),Y CMP #170 BNE SET2 INY WHICH1 LDA (PTR),Y BNE WHICH1 INC PTR+1,Y BNE WHICH1 INC PTR+1,Y STA TABLE,X LDA (PTR),Y BNI MISC STA PTR LDA (PTR),Y ASL A get zero index lo buff addr hi index hi set Y to zero get byte no. increment index overflow? yes, inc high get byte misc. record? use as index save address of record in table continue offset by 3 bytes in index get zempo get zero to reset index overflow? yes. inc hi get byte end of record? yes. inc index overflow? DED SET2 INY BNE ENDMARK INC PTR+1 JMP ENDMARK INY BNE SET3 INC PTR+1 LDA (PTR),Y CMP #255 BNE SET1 SET2 SET3 no. Transfer the VDICE records to storage areas set aside.

	*=	\$80	
I ABLE PIED PIENDX PIENDX PODE PODE PODE PODE PODE PIENE PIE	***********	*** ** *	voices/phrases tiad note flags tamp index print index 2 temporary 2 voice index 2 temporary 2 voice index current volume note value temporary 2 voice index temporary 2 voice index 2 temporary 2 voice index 2 temporary 2 voice index 2 temporary 2 voice index 2 temporary 2 temporary 2 voice index 2 temporary 2 voice index 2 temporary 2 voice index 2 temporary 2 temporary 2 voice index 3 voice index 3 voice index 3 voice index 3 voice index 3 voice
LIX	:	\$F2 \$F3	F.P. register Ø F.P. index F.P. buffer
Miscel	lanec	ous labels.	
I CIOV SIGINV AFP FASC IFP FPI ICCOM ICBAL ICBAL ICBAL ICBAL ICBAL ICAX1 ICAX1 ICAX2 OPEN CLOSE READ EOF IOCB2 IOCB3 WSPACE BUFS AUDF1 AUDF1 AUDF1 SULSTL CCONSOL SKCTL WSVNC RETURN BACKS VLEN I Setup		E 4 3 6 E 4 4 5 3 E 4 4 5 3 E 1 8 9 0 E	CID vector SID init vector ASCII to F.P. F.P. to ASCII INTEGER to F.P. F.P. to INTEGER command byte buffer addr hi buffer len hi aux info 1 open command close command get characters end file flag IDCB #2 offset Workspace addr Workspace addr buffer size audio freg 1 audio freg 1 audio freg 1 display list backgnd color break key flag console speaker serial 1/D ctrl audi for sync return key backspace key voice buff len
START	CLD		clear decimal
	JSR JSR JSR JMP	CLRTBL SETDL OPENKBD STOPIT	clear tables set display open keyboard continue

TR2 TRN	LDA TABLE+21,X voice rec hi STA PTR+1 index hi BEQ TRN empty voice rec LDA (PTR) y put voice byte STA (TMP2),Y in voice but INY inc index LDA (PTR) y put 2nd byte STA (TMP2),Y inc index EMP #255 end of voice? BNE TR2 no. EX yes. dec count DEX index by 2 BPL TR1 all voices?
1	RTS yes. continue
TRVTBL	.WORD VC1,VC2 voice addr .WORD VC3,VC4 table
Erase	old table before input.
ĆLRTBL CT1	LDX #27 init index LDA #Ø get zero STA TABLE,X store table DEX dec index BPL CT1 done? RTS yes.continue
Check	to see if a VOICE a new record.
i needs	
NEXTREC	LDX #3 init index LDA #6 init voice index STA XSTORE save voice index LDA STATUS,X BEQ INCX no. CHP #2 need voice rec? BNE GETREC yes. JMP PLAYIT play note
i Get a :	new VDICE record
I and pro	
GETREC	JSR FINDREC record byte CMP #7 valid commands? BCS STATUSI no. end voice make index LDA JMPTBL,Y jmp addr lo STA TMP2 jmp pointer lo LDA JMPTBH,Y jmp addr hi STA TMP2+1 jmp pointer hi JSR FINDREC operand byte JMP (TMP2) go to it
JMPTBL	.BYTE NEXTREC& FF, GOTO1& FF
ЈМРТВН	BYTE NEXTREC&&FF, GOTO1&&FF BYTE PLAY1&&FF, TRANS1&&FF BYTE VOLUME1&&FF, NEXTREC&&FF BYTE COUNT1&&FF, BYTE NEXTREC/256, GOTO1/256 BYTE PLAY1/256,TRANS1/256 BYTE VOLUME1/256, NEXTREC/256 BYTE COUNT1/256
Clear	status.
STATUS1	LDA #Ø get zero STA STATUS,X stop voice
Increa	ent to next VOICE.
INCX	DEX dec index TXA put in Acc ASL A times 2 STA XSTORE voice index BPL NEXTREC done yet? RTS yes. continue
Lookup in VOI	next VOICE command CE storage area.
FINDREC	INC VCOUNT,X voice cnt LDA FTBL,X voice addr lo STA PTR LDA #VC1/256 voice addr hi STA PTR+1 index hi LDY VCOUNT,X voice count LDA (PTR),Y get byte Continue
FTBL	.BYTE VC1%\$FF voice table .BYTE VC2%\$FF .BYTE VC3%\$FF .BYTE VC4%\$FF
If VOI then p	CE record is a GOTO rocess the jump.
ботоз	SEC #1 subtract 1 SEC #1 multiply by 2 DEC LINECNT,X dec linecount BEQ NEXTREC done? yes. STA VCOUNT,X point to line JMP NEXTREC get next record

Set sou PHRASE	ind parameters number and set 's location in TAY	for index to memory. use as index
	LDA PATTACK, Y	attack shadow
	STA DECAY Y	decay shadow decay count
	BIA DRUP, A	decay shadow decay count min vol shadow min vol value f-range shadow
	STA VRANGE, X LDA PVSPEED, Y STA VSPEED, X	freq. range speed shadow vibrato speed index to Acc multiply by 2 to index again out one
		vibrato speed index to Acc
	ASL A	to index again
	STA STATUS, X STA GETNOTE, X	get rec status need a note
	STA PTRL X	phrase tol lo phrase tol lo
	BEQ PLAY2	phrase tbl hi data in table?
PLAY2	INC STATUS, X	to index again get one get rec status næed a note phrase addr lo phrase tbl lo phrase tbl hi data in table? yes. play it get next rec
Set vol	lume.	
VOLUME1	ASL A DRA #\$AØ	times 2 pure tone save it get next rec
	STA HIGHVOL, X	save it get next rec
Store	the PHRASE coun	
COUNT1	STA LINECNT, X JMP NEXTREC	save count get next rec
Do tra	nsposition.	
TRANS1	STA TRANSPOS, X	get next rec
I Iiniti.		
SETDL	LDA #DLIST&*FF STA SDLSTL LDA #DLIST/256	display lo DL pointer lo
	SIA SULSIL+1	display lo DL pointer lo display hi DL pointer hi dark blue
	LDA #\$62 STA COLBK RTS	background continue
i Get ne	w file.	
RETRIEVE	JSR DEFAULT JSR CLRTBL	do defaults
	JSR NAMEIT JSR DATAIN	clear table get filename read data
	JSR POINTERS JMP NMBR1	set pointers back to menu
Get us	er input from k	eyboard.
CHOICE	JSR GETKEY	get character push value erase window
	JSR ERASE PLA CMP #'L	DUIT ASING
	BED LISTEN	play the music? yes. load file?
	BEQ RETRIEVE CMP #'N	yes. repeat count?
	BEQ NUMBER CMP #'P BEQ CPHRASE	phrase change?
	CMP #'T BEQ CTEMPO	yes. tempo change? yes.
	JSR BELL JMP CHOICE	yes. ring bell try again
	to the music.	
LISTEN	LDA TABLE+21 ORA TABLE+23	OR together high bytes of
	DRA TABLE+25 DRA TABLE+27 BNE LIS1	high bytes of voice pointers to see if any are active?
LISI	JMP NODATA	
	LDA TABLE+21 DRA TABLE+25 DRA TABLE+25 DRA TABLE+25 DRA TABLE+27 BNE LISI JMP NODATA LDX #GTX25F JCN PRINTD JSR PREFAULT JSR NEEPREC JSR DELAY JSR BRKCHK JMP FINISHED	play msg lo play msg hi print msg
PLAYING	JSR NEEDREC	voice rec synthesizer
19.30	JSR DELAY JSR BRKCHK JMP FINISHED	set defaults voice rec synthesizer break key? all done?
Store	# times to repo	eat music.

NUMBER	LDX #NMTX&&FF LDY #NMTX/256 JSR PRINTD	number msg lo number msg hi
NMBRE NMBRØ	LDX #NMTX&\$FF LDY #NMTX/256 JSR PRINTD JSR GETNUM BPL NMBRØ JSR RINGER JMP NUMBER BNE NMBR1 TAX	print msg get number range error? yes. ring bell try again
NMBR1	DEQ NMBRE DEX STX REPEAT JSR ERASE JMP CHOICE	valuë zero? no. 1-255 store Ø-254 erase window goto menu
i Change CTEMPD	TEMPO of playb LDA TEMPO JSR CURRENT LDX WTTX&\$FF LDY WTTX/256 JSR TXNUM	get tempo print it tempo msg lo
TEME TEM1	JSR TIND BPL TEM1 JSR RINGER JMP CTEMPO BNE NMBR1 TAX BEQ TEME STA TEMPO JMP NMBR1	tempo msg ni ? msg / get num numeric error? yes. ring bell try again return? no. zero value? no. 1-255 continue
Change sound	parameters of for one phrase.	
CPHRASE	LDX #PTX&*FF LDY #PTX/256 JSR TXNUM BNE NMBR1	phrase msg lo phrase msg hi print/get num return? no. >97
CIE	BCC C1C JSR RINGER	ring bell
CIC	TAX BEO CIE STA XSTORE ASL A TAY	num = zero? no. save number times 2 use as index
С3	LDA TABLE+1,Y BNE C3 JMP NODATA JSR ERASE LDA YXSTORE LDA YATTACK,X JSR CURRENT JSR CURRENT LDY #ATX/256 JSR TXNUM BFL C3A,	active phrase? no, erase window get phrase # attack value
	JSR TXNUM BPL CJA JSR BELL	print it attack msg lo attack msg lo attack msg lo print/get num numeric error? no. ring bell try again return? no. test zero
C3E C3A	JMP C3 BNE C5A	try again return?
	TAX BEQ C3E LDX XSTORE STA PATTACK, X	zero value? no. get index
C5A		no. get index save extack erase attack erase attack get index detay value print it decay mag ho decay ho decay mag ho decay ho decay mag ho decay ho
	LDX XSTORE LDA PDECAY,X JSR CURRENT	decay value print it decay msg lo
	LDX #DTX&#FF LDY #DTX/256 JSR TXNUM BPL C5B</td><td>decay msg hi print/get num numeric error?</td></tr><tr><td>C5E</td><td>JSR BELL JMP C5A BNE C6A</td><td>yes. ring bell try again</td></tr><tr><td>C5B</td><td></td><td>return? no. test zero zero?</td></tr><tr><td>C6A</td><td>BEQ C5E LDX XSTORE STA PDECAY,X JSR ERASE LDX XSTORE LDA #\$AE</td><td>ro, get index new decay erase window get index</td></tr><tr><td></td><td>SEL</td><td>get index maximum volume set carry flag</td></tr><tr><td></td><td>SBC PDROP,X LSR A JSR CURRENT LDX #VTX&\$FF LDY #VTX/256</td><td>get index maximum volume set carry flag sub min volume $\emptyset \cdot .14 => 0 \cdot .7$ print it v.drop msg lo v.drop msg hi</td></tr><tr><td></td><td>TOD TYNUM</td><td>v.drop msg lo v.drop msg hi print/get num</td></tr><tr><td></td><td>BMI C6E BNE C8A CMP #B</td><td>v.drop msg hi print/get num numerič error? no. >7?</td></tr><tr><td>CAE</td><td>BCC CBC JSR BELL</td><td></td></tr><tr><td>CBC</td><td>ASL A</td><td>yes. ring bell try again multiply by 2 use later maximum volume</td></tr><tr><td></td><td>LDA #\$AE SEC SBC TMP</td><td>subtract drop</td></tr><tr><td></td><td>LDX XSTORE STA PDROP, X</td><td>get index minimum volume</td></tr></tbody></table>	

A.N.A.L.O.G. COMPUTING

ISSUE 15

PITSTOP WHERE WINNING IS THE PITS




You'll never make Grand Prix champion just driving in circles. You've got to stop sometime. The question is when. Right now you're in the lead. But the faster

98

you go, the more gas you consume. And the quicker your tires wear down. If you do pull into the pits, though, you lose

If you do pull into the pits, though, you lose precious seconds. So it's up to you to make sure the pit crew is quick with those tires. And careful with that gas. Otherwise, poof! you're out of the race. See your retailer for available computer formats. So what'll it be, Mario? Think your tires will hold up for another lap? Or should you play it safe and go get some new ones? Think it over. Because Pitstop[™] is the one and only road race game where winning is more than just driving. It's the pits. Goggles not included. One or two players; 6 racecourses, joystick control.





SAIGON: THE FINAL DAYS

Vietnam, 5/75. Crashing through the dense jungle foliage, you hear the distant fire of the NVA camp guards. You've escaped, but you have a long way to go before you reach Saigon — if you ever do. Uncle Sam is pulling out, and Saigon holds your only hope of ever going home.

SAIGON: THE FINAL DAYS

By Jyym Pearson, Robyn Pearson & Norman Sailer Gritty realism and historic fact blend to form a unique adventuring experience that plunges you into a controversial chapter of recent history.

Visit your local dealer today, or call us for your copy! 800-327-7172

Available for your 16K TRS-80 Model 1 or 3, in either tape or disk format, for only \$24.95.

The Atari tape version (needs 16K) is \$24.95. The Apple version has great full-color hi-res graphics for \$34.95.



BOX 3435 • LONGWOOD, FL 32750 (305) 862-6917

Photo by Paul Grupp

(149

CBA	JSR	ERASE	erase window
	LDX	ERASE XSTORE PVRANG, X	get index
	JSR LDX LDY	CURRENT	print it
	LDX	HRTX& FF	V.range msg lo
	-RLRPEXARXARXYRLRPEXQXAP	EXPORT CORE CONTRANNT CONTRANNT CONTRANNT CONTRANNT CONTRANNT CONTRANNT CONTRANNT CONTRANNT CONTRANNT CONTRANTT CONTRANTT CONTRANT CONTRANT CONTRANT CONTRANTT CONTRANTT CONTRANTT CONTRANTT CONTRANTT CONTRANTT C	erase window oet index vibrato range print it v.range msg lo v.range msg lo v.range msg lo print/get num numeric error? yes. ring bell try again return? no. get index vibrato range erase window get index vibrato speed print it v.speed msg lo v.speed msg lo v.speed msg lo print/get num numeric error? yes. ring bell try again return? no. test zero yes. error yes. error yes. error get index vibrato speed continue
	BPL	CBB	numeric error?
	JMP	CBA	try again
CBB	BNE	CIØA	return?
	STA	PVRANG, X	vibrato range
CIØA	JSR	ERASE	erase window
	LDA	PVSPEED, X	vibrato speed
	LDX	HSTX&SFF	V. Speed mag 10
	LDY	#STX/256	v-speed msg hi
	BPL	C1ØB	print/get num
C1ØE	JSR	BELL CIØA CIIA	yes. ring bell
CIØB	BNE	CIIA	return?
	TAX		no. test zero
	LDX	C10E XSTORE PVSPEED, X	yes. error oet index
	STA	PVSPEED, X	vibrato speed
CIIA	JMP	In Date	continue
TXNUM	JSR	PRINTD	print string
	JMP	BEINUM	get number
I Play th	ne no	otes.	
PLAYIT	LDY	XSTORE	get index
A CALL PRO		XSTORE GETNOTE, X NEWNOTE DURCNT, X NOTEDONE	get index need note? yes. get a note dec note length
	BNE	DURCHT, X	dec note length
	BEQ	NOTEDONE	note done? yes
NOTEDONE	JMP LDA BNE	TIED.X	yes, get a note dec note length note done? yes, another voice note tied?
	BNE	NEWNOTE	yes. skip
	STA	AUDE1 Y	zero volume
NEWNOTE	INC	PTRL, X	note patr lo
	INC	NOTEDONE INCX TIED,X NEWNOTE AUDC1,Y PTRL,X NW2 PTRH,X TIED,X NW3A #1 SYNSTAT X	another voice note tied? yes. skip pero volume note par lo overflow? no. note par lo overflow? no. note par hi statied? yes. skip attack token set status attack token set status attack token set status attack count starting volume gek zero set Y to zero init accidental vibrato spaed speed count phrase ptr lo save pointer lo phrase ptr hi save pointer hi get note rest? no. skip Acc. 0
NW2	LDA	TIED, X	note fied?
	LDA	NWSA #1	yes. skip attack token
	STA	#1 SYNSTAT,X ATTACK,X SYNCNT,X #\$A2 AUDC1,Y VOLNOW,X	set status
	STA	SYNCHT X	save count
	LDA	#\$A2	starting volume
	STA	VOLNOW X	save volume
NW3A	LDA	*0	get zero
	STA	ACCID	init accidental
	STA	ACCID VSTAT, X GETNOTE, X	vibrato status
	LDA	VSTAT,X GETNOTE,X VSPEED,X VIBCNT,X PTRL,X PTRL,X PTR	vibrato sneed
	STA	VIBCNT, X	speed count
	STA	FTR FTR	save pointer lo
	LDA	PTRH, X PTR+1 (PTR), Y	phrase ptr hi
	LDA	(PTR) Y	save pointer hi
	CMP	#85 NW3	rest?
	TYA		Acc = Ø
	STA	SYNSTAT, X XSTORE AUDC1, Y GETDURA	synthesizer off
	STA	AUDC1 Y	zero volume
NUT	BILBLSLSSLTSSSLSLSLCBTSLSJC	GETDURA	no. skip Acc = Ø synthesizer off get index Zero volume get duration Cf6?
NW3	BNE	NW4	no. skin
	BLJCBIBIJC	GETDURA #86 NW4 #36 NW5 #127 NW5 PTRL_X PTRL_X NEWNOTE PTRL_X NEWNOTE PTRL,X NEWNOTE NW6 #0	no. skip C6 index
NW4	CMP	NW40 #127	C6 index get frequency measure? no. skip note pointer lo overflow? no. note pointer hi get a new note end of phrase? no. skip oet a zero
	BNE	NW5	no. skip
	BNE	NEWNOTE	note pointer lo
	INC	PTRH, X	note pointer hi
NW5	CMP	#255	end of phrase?
	BNF	NW6	no. skip
	LDA STA LDY	SYNSTAT X	synthesizer off
	LDY	XSTORE AUDC1, Y	get index
	STA		get voice token
	STA	STATUS X	set status
NW6	LSR	A	divide by 2
	ROL	ACCID	carry into ACCID
	ROL	ACCID	next voice rec divide by 2 carry into ACCID divide by 4 carry into ACCID
NW7	ROL LDY CMP	₩Ø ₩7	init octave # compare 07
	BCC	NWB	in range? yes.

4W34	42000000000000000000000000000000000000	#7 NW7 DCTTE NOTTE	L,Y D,Y D,Y SPOS,X SDN	sitsosgunaaastudainmttsgtiymt 3 Unracaesoducaarwm r. & as nsa sky o Unracaesoducaarwm r. & as nsa sky o	accone cos socte now onking of the socte of the socte of the socie of	7 # fset ve dex et et oint
TRANSDN	JANDAACPCCP ASTDBCCCP	NW36F TNDTP NM7746-7 NW3W36-7	1	tryns getans getans ymary ary	gain pose it pose nge? skip in in	it
CTBL ACTBL NOTBL	. BYT		12,24,3 \$FF,1 2,4,5 9,11	36 oct accid note	ave enta tabl	table 1 table
1 1w4ø	LDA STA LDY STA	NOTE VNOT XSTO AUDF	S,Y E,X RE 1,Y	use a get a get i poke	s in it ndex hard	dex 1 note ware
Compute		e du	ration.		er ti	bl 10
SDUR 1	IBILSUSUSUSUSUSUS	TIED	1× 5×v	nr.nr.nr. ovesinnn oaura yppppgzdmirtetvx uet	loin the er the er od ion the ion the ionthe ionthe ionthe ionthe ionthe ionthe iont	er hi bl lo o bl hi i flag byte carry i=tied ck ck ration
SDTBL	. BY1 . BY1 . BY1 . BY1		6,8 ,16,24 ,48,64 ,128,1	durat 72	ion	table
ERASE ERSC	LDX LDA STA DEX BPL RTS	at 5 #39 #0 TX1, ERSC			tes ay b in ment	039 lank window index index
NODATA	JSR LDX LDY JSR JMF	ERAS #NTX #NTX PRIN CHOI	emory, E & FF /256 TD CE	erase no da no da print goto	win ta m ta m it menu	dow sg lo sg hi
I Add VII VIBRATO VBRT	LDY DENEA BLDE LBEDAACD		NT,X T,X T,X T,Y X T,X Y X	init hardw v.spe vibra get get tet i	se p requi	tatus itch ency ware
PUTVIB	LDA BEQ SBC SBC STAC LDA STA	VNOT VNXT VRAN AUDF VSTA VSPE VIBC	E, X GE, X 1, Y ED, X NT, X	contino seub e vibera vibra	ib r. hard	ange ware

	DEX BPL RTS	VBRT	hardware index do it twice dec index done? no. continue
Print	curre	ent sound v	alue.
CURRENT	STA		sava value
	LDX	FRØ #CTX&*FF #CTX/256 PRINTU FRØ+1	current mag lo current mag hi print in top zero in F.P. h INTEGER to F.F F.P. to ASCII clear decimal init index
CURNT2	JSR	PRINTU FRØ+1	print in top
	STA JSR JSR	IFP FASC	INTEGER to F.F
	CLD LDY INY	#SFF	clear decimal
PNUM	INY	(INBUFF),Y	
	LDA	#\$1F	get ASCII to display coo put msg window get ASCII end of string
	STA LDA BPL	#\$1F TX1+15.Y (INBUFF),Y	get ASCII
	RTS	PNUM	yes. continue
Add de	lay -	to create TI	EMPO.
DELAY	LDA	TEMPO	music tempo
DEL	LDA STA LDA	TMP #4	music tempo save it do SYN 4 times
DEL1	STA	TMP2 #48	
DEL1 DEL2	STA LDY DEY BNE		dec count
	JSK	DEL2 SYN	
	DEC	TMP2 DEL1 VIBRATO	dec 4 times cr done? no. vibrato effect
	JSR DEC	TMP	dec tempo valu done? no.
No.	DEC	DEL	done? no. continue
Plug i		Fault values	CALL AND
PDEFAULT	JSR	SHUTOFF	zero sounds
	JSR	SHUTOFF AUDCTL SIDINV	zero audio ctr init hardware
	STAR JSR LDY LDY A STA	#5	init index
DEF1	LDA	#6 #Ø TIFD X	init tbl index get zero zero tied phrase tbl lo phrase tbl hi svo status
	STA	PTRL,X	phrase thl lo phrase thl hi
	STA	SYNSTAT X	syn status
	STA	TIED,X PTRL,X PTRH,X SYNSTAT,X TRANSPOS,X LINECNT,X VCOUNT,X #1	phrase tol ni syn status transpose voice line voice rpt cnt net one
	LDA STA STA	#1	voice rpt cnt get one need new note need new recor define high vo new high vol current volume new volnow
	STA	GETNOTE, X STATUS, X	need new recor
	LDA STA LDA	HIGHVOL.X	define high vo new high vol
	STA	#SAØ VOLNOW,X	current volume new volnow
	LDA	VOLNOW, X TABLE+21, Y DEF2	voice tbl hi
DEF2	STA	STATUS, X	shut off voice
	DEY		dec index dec table inde
	STA DEY DEY DEY BPLS	DEF1	dec table inde do it twice done? no. continue
Check	if al	1 VOICES AT	
FINISHED			e done.
TRISHED	DRA DRA	STATUS STATUS+1 STATUS+2 STATUS+3 ALLP REPEAT	OR status of all voices
	DRA DRA BNE	STATUS+2	of all voices together. if result <> Ø, keep playing play again? no. end it dec repeat val play it again
		REPEAT	play again?
	DEC	REPEAT	no. end it dec repeat val
ALL3	JMP	ERASE	annan
Lune 1	JAP	ALL3 REPEAT LISTEN ERASE BHUTOFF CHOICE PLAYING	goto menu
ALLP			cont playing
Stop a			
SHUTOFF	LDX	#6 #Ø	init index zero sound val
SHUT		AUDC1,X AUDF1,X	zero volume
	DEX		der inder
	STA DEX DEX BPL RTS	SHUT	do it again done? no.
,	RIS		continue

A.N.A.L.O.G. COMPUTING

ISSUE 15

PAGE 91

BRKCHK STOPIT	LDA BRKKEY BNE BRKX DEC BRKKEY JSR SHUTOFF STA REPEAT JSR ERASE JMP CHOICE	get break key key hit? no. reset break turn off sound reset repeat goto menu goto menu sfault.
BRKX	LDX #9 LDA #64 STA PDECAY,X STA PVBPEED,X LDA #1 STA PATTACK,X LDA #64 STA PVRANG,X LDA #642 STA PDROP,X DEX BPL SYND RTS	do ten phrases default decay, vibrato speed default attack default vibrato range default miniaum volume dec index done? no. continue
Input	and print a num	ber.
GETNUM	LDA HØ	get zero
GN1	LDA #0 STA TMP DEC TX2+15 JSR GETXEY CMP #RETURN BEQ GN3 CMP #0ACK5 BNE GN2 LDA TMP DEC TMP DEC TMP LDX TMP LDX TMP LDX TMP LDX TMP STA TX2+15,X	get zero save as pointer cursor SFF Js it a return yes. goto exit backspace? no. goto BN2 get pointer get pointer
GN2	INC TX2+16, X JMP GN1 LDX TMP CPX #3 BEG GN1	det margin=ø? dec pointer use as index cursor char put cursor make space get a char get pointer three digits? yes. try again .LT. ABGUI Ø?
GN3	STA TX2+15, X LDA #\$FF STA TX2+16, X	ST. ASCII 97
GNS	JMP GN1 LDX TMP BNE GN4 INC TMP RTS	any characters? no. set <>zero
GN4	RTS LDA #NMBUF%FF STA INBUFF LDA #NMBUF/256 STA INBUFF STA INBUFF STA CIX STA CIX JSR AFP JSR FFI CLD FRØ LDA FRØ LDX FRØ+1 BEQ GN5 LDX #68Ø	yes. try again get index put in buffer display code put in window cursor char put cursor inc position get a char get pointer any characters? no. set <>zero continue buffer adr lo inbuff pntr lo buffer adr lo buffer adr lo buffer adr hi inbuff pntr hi non numeric number +1 FP offset. F.P. to INTEBER clear decimal get value test >235 no. ok. set minus flag continue
GN5	RTS	continue
I Name t	the INPUT device	· Satisfield
NAMEIT	LDX #ITX&*FF LDY #ITX/256 JSR PRINTU STA TMP DEC TX2	device msg lo device msg hi print it init index init cursor SFF
NMT1	JEC TAZ JER GETKEY LDX TMP CMP #BACKS BNE NMT2	get character get index backspace?
NMTD	BNE NMT2 TXA BEQ NMT1 DEC TMP LDA #\$FF STA TX2-1.X	left margin=0? position left
NMT2	TXA BEO THP DEC THP STA TX2-1, JMP NMT1 STA TX2-1, JMP NMT4 BEC TX2-1, STA TX2-1, STA TX2-1, STA TX2-1, STA TX2-1, STA TX2-1, SBC #32 STA #FFF X LDA #FFF1, X	get cursor put screen turn off cursor try again ascii name buf return key? yes. goto NMT5 set carry display code put screen get cursor put screen
	STA TX2+1,X	put screen

NMT5	INNXXEPUS	TMP #17 NMT1 NMTD TX2,X	inc index sav inc index 18 char yet? no. get more delete last delete cursor continue
I the SYN	and	decay.	on,
SYN		#3	init index
SYN2	LDA	SYNSTAT, X	voice active?
	DEC	SYNCHT, X	syn dur count count done? no.
	LDYAGCEPG	#3 #6 SYNSTAT, X NXTX NXTX H1 ATTCK #1 DECY VOLNOW, X UDECLAY VOLNOW, X AUBCLAY, X BODECAY, X BODECAY, X BODECAY, X SYNCAT, X BODECAY, X SYNCAT, X BODESTN VOLNOW, X AUDCL, Y DECO SYNSTAT, X	init index hardware index voice active? no. do another syn dur count count done? no. do attack? yes. do decay? yes.
	SPORUAAPOAPUAAPUAAPUAAPUAAPUAAPUAAPuaapuaapuaapuaapuaapuaapuaapuaapuaapuaa	#2 DECY	yes. do decay? yes. next voice inc volume poke hardware at axinum? yes. now decay decay duration continue make decay decay duration syn dur count next voice current volume? doc volume? d
ATTCK	JMP	VOLNOW, X	inc volume
	STA	AUDC1 Y	poke hardware
	BEQ	GODECAY	yes. now decay
GODECAY	JMP	DEC3 SYNSTAT.X	continue make decay
GODECAY DEC2 DEC3	LDA	DECAY X SYNCNT X	decay duration syn dur count
DECY	JMP	NXTX VOLNOW, X	next voice current volume
	BEQ	GOSUSTN	=low volume?
	DEC	VOLNOW, X	dec volume
	STA	AUDC1,Y	poke hardware
GOSUSTN NXTX	INC	SYNSTAT, X	stop voice hardware index
	DEX		do it twice index
	BPL	SYN2	all done? no. continue
	text	to screen.	
PRINTU	LDA	+TX1&*FF P2NDX +TX1/256 PRØ +TX2&*FF P2NDX +TX2/256 P2NDX+1 PINDX PINDX PINDX+1 #Ø	upper line lo
	LDA	#TX1/256 PRØ	upper line hi skip
PRINTD	LDA	#TX2&*FF P2NDX	lower line lo ? to pointer lo
PRØ	STA	#TX2/256 P2NDX+1	lower line hi 7 to pointer hi
	STY	PINDX+1	Y=text addr 10 Y=text addr hi
PR1	LDAAAAAAAAAAAAAAAAAAAAAAAAAAAAAAAAAAAA	(PINDX),Y	get ascii char
	SEC	#32	no. set carry display code
	SEC SBC STAY JMP	#32 (P2NDX),Y	put screen inc index
1			upper line lo ? to pointer lo upper line hi skip lower line lo ? to pointer hi ? to pointer hi ? to pointer hi ? to pointer hi ? to stinder hi or test addr lo Y=test addr ho y=test addr ho y=test addr ho y=test addr ho y=test addr no. set carry display code put screen inc index again
	ell	(CTRL/2).	
BELL1 BELL2	LDY LDXX STXX DPLY BDEPL	#\$20 #\$7F Consol Wsync	duration count inner loop poke speaker wait for sync dec inner loop done? no. dec duration done? no. continue
DELLE	STX	WEYNC	wait for sync
	BPL	BELL2	done? no. dec duration
PRX	BPL	BELL1	done? no. continue
1	e11	and erase t	
RINGER	JSR	BELL	ring bell erase text
i Open k	eybo	ard for INF	IIT
OPENKBD		#IOCB2	use ICCB #2
	JSR	CLOSEIT #KBD&\$FF	close #2 file name lo
	LDA	#KBD/256	file name hi
OPENIT		<pre>%IOCB2 CLOSEIT #KBD&&FF ICBAL X #KBD/256 ICBAH/X #OPEN ICCOM,X #4 ICCAX1,X #6 #CAX1,X #6 #CAX2,X CIOY</pre>	use IGCB #2 close #2 file name ho buffer addr lo file name hi buffer addr hi open command command byte input option aux1 byte zero aux2 byte open file
	LDA	#4	input option
	LDA	#Ø	zero aux2 byte
	JMP	CIOV	open file

BD	.BYTE "K", RETURN
Get ch	aracter from keyboard.
BETKEY	LDX #IOCB2 LDA #Ø STA ICBLL,X buffer length lo STA ICBLH,X buf length hi LDA #READ STA ICCOM,X JMP CIOV get a character
Values from 1	ow to high.
TTES	
	.BYTE 243,230,217,204 .BYTE 193,182,173,162 .BYTE 153,144,136,128 .BYTE 121,114,108,102 .BYTE 76,71,85,81 .BYTE 76,72,68,64 .BYTE 47,45,42,40 .BYTE 47,45,42,40 .BYTE 29
Displa	14.04
DLIST	BYTE \$70,\$70,\$70,\$47 WORD SCREEN BYTE 7,\$70,\$70,7 BYTE 7,7,7,7 BYTE \$70,\$70,7 BYTE \$70,\$70,7 BYTE \$41 WORD DLIST
Honda	at accomp bottom.
Image: State of the state o	BYTE "TEMPO 1-255:", Ø BYTE "PHRASE #1-9:", Ø BYTE "ATTACK 1-255:", Ø BYTE "DECAY 1-255:", Ø BYTE "V.RANGE Ø-255!", Ø BYTE "V.SPEED 1-255:", Ø BYTE "NO DATA", Ø BYTE "NO DATA", Ø BYTE "NO DATA", Ø BYTE "NO DATA", Ø BYTE "EVERED 1-255:", Ø BYTE "EEPERE 1-255:", Ø BYTE "EURRENT VALUE!" Ø BYTE "LURRENT VALUE!" Ø BYTE "I/O ERROR CODE:", Ø
SCREEN	for screen menu.
	BYTE 0, 0, "Auwic", 0 BYTE 0, 0, "Auwic", 0 BYTE 0, 0, 0, "Du", 0 BYTE 0, 0, 0, "Du", 0 BYTE 0, 0, 0, "Du", 0 BYTE 0, 0, 0, 0, 0, 0, 0, 0, 0 BYTE 0, 0, 0, 0, 0, 0, 0, 0, 0, 0 BYTE 0, 0, 0, 0, 0, 0, 0, 0, 0, 0 BYTE 0, 0, 0, 0, 0, 0, 0, 0, 0, 0, 0 BYTE 0, 0, 0, 0, 0, 0, 0, 0, 0, 0, 0 BYTE 0, 0, 0, 0, 0, 0, 0, 0, 0, 0 BYTE 0, 0, 0, 0, 0, 0, 0, 0, 0, 0 BYTE 0, 0, 0, 0, 1, 32, "Market", 0 BYTE 0, 0, 0, 0, 0, 0 BYTE 0, 0, 0, 0, 0 BYTE 0, 0, 0, 0, 0, 0 BYTE 0, 0, 0, 0, 0 BYTE 0, 0, 0, 0, 0, 0 BYTE 0, 0, 0, 0, 0 BYTE 0, 0, 0, 0, 0 BYTE 0, 0, 0, 0, 0 BYTE 0, 0, 0, 0 BYTE 0 B
TX1 TX2 NAME	*= *+20 text window 1 *= *+20 text window 2 *= *+20 file name buf
,	*= *+20 +11e name but *= WSPACE
VC1 VC2 VC3 VC4	*= *+VLEN voice space 1 *= *+VLEN voice space 2 *= *+VLEN voice space 3 *= *+VLEN voice space 4
BUFF	*= *+BUFS file space
RUN a	ddress
1	<pre>*= \$02E0 file run addr .WORD START addr to goto .END</pre>

PAGE 92

ATARI

EASTCOAST SOFTWARE

ecs...inflation-fighting prices.

No hidden charges! No credit card fees!

SOFTWARE LIST SALE SOF I WARL \$22.95 747 Landing Simul C/D. \$22.95 AE D. 34.95 Ali Baba/40 Thieves D 32.95 Alien Ambush D. 29.95 747 Landing Simul C/D. 74E D. AlE D. AlE D. Alie Ambush D. Alien Ambush D. Alien Swarm C. Alpha Shield R. Anti-Sub Patrol C. Anti-Sub Patrol D. Apple Clder Spider R. Atari Witter R. Atari Witter R. Atari Witter R. Atari Witter R. Atack at EP-CYG-4 C. Avalanche C/D. Bank Street Writer D. Base Compiler D. Baste Compiler D. Bastel Scholch C/D. Battle for Normandy C/D. Battle of Shiloh C/D. Battle of Shiloh C/D. Battling Bugs/Concent C. Blue Max C/D. Compu-Math/Decimals C. Dark Crystal D. Dath Crustal D. Dath Changer C/D. Clash Winght Magic D. Dedender R. Dielat Drawing D. Delta Drawing D. Delta Drawing S. Diskey D. \$18.25 24.15 23.25 20.70 21.20 28.30 13.75 20.70 28.30 20.70 46.40 46.40 .29.95 .39.95 .19.95 .29.95 .29.95 .39.95 .29.95 .59.95 .59.95 **77.50** 21.20 23.35 18.25 24.75 .99.95 .29.95 .32.95 .22.95 .34.95 .34.95 .69.95 .44.95 .80.00 .79.95 .39.95 .39.95 .29.95 **248:35** 56:6552528 28:900 22:600 24:75 116:255 17:252 20:700 20: .34.95 149.95 .24.95 .29.95 .69.95 .44.95 .24.95 .29.95 .29.95 .29.95 .30.00 .59.95 .39.95 .29.95 .39.95 .29.95 .39.95 .39.95 .129.95 .34.95 .49.95 .49.95 .59.95 .39.95 .39.95 .44.95 Dig Dug R. Dimension X C/D..... 69.00 21.20 23.05 24.75 26.35 24.10 34.75 24.20 27.60 31.05

EASTCOAST SOFTWARE

40 Hockersville Rd. Hershey, PA 17033 MAIL YOUR ORDER OR CALL (717) 533-8125 or 533-8480

We Ship UPS — Shipping 1% (\$2.50 min.) C.O.D. Add an Additional \$2.50 Hardware (Printers/Monitors) Shipping is \$2.50 + 6% (U.P.S.) For Air Mail, Canadian, APO/FPO, or Overseas Orders, Shipping \$2.50 + 9% of Total Order (US Funds)

No Minimum Order Visa-Mastercard-C.O.D.-Check

Prices Subject To Change

Hellcat Ace C/D Hey Diddle Diddle D Home Accountant D Home Filing Mgr D Home Financial MGMT C Home Inventory D Home Manager Kit D Household Finance D In Search of /Amazing D.		23.05 20.70
Home Accountant D	74.95	48.05
Home Filing Mgr D.		38.75
Home Inventory D.	19.95	23.00 15.05
Home Manager Kit D		62.00
Household Finance D		26 25
Household Finance D. In Search of /Amazing D. Insta Edit C/D. InvitatProgramming 1 C. InvitatProgramming 3 C. InvitatProgramming 3 C.		27.60 14.15 19.25
InvitatProgramming 1 C		19.25
InvitatProgramming 2 C		23.15 23.15
Invitat - Programming 3 C It-Is-Balloon C/D J. White Music Lessons C/D Jawbreaker C/D Jumbo Jet Pilot R K-Tazy Antiks R K-razy Kritters R K-razy Knotout R K-razy K-razy Knotout R K-razy K-razy K-razy K-razy Knotout R K-razy K-razy K-razy K-razy Knotout R Macro Assemb/Text Edit D		23.15
J. White Music Lessons C/D.		23.15 24.75 21.20 20.70
Jawbreaker C/D		20.70
Jumbo Jet Pilot R		38.30 62.75
K-razy Antiks R		
K-razy Kritters R.		28.30
K-razy Shootout R		28.30
Kindercomp D	29.95	28.30 20.70 28.30
Knights of the Desert C/D		28.30
Letter Perfect D.		103.60 153.30 18.25 -20.70
Letter Perfect-80 COL K	22 95	153.30
Lunar Leeper D.		20.70
MAC/65 D.		30.05
Macro Assemb/Text Edit D. Macro Assemb/Text Edit D. Microsoft Basic II D. Miner 2049er R. My First Alphabet D. Nato Commander C/D.		70.00
Microsoft Basic II D.		27.60 70.00
Miner 2049er R	49.95	24 50
My First Alphabet D.		27.15 26.90 12.70 18.25
Number Blast C/D	15 95	12 70
Outlaw/Howitzer C/D		18.25
Pilot (Home Pkg) R.		61.85
Pinball C/D	24.95	17.65
Pool 1.5 D.		18.25 61.85 21.20 17.65 24.15 20.70 84 90
Pooyam D		20.70
Nato Commander C/D. Number Blast C/D. Outlaw/Howitzer C/D. Piotol (Home Pkg) R. Pinball C/D. Poker Sam C/D. Pool 1.5 D. Poogam D. Prepate for Sat D. Prepie C/D. Preppie C/D. Preppie C/D. Preschool IQ Builder 1 C. Preschool IQ Builder 2 C. Preschool Library C. Programmer Kit R.	119.95	84.90 20.70
Preppie II C/D.		24 15
Preschool IQ Builder 1 C	18.95	13.45 13.45
Preschool Library C	18.95	13.45 42.45
Programmer Kit R.		51.35
Protector 2 D		51.35 24.20
Programmer Kit R Protector 2 D Protector 2 R Qix R QS Reversi D		31.15 34.75
QS Reversi D.		22.55 20.70 20.70
Rhymes & Riddles D Sea Fox D Sea Fox R Serpentine C/D Shadow World C/D Shawe Byte D Snooper Troops 1 D Snooper Troops 2 D Snooper Troops 2 D Software Automouth D Space Invaders R Spelling Bee Games D Squish 'Em R Star Raiders R Star Raiders R Star Raiders R Star Raiders R		20.70
Sea Fox D		20.70 27.60
Serpentine C/D		24.15
Shadow World C/D		25 30
Shamus Case 2 C/D		24.75
Snooper Troops 1 D.		24.75 21.20 32.50
Snooper Troops 2 D		32.50
Software Automouth D		41.45
Spelling Bee Games D		28.45 28.30 28.30 34.75
Squish 'Em R		28.30
Star Raiders R.		34.75
Story Machine D.		27.60 25.45
Strip Poker D		26.90
Submarine Commander R		38.30
Svn Assembler D	49.95	38.75 35.35
Teletalk D	49.95	34.50
Teletari D.		28.30 27.60
Text Wizard D.		34.50
Tigers in the Snow C/D		28.90
Tricky Tutorials #1-#6 C/D		84.90
Ulusses & Gold Fleece D		41.40 27.60
Upper Reaches Apshai C/D	19.95	14 15
Visicalc (Special) D	199.95	162.50 28.30
Wingman C/D.		26.30
Wizard of Wor D.		26.90 27.60
Squish Em R. Star Raiders R. Star Raiders R. Story Machine D. Strip Poker D. Submarine Commander R. Supmarine Commander R. Superman III R. Yeletalk D. Teletalk D. Teletalk D. Teletari D. Teletari D. Teletari D. Teletari D. Teletari D. Teletari D. Tigers in the Snow C/D. Tricky Tutorials #1-#6 C/D. Ultima II D. Ultima II D. Ultima II D. Usicalc (Special) D. Wisical of Kor D. Wizard of Wor D. Wizard of Wor R. Zaxkon C/D. Zork I, II, or III D.		31.05
Zaxxon C/D Zork I, II, or III D		27.60 27.60

800-233-3237



HARDWARE	LICT	
Amdek 300A 12 In Amber Mon	\$199.00	SALE \$161.50
Amdek 300A 12 In. Amber Mon Amdek 300G 12 In. Green	179.00	143.40
Amdek Color I Monitor Atari Joystick (Single)	399.00	320.60 6.45
Atari Paddles	14.95	11.50 221.55
Atari Joystick (Single) Atari Paddles. Banana Printer. Gorilla 12-in Green Scrn Inter Ram Card. 16K	249.95	221.55 91.50
Intec Ram Card-16K	60.00	43.40
Intec Ram Card-16K Intec Ram Card-16K Intec Ram Card-32K Intec Ram Card-48K Intec Ram Card-64K Koala Graphic Tablet-Atari Kraft Jourdie Atari		62.70 83.15
Intec Ram Card-64K	150.00	108.50
Kraft Joystick-Atari		75.35 13.00
Microbits Printer Interface		88.15
Microtek Ram Board-32K	119.00	50.30 62.85 152.60
Mosaic 64K RAM (400/800)	199.00	152.60 107.00
NEC 1201 Green Monitor		166.15
NEC 1212 Color Monitor	399.00	310.00
NEC PC8023 Printer		113.50 441.85
Parallel Printer Cable	975.00	825.00 24.45
Percom ATA88-S1 1st Drive		461.80
PI-2 12 in Green Monitor		154.55 162.00
PI-4 9 in Amber Monitor	199.00	144.50
Rana 1000 Disk Drive		319.15 318.50
Sanyo 8112 12 in Green Mon	260.00	204.60
Serial Printer Cable		28.50 28.50
Signalman Modem MK 11		81.40
Starwriter F10-40PU Print	.1,895.00	215.00 1,562.50
Taxan 12 in Amber Monitor	189.00	138.65 131.60
Intee Ram Card-498. Intee Ram Card-498. Koala Graphic Tablet-Atari Krafd Jositick-Atari Microtolts Printer Interface Microtolts Ram Board-16K Microtolts Ram Board-16K Microtolts Ram Mod/08000. MPC 32K Memory Board NEC 1212 Color Monitor. NEC 1212 Color Monitor. NEC 1212 Goler Monitor. NEC 1212 Color Monitor. NEC 1212 Color Monitor. NEC 1212 Color Monitor. NEC 1206 Green Monitor. NEC CPC8023 Printer. Parallel Printer Cable. Percom ATA88-51 Ist Drive P1-2 12 in Green Monitor. P1-3 12 in Amber Monitor. P1-4 9 in Amber Monitor. Rana 1000 Disk Drive Sanyo 8112 12 in Green Mon Serial Modem Cable. Serial Printer Cable. Serial Printer Cable. Serial Printer Cable. Signaliman Modem MK 11. Smartmodem - Stack Starwriter F10-40PU Print Taxan 12 in Green Monitor. Taxan Color Mntr WAudio. TG Joystick - Atari. TG Track Ball. Wico 12-ft Joystick Ext. Wico Pad Ball Joystick. Wico Tackball. Wico's "The Boss" Joystick		305.50
TG Joystick - Atari		305.50 25.75 46.00
Wico 12-ft Joystick Ext	7.95	6.00
Wico Joystick		20.55 21.80
Wico Trackball		38.40
wico's The Boss Joystick	19.95	14.10
BOOKS		
Atari Assembler Book	LIST \$12.95	SALE \$9.95
Atari Basic Book	10.95	8.40
Atari Basic Reference Man Atari Games & Recreation	10.95	8.50 11.50
Atari Pilot For Beginners		11.50
BOOKS Atari Assembler Book. Atari Basic Book. Atari Basic Reference Man. Atari Games & Recreation. Atari Pilot For Beginners. Atari South & Graphics. Atari Tech Reference Notes Book of Atari Software 183.		8.40 23.75
Book of Atari Software '83 Kids and the Atari Your Atari Computer Book	19.95	12.80 14.45
Your Atari Computer Book	16.95	13.00
SUPPLIES	LIST	SALE
Dust Cover - Atari 800	10.98	8.50 24.35
Elephant Disks SS/SD (10)		21.15
Epson MX-80 Ribbon 2-Pac		12.55 18.85
Flip-N-File (Disks)	29.95	18.85
Head Cleaning Kit Maxell MD1 Disks (10 Pack)		18.85 17.70 29.40
Dust Cover - Atari 800 Elephant Disks SS/DD (10) Elephant Disks SS/SD (10) Elpson MX-80 Ribbon 2.Pac. Flip-N-File (Atari Cart) Flip-N-File (Disks) Head Cleaning Kit. Maxell MD1 Disks (10 Pack). NEC 8023 Ribbon 2.Pac. Starwiter Film Ribbon.	19.95	17.10 4.50
Starwriter Film Ribbon	5.50	4.65
Trunk Floppy Storage		21.50 26.95
Starwiter Nylon Ribbon. Trunk Floppy Storage Verbatim MD 525 Softpack Verbatim MD 525 Hard Pack		27.60
800-233-32		
For Orders Onl		
Atari' is a registered trademark of AT	AKI COMPUTER	INC.
CHECK ONE: VISA	MASTER	CARD
Card# Exp)	
Telephone		
Name	DBI 1	2 LENG
		र्षता
Address	C. C. S. S.	nu d
City	They are a	
StateZip		13397

Please enter my order for: Please specify machine Please send free catalog

This ad prepared August, 1983.

DISK USERS: DON'T LET THIS HAPPEN TO YOU!

by Jerry White

While working on a BASIC program very late one night, I had saved quite a few versions of my program using filenames such as "D:TEST1" and "D:TEST-2." Shortly before sunrise, I decided to call it a day. I saved the most current version of my still unfinished program as "D:TEST8." I then realized that I had previously saved a version called "D:TEST9," and that I had better clean up my work disk before shutting my bloodshot eyes.

I called DOS and took a quick look at the directory file. With my fingers running much faster than my brain, I renamed TEST8, TEST9. After pressing RETURN, I realized that I now had two programs with the filename TEST9. Since I wasn't sure which of the two TEST9 programs was the most current, I decided to rename one of them as "TEMP." Much to my surprise, DOS renamed both "TEST9" programs as "TEMP." Now what?

I went back to BASIC and loaded "TEMP." Knowing that the program in RAM was the first version of the "TEMP" found in the directory file, I listed it onto the screen to see if it was the most current version. No such luck. It was the second version of "TEMP" that I needed. Bat's breath!

I then tried to solve my problem by going back to DOS and deleting the first "TEMP." This was just not my night. DOS deleted both my "TEMP" files before I could do anything about it.

Having just received Adventure International's **Diskey** utility program, I used it to remove the DELETE flag from the second "TEMP" in the directory file. I had solved my problem but I was more than a bit cranky. It just seemed to be absurd that DOS should rename more than one filename at a time. Before getting to sleep that morning, I vowed to correct the situation so that it couldn't happen again.

After a quick look at COMPUTE's *Inside ATARI* DOS, I found that I could correct this problem by simply eliminating one BCC instruction. This can be done using two NOPs. If you'd like to change DOS.SYS version 2.OS so that RENAME effects only one file, just follow these instructions:

With your ATARI BASIC cartridge in place, boot up using a disk that contains DOS 20S. At the BASIC ready prompt, in immediate mode, enter the following commands then press RETURN.

POKE 3117,234:POKE 3118,234:X=U5R(8309)

Note that the DOS utilities did not have to reload from disk. Since no deferred mode lines of BASIC were entered and no program was loaded, DUP.SYS was unaltered and still in RAM. We simply jumped back into DUP.SYS with that immediate mode USR command.

In order to make our patch to DOS permanent, use the "H" function to write DOS files. \Box



600XL	CALL
1200XL	CALL*
	*Reflects \$100 Atari Rebate
1050 DRIVE \$335	MICROBITS INFC \$78
1025 PRINTER \$399	80 COLUMN BD \$249
	TECHNICAL NOTES \$25
1007 00101750 0070	TECHNICAL NUTES 323
1027 PRINTER \$279	REAL TIME CLK \$38
1010 RECORDER \$72	AXIOM PRINTER INFC \$80
MICRO PERIF. MODEM/INFC	REAL TIME CLK \$38 AXIOM PRINTER INFC \$80 \$129
DRIVES	MEMORIES
ASTRA 1620 \$469	48K RAM (INTEC) \$95
RANA 1000 \$295	64K RAM (INTEC) \$119
	04K NAM (INTED) \$119
PERCOM 88-S1 \$298	
PERCOM 40-S1 \$418	64K RAM (MOSAIC) \$145 V
PERCOM 40-S2 \$718	128K RAM DISK \$299
PERCOM 44-S1 \$510	32K RAM (MOSAIC) \$68
PERCOM 44-S2 \$929	ozit in (in oorio) 000
1 210011 44-02 \$323	

ATARI SOFTWARE

ADVENTURE INT'L Adv. 1-12 each (C) \$18 Preppie (C/D) \$20 Diskey (D) \$33 Sea Dragon (C/D) \$33 Sea Dragon (C/D) \$20 Tutti-Frutti (C/D) \$17 Saga 1-3 (ea.) (D) \$27 Lunar Lndr . (C) \$11 (D) \$15 Galactic Empire (C) \$14 Stratos (C/D) \$23 Rear Guard (C) \$14 (D) \$17 APX	1
Eastern Front (C/D) \$23 747 Land Sim. (C/D) \$30 Fig-Forth (C) \$30 Family Cash Flow (D) \$17 Downhill (C/D) \$17 Avalanche (C/D) \$17 Outlaw/Howitzer (C/D) \$17 Data Management (D) \$17 Galahad/Holy Grail (C) \$21 Adv. Music System (D) \$21 ATARI INC. Microsoft Basic II (R)	
Mickey in Great Outdoors (C/D) \$36 Paint (D) \$30 Speed Reading (C) \$30 Outdoors (C/D) \$30 Dig Dug (R) \$30 Dig Dug (R) \$30 Atari Writer (R) \$68 Time Wise (D) \$23 Juggles House (C/D) \$22 Juggles Rnbw (C/D) \$22 Juggles Rnbw (C/D) \$22 Juggles Rnbw (S/D) \$25 Galaxian (R) \$30 Defender (R) \$34	
Microsoft Basic (D) \$62 Macro Ass. & Edit (D) \$62 Assembler Editor (R) \$42 Basic Cartridge (R) \$43 Pac Man (R) \$30 Centipede (R) \$30 Caverns of Mars (D) \$28 Star Raiders (R) \$31 Super Breakout (R) \$28 Music Composer (R) \$31 Super Breakout (R) \$26 Prog.2 & E (ea.)(C) \$26 Prog.2 & E (ea.)(C) \$21 Word Processor (D) \$102	
Touch Typing (C) \$19 Home File Mngr (D) \$36 Bookkeeper (D) \$36 Prog. 1 (C) \$37 Scram (C) \$18 Scram (C) \$18 Asteroids (R) \$27 Space Invaders (R) \$27 Telelink (R) \$21 Superman III (R) \$34 Aval ON HIL \$34	
VC (D)	

DFTWARE
AVALON HILL(Cont'd) Moon Patrol (C) \$17
Planet Miners (C) \$17 Planet Miners (C) \$12 Conflict 2500 (C) \$12 Space Station Zulu (D) \$21 (C) \$14 Flying Ace (D) \$21 (C) \$18 Gypsy (D) \$17 (C) \$14 Galaxy (D) \$17 (C) \$14 Guns of Fort Def. (C) \$14 Nuke War (C) \$14
Space Station Zulu
Flying Ace . (D) \$21 (C) \$18 Gypsy (D) \$18 (C) \$15 Galaxy (D) \$17 (C) \$14
Galaxy (D) \$17 (C) \$14 Guns of Fort Def. (C) . \$14 Nuke War (C) \$12
Nuke War (C) \$12 Andromeda Conquest
Andromeda Conquest (D) \$16 (C) \$13 Close Assit (D) \$23 (C) \$20
Sky Blazer (D) \$22
Bank St. Writer (D) \$46 A.E. (D) \$23
Arcade Machine (D) \$39 Choplifter . (D) \$23 (R) \$29
Labyrinth (C/D) \$20 Serpentine . (D) \$23 (R) \$27 Steller Shuttle (C/D) \$17
Apple Panic (C/D) \$20
David's Midnight (D) \$23
Track Attack (D) \$20
Operatn Whriwnd (D) . \$23 Match Boxes (C/D) \$20 CDY CONSULTING
Pogoman (C/D) \$27
Mad-Netter (C/D) \$23 It-Is-Balloon (C/D) \$23 CBS
Mountain King (R) \$27 Boulders & Bombs (R) \$27
Krazy (each) (R) \$27 CONTINENTAL SOFT.
Home Accountant (D) \$48 Tax Advantage (D) \$39
DATA MOST
Mating Zone (D) \$20
Bilestoad (D) \$20
Monster Smash (D) \$20 DATASOFT
Text Wizard (D) \$65 Graphic Master (D) \$27
Micro Painter (D) \$23 Lisp Interpreter (D) \$79
Graphics Gen.(D) \$17 Basic Compiler (D) \$65
Zaxxon (C/D) \$27 Teletalk (D) \$34
Pac. Coast Hwy (C/D) . \$20 Clowns/Balloons (C/D) \$20
Spell Wizard (D) \$53 Canyon Climber (C/D) \$20 Sands of Egypt (D) \$27
Sands of Egypt (D) \$27 O'Riley's Mine (C/D) \$23 Rosen's Brigade (C/D) \$23
Moon Shuttle (D) \$27 DON'T ASK
Sam (D) \$39 P.M. Animator (D) \$23
Teletari (D) \$27
FDU-WARE
Prisoner II (D) \$27 Spelling Bee (D) \$27
Compu/Read
(D) \$21 (C) \$15
Compu/Math-Dec
EDUCATIONAL SOFT. Tricky Tutorial 1,2,3 or 4 (C/D) \$15
1,2,3 or 4 (C/D) \$15

Tricky Tutorial	
1,2,3 or 4 (C/D)	 \$15
Tricky Tutorial	
5,6 or 7 (C/D)	 \$22
a second second second	

Prin	ter	s/Etc.
GEMINI 10X		PROWRITER .
CITOH Prowriter Prowriter II Starwriter Printmaster 8023 A-C 8023 A-C 3510 3530 3530 3550 7710/7730	\$345 \$629 .\$1149 .\$1448 \$409 .\$1375 .\$1579 .\$1579 .\$1779	SILVER REED P QUME 11/40 + OKI-DATA Microline 82A Microline 83A Microline 83A Microline 93 Microline 93 DIABLO 620R 630R
	IONU	TODO

SMITH TPI ... \$4 SILVER REED P \$6 QUME 11/40 + \$12 OKI-DATA Microline 82A Microline 83A Microline 84P Microline 92 Microline 93 DIABLO 620R\$9 630R\$17 MONITORS

PROWRITER . \$3

NEC GRN (JB1260) \$1 GRN (JB1201) \$1 Color Composite ... \$2 RGB Color \$5

MODEMS

\$289 \$139 \$149 \$449

HAYES Smartmodem Smartmodem 1200 Micromodem II \$209 \$498 \$259

R = ROM Carridge CASSETTE

C

533 33

AMDEK Color I V300

V300A Color II

> NOVATION J-Cat Apple Cat II \$2 ANCHOR AUTOMATION Mark I or II Modem

SPECIALS

Gemini 15X Printer \$	399
Axiom AT-100 Printer (with interface \$	
Astra Double Density Dual Drive \$	469
Rana 1000 Drive \$	319
Bit-3 80 Column Board \$	245
Mannesmann Talley 160L Printer \$	589
Atari 400 Keyboard (In Home)	\$35
Programmer Kit \$48 Entertainer Kit	
Wico Joystick \$23 Wico Trackball	\$49

COSMIC **COMPUTERS** UNLIMITED

727 BREA CANYON RD., SUITE 1 **WALNUT, CA 91789**

ORDER LINES OPEN MON-SAT 8 am - 8 pm

626-7642 800 PLEASE FOR ORDERS ONLY

SORRY, NO COD'S

(714) 594-5204 FOR TECHNICAL INFO, ORDER INQUIRIES OR FOR CALIFORNIA ORDERS

OR FOR CALIFORNIA ORDERS Add \$2.50 shipping per software order in continental U.S. Add \$5.00 shipping per software order for AK, HI, FPO-APO. Add \$10.00 or 15% (whichever is greater) per software order for non-U.S. Call for cost of hardware shipping. Calif. residents add 61% sales tax. Cashiers checks or money orders filled within 24 hours for items in stock. Personal checks require 4 weeks to clear. MasterCard and Visa 0K for software only within continental U.S., add 3% surcharge. Include card no., expiration date and signature. Due to our low prices, all sales are final. All defective returns must have a return authorization number. Please call to obtain one before returning nooks for renlacement or Please call to obtain one before returning goods for replacement or repair. Prices & availability subject to change.

	*ASTRA 16	
45 88	DISK DRIVE SYS	
669 299	DOUBLE OR SINGLE I TWO DRIVES	
	SPECIAL	\$469
CALL	EPYX-AUTO. SIMULATION	SIERRA ON-LINE
	Rescue at Rigel (C/D) . \$20 Datestones/Ryn (C/D) \$14 Upr Rchs Apshai (C/D) \$14	Marauder (D) \$23 Lunar Leeper (D) \$20 Wiz & Princess (D) \$22
939 719	Ricochet (C/D) \$14 Keys/Acheron (C/D) \$14	Frogger (C/D) \$23 SIRIUS
	Curse of Ra (C/D) \$14 Danger/Drindisti (C/D) \$14	Alpha Shield (P) \$27
15 55	Escp Vulcans Isle (D) . \$20 Crypt of Undead (D) \$20	Wavy Navy (D) \$23 Bandits (D) \$23 Space Eggs (D) \$23 Sneakers (D) \$20 Way Out (D) \$27 Two Attack (D) \$27
98 98	Nightmare (D) \$20 Armor Assault (D) \$27 Monster Maze (R) \$27 Alien Garden (R) \$27	Way Out (D) \$27 Type Attack (D) \$27
	Diattormarna (D) 607	Type Attack (D) \$27 Repton (D) \$27 Critical Mass (D) \$27 Fast Eddy (R) \$23
\$99 259	King Arthur's Heir	Worm War (R) \$23 SPINNAKER
149	Hellfire Warrior (C/D) . \$27 Invasion Orion (C/D) . \$17	Snooper Troop 1,2 (D) . \$30 Kindercomp (D) \$20 Rhymes & Riddles (D) \$20
\$78	Temple of Aps. (C/D) . \$27 Star Warrior (C/D) \$27	Hey Diddle Diddle (D) . \$20 Srch Amzng Thngs (D) \$27
1	Dragon's Eye (D) \$20 Crush Crumble (C/D) . \$20 GEBELLI	Face Maker (D) \$23
	Firebird (R) \$27 Embargo (R) \$30	STRATEGIC SIM. Cosmic Balance (D) \$27 Cosmic Balance II (D) \$27
	Embargo (R) \$30 Candy Factory (D) \$20 Match Racers (C/D) \$20 Dr. Goodcode (D) \$20	Battle of Shiloh (C/D) \$27
	HAYDEN Go (D) \$23 (C) \$20 Sargon II (D) \$23 (C) \$20	Battle of Norm. (C/D) . \$27 Cytron Masters (D) \$27 Knights/Desert (C/D) . \$27
	Bulldog Pinball (C) \$20 HES	SUBLOGIC . \$27
	Coco (C/D) \$34 Coco II (C/D) \$27	Pinball (C/D) \$20 SWIFTY J. White Music Lessons
	INFOCOM Suspended (D) \$34 Zork I, II or III (D) \$27 Starcross (D) \$27	Space Shuttle (D) \$20
	Starcross (D)	SYNAPSE SOFTWARE File Mngr 800 + \$65 Protector II (D) \$23 (B) \$29
	INHOME	Sinkerse sortware File Mng 800 +\$65 Protector II (D) \$23 (R) \$29 Shamus (D) \$23 (R) \$29 Fort Apocalypse (C/D) \$23 Shamus II (C/D) \$23 Necromancer (C/D) \$23
	Crypts of Terror	Pharoh's Curse (C/D) \$23
1	INNOVATIVE DESIGN Pool 1.5 (D) \$23	Slime (C/D) \$23 Page 6 (D) \$23
9	Juggler (D)	Picnic Paranoia (C/D) . \$23
9	JV SOFTWARE	Drelbs (C/D) \$23 Drelbs (C/D) \$23 Shadow World (C/D) \$23 Survivor (C/D) \$23 T.N.T. (C/D) \$23 N.Y.C. (C/D) \$23 Slambail (C/D) \$23
9	Jrny to Pints (C/D) \$20 Action Quest (C/D) \$20 Ghost Encount. (C/D) . \$20	T.N.T. (C/D) \$23 N.Y.C. (C/D) \$23
9	LJK Letter Perfect (D) \$104	Slamball (C/D) \$23 Blue Max (C/D) \$23 Nautilus (C/D) \$23 Chicken (R/D) \$23
5	Data Perfect (D) \$74 Letter Perfect (R) \$137 Edit 6502 (R) \$137	Chicken (R/D) \$23 Quasimodo (C/D) \$23 River Quest (C/D) \$23 SYNERGISTIC
.9	ABC Compiler (D) \$48	River Quest (C/D) \$23 SYNERGISTIC
	ODESTA Chess (D) \$45 Checkers (D) \$34 Odin (D) \$34	Programr Wkshp (D) \$23 Graph Workshop (D) \$27 Disk Workshop (D) \$23
	OPTIMIZED SYSTEMS	Worlock's Hevenge (D) \$23
	C-65 (D)	Soccer (R) \$34 Jumbo Jet (R) \$34 Submarine Comm. (R) \$34 Kick Back (R) \$34 Pool (C) \$22 Humpty Dumpty (C) \$22 Hckry Dckry Dck (C) \$22
10	Action (D) \$65	Kick Back (R) \$34 Pool (C) \$22 Humpty Dumpty (C) \$23
6	Speed Read Plus (D) \$40 PHOENIX Birth of Phoenix (D) \$16	Hckry Dckry Dck (C) \$22 Darts (C)
n	Adv. In Time (D) \$20 QUALITY	USA Atari World (D) \$39 3-D Sprgrphcs (C/D) \$27 Survival Adv. (C/D) \$17
	Fastgammon (C) \$14 Name That Song	Survival Adv. (C/D) \$17 VERSA
	(D) \$13 (C) \$11 Starbase Hyperion (D) \$17 (C) \$14	Mind BggIrs I (D)\$14 (C)\$12 Globe Master (D) \$20
		MISCELLANEOUS Financial Wizard (D) \$41 Castle Wolfenstein (D) \$20
	Gorf (D) \$27 (R) \$30 Wizard/Wor . (D)\$27 (R)\$30	Master Type (D) \$27 Astro Chase (D) \$22
S,	Gorf (D) \$27 (R) \$30 Wizard/Wor . (D) \$27 (R) \$30 Dlx Invaders (D) \$23 (R) \$27 Anti Sub Ptri (D) \$20 (C) \$14 Telecom (D)	Cypher Bowel (C) \$33 Bug Attack (C/D) \$20
	Telecom (D) \$49 Space Journey (R) \$30 SENTIENT	MISCELLANEOUS Financial Wizard (D) \$41 Castle Wolfenstein (D) \$20 Master Type (D) \$27 Astro Chase (D) \$22 Miner 2049er (R) \$34 Cypher Bowel (C) \$33 Bug Attack (C/D) \$20 Air Strike (C/D) \$20 Air Strike (C/D) \$27
00 % of	Gold Rush (D) \$23 Cyborg (D) \$23	Megalegs (C) \$23
rs k.	SIERRA ON-LINE Mission Asteroids (D) \$17 Ulys.& Gldn Fleece (D) \$27 Crossfire (D) \$20 (B) \$23	Cap'n Cosmo (D) \$19 Spy's Demise (D) \$14 Galac. Chase (D)\$20 (C)\$18 Kid Grid (C/D) \$20
or rd	Crossfire (D) \$20 (Å) \$23 Mouseattack (D) \$23 Jawbreaker (D) \$23	Galac. Chase (D)\$20 (C)\$18 Kid Grid (C/D) \$20 Battle Trek (D) \$20 Snapper (D) \$19
re r. or	Crossfire (D) \$20 (R) \$23 Mouseattack (D) \$23 Jawbreaker (D) \$20 (R) \$23 Threshold (D) \$27 Softporn (D) \$20 Ultima II (D) \$20	Snapper (D) \$19 T&F-PMP Property Management (D) \$149 Millionaire (D) \$39
	Ultima II (D) \$39	

AN ALTERNATIVE KEYBOARD HANDLER

16K Cassette or Disk

by Stephen Howard

Almost every type of software requires some form of keyboard input from the user to control how the program functions. BASIC, and to a lesser extent machine language (via the Central Input/Output routines) make this relatively easy to setup and process. However, there are two major problems with how the operating system handles input that can wreak havoc with the display.

First of all, the input routine is so general, that it will accept anything. If the user presses SHIFT/CLEAR in response to an input request, the entire screen will be cleared. Similar problems can arise with the use of the SHIFT/INSERT and SHIFT/DELETE keys. There is no simple way to discriminate against all such destructive key presses, and still retain the powerful features of the screen editor.

Secondly, there is the problem with display list interrupts. Whenever a key is pressed in response to an active request for input, the operating system's keyboard handler generates a click on the console speaker. The routine used to generate this click (located at \$FCD8) uses a series of STA WSYNC instructions for accurate timing of the click frequency. This throws off the careful timing of a display list interrupt. The result: the scan line on which the display list interrupt is supposed to occur, jiggles back and forth. Unfortunatelyt, there is no memory location you can POKE or any other easy way to disable the click.

The alternative.

The only effective way to overcome both of these problems is to use a different keyboard handler. The one presented here incorporates the following features:

1) A maximum of one physical line of input, starting from the cursor location at the time this routine is called, up to screen column 38 or the right margin setting, whichever is less. 2) All input is treated as string data. All keys pressed with CTRL, except Cursor Left, Cursor Right, CTRL-INSERT and CTRL-DELETE are disabled. The CAPS, TAB, ESC, and INVERSE VIDEO keys are also disabled. Shift lock is in effect.

3) The SHIFT/CLEAR and SHIFT/DELETE keys will clear the input line, but only up to the original starting column. Any text preceeding the input line will not be erased.

4) The keyboard click routine does not employ any STA WSYNC instructions, and therefore does not interfere with display list interrupts. The routine may be omitted if no click is desired.

5) The handler routine is written in relocatable machine language, and may be easily called from BASIC using the USR function.

6) This handler does not replace the operating system's keyboard handler, and no entries are made in the Handler Address Table (HATABS), so the normal keyboard handler is always available if desired.

Using the handler from machine language.

Type in **Listing 1** and assemble it with your mainline program. Subroutines to disable and re-enable the BREAK key are included at the end of the program, and should only be typed in if needed. If the keyboard click is not desired, simply omit lines 1500-1580. If you want the original operating system's click, replace lines 1500 to 1580 with JSR \$FCD8. To call the handler for input, do the following:

1. Ensure that ROWCRS (\$54) and COLCRS (\$55) are set to the appropriate row and column you want the input to start from. If you used the Central Input/Output (CIO) utility to print to the screen, these will already be set.

2. Ensure that RMARGN (\$53) is set to the desired right margin value.

3. Do a JSR to the keyboard handler's starting

address. The routine will return with the results of the input, followed by an End-of-Line (\$9B), stored in LBUFF (starting at \$580). The accumulator, X and Y registers will be altered by the handler during this process.

Using the handler from BASIC.

The handler used for BASIC is a modified version of the one used in machine language. The only difference is, the BASIC version returns the input result to a string variable. The Assembly language listing of this version appears in **Listing 2**.

To use the handler from BASIC, type in Listing 3, lines 100 to 390. This sets up the handler for use via the USR function call. The rest of Listing 3 contains a test program and demonstrates how to use the handler, with its own click, no click, and the operating system's click routine by replacing a small portion of KEYBD\$. Extra measures must be taken to use the handler in split screen modes, and an example of this is also included in the test program (see **Precautions**).

DISBRK\$ is a short machine language routine that disables the BREAK key. This is necessary because if the user presses the BREAK key during the input request, strange things start happening. ENBRK\$ reenables the BREAK key.

To call the handler for a string input, the format is:

X=USR (ADR (KEYBD\$) , ADR (svar))

where svar is any legal string variable name which will contian the results of the input. Be sure that svar is dimensioned before calling the handler. Control will be returned to the program after an input has been received. To disable the BREAK key, use:

X=USR (ADR (DISBRK\$))

This statement should appear before the first call to the keyboard handler and is only necessary once, unless a new GRAPHICS statement is executed. See **Precautions** for more detail. To re-enable the BREAK key, use:

X=USR (ADR (ENBRK\$))

Try running the full test program, which contains a simple display list interrupt. Note how the border between colors in the center of the screen flutters when the operating system's click routine is used.

How it works.

In discussing how any keyboard handler operates, it is necessary to be familiar with the three different types of code used to represent characters:

Keycode — Used to represent which key has been pressed. In this code, if Bit 7 = 1, then the CTRL key is being pressed simultaneously with the key identified by the lower order bits. Similarly, if Bit 6 = 1, then the SHIFT key is being pressed.

Internal — Used to display a character on the screen. This is also the sequential number of the character in its character set.

ATASCII — The ATARI version of the ASCII standard code representation for characters.

The Alternative Keyboard Handler routine starts with some initial setup and then branches to a Get Character subroutine, where it waits for a key press by monitoring the Keyboard Code Operating System shadow — CH (\$2FC). This register will contain the value 255 (\$FF) if no key has been pressed. Once a key press is detected, a click is generated, and the key press is checked to see if the CTRL key is also being pressed. If this is the case, then it is checked to see if it is one of the allowed control character exceptions — CURSOR RIGHT, CURSOR LEFT, CTRL-INSERT, or CTRL-DELETE. If it is not an exception, no character is printed and the system goes back and waits for another key press.

Next, the key press is checked against a table of undesirable key presses — CAPS, ESC, TAB, etc. If it is not one of these, it is converted to ATASCII, using a ROM-based table — ATASCI (located at \$FEFE). If the key is an undesirable key press, then again, no character is printed and the system goes back and waits for another. The ATASCII letter is now checked to see if it is a letter between A and Z and, if so, it is changed to upper case. Before finally being printed, the character is tested one last time to

(continued on page 99)

DYNAMIC INNOVATIONS PRESENTS RAM JAMMER

Now, you can develop and debug your own cartridge software safely, quickly and permanently with the DYNAMIC DUO!

DYNAMIC DUPLICATOR — The DYNAMIC DUPLICATOR is a machine language program that permits you to examine and save any $8K/16k,\ right$ or left hand cartridge to disk or cassette.

RAM JAMMER — THE RAM JAMMER is a sophisticated electronic circuit that is easily installed into your 16K/48K RAM module. In application, the RAM JAMMER allows you to develop and debug (by the DYNAMIC DUPLICATOR) internally-protected cartridges by converting RAM into switchable, volatile ROM.

For proper execution, the RAM JAMMER and the DYNAMIC DUPLICATOR should be used together. Plus, your system must have 48K.

Go for it! Send \$54.95 plus \$2 shipping and handling. Money orders/bank checks accepted - VISA and Mastercard add 4%. Specify memory size, type, disk or cassette. We sell RAM board with pre-installed RAM JAMMER units. For disk back-up and custom formatting, call us for the best price on the "chip".

Sound interesting? For more information and a complete price list, contact:

Dynamic Innovations 104 N. Pine Dept. RJ Washington, IL 61571 (309) 444-9557

ULTIMATE MENU FOR BINARY LOADS

• Speeds Binary Loads

- Doesn't Need DOS
- Saves 75 Sectors

• Will Load Saved Cartridges

DISKEY by Sparky Starks

ATARI 80

Potential into practical reality. This is the core of DISKEY - a remarkable utility program that gives ATARI disk drive owners the flexibility to accomplish tasks that other utilities either ignored or only hinted at. With DISKEY, the user will be able to actually examine a disk and its directory, and repair some files that might otherwise have been lost. DISKEY also performs a multitude of other practical functions, including the following:

- * Automatically lists any unreadable or destroyed sectors
- * Sends contents of disk to printer selectively
- ★ Up to four separate drives may be addressed
- * Can be used to backup some of those "unbackupable" disks
- ★ Allows direct examination of any file
- ★ Over 50 separate key functions available

As an ATARI 400 or 800 owner, you have extraordinary power and versatility at your disposal. Tap into those resources effectively with DISKEY - new from Adventure International.

ATARI 400/800 32K DISK 052-0158 \$49.95 (Note: Some features will require 40K)

Published

by

SOME OF DISKEY KEY FUNCTIONS

R

N

M

- CDmu
- М

- SOME OF DISKEY KEY FUNCTIONS Clear screen and filename Byte compare, D1 to D2, OS to DS Copy sectors, OD to DD, OS to DS Toggle destination drive Erase disk (format) Select file sub-menu Set automatic function lower limit (OS) Modify Sector Map New destination sector Toggle originate drive Print screen to printer Query (search for hex key, drive OD, sec Q
- Query (search for hex key, drive OD, sector OS to DS) Read new OS, set DS to match Search for ASCII key, drive OD, sector OS to DS Tano to disc R
- Tape to disk Upper case conversion of printer lower case

- Toggle write verify Write memory buffer to sector DS, drive DD Select EOR Sector Map screen print mask Zero memory buffer Read upward, next sector on disk WXZ

- cB
- cC cD
- cE
- Read upward, next sector on disk Read downward Directory information Select directory sub-menu Byte compare, D1 to D2, whole disk Copy D1 to D2, whole disk Decimal to hex, ASCII conversion Erase disk (without new format) Modify sector forward sector chain reference Hex to decimal, ASCII conversion Locate bad sector on drive OD Modify sector file number reference
- cN
- Modify sector file number reference Select one-drive functions sub-program Print current Disk Map RPM test drive OD
- cR
- Special file copy, no directory reference from Special file copy, no directory reference fr source VTOC update and repair, drive OD Toggle Sure Response prompt enable File binary load address headers to printer Delete file Select filename for all file functions Lock file Show memory address load position in file

- FD
- FM Show memory address load position in file FO

Relative Query Rename file Relative Search FR

BASIC ROUTINES FOR THE ATARI

SHIFT

by Jerry White

Finally, a self-help system that cuts through the stuffy technical jargon and allows the user to learn effective programming techniques fast! BASIC ROUTINES FOR THE ATARI has been written especially for ATARI 400 or 800 users who wish to write programs in BASIC. This package comes complete with an extensive manual and your choice of a tape or disk which contains all of the routines from the manual which means you'll be able to actually see each of them in action on your ATARI. Some of the BASIC routines include joystick, sound, player missile strings and much more - and presented in a way that you'll quickly be able to learn and apply to your own programs.

12.23

If your programming ability lies somewhere between beginning and advanced, then look no further - BASIC ROUTINES FOR THE ATARI is the system for you.

BASIC ROUTINES book with 16K TAPE 051-0154 \$24.95 BASIC ROUTINES book with 24K DISK 052-0154 \$24.95

© COPYRIGHT 1982 To order, see your local dealer. If he does not have the Adventure program, then call ERNATIONA 1 (800) 327-7172 (orders only please) or write for our free a subsidiary of Scott Adams, Inc. catalog. BOX 3435 • LONGWOOD, FL 32750 • (305) 830-8194

see if it is a special case — SHIFT/DELETE, SHIFT/CLEAR, CTRL-INSERT, CURSOR RIGHT, or RETURN. If the character is one of these, the handler executes a specialized routine. If not, it passes the character to CIO, which converts it to internal code and displays it in the proper place on the screen. Unless the key press was a RETURN, the routine goes back and waits for another key press.

When RETURN is pressed, the contents of the screen input are copied to the input buffer and execution returns to where the handler was called from. The BASIC version returns the input to a string variable and updates the length of that string variable before returning.

Precautions.

Care should be taken not to use memory locations \$74-\$77 in either non-maskable interrupt (NMI) routines (display list interrupts and vertical blank interrupts) or interrupt requests (IRQ), or else unusual events may occur. The handler routine saves the contents of these memory locations before using them, and restores them after it's done, so they can be used at any other time. However, since NMIs and IRQs will interrupt the handler during its execution, those routines should not use these memory locations.

On occasion, when a key is pressed and display list interrupts are being used, the screen may flash momentarily. This will happen when a keyboard IRQ is still being processed at the time a vertical blank interrupt (VBI) occurs. The 1st stage VBI does not include copying the playfield color shadow registers to their respective hardware registers. If an IRQ was in progress (as indicated by the I bit of the Processor Status register being set), the VBI will assume it interrupted "time critical" code, and will only execute stage 1 before returning. Thus, when the next screen is drawn, the colors before the DLI occurs will be wrong, and the screen will appear to flash. To correct this, write an immediate VBI routine to copy the appropriate shadow registers. Since an immediate VBI is executed before stage 1 of the operating system's VBI, this will eliminate any screen flashing problems.

If CTRL-1 is pressed, subsequent key presses will not appear until CTRL-1 is pressed again. This will not disrupt the display or input in any other way and it is relatively unlikely that this key press would ever be entered anyway.

More precautions.

The following notes refer to the BASIC version of the handler only.

SAVE the program before running it. One typographical error in the machine language portions can result in a system crash and complete loss of everything you typed in.

Memory locations \$6EF-\$6F2 (1775-1778) are used for temporary storage and may be used when

the handler is not being used. The values stored there, however, are not saved and restored when the handler is called. Memory locations \$6F3-\$6FF (1779-1791) contain the tables of allowed control characters and undesirable key presses, and must not be tampered with at any time.

Ensure that all string variables used for input with the handler are dimensioned as early in the program as possible. The handler routine will only search the Variable Value Table for the first 32 variables (string or numerical) defined in a program before giving up and assuming no match will be found. This will result in not updating the length of the string.

Disabling the BREAK key is required every time a new GRAPHICS statement is executed.

Using the alternative keyboard handler in split screen modes poses a particular problem, because the operating system uses a different set of memory locations for cursor and margin control. Lines 760 to 980 of **Listing 3** demonstrate a solution to this problem. A subroutine is used to swap the two sets of values. The memory location used by the operating system to determine if split screen is in effect (BOTSCR — \$2BF) is then changed to fool the system into thinking that split screen mode is not being used. A value of 24 in this register means 24 lines per screen (a full screen), and a value of 4 means 4 lines per screen, or split screen mode. \Box

Listing 1.

8178	I ****ACTERNATIVE*KEVBOARD*AANDCER****
0120	<u> </u>
Ø13Ø Ø14Ø	LMARGN = \$52 } Text column left margin RMARGN = \$53 I Text column right margin value
0150	RMARGN = \$53 } Text column right margin value COLCRS = \$55 } Column position of cursor
0160	OLDCHR = \$5D \$ Character under cursor restore
#17#	OLDADR = \$5E ; Hemory address of cursor
0180	MEMST = \$74 Memory address where input starts
8198	MAXLEN = \$76 } Maximum line length CLKCTR = \$77 } Click routine counter
@210	CRSINH = \$02F0 { Cursor display inhibit CH = \$02FC } Keyboard character code
#22# #23#	CLKCTR = \$77 Click routine counter CRSINH = \$82F0 Cursor display inhibit CHTCH = \$82F0 Keyboard character code
0240	PUTCH = \$0B \$ CIO command for PUT CHARACTERS ICCOM = \$0342 \$ CIO command byte
0250	ICBLL = \$9348 & CIO buffer length (low)
0260	ICULH # 99349 1 CIO buffer lenath (high)
0270	CIOV = \$E456 \$ CID entry point LBUFF = \$6580 \$ Input result buffer
	LBUFF = \$0580 ; Input result buffer CONSOL = \$D01F ; Console switch port
6366	INTATA = SFEFA I Internal code to ATASCII table
0310	ATASCI = \$FEFE ; Keycode to ATASCII table
0320	*= \$5990
0340	KEYBD LDX #3
#35#	KYBS LDA MEMST, X ; Save \$74 - \$77
#36# #37#	PHA
\$388	BPL KYBØ
\$398	LDA RMARON I Save RMARON
9498	PHA
6410	CMP #\$27 \$ If RMARGN = 39, don't increment it BEQ NOINC
8438	INC RMARGN ; Add 1 to RMARGN so cursor can
8448	temporarily on there
8468	NOINC LDA LMARGN & Save LMARGN
9470	LDA CRSINH & Save CRSINH
0480	PHA
8498	LDA COLCRS Set LMARON to current STA LMARON cursor location
6516	LDA RMARON
0520 0530	CLC Subtract (LMARON+1) to
0540	SBC LMARGN 3 compute and save maximum line STA MAXLEN 3 length for use as an index
#55#	STA MAXLEN ; length for use as an index LDA DLDADR+1 ; Save starting memory
#56#	SIA MEMSITI I Address of inout
0570 0580	LDA OLDADR STA MEMST
8598	LDA ## I Ensure cursor on
9600	STA CREINH
0610	STA ICBLL Bet up CID to PUT CHARACTERS
6630	STA ICBLH ; using single byte passed LDA #PUTCH ; through the accumulator mode
8648	STA ICCOM
8658	BPL BTCHXF ; Bet an ATASCII character input KYB1 CHP ##9C ; Shift/delete?
0660 0670	KYB1 CMP #\$9C 3 Shift/delete? BEQ CLRLIN
0680	CHP ##7D ; Shift/clear?
0690	BED CLRLIN
0700 0710	CMP ##FF Insert character? BEQ CTLINS
9729	CMP #\$1F Cursor right?
0730	BEQ CRSRT
01-10	CMP #\$9B ; If EOL, exit

8788		nen			
9760	KYB2	LDX			IOCB index = # (Screen editor)
0770	KYB2	JSR	CIOV	1	Put character on screen
				-	margin, move cursor left
0800		BNE	BETCH	1	Otherwise, get another character
8820		BPL	KYB2	1	IOCB index = Ø (Screen editor) Put character on screen If cursor position is beyond right margin, move cursor left Otherwise, get another character ATABCII cursor left JMP KYB2
9839 9849	CLRL	INL	KYB2 DY MAXLI	EŃ	
9849 9859	CL1	DA	(MEMBT)	×	; Clear line on screen
8869	1	DEY			
0870 0880		BPL	CL1 OLDCHR		
89898 8988	i	DA	RMARON	-	Clear OLDCHR, or CIO will restore it when cursor is moved
6758	1	ATE	RMARON COLCRS	8	Reset cursor to beginning by
0910		-DA	##1F KV82	-	setting cursor at říght édgé, then
8928 8938	CTLI	18 L	COLCRS ##1F KYB2 DY MAXLI (MEMST) AFTCH	EŃ	Reset cursor to beginning by setting cursor at right edge, then executing a cursor right } Is there a character } at the right eargin? Yes, then don't do this No, do TTPL-INGERT
8948		DA	(MEMST)	Y	i at the right margin?
9749 9759 9769	i	DA	#SFF		Yes, then don't do this No, do CTRL-INSERT
8978 8988	CRART	BMI	KYB2		Do cursor right
0990		JSR	BETCH #\$FF KYB2 X #Ø CIOV		
1000				1	Did cursor end up past right margin? No, so get another character Yes, then reset cursor by doing an additional cursor right JHP BETCH (transfer)
1020	i	INE	RMARON	1	No, so get another character
1030				-	Yes, then reset cursor by doing
1050	өтсн	FB	CRERT PL GETCI MAXLEN	1 8	JMP BETCH (transfer)
1060	EXIT EX1 L	LDY	MAXLEN		Get characters from screen
1070		DA	(HENST)	1	Save it teengrarily
1090		ROL	A	8	Save it temporarily Convert from internal to ATASCII
1110		ROL	A		
1120		ROL	A		
1130		AND	#3		
1150		PLA			
1160		ORA	899F	x	
1180		AND	INTATA,	1	Hask off bit 7 in case cursor was
1198		DEY	LBUFF, Y	1	on top and store in buffer
1210	-	BPL	EX1		
1220	EY2	DA	EX1 MAXLEN LBUFF,Y #\$20 EX3		Put carriage return
1240		CMP	#\$20	1	Put carriage return after first non-blank character encountered from
1250					character encountered from
1270	1	BTA	LBUFF+1	Y	the right
1280	KYB1		RETURN CS KYB1		JHP RETURN JHP KYB1 (transfer)
1300	EX3	DEY			JHP KYB1 (transfer)
1310	RETU	BPL	EX2		
1330	REIU	STA	CRBINH		Restore CRBINH
1349		PLA			Restore LMARBN
1369		PLA	LMARON	8	Restore RMARON
1370		STA	RMARON		
1380	RT1	PI &	**		Restore \$74 - \$77
1400	1	BTA	HEMST, X	•	
1410		INX CPX	-		
1430	1	BNE	RT1		
1450	BETC	RTS	A CH	1	All done, return
1468		CHP	BETCH	8	Key pressed?
1470		BEQ	BETCH	1	Key pressed? No, keep trying Yes, clear CH
1498		BTX	SETCH ##FF CH CLKCTR CLKCTR CLKCTR CONSOL #9		
1510	CLIC	K LD	CI KCTR	1	Keyboard click routine
1520	CK1	LDY	CLKCTR		
1530		BTY	CONSOL	-	Turn speaker on/off This pueber directly controls
	DELA	YDE	X	i	the click frequency
1560		BPL	DELAY	1	Wait a while Then do it again
1585		BPL	CK1	i	Only do it 128 times
1590		acc	#\$8 <i>0</i> 62	1	CTRL pressed? No theo branch
1619		LDX	TABLE, X	i	Turn speaker on/off This number directly controls the click frequency Wait a while Then do it again Only do it i28 times CTRL pressed? No, then branch Check for exceptions to 'No control characters' Branch if allowed exception
1629	81	BEQ	TABLE, X	1	Control characters' Brench if allowed exception
1630		DEX			Stanta if allowed exception
1650		BPL	B1 BETCH		Not allowed, so get another
1670	82	CMP	#8	i	Not allowed, so get another Check for other characters that are not allowed
1680	83	BEQ	GETCH	× . I	that are not allowed No good, go get another
1698		DEX			
1710		TAX	82		Allowed, so get ATASCII equivalent
1730		LDA	ATASCI,	X	
1750		BCC	#\$61 64	-	If its a lower case letter make it an upper case
1760		CNP	#\$7B		and the second sec
1770		BCS	84		
1799					
	1	SBC	**25		
1898	84	SBC			All done return
1819	84	SBC SEC BCS	KYBIXF		All done, return
1810 1820 1830 1840	84	SBC SEC BCS	KYBIXF		
1819 1829 1839 1849 1850	84	SBC SEC BCS	KYBIXF		
1819 1829 1839 1849 1850	84	SBC SEC BCS	KYBIXF		
1819 1829 1839 1849 1859 1869 1869	84	SBC SEC BCS	KYBIXF		
	84	SBC SEC BCS	KYBIXF		All done, return exceptions: CURSOR LEFT, 1 - INDERT CTRL-DELETE Ctep - ND - CTRL-DELETE Ctep - ND - STR HF/EEC, ATARI, SHF/ATARI CAP8 -6C, 91C, +5C, +27, +67, +77, +3C, +7C
	84 I Con I CUR I CUR I TABLI I NON I TABLI	SBC SEC BCS trol SOR E.B SOR SOR SOR E.B SOR E.B SOR SOR SOR SOR SOR SOR SOR SOR SOR SOR	KYB1XF Charac RIGHT VTE 986 trol ch /TAB,ES CAPS,S BYTE 92	ter CTF arat HF, 1	
	84 CON CUR TABL SNON SABL SAFT TABL SDI SOKH	SBC SEC BCS trol BCS E . B SEC BCS trol SOL SUBCS SEC SEC SEC SEC SEC SEC SEC SEC SEC S	KYB1XF charac RIGHT YTE \$86 trol ch trab caps,s byte \$2 E BREAK	terret, ar	exceptions: CURBOR LEFT, L-INBERT, CTRL-DELETE 7,904,907 cter undesirables: HF/ESC,ATARI,8HF/ATARI CAPS 4C,91C,95C,\$27,\$67,\$77,\$3C,\$7C Y Bubroutine
	G4 SCOR SCUR SCUR SCUR SCUR SCUR SCUR SCUR SCU	SBC SEC BCS trol SOR BC SOR SOR SOR SOR SOR SOR SOR SOR SOR SOR	KYB1XF charac RIGHT, YTE \$86 CAPS,S GAPS,S BYTE \$2 E BREAK	tC,aCHC	exceptions: CURBOR LEFT, L-INBERT, CTRL-DELETE 7,804,807; Cter underirables: AFPBC, ATARI, SHF/ATARI GAPB 6C,91C,95C,927,967,977,93C,97C Y Subroutine Pokey Mask (IRGEN shadow) IRG Enable
	84 Con CUR TABL NON TABL SNON TABL SNON TABL SNON TABL SNON TABL SNON TABL SNON TABL SNON TABL SNON	SBC SECS SECS SOCS SOCS SOCS SOCS SOCS SOC	KYB1XF charac RIGHT, YTE \$86 trol ch TAB ES BYTE \$2 E BREAK \$12 \$028E EI	tC, aCHC	exceptions: CURBOR LEFT, L-INBERT, CTRL-DELETE 7,804,905;irables: HF/EBC.4TARI,8HF/ATARI CAPS 46C,91C,95C,927,967,977,93C,97C Y Subroutine Pokey Mask (IRGEN shadow) IRG Enable Disable IRGs while messing with IRGEN
1819 1829 1849 1849 1849 1849 1849 1849 1849 1999 199	84 Con CUR TABL NON TABL SNON TABL SNON TABL SNON TABL SNON TABL SNON TABL SNON TABL SNON TABL SNON	SBC SECS SECS SOCS SOCS SOCS SOCS SOCS SOC	KYB1XF charac RIGHT, YTE \$86 trol ch TAB ES BYTE \$2 E BREAK \$12 \$028E EI	tC, aCHC	exceptions: CURBOR LEFT, L-INBERT, CTRL-DELETE 7,804,905;irables: HF/EBC.4TARI,8HF/ATARI CAPS 46C,91C,95C,927,967,977,93C,97C Y Subroutine Pokey Mask (IRGEN shadow) IRG Enable Disable IRGs while messing with IRGEN
	84 CON CURL SCON SCUR	SBC SEC SEC SEC SEC SEC SEC SEC SEC SEC SE	KYB1XF Charac RIGHT, YTE \$86 /TAB,ES JCAPS,S BYTE \$2 E BREAK \$19 PDZØE EI POKMSK \$77 POKMSK	TACHCHC	exceptions: CURBOR LEFT, L-INBERT, CTRL-DELETE 7,804,807 Cter underirables: HF/ESC.ATARI,SHF/ATARI CAP3 4C,91C,95C,927,947,977,93C,97C Y Subroutine Pokey Mask (IRQEN shadow) IRQ Enable Disable IRQs while messing with IRQEN Mask off BREAK key IRQ bit Store back in shadow
	84 JCon SCUR TABL TABL JTABL JTABL J TABL J TABL J TABL J DI J DI J DI J J J J J J J J	SBECS OF BORFAS SECS	KYB1XF charac RIGHT, YTE \$86 trol ch TAB ES BYTE \$2 E BREAK \$12 \$028E EI	tC, aCHC	exceptions: CURBOR LEFT, L-INBERT, CTRL-DELETE 7,804,905;irables: HF/EBC.4TARI,8HF/ATARI CAPS 46C,91C,95C,927,967,977,93C,97C Y Subroutine Pokey Mask (IRGEN shadow) IRG Enable Disable IRGs while messing with IRGEN
	84 JCon SCUR TABL TABL JTABL JTABL J TABL J TABL J TABL J DI J DI J DI J J J J J J J J	BEC 9 1 BC 9 1 B	KYB1XF Charac RIGHT, YTE \$86 /TAB,ES JCAPS,S BYTE \$2 E BREAK \$19 \$023E POKMSK \$77 POKMSK	THE ACHC	exceptions: CURBOR LEFT, L-INBERT, CTRL-DELETE 7,804,907 ICter undesirables: IMF/ESC,4TARI,8HF/ATARI CAPS dC,91C,95C,927,967,977,93C,97C Y Subroutine Pokey Mask (IROEN shadow) IRQ Enable Disable IROs while messing with IRQEN Mask off BREAK key IRQ bit Store back in shadow Store in hardware register
	84 FCUR FCUR FABL FABL FABL FABL FABL FABL FABL FABL	BBCC 01 BCC 01 B	KYDIXF charac RIGHT YTE +06 trol ch trol ch trab s BYTE +28 e BREAK *028 EI POKMSK *7F POKMSK IRGEN	TACHC K III IIII	exceptions: CURBOR LEFT, L-INBERT, CTRL-DELETE 7,804,907 ICter undesirables: IMF/ESC,4TARI,8HF/ATARI CAPS dC,91C,95C,927,967,977,93C,97C Y Subroutine Pokey Mask (IROEN shadow) IRQ Enable Disable IROs while messing with IRQEN Mask off BREAK key IRQ bit Store back in shadow Store in hardware register
	84 JCON ICUR ICU	SBED FOR CONFIG A K KDNTTLIS L	KYÐIXF charac RIGHT, YTE +86 CAP9,8 BYTE 20 CAP9,8 BYTE 20 E BREAK ST FOKMSK ST FOKMSK ST FOKMSK BREAK	TACHC K III IIII	exceptions: CURBOR LEFT, L-INBERT, CTRL-DELETE 7,804,807 Cter undesirables: HF/EBC.ATARI,SHF/ATARI CAPS dc,siC,\$5C,\$27,\$67,\$77,\$3C,\$7C Y Subroutine Pokey Mask (IRGEN shadow) IRG Enable Disable IRGs while messing with IRGEN Mask off DREAK key IRG bit Store back in shadow Store in hardware register Re-enable IRGS
	84 CORTABLISTABLI	BECS OR OFFS - LS SNKAADATAIS E E	KYB1XF charac RIGHT, 'TAB_ES LCAPS'S BYTE \$2 CAPS'S BYTE \$2 BYTE \$2 BYTE \$2 BYTE \$2 BYTE \$2 BYTE \$2 BYTE \$2 BYTE POKMSK INCOM BREAK I POKMSK	TACHC K III IIII	exceptions: CURBOR LEFT, L-INBERT, CTRL-DELETE 7,804,807 Cter undesirables: HF/EBC.ATARI,SHF/ATARI CAPS dc,siC,\$5C,\$27,\$67,\$77,\$3C,\$7C Y Subroutine Pokey Mask (IRGEN shadow) IRG Enable Disable IRGs while messing with IRGEN Mask off BREAK key IRG bit Store back in shadow Store in hardware register Re-enable IRGS
	84 JCON TABLI TABLI STABLI JBHF	SBECS OR BOFNS. LE S SWRLDNAAIIS LE SAANKLONTAAIS LE SAAKLONTAAIS LE SAAA	KYB1XF charac RIGHT, 'YTAB_ES LCAPB_S LCAPB_S BYTE \$2 D20B EBREAK S10 POKMSK INCOM BREAK S10 POKMSK S0 POKMSK	TACHC K III IIII	exceptions: CURBOR LEFT, L-INBERT, CTRL-DELETE 7,804,807 Cter undesirables: HF/EBC.ATARI,SHF/ATARI CAPS dc,siC,\$5C,\$27,\$67,\$77,\$3C,\$7C Y Subroutine Pokey Mask (IRGEN shadow) IRG Enable Disable IRGs while messing with IRGEN Mask off BREAK key IRG bit Store back in shadow Store in hardware register Re-enable IRGS
	84 COR TABLISTAB	SBECS OF BELSES SILES SILES OF BELSES OF BELSES OF BELSES OF BELSES SILES SILE	KYB1XF charac RIGHT, 'TAB_ES LCAPS'S BYTE \$2 CAPS'S BYTE \$2 BYTE \$2 BYTE \$2 BYTE \$2 BYTE \$2 BYTE \$2 BYTE \$2 BYTE POKMSK INCOM BREAK I POKMSK	TACHC K III IIII	exceptions: CURBOR LEFT, L-INBERT, CTRL-DELETE 7,804,807 Cter undesirables: HF/EBC.ATARI,SHF/ATARI CAPS dc,siC,\$5C,\$27,\$67,\$77,\$3C,\$7C Y Subroutine Pokey Mask (IRGEN shadow) IRG Enable Disable IRGs while messing with IRGEN Mask off BREAK key IRG bit Store back in shadow Store in hardware register Re-enable IRGS
	84 COURLING CO	SBECS OR BOFNS. LE S SWRLDNAAIIS LE SAANKLONTAAIS LE SAAKLONTAAIS LE SAAA	KYB1XF charac RIGHT, 'YTAB_ES LCAPB_S LCAPB_S BYTE \$2 D20B EBREAK S10 POKMSK INCOM BREAK S10 POKMSK S0 POKMSK	TACHC K III IIII	exceptions: CURBOR LEFT, L-INBERT, CTRL-DELETE 7,804,807 Cter undesirables: HF/EBC.ATARI,SHF/ATARI CAPS dc,siC,\$5C,\$27,\$67,\$77,\$3C,\$7C Y Subroutine Pokey Mask (IRGEN shadow) IRG Enable Disable IRGs while messing with IRGEN Mask off BREAK key IRG bit Store back in shadow Store in hardware register Re-enable IRGS
	84 COURLING CO	SBCCS OI BOLES LEOCOLONICAL SECONDELES LEOCOLONICAL SECONDELES SECONDE SEC	KYB1XF charac RIGHT, 'YTAB_ES LCAPB_S LCAPB_S BYTE \$2 D20B EBREAK S10 POKMSK INCOM BREAK S10 POKMSK S0 POKMSK	TACHC K III IIII	exceptions: CURBOR LEFT, L-INBERT, CTRL-DELETE 7,804,807 Cter undesirables: HF/EBC.ATARI,SHF/ATARI CAPS dc,siC,\$5C,\$27,\$67,\$77,\$3C,\$7C Y Subroutine Pokey Mask (IRGEN shadow) IRG Enable Disable IRGs while messing with IRGEN Mask off BREAK key IRG bit Store back in shadow Store in hardware register Re-enable IRGS

Listing 2.

8.6		*******
20	I . ALTERNATIVE	KEYBOARD HANDLER + E Version) +
10	1 ************************************	C version) * Preserversessessessessessessessessessessessesse
50	TENP = \$96F1 TABLE = \$96F3	I Offset from String/Array area[2] Temporary storage[2] Table of allowed CTRL characters[4] Table of allowed CTRL characters[4] Table of ignored key presses[6] Text column left margin value Column position of cursor Character under cursor restore Memory address of cursor[2]
70	TABLE1 = \$96F7 LMAR8N = \$52	Table of ignored key presses[8] Text column left margin
70	RMARBN = \$33 COLCRS = \$53 OLDCHR = \$35 OLDCHR = \$35 MEMST = \$74 MAXLEN = \$76 CLKCTR = \$76 CLKCTR = \$76 CLKCTR = \$76 CLKCTR = \$26 CRSINH = \$22FC CLKCTR = \$22FC CRSINH = \$22FC CLKCTR = \$22FC CLUTCH = \$22FC LUTCH = \$22FC LUTCH = \$23FC LCBLL = \$23FC CIDV = \$23FC CIDV = \$23FC CIDV = \$2436 CONSOL = \$72FFE NTATA = \$FEFA ATASCI = \$FEFE	I Text column right margin value I Column position of cursor
20	OLDCHR = \$5D OLDADR = \$5E	Character under cursor restore Memory address of cursor[2]
	MENST = \$74 STOVAR = MENST	Memory address where input starts[2 [String variable address[2]
50	CLKCTR = \$77	5 Haximüm line length 5 Click routine counter 5 Variable Value Table Pointer
80	STARP = \$8C	String/Array area Pointer Cursor display inhibit flag
	CH = \$#2FC	Character under cursor restore Memory address of cursor[2] Memory address of cursor[2] Maxiade line length Striny address Maxiade line length Click routine counter Variable Value Table Pointer String/Array area Pointer Keycode to ATABCII table Necessard
20	PUTCH = \$08 ICCOM = \$0342	GID command for PUT CHARACTERS GID command byte
40	ICBLL = \$6348 ICBLH = \$6349	GIO buffer length (low) GIO buffer length (high)
50	CIDV = \$E456 CONSOL = \$D\$1F	CIO entry point Console switch port
8Ø 7Ø	INTATA = SFEFA ATASCI = SFEFE	Internal code to ATASCII table Keycode to ATASCII table
	*= \$5988 PLA	Discard
20	PLA	String variable address (high byte)
40		String variable address (low byte) Save it
50	SEC STARP	
70	STA OFFST LDA TEMP+1	from the string/array pointer and save it for later
	SBC STARP+1 STA OFFST+1	unusual characteristic and a state of the
30	SBC STARP+1 STA OFFST+1 Keybd Ldx 43 Kybø Lda Memst,x Pha Dex BPL Kybø Lda Rharon	1 Save \$74 - \$77
50	DEX	them, and exposes them after the
70	BPL KYBS LDA RMARON PHA	Save RMARON
70	PHA CMP #3P	If RMARON = 39, don't increment it
	BED NOINC INC RMARON	Add 1 to RMARON so cursor can
20	NOINC LDA LHARON	save LMARBN
58	LDA CRSINH	Save CRSINH
50		Bet LNARON to current
75	LDA RHARON] cursor location ; Subtract (LMAR8N+1) to
10	SEC LMAREN	compute and save maximum line
28	STA MAXLEN LDA OLDADR+1 STA MEMST+1	; length for use as an index ; Save starting memory ; address of input
50	LDA OLDADR STA MENST	address of Input
78	LDA 00	Ensure cursor on
75	STA ICBLL	Bet up CIO to PUT CHARACTERS using single byte passed through the accumulator mode
	LDA #PUTCH STA ICCOM	
30	BNE OTCHXF	Bet an ATASCII character input Shift/delete?
50	CMP 657D	8 Bhift/clear?
78	BEQ CLRLIN	Insert character?
76	BEG CTLINS CMP ##1F	Cursor right?
10	BEQ CRSRT CMP #\$98	If EOL, exit
50	BEQ EXIT KYB2 LDX 40 JSR CLOV	IOCB index = # (Screen editor)
50	LDA RMARON CMP COLCRS	i it cursor nosition is beyond right
70		Margin, move cursor left Otherwise, get another character
50	LDA #\$1E BPL KYB2 CLRLIN LDY MAXLE	JMP KYB2
28	LDA ##	
40	nev	Y ; Clear line on screen
50	STA OLDCHR	Clear OLDCHR, or CIO will restore
30	STA COLCRS	Reset cursor to beginning by setting cursor at right edge, then
	CTLINS LOY MAN F	secuting a cursor right
28	LDA RMARGN STA COLCRS LDA #\$1F BPL KYB2 CTLINS LDY MAXLE LDA (MEMST), BNE GTCHXF, DA #\$FF	Reset cursor to beginning by setting cursor at right edge, then setting a cursor right N J Is there a character Y I at the right eargin? S Yes, then don't do this No do TTPE JARGET
10	LAT WOLL	, NO, OU CIRC-INDERT
70	JSR CLOV	Do cursor right
70	CHP RHAREN	Did cursor end up past right margin? No, so get another character Yes, then reset cursor by doing an additional cursor right Bet characters from screen
	BNE GTCHXF	No, so get another character Yes, then reset cursor by doing
20	BPL CRBRT EXIT LDY MAXLEN EX1 LDA (MEMST), PHA	an additional cursor right Bet characters from screen
50	EXI LDA (MEMST), PHA	Save it temporarily
50	ROL A	Convert from internal to ATABCII
	ROL A ROL A AND #3	
	AND 03 TAX PLA	
58	AND 099F ORA INTATA,X AND 057F	
50	AND #\$7F	Nask off bit 7 in case cursor was on top and store in buffer
50	DEY	
	BPL EX1 BMI COPY) JMP KYB1 } JMP GETCH ; Move string variable address
	KYBIII BCB KYBI	

1430 1440 1450 1460	LDA	STOVAR I TEMP+1 I STOVAR+1	from temporary storage to page zero for copy
1470	STA LDY EX2 LDA	MAXLEN LBUFF Y	Copy LBUFF to string variable Y
1480 1490 1500 1510			
1510	EX3 LDA CMP	MAXLEN I LBUFF, Y	Bet length of string input
1540	DEY	EX4 EX3	
1560 1560 1590	EX4 INY		Save it
1570 1600 1610	PHA LDX LDY	** !	Find location where BASIC keeps track of this string's current length
1620	EX5 LDA BPL INY	(UUTP) V 1	I Table entry 1 = \$817
1650	BPL INY INY LDA CMP BNE	(VVTP),Y	Table entry 3 = low byte of
1689		1	; Table entry 3 = low byte of string's address(by STARP offset)? No, branch - this isn't it Yes, this is probably it, but check ; high byte to be sure
1709 1719 1720	LDA CMP BNE	(VVTP) Y S OFFST+1 EX6	
1730 1740 1750	INY		A match! Just as we suspected Retrieve string input length
1760		(VVTP) Y	J and store it Continue with exit routine Set up to check pert variable
1780	TXA		; and store it Continue with exit routine Set up to check next variable in Variable Value Table Multiply variable number by 8 to get index (8 entries per variable)
1800 1810 1820	ASL ASL TAY	A	to get index (8 entries per variable) Bet up as index and try again
1839 1840 1859	PLA	EX5	Set up as index and try again Unconditional(essentially) Never found a match, so discard length wit- this_should never happen
1850	RETURN P	alue and e LA ; CRSINH	exit - this should néver happen Restore CRBINH
1880 1890 1900	STA	LMARON	Restore LHARGN
1910	1 DY	RMARBN	Restore RMARON
1920 1930 1945 1950 1960 1970	RT1 PLA	мемат, х	Restore \$74 - \$77
1960	INX CPX BNE	#4 RT1	
1990	KYBIT2 B	CS KYBITI A CH #\$FF	All done, return ; JMP KYBI
2000			Key pressed? No, keep trying Yes, clear GH
2030	CLICK LD	##FF 3 CH Y ##7F 3	Yes, clear GH Keyboard click routine
2060	CK1 LDY	CLKCTR	
2080 2090 2100	DELAY DE	X I	Turn speaker on/off This number directly controls the click frequency Wait a while off
2110 2120	BPL DEC	DELAY I	
2130 2140 2150	CMP	CK1 5 5580 5 52 5	CTRL pressed?
2160 2170 2180	BI CMP	#3 TABLE,X	Check for exceptions to 'No control characters' Branch if allowed exception
2196	DEX	81	
2209 2219 2229 2239 2239	BMI B2 LDX B3 CMP	BETCH	Not allowed, so get another Check for other characters ; that are not allowed No good, go get another
2249 2259 2269	DEX		No good, go get another
2260 2270 2280	TAY	63	Allowed, so get ATASCII equivalent
2298	CMP BCC	ATASCI,X #\$61 ; 84 ;	If its a lower case letter make it an upper case
2310 2320 2330	CMP BCS SEC	#\$7B 84	
2339 2349 2359	64 8BC	**20	
2368 2378 2388 2398	1		All done, return r exceptions: CURSOR LEFT,
239Ø 24ØØ 241Ø			RL-INSERT, CTRL-DELETE
2420 2430	TAB, SHF	/TAB ESC S	acter undesirables: SHF/ESC,ATARI,SHF/ATARI /CAPS

•

Listing 3.

100 DIM KEYBD\$ (367), DISBRK\$ (13), ENBRK\$
(13), 0\$ (35)
110 FOR I=0 TO 12:READ BYTE:POKE 17794
I, BYTE: NEXT I
120 FOR I=1 TO 13:READ BYTE:DISBRK\$(I)
=CHR\$(BYTE):WEXT T
130 FOR I=1 TO 13:READ BYTE:ENBRK\$(T)=
CHR\$(BYTE):NEXT I
140 FOR I=1 TO 367:READ BYTE:KEYBD\$(I)
=CHR\$(BYTE):NEXT I
150 REM * Legal control characters
160 DATA 134,135,180,183
170 REM * Illegal keycodes
180 DATA 44,108,28,92,39,103,119,60,12
4 million to the second s
190 REM * DISBRKS DATA

200 DATA 104,120,165,16,41,127,133,16, 141,14,210,88,96 210 REM * ENBRKS DATA 220 DATA 104,120,165,16,9,128,133,16,1 41,14,210,88,96 230 REM * KEYBDS DATA 240 DATA 104,104,141,242,6,104,141,241 6,56,229,140,141,239,6,173,242,6,229, 141,141,240,6,162 250 DATA 3,181,116,72,202,16,250,165,8 3,72,201,39,240,2,230,83,165,82,72,173 240,2,72,165 260 DATA 35,133,82,165,83,24,229,82,13 3,118,165,95,133,117,165,94,133,116,16 9,0,141,240,2,141 276 DATA 72,3,141,73,3,169,11,141,66,3 208,109,201,156,240,31,201,125,240,27 ,201,255,240,42 280 DATA 201,31,240,48,201,155,240,59, 162,0,32,86,228,165,83,197,85,208,78,1 69,30,16,241,164 290 DATA 118,169,0,145,116,136,16,251, 133,93,165,83,133,85,169,31,16,242,164 290 DATA 118,169,0,145,116,136,16,251, 133,93,165,83,137,255,44,109,31,16,241,1 64,118,177,116,208,49 300 DATA 42,42,42,42,41,3,170,104,41,1 59,29,250,254,41,127,153,128,5,136,16, 232,48,4,176 320 DATA 147,208,98,173,241,6,133,116, 173,242,6,133,117,164,118,185,128,5,14 516,16,16,246,104 300 DATA 147,208,98,173,241,6,133,116, 173,242,6,133,117,164,118,185,128,5,14 516,16,16,240,152,72,162,0,152,208,3,13 6,16,246,200,152,72,162,0,160,0,177,13 4,16,23,200,209 330 DATA 118,185,128,5,201,32,208,3,13 6,16,246,200,152,72,162,0,160,0,177,13 4,16,23,200,200 340 DATA 177,134,205,239,6,208,14,200, 177,134,205,240,6,208,6,200,104,145,13 4,16,9,232,138,10 350 DATA 10,10,168,208,221,104,104,141 ,240,2,104,133,82,104,133,83,162,0,104 ,149,116,232,224,4 350 DATA 208,248,95 176 154 177 252 2 ,149,116,232,224,4 360 DATA 208,248,96,176,154,173,252,2, 201,255,240,249,162,255,142,252,2,160, 127,132,119,164,119,140 370 DATA 31,208,162,8,202,16,253,198,1 19,16,242,201,128,144,12,162,3,221,243, 6,240,5,202,16 380 DATA 248,48,210,162,8,221,247,6,24 0,203,202,16,248,170,189,254,254,201,9 7,144,7,201,123,176 390 DATA 3,56,233,32,56,176,180 400 REM 410 REM * START OF DEMO PROGRAM 420 REM 430 KEM 430 GRAPHICS 0:SETCOLOR 1,12,0:SETCOLO R 2,12,10:SETCOLOR 4,7,4 440 DLIST=PEEK(560)+256*PEEK(561) 450 REM Find the Display List 460 POKE DLIST+16,130 470 REM Set Display List Interrupt bit on Mode line halfway down the screen 480 FOR I=0 TO 10:READ BYTE:POKE 1536+ 1,8YTE:NEXT I 490 REM Poke in DLI routine 500 DATA 72,169,244,141,10,212,141,24, 500 Data /2,109,244,141,10,212,141,24 208,104,64 510 REM Assembly Language equivalent: 520 REM PHA ; Save 530 REM LDA #\$F4 ; Brown 540 REM STA WSYNC ; Wait for synch 550 REM STA COLPF2 ; Then store it 560 REM PLA ; Restore 560 REM PLA ; Restore 570 REM RTI ; Return 580 POKE 512,0:POKE 513,6 590 REM Display List Interrupt routine starts at \$600 600 POKE 54286,192 610 REM Enable DLI 620 PRINT "++TEST INPUT? "; 630 X=USR(ADR(DISBRK\$)) 640 PEM Disable RDE/V how before first 640 REM Disable BREAK key before first handler call 650 X=USR(ADR(KEYBD\$),ADR(A\$)) 660 PRINT :PRINT "YOU TYPED : ";A\$ 670 PRINT "+Now, no click!":PRINT "TES T INPUT? ":

690 700 X=USR(ADR(KEYBD\$),ADR(A\$)) PRINT :PRINT "YOU TYPED : ";A\$ PRINT "+Now with the Operating Sys click:":PRINT "TEST INPUT? "; 710 TPM 728 X=USR(ADR(KEYBD\$),ADR(A\$)) PRINT :PRINT "YOU TYPED : ";A\$ For I=1 to 500:NEXT I DIM T(12) 738 748 750 760 ROWCRS=84:TXTROW=656:BOTSCR=703 770 GRAPHICS 8:COLOR 1:PLOT 30,100:DRA 788 300,30 PRINT "TEST INPUT? ";:GOSUB 870 X=USR(ADR(DISBRK\$)) WTO 790 888 810 REM Disable BREAK key after every GRAPHICS statement 820 X=USR(ADR(KEYBD\$),ADR(A\$)) GOSUB 940 PRINT :PRINT "YOU TYPED :";A\$ X=USR (ADR (ENBRK\$)) :END 830 840 850 868 **REM Re-enable BREAK key before end** ing 870 FOR I=0 TO 11 880 T(I+1)=PEEK(ROWCR5+I):POKE ROWCR5+ I,PEEK(TXTROW+I):NEXT I 890 REM Copy split screen values to co rresponding full screen value location 900 POKE BOTSCR,24 910 REM This fools the Operating Syste w into thinking this is a normal 920 REM Graphics 0 display vice split screen display 930 RETURN 940 FOR I=0 TO 11 950 REM Restore things back to normal 960 POKE ROWCRS+I,T(I+1):NEXT I:POKE B OTSCR,4 970 RETURN 980 END

•

CHECKSUM DATA (see p. 70)

100 DATA 937,617,176,415,244,275,839,5 16,330,75,770,761,588,767,611,7921 250 DATA 111,713,525,436,800,677,258,9 77,503,603,790,245,515,777,702,8632 400 DATA 80,515,86,934,217,957,897,834 ,622,505,167,905,640,257,508,8124 550 DATA 351,338,125,314,477,331,908,6 60,140,974,909,702,984,230,921,8364 700 DATA 686,415,774,905,698,529,819,9 30,217,564,135,328,904,4,514,8422 850 DATA 667,921,146,645,521,580,115,7 17,606,139,902,245,618,66,6888

(see chart on opposite page.)



ALTERNATIVE KEYBOARD HANDLER

Table 1

	KEY	CODE	INTE	RNAL	ATA	SCII	1	KEYCODE		ODE	INTE	RNAL	ATASCII	
LETTER	HEX	DEC	HEX	DEC	HEX	DEC	L	ETTER	HEX	DEC	HEX			DEC
SPACE	21	33	00	0	20	32	-	Р	4A	74	30	48	50	80
!	5F	95	01	1	21	33		Q	6F	111	31	49	51	81
"	5E	94	02	2	22	34		R	68	104	32	50	52	82
#	5A	90	03	3	23	35		S	7E	126	33	51	53	83
\$.	58	88	04	4	24	36		Т	6D	109	34	52	54	84
%	5D	93	05	5	25	37		U	4B	75	35	53	55	85
&	5B	91	06	6	26	38		V	50	80	36	54	56	86
	73	115	07	7	27	39		W	6E	110	37	55	57	87
(70	112	08	8	28	40		Х	56	86	38	56	58	88
) *	72	114	09	9	29	41		Y	6B	107	39	57	59	89
	07	7	0A	10	2A	42		Z	57	87	3A	58	5A	90
+	06	6	0B	11	2B	43		[60	96	3B	59	5B	91
100	20	32	00	12	2C	44		/	46	70	3C	60	5C	92
TO TRANS	0E	14	0D	13	2D	45]	62	98	3D	61	5D	93
	22	34	0E	14	2E	46		\triangleright	47	71	3E	62	5E	94
0	26 32	38 50	0F	15 16	2F 30	47		-	4E	78	3F	63	5F	95
1	1F	31	10 11	17	31	48 49		a	3F	63	61	97	61	97
2	1E	30	12	18	32	49 50		b	15	21	62	98	62	98
3	1A	26	13	19	33	51		C	12	18	63	99	63	99
4	18	24	14	20	34	52		d	3A	58	64	100	64	100
5	1D	29	15	21	35	53		e	2A	42	65	101	65	101
6	1B	27	16	22	36	54		f	38	56	66	102	66	102
7	33	51	17	23	37	55		g h	3D 39	61 57	67 68	103 104	67 68	103
8	35	53	18	24	38	56			0D	13	69	104	69	104 105
9	30	48	19	25	39	57			01	1	6A	105	6A	105
a fill the set	42	66	1A	26	3A	58		k	05	5	6B	107	6B	107
; 90	02	2	1B	27	3B	59		i i	00	0	6C	108	6C	108
<	36	54	10	28	3C	60		m	25	37	6D	109	6D	109
=	OF	15	1D	29	3D	61		n	23	35	6E	110	6E	110
>	37	55	1E	30	3E	62		0	08	8	6F	111	6F	111
?	66	102	1F	31	3F	63		р	0A	10	70	112	70	112
@	75	117	20	32	40	64		q	2F	47	71	113	71	113
A	7F	127	21	33	41	65		r	28	40	72	114	72	114
В	55	85	22	34	42	66		S	3E	62	73	115	73	115
С	52	82	23	35	43	67		t	2D	45	74	116	74	116
D	7A	122	24	36	44	68		u	0B	11	75	117	75	117
E	6A	106	25	37	45	69		V	10	16	76	118	76	118
F	78	120	26	38	46	70		W	2E	46	77	119	77	119
G	7D	125	27	39	47	71		x	16	22	78	120	78	120
Н	79	121	28	40	48	72		у	2B	43	79	121	79	121
	4D	77	29	41	49	73		Z	17	23	7A	122	7A	122
J	41	65	2A	42	4A	74		RET	00	12			9B	155
K	45	69	2B	43	4B	75	Call Contract and Addition	CAPS	3C	60			<u> </u>	_
L	40	64	2C	44	4C	76	B	ACKSP	34	52	7E	126	7E	126
M N	65	101	2D	45	4D	77		ESC	10	28	5B	91	1B	27
O	63 48	99 72	2E 2F	46 47	4E 4F	78 79		TAB	2C	44	7F	127	7F	127
0	40	12	26	41	40	19	1	ATARI	27	39				-

FINE SCROLLING PART III

16K Cassette or Disk

by Kyle Peacock

Hello, and welcome to the third of a four-part series on fine scrolling. Hopefully you've been keeping up with my previous installments and are well on your way to mastering the art of horizontal fine scrolling. Now we'll turn the tables slightly, and focus our attention on vertical scrolling.

Last issue, we arranged our screen RAM to look something like this:

					-	-	-	-	-	-	1.1			
			•											
				_	-	-	-			_				

Screen arrangement.

The dotted lines represent pages of screen memory. The box represents the television screen. Each dotted line is being displayed through the use of a Load Memory Scan (LMS) instruction. By incrementing or decrementing the horizontal scroll register HSCROL (location: 54276, \$D404 hex) and incrementing or decrementing the address operands on the LMS instructions, we got horizontal scrolling. Partial examination of a display list incorporating horizontal scrolling reveals the following:

ANTIC I	nstruction	Explanation						
Decimal	Hex							
112	\$70	Blank 8 Scan Lines						
112	\$70	Blank 8 Scan Lines						
112	\$70	Blank 8 Scan Lines						
82	\$52	LMS Gr.0 w/horizontal scroll						
Lo-Ptr 1	\$Lo-Ptr 1	Lo-byte of Screen RAM						
Hi-Ptr 1	\$Hi-Ptr 1	Hi-byte of Screen RAM						
82	\$52	LMS Gr.0 w/horizontal scroll						
Lo-Ptr 2	\$Lo-Ptr 2	Lo-byte of Screen RAM						
Hi-Ptr 2	\$Hi-Ptr 2	Hi-byte of Screen RAM						
82	\$52	LMS Gr.0 w/horizontal scroll						
Lo-Ptr 3	\$Lo-Ptr 3	Lo-byte of screen RAM						
Hi-Ptr 3	\$Hi-Ptr 3	Hi-byte of screen RAM						
remainder	of display 1	ist follows)						

(remainder of display list follows)

Pay particular attention to the three lo/hi byte address operands on the LMS instructions. I'll explain why they're so valuable a little later.

Vertical scroll bits (and pieces).

As you now know, the hardware register HSCROL controls horizontal scrolling. So it only makes sense that Atari would install another register to control vertical scrolling. This register is entitled VSCROL (location 54277, \$D405 hex). Upon changing this hardware register, any line of text (or bit mapped graphics) with its vertical scroll bit set will smooth scroll up or down. To enable (turn on) the vertical scroll bit of a display list instruction, all you do is add 32 (\$20 hex) to that instruction. Let's take a look at what I mean.

ANTIC Inst	ruction	Explanation
Decimal	Hex	
02	\$02	Display 1 Gr.0 line of text
+32	+\$20	Add on to set vertical scroll bit
34	\$22	New ANTIC Instruction
66	\$42	Gr.0 LMS Instruction
XX	\$XX	Lo-byte of screen RAM address
уу	\$YY	Hi-byte of screen RAM address
+32	+\$20	Add on to set vertical scroll bit
98	\$62	New ANTIC Instruction
xx	\$XX	Lo-byte of screen RAM address
уу	\$YY	Hi-byte of screen RAM address

Note that only the opcode was changed, not the lo and hi bytes pointing to the screen RAM.

Here's a short BASIC program that sets the vertical scroll bit on the first three lines of a graphics mode zero screen, and smoothly scrolls the text on these lines.

Listing 1.

100	REM	**	********	*****		XXXXX	N.N
			VERTICAL	SCRO	LLING	DEMO	*
120	REM	¥	LI	STING	#1		¥
130	REM	*	BY KY	LE S.	PEAC	DCK	¥

REM * ANALOG COMPUTING #15 * REM *********************************** 140 REM * 150 160 REM 170 GRAPHICS FOR X=1 TO 3 ? "THIS IS A TEST OF VERTICAL SCRO 180 190 LL" 200 NEXT X 210 REM 220 REM --- FIND THE DISPLAY LIST 230 REM DLIST=PEEK (561) *256+PEEK (560) 240 BIT1=PEEK (DLIST+3) BIT2=PEEK (DLIST+6) 250 260 270 BIT3=PEEK (DLIST+7) 280 REM NOW ADD 32 (HEX: \$20) TO DISPLAY LIST INSTRUCTIONS 290 REN ----300 REM ----310 REM POKE DLIST+3,BIT1+32 POKE DLIST+6,BIT2+32 POKE DLIST+7,BIT3+32 320 330 340 350 REM 360 REM --- VERTICAL SCROLL 370 REM FOR X=0 TO 7 Poke 54277,X For T=0 TO 50:Next T 380 390 400 NEXT 410 NEXT X Goto 380 420 430 REM TO REVERSE DIRECTION OF Scrolling Change Line 2 To: For X=7 to 0 Step -440 450 REM 290 460 REM

.

CHECKSUM DATA (see p. 70)


100 DATA 778,989,860,486,620,793,92,90 5,320,551,760,79,395,85,209,7922 250 DATA 141,150,157,100,253,353,81,31 6,326,332,93,769,99,329,365,3864 400 DATA 145,767,723,89,769,967,453,39

Several things become apparent when looking at the display generated by **Listing 1**. First, the graphics mode 0 screen has only 23 rows instead of the normal 24. This is due to the hardware arrangement of the computer. If, for example, a display list is designed to display 70 lines of bit-mapped graphics with vertical scroll bits enabled, ANTIC will only display 69. The 70th line is used as a vertical scroll 'buffer.' This one-line buffer will be scrolled into the screen area as the first line with its vertical scroll bit enabled is scrolled off. Notice how the cursor gradually scrolls into view as the program cycles through VSCROL. What is happening is that the cursor resides on that one line buffer, thus making it 'glide' into view.

You may also notice how the text on the screen smooth scrolls for a while, then 'jumps' back to its original position and repeats again. Let's think about what ANTIC is doing. By changing the value of VSCROL from zero all the way to seven, we shift the text upward. When VSCROL has a value of 0, the character in row one is positioned directly over the character in row two, the character in row two is positioned directly over the character in row three, and so on. When VSCROL finally gets a value of 7, the characters in row two are *very nearly* where the characters in row one *used* to be, the characters in row three are close to where the characters in row 2 used to be, etc. When VSCROL goes back to 0 again, the characters resume their normal positions.

To achieve true vertical scrolling, we must reset VSCROL back to zero AND adjust the LMS address operands in the display list.

Gee Kyle, I've been keeping up with you since Issue 13, but that last paragraph looked like TRS-80 control characters. How about an illustration? Sure!



vscrol = 0

Note how the LMS operands were shifted upward when 'vscrol' changes from 7 back to 0.

You can see from the above illustration that the more lines with vertical scroll bits enabled, the more operands we have to shift and the more we bog down the processor. You may also notice some occasional screen flicker while the program smooth-scrolls the text. This is due to the way ANTIC generates its display and the way BASIC executes a program. If we try to change the operands on our LMS instructions while ANTIC is refreshing the screen, the screen flickers. This problem is a little more difficult to solve and requires some assembly language programming. Let's save this problem for next issue's final installment, "Fine Scrolling Part IV: Taking the Plunge."

Wondering why **Listing 1** only used a scrolling range of 0 to 7? The value stored in VSCROL tells ANTIC how many TV scan lines to scroll upward. Graphics mode 0 characters are only 8 scan lines high. That's why I restricted the scroll to no more than seven units. The following table lists the most common ANTIC graphics modes and their associated VSCROL ranges.

ISS	UE -	15
-----	------	----

Graphics Mode	VSCROL Range
0	0-7
1	0-7
2	0-15
3	0-7
4	0-3
5	0-3
6	0-1
6+	*
7	0-1
7+	*
8	*

*Do not change VSCROL, simply update all LMS operands.

Listing 2 demonstrates the fine vertical scrolling capabilities of the Atari computer.

Listing 2.

					1	-15	LII.	Ig	4.							
100	REM	-	N'N'	K-14-1	-	-			K-W	- 16-16	HH	-	WW	N-M-W	WW.	M.
	REM				ERI											H-
	REM			VI	CRI	1.1.1	1	T	TM	C		2	VL	nu		×
	REM				RY								00			¥
							L									H.
140	REM	×			NAL	-09		LU.			1			12		
	REM	T		R.R.I					RR				nn			RC.
	REM			-								-	-	-		
	REM	-	CL	EAL	RI	JU	1 1	ME	22	A	L	2	PA	CE		
	REM	-			-	-									164	
190	DIM	ME	55	5 C	Z51	1 : .			IN	11	1	AL	IZ	ING		
1	_		015	2								_		-		
200	FOR	X=			2:	55	: PI	DK	E	63	FZ:	56	+X	,0:	NE	XT
X:F	POKE	71	2,	64												
110	NET															
220	REM	-	RE	AD	W	IEI	RE	I	N	ME	EM	DR	Y			
230	REM	-	ME	55	AGI	E	GOI	E 5		AD	0(0	N	FOR	1	
240	REM	-	CO	LOI	R,	&	M	ES	5A	GE	.,	ТΗ	EN			
250	REM	-	IN	5TI	ALI		ENT	TO	M	IEM	101	RY				
260	REM															
270	FOR	X=	1	TO	8											
280	REAL	DW	IHE	RE	.PI	_U!	5,1	ME	55	\$						
290	FOR	Y-	:1	TO	LI	EN	(MI	ES	55	3 -	-2					
300	POK	EM	HE	RE	+Y-	-1	. A:	5C	CM	IE S	15:	\$1	Y+	1, 1	+1	1)
	PLU						1							610		
310	NEX.	r y	: N	EX.	T 1	4										
320	REM															
	REM		NO	H	RE	DD	8	I	NS	TC	LI	L				
	REM		CU	ST	OM	77	FD	D	TS	PI	0	Y	IT	ST		
350	REM							-	-			•				
	TRA		00													
370	REAL	DD	LI	ST												
380	POK	E	¥2	56	+11	85	tal	DD	. D	L	[5]	T				
	ADD								-	-		1.12				
400	REM							-								
419	REM	-	NO	W.	TE	1	01	NT	TC		IHI	FR	E	TO		
	REM													LIS	T	
	REM															
	POK	E 5	66	. 1:	0.0	-										
	REM				0.3	: PI	DKI	E	56	1.	. 6					
					03	: PI	DKI	E	56	1,	, 6					
	REM			1.0						17		U 5	CR	01 -		
479	REM	-	СН	1.0						17		vs	CR	0L '		
	REM	-	СН	AN	GE	V	ALI	UE	0	F	. 1			OL '		
480		- *=	СН	AN	GE	V	ALI	UE	0	F	. 1			OL '		
480 490	REM	- x=	сн :0	AN TO	GE 7	V:	ALI DKI	UE	0 54	F	**	, X		brit		
480 490 500	REM FOR REM	- x= -	CH :0 LO	AN TO OP	GE 7 Vi	Vi Pi	ALI DKI UE	UE E O	0 54 F	IF	11 77	, х D	IC	brit	ES	
480 490 500 510	REM FOR REM REM	- x= 	CH :0 LO	AN TO OP	GE 7 Vi	Vi Pi	ALI DKI UE	UE E O	0 54 F	IF	11 77	, х D	IC	TAT	ES	
480 490 500 510 520	REM FOR REM REM	- x= -	CH :0 LO	AN TO OP EE	GE 7 Vi	V P ALI	ALI DKI UE VI		0 54 F T1	IF	11 77	, X D 5	IC	TAI	ES	
480 490 500 510 520 530	REM FOR REM REM REM	- x= -	CH :0 LO SP	AN TO OP EE	GE 7 Vi	V P ALI	ALI DKI UE VI		0 54 F T1	IF	11 77	, X D 5	IC	TAI	ES	
480 490 500 510 520 530 530	REM FOR REM REM REM FOR	- x= - - Y=	CH :0 LO SP	AN TO OP EE TO	GE 7 V(5)	Vi Pi ALI DF	ALI DKI UE VI		0 54 F TI Y	IF	77 77	, ж р 5 хт	IC CR X	TAI	ES	
480 490 500 510 520 530 530 540 550	REM FOR REM REM FOR REM	- x= - y=	CH :0 LO SP :0	AN TO OP EE TO	GE 7 V(5)	Vi Pi ALI DF	ALI DKI UE VI		0 54 F TI Y	IF	77 77	, ж р 5 хт	IC CR X	TAI	ES	
480 490 500 510 520 530 530 550 550	REM FOR REM REM FOR REM REM	- x= - Y=	CH :0 LO SP :0 NO	AN TO OP EE TO W	GE 7 9 9 5 5 5 1		ALI DKI UE VI NE:	UE E E R KT	0 54 F T1 Y 5 Y	IF 27 27 27 27 27 27 27 27 27 27 27 27 27	11 77 71 72 72 72 72 72 72 72 72 72 72 72 72 72	, X D S XT RA	IC CR X ND	TAI OLL S	TE	
480 500 510 520 530 550 550 550 550	REM FOR REM REM FOR REM REM REM	- x= - -	CH EO LO SP EO NO NO	AN TO OP EE TO W TE	GE 7 9 5 5 5 1 5 1 5	Vi ALI DF 0:1	ALI DKI UE VI NE	UE E E R KT LM	0 54 F TI Y S Y F	IF 27 19 10 10 10 10 10 10 10	11 77 4L NE: PE	, X D S XT RA	IC CR X ND OW	TAI OLL S	TE	
480 500 510 520 530 550 550 550 550 550 580	REM REM REM REM FOR REM REM REM	- - - -	CH EO LO SP EO NO NO	AN TO OP EE TO W TE	GE 7 9 5 5 5 1 5 1 5	Vi ALI DF 0:1	ALI DKI UE VI NE	UE E E R KT LM	0 54 F TI Y S Y F	IF 27 19 10 10 10 10 10 10 10	11 77 4L NE: PE	, X D S XT RA	IC CR X ND OW	TAI OLL S	TE	
480 490 510 520 520 530 550 550 550 550 550 550 550 550 55	REM REM REM REM FOR REM REM REM REM	- - - - -	CH O LO SP O NO OP TH	AN TO OP EE TO W TE ER IS	GE 7 V(5(5H) ANI	Vi ALI DF B:I IF	ALI DKI UE VI NE: T	UE E E R K T L M L M L M	0 54 FTI Y 5 Y E	IF 27 27 27 27 27 27 27 27 27 27 27 27 27	11 77 71 12 14 14 14 14	,X D 5 XT RA NG	ICR X ND OW ED,	TAI OLL S	TE	
480 490 510 520 520 530 550 550 550 550 550 550 550 550 55	REM REM REM REM FOR REM REM REM REM	- - - - -	CH O LO SP O NO OP TH	AN TO OP EE TO W TE ER IS	GE 7 V(5(5H) ANI	Vi ALI DF B:I IF	ALI DKI UE VI NE: T	UE E E R K T L M L M L M	0 54 FTI Y 5 Y E	IF 27 27 27 27 27 27 27 27 27 27 27 27 27	11 77 71 12 14 14 14 14	,X D 5 XT RA NG	ICR X ND OW ED,	TAI OLL S	TE	
$\begin{array}{r} 480\\ 490\\ 500\\ 510\\ 520\\ 550\\ 5560\\ 5560\\ 5560\\ 5560\\ 5560\\ 610\\ \end{array}$	REM REM REM REM REM REM REM REM REM REM		CH EO LO SP O NO NO NO TH DO HI	AN TO OP EE TO W TE ERS N GH	GE 7 9 5 1 5 1 5 1 5 1 5 1 5 1 5 1 5 1 5 1 5	Vi Planting DF DF DF DF DF DF DF DF DF DF DF DF DF	ALI DKI UE VI NEI T IIII ED ED		O 54 F TI Y S Y E E R		11 77 71 12 14 14 14 14 14	,X D S X T R A S NG S	ICR X ND OWDEL, E,	TAT OLL S BY	TEIN	
$\begin{array}{r} 480\\ 490\\ 500\\ 510\\ 520\\ 550\\ 550\\ 550\\ 550\\ 550\\ 550\\ 55$	REM REM REM REM FOR REM REM REM REM	Y=	CH EO LO SP O NO NO NO TH DO HI	AN TO OP EE TO W TE ER IS SH L	GE 7 9 51 511 511 511 511 511 511 511 511 51	VI PI ALI DF DF IF DW DS AR	ALI DKI UE VI NEI T I UI ED ED ED ED	UE E E R K T L M L M L M L M L M S S	O 54 F TI Y S Y E E R		11 77 71 12 14 14 14 14 14	,X D S X T R A S NG S	ICR X ND OWDEL, E,	TAT OLL S BY	TEIN	
480 490 510 520 520 550 550 550 550 550 600 6100 6100 630	REM REM REM REM REM REM REM REM REM REM	¥=	CH :0 LO SP :0 NO OP TH DO HI AL	AN TO OP EE TO W TE ER IS SH L	GE 7 9 51 511 511 511 511 511 511 511 511 51	VI PI ALI DF DF IF DW DS AR	ALI DKI UE VI NEI T I UI ED ED ED ED	UE E E R K T L M L M L M L M L M S S	O 54 F TI Y S Y E E R		11 77 71 12 14 14 14 14 14	,X D S X T R A S NG S	ICR X ND OWDEL, E,	TAT OLL S BY	TEIN	

650 REN - NO! WE CAN'T GET RID OF	
DOU REM - THAT NASTY GETTCH!!!!!!	
670 REM	
680 POKE 54277,0	
690 HOLD=PEEK (6*256+185+17)	
700 FOR SHIFT=17 TO 29 STEP 3	
710 POKE 6*256+185+5HIFT, PEEK (6*256+1	3
5+5HIFT+3)	
720 NEXT SHIFT	
730 POKE 6*256+185+32, HOLD	
740 GOTO 460	
750 REM	
760 REM - MESSAGES	
770 REM	
780 DATA 1536,64	
770 VHIN HINIHILIUIUI	
800 DATA 1556,64	
810 DATA " MAGAZINE "	
820 DATA 1576,192	
830 DATA "WE ARE GOING MONTHLY"	
840 DATA 1596,192	
850 DATA " THIS ISSUE "	
860 DATA 1616,0	
870 DATA " SEE YOU IN 30 DAYS "	
880 DATA 1636,0	
890 DATA " WHEN WE "	
900 DATA 1656,128	
910 DATA " TAKE THE PLUNGE! "	
920 DATA 1676,64	
930 DATA " ISSUE #15 "	
940 REM	
950 REM - DISPLAY LIST	
960 REM	
970 DATA 112,112,112,112	
980 DATA 70,0,6,112,112	
990 DATA 70,20,6,112,112,112,112	
1000 REM	
1010 REM - VERTICAL SCROLL BIT IS NOW	
1020 REM - SET. CHANGING OF USCROL	
1030 REM - WILL NOW SMOOTH SCROLL THE	
1040 REM - FOLLOWING LINES OF TEXT.	
1050 REM	
1060 DATA 102,40,6	
1070 DATA 102,60,6	
1080 DATA 102,80,6	
1090 DATA 102,100,6	
1100 DATA 102,120,6	
1110 REM	
1120 REM - VERTICAL SCROLL BIT IS NO	
1130 REM - LONGER SET. THE NEXT LINE 1140 REM - DISPLAYED WILL ACT AS OUR	
1150 REM - ONE LINE SCROLL 'BUFFER.'	
1160 REM	
1170 DATA 70,160,6	
1180 DATA 112,112,112,112,112,112,112	
1190 DATA 70,140,6	
1200 DATA 65,185,6	


CHECKSUM DATA (see p. 70)

100 DATA 778,803,896,486,620,793,92,45 3,98,55,709,79,232,741,326,7161 250 DATA 66,94,329,790,604,31,523,84,8 36,694,93,718,70,776,80,5788 400 DATA 80,492,764,89,370,95,619,101, 674,107,969,911,88,376,94,5829 550 DATA 369,100,44,896,377,700,658,888 7,29,96,96,173,105,288,364,5182 700 DATA 545,989,137,180,731,101,580,1 07,225,606,205,576,58,325,66,5431 850 DATA 718,957,128,965,559,59,10,218 ,495,102,334,108,812,606,491,6562 1000 DATA 275,137,283,209,772,280,138, 141,144,403,401,279,812,774,927,5975 1150 DATA 701,284,165,137,165,175,1627


Two for the ATARI* from BRAM Inc. by Mike Edwards





















The exciting new arcade hit that features scrolling 3D graphics, on-line instructions, one or two player cooperative, seven different dungeons, 74 different screens, high score save to disk, full sound and color, zombies, poisonous snakes, giant spiders, evil orbs, scrolls, talismans, magic spells, lost crowns and spectacular underground scenery. 48K tape and disk. \$34.95



If you're ready for the most challenging arcade space-war game, you're ready for ATTACK at EP-CYG-4. This is an adventure for experienced arcaders. EP-CYG-4 features 3 missions, 130 screens*, Tartillian attack fighters, Cruisers, ground batteries, landscapes, seascapes, Gravitron drive ships, Lyso-blast weapons, advanced joy stick controls, one or two player cooperative.

"I'd recommend EP-CYG-4 to any gamer who is looking for new concepts and challenges in his or her gaming life." D. Duberman, December, 1982 ANTIC

*Disk 32K \$32.95; tape 16K \$29.95; 2 missions, 70 screens



*ATARI is a trademark of ATARI, INC. © Copyright 1983 BRAM Inc.

18779 Kenlake Place N.E. Seattle, Washington 98155 (206) 486-8428

We just made owning an Atari computer a lot more logical.



Introducing the Rana 1000 disk drive. It's a whole new game for Atari computers.



This two digit LED readout displays a code that tells you everything you need to know.

This beeping button tells you your write protect feature is keeping your information safe.

When Rana Systems introduced the Elite Series of Apple[®] compatible disk drives, we didn't know what a tremendous impact they would make. It turned out to be a line so outstanding in performance, styling, capacity, and price, that it instantaneously made us a major force in the market. Well, needless to say, the response was so great that we were forced to create the same highly advanced disk drive for Atari. A disk drive that when coupled with Atari's computer, could perform everything from accounting, financial planning, and stock charting, to word processing, business management, and letting you write your own programs. Plus, we made it simple enough for a child to use, for learning anything from the alphabet to a foreign language.

Working with a diskette versus playing with a cassette.

Let's face it. The only reason Atari made a cassette option to their computer was to make it affordable. But now you don't have to settle for less. Because now you can get a diskette for your Atari computer which outperforms their cassette and costs 1/3 less than their disk drive. With Atari's cassette you only get half the functions of a computer compared to what our floppy disk can give you. Their cassette is not only limited in the software available, but it also takes 20 times longer to get the information you need. And Rana's disk

The remaining buttons beep when touched, and provide readouts on density storage, error status, and drive number. This button beeps when you touch it, and the LED readout tells you what track you're on.

drive offers twice the storage capacity of either their cassette or disk drive.

Why even stylewise our new low profile design not only looks 100 times more spectacular, but it occupies 3 times less space. And our new Rana 1000 also gives you a piece of its mind every time you use it, because our disk drive gives you information as well as takes it. And we think that says a lot.

The disk drive that has all the answers.

Rana offers you a myriad of features Atari couldn't even conceive of. Like five electronic functions on the front panel that actually beep and give you a LED readout when touched. Our disk drive tells you what track you're on, and what density and how much information you're storing. It lets you switch from a single density of 90,000 letters to a double density of 180,000 letters, on a single diskette. And, we have a write protect feature which protects your diskette from being erased. In fact, no other disk drive can offer you that.

As you can see, it was easy to build a disk drive superior to Atari's. Because for every reason you buy a disk drive, Rana has superior technology.


The Rana 1000 disk drive. It brings your Atari computer to a higher level of sophistication for a price one third lower than Atari's. So your choice shouldn't even be a matter of logic.

Just common sense.

RanaSystems Always a step ahead.



21300 Superior Street, Chatsworth, CA 91311 213-709-5484. For dealer information call toll free: 1-800-421-2207. In California only call: 1-800-262-1221. Source Number: TCT-654



PAGE 111

BRICKLAYER'S NIGHTMARE

16K Cassette or Disk

by Gordon Robson

Bricklayer's Nightmare is a machine-language action game that turns your TV screen into a construction site, and you into a blue-collar hero. Your job is to move a wall of bricks from the middle of the screen to the right edge, one brick at a time. Your efforts will be constantly hampered by a pack of bloodthirsty neighborhood dogs, who will chase you around for a chance to sink a tooth into your leg. 45 points are awarded every time a brick is moved one position to the right. When you finish moving an entire wall of bricks, another will appear along with an even more relentless pack of mutts. The game has seven levels of difficulty; should you manage to complete all of them, the most difficult level will repeat.

Your construction worker is moved around the screen with joystick #1. Each brick must be "pulled" across the screen with the worker's electromagnetic attraction field. The procedure for moving a brick is as follows:

a. Position the worker to within touching distance of the right side of a brick;

b. Push the red fire button to activate the attraction field;

c. Move the joystick to the right while holding down the fire button. The brick will follow the worker across the screen.

Bricks can only be moved from left to right, so be careful!

Your bricklayer begins the game with three lives. You will lose a life if one of the dogs touches you. An extra life is earned for every 10,000 points, up to a maximum of four. If all lives are lost and the "GAME OVER" prompt appears, the game can be restarted by pushing the fire button.

(continued on page 113)

Take Charge: as a military commander . . . or as a big league baseball manager . . .

PANZER WAR

Your own ingenuity and strategic know-how will determine the victor in this unique and exciting war game! It's the ultimate in tactical challenge, filled with fast-paced arcade action.

Set on the Eastern Front during WWII, it's a game that pits crack German Panzers against a strong and determined Russian Tank Cavalry. You choose from seven scenarios and four battle configurations . . . four difficulty levels. It's a tough assignment and situations can change rapidly. One or two players. For ATARI 400/800 and 600XL/800XL with 32K and Joystick. Disk/No. 7402S/ \$29.95 or Cassette/No. 7401S/\$24.95.



You're the manager . . . it's up to you to choose the teams and lineups, to call plays and make those critical decisions that can win or lose a ballgame!

Select pre-chosen teams, create your own teams, draft players from a file including the greats from Babe Ruth's era to present day superstars... even add your own players to see how they match up with the pros.

Packed with high resolution graphic animation, Baseball's Best[™] is new and different every time you play! Bursting with pitching, hitting, and base running options, it demands quick thinking and real baseball savvy. Two players. For ATARI 400/800 and 600XL/800XL with 32K and joystick. Disk/No. 7403S/\$29.95.

	ST SOFTWARE Inc. 120 Blue Ridge Summit, PA 17214
ALL SOFTWARE ORDERS (Publisher pays post	
Please send the following ATARI	
No. 7402S at \$29.95 I	No. 7401S at \$24.95 No. 7403S at \$29.95
Check enclosed for \$	Charge my VISAMasterCard
Account No	Expires
Signature	
Name	
Address	

WINDCREST SOFTWARE Inc. P.O. Box 120 Blue Ridge Summit, PA 17214

Order by mail, or Call Toll Free: 800-233-1128 (In PA, HI, AK, call direct: 717-794-2191).

(continued from p. 111)

Typing the program.

Before typing anything into your computer, let's look at the program listings included with this article and see what they do.

Listing 1 is the main data and data checking routine. This BASIC program is used to create both the disk and cassette versions of Bricklayer's Nightmare. The DATA statements are listed in hexadecimal format (base 16) so that the program will fit in a 16K cassette system.

Listing 2 must be added to Listing 1 if you are using a 410 or 1010 program recorder.

Listing 3 must be added to Listing 1 if you are using a disk drive.

Listing 4 is the assembly-language source code for Bricklayer's Nightmare. You do NOT have to type in this listing to play the game! It is provided for those readers interested in seeing how the program works.

Follow the instructions below to make either a cassette or disk version of Bricklayer's Nightmare.

Cassette instructions.

1. Type Listing 1into your computer using the BASIC cartridge, and verify your typing with C:CHECK (see page 70).

2. With Listing 1 still in the computer, carefully type in Listing 2. The program lines will automatically merge together with Listing 1. It's a good idea to CSAVE the entire program at this point.

3. Type RUN and press RETURN. The program will begin checking the DATA statements, printing the line number of each statement as it goes. It will alert you if it finds any problems. Fix incorrect lines and re-RUN the program if necessary until all errors are eliminated.

4. When all DATA lines are correct, the computer will beep twice and prompt you to "READY CASSETTE AND PRESS RETURN." Insert a blank cassette in your recorder, press the RECORD and PLAY buttons simultaneously and hit RETURN. The message "WRITING FILE" will appear and the program will create a machine-language boot tape version of Bricklayer's Nightmare, printing each DATA line number as it goes. When the READY prompt appears, the game is recorded and ready to play. CSAVE the BASIC program onto a separate tape before continuing.

5. To play the game, rewind the tape created by the BASIC program to the beginning. Turn your computer OFF and remove all cartridges. Press the PLAY button on your recorder and turn ON your computer while holding down the START key. The computer will "beep"

once. Hit the RETURN key and Bricklaver's Nightmare will load and run automatically. Disk instructions.

1. Type Listing 1 into your computer using the BASIC cartridge, and verify your typing with D:CHECK2 (see page 70).

2. With Listing 1 still in the computer, carefully type in Listing 3. The program lines will automatically merge together with Listing 1. It's a good idea to SAVE the entire BASIC program at this point.

3. Type RUN and press RETURN. The program will begin checking the DATA statements, printing the line number of each statement as it goes. It will alert you if it finds any problems. Fix incorrect lines and re-RUN the program if necessary until all errors are eliminated.


4. When all DATA lines are correct, you will be prompted to "INSERT DISK WITH DOS, PRESS RETURN." Put a disk containing DOS 2.0S into drive #1 and press RETURN. The message "WRITING FILE" will appear and the program will create an AUTORUN.SYS file on the disk, displaying each DATA line number as it goes. When the READY prompt appears, the game is ready to play. Be sure the BASIC program is SAVEd before continuing.

5. To play the game, insert the disk containing the AUTORUN.SYS file into drive #1. Turn your computer OFF, remove all cartridges and turn the computer back ON. Bricklayer's Nightmare will load and run automatically.

Listing 1.

1 REM **** BRICKLAYER'S NIGHTMARE **** 10 DATA 0,1,2,3,4,5,6,7,8,9,0,0,0,0, 0,0,10,11,12,13,14,15 20 DIM DAT\$(91),HEX(22):FOR X=0 TO 22: READ N:HEX(X)=N:NEXT X:LINE=990:RESTOR E 1000:TRAP 60:? "CHECKING DATA" 25 LINE=LINE+10:? "LINE:";LINE:READ DA T\$:IF LEN(DAT\$) <>0 THEN 110 28 DATLIN=PEEK(183)+PEEK(184)*256:IF D ATLIN(>LINE THEN ? "LINE ";LINE;" MISS ING!";END 30 FOR X=1 TO 89 STEP 2:D1=ASC(DAT\$(X, X)) -48:D2=ASC(DAT\$(X+1,X+1)) -48:BYTE=H EX(D1)*16+HEX(D2) AJJ-48:D2=ASC(DAT\$(X+1,X+1))-48:BYTE=H EX(D1)*16+HEX(D2) 35 IF PASS=2 THEN PUT #1,BYTE:NEXT X:R EAD CHKSUM:GOTO 25 40 TOTAL=TOTAL+BYTE:IF TOTAL>999 THEN TOTAL=TOTAL-1000 45 NEXT X:READ CHKSUM:IF TOTAL=CHKSUM THEN 25 50 GOTO 110

1030 DATA 8DFE33204D30205C30206B3020AA 31ADEA33D0C94CE42C206132CEEB3310B8A200 BD3D33C9FFF00909C09D4A33,306 1040 DATA E84C282D4D8402D0FB854D4CCF2C BD3D33C9FFF00909C09D4A33,306 1040 DATA E84C282DAD8402D0FB854D4CCF2C A9008580A9238581A9008584A90658585A20020 6931A204A9099D07D0CAD0FA,487 1050 DATA A9868DC002A9488DC1028DC2028D C302A9508DF4338D00D0A9788DF6338D01D0A9 8C8DF7338D02D0A9A08DF833,356 1060 DATA 8D03D0A9AF8DF5338DF9338DFA33 8DF833A9018DF33320F22FA2088DC4339DAE25 9DAE269DAE27CAD0F1A9208D,447 1070 DATA 07D48D1ED060A9008584A90285852057 31A2188D64339DE729CAD0F7,808 1080 DATA A9288DF40220752EA9948DC502 A908580A928581A9008584A90285852057 31A2188D64339DE729CAD0F7,808 1080 DATA A9288DF40220752EA9948D3002A9 2C8D3102A908DC802A9288DC402A90A8DC502 A9088DC692A9388DC702A93E,615 1090 DATA 8D2F02A938DL402A908D5802A92858 31A908B2C692A9388DC702A93E,615 1090 DATA 8D2F02A9083B1AD064214A9009D46 33CAD0FAAD5833A2069D5333CAD0FAAD583309 498D4833A9038DE833A93F8D,702 1100 DATA E338D002AA21004908580A92A85 81A92720622ECAF008A391ADE622E4C512E6018 65808580A58169008581A0EE,320 1110 DATA 33A009318DE83A97F8D,702 1120 DATA A08DC0338DFC338DCE338DFD338D F338DFC338DFC338DFC338DFC338DFC338DFD338D F338DF0338DF63324009780442322F,787 1120 DATA A08DC0338DFC338DFC338DFD338D F338DF0338DF033A9F63742DF033209F AA9906CAF0061869044C932E,787 1120 DATA A08DC0338DFC338DFC338DF0338D F338DF0338DF033A9F637F80F93360A078 82C908D03120D32ECEF333209F70,138 1140 DATA 68C90F70,138 1140 DATA 68C90F76,138 1140 DATA 68C90F76,138 1140 DATA 68C90F78420992F00,559 1150 DATA 67APF4338D0038AF53320812F70097ADF4 338D000060EFF43360F933A0F53320812F7003 EF533EF533F008ACF433AF53320812FF003 EF533EF533F008ACF433AF53320812FF003 EF533EF633F008CF433AF53320812FF003 EF533EF633F008CF433AF53320812FF003 EF533EF633F008CF433AF53320812FF003 EF533EF633A09ACF533F08BACF433AF53320812FF003 EF533ADF533F08BACF433AF53320812FF003 EF533ADF533F08BACF433AF53320812FF003 EF533ADF533F08BACF433AF53320812FF003 EF533ADF533F08BACF433AF53320812FF003 EF533ADF533F08BACF433AF53320812FF003 EF533ADF533F08BACF433AF553340900908244 30F533F08BACF433AF55334090038584AF5,725 1200 DATA 338970332068584AF5,725 1200 DATA 3 A9008580A9238581A9008584A9058585A20020 6908CAD0FAA8A9088584AEF5,725 1200 DATA 33897D339D0024E8C8C684D0F460 8A38E9384A4A4AAA9838E9304A4AA8A9008580 A92A8581CA301018A5806928,951 1210 DATA 8580A581690085814C2930981865 1210 DATA 0500H301070003014C2730701003 808580A90065818581A000818060A9008DFF33 201231F0016020773060A901,443 1220 DATA 8DFF33207730F0016020123160A9 028DFF3320123120773060A9008580A9258581 ACFF33F006E681884C8230AE,178 1230 DATA FF33BDF933CDF533D001608041A5 8048A58148BDF633A8BDF933186908AA20B12F F0056868A90060AEFF336885,892 1240 DATA 81688580BCF9339180FEF933C8A2 00A9088584BDC5339180E8C86684D0F5A90160 AEFF33A58048A58148BDF633,393 1250 DATA A8BDF933AACA20812FF0056868A9 1250 DATA A8BDF933AACA29B12FF0056868A9 0060AEFF33688581688580DEF933BDF9334818 6908A8A900918068A84CC530,30 1260 DATA AEFF33BDF633CDF433D001608017 BDF633186908A8204731F00160FEF633BDF633 9D01D060BCF63388204731F0,792 1270 DATA 0160DEF6334C30318CF033BDF933 AA20D92F08AEFF332860A000B1829180207731 208531209331D0F1608AA000,816 1280 DATA 9180208531209331D0F36018A582 69018582A583690085836018A58069018580A5 81690085816038A584E90185,688 1290 DATA 84D005A585D00360A585E9008585 A90160AEEC33ACED3388D0FDCAD0FA60AD0CD0 290E60AD55330DEE33A205FE,679 470100HEEC334CED3388D0FDCHD0FA80HD0CD0 290E60AD55338DEE33A205FE,679 1300 DATA 5433BD5433C91AD008A9109D5433 CA10EE88D0E9ADEE33CD5533F00DADEB33C904 F006EEEB3320F03160A004A9,331 1310 DATA 00994F3388D0FAACEB33F008A9BD 994F3388D0FA60AD4833290FC907F003EE4833 ADC50248A94958DEF37A96C8D 779 ADC50248A9058DEE33A90C8D,779



CLU

CHECKSUM DATA (see p. 70)

1 DATA 754,955,686,427,745,192,617,545 ,276,445,496,549,150,583,550,7970 1020 DATA 963,62,822,977,236,668,958,8 1,606,614,440,44,39,122,64,6696 1170 DATA 863,16,11,886,312,648,928,17 ,119,926,641,376,109,947,173,6972 1320 DATA 753,239,184,914,809,46,295,6 22,353,963,405,5583

•

Listing 2.

2 REM *** CASSETTE VERSION *** 65 IF PA55=2 THEN FOR X=1 TO 73:PUT #1 ,0:NEXT X:CLOSE #1:END 70 ? "READY CASSETTE AND PRE55 RETURN" ;:OPEN #1,8,128,"C:":RESTORE 200:FOR X =1 TO 40:READ N:PUT #1,N:NEXT X 200 DATA 0,16,88,44,127,44,169,0,141,4 7,2,169,60,141,2,211,169,0,141,231,2,1 33,14,169,56,141,232,2 210 DATA 133,15,169,207,133,10,169,44, 133,11,24,96

•

.

Listing 3.

2 REM *** DISK VERSION *** 65 IF PASS=2 THEN PUT #1,224:PUT #1,2: PUT #1,225:PUT #1,2:PUT #1,207:PUT #1, 44:CLOSE #1:END 70 ? "INSERT DISK WITH DOS, PRESS RETU RN";:DIM IN\$(1):INPUT IN\$:OPEN #1,8,0, "D:AUTORUN.SYS" 90 PUT #1,255:PUT #1,255:PUT #1,128:PU T #1,44:PUT #1,14:PUT #1,52

0100 0101 0102 0103		BRICKLAYER'S ############## By g.m. Robso Analog comput	NIGHTMARE ########## N N6 #15
0104	1	DISPLAY LIST	
0105 0106 0107 0108 0107 0108 0109 01109 01110 01112 01112	¹ BL8 = CH2 = CH4 = CH4 = CH4 = CH7 = JV8 =	\$70 \$02 \$04 \$06 \$07 \$41	BLANK & SCAN LINES CHAR LINE 40H X 8V, 2 COLOR CHAR LINE 40H X 8V, 4 COLOR CHAR LINE 20H X 8V, 5 COLOR CHAR LINE 20H X 16V, 5 COLOR JHP ON VERT BLANK 183
Ø114 Ø115	1	\$40 OS EQUATES	MASK TO LOAD MEM SCAN ADR
011100 011100 011100 01122345 01122345 01122345 0012225 0012225 0012225 0012225 0012225 0012225 0012225 00125 00125 001225 00125 0000000000	ATRACT = AUDC1 = AUDC1 = BRACTL = HITCLR = HPOSP0 = HPOSP1 = PMBASE = BIZEP0 = HPOSP3 =	*4D *4D *D2#1 *D2#1 *D#1E *D#1E *D##6	ATTRACT MODE COUNTER AUDIO CONTROL 1 AUDIO FEEQ 1 ERAPHICS CTRL RES COLLISION CLEAR MAN HORIZ POS DOB 1 HORIZ POS DOB 2 HORIZ POS PLYR Ø(HAN) AND PLAYER COLLISIONS PH BASE ADR SIZE OF PLAYER Ø DOG 3 HORIZ POS
0130		SYSTEM SHADOW	REGS
9129 9130 9131 9132 91334 9135 9135 9135 9135	CHBAS = COLOR# = COLOR1 = COLOR2 = COLOR3 = COLOR4 =	\$\$2F4 \$\$2C4 \$\$2C5 \$\$2C6 \$\$2C6 \$\$2C7 \$\$2C8	CHAR BET HO ADR PLAYFIELD Ø COLOR REG PLAYFIELD 1 COLOR REG PLAYFIELD 2 COLOR REG PLAYFIELD 3 COLOR REG BACKGROUND COLOR
0139 0140 0141 0142 0143 0144 0145 0146	SDLSTL = PCOLRØ = PCOLR1 = PCOLR2 = PCOLR3 = SDMCTL = STRIGØ =	\$Ø230 \$Ø2C0 \$Ø2C1 \$Ø2C2 \$Ø2C5 \$Ø22F \$Ø278 \$Ø284	DISPLAY LIST PATR MAN COLOR REG DOG 1 COLOR REG DOG 2 COLOR REG DOG 3 COLOR REG DMA CTRL JOYSTICK 1 TRIGGER 1
0147	5	PAGE ZERO VAR	
Ø149 Ø15Ø Ø151 Ø152 Ø153	DESADR = SRCADR = SIZE =	\$8Ø \$82 \$84	DEST ADR SRCE ADR # OF BYTES INVOLVED
Ø154 Ø155	1	JOYSTICK VALU	ES DECEMBER SOULISING
Ø156 Ø157 Ø158	DOWNLEFT =	= 9 5	
Ø159 Ø16Ø	LEFT = RIGHT =	11 7	
Ø161 Ø162 Ø163	UP =	14	
Ø164 Ø165	UPLEFT = UPRIGHT =	10	
Ø166 Ø167	1	BRICKLAYER VAL	
Ø168 Ø169 Ø17Ø	BRKPOINT	25Ø = 45	BRICK MOVES PER SCREEN PDINTS FOR 1 BRICK MOVE
Ø171 Ø172 Ø173 Ø174 Ø175 Ø176	CHSIZE = DMAVAL =	512 62	SIZE OF CHAR SET (ONLY 512 NEEDED) ENABLE INSTRUCTION FETCH DMA 1 LINE P/M RESOLUTION ENABLE PLAYER DMA ENABLE MISSILE DMA 160 COLOR CLOCK PLAYFIELD DMA
Ø177 Ø178 Ø179 Ø180 Ø181	BRAVAL =	2	SET TRIGO-TRIG3 NORMAL INPUTS ENABLE DMA TO PLAYER GRAPHICS REGS ENABLE DMA TO MISSILE GRAPHICS REGS
Ø182 Ø183 Ø184 Ø185 Ø186 Ø187	INDOG1H = INDOG2H = INDOG3H = INMANH = INMANV =	120 140 160 80 175	INITIAL DOG 1 HORIZ POS INITIAL DOG 2 HORIZ POS INITIAL DOG 3 HORIZ POS INITIAL DOG 3 HORIZ POS INITIAL MAN HORIZ POS
Ø188 Ø189 Ø190 Ø191	M2LSIZE = M4LSIZE = M7LSIZE =	40 40 20	MODE 2 LINE SIZE MODE 4 LINE SIZE MODE 7 LINE SIZE
Ø192 Ø193 Ø194 Ø195	PFØCMASK PF1CMASK PF2CMASK PF3CMASK	= \$40	MASK TO USE PLAYFIELD # COLOR MASK TO USE PLAYFIELD 1 COLOR MASK TO USE PLAYFIELD 2 COLOR MASK TO USE PLAYFIELD 3 COLOR
Ø196 Ø197 Ø198	PFLINES = SCRSIZ =	16	# OF LINES WHERE PLAY OCCURS # OF BYTES IN DISPLAY AREA
0199			
8200 8201	BC =	62 61	BRICK CHAR MAN LIFE CHAR WALL CHARACTER

Assembly

language

: listing.

Ø2Ø6 BORDB = Ø2Ø7 BORDL = Ø2Ø8 BORDR = Ø2Ø9 BORDT = \$38 \$33 \$26 BOTTOM BORDER LINE FOR PLAY AREA LEFT BORDER COL FOR PLAY AREA RIGHT BORDER COL FOR PLAY AREA BORDT TOP BORDER LINE FOR PLAY AREA Ø21Ø Ø211 COLORS

 Ø211
 ;

 Ø212
 ;

 Ø213
 GREY

 Ø214
 QRANGE

 Ø215
 REDDRG

 Ø216
 PINK

 Ø218
 YELGRN

 \$20 \$30 \$40 1886 \$DØ

 Ø218
 YELGRN

 Ø219
 3

 Ø220
 COLPF2

 Ø221
 COLDR

 Ø222
 WSYNC

 Ø223
 3

 Ø224
 *=

 \$DØ18 \$80 \$D40A *= \$2000 #225 0226 1 0227 1 P/M RAM SPACE 1ST AREA NOT USED MISSILE GRAPHICS AREA PLAYER Ø GRAPHICS AREA PLAYER 1 GRAPHICS AREA PLAYER 2 GRAPHICS AREA PLAYER 3 GRAPHICS AREA 0227 | 0228 PM 0229 MISL 0230 PLR0 0231 PLR1 0232 PLR2 0233 PLR3 *= *+768 *= *+768 *= *+256 *= *+256 *= *+256 *= *+256 *= *+256 #234 1 #235 PLEND -0235 PLEND = * 0236 PLDIFF = PLEND-MIS 0237 ; 0238 CUSCS *= *+512 0239 DISP *= *+SCRSIZ 0240 FIRSTBR = DISP+91 PLEND-MISL CUSTOM CHAR SET ACTUAL PLAY AREA ADDR OF 1ST BRICK 0241 S 0242 WALLLINE 0242 0243 0244 0245 0246 0246 0247 BRICKLAYER DISPLAY LIST .BYTE BL8, BL8 BYTE BL8, BL8 0248 DL BLANK SCRN TOP 0249 #25# I .BYTE CH7+LMS .WORD WALLLINE .BYTE CH4+LMS .WORD DISP 0251 0252 0253 SHOW WALL LINE SET MAIN SCRN DISPLAY ADR @254 0255 0256 0256 0257 0258 .BYTE CH4,CH4 BYTE CH4 BYTE CH4 BYTE CH7+LMS WORD WALLLINE DEFINE MAIN SCREEN DIBPLAY AREA 0259 0260 0261 0261 0262 0263 0264 0265 0266 0266 0266 SHOW WALL LINE .BYTE CH6+LMS SET SCORE LINE ADR 0268 . WORD SLINE 0269 \$ 0270 .BYTE JVB .WORD DL JMP ON VERT BLANK TO DISPLAY LIST START 0272 \$ Ø273 1 RETURN SCREEN TO NORMAL 0275 NORMAL LDA #\$00 STA GRACTL LDA #\$22 Ø276 Ø277 Ø278 0279 STA SDMCTL LDA #\$20 STA SDLSTL 9280 0281 0282 LDA #\$BC STA SDLSTL+1 0283 0284 1 LDA #SEØ 9285 9286 Ø287 MAIN LINE 0288 0289 0287 0290 MAINRTN 0291 J 0292 J 0293 0293 0294 J JSR INIT JSR INITPM INITIALIZE START NEW LEVEL 0295 0290 J 0296 STARTLEV JSR INITBRKS SETUP INITIAL BRICKS 0297 JSR SETNLEV SET NEXT LEVEL 0298 JSR INITLEV INIT LEVEL VALUES Ø298 Ø299 0300 START NEW LIFE INIT PLAYERS SHOW LIVES REMAINING DID MAN COLLIDE WITH DOB ? YES, SO REMOVE MAN MOVE THE MAN BET # OF BRICKS LEFT MORE, SD CONTINUE START NEXT LEVEL 0302 STLIFE JSR INITPM 0303 JSR SHOWLIVS 0304 MAIN1 JSR CHKMANOK JSR CHRMAN BNE REMMAN JSR MOVMAN LDA BMOVES BNE MAIN2 JMP STARTLEV 0305 8386 0307 0308 0309 #311 MAIN2 DEC DOBMOVCT CAN DOGS MOVE YET ?

ISSUE 15

Ø312 Ø313 Ø314		BNE	Q1 DOBFREQ1 DOBMOVCT	ND YES, RESET NORMAL DOB MOVE CNT
Ø315 Ø316 Ø317 Ø318		LDA	STRIGØ Q2 DOSFREQ2 DOSMOVCT	IS TRIG DOWN ? ND, LEAVE NORMAL DOG MOVE CNT Else, set faster dog count And save
0319	02	JSR	MOVDOB1 MOVDOB2	MOVE DOG 1 MOVE DOG 2 MOVE DOG 3
Ø321 Ø322 Ø323 Ø324 Ø325	Q1	JSR JSR LDA BNE JMP	MOVDO83 MDELAY BSNDFLAG MAIN1 MAIN1	NOVE DOB 3 Do Main Delay Did Brick Just Make Sound ? Yes, so don't Delay
9325 9326 9327 9328	REMMAN			
0329	1	JSR DEC BPL	KILLMAN LIVES STLIFE	SHOW MAN'S DOWNFALL Reduce # of lives left Start new life
0330 0331 0332 0333 0334 0335 0335	-		D OF BAME	
0339 0332	SHOWOVE	LDX ER LI	A ENDMAR Y	INIT INDEX GET 'GAME OVER' BYTE
Ø337 Ø338 Ø339		BEQ	##FF WAITSTRT #PF3CMASK	INIT INDEX Get GANE OVER, BYTE Get GANE OVER, BYTE Fake Char Playfield 3 Color Fut Mgg Byte on SCRN Fut Mgg Byte on SCRN Fut To Next Byte
Ø34Ø Ø341 Ø342		INX	SLINE+3,X	PUT MSG BYTE ON SCRN PNT TO NEXT BYTE
0343	1	JMP	SHOWOVER	TO TRIADED DECORED 2
0344 0345 0346 0347		BNE	MAITSTRT MAITSTRT ATRACT MAINRTN	IS TRIGGER PRESSED ? NO, SO WAIT TRIG PUSHED, SO DISABLE ATTRACT YES, SO START AGAIN
Ø348 Ø349	-	CI	EAR PM AREA	
0350 0351 0352	INITPM	LDA	#MISL&255	
Ø353 Ø354		STA	DESADR #MISL/256 DESADR+1	SET START ADR LO SET START ADR HO
Ø355 Ø356 Ø357		STA LDA STA	#PLDIFF&255 SIZE	SET SIZE LO
0228		LDA	#PLDIFF/256 SIZE+1	SET SIZE HO
0360		LDX	#Ø FILL	SET FILL CHAR CLEAR PM AREA
0362 0363 0364				COLORS & POSITIONS
0362	ALS	LDX	#4 #Ø	SET # OF PLAYERS
0367 0368 0369 0370	INITPS	DEX	INITPSIZ	X SET NORMAL PLAYER SIZE More player sizes to init ? Yes
Ø371 Ø372	11:57	STA	#BLUE+6 PCOLRØ	SET COLOR & LUM SET PLAYER Ø COLOR SET COLOR & LUM
Ø373 Ø374 Ø375		STA STA	#PINK+8 PCOLR1 PCOLR2	SET DOG 2 COLOR & LUM
Ø376 Ø377 Ø378	;	STA	PCOLR3	SET DOG 3 COLOR & LUM
Ø378 Ø379 Ø38Ø			#INMANH MANPOSH HPOSPØ	BET MAN'S INITIAL HORIZ POS SAVE HORIZ POS
Ø381 Ø382		LDA	#INDOG1H DOG1POSH	SET IT GET DOG 1'S INITIAL HORIZ POS SAVE HORIZ POS
Ø383 Ø384		STA	HPOSP1 #INDOG2H DOG2POSH	SET DOG 2'S INITIAL HORIZ POS
Ø385 Ø386 Ø387		STA STA LDA	HPOSP2 #INDOG3H	SAVE HORIZ POS SET IT SET DOG 3'S INITIAL HORIZ POS
Ø388 Ø389		STA	DOG3POSH HPOSP3	SET IT GET DOG 3'S INITIAL HORIZ POS SAVE HORIZ POS SET IT
Ø39Ø Ø391	1	LDA	#INMANV	
Ø391 Ø392 Ø393 Ø394		STA STA STA	MANPOSV DOG1POSV DOG2POSV	GET MAN'S INITIAL VERT POS SAVE MAN'S VERT POS SAVE DOS 1'S VERT POS SAVE DOS 2'S VERT POS SAVE DOS 3'S VERT POS
Ø395 Ø396		STA	D003P08V	
Ø397 Ø398 Ø399	-	LDA		AN IMABE ON SCREEN
0466 0401		STA		PNT TO 19T MAN IMAGE PUT MAN IN PLAYER AREA
0402	-			OGS ON SCREEN
0404 0405 0406	INITDO	G LDA	X #8 DOGIMAGE-1.	SET # OF BYTES IN DOG IMAGE X GET DOG IMAGE BYTE
Ø4Ø7 Ø4Ø8		STA	PLR1+INMANV PLR2+INMANV	SET # OF BYTES IN DOG IMAGE X GET DOG IMAGE BYTE -1,X PUT DOG BYTE IN PLAYER 1 -1,X PUT DOG BYTE IN PLAYER 2 -1,X PUT DOG BYTE IN PLAYER 3 MORE BYTES IN PLAYER ? YFR
Ø409 Ø410 Ø411		DEX	PLRS+INMANV	MORE BYTES IN PLAYER ?
Ø412 Ø413	1	LDA	#PM/256	BET HI BYTE OF PM ADR SET PM ADR
0414	1		PMBABE	SET PM ADR CLEAR COLLISIONS
Ø416 Ø417 Ø418	1	RTS	HITCLR	RET TO MAIN RTN

0419 0420	I	SE	TUP CHAR SET	windowe and the second second
123454787898123454787878 444444444444444444444444444444	ÎNIT	STA LDA STA LDA STA LDA STA STA STA	*# SRCADR CH3AS SRCADR+1 #CUBCS&255 DESADR #CUBCS/256 DESADR+1 #CH8IZE&255 SIZE #CH8IZE/256 BIZE+1 MOVE	SET ORIG CHAR SET LO ADR SET ORIG CHAR SET HO ADR SET CUSTOM CHAR SET LO ADR SET CUSTOM CHAR SET LO ADR SET SIZE OF CHSET LO BYTE SAVE FOR MOVE SET # OF 256 BYTE BLOCKS TO MOVE SAVE SIZE HO BYTE MOVE CHAR SET TO RAM
0437	1	RE	DEFINE CHARP	CTERS
0441 0442 0443	1	LDA STA DEX	#24 LIFEPAT-1,X CUSCS+488-1, Q4	SET # OF BYTES IN CHARS BET NEW CHAR BYTE Y PUT INTO CUSTOM CHAR SET More Bytes ? Yes
0444 0445	1	LDA	CUBCS/256	GET CUSTOM CHSET HØ ADR Set New Char Set Adr
Ø446 Ø447 Ø448	1		IT SCREEN	
0449 0450 0451 0452 0453 0454	1	LDA STA LDA	CLSCRN #DL&255 SDLSTL #DL/256 SDLSTL+1	CLEAR SCREEN Set dl Lo Byte Set dl HI Byte
Ø455 Ø456	8	SE	T PLAYFIELD	COLORS
0457 04599 04459 04460 04460 04460 04465 04465 04465 04465		LDA STA LDA STA LDA STA LDA STA LDA	#GREY+# COLOR# #ORANGE+8 COLOR# #GREY+##A COLOR1 #YELGRN+8 COLOR2 #REDORG+8	SET BACKGROUND COLOR SET PLAYFIELD Ø COLOR SET PLAYFIELD 1 COLOR SET PLAYFIELD 2 COLOR
Ø467 Ø468		STA	COLOR3	SET PLAYFIELD 3 COLOR
0469 0470 0471 0472		LDA STA LDA STA	#DMAVAL SDMCTL #GRAVAL GRACTL	SET DMA CONTROL SET GRAPHICS CONTROL
0473 0474 0475		IN	IT SCORE LI	
0476 0477 0478 0479 0480 0481	Q5	LDX LDA STA DEX BNE	#SLEND-SLING #Ø SLINE-1,X Q5	E SET SIZE OF SCORE LINE Set Blank Char Blank Score Line More to Blank ? Yes
5482 5483 5483 5484 5485 5485 5485 5485 5485	15.00	DEX	TA SCORE-1, X INITSCOR	GET ATASCII FOR 'Ø' SET # OF DIGITS IN SCORE PUT Ø SCORE DIGIT MORE DIGITS ? YES
0488 0487 0490 0491		LDA ORA STA	DIGITS+Ø #PF1CMASK LEVEL	GET ATABCII FOR 'Ø' Make it playfield 1 Color Set level 1
Ø492 Ø493		LDA	#3 LIVES	INIT # OF LIVES
Ø494 Ø495 Ø496	1	DF	RAW WALLS	
8497	DRAWWA	LDA	#WC	BET WALL CHAR
8499 9599 9591 9592 9593 9593 9593	DATIMAL	STA STA LDX LDA STA	TEMP DISP #PFLINES #DISP&235 DESADR #DISP/254 DESADR+1 4 #M4LSIZE-1 PUTSCRCH	GET WALL CHAR SAVE FOR TRANSFER PUT WALL CHAR ON SCRN SET # OF LINES TO PUT WALL ON SAVE LO ADR SAVE HO ADR SAVE HO ADR
0508 0509 0510 0511 0512 0513	86	JSR DEX BEQ JSR JSR JSR RTS	PUTSCRCH #1 PUTSCRCH PUTSCRCH PNTWALL	PUT WALL CHAR AT LINE END MORE WALL CHARS ? NET SOLUTION OF TO NEXT LINE SET VALUE TO PNT TO NEXT LINE PUT WALL CHAR AT NEXT LINE START PUT NEXT WALL CHAR RET TO MAIN PROBRAM
05145 05145 05515 05517 05517 055222 055222 055223 055223 055223 055225 055225 055225 055225	PUTSCR	CH CL STDA LDCA STDA LDCA STA LDCA STA LDY STA RTS	LC DESADR DESADR+1 #Ø DESADR+1 TEMP #Ø (DESADR),Y	SETUP FOR ADD ADD TO DEST LO ADR SAVE DEST LO ADR GET DEST HO ADR ADD CARRY IF ANY SAVE DEST HO ADR GET CHAR TO PUT ON SCRN ZERO INDEX PUT WALL CHAR ON SCRN

A.N.A.L.O.G. COMPUTING

Turn your Atari into a Ferrari.

Introducing the all-new 1984 Indus GT[™] disk drive. The most advanced, most complete, most handsome disk drive in the world.

A flick of its "Power" switch can turn your Atari into a Ferrari.

Looks like a Ferrari.

The Indus GT is only 2.65" high. But under its front-loading front end is slimline engineering with a distinctive European-Gran flair.

Touch its LED-lit CommandPost[™] function control AccuTouch[™] buttons. Marvel at how responsive it makes every Atari home computer.

Drives like a Rolls.

Nestled into its soundproofed chassis is the quietest and most powerful disk drive power system money can buy. At top speed, it's virtually unhearable. Whisper quiet.

Flat out, the GT will drive your Atari track-totrack 0-39 in less than one second. And when you shift into SynchroMesh DataTransfer,[™] you'll increase your Atari's baud rate an incredible 400%. (Faster than any other Atari system drive.)

And, included as standard equipment, each comes with the exclusive GT DrivingSystem[™] of

software programs. World-class word processing is a breeze with the GT Estate WordProcessor.[™] And your dealer will describe the two additional programs that allow GT owners to accelerate their computer driving skills.

Also, the 1984 Indus GT is covered with the GT PortaCase.[™] A stylish case that conveniently doubles as a 80-disk storage file.

Parks like a Beetle.

The GT's small, sleek, condensed size makes it easy to park.

And its low \$449 price makes it easy to buy. So see and test drive the incredible new 1984

Indus GT at your nearest computer dealer soon.

The drive will be

well worth it.

The all-new 1984 Indus GT Disk Drive.

The most advanced, most handsome disk drive in the world.



For additional information, call 1-800-33-INDUS. In California, call 1-800-54-INDUS. 213/882-9600. © 1983 Indus Systems 9304 Deering Avenue, Chatsworth, CA 91311. The Indus GT is a product of Indus Systems. Atari is a registered trademark of Atari, Inc.

Find The Hidden Screen Within The Game And Win A FREE T-SHIRT

A TARI 400/800/1200 16K • CASSETTE 48K • DISK

Available Soon For Commodore 64

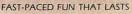
> It sits on the sands of Egypt-silent, foreboding; the blue waters of the Nile sliding silently by. Pharoah's Pyramid beckons to us across millennia; mysterious, alluring. Where did the stones come from? How were they laid one on top of another? How many lives were lost under hot suns and cool moons to

provide a resting place for the pharoahs of Egypt? Now you can have a personal stake in its completion. Match wits with the ancient Egyptian God, Osiris. Take advantage of gifts given you by the beautiful Isis. Fight through the plagues of Moses as brick by brick you build one of the wonders of the world. There hasn't been a greater challenge since the original Pharoah's Pyramid!

(1) a

HISTORY PROVES THAT ALL GREAT GAMES HAVE THREE THINGS IN COMMON.







EVER INCREASING CHALLENGE

PIER DAD BOTH

GRAPHICS THAT LIVE

PHAROAH'S PYRAMID is a fast action game with that special kind of challenge that makes you say... "This time I go all the way!"



The company that loves great games as much as you do, see your local dealer or call toll free. 1.800.624.5596 P.O. BOX 26714 · SALT LAKE CITY · UTAH · 84126

0526 0527 0528	1	EAR PLAYFIEL	D
0528 0529 0530	CLSCRN LDA STA	#DISP&255 DESADR	SET DEST LO ADR
6531	LDA	#DISP/256 DESADR+1	SET DEST HO ADR
Ø532 Ø533 Ø534	LDA	#SCRSIZ&255 SIZE	SET SIZE OF FILL LO BYTE
0535	LDA	#SCRSIZ/256 SIZE+1	SET SIZE OF FILL HO BYTE
Ø537 Ø538 Ø539 Ø54Ø	LDX JSR RTS	#Ø FILL	SET FILL CHAR CLEAR THE SCRN AREA
0540	1	IT LEVEL VAL	UES
0541 0542 0543	INITLEY LDA	LEVEL	GET CURRENT LEVEL
0545	AND	#\$ØF	MAKE IT BINARY #
8546 8547 8548	Q7 DEX BEQ	*0	INIT OFFSET IS THIS THE LEVEL ? Yes.set Level values
Ø5552 Ø5552 Ø5554	CLC	#4	SETUP FOR ADD
Ø551 Ø552	Q8 TAX	97	SEE IF THIS IS THE LEVEL GET OFFBET GET NORMAL DOB MOVES/MAN MOVE SET IT
0554	LDA STA LDA	LEVTBL,X DOGFREQ1	BET NORMAL DOB MOVES/MAN MOVE Set IT Get Dob/Man Moves (Pulling Wall)
\$555 \$556 \$557	STA	LEVTBL+1, X DOGFREQ2 LEVTBL+2, X	SAVE IT GET MAIN LOOP HO VALUE
0558 0559 0560	STA	MDELHO LEVTBL+3,X	SET IT GET MAIN LOOP LO VALUE SET IT
9361	STA	MDELLO	
0562 0563 0564	LDA	#BMPS BMOVES	GET # OF BRICKS TO MOVE
0565	RTS		EXIT
0567 0568	RE	AD JOYSTICK	
0569	MOVMAN LDA	STICKØ #LEFT	READ JOYSTICK MOVE LEFT ?
Ø571 Ø572 Ø573	BNE	CHKJSR	NO, SO CHECK RIGHT
0574	MOVMANL JSP SETHIM DEC BNE	MANPICNO	SET MAN LEFT Else, set next man image # IF valid, show new man
Ø575 Ø576 Ø577	1 DA	SHONEWM	IF VALID, SHOW NEW MAN ELSE, SET VALID MAN IMAGE
Ø578 Ø579	SHONEWM JSH	MANPICNO PUTMAN	ELSE, SET VALID MAN IMAGE SAVE MAN IMAGE * SHOW MAN EXIT
Ø58Ø Ø581 Ø582	SETMANL DE		
Ø583 Ø584	LDA	#BORDL MANPOSH	PNT TO COL TO LEFT GET LEFT LIMIT AT LEFT LIMIT ?
Ø585 Ø586 Ø587	BEQ LDY LDX	MOVLERR MANPOSH MANPOSV	YES, SO ERROR Get Horiz Pos Get Vert Pos
\$588	JSR	CHKLRM	GET VERT POS SEE IF MOVE IS OK SOMETHING THERE, CAN'T MOVE
#589 #59# #59#	1 LDA	MANPOSH	BET CURRENT MAN HORIZ POS
Ø592 Ø593 Ø594	STA	HPOSPØ	SET HARDWARE HORIZ RES
0595	MOVLERR IN	C MANPOSH	SET ORIG COL
8597 8598 8599	BEQ	#RIGHT MOVMANR	MOVE RIGHT ? YES, SO MOVE MAN RIGHT
0609 0601 9602	CMP	HUP MOVMANU	MOVE UP ? Yes, Move Man UP
0603 0604 0605	I CMP BEQ	#DOWN MOVMAND	MOVE DOWN ? YES. MOVE MAN DOWN
0606 0607	JMP	CHKANGLS	YES, MOVE MAN DOWN Check Joystick Angles
0609	MOVMANR JSI	R SETMANR	SET MAN TO RIGHT MOVE BRICK IF APPROPRIATE
Ø61Ø Ø611	JSR	R SETMANR MOVBRICK SETHIM	MOVE BRICK IF APPROPRIATE Set New Horiz Image
Ø612 Ø613 Ø614	SETMANR IN	MANPOSH #BORDR	SET COL TO RIGHT GET # OF RIGHT BORDER AT RIGHT BORDER ?
Ø615 Ø616	CMP	MANPOSH MOVRERR	AT RIGHT BORDER ? YES, SO ERROR
Ø617 Ø618 Ø619	I LDX	MANPOSY	GET MAN VERT POS Get Horiz Pos Setup for Add
Ø62Ø Ø621	CLC	#7	SETUP FOR ADD PNT TO RIGHT SIDE OF PLAYER
Ø622 Ø623	TAY	CHKLRM	SEE IF MOVE OK
Ø624 Ø625 Ø626 Ø627	BNE	MOVRERR	CHAR THERE, SO ERROR
Ø627 Ø628	LDA	MANPOSH HPOSPØ	BET CURRENT MAN HORIZ POS Set Hardware Horiz Reg
0429	PTC		SET ORIGINAL MAN HORIZ POS
0630 0631 0632	RTS		EATI

#633 #634 #635	MOVMANU	LDA CMP BEQ	MANPOSV #BORDT MANPOSV MOVUERR	SET LINE ABOVE BET # OF TOP BORDER AT TOP BORDER ? YES, SO RESET PNTR
\$636 \$637 \$638 \$639	1	LDY	MANPORH	AFT HORIZ POS
0640 0641 0642	MOVUERR	LDX JSR BEQ	MANPOSV CHKUDM SETVIM MANPOSV	CHK UP DOWN MOVE
0643 0644 0645	SETVIN	LDA	MANPICNO #10 MANPICNO	SET NEXT VERT IMAGE GET 1 BEYOND MAX IMAGE #
Ø646 Ø647 Ø648	ABNOODI	CMP BNE LDA STA	Q9 #6 MANPICNO	IS MAN IMAGE & VALID ? Yes No, so set valid image & Save new man image # Get man position for index
0649	Q9	LDX	MANPOSV	GET MAN POSITION FOR INDEX Blank bytes around old man im
\$651 \$652 \$653 \$654		STA STA JSR RTS	PLRØ+8,X PLRØ-1,X PUTMAN	PUT NEW IMAGE IN PLAYER AREA
#655 #656 #657	MOUMANT	TNC	MANPORV	
8658 8659 8668		LDA CMP BEQ	MANPOSV #BORDB Manposv Movderr	SET LINE BELOW BET # OF BOTTOM BORDER AT BOTTOM BORDER ? YES, SO RESET PNTR
8661 8662 8663		LDY LDA CLC	MANPOSH	SET HORIZ POS GET VERT POS PREPARE FOR ADD
9664 9665 9666		ADC	#7	PREPARE FOR ADD PNT TO LINE BELOW SAVE VERT POS CHK UP DOWN MOVE BLANK, 80 MOVE OK
0668		JSR	SETVIM	CHK UP DOWN MOVE BLANK, BO MOVE OK
0669 0670 0671 0672	MOVDERF		SETVIN	YES, SO SET ORIGINAL LINE * SET NEW VERT IMAGE
0673 0674 0675	CHKANGL	BEQ	1P #UPLEFT MOVMANUL	MOVE UP LEFT ? YES
Ø676 Ø677		CMP	OVMANUR	MOVE UP RIGHT ? YES
0678 0679 0680	1	CMP	#DOWNLEFT MOVMANDL	MOVE DOWN LEFT ? YES
Ø681 Ø682 Ø683		CMP BEQ	*DOWNRGT MOVMANDR	MOVE DOWN RIGHT ? YES
Ø684 Ø685 Ø686	1	RTS		EXIT TO MAIN LINE
\$687 \$688 \$689 \$689	MOVMANL	RTS	SR SETMANL MOVMANU	SET MAN LEFT MOVE MAN UP
0691 0692 0693 0694	MOVMANL	JSR JSR RTS	BR SETMANR MOVMANU	SET MAN RIGHT Move Man Up
0695 0696 0697 0698	MOVMANI	JSR RTS	BR SETMANL MOVMAND	SET MAN LEFT Move Man Down
0699 0700 0701	MOVMANI	JSR RTS	BR SETMANR MOVMAND	SET MAN RIGHT Move Man Down
0702 0703 0704 0705	CHKUDM	CH	HECK UP DOWN	MOVE
0706 0707	CIRODI	STY	TEMP TEMP+1	SAV HORIZ POS SAV VERT POS GET SCRN CHAR
6768 6769 6716		JSR BNE LDX	GETSCRN Q16 TEMP+1	GET VERT PAR
6711 0712 0713		LDA CLC ADC	TEMP	SET VORIZ POS SETUP FOR ADD PNT TO MIDDLE OF PLAYER
0714 0715 0716		JBR BNE	BETSCRN Q1Ø	GET SCRN CHAR Char There, so exit Get Vert Pos
0716 0717 0718 0719		LDA	TEMP+1 TEMP	GET VERT POS GET HORIZ POS SETUP FOR ADD PNT TO RIGHT SIDE OF PLAYER
Ø72Ø Ø721 Ø722		ADC TAY JSR	#6 GETSCRN	OFT SCRN CHAR
Ø723 Ø724 Ø725 Ø726 Ø727	Q10	RTS	ECK LEFT RIE	HT MOVE
9728	CHKLRM	STY	TEMP TEMP+1	SAVE HORIZ POS Save vert pos Get Scrn Char
6729 6736 6731		JSR BNE LDY	BETSCRN B11 TEMP	
Ø732 Ø733 Ø734		1 DA	TEMP+1	GET HORIZ POS BET VERT POS PREPARE FOR ADD PNT TO PLAYER BOTTOM LINE
Ø735 Ø736 Ø737	911	CLC ADC TAX JSR	BETSCRN	GET SCRN CHAR
\$738	1	RTS		

ISSUE 15

IMABE

8739 8748 8741	I	-		
0741		PL	JT MAN IMAGE	IN PLAYER AREA
0741	1			
	PUTMAN	LDX	MANPICNO #-8	BET CURRENT MAN IMABE #
Ø742 Ø743	012	CLC	#-0	
0744 0745		ADC	#8	CALC
0745		DEX		IMAGE
8746		BNE	Q12	OFFSET
Ø747 Ø748	1	TAY		SET INAGE OFFSET
\$749		LDA	#8	SET & OF BYTES IN IMARE
9759		STA	SIZE	AND SAVE
0750 0751		LDX	MANPOSV	GET CURRENT VERT POS
Ø752 Ø753 Ø754	1			OFT MAN IMARE BYTE
0753	Q13	STA	MANH1 Y PLRØ, X	GET MAN IMAGE BYTE PUT IN PLAYER AREA PNT TD NEXT PLAYER AREA BYTE PNT TO NEXT IMAGE BYTE UDER ID HAVE "Jumm
0755		INX	FLRW, A	PNT TO NEXT PLAYER AREA BYTE
0756		INY		PNT TO NEXT IMAGE BYTE
0757		DEC	SIZE	MORE TO MOVE ?
Ø758 Ø759		BNE	Q13	YES, SO MOVE THEM
0760	1	RTS		
0761	i	GE	ET SCREEN CHA	AR
0762	1			
0763	1	Et	NTER WITH:	
Ø764 Ø765	1		EG X = SCAN L	THE .
0766	1	RE		CLOCK #
6767	-			
0768	BETSCRI	N TXF	4	BET LINE #
0769		SEC		SETUP FOR SUBT PNT TO PLAY AREA DIVIDE LINE # BY 8
Ø770 Ø771		SBC	##28	DTUTDE I THE & BY B
6772		LSR	A	DIVIDE LINE # BY 8 # OF LINES IN CHAR
Ø772 Ø773		LSR	A	
6774		TAX		AND SAVE
0775		TYA		AND SAVE BET COL # SETUP FOR SUBT
Ø775 Ø776 Ø777		SEC	##30	
0778		LSR	A	DIVIDE COL BY 4
0779		LSR	A	DIVIDE COL BY 4 # OF COLS IN CHAR
0780		TAY		AND SAVE
0781		LDA	#DISP&255	
Ø782 Ø783		STA	DESADR #DISP/256	
0784		STA	DESADR+1	I & SAVE
\$785	Q14	DEX		IS LINE # Ø ?
0786		BMI	Q15	YES, SU ADD CUL VALUE
Ø787 Ø788		LDA	DESADR	SET FLAY AREA STATI (AD) I & SAVE ? IS LINE # 20 SETUP FOR ADD SETUP FOR ADD SET FLAY AREA ADR (LO)
0789		ADC	#M4LSIZE	PNI IU NEAI LINE
0790		STA	DESADR	1 & SAVE
0791		LDA	DESADR+1	ADD CARRY IF ANY
Ø792 Ø793		ADC	#Ø DESADR+1	ADD CARRY IF ANY 1 & SAVE SEE IF LINES ACCOUNTED FOR
0773 0794		JMP	Q14	I & OHVE
				SEE IF LINES ACCOUNTED FOR
0795	5		0114	
0794 0795 0796	015	TYA	art	
Ø796 Ø797	015	TYA		
Ø796 Ø797 Ø798	G15	TYA	DESADR	GET COL # SETUP FOR ADD ADD COL TO ADR (LO)
Ø796 Ø797 Ø798 Ø799	015	TYA CLC ADC STA	DESADR	
0796 0797 0798 0798 0800 0800	015	TYA CLC ADC BTA LDA	DESADR DESADR #Ø DESADR+1	BET COL # SETUP FOR ADD ADD COL TO ADR (LO) 1 & SAVE ADD CARRY IF ANY TO HO ADR
0796 0797 0798 0798 0800 0800 0801 0802	015	TYA CLC ADC BTA LDA	DESADR DESADR #Ø DESADR+1 DESADR+1	BET COL # SETUP FOR ADD ADD COL TO ADR (LO) 1 & SAVE ADD CARRY IF ANY TO HO ADR
0796 0797 0798 0798 08001 0802 0802 0803		TYA CLCC ADC STA LDC STA LDY	DESADR DESADR #Ø DESADR+1 DESADR+1 #Ø	GET COL # SETUP FOR ADD ADD COL TO ADR (LO) J & SAVE ADD CARRY IF ANY TO HO ADR J & SAVE CLEAR INDEX BET REFER CHAR
0796 0797 0798 0798 0800 0800 0801 0802		TYA CLC ADC BTA LDA	DESADR DESADR #Ø DESADR+1 DESADR+1	GET COL # SETUP FOR ADD ADD COL TO ADR (LO) J & SAVE ADD CARRY IF ANY TO HO ADR J & SAVE CLEAR INDEX BET REFER CHAR
0796 0797 0798 0798 0801 0801 0801 0801 0801 0801 0805 0805	i 015	TUCCADA STACASTA LDDA LDDA LDDA RTS	DESADR DESADR #Ø DESADR+1 DESADR+1 (DESADR),Y	GET COL # SETUP FOR ADD ADD COL TO ADR (LO) J & SAVE ADD CARRY IF ANY TO HO ADR J & SAVE CLEAR INDEX GET SCREEN CHAR
07996 07997 07999 08001 080023 08003 08003 08003 08005 08056 08056 08057	5	TUCCADA STACASTA LDDA LDDA LDDA RTS	DESADR DESADR #Ø DESADR+1 DESADR+1 #Ø	GET COL # SETUP FOR ADD ADD COL TO ADR (LO) J & SAVE ADD CARRY IF ANY TO HO ADR J & SAVE CLEAR INDEX BET REFER CHAR
07999 07999 08001 08001 08003 08003 08003 08003 08003 08003 08005 00000000	5	TYA CLCC ADC STA ADC STA LDA RTS M	DESADR DESADR ## DESADR+1 DESADR+1 (DESADR+1 (DESADR),Y	GET COL # SETUP FOR ADD ADD COL TO ADR (LO) 1 & SAVE ADD CARRY IF ANY TO HO ADR 1 & SAVE CLEAR INDEX GET SCREEN CHAR ELSE, EXIT
07999 07999 080012 080012 080012 080000 08000 08000 08000 08000 080000 080000 080000 08000000	5	TYA CLCC ADCA STA LDC STA LDC STA LDA RTS MI	DESADR DESADR ## DESADR+1 DESADR+1 (DESADR+1 (DESADR),Y	GET COL # SETUP FOR ADD ADD COL TO ADR (LD) ; & SAVE ADD CARRY IF ANY TO HO ADR ; & SAVE CLEAR INDEX GET SCREEN CHAR ELSE, EXIT
07999 07999 02001 020001 020001 020000 020000 020000 00000 00000 00000 00000 00000 00000		TYAC ADCADCA SLDCA	DESADR DESADR #Ø DESADR+1 DESADR+1 (DESADR),Y DVE DOB 1 DES 1 ALIGNS	GET COL # SETUP FOR ADD ADD COL TO ADR (LD) ; & SAVE ADD CARRY IF ANY TO HO ADR ; & SAVE CLEAR INDEX GET SCREEN CHAR ELSE, EXIT
07999 07999 02001 020001 020001 020000 020000 020000 00000 00000 00000 00000 00000 00000	5 8 8	TYACLCCADCA SLDCA	DESADR DESADR+1 DESADR+1 #0 (DESADR),Y OVE DOB 1 DOG 1 ALIGNS 1 ND ATTACKS 0	GET COL # SETUP FOR ADD ADD COL TO ADR (LD) ; & SAVE ADD CARRY IF ANY TO HO ADR ; & SAVE CLEAR INDEX GET SCREEN CHAR ELSE, EXIT
07999 08001234560 0800000 0800000 08000000		TYAC CADCA STA STA STA STA STA STA STA STA STA ST	DESADR ## ## DESADR+1 ## (DESADR),Y DVE DOB 1 D0 1 ALIGNS 0 ## ## ## ## ## ## D0 1 ALIGNS 0 ## ## ## ## ## ## ## ## ## #	BET COL # SETUP FOR ADD ADD COL TO ADR (LD) J & SAVE ADD CARRY IF ANY TO HO ADR J & SAVE CLEAR INDEX GET SCREEN CHAR ELSE, EXIT ITBELF ON MAN'S HORIZ AXIS N VERT AXIS
079769 079769 088000 08800 08800 08800 08800 08800 08800 08800 08800 08800 08800 08800 08800 08800 088112 088110000000000		TYLCCDCASLDCASTORASLOSTORASLOSTO	DESADR ESADR #0 DESADR+1 DESADR+1 (DESADR),Y DVE DOB 1 D00 1 ALIGNS 0 00 ATTACKS 0 #0 D00N0 MOVD00H	BET DOL # SETUP FOR ADD ADD COL TO ADR (LD) J & SAVE ADD CARRY IF ANY TO HO ADR J & SAVE CLEAR INDEX GET SOCREEN CHAR ELSE, EXIT ITSELF ON MAN'S HORIZ AXIS N VERT AXIS SET DOG 1 OFFSET HOVE DOG HORIZ
0777790012334056780 777970012334056780 00800000000000000000000000000000000		TUCASDAASTDAASLDDAS LDDASLDDAS LDDASLDDAS LDSSBEG	DESADR DESADR+1 DESADR+1 #0 (DESADR),Y OVE DOB 1 DOG 1 ALIGNS 1 ND ATTACKS 0	BET COL # SETUP FOR ADD ADD COL TO ADR (LO) 1 & SAVE ADD CARRY IF ANY TO HO ADR 1 & SAVE CLEAR INDEX BET SCREEN CHAR ELSE, EXIT ITSELF ON MAN'S HORIZ AXIS N VERT AXIS SET DOG 1 OFFSET MOVE DOG HORIZ NO MOVE, SO TRY VERTICAL
07979700123345678901123456789008800000000000000000000000000000000	s s s movdog	TUCASLADIAS MILLAS MILL	DESADR #0 DESADR+1 DESADR+1 #0 (DESADR),Y DVE DOB 1 D06 1 ALIGNS 0 #0 D06N0 #0 D06N0 M02D06H CHKD001V	BET DOL # SETUP FOR ADD ADD COL TO ADR (LD) J & SAVE ADD CARRY IF ANY TO HO ADR J & SAVE CLEAR INDEX BET SCREEN CHAR ELSE, EXIT ITSELF ON MAN'S HORIZ AXIS N VERT AXIS SET DOB 1 OFF8ET MOVE DOB HORIZ NO MOVE, SO TRY VERTICAL EXIT
07797601 7799601 7799601 800000000000000000000000000000000000		TUCCARACTORAS	DESADR ESADR #0 DESADR+1 DESADR+1 (DESADR),Y DVE DOB 1 D00 1 ALIGNS 0 00 ATTACKS 0 #0 D00N0 MOVD00H	BET DOL # SETUP FOR ADD ADD COL TO ADR (LD) J & SAVE ADD CARRY IF ANY TO HO ADR J & SAVE CLEAR INDEX BET SCREEN CHAR ELSE, EXIT ITSELF ON MAN'S HORIZ AXIS N VERT AXIS SET DOB 1 OFF8ET MOVE DOB HORIZ NO MOVE, SO TRY VERTICAL EXIT
07797601 7799601 7799601 800000000000000000000000000000000000	S MOVDOS CHKDOS	TULCCASEDDCASEDCASE	DESADR DESADR+1 DESADR+1 #0 (DESADR),Y DVE DOB 1 D0 1 ALIONS 1 D0 1 ALIONS 1 D0 1 ALIONS 1 D0000 MOVDOGH CHKD001V SR CHKD00V	BET DOL # SETUP FOR ADD ADD COL TO ADR (LD) J & SAVE ADD CARRY IF ANY TO HO ADR J & SAVE CLEAR INDEX BET SOREEN CHAR ELSE, EXIT ITBELF ON MAN'S HORIZ AXIS N VERT AXIS SET DOG 1 OFFSET MOVE DOG HORIZ NO MOVE, SO TRY VERTICAL EXIT
07779001234567077990012345670977990012345670977900000000000000000000000000000000	снкров; 1	TULCCASEDDCASEDCASE	DESADR #0 DESADR+1 DESADR+1 #0 (DESADR),Y DVE DOB 1 D06 1 ALIGNS 0 #0 D06N0 #0 D06N0 M0VD06H CHKD001V	BET DOL # SETUP FOR ADD ADD COL TO ADR (LD) J & SAVE ADD CARRY IF ANY TO HO ADR J & SAVE CLEAR INDEX BET SCREEN CHAR ELSE, EXIT ITSELF ON MAN'S HORIZ AXIS N VERT AXIS SET DOB 1 OFF8ET MOVE DOB HORIZ NO MOVE, SO TRY VERTICAL EXIT
0777795050505050505050505050505050505050	Movbog:	TCASLASSILLR DTABET JS LSJBRYT HI	DESADR DESADR #0 DESADR+1 #0 (DESADR),Y DVE DOB 1 D0 1 ALIONS 1 D0 1 ALIONS 1 D0 1 ALIONS 1 D00N0 MOVD08H CHKD001V SR CHKD00V DVE DOB 2	SET DOE * SETUP FOR ADD ADD COL TO ADR (LD) 1 & SAVE ADD CARRY IF ANY TO HO ADR 1 & SAVE CLEAR INDEX SET SCREEN CHAR ELSE, EXIT ITSELF ON MAN'S HORIZ AXIS N VERT AXIS SET DOG 1 OFFSET MOVE DOG HORIZ NO MOVE, SO TRY VERTICAL EXIT HOVE DOG VERTICAL EXIT
07777880000000000000000000000000000000	снкров; 1	TCASLASTON MILLS	DESADR DESADR+1 DESADR+1 #0 (DESADR),Y DVE DOB 1 DOB 1 ALIGNS 0 1 ALIGNS 0 0 0 0 0 0 0 0 0 0 0 0 0 0	BET DOL # SETUP FOR ADD ADD COL TO ADR (LD) 1 & SAVE ADD CARRY IF ANY TO HO ADR 1 & SAVE CLEAR INDEX BET BOREEN CHAR ELSE, EXIT ITSELF ON MAN'S HORIZ AXIS N VERT AXIS SET DOB 1 OFF8ET MOVE DOB HORIZ NO MOVE, SO TRY VERTICAL EXIT HOVE DOB VERTICAL EXIT
0777795050505050505050505050505050505050	CHKDOG :	TYACCCADCAADCAADCAADCAADCAADCAADCAADCAADC	DESADR DESADR #0 DESADR+1 #0 (DESADR),Y DVE DOB 1 D0 1 ALIONS 1 D0 1 ALIONS 1 D0 1 ALIONS 1 D00N0 MOVD08H CHKD001V SR CHKD00V DVE DOB 2	BET DOL # SETUP FOR ADD ADD COL TO ADR (LD) 1 & SAVE ADD CARRY IF ANY TO HO ADR 1 & SAVE CLEAR INDEX BET BOREEN CHAR ELSE, EXIT ITSELF ON MAN'S HORIZ AXIS N VERT AXIS SET DOB 1 OFF8ET MOVE DOB HORIZ NO MOVE, SO TRY VERTICAL EXIT HOVE DOB VERTICAL EXIT
07777800000000000000000000000000000000	Movbog:	TYAADAAAAAAAAAAAAAAAAAAAAAAAAAAAAAAAAAA	DESADR DESADR+1 DESADR+1 #0 (DESADR),Y DVE DOB 1 DO 1 ALIONS : ND ATTACKS OF #0 DOGNO MOVDOSH CHKD001V SR CHKD00V DVE DOB 2 DO 2 ALIONS : ND ATTACKS OF	BET DOL # SETUP FOR ADD ADD COL TO ADR (LD) 1 & SAVE ADD CARRY IF ANY TO HO ADR 1 & SAVE CLEAR INDEX BET BOREEN CHAR ELSE, EXIT ITSELF ON MAN'S HORIZ AXIS N VERT AXIS SET DOB 1 OFF8ET MOVE DOB HORIZ NO MOVE, SO TRY VERTICAL EXIT HOVE DOB VERTICAL EXIT
678988888888888888888888888888888888888	CHKDOG :	TYACLCCADDCADDCADDCADDCADDCADDCADDCADDCADD	DESADR ESADR #0 DESADR+1 PESADR+1 (DESADR),Y DVE DOB 1 DOB 1 ALIONS 1 DOB 1 ALIONS 1 DOB 0 DOBNO MOVDOBH CHKDOBIV GR CHKDOBV DVE DOB 2 DOB 2 ALIONS 1 NO ATTACKS OF	SET DOL * SETUP FOR ADD ADD COL TO ADR (LD) ; & SAVE ADD CARRY IF ANY TO HO ADR ; & SAVE CLEAR INDEX BET SCREEN CHAR ELSE, EXIT ITSELF ON MAN'S HORIZ AXIS N VERT AXIS SET DOG 1 OFFSET MOVE DOG HORIZ NO MOVE, SO TRY VERTICAL EXIT ITSELF ON MAN'S VERT AXIS N HORIZ AXIS
67777888888888888888888888888888888888	CHKDOG :	TYACLCADDA STAADA STAADA STAADA STAADA STAA STA	DESADR DESADR #0 DESADR+1 #0 (DESADR),Y DVE DOB 1 D0 1 ALIONS : ND ATTACKS OF #0 D00N0 MOVDOSH CHKD001V SR CHKD00V DVE DOB 2 D0 2 ALIONS : ND ATTACKS OF #1 D00N0	SET DOL * SETUP FOR ADD ADD COL TO ADR (LD) ; & SAVE ADD CARRY IF ANY TO HO ADR ; & SAVE CLEAR INDEX BET SCREEN CHAR ELSE, EXIT ITSELF ON MAN'S HORIZ AXIS N VERT AXIS SET DOG 1 OFFSET MOVE DOG HORIZ NO MOVE, SO TRY VERTICAL EXIT ITSELF ON MAN'S VERT AXIS N HORIZ AXIS
677775888888888888888888888888888888888	CHKDOG :	TYACCAADA STAAASTAYAASTAAASTALLAS LLDAS LLDAS LLDAS STAAYA STAASTAYAS LLDAS STAASTAYAS LLDAS STAASTAYAS LLDAS STAASTAYAS STAASTAYAS	DESADR ESADR #0 DESADR+1 #0 (DESADR),Y DVE DOB 1 00 1 ALIENS 3 DOBNO MOVDOBH CHKDOBY DOE 2 ALIENS 2 DOE 2 ALIENS 3 ND ATTACKS OF #1 DOBNO CHKDOBY	BET DOL # SETUP FOR ADD ADD COL TO ADR (LD) 1 & SAVE ADD CARRY IF ANY TO HO ADR 1 & SAVE CLEAR INDEX BET SCREEN CHAR ELSE, EXIT ITSELF ON MAN'S HORIZ AXIS N VERT AXIS SET DOB 1 OFFSET HOVE DOB VERTICAL EXIT ITSELF ON MAN'S VERT AXIS N HORIZ AXIS SET DOB 2 OFFSET HOVE DOB VERT IF POSSIBLE
57575151555555555555555555555555555555	MOVDOB:	TYACCAASTAYASTAASTAYASTAASTAYASTAASTAYASTAY	DESADR DESADR #0 DESADR+1 #0 (DESADR),Y DVE DOB 1 D0 1 ALIONS : ND ATTACKS OF #0 D00N0 MOVDOSH CHKD001V SR CHKD00V DVE DOB 2 D0 2 ALIONS : ND ATTACKS OF #1 D00N0	BET DOL # SETUP FOR ADD ADD COL TO ADR (LD) 1 & SAVE ADD CARRY IF ANY TO HO ADR 1 & SAVE CLEAR INDEX BET SCREEN CHAR ELSE, EXIT ITSELF ON MAN'S HORIZ AXIS N VERT AXIS SET DOB 1 OFFSET HOVE DOB VERTICAL EXIT ITSELF ON MAN'S VERT AXIS N HORIZ AXIS SET DOB 2 OFFSET HOVE DOB VERT IF POSSIBLE
57575151555555555555555555555555555555	CHKDOG :	TYACCASTAACASTA CADCAASTAASTALLDAS MICLASTAASTALLDAS MICLASTA LLDAS MICLASTAR JSBERSSS JSBERSSS JSBERSSS LLDAARSTAL JSBERSSS ZLDAASTAR JSBERSSS ZLDAASTAR	DESADR DESADR+ #0 DESADR+1 #0 (DESADR),Y DVE DOB 1 D0 1 ALIONS 1 D0 1 ALIONS 1 D0 1 ALIONS 1 D0000 MOVDOSH CHKD001V SR CHKD00V DVE DOB 2 D0 2 ALIONS 1 ND ATTACKS 0 #1 0 0 0 0 0 0 0 0 0 0 0 0 0	GET COL * SETUP FOR ADD ADD COL TO ADR (LD) 1 & SAVE ADD CARRY IF ANY TO HO ADR 1 & SAVE CLEAR INDEX BET SCREEN CHAR ELSE, EXIT ITSELF ON MAN'S HORIZ AXIS N VERT AXIS SET DOG 1 OFFSET MOVE DOG HORIZ NO MOVE, SO TRY VERTICAL EXIT ITSELF ON MAN'S VERT AXIS N HORIZ AXIS SET DOG 2 OFFSET MOVE DOG VERT IF POSSIBLE NO MOVE SO TRY HORIZ ELSE, EXIT
57575151555555555555555555555555555555	MOVDOB:	TYACCADCA CADCAASTAYAAST	DESADR ESADR #0 DESADR+1 #0 (DESADR),Y DVE DOB 1 00 1 ALIENS 3 DOBNO MOVDOBH CHKDOBY DOE 2 ALIENS 2 DOE 2 ALIENS 3 ND ATTACKS OF #1 DOBNO CHKDOBY	GET DOL # SETUP FOR ADD ADD COL TO ADR (LD) 1 & SAVE ADD CARRY IF ANY TO HO ADR 1 & SAVE CLEAR INDEX GET SCREEN CHAR ELSE, EXIT ITSELF ON MAN'S HORIZ AXIS N VERT AXIS SET DOG 1 OFFSET MOVE DOG HORIZ NO MOVE, SO TRY VERTICAL EXIT ITSELF ON MAN'S VERT AXIS N HORIZ AXIS SET DOG 2 OFFSET NOVE DOG VERT IF POSSIBLE NO MOVE, SO TRY HORIZ ELSE, EXIT MOVE DOG HORIZ
55559414714714714714714714704714714704941471474704444444444	снкрое: Снкрое:	TYACCASTAACASTA CADCAASTAASTALLDAS MICLASTAASTALLDAS MICLASTA LLDAS MICLASTAR JSBERSSS JSBERSSS JSBERSSS LLDAARSTAL JSBERSSS ZLDAASTAR JSBERSSS ZLDAASTAR	DESADR DESADR+ #0 DESADR+1 #0 (DESADR),Y DVE DOB 1 D0 1 ALIONS 1 D0 1 ALIONS 1 D0 1 ALIONS 1 D0000 MOVDOSH CHKD001V SR CHKD00V DVE DOB 2 D0 2 ALIONS 1 ND ATTACKS 0 #1 0 0 0 0 0 0 0 0 0 0 0 0 0	GET COL * SETUP FOR ADD ADD COL TO ADR (LD) 1 & SAVE ADD CARRY IF ANY TO HO ADR 1 & SAVE CLEAR INDEX BET SCREEN CHAR ELSE, EXIT ITSELF ON MAN'S HORIZ AXIS N VERT AXIS SET DOG 1 OFFSET MOVE DOG HORIZ NO MOVE, SO TRY VERTICAL EXIT ITSELF ON MAN'S VERT AXIS N HORIZ AXIS SET DOG 2 OFFSET MOVE DOG VERT IF POSSIBLE NO MOVE SO TRY HORIZ ELSE, EXIT
55559414714714714714714714704714714704941471474704444444444	MOVDOB:	TYACCACCA CADCAASTAYAA	DESADR DESADR+ #0 DESADR+1 #0 (DESADR),Y DVE DOB 1 D0 1 ALIONS 1 D0 1 ALIONS 1 D0 1 ALIONS 1 D0000 MOVDOSH CHKD001V SR CHKD00V DVE DOB 2 D0 2 ALIONS 1 ND ATTACKS 0 #1 0 0 0 0 0 0 0 0 0 0 0 0 0	GET DOL # SETUP FOR ADD ADD COL TO ADR (LD) 1 & SAVE ADD CARRY IF ANY TO HO ADR 1 & SAVE CLEAR INDEX GET SCREEN CHAR ELSE, EXIT ITSELF ON MAN'S HORIZ AXIS N VERT AXIS SET DOG 1 OFFSET MOVE DOG HORIZ NO MOVE, SO TRY VERTICAL EXIT ITSELF ON MAN'S VERT AXIS N HORIZ AXIS SET DOG 2 OFFSET NOVE DOG VERT IF POSSIBLE NO MOVE, SO TRY HORIZ ELSE, EXIT MOVE DOG HORIZ
0,7,8,7,8,8,8,8,8,8,8,8,8,8,8,8,8,8,8,8,	снкров: снкров:	TYACCACASTAA	DESADR DESADR+1 DESADR+1 #0 (DESADR),Y DVE DOB 1 DO 1 ALIONS 1 00 1 ALIONS 1 DO 1 ALIONS 1 00 0 MOVDOGH MOVDOGH 2 00 2 ALIONS 0 00 ATTACKS 0 0 0 0 0 0 0 0 0 0 0 0 0 0	SET DOG 2 OFFSET MOVE DOG VERTICAL EXIT MOVE DOG VERTICAL EXIT MOVE DOG NORIZ EXIT
\$\$7\$7\$7\$8\$	снкров: Снкров:	TYACCACASTAA	DESADR DESADR+1 DESADR+1 #0 (DESADR),Y DVE DOB 1 DO 1 ALIONS 1 00 1 ALIONS 1 DO 1 ALIONS 1 00 0 MOVDOGH MOVDOGH 2 00 2 ALIONS 0 00 ATTACKS 0 0 0 0 0 0 0 0 0 0 0 0 0 0	SET DOG 2 OFFSET MOVE DOG VERTICAL EXIT MOVE DOG VERTICAL EXIT MOVE DOG NORIZ EXIT
\$3787981888989888888888888888888888888888	снкров: снкров:	TYACCACASTAA	DESADR DESADR+1 DESADR+1 #0 (DESADR),Y DVE DOB 1 DO 1 ALIONS 1 00 DO 1 ALIONS 1 DO 1 ALIONS 1 00 DO 1 ALIONS 1 00 00 00 00 00 00 00 00 00 0	GET DOL # SETUP FOR ADD ADD COL TO ADR (LD) 1 & SAVE ADD CARRY IF ANY TO HO ADR 1 & SAVE CLEAR INDEX GET SCREEN CHAR ELSE, EXIT ITSELF ON MAN'S HORIZ AXIS N VERT AXIS SET DOG 1 OFFSET MOVE DOG HORIZ NO MOVE, SO TRY VERTICAL EXIT ITSELF ON MAN'S VERT AXIS N HORIZ AXIS SET DOG 2 OFFSET NOVE DOG VERT IF POSSIBLE NO MOVE, SO TRY HORIZ ELSE, EXIT MOVE DOG HORIZ
\$\$7\$7\$7\$8\$	снкров: снкров:	TCADACASTACASTACASTACASTACASTACASTACASTA	DESADR DESADR+1 DESADR+1 #0 (DESADR),Y DVE DOB 1 DO 1 ALIONS 1 00 DO 1 ALIONS 1 DO 1 ALIONS 1 00 DO 1 ALIONS 1 00 00 00 00 00 00 00 00 00 0	SET DOG 2 OFFSET MOVE DOG VERTICAL EXIT MOVE DOG VERTICAL EXIT MOVE DOG NORIZ EXIT
\$\$7\$7\$7\$8\$	снкров: снкров:	TCLDCASTACTOR IN TO A CASTACTOR INTENTICO A CASTACTOR INTENTICO A CASTACTOR INTENTICA A CASTACTOR INTENTICO A CASTACTOR INTENTIC	DESADR ESADR #0 DESADR+1 #0 DESADR+1 #0 DESADR),Y DVE DOB 1 D0 1 ALIENS 3 ND ATTACKS OF #0 D00N0 MOVD06H CHKD08V DVE D08 2 D08 2 ALIENS 3 ND ATTACKS OF #1 D04KD08V CHKD08V CHKD08V CHKD08ZH MOVD06H D05KD08 CHKD08ZH MOVD06H CHKD08ZH MOVD06H CHKD08ZH CHKD08	GET DOL # SETUP FOR ADD ADD COL TO ADR (LD) 1 & SAVE CLEAR INDEX BET SCREEN CHAR ELSE, EXIT ITSELF ON MAN'S HORIZ AXIS N VERT AXIS SET DOG 1 OFFSET HOVE DOG HORIZ EXIT ITSELF ON MAN'S VERTICAL EXIT TOYE DOB VERTICAL EXIT ITSELF ON MAN'S VERT AXIS N HORIZ AXIS SET DOG 2 OFFSET NOVE DOS VERT IF POSSIBLE NO MOVE, SO TRY HORIZ ELSE, EXIT MOVE DOB HORIZ EXIT NOVE DOB HORIZ EXIT
\$759785186898983614111111111111114789814(7)34784784784784784784784784784784784784784	снкров: снкров:	TCADACASTACASTACASTACASTACASTACASTACASTA	DESADR DESADR #0 DESADR+1 PESADR+1 #0 (DESADR),Y DVE DOB 1 DOB 1 ALIONS 0 NOVE DOB 1 DOB 0 MOVDOGH CHKDOGIV CHKDOGIV CHKDOGIV CHKDOGV CHKDOGV CHKDOGY CHKDOY	GET DOL # SETUP FOR ADD ADD COL TO ADR (LD) 1 & SAVE CLEAR INDEX BET SCREEN CHAR ELSE, EXIT ITSELF ON MAN'S HORIZ AXIS N VERT AXIS SET DOG 1 OFFSET HOVE DOG HORIZ EXIT ITSELF ON MAN'S VERTICAL EXIT TOYE DOB VERTICAL EXIT ITSELF ON MAN'S VERT AXIS N HORIZ AXIS SET DOG 2 OFFSET NOVE DOS VERT IF POSSIBLE NO MOVE, SO TRY HORIZ ELSE, EXIT MOVE DOB HORIZ EXIT NOVE DOB HORIZ EXIT
\$	снкров: снкров:	YLCASLASTYAS MIDA AARGSSIA VLCASLASTYAS MIDA AARGSSIA UASSBERVER VIEW AAARS MIDT AAAR	DESADR DESADR #0 DESADR+1 PESADR+1 (DESADR),Y DUE DOB 1 DO 1 ALIGNS 3 ND ATTACKS OF POGNO MOVDOGH CHKDOGY CHY CHY CHY CHY CHY CHY CHY CH	GET DOL # SETUP FOR ADD ADD COL TO ADR (LD) 1 & SAVE CLEAR INDEX BET SCREEN CHAR ELSE, EXIT ITSELF ON MAN'S HORIZ AXIS N VERT AXIS SET DOG 1 OFFSET HOVE DOG HORIZ EXIT ITSELF ON MAN'S VERTICAL EXIT TOYE DOB VERTICAL EXIT ITSELF ON MAN'S VERT AXIS N HORIZ AXIS SET DOG 2 OFFSET NOVE DOS VERT IF POSSIBLE NO MOVE, SO TRY HORIZ ELSE, EXIT MOVE DOB HORIZ EXIT NOVE DOB HORIZ EXIT
\$759785186898983614111111111111114789814(7)34784784784784784784784784784784784784784	снкров: снкров:	TCADACASTACASTACASTACASTACASTACASTACASTA	DESADR DESADR #0 DESADR+1 PESADR+1 #0 (DESADR),Y DVE DOB 1 DOB 1 ALIONS 0 NOVE DOB 1 DOB 0 MOVDOGH CHKDOGIV CHKDOGIV CHKDOGIV CHKDOGV CHKDOGV CHKDOGY CHKDOY	SET DOG * ADD ADD COL TO ADD (LD) % SAVE ADD CARRY IF ANY TO HO ADR % SAVE CLEAR INDEX GET SCREEN CHAR ELSE, EXIT ITSELF ON MAN'S HORIZ AXIS N VERT AXIS SET DOG 1 OFFSET MOVE DOG HORIZ NO MOVE, SO TRY VERTICAL EXIT HOVE DOB VERTICAL EXIT ITSELF ON MAN'S VERT AXIS N HORIZ AXIS SET DOG 2 OFFSET MOVE DOB VERT IF POBSIBLE NO HOVE, SO TRY HORIZ ELSE, EXIT MOVE DOB VERT IF POBSIBLE NO MOVE, SO TRY HORIZ ELSE, EXIT MOVE DOB HORIZ EXIT NO VERT & HORIZ PLANES ON SAME TURN NAN

47 1	MOVE DOB VERTI	CALLY
52 S 54 S 56 Q16 B 57 I	DA #PLR1&255 ITA DESADR DA #PLR1/256 ITA DESADR+1 DY DOGNO DEQ Q17 NC DESADR+1 EEY	GET 1ST DOG PLAY ADR (LO) § & SAVE BET 1ST DOG PLAY ADR (HO) § & SAVE GET CURRENT DOG * MATCH, SO START MOVE ELSE, SET NEXT DOG PLAY AREA SET 2. FLAG. IF MATCH
7 J 1 Q17 L 2 L 3 C 4 B 5 R	MP Q16 DX DOGNO DA DOGPOSV,X MP MANPOSV NE Q18 TS	SEE IF WAICH NOW Get Log Vert Pos Compare With Man Vert Pos Not Same, so Move Vertical
8 P 9 L 0 P	HA DESADR+1	SAME, SO EXII MAN ABOVE, MOVE DOB UP SAVE DOB PLAY AREA (LO) SAVE DOB PLAY AREA (LO) SAVE DOB HORIZ POS
4 C 5 A 6 T 7 J	DA DOGPOSH, X AY DA DOGPOSV, X LC ADC #8 AX SR CHKUDM	GET DOG VERT POS Setup Add PNT TO LINE BELOW CHECK FOR BRICKS
8 8 9 P Ø P 1 L 2 R 3 R19 L	DA #0	NO BRICKS, SO CONTINUE CLEAR STACK ELSE, BET Z FLAB(NO MOVE) AND EXIT BET CURRENT DOB # (NO)
16 P 17 S 18 L 19 S	LA DESADR+1 LA DTA DESADR DY DOGPOSV, X TA (DESADR), Y NC DOGPOSV, X	SET DOG PLAY ADR (HO) SET DOG PLAY ADR (LO) SET LINE * BLANK ARQUND OLD DOG
2 SHONEWD	INY	PNT TO NEW LINE SET SRCE INDEX SET # OF BYTES IN DOB IMAGE SAVE # OF BYTES GET DOB IMAGE BYTE BUT IN DOB PLAY ARFA
97 1 98 1 99 1 99 1 00 E	INX INY DEC SIZE SNE Q20 A #1 RTS	PUT IN DOB PLAY AREA PUT IN DOB PLAY AREA PNT TO NEXT PLAYER AREA BYTE PNT TO NEXT DOB IMAGE BYTE HORE BYTES TO MOVE ? YES NO, SET NZ FLAG(MOVE OCCURRED)
83 ; 84 MOVDOGU 85 L 86 F 87 L	LDX DOGNO DA DESADR HA DA DESADR+1	BET CURRENT DOG # Save dog play area (LD) Save dog play area (HD)
	HA DA DOGPOSH, X FAY DA DOGPOSV, X FAX DEX JSR CHKUDM	GET DOG HORIZ POS GET DOG VERT POS PNT TO LINE ABOVE SFF IF ANY BRICKS
5 F 6 F 8 L 9 F	BEQ Q21 PLA DA #Ø TS _DX DOGNO	NO BRICKS, BO OK CLEAR STACK SET Z FLAB (NO MOVE) GET CURRENT DOG #
21 F 22 S 23 F 24 S 25 I	PLA BTA DESADR+1 PLA BTA DESADR DEC DOGPOSV,X DA DOGPOSV,X	GET DOG PLAY ADR (HO) GET DOG PLAY ADR (LO)
27 F 28 C 29 4 30 1 31 L 32 5	CLC CLC ADC #8 TAY LDA #Ø STA (DESADR),Y	GET NEW LINE # SAVE IT SETUP ADD PNT TO END OF DO0 SET INDEX RE0 SET VALUE TO BLANK DO0 CHAR BLANK AROUND OLD DOG GET NEW LINE #
33 34 35 36 37 38 37 38 37 37 37 37 37 37 37 37 37 37 37 37 37	PLA TAY JMP SHONEWD MOVE DOB HORI	SHOW NEW DOB IMAGE
40 t 41 t 42 0 43 1 44 f 45 i	LDX DOGNO LDA DOGPOSH,X CMP MANPOSH BNE Q22 RTS	BET CURRENT DOG # BET HORIZ POS Compare with Man's Horiz Pos Not Same, so Move Else, Exit
6 Q22 7 MOVDOGR 9 00 12	BCS MOVDOBL LDA DOGPOSH,X CLC ADC #8 TAY JSR CHKBRKH BEQ Q23	MAN TO LEFT, SO MOVE LEFT GET DOG HORIZ POS SETUP ADD PNT TO DOG RIGHT SIDE SAVE IN INDEX CHECK FOR BRICKS THERE NO CHAR SO CONTINUE CAN'T MOVE SO EXIT
22 1	INC DOGPOSH, X	CAN'T MOVE SO EXIT SET COL TO RIGHT

AVDOB	STA HPOSP1,X	SET HARDWARE HORIZ POS
223 4 024	DEY JSR CHKBRKH BEG Q24 RTS DEC DOGPOSH X	GET DOG HORIZ POB SET COL TO LEFT CHECK FOR BRICKS NO BRICKS, SO CONTINUE ELSE, EXIT SET COL TO LEFT SET COL TO LEFT
	CHECK FOR BRID	
7 CHKBRK	H STY TEMP+2 LDA DOSPOSY,X TAX JSR CHKLRM PHP LDX DOSNO PLP RTS	SAVE NORIZ POS TO CHECK BET BOG VERT POS FUT IN INDEX RES CHK IF NOVE BK SAVE Z FLAG BET CURRENT DOG 0 RESTORE Z FLAG ELSE, CAN'T HOVE
3 3	MOVE BLOCK OF	
	ENTER WITH: LOC 00.01 LOC 02.03 LOC 84,05	- DEST - SEST - SECE - SIZE
MOVE	LDY	
Q25	LDY 40 LDA (SRCADR),Y STA (DESADR),Y JSR BUNPSRC JSR DUNPSC JSR DECSIZE BNE Q23 RTS	SET SACE CHAR HOVE TO DEST PAT TO MEXT SACE ADR PAT TO MEXT SEET ADR HORE TO HOVE ? YES, SO HOVE THEN HO, SO EXIT
1	FILL BLOCK OF	MEMORY
	ENTER WITH: LOC 80,81 LOC 84,85 REG X	- DEST - SIZE - FILL CHAR
FILL	TXA	BET FILL CHAR
	TXA LDY #5 STA (DESADR),Y JSR BUMPDES JSR DECSIZE BNE FILL RTS	PUT CHAR IN NEMORY PNT TO NEXT DEST ADR Hore to file Nor, so file them No, so exit
BUMPSRI	CLC	Contraction of the second second
	LDA SRCADR ADC #1 STA SRCADR LDA SRCADR+1 ADC #0 STA SRCADR+1	GET LO SRCE ADR ADJUST LO DYTE SAVE LO SRCE ADR GET HO SRCE ADR ADD CARRY IF ANY SAVE HO SRCE ADR
	RTS	
BUNPDE	CLC	SETUP FOR ADD
	LDA DESADR ADC #1 STA DESADR LDA DESADR+1 ADC #0 STA DESADR+1 RTS	SETUP FOR ADD Bet Lo Best Adr Adjust Lo Byte Save Lo Best Adr Get Mg Best Adr Add Carry IF Any Save Ho Best Adr
DECSIZ	E SEC	PREPARE FOR SUBTRACT
	LDA SIZE SBC #1 STA SIZE BNE Q26 LDA SIZE+1 BNE Q27 RTS	PREPARE FOR SUBTRACT OFT LO BYTE OF SIZE ADJUST LO SIZE DYTE SAVE LO SIZE LO BYTE NOT 0, SO CONTINUE SET HO SIZE BYTE NOT 0, SO CONTINUE SIZE MOW 0, EXIT WITH Z FLAG
026 027	LDA SIZE+1 SBC ## STA SIZE+1 LDA #1 RTS	ANYELO SIZE LD BYTE NOT & SO CONTINUE HT MG SIZE STE NOT & SO CONTINUE SIZE ADM & CONTINUE SIZE ADM & CONTINUE STE ADM & SO CONTINUE SIZE NOT SIZE STE SAVE NO SIZE STE SIZE NOT #, SET NZ FLAG EXIT
HDELAY	LEX MEELHO	SET DELAY NO VALUE
Q28	LDX MDELHO LDY MDELLO Dey BNE Q28 DEX BNE Q28 RTS	NG COUNT DONE ? LG COUNT DONE ? LG COUNT DONE ?
1		YES, SO EXIT Collided with Bog
CHKMAN	OK	
	LDA POPL AND HOSE RTS	SET MAN/DOG COLLISION INDICAT SET RID OF UNUSED DITS EXIT WITH 2 FLAS SET IF NO HI

863 864 865	-	U	DATE THE SC	DRE
866	1	RE	EG Y=VALUE TO	D ADD TO SCORE
868	ADDSCOR	E LI	A SCORE+1	
878 8712 8723 8738 8756 8756 8778 8778 879	ADDSCOF Q29	STAL INCAPPEAAAX SDELSTERLY	TEMP DX #5 SCORE, X BCORE, X #\$1A Q30 #\$10 SCORE, X Q29	GET 10,000 UNIT VALUE 1 & SAVE SET TO FNT TO LO DIGIT INC DIGIT GET DIGIT FAST '9' ? NO, SO CONTINUE ADDING YES, SO SET ATASCII 0 SAVE DIGIT FNT TO NEXT HIGHER DIGIT IF WITHIN & DIGITS, CONTINUE HORE TO ADD ?
080 081 082 083	1 039	BNE	ADDSCOR1	TES
084 0856 0856 0857 0857 0857 0857 0971	Q31	LCB	TEMP SCORE+1 Q31 LIVES #4 Q31 LIVES SHOWLIVS	BET ORIGINAL 10,000 UNIT VALUE HAS ANOTHER 10,000 BEEN REACHED? NO, SO EXIT YES, SO BET * OF LIVES Already Have Maximum ? Yes NO, SO ADD A LIFE SHOW EXTRA LIFE ON SCRN ELSE, EXIT
Ø92 Ø93	1		HOW LIVES RE	
094	SHOWLIN			SET MAX # OF LIVES
096 097 098 098	832	STA DEY	SLINE+8,Y	BLANK SCRN LIVES More to blank ? Yes
100 101 102 103 104 105	934	STA DEY	Q33 #LC+PF2CMASI SLINE+8,Y	MORE TO SHOW ?
106	833	RTS	Q34	YES
108	-	8	ET NEXT LEVEL	L she had been been a state
110 111 112 113 114	SETNLEY	AND	A LEVEL ###F #7 935	E Bet Current Level Make It Binary Highest Level ? Yes
115	1	INC	LEVEL	
117 118 119 120	035	LDA PHA LDA STA	COLOR1	NO, SO SET NEXT LEVEL BET ORIB PLAYFIELD 1 COLOR SAVE ON STACK SET # OF TIMES TO LOOP
121 122 123	836	STA	#GREY+12 COLOR1	SET COLOR & LUMINANCE
124		LDA	#\$8Ø AUDF1	SET FREQ
126 127 128 129		LDA STA LDY LDX JSR	#\$A6 AUDC1 #Ø #Ø WAIT	SET DISTORTION & VOLUME SET OUTER LOOP VAL SET INNER LOOP VAL
128 129 130 131 132 133 135	1	LDA	#REDORG+6 COLOR1	SET NEW COLOR & LUMINANCE
134 135 136 137	,	LDA	HSCØ AUDF1	SET FREQ
138 139 140		LDA STA LDY LDX JSR	#\$A6 AUDC1 #Ø #Ø WAIT	SET DISTORTION & VOLUME SET OUTER LOOP VAL SET INNER LOOP VAL
142 143 144 145	-	DEC	TEMP Q36	CHANGE COLORS ABAIN ? Yes
146 147 148 149		PLA STA LDA STA RTS	COLOR1 #Ø AUDC1	GET ORIG PLAYFIELD 1 COLOR RESTORE IT SET Ø VOLUME
1551 1552 1553 1554 1556 1557 1558 1559	MAIT 037 038	TXA TAX DEX BNEY BNES BNES	Q38 Q37	SAVE INNER LOOP VAL BET INNER LOOP VAL INNER LOOP DONE ? NO OUTER LOOP DONE ? NO
161			ILL MAN	
162 163 165 165 166 167 168	KILLMAN	LDA STA STA STA STA STA	#9 TEMP AUDF1 #9AØ VOLUME AUDC1 #5	SET INITIAL FREQUENCY SAVE FREQ SET FREQUENCY SET INITIAL VOLUME SAVE FOR LATER SET HARDWARE DIST & VOL SET # OF TIMES TO DO COLOR CHANG

1170 1171 1172 1173	024	PHA LDX #SFF	SAVE ON STACK Set Initial Color Set Delay Value Set Man Color
1177	Q40	LDX ##FF LDY ##FF STX PCOLR#	SET DELAY VALUE
1173		STX PCOLRO	SET MAN COLOR
1174	Q41	DEY	DELAY
1175		BNE Q41 LDA VOLUME	BET VOLUME
1174 1175 1176 1177		SEC	GET VOLUME SETUP SUBTRACT SET NEW VOLUME
11/0		SBC #3	SET NEW VOLUME
1179		STA VOLUME STA AUDC1	I & SAVE SET HARDWARE DIST & VOL MORE COLORS ?
1180		STA AUDCI DEX	MORE COLORS ?
1182		BNE Q40	YES, SO SHOW THEM
1183		INC TEMP	GET IT
1184		LDA TEMP STA AUDF1	GET HAPPHARE ERED
1186		PLA	SET COLOR CHANGE COUNT SETUP FOR SUBTRACT
1187		SEC SBC #1	SHOW COLOR CHANGE ABAIN ?
1187		BNE Q39	YES
1190		STA AUDC1	SET & VOLUME
1191	:	RTS	
1193	-	SETUP INITIAL	BRICKS
1194	1		CLEAD THE PLAY AREA
1195	INITBR	S JSR CLSCRN	CLEAR THE PLAY AREA DRAW LEFT/RIGHT WALL
1196		LDA #BC	
1198		STA TEMP	SAVE IT
1199		STA DISP+91 LDX #9	SAVE IT PUT BRICK ON SCREEN SET # OF BRICKS TO PUT ON SCRN 5 BET LO ADR OF 1ST BRICK SAVE IT 6 BET HO ADR OF 1ST BRICK
1201		LDA #FIRSTBR&25	S BET LO ADR OF 1ST BRICK
1202		STA DESADR	SAVE IT 6 BET HO ADR OF 1ST BRICK
1203		STA DESADR+1	SAVE IT
1205	Q42	LDA #M4LSIZE	SAVE IT SET AMT TO GET TO NEXT LINE PUT BRICK ON SCRN MORE BRICKS ?
1206			PUT BRICK ON SCRN
1207		DEX BNE Q42	YES
1208		RTS	EXIT
	1	MOVE BRICK CH	AP
1211 1212 1213	1	HUVE BRICK CH	
1213	MOVBRI	CK LDA #Ø	
1214	MOVBRI	STA BENDELAS	CLEAR BRICK SOUND FLAG
1216		BNE Q43	NO, SO EXIT
1217	1		
1218		LDA #0 STA ATRACT	TRIG DOWN, SO DISABLE ATTRACT MODE
1215 1216 1217 1218 1219 1220		STA ATTRACT	
		LDA MANPOSH	BET MAN HORIZ POS IS MAN AT START OF CHAR BYTE ?
1222 1223 1224		AND #3 BNE Q43	
1224		LDA MANPOSH	BET MAN HORIZ POS
1225		SEC	PREPARE FOR SUBT PNT TO CHAR BEFORE MAN
1225		SBC #8 TAY	PNT TO CHAR BEFORE HAN
1778		RTA TEMP+T	BAVE IN CASE ITS NEEDED BET MAN VERT POS BET CHAR THERE IS IT A BRICK ?
1229		LDX MANPOSV JSR GETSCRN	GET MAN VERT POS BET CHAR THERE
1231		CMP #BC	IS IT A BRICK ? YES, SO MOVE BRICK
1231		BEG G44	YES, SO MOVE BRICK
	I	LDA MANPOSV	BET VERT POS
1233 1234 1235 1236 1237 1238 1237		CLC	SETUP ADD
1236		ADC #8	PNT 1 CHAR DOWN
1237		LDY TEMP+3	SET VERT POS GET HORIZ POS
1239		JSR GETSCRN	BET SCRN CHAR
1240		CMP #BC	BRICK ?
1242	844	LDY CO	ND. SO EXIT SET INDEX
1243			SET BLANK CHAR
1244 1245		STA (DESADR) , Y	SET INDEX SET BLANK CHAR Blank Old Brick Char Get Brick Char Set Index Eor Char to Right
1246			SET INDEX FOR CHAR TO RIGHT
1246		LDY #1 STA (DESADR) Y LDY #BRKPOINT JSR ADDSCORE DEC BMOVES	SET BRICK CHAR SET INDEX FOR CHAR TO RIGHT PUT BRICK AT NEW LOC GET POINTS FOR BRICK MOVE ADD TO SCORE REDUCE # OF BRICKS TO MOVE
		LDY #BRKPDINT	GET POINTS FOR BRICK MOVE ADD TO SCORE
1249 1250 1251		JSR ADDSCORE DEC BMOVES JSR BRKSND	REDUCE # OF BRICKS TO MOVE
1251		Jak phranu	MAKE BRICK SOUND
1251 1252 1253 1254 1255 1256 1257	Q43	RTS	
1254	i	MAKE BRICK SO	UND
1255	1 DOKOUS		
1257	BRKSND	STA VOLUME	
		1 DA #\$#8	SET FREQUENCY
1259	Q45	STA AUDEI LDA VOLUME	and the second second
1261	0.40	STA AUDCI	SET VOL & DISTORTION
1261 1262 1263		STA AUDC1 LDY #5	SET OUTER LOOP COUNT SET INNER LOOP COUNT
1263	Q46 Q47	LDX #\$48 DEX BNE Q47	SET INNER LOOP COUNT INNER LOOP DONE ?
1264	24/	BNE Q47	NO
1266		DEY	OUTER LOOP DONE ?
1267		BNE Q46 DEC VOLUME	MORE SOUND ?
1268		LDA VOLUME	HURE BOOKD
1270		CMP #\$58 BNE 945	
1271		LDA #1	YES
1271 1272 1273		STA BENDFLAG	BRICK MADE SOUND, SO SET FLAS
1274	STATISTICS	RTS	A REAL PROPERTY AND A REAL
1275	5		

ENDMS8 .1	SYTE 39, 33, 45, 37, 0, 47, 54, 37, 50, 255 ; "BAME OVER"
-	SCORE LINE
SLINE .E	YTE 0.0.0.0.0.0.0.0.0.0.0.
SCORE .	YTE 0.0.0.0.0.0.0.0.0.0.0.0 YTE 0.0.0.0.0.0
SLEND =	• • • • • • • • • • • • • • • • • • • •
DIGITS .E	
2	BYTE \$88,\$98,\$78,\$30,\$14,\$38,\$48,\$48
	.BYTE \$AA,\$82,\$82,\$AA,\$AA,\$82,\$82,\$AA Byte \$FF,\$99,\$99,\$99,\$99,\$99,\$99,\$99
	HORIZ MOVING MAN IMAGES
ANH1 .1	
MANH3 .	BYTE \$10,\$10,\$38,\$38,\$78,\$AC,\$48,\$44 BYTE \$10,\$10,\$38,\$38,\$38,\$28,\$28,\$10
TANHA	YTE \$10,\$10,\$38,\$7C,\$8A,\$48,\$84,\$62 YTE \$10,\$10,\$38,\$7C,\$8A,\$48,\$84, YTE \$10,\$10,\$38,\$75,\$77,\$AC \$48,\$44 YTE \$10,\$10,\$38,\$75,\$77,\$AC \$48,\$44 YTE \$10,\$10,\$38,\$76,\$76,\$28,\$28,\$10 YTE \$10,\$10,\$38,\$76,\$76,\$38,\$48,\$48
	VERTICAL MOVING MAN IMABES
:	BYTE \$80,\$70,\$78,\$3C,\$1A,\$38,\$48,\$48 BYTE \$00,\$10,\$FC,\$3A,\$18,\$24,\$24,\$60 BYTE \$00,\$10,\$FC,\$3A,\$18,\$24,\$24,\$60 BYTE \$02,\$12,\$3C,\$78,\$80,\$38,\$24,\$22
:1	SYTE \$00,\$10,\$FC,\$3A,\$18,\$24,\$24,\$00 SYTE \$02,\$12,\$3C,\$78,\$B0,\$38,\$24,\$22
	DOB IMABE
DOBIMABE	.BYTE \$66,\$75,\$1C,\$22,\$36,\$3E,\$14,\$36
	LEVEL CHARACTERISTICS TABLE
	EACH ENTRY CONSISTS OF:
	E1, E2, E3, E4
5	E1 = NORMAL DOB MOVES / MAN MOVE E2 = Man Pulling Wall dog Moves/Man Move E3 = Duter Loop Delay Value (Main Loop)
1	E4 = INNER LOOP DELAY VALUE (MAIN LOOP)
FUTRI .I	BYTE 8,8,12,0 LEVEL 1 BYTE 3,3,12,0600 LEVEL 2 BYTE 3,2,11,0 LEVEL 3 BYTE 2,2,11,0 LEVEL 3 BYTE 2,2,1,1,00 LEVEL 3 BYTE 2,1,11,000 LEVEL 4 BYTE 2,1,11,000 LEVEL 4 BYTE 2,1,11,000 LEVEL 7
:	9YTE 3,3,12,480 LEVEL 2 9YTE 3,2,11,0 LEVEL 3 9YTE 2,2,11,0 LEVEL 4 9YTE 2,1,11,00 LEVEL 4
:	YTE 2,2,11,0 LEVEL 4 BYTE 2,1,11,00 LEVEL 5 BYTE 2,1,11,00 LEVEL 6 BYTE 2,1,11,00 LEVEL 7
1	A OF BRICKS TO BE MOVED
BNDVES **	
MDELHO #	
MDELLO **	#+4 TEMPORARY WORK STORAGE
VOLUME **	= *+1 VOLUME FOR SOUNDS
MANPICNO	
MANPOSH	★= #+1 MAN'S CURRENT IMAGE # == #+1 MAN'S CURRENT HORIZ POS == #+1 MAN'S CURRENT VERT POS
5	DOG VARIABLES
DOSPOSH	
DOSPOSH DOS1POSH DOS2POSH DOS3POSH	*= *+1 DOG 1 HORIZ POS *= *+1 DOG 2 HORIZ POS *= *+1 DOG 3 HORIZ POS
1	
D08P08V D081P08V D082P08V	*= *+1 DOG 1 VERT POS *= *+1 DOG 2 VERT POS *= *+1 DOG 3 VERT POS
DUGSPUSV	#= #+1 DUG 3 VERT FUB
DOGFREQ1	WHEN MAN NOT PULLING WALL
DOGFREQ2	HUCH MAN DILLITHO HALL
DOGNO *	*= *+1 INDICATES WHEN DOG CAN MOVE = *+1 CURRENT DOG *





\$199 TP-1.

FI FPHANT

COMPLITER

We carry a large selection of Atari software, call for FREE catalog with order

N.J. resident add 6% sales tax.

SS/SD (10) \$18 SS/DD(10) \$25

DISKS

COMPUTER COVER

\$525

VERBATIM

CALL

SHAK

Chronograph.....

Micromodem 100......\$299.95

Micromodem II......\$279.95

63.

Features heavy duty canvas

with vinyl interior - waterproof

\$799

ATARI 800.

ATARI 810...... EPSON MX 80.

EPSON MX 80F1

OKIDATA USZA

UPS shipping 3% for hardware and

CALL

CALL

CALL

MX-80 FT.....

\$3 for software.

FX-80.

FX-100

84-P \$949

93.....**\$809**

\$29.95

RAM BOARD

Intec

32K \$62.95

48K.....\$81.95

64K.....\$105.95

... or send \$1 (refundable with order)

GORRILA.

WICO

The Boss \$15.95 Joystick \$22.50

Famous Red Ball \$25.95

In Home Key

Board for 400

\$54.95

Surge Protector

Track Ball

4 OUTLET ...

6 OUTLET

Note: Atari, Epson, IBM and Okidata are re MASTER CARD O

VISA

\$49.95

\$37.95

\$82.95

\$199.95

\$7.99

\$7.99 \$7.99

\$7.99

\$7.99

BOOT CAMP AN ASSEMBLY LANGUAGE TUTORIAL COLUMN

by Tom Hudson

Welcome to the third installment of **Boot Camp**. As promised last issue, we're going to cover more 6502 instructions this time, and begin exploring the world of simple mathematical operations.

Before we start with the math operations, though, let's look at an instruction that will help us during the testing of the programs we write in this column.

BREAKing away.

Remember the do-nothing program from last issue? When we executed it with the "G" (execute program) command with the assembler editor cartridge, it ran forever. This is hardly a good way to test programs. Imagine trying to stop the program at a specific instruction with the BREAK key when hundreds of thousands of operations are being executed each second. You can see that this would be nearly impossible.

Luckily for us, the 6502 has a handy instruction called BRK (or BREAK). This instruction does the same thing as the BREAK key on the keyboard when an assembly program is executing. The nice part is that it will stop the program EXACTLY where we want it to stop.

The short program in **Figure 1** has a BRK instruction after the load accumulator (LDA) instruction. The accumulator will be loaded with \$4F (79 decimal) and the computer will stop. Type the program into your computer and assemble it into memory with the ASM command.

10 X= \$0600 ;START ADDRESS 20 LDA US4F ;LOAD ACCUMULATOR 30 BRK ;AND STOP 40 .END

After the program is assembled, go to the DEBUG mode with the BUG command. To execute the short program, type:

G 600

The program will execute in a fraction of a second and the computer will return with a display similar to **Figure 2**.

0602 A=4F X=00 Y=00 P=30 5=00

Figure 2.

Note that the accumulator (A) equals \$4F. The X, Y, processor status and stack registers are also displayed, but have no significance to us at this time, since we didn't change them.

Now you can see that the BRK instruction can be helpful in the debugging stage of a program. We will be using it to stop the computer when we want to check the results of certain operations.

Using index registers.

Index registers were mentioned briefly last issue. As you may recall, there are two index registers in the 6502, the X and Y registers. These two registers are built into the 6502 microprocessor chip. Each is made up of 8 bits, allowing a range of values from 0-255.

The first instructions we'll look at are the LDX (load X) and LDY (load Y) instructions. These instructions are similar to the LDA (load Accumulator) instruction we examined last time. Their formats are:

LDX #n	(IMMEDIATE)
LDX nn	(ABSOLUTE)
LDXn	(ZERO PAGE)

Figure 1.

LDX nn,Y (INDEXED Y) LDX n,Y (ZERO PAGE INDEXED Y) LDY #n (IMMEDIATE) LDY nn (ABSOLUTE) LDY n (ZERO PAGE) LDY nn,X (INDEXED X) LDY n,X (ZERO PAGE INDEXED X)

The LDX and LDY instructions place a specified value in the X or Y register, respectively. For example, the following instruction will load the X register with \$3A (58 decimal):

LDX #\$3A

The following instruction will load the Y register with the contents of memory location \$3F00:

LDY \$3F00

The following instruction will load the X register from the page zero location \$4D, which is the attract mode counter:

LDX \$4D

Like the LDA instruction, both the LDX and LDY instructions set the sign and zero flags depending on the number loaded into the register.

Storing the contents of the X and Y registers is just as easy as loading them. The following addressing modes are available with the STX (store X) and STY (store Y) instructions:

STX nn (ABSOLUTE) STX n (ZERO PAGE) STX n,Y (ZERO PAGE INDEXED Y) STY nn (ABSOLUTE) STY n (ZERO PAGE) STY n,X (ZERO PAGE INDEXED X)

Unfortunately for us, the designers of the 6502 decided to limit indexed store X and Y instructions to page zero, even though there is a non-zero page load instruction. This is simply something assembly programmers must live with.

Like the STA instruction, the STX and STY instructions do not affect any status flags.

The STX and STY instructions are very easy to use. For example, to store the X register at location \$4FFB, simply use the instruction:

STX \$4FFB

In addition to the LDX/LDY and STX/STY instructions, the 6502 provides four more instructions which help the programmer with X/Y operations. These are the TRANSFER instructions.

The transfer instructions allow quick movement of information from one register to another. They are TAX, TAY, TXA and TYA. Two other transfer instructions, TSX and TXS, are used in stack operations, and we'll look at them in a later article.

The TAX and TAY instructions transfer the contents of the Accumulator (A) to the X or Y register, respectively. The A register is unchanged. Figure 3 illustrates how the TAX instruction works. Type this short program into your computer and assemble it into memory.

10	*=	\$0600	STAL	RT ADDRESS	
20	LDA	#\$0F		SOF IN A	
30	TAX			IN X, TOO	
40	LDA	#\$6A		\$6A IN A	
50	TAY			PUT IN Y,	TOO
60	BRK			STOP!	
70	.END				

Figure 3.

Line 20 loads the accumulator with \$0F (15 decimal).

Line 30 transfers the contents of the accumulator to the X register. At this point both the accumulator and the X register will contain \$0F.

Line 40 loads the accumulator with \$6A (106 decimal).

Line 50 transfers the contents of the accumulator to the Y register. Now the accumulator and the Y register will contain \$6A. The X register will be unchanged.

Line 60 will BREAK the execution of the program.

After the program in **Figure 3** is assembled into memory, go to DEBUG mode and execute it by typing:

G 600

After execution, the screen of your computer should look like **Figure 4**.

0606 A=6A X=0F Y=6A P=30 5=00

Figure 4.

You can see that the X register contains \$0F and that the A and Y registers contain \$6A. Try some different combinations and observe the results.

The two other transfer instructions we are concerned with here are the TXA and TYA instructions. As you may have guessed, these instructions do the opposite of the TAX and TAY instructions. That is, TXA will transfer the contents of the X register to the accumulator, and TYA will move the Y register's contents to the accumulator.

Here's a small problem for you to solve using the instructions we've covered so far. This is a simple data manipulation operation using the A, X and Y registers and as many locations as necessary.

PROBLEM: Write a program which starts with A=\$03, X=\$07 and Y=\$14. Then write the code necessary to change these registers so that when the program ends, the registers are A=\$07, X=14 and Y=\$03.

The code necessary to perform this change is only four lines long, and there are many ways to do it. Next issue I'll show several possible solutions.

This issue, we've only shown how to make the X

and Y registers contain the values we want. In order to make the X and Y registers do some real work, we'll need to cover the branch-on-condition intructions. These will be discussed next issue, along with X and Y register indexing techniques.

It all ADDs up.

I'm sure that just about every person reading this column by now wants to start working with something more interesting than loading and storing bytes, right? Well, let's take a break from all that admittedly dull stuff and get on with something fun, actual addition.

We'll start out with some simple addition, working with values from 0-255. This is known as singlebyte integer arithmetic, and is the simplest kind of math on the 6502.

Why only integers from 0-255? Remember that all arithmetic operations must be processed through the accumulator, or A register. The accumulator is made up of only 8 bits, and can't hold any number greater than 255. The accumulator doesn't know what a decimal point is, either, so we are limited to integers for the time being.

Binary or BCD?

The 6502 microprocessor has the option of performing arithmetic instructions in two different modes, BINARY and BINARY CODED DECIMAL (BCD). Let's look at how both these systems work.

Binary arithmetic, as we have noted before, produces numbers from 0-255 in one byte. All 8 bits are used for the number. These numbers can be considered either signed or unsigned by the programmer, but they are handled the same by the computer. Since all 8 bits are used to represent the number, the value of a byte is simply the byte's decimal contents.

BCD arithmetic, on the other hand, is a more human approach to computer math, and easier to use in input-output operations.

In BCD math, the byte is split into two 4-bit sections, or NYBBLES. Each nybble contains one decimal number, from 0-9. With this system, each byte contains two decimal numbers, allowing easy base-10 number storage. Of course, the BCD numbering system requires more storage than binary, since the value of a byte can now only range from 0-99, rather than 0-255. The nice thing about BCD is that when looking at the hexadecimal representation of the byte, you see the decimal value of the byte. For example, \$56 is 56 decimal.

We'll cover BCD math later in this series, when we get into screen I/O. For now we'll stick with binary math. Even though it may seem more difficult, binary math is much more important at this early stage.

Getting into BINARY.

The 6502 can handle two different types of math, so how does it know which one you want to use? The answer lies in a single-bit flag in the processor status register, called the DECIMAL MODE flag.

The decimal mode flag has two states. When set (1), the decimal mode is selected. When cleared (0), the binary mode is selected. This flag is *extremely* important! The following example illustrates this fact.

Let's say you want to add two binary numbers, \$23 and \$18. A normal binary add would give a result of \$3B.

What if the decimal mode flag was set by mistake? The add would give a result of \$41, the sum of 23 and 18. If your program adds or subtracts numbers with the decimal mode incorrectly set, the results can be very confusing. Moral: ALWAYS know the setting of the decimal mode flag.

For our purposes, until further notice, we will always CLEAR the decimal mode with the CLD (clear decimal mode) instruction. The format of this instruction is:

CLD

This is a very simple instruction, but easy to forget. If you have trouble remembering things (like myself), I suggest that you tape an appropriate message to your monitor, computer, forehead, etc. This will save an incredible amount of debugging time.

Important: When writing assembly subroutines for BASIC programs, you *must* clear the decimal mode if you're doing any arithmetic in the subroutine. BASIC uses the floating-point arithmetic package built into the computer, which sets the decimal mode. The first time I wrote a BASIC assembly subroutine with math, it took me two days to find the problem. Once again, write a note.

Now that I've warned you about the evils of decimal mode ignorance, let's get on with some actual addition!

Add 'em up!

First we'll cover single-byte additions, the simplest kind. These types of additions are sufficient for general counters, changing color registers, or any operation in which the result will not exceed 255.

The 6502 has only one add instruction, ADC add with carry). This instruction has the following formats:

ADC#n	(IMMEDIATE)	
ADCnn	(ABSOLUTE)	
ADCn	(ZERO PAGE)	
ADC(n,X)	(PRE-INDEXED	INDIRECT)
	(POST-INDEXED	
	(ZERO PAGE IND	EXED X)
ADC nn,X	(INDEXED X)	
ADC nn,Y	(INDEXED Y)	10 + 3 T - 2 T

The ADC instruction adds the number at the memory location specified in the operand to the accumulator and places the result in the accumulator. Depending on the result, the 6502 will alter the sign, overflow, zero and carry flags.

used but it's a good idea

Let's look at a simple single-byte addition operation, using the immediate format. We will add 23 and 14 decimal and place the result in a location called ANSWER. **Figure 5** shows the code needed to perform this operation.

10	LDA	#23	;PUT 23 IN A
20	CLC		CLEAR CARRY FOR ADD
30	ADC	#14	;AND ADD 14 TO IT!
40	STA	ANSWER	;SAVE RESULT

Figure 5.

The first line in **Figure 5** places the number 23 in the accumulator. Simple enough, right?

The second line introduces a new operation code, CLC (clear carry). The CLC instruction places a zero in the 6502 carry flag. This is an important instruction to remember, and should always be present in single-byte addition operations.

Why is the CLC instruction so important? The answer lies in the structure of the 6502 ADC instruction. Remember, ADC means "add with CARRY." Whenever an addition is performed on the 6502, the result is set to ACCUMULATOR + OPERAND + CARRY.

Here's an example of what can go wrong when the programmer is not sure of the contents of the carry flag. Let's say the carry happens to be set to 1. Fred the careless programmer wants to add 1+1 to verify that the answer is indeed 2, so he writes the following code:

LDA #1

ADC #1

STA ANSWER

When Fred runs the program, he is astounded to find that one plus one is three! If Fred had only inserted a simple CLC instruction, his life would have been much happier, as well as more accurate.

Suffice it to say that in any single byte addition operation, you should *always* clear the carry flag BEFORE the ADC instruction.

The third line adds 14 to the accumulator, giving a result of 37 (\$25 hex), which is, of course, correct.

You can use any of the 8 addressing modes with the ADC instruction. All produce the same results, they just get their data with different methods.

Flag-waving.

Earlier I mentioned the flags altered by the ADC instruction. These are the sign, overflow, zero and carry.

The SIGN flag indicates the sign of the result. The contents of the accumulator's 7th bit are placed in this flag. If the flag is zero after an add, the result is considered positive. A one in this flag indicates a negative result. See Issue 13's **Boot Camp** for an indepth discussion of the sign flag.

The OVERFLOW flag is set to the exclusive-or of bits 6 and 7 of the result. The overflow flag is rarely

used, but it's a good idea to know what happens to it during processing.

The ZERO flag is set to one if the result of the add was zero, and is set to zero if the result was NOT zero.

The CARRY flag is set to one if the result of the add is greater than 255. This flag is important in multi-byte addition (for numbers greater than 255). We'll be examining multi-byte operations next issue.

All these flags are important in the computer's decision-making process. Depending on the result of an operation, the programmer can go to other parts of the program using comparison and branch instructions (similar to IF/THEN statements in BASIC). We will also cover these operations next issue.

Starting with subtraction.

Now that we've covered simple addition, let's do a little subtraction. Subtraction is just as easy as addition, with a couple of simple differences. Shown below are the formats of the 6502 subtraction instruction, SBC (subtract with borrow). You will notice that the SBC has the same formats as the ADC instruction.

SBC #n (IMMEDIATE) SBC nn (ABSOLUTE) SBC n (ZERO PAGE) SBC (n,X)(PRE-INDEXED INDIRECT) SBC (n),Y (POST-INDEXED INDIRECT) SBC n,X (ZERO PAGE INDEXED X) SBC nn,X (INDEXED X) SBC nn,Y (INDEXED Y)

The SBC instruction subtracts the number at the memory location specified in the operand from the accumulator and places the result in the accumulator. Like the ADC instruction, the sign, overflow, zero and carry flags will be altered.

For the time being we'll work only with single-byte subtractions, since they're the easiest to understand. We will subtract 14 from 23 decimal and place the answer in a location called ANSWER. Figure 6 shows the code needed for this operation.

10	LDA	#23	;PUT 23 IN A
20	SEC		SET CARRY FOR SUB.
30	SBC	#14	;AND SUB 14 FROM IT!
40	STA	ANSWER	; SAVE RESULT

Figure 6.

The first line in **Figure 6** simply places the number 23 in the accumulator.

The second line introduces another new operation code, SEC (set carry). This instruction sets the carry flag to one. Like the CLC instruction in single-byte additions, the SEC instruction is a must for all singlebyte subtractions.

The SBC instruction is strange in that it subtracts the contents of the memory byte indicated in the operand and the complement of the carry flag from the accumulator, placing the result back in the accumulator. Here's an example. Let's say the accumulator contains 4 decimal, and we're subtracting 3 decimal from this. Assume the carry flag is clear (0). The computer will subtract 3 from 4, then subtract 1 from this (the complement of the carry flag), giving a result of zero.

By setting the carry to 1, we make sure that the subtraction of our two numbers is unaffected by the subtraction of the carry's complement, which in this case is zero. The carry flag is used as a borrow in subtraction and not necessary in single-byte operations.

The third line of **Figure 6** performs the subtraction. The result will be 23-14-0 or 9.

The last line of the program places the result in the location labeled ANSWER. The result will still be in the accumulator.

Like the ADC instruction, the SBC instruction works the same with all 8 addressing modes available with the instruction. The SBC instruction affects the 6502 status flags in the same way as ADC.

Applying what we've covered.

We've now progressed to the point where we can write simple math programs using addition and sub-

traction. Let's write a program to solve the equation: 4+5+34-(8-7) = ?

Unlike BASIC, we can't simply code this equation right into our computer. In assembly language, it's up to the programmer to figure out the procedure needed to obtain the result and code it.

Let's look at the equation shown above. In any mathematical equation, the expressions in parentheses must be solved before proceeding with the rest of the equation. If we simply solve the equation from left to right, we will get an incorrect answer:

4+5+34-8-7 = 28

In order to solve the equation correctly, we must solve it as follows:

$$(8-7) = 1$$

 $4+5+34-(1) = 42$

Now that we know how to proceed, let's write a section of code to solve the equation. Figure 7 shows one possible solution.

10	¥=	\$0600	
20	CLD		;NO DECIMAL MODE!
30	LDA	#18	PUT 8 IN A
40	SEC		;SET CARRY,
50	SBC	#7	SUBTRACT 7 FROM 8
60	STA	HOLD	AND SAVE RESULT
70	LDA	114	NOW PUT 4 IN A
80	CLC	nonw on n	;CLEAR CARRY,



90 ADC	#5	ADD 4 & 5
0100 CL(CLEAR CARRY AGAIN
0110 AD(C #34	ADD 34 TO LAST #
0120 SE(C	SET CARRY.
0130 580	C HOLD	;SUBTRACT EARLIER #
0140 ST	A ANSWER	AND SAVE ANSWER!
0150 BRI	(ALL DONE!
0155 ;		
0160 HOLI) *=*+1	TEMP. HOLD AREA
0170 ANSI	4ER *=*+1	FINAL RESULT
0180 .EM	D	or accidents room ages

Figure 7.

Line 10 tells the assembler to place the program at location \$0600, a safe location in computer memory.

Line 20 clears the decimal mode, to avoid any accidental BCD results.

Line 30 places the number 8 in the accumulator.

Line 40 sets the carry flag to get ready for a single-byte subtract.

Line 50 subtracts 7 from 8, leaving the result in the accumulator.

Line 60 stores the result of the expression in parentheses at a memory location called HOLD. This is done because we will need this number in a moment.

Line 70 places a 4 in the accumulator in order to start solving the first part of the equation.

Line 80 clears the carry flag to get ready for a single-byte add.

Line 90 adds 5 to the accumulator, leaving the result in the accumulator.

Line 100 clears the carry again for the next addition. In this case, the CLC is not necessary since we know the previous add did not exceed 255, but it's a good idea to get into the CLC habit.

Line 110 adds 34 to the accumulator, once again leaving the result in the accumulator.

Line 120 sets the carry flag for the next subtract operation.

Line 130 subtracts the result of the expression in parentheses (stored in HOLD) from the accumulator and gets the final result.

Line 140 places the final result in the memory location called ANSWER.

Line 150 BREAKS the program execution. At this point the accumulator should equal 42 decimal (\$2A hex).

Lines 160 and 170 set up the one-byte storage areas, HOLD and ANSWER. The assembler directive *=*+1 simply tells the assembler to reserve one byte for each label.

Line 180 tells the assembler that the end of the source code has been reached.

After this code is typed in and assembled into memory, execute the program from DEBUG mode with the command:

G 600

The program will execute very quickly and return with a screen similar to **Figure 8**.

0618 A=2A X=0F Y=6A P=31 5=00

Figure 8.

Note that the accumulator contains \$2A (42 decimal). This is the correct answer to our equation.

This example shows how you can perform simple add-subtract operations in assembly language. Of course, we're limited to one-byte integers, but we'll soon exceed these limitations.

Until next time...

Try your own problems until you're proficient with the 6502 add and subtract operations. Try using the various addressing modes to see how they work. In order to learn assembly language (or any other language, for that matter), you'll have to roll up your sleeves and dig in.

Next issue will cover a lot of material, including the assembly equivalent of the BASIC IF/THEN statement, index register usage and multi-byte addition and subtraction. \Box



(continued from page 28)

speedster can drive over water and residents' lawns, or through houses and trees (something I could never accomplish in my Supra).

In the more exciting two player version, both cars remain on the screen simultaneously until one or the other eventually pulls ahead to the edge of the screen, thus penalizing his opponent. Competition can be fierce, and you'll find yourself gritting your teeth as you strive to speed on ahead of your pursuer.

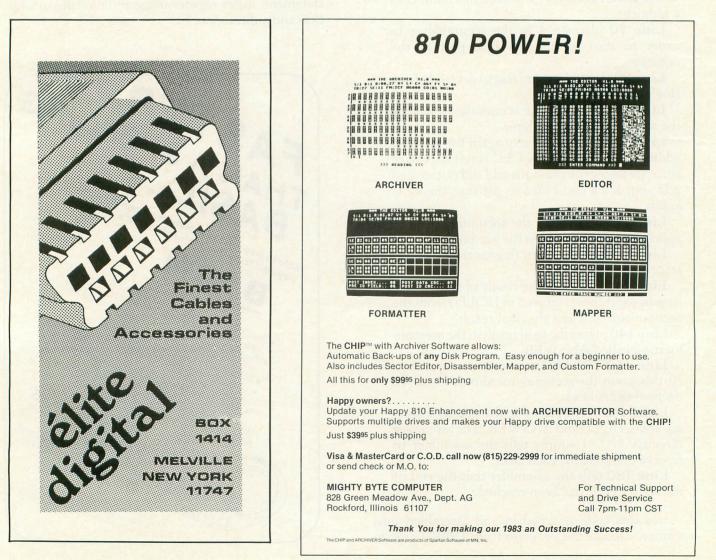
Steering of the race is accomplished by joystick movements, with the fire-button acting as the brake. The number of laps defaults to 3 if you don't overide it with your own selection. An information readout at the bottom of the screen displays current lap time, last lap time and best time. On two player games it displays lap times of both players and the current lap number. On the one player game, you're alerted by a sound cue if you've beaten your best lap time.

In the two player game, the cars just bump into one another when they collide, rather than crash (a nice feature). Though the maximum speed of both cars will be identical, you'll find yourself pulling ahead or dropping behind depending on how you take the corners.

Two pre-defined tracks (complete with orchards, houses and ponds) are included in the program. However the neatest feature in the game is, perhaps, *Make Trax*. This option lets you define nearly any type of road course your imagination can come up with, plausible or not. And all of the scenery is there with it: trees, buildings, swamps; all kinds of neat things to hit. Your newly laid out course can be saved to cassette or disk, to be recalled at a later date.

A well designed menu screen allows you to choose and construct everything from mile-long straightaways to barely negotiable curves, including intersections. This is the next step up from the Hot Wheels cars you had as a kid. (I've almost been tempted to lay out how some of the crazily designed New England roads should have been arranged!)

Rally Speedway (compatible with the 400/800/1200XL) is one of the nicest designed and executed games for the ATARI, and right up there with **Pole Position** as one of the best of the auto-race games.



INDEX TO ANALOG COMPUTING ISSUES 1-14

by Brian Moriarty

ANALOG Computing's first monthly issue seemed like the ideal opportunity to publish our first general index. Those of you who've been with us since the beginning will enjoy many a nostalgic moment as you peruse these listings.

I've divided the articles into three major catagories: General-Interest Features, Product Reviews and Program Listings. The Listings category is further subdivided into Programming Aids, Disk Utilities, Entertainment and a Miscellaneous slush pile. Titles appear in chronological order, with all articles in a given issue listed alphabetically by author. Columns, reader comments and other regular sections of **ANALOG Computing** are not included.

We have a few copies of Issue 2 left in a closet somewhere, plus a limited supply of Issues 7, 8 and 10 through 14. The price is \$4.00 per issue, which includes first class shipping and handling. Send check or money order to Back Issues Department, **ANALOG Computing** Magazine, P.O. Box 23, Worcester, MA 01603. □

	Feature Articles		
Author	Title	Issue	Page
Bachand, Charles	Parlez-Vous Pascal?	1	6
Pappas, Lee	How To Become A Star Commander	Non tendent zin	24
Walter, Russ	Graphically Speaking	In the Mail and	28
Bachand, Charles	You're Wasting Arrays	2	12
Stewart, Ed	Unleash The Power Of Atari's CPU	2	20
Pappas, Lee	Program In Style	3	44
LaFerla, Robert	Player/Missile Graphics	5	33
Latino, Bill	Is There A Laser Disk In Your Future?	5	20
Patchett, Craig	Atari Display Lists	5	43
Rowland, Rick	Asteroids Controller	5	62
Smith, George	More On PEEKs and POKEs	5	12
Roberts, B.B.	Pirating!	6	39
Meyer, Robert	A Low-Bucks Memory Upgrade	6	68
Kelley, Patrick	Atari: 2019	7	12
Knoble, Peggy	BASIC Crossword Puzzle	7	71
Tillman, Raymond	Atari BASIC Meets Complex Data Structures	7	49
Sueirro, Michael	Restore Your Mental Health	7	49 19
Hough, William	Mixing GTIA and CTIA Graphics	8	36
Kalagher, Richard	On Converting To Atari Microsoft BASIC	8	77
Krischan, Thomas	Beginner's BASIC	8	54
Rosen, Marc	Audio In Your Programs	8	27
Seftor, Larry	Missing Capabilities In Atari BASIC	8	88
Sueirro, Michael	Relieve Your Floating Point Blues	8	00 44
Bell, Jon	A Trip To The Nimitz	9	89
Editorial	Whither Atari?	9	4
Layne, Darren	Left-Handed Joysticks	9	23
Meyer, Robert	Build A Keyboard For Your 400	9	102
Pappas, Lee	Atari In 1983	9	102
Strauss, Daryll	Have The Computer Type It In	9	119
Volk, William	Go FORTH!	9	42
Griffin, Brad	The Challenge Of The Quest	10	42
Herring, Richard	Installing Your Own GTIA Chip	10	94
Hough, William	Accessing Bulletin Board Systems	10	94 49
Krischan, Thomas	Beginner's PILOT	10	113
Krischan, Thomas	Epson Printing Modes	10	61
Lever, Kevin	Using A Percom Drive With DD Disks	10	92
Litkowski, Ken	A Lisp Tutorial	10	92 85
Krischan, Thomas	BASIC Programming Techniques	10	20
Krischan, Thomas	Copyright Basics	11	66
Lyons, Richard	Strings In Atari BASIC	11	
Staff	The 1983 West Coast Computer Faire		35
Stephens, Jessie	What Software Reviewers Are Saying	11	12
Caruthers, Marcy	Atari Word Search	11	46
Despain, Gerald	Notes To The Atari Microsoft BASIC Manual	12	45
Leyenberger, Arthur	De Re Letter Perfect	12	48
Caruthers, Marcy	Atari Graph	12	43
Peacock, Kyle	Fine Scrolling, Part 1	13	47
Peacock, Kyle	Fine Scrolling, Part 2	13	113

	Product Reviews			
Author	Title	Issue	Page	
Pappas, Lee	Five Star Treks, Count 'Em, Five!	1	22	
Pappas, Peter	Stock And Bond Analysis (Atari)	1	33	
Staff	810 Disk Drive/DOS II (Atari)	1	23	
Staff	Mailing List (Atari)	1	33	
Staff	IRIDIS #2 Tutorial (The Code Works)	1	19	
Staff	Mountain Shoot (Adventure International)	1	18	
Staff	Tank Trap (Quality Software)	1	10	
Staff	Visicalc (Personal Software)	1.000 00 0001	38	
Des Chenes, Michael	Decision Maker (Color Computer Concepts)	2	23	
Des Chenes, Michael	Energy Czar (Atari)	2	33	
Des Chenes, Michael	Mind Bogglers I (Versa Computing)	2	40	
Hudson, Tom	16K Memory Upgrade Kit (Mosaic)	2	34	
Pappas, Lee	War At Sea (CE Software)	2	35	
Pappas, Peter	Atari Calculator (Atari)	2	38	
Staff	The Atari Printers: 820/822/825 (Atari)	2	41	
Bachand, Charles	QS Assembler (Quality Software)	3	17	
Baker, Phil	Target Blockade/Battle Warp (West Coast)	3	36	
Des Chenes, Michael	File-It (Swifty Software)	3	26	
Latino, Bill	Touch Typing (Atari)	3	27	
Messina, Tony	Letter Perfect (LJK Enterprises)	3	19	
Pappas, Lee	Missile Command (Atari)	3	30	
Pappas, Lee	32K Boards: A Profile	3	41	
White, Jerry	BASIC A+ (OSS)	3	29	
Bachand, Charles	Rescue At Rigel (Epyx)	4	36	
Baker, Phil	Spellbound (THESIS)	4	15	
Des Chenes, Michael	Atari Spanish (Atari)	4	39	
Des Chenes, Michael	Lunar Lander (Adventure International)	4	35	
Des Chenes, Michael	Space Chase (Swifty Software)	4	38	
Des Chenes, Michael	Starship Duel (Konopa)	4	35	
Des Chenes, Michael	Starship Hyperion (Quality Software)	4	34	
Des Chenes, Michael	VersaWriter (Versa Computing)	4	47	
Lakow, Leslie	Conflict 2500 (Avalon Hill)	4	36	
Latino, Bill	Text Wizard (Datasoft)	4	19	
Messina, Tony	Sands Of Mars (Crystal Computer)	4	32	
Pappas, Lee	Asteroids (Atari)	4	37	
Pappas, Lee	Galactic Quest (Crystal Computer)	4	37	
Singer, Steve	CCA Data Management System (CE Software)	4	45	
White, Jerry	AstroQuotes (PDI)	4	43	
Hudson, Tom	Graph-It (Atari)	4 5	48	
Latino, Bill	Dynacomp Text Editor (Dynacomp)	5	40 61	
Messina, Tony	Filemanager 800 (Synapse)	5	23	
Messina, Tony	Shooting Gallery (ANALOG Software)	5	23	
Patchett, Craig	Fantasyland 2041 (Crystal Computer)	5		
Shafer, Phil	Jawbreaker (On-Line)	5	26	
White, Jerry	Eastern Front (APX)	5	18	
White, Jerry	Tricky Tutorials (Educational Software)		22	
Hudson, Tom	Intec 48K Memory Board (Intec)	5	62	
Hudson, Tom	Pool 1.5 (Innovative Design)	6	51	
Messina, Tony	Assem/Ted (Eastern House)	6	12	
Messina, Tony	Crush, Crumble And Chomp (Epyx)	6	53	
Messina, Tony	Dodge Racer (Synapse)	6	60	
Messina, Tony	Nuke Sub/Galaxy Defender (Amulet)	6	57	
Mork, Phil	Graphics Composer (Versa Computing)	6	58	
Oderkirk, Shimane	Caverns Of Mars (APX)	6	62	
Pappas, Lee	Pacman/Centipede (Atari)	6	56	
Patchett, Craig		6	13	
	Protector (Synapse)	6	66	
Small, Dave & Sandy	House Of Usher (Crystal Computer)	6	63	
Lawrence, Winston	Percom DD Disk Drive (Percom)	7	57	
Moriarty, Brian Rose, Marcia & Gary	Stereo Graphics Package (APX)	7	66	
	Raster Blaster (Budge)	7	22	
White, Jerry	K-DOS (K-Byte)	7	10	
Hudson, Tom	Programmer's Aids Reviewed	8	14	
Moriarty, Brian	Voicebox (Alien Group)	8	34	
Patterson, Carl	InterLisp (Datasoft)	8	39	
Rose, Marcia & Gary	Budget Programs Reviewed	8	28	
Rose, Marcia & Gary	Trivia Trek (Swifty Software)	8	35	
Des Chenes, Michael	Bit-3 80-Column Board (Bit-3 Computer)	9	31	
Hudson, Tom	Master Memory Map (Educational Software)	9	88	
Hudson, Tom	Miner 2049er (Big Five Software)	9	14	
Hudson, Tom	Monkey Wrench (Eastern House)	9	40	
Messina, Tony	Letter Perfect Version 3 (LJK Enterprises)	9	91	
Messina, Tony	Canyon Climber (Datasoft)	9	94	
Staff Banaan Diabard	ANALOG's Top Ten Games	9	95	
Benson, Richard	B-Key 400 (Inhome Software)	10	20	
Griffin, Brad	Adventure Games Comparison Chart	10	59	

Author	Title	Issue	Page
Griffin, Brad	Adams Adventures 1-12 (Adventure Int'l)	10	98
Moriarty, Brian	Wayout (Sirius Software)	10	18
Pappas, Lee	Atari 1200XL Computer (Atari)	10	32
Kushner, Disk	AtariWriter (Atari)	11	107
Moriarty, Brian	BASIC Compilers: A Comparative Review	11	59
Moriarty, Brian	Disk Backup Programs	11	72
Tillman, Raymond	Atari Pascal: A Good Product? (Atari)	11	42
Herring, Richard	Database Programs Reviewed	12	87
Leyenberger, Arthur	Bank Street Writer (Broderbund)	12	125
Messina, Tony	ALOG Pagewriter (ALOG Computing)	12	124
Moriarty, Brian	Happy 810 Enhancement (Happy Computing)	12	81
Moriarty, Brian	Omnimon! (CDY Consulting)	12	101
Moriarty, Brian	Suspended (Infocom)	12	64
Pappas, Lee	The New Atari Computers	12	35
Popenol/Pappas	Atari Books Reviewed	12	76
Curtin, Bob	Family Cash Flow (APX)	13	45
Gutman, Dan	Alpha Shield (Sirius Software)	13	124
Hudson, Tom	Donkey Kong (Atari)	13	60
ambert, William	BASIC Utilities Compared	13	97
Moriarty, Brian	A Gallery Of Games From Electronic Arts	13	53
Moriarty, Brian	The Dark Crystal (Sierra On-Line)	13	65
Pappas, Lee	The New Atari Peripherals	13	33
Pappas, Lee	Pole Position (Atari)	13	60
Peacock, Kyle	Starbowl Football (Gamestar)	13	126
Bever, Edward	Rhymes And Riddles (Spinnaker Software)	13	28
Hudson, Tom	Atari 1020 Printer (Atari)	14	
Kelley, Patrick	Combat Leader (SSI)	14	109 30
Moriarty, Brian	Atari Logo (Atari)	14	
Moriarty, Brian	Austin 80-Column Board (AFA)		19
Pappas, Lee	Drelbs (Synapse)	14	62
Peacock, Kyle	Getaway (APX)	14	48
Valenza, Keith	Monkeys, Math and Merriment	14	30
	workeys, waar and wornment	14	66

Program Listings

Author Programming Aids	Title	Issue	Page
Hartman/Pappas	Download Terminal	2	36
Hoffman, Paul	Machine Language To BASIC Conversion	2	43
Hartman, Robert	System Status	3	13
Hartman, Robert	Upload Terminal	3	38
White, Jerry	Bassnotes In BASIC	3	14
Alvarez, Modesto	Program Condenser	4	30
Hartman, Robert	Lister	4	49
Guber, Sol	Assembly-Code Subroutine Adder	4	34
Indy Atari Club	Run BASIC Automatically	6	33
Messina, Tony	Variable Lister	6	46
Rochon, Robert	Speeding Up BASIC	6	40
Veludo, Henrique	Disk Menu	6	43 70
Chasin, Marc	Multiprocessing On Your Atari	7	41
Messina, Tony	Buncrush	7	13
Mohos, Istvan	D:CHECK		
White, Jerry	NOREM	8	17 52
Eslary, John	Creating An AUTORUN.SYS File		
Volk, William	Creator/Deity	9	115
White, Jerry	Console Button Subroutine	9	74
Hudson/Mohos	D:CHECK2	9 10	11
Hudson, Tom	C:CHECK		26
Tucker, Jerry	Total String Search	11	16
Groszkewicz, Richard	Speed Up Your Programs With CIO	12	85
Elliot, Maurice	A Disassembler In Atari BASIC	13	103
Gibson, Randall		14	143
Moriarty, Brian	Hexpad	14	37
	mUse: A BASIC Memory Monitor	14	111
Disk Utilities			
White, Jerry	Disk Files: Using NOTE and POINT	2	10
White, Jerry	BASIC Disk Utilities	4	14
Messina, Tony	Disk Tool, Part 1	8	19
Bachand, Charles	Burp!	9	62
Messina, Tony	Disk Tool, Part 2	9	33
Moriarty, Brian	The Black Rabbit	9	49
Volk, William	FORTH-DOS	9	55
Abrams, Marshall	A Master File Directory Using DMS	10	64
Messina, Tony	Disk Directory Dump	10	23
Hamel/Williams	A Disk Cataloging Utility	11	85
Moriarty, Brian	The Snail	12	94

Disk Utilities

Author	Title	Issue	Page
Graphics			
Hudson, Tom	A Graphics Clipping Routine	2	28
Trem, Joseph	Player/Missile Graphics	2	18
Veludo, Henrique	Sketch Pad	3	34
Hudson, Tom	3-Dimensional Graphs Made Fast And Easy	5	14
Messina, Tony	Custom Character Graphics	5	50
Trem, Joseph	Using DLIs To Twinkle A Starfield	6	24
Moriarty, Brian	Stereo Graphics Tutorial	7	68
Moriarty, Brian	Make Your Own 3D Glasses	777	70 32
Trem, Joseph Hudson, Tom	Faster Character Dumps Graphic Violence!	8	57
Lieberman, Andrew	A Banner Banner Program	8	74
Weiss, Craig	Atari Symbol Demo	8	92
Hudson, Tom	Moving Players In BASIC	10	73
Hudson, Tom	Graphics 7+ Handler	11	98
Hudson, Tom	Moving Missiles In BASIC	11	29
Hudson, Tom	Micropainter Pictures In BASIC	12	24
Kalagher, Richard	Multicolor Screen Generator	12	70
Katz, Andrew	GTIA Expansion Demo	12	30
Budgell, Peter	An Extra Graphics Mode	14	22
Entertainment			
Bachand, Charles	Motorcycle Maze Rider	1	26
Bohlke, David	Blocked	1	15
Pappas, Lee	Sub	1	39
Bohlke, David	Cannon Duel	2	21
Knopman, Ricky Smith, Steve	Towers Of Hanoi Target Shoot	3	23 32
Bohlke, David	Comp III	4	40
Knopman, Ricky	Darts	4	16
Messner, Rick	Maniac!	6	14
Cestaro, Arthur	Dino Battle	7	26
lvins, Michael	Triple Threat Dice	7	63
lvins, Michael	Color Slot Machine	8	67
Pogatch, Steven	Stuntman	8	31
Vance, Stephen	Maniac! In 32K	8	7
Bachand, Charlie	Harvey Wallbanger	9	80
Naleszkiewicz, Peter Duboy, Michael	Safryland	9 10	25 44
Adkinson, Ted	An Adventure Game The Halls Of The Leprechaun King	10	44 79
Guber, Sol	Word Square	10	110
Hudson, Tom	Fill 'Er Up!	10	100
Moriarty, Brian	Adventure In The 5th Dimension	11	90
Hudson, Tom	Livewire!	12	110
Plotkin, Dave	Atari's Multicolor Character Set	12	104
Hudson, Tom	Livewire! Paddle Default	13	43
Loken, Richard	Roundup	13	76
Walters, Mike	Space Assault	13	119
Ertl/Euker Hudson, Tom	Lumberjack Retrofire!	14 14	94 70
		14	10
Miscellaneous		N No.	10
Walter, Russ Bachand, Charles	BASIC Sounds	1 2	13
Bachand, Charles	Balance Your Checkbook Music Decomposer	2	15 24
Alleger, Robert	Morse 800	4	22
Patchett, Craig	Stopwatch	5	28
Patton, Garry	Mailing List	5	53
Regena	Typing Trainer	6	28
Hallowell, Dave	Soundlab	7	34
Kahn, Aly	Budget Worksheet	7	39
Curtin, Bob	Dungeons And Dragons Character Generator	8	79
Kahn, Aly	Budget Worksheet II: Disk Version	8	51
Curtin, Bob Duboy, Michael	Dungeons And Dragons Housekeeping Calendar Generator	9	108 60
Katz, Andrew	Letter Writer	9	67
Lewry, Thomas	Take-5	9	96
White, Jerry	AUDCTL Demo	9	101
Peck, Greg	Magic Keypad	10	28
Harb, Joseph	Home Energy Consumption Analysis	11	52
Messina, Tony	Memory Check	11	78
Tedeschi, Dick	Epset	11	112
Curtin, Bob	From Rags To Riches	12	52
Spencer, Shiela N.	Sound Effector	12	40
Godbey, John Nevola, Arthur	Observational Astronomy Conversions	13 14	22 53
Seltzer, Richard	Synchronizing Voice And Program In PILOT	14	53 100
		14	100



DUEST

PENSATE

on penguin software

Exciting Adventures

Arcade Fun

Strategy

Jantasy Role Playing At Penguin, we don't rely on the same old game formulas, adding to the mish-mash of look-alike games already on the market. We look for creativity, originality, and innovation. Games like Minit Man, challenging you with two types of arcade action simultaneously; Coveted Mirror, an adventure with animation and arcade games throughout; The Spy Strikes Back, an arcade game with strategy and a touch of adventure; Pensate and Tactic 9, games that make you think; and Expedition Amazon, an intriguing and humorous fantasy game.

MINIT MAN

Games for Apple, Atari, Commodore, and IBM computers

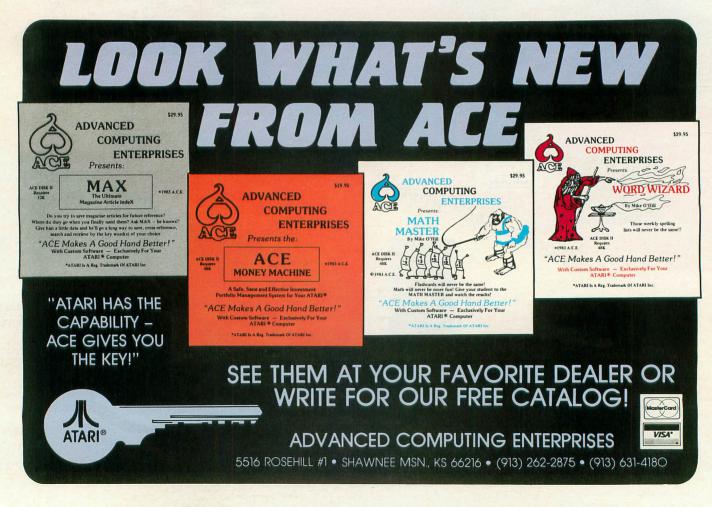
And Each Is Only \$19.95! More Fun For Your Money From Penguin Software


Write for a free catalog

SPY'S

830 Fourth Avenue, Box 311 Dept. G Geneva, IL 60134 For information - Call (312) 232-1984 Dealer orders only - Call (800) 323-0116 Apple is a trademark of Apple Computer, Inc. Atari is a trademark of Atari, Inc. Commodore is a trademark of Commodore Business Machines, Inc. IBM is a trademark of International Business Machines Corp. Penguins are hard on pool toys.







MAXIMUS, Inc. is excited to present two new educational software movies for kids of all ages... and more are on the way!

STORYLINETM makes bedtime, or anytime, a warm and friendly funtime. Clover the Clown is your tourguide for two fairytales: The Ugly Duckling and Rumpelstiltskin. Through computer magic you become a part of each story!

SAFETYLINETM combines fun with important lessons about safety. Max the Cat shows you how to cross the street safely going to school and what to do when lost at the zoo. Both software movies have interactive games that reinforce the fun and learning. Both have real human voices; you don't need a voice synthesizer!

Features of the software include:

- Sophisticated Face Animation
- Lip-Synchronized Voices
- Original Musical Scores
- Superior Full-Color Graphics
- Optional Joystick Control
- Machine Language Programs

Relax and enjoy yourself. Let Max, Clover, and their colorful friends guide you through a new world of fun and learning. You'll be amazed at how real they are!

Commodane by Comina Comina Ophian Comina

STORYLINE[™] and SAFETYLINE[™] are currently available for any Atari computer with 48K. Each software movie comes in either CASSETTE ONLY (\$29.95) or CASSETTE/DISK (\$34.95) versions. Order by mail or phone. Visa and Mastercard welcome. Include \$2.50 postage and handling; Virginia residents add 4% sales tax. Dealer inquiries invited. Write for our free catalog. MAXIMUS, Inc., 6723 Whittier Avenue, McLean, Virginia 22101.

ORDER TOLL-FREE 1-800-368-2152

MAXIMUS Where Excellence is the Standard

© MAXIMUS, Inc. 1983. Atari is a registered trademark of Atari, Inc. Commodore 64 is a registered trademark of Commodore Business Machines, Inc.

EVALUATE STATES THE OWNPICS PURCHASE ANY PMI PROGRAM AND WE WILL GIVE YOU, ABSOLUTELY FREE, NORDIC SKI, A 100% MACHINE LANGUAGE ARCADE-STYLE GAME BY LEN DORFMAN, IN HONOR OF THE 1984 OLYMPICS AND PMI WILL DONATE \$1.00 TO THE U.S. OLYMPIC TEAM FOR EACH PROGRAM SOLD !! HURRY! THIS OFFER IS FOR A LIMITED TIME ONLY!

WAMPYR'S TOMB

WARNING!! This adventure may be addictive. WAMPYR'S TOMB, by James Glines, will take you on a jour-ney from the village of Amberpool through a 'mid-evil' countryside filled with magical spells, demons and dragons. Can you stay alive? To prevail in WAMPYR'S TOMB you must do more! You must equip yourself to do battle with the LICH and win. (Of course there is the option of dying!) We will supply you with a little money and the opportunity to go where you've never been; the courage and the desire to conquer the unknown must come from within, WAMPYR'S TOMB will not only challenge your bravery, your intelligence and your cunning, but will take you beyond your imagination into a realm of new and exciting forces where only legends survive. Requires 48K RAM and one disk drive.

\$29.95

SWORD POINT

SWORD POINT, by William A. Austin, is a very unique and exciting adventure. You will assume the role of a young man seeking to climb to the pinnacle of success in the mythical monarchy of Simafranconia, a nation not unlike feudal 17th Century Europe. It is a country of totally masculine values, where style supersedes substance, and social level is not the best thing, it is the only thing worth acquiring. Dueling, gambling, wenching and high living are among a few of the things that you will do to gain the King's attention. So tankards up ...a toast to bravery...with a little luck and by dancing to the daredevil's tune on the Swords Point...you may just win! Requires 48K RAM and one disk drive.

\$31.95

PROGRAMMERS!

If you have written a program that is technically sophisticated and also "user-friendly", PMI would be interested in publishing your work. For information on how to submit your material write to: PMI, P.O. Box 2895, Winter Park, FL 32790-2895, Or phone (305) 644-3822.

COM-CON

Have you ever wondered what your computer would have to say about that party you had last weekend? Or the shape the world is in today? Well now you can find out. COM-CON has arrived! COM-CON by William Austin is an unique, exciting and entertaining program for everyone. Your computer can answer your questions on virtually any topic. While carrying on a discussion with COM-CON you will notice that your computer actually has a "personality" of its own. And like any human being the answers will sometimes be as vague and nebulous as a political candidate. And at other times quite philosophical. If you're 4 to 104 COM-CON is for you. COM-CON is available for the Votrax Type 'n Talk, \$31.95, the Alien Group Voice Box \$31.95, SAM \$31.95, and in a text only version \$26.95. Requires 48K RAM, BASIC cartridge, one disk drive and optional voice synthesizer.

KARMIC CAVERNS

KARMIC CAVERNS, by Len Dorfman, is a 100% machine language arcadestyle game that will entertain you hour after hour! You must find your way through the maze-like caverns avoiding the deadly plasmatic guards (not to mention the electrified walls) and acquire as many energy pods as you can. You must climb ever upwards striving to acquire enough energy points to reach the next level before time runs out for you. KARMIC CAVERNS utilizes the full sound and graphics capabilities of the Atari computer! Fun for all ages. Requires 48K RAM and one disk drive.

ERG, another 100% machine language arcade-style game by Len Dorfman, is the ultimate maze escape challenge!! Multiple skill levels, multiple mazes, roving energy fields which will drain your energy and proton barriers which cause disintegration upon contact are the obstacles you will face. If you are an expert strategist and your reflexes are honed to a razor's edge (i.e., you can pull a gnat's whisker out as he flies by) the odds are about even. You might just win! Requires 48K RAM and one disk drive.

\$34.95

RESTORE

List the unlistable! RESTORE by William Fletcher will allow you to make a LISTABLE, EXECUTABLE copy of any BASIC program. RESTORE is extremely user-friendly and the simplicity of operation is astounding. RESTORE is a compiled program and executes at machine language speed. Utilizing the graphics and sound capability of the Atari, RE-STORE is not only an indispensible programmer's tool, but is fun to use. If you have two disk drives RESTORE will automatically seek out relocated directories and give you the option to either restore all BASIC programs on the disk or make a copy of the disk putting the directory in its normal location. Requires 48K RAM and one or more disk drive.

\$27.95

PROGRAMMIN' STUFF — \$26.95 VARICOMMANDER — \$29.95 PROGRAMMIN' STUFF/VARI-COMMANDER PACKAGE — \$45.95 WORDPOWER — \$27.95 BIOGRAPH — \$24.95

SWORD POINT KARMIC C PROGRAMMIN' STUFF T.I. COM-CON VARICOMMANI Total \$, plus	P.S. BIOGRAPH VARICOMM DER and PROGRAMMIN' STUFF PACK. \$3.00 postage & handling (Florida reside nal checks to clear) MONEY ORDE for C.O.D. orders)	AGE WORDPOWER ents add 5% sales tax)
Address		
City	State	Zip
S.A.M. is a trademark of DON FASK	DEALER INQUIRIES INVITED	ATARI is a trademark of ATARI INC

\$34.95

INDEX TO ADVERTISERS

3G 4	7
ALOG Computing7	7
Accelerated Computer Research 1	
Ace Co	6
Aceco 12	
Adventure International	С
Alien Group 5	
Allen Macroware 9	4
Atto-Soft 12	8
Avalon Hill	4
Axiom 2	3
Axlon 4	5
Bram	
Broderbund Software 5	1
Bytes & Pieces 13	
CDY 4	
CE Software 6	
Com Star 2	
Compuware 1	
Computability 5	
Computer Alliance 12	
Computer Creations 6	
Computer Discount Sales 3	
Computer Palace 8	
Convologic 4	
Cosmic Computers 9.	
Datamost 5	
Datasoft 1, 3	
Dorsett	
Dove Star 13	
Dynamic Innovations	7
EZ Star 12	
Eastcoast Software 98	
Eastern House 1	
Elcomp Publishing 34	
Elite Digital 13	
Epyx	
First Byte 1	
Gardner Computing 62	2

Happy Computers 8
Indus Systems 11
Infocom
Interactive Software 2
Jim Chaney & Associates 39
LJK Enterprises IB0
Lateral Software 50
Leading Edge Products IFG
MOSES 8
Mach-ina 6
Master Control Software 11
Maximus
Micca 2
Micro Merchants 4
Mighty Byte 13
Miles Computing 50
Monarch Data 1
Multi Video 102
OSS Precision Software 68, 69
P.M.I
Parker Bros
Penguin Software 13
Practical Programs 4
Quality Software 14
QuinTech Systems, Inc 50
Radical Systems 4
Rana

NEXT ISSUE: SPECTACULAR GRAPHICS!

- Shooting Stars
- Fine Scrolling Part IV
- 3-D Rotation

- Create-A-Font
- Stars 3-D
- Bar Chart Subroutine

Coming in the February ANALOG Computing.

The computer adventure you've been waiting for...

THE RETURN OF

An exploration of Greek mythology translated into modern electronics by Stuart Smith

The creative mind of Stuart Smith, author of *Ali Baba and the Forty Thieves*, brings to life the world of mythic Greece in fantastic color and sound! Carefully researched and skillfully programmed, *Return of Heracles* is computer entertainment at its best. Twelve difficult and dangerous tasks will be assigned to you by Zeus, and your heroes must accomplish them all. One or more players take on the role of an ancient Greek hero or heroine. There are 19 heroes to choose from, or choose them all! May the gods favor you!

> OUALITY SOFTWARE 6660 Reseda Blvd., Suite 105, Reseda, CA 91335

(213) 344-6599

For Atari home computers. On diskette. Requires 48K \$32.95

Atari is a trademark of Atari, Inc., a Warner Communications Co. QS

Correction.

It's simple.

New **Spell Perfect**[™] from LJK does what your second grade teacher wanted to do. It corrects your spelling. Used with Letter Perfect[™] it checks your work against an expandable dictionary. Gives "sounds like" suggestions. Counts words. Add words. Technical terms. States and towns. You can do it all, all-in-one dictionary.

1251

251

When it comes to practical software for Ataris, Apples and look alikes, Spell Perfect is simple to learn. And hard to beat. Ask your dealer for a demonstration, or write LJK for more information.

LJK, INC. • 7852 Big Bend Blvd., St. Louis, MO 63119 • (314) 962-1855

© LJK Inc. 1983







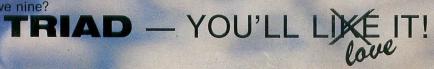


YOU'

ACTUALLY, YOU'LL LOVE IT! Here's why! TRIAD is nine separate pulse-pounding games in one package. Select one of nine weird alien menaces to battle from the Master Board. But

careful — these guys can be tricky! Defeat three aliens in a row tic-tac-toe style and you earn a crack at the next skill level. The whole neighborhood'll thrill to TRIAD's crisp colors, super sounds and the oddest assortment of alien "baddies" ever assembled on one screen. Snappy arcade excitement for all ages!

TRIAD - from Adventure International. Why get one game when you can have nine?



APPLE (DOS 3.3 REQUIRED) 48K DISK \$34.95 ATARI 48K DISK \$34.95 COMMODORE 64 TAPE & DISK \$34.95 TRS-80 CoCo 32K TAPE \$34.95

ANOTHER WINNER FROM



P.O. BOX 3435 • LONGWOOD, FL 32750 1-800-327-7172

(152)