The top-selling serious Amiga magazine

ISSUE 11 • MARCH 1992 • £1.25 • YOUR DEFINITIVE GUIDE

24-BIT PAINT

Why the Harlequin graphics card gives you more than just 16 million colours...page 22

Find out how to produce fractal animations with the impressive Genesis.....page 24

REEEEOOO

Just how good is Stereo Master, the successor to MasterSound?.....page 31

What you need and why it's worth joining the world of Amiga comms.....page 34

All you need to know to gain complete control over your printerpage 82

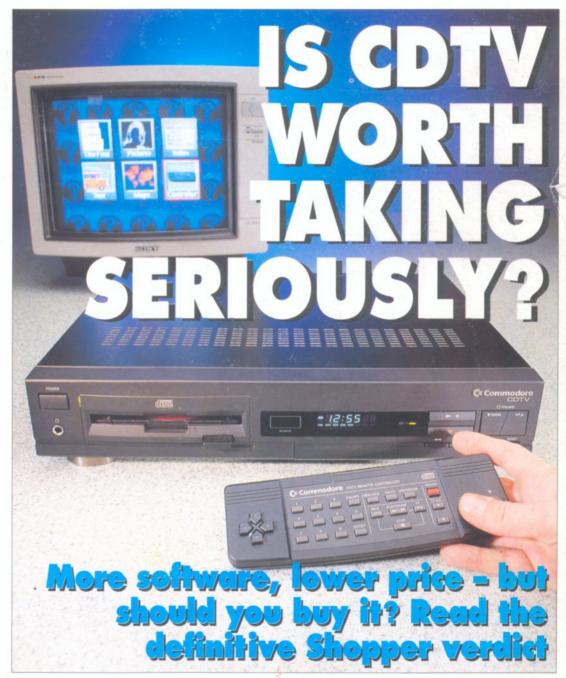
Who on Earth is Fred Fish - and why does he have 580 PD disks for sale?...page 154



Just got an Amiga? Turn to page 69

Got a problem? no problem!

Pages 41-71



THE AMIGA'S FIRST **VGA PC EMULATOR!**




KCS POWER PC BOARD FOR YOUR AMIGA

The best of both worlds in the space of one



Now Available with or without S **MS-Dos** See Below

Amiga 1500/2000/2500/3000 dapter + d 58 at the the 0



For

A500P version now ready and gives you total 2Mb Chip Ram. When ordering state which one you require.

HARD DISK

Most hard disks are supported with version 3.0. To be sure give us a ring.

The KCS Power PC Board adds 1Mb memory to your Amiga and a real time clock

Think how much 1Mb memory plus a clock costs Think how much MS-Dos/GW-Basic/Shell/Dos-Help costs

Which leaves the cost of an AMIGA/PC just

For so little outlay the Power PC Board turns your Amiga into an up and running powerful PC, with no hidden costs. The cheapest PC in the world?!

Run heavyweight professional PC software on your Amiga/PC



Microsoft flight simulator 4.0

WHITH WITHIN addin dellar digital distan

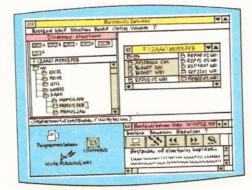
Available (Nov/91) will work from the full EGA colour palette. Both EGA and VGA will work on a standard TV or monitor and in most cases without using interlace.

PRICE

Including MS-DOS and on-board memory £219.95 Inc VAT/Carr.

Excluding MS-DOS but incl on-board memory £189.95 Inc VAT/Carr.

Version 3.0 of our software (Nov/91) comes with VGA colour and mono option. EGA/VGA will work on all standard Amigas irrespective of which chip set you have.



Microsoft windows

Some extra Goodies:

- FLICKER FREE FIXER in PC interlace mode. Will work
- with all Amigas. Software emulated.
 PROCESSOR SPEED can be slowed down from 100% to as low as 16%, so if you have never reached the highest level in a game, now is your chance. KCS PC-MOUSE driver will work with your Amiga mouse.
- PAUSE can be activated at any time during a game or program, allowing you to continue at your leisure.
- Excellent compatibility
- 704Kb memory in MGA/CGA mode
- 640Kb memory in EGA/VGA mode
- 200Kb extra memory ie: MS-DOS RAMDISK (reset proof)
- 1/2Mb extra FAST Ram plus 1/2Mb Ram Disk for normal Amiga use plus real time clock in all modes.
- All future upgrades are software driven
- Processor speed = 11MHz
- Video runs faster than most AT/286 computers
- Disk drive -Fitted in seconds and does not invalidate your guarantee
- Once fitted forget it Switch on computer you have Amiga. Reset and load PC disk and in seconds you have a PC. Reset and you have Amiga again.

VISA

Help-Line and excellent Back-up service



BITCON DEVICES LTD.

88 BEWICK ROAD, GATESHEAD, TYNE & WEAR, **NE8 1RS ENGLAND**

TEL: (091) 490 1919, HELPLINE: (091) 490 0202

FAX: (091) 490 1918

Adaptor for 1500/2000/3000
E74.95 Inc.

Compatibility is excellent but no-one can guarantee every single program available, therefore if your purchase depends on a particular program, please ask us first or send in a copy of the program. (With suitable S.A.E. if to be returned). Price subject to change without notice.

Wholly Developed And Produced In The Netherlands

Available from your local computer shop (If they haven't got it - Ask them why not!). Or direct from Bitcon Devices Ltd.

AMIGA

AT A GLANCE GUIDE

To help you find what you want quickly and easily, this is a cross-referenced list of all the products and subjects covered in this month's *Amiga Shopper*. The subjects covered in Amiga Answers are detailed on page 49; the many PD programs covered on page 154 are listed there. The page numbers given are for the first page of the article in which the product is mentioned.

Amiga Anewore

Amiga Answers	41
AmigaDOS	90
AMOS	110
Archivers	35
Assembly language	104
Beginners' Answers	
Boot disks	90
Bulletin boards	34
Buying advice	169
CDTV	15
Charts & Graphs	153
Code Conundrum	149
Comms	34
Competition	170
Desktop publishing	
DTP	77
Elan Performer 2.0	The state of the s
For sale	72
	148
Genesis	26
Graphics	22,26
Harlequin	22
KCS Power PC	143
Languages	101
Letters	13
MIDI	116
Modems	34
Music	116
NComm	36
NCommand	111
News	7
PC emulator	143
Power Scanner	77
Printers	82
Programming	104,133,151
Public domain	158
Reader ads	148
Samplers	31
Shareware	158
Stereo Master	31
Subscriptions	122
Talking Shop	13
Term 1.8	37
Touch Up	77
Trojan LightPen	28
TurboPrint	155
User groups	150
Video	72
Video Ease	75

Are there any products or subjects you'd like us to take a look at? Well, just drop a line to: Amiga Shopper.

30, Monmouth Street, Bath BA1 2BW.

WELCOME

his month we finally decided to take a good hard look at Commodore's Dynamic Total Vision – CDTV. One helluva name, of course, but is it really so visionary or does it just put the hype into hypermedia?

CDTV was designed as a machine to sit among the hi-fi rather than on the desktop; pitched firmly into the consumer electronics market. Commodore initially went to great lengths to literally distance the machine away from computers by insisting that CDTV should never be displayed next to them in high street stores. Because computers are, as we all know, horridly complex thingies which only boffins in anoraks buy, right? Not Mr Joseph Punter. No way. He has enough trouble with his video recorder.

But now the emphasis has changed. CDTV has recently been officially re-christened 'Amiga CDTV' and had £100 lopped off its price. Whether this is due to poor sales of CDTV or tremendous sales of the Amiga is hard to say. At any rate, CDTV is now officially what it was all along. A black box with an Amiga and CD-ROM drive inside, controlled by a neat infra-red hand-set.

Now, as far as software is concerned it's still early days. There's only a handful of titles that do justice to CDTV's capabilities. But what should we expect from future releases? After all, 650 Mb or so of storage on a single CD is probably just about enough space to fit every 'serious' piece of Amiga software ever released. Oh alright then, maybe two at the max. All that space alone should result in some useful disks in future – font catalogues, moving video clips and 24-bit image libraries just for starters. But it all rests on hardware sales to get the developers moving.

So let's hope the keyboards and disk-drives coming out for CDTV and the imminent A690 CD-ROM drive for the Amiga will sell in droves. Because interactive CD is the future.

Awy Stoner

Editor

PUBLIC DOMAIN

There are thousands of Amiga programs which are available for little more than the price of a disk. And many more which allow you to try the software free before you buy. Each month in Public Domain World we examine the best of these programs and explain how to get hold of them.

This month our new PD sampler Ian Wrigley scans through his latest batch to review:

- Filesearch a great err..file searching utility
- •PowerSnap a neat cut and paste screen grabber
- •Term1.8A a brilliant shareware comms program
- •DirWorks a powerful disk/file manager
- Plasma a fast and furious fractal generator
 AND THAT'S NOT ALL!... JUST TURN TO PAGE 158

AMIGA

SIXTEEN PAGES DEVOTED EXCLUSIVELY TO ANSWERING YOUR QUESTIONS

Every month in Amiga Answers our panel of experts answer more genuine reader questions than any other Amiga magazine. And for beginners our starter page will help you get to grips with your Amiga, and understand the other features in this month's issue.

We answer questions every month on Workbench • The CLI • Comms • Programming • DTP • Video • Business software and more.

THE ANSWERS START ON PAGE 41
BEGINNERS TURN TO PAGE 69

FOR A FULL LIST OF CONTENTS, TURN THE PAGE

Your guarantee of value

This magazine comes from Future Publishing, a company founded just seven years ago, but which now sells more computer magazines than any other publisher in Britain. We offer:

Better advice. Our titles are packed with tips, suggestions and explanatory features, written by the best in the business.

Stronger reviews. We have a cast-iron policy of editorial independence, and our reviews give clear buying recommendations.

Clearer design. You need solid information, and you need it fast. So our designers highlight key elements in the articles by using charts,

diagrams, summary boxes, annotated photographs and so on.

Greater relevance. At Future, editors operate under two golden rules:

Understand your readers' needs.

Satisfy them.

More reader interaction. We draw strongly on readers' contributions, resulting in the liveliest letters pages and the best reader tips. Buying one of our magazines is like joining a nationwide user group.

Better value for money. More pages, better quality: magazines you can trust.



The home of Britain's finest computer magazines:
Amiga Shopper • Amiga Format • Amiga Power

Public Domain Commodore Format
PCW Plus PC Plus
ST Format Your Sinclair Sega Power
Amstrad Action PC Answers PC Format
Mountain Biking UK Needlecraft Classic CD
Cycling Plus Photo Plus Total!

10 MARKET PLACE ST. ALBANS **HERTS AL3 5DG** TEL (0727) 56005/41396

LATEST VERSIONS OF AMIGA 500,1500 & 2000 STOC

THE GALLERY ARNDALE CENTRE LUTON, BEDS LU1 2PG TEL (0582) 457195/411281

LATEST VERSIONS AMIGA 500,1500 & 2000 STOCK 1 N

AMIGA STARTER PACK

Full Amiga 500 pack, WITHOUT Cartoon Classics, BUT WITH: 35 Programme Hobbyte PD Greats pack, including Virus Killers, the Best Star Trek and other top ten games, Arcade Classics, Board Classics, Best of the Utilities, Home pack including Word Processor/Spell Check, Spreadsheet, Database,

PHIS- IOYSTICK

1 MB AMIGA	£325
2 MB AMIGA	£375
With Philips 8833 Mk II Monitor + Leads	£524

ABSOLUTE BEGINNERS PACK

FULL AMIGA 500 PACK, PLUS: ANY 2 FROM: FLIP IT + MAGNOSE, THUNDERBIRDS OR MATCHED PAIRS

FUN SCHOOL 2 + 6 to 8 years, or 8+ years)

FUN SCHOOL 3 OR FUN SCHOOL 4 (specify under 5 years, 5 to 7 years, or 7+ years) 5 to 7 years, or 7+ years)

12 stunning UK educational games with beautiful pictures, exciting animation and music that help to develop number, word and other skills. Up to 6 skill levels. Conform to National Curriculum requirements.

HOBBYTE EDUCATIONAL PACK, featuring up to 12 'Learn while you play' s according to age grou

HOBBYTE 30 EASY CHILDREN'S GAMES, 10 disc pack inc; Train Set

PLUS: JOYSTICK + DELUXE PAINT II + 10 BLANK DISCS

1MB Amiga. Absolute Beginners s/w pack... With Philips 8833 Mk II Monitor + Leads ... £574

A500 PROFESSIONAL FAMILY PACK

FULL AMIGA 500 PACK

PLUS: Cartoon Classics includes Lemmings, The Simpsons, Captain Planet, Deluxe Paint III

PLUS: The Works Platinum, WP, Spreadsheet, Database PLUS: Their Finest Hour Flight Simulator AND Battlechess

OR ANY Fun School OR Digita Home Accounts PLUS: 10 Blank Discs, Disc Box, Mouse Mat, Dust Cover, Joystick +

15 disc Hobbyte PD Greats Pack (see 'The Lot')

1MB Amiga Pack £439 £628 1MB Amiga Pack PLUS Monitor

As above PLUS Star LC 200

£819 Colour Printer + Leads

O R D E R I N G TELESALES NO: (0727) 56005

Next day delivery for credit card orders placed before 4.00pm subject to availability. Alternatively send cheque, postal order, bankers draft or official order (PLCs, Education and Government bodies only) to; Dept. AS, Hobbyte Computer Centre, 10 Market Place, St. Albans, Herts AL3 5DG. Please allow 7 working days for cheque dearance. Subject to availability, despatch is normally within 24 hours of receipt of cleared payment. Prices are correct at time of going to press, however, we are sometimes forced to

change them, either up or down. Please check before ordering. DELIVERY CHARGES: UK Mainland (not Highlands)

Small comsumables & software items Other items, except lasers Laser printers

Despatched by post, please check charges when ordering Next day courier service, £10 per box Next day courier service, £17.50

Offshore and Highlands Normal rate plus £20 + VAT per box In addition we offer the following express services:

Saturday deliveries Normal rate plus £10 + VAT per box Normal rate plus £10 + VAT per box 7am to 9am next day Normal rate plus £5 + VAT per box Am next day

AMIGA GAMES PACKS

CARTOON CLASSICS Full Amiga 500 pack, PLUS: Lemmings, The Simpsons - Bart v The Space Captain Planet and the Planeteers, Deluxe Paint III

PLUS: Home pack including Word Processor/Spell Check, Spreadsheet Database, Virus Killer

£345 £399 1MB AMIGA. 2MB AMIGA CARTOON CLASSICS S/W Games only..... 1 MB with Philips 8833 Mk II Monitor + Leads.

AMIGA FIRST STEPS CLASS OF THE 90'S PACK

FULL AMIGA 500 PACK, PLUS: A501 512K RAM exponsion Lets Spell at Home, Music Mouse, Prowrite WP, InfoFile spreadsheet, Deluxe Paint II, Deluxe Print, Music Mouse, LOGO, Talking Turtle, BBC Emulator, 5 BBC programmes, 10 discs, DOs and DON'Ts poster, Resource File, In Pack Video, NAPE Booklet.**PLUS:HOBBYTE EDUCATIONAL PACK**, featuring up to 12 'Learn while you play' games (varies according to age group)
HOBBYTE 30 EASY CHILDREN'S GAMES, 10 disc pack

Train Set Game, Flashbier. PLUS JOYSTICK 1MB AMIGA £499 £29 2MB AMIGA DP III instead of DP II ADD ... £648 With Philips 8833 Mk II Monitor + Leads £149 First Steps Software Upgrade Pack ...

* SOFTWARE *

ALL LATEST GAMES AVAILABLE AT BEST PRICES: EG.

Hobbyte Price £10.29 Hobbyte Price £12.89 Hobbyte Price £16.19 Hobbyte Price £16.79 Hobbyte Price £19.39 Hobbyte Price £20.09 RRP £15.99 RRP £19.99 RRP £24.99 RRP £25.99 RRP £29.99 RRP £30.99

• ALL OTHER GAMES TITLES 35% OFF •

£4 SOFTWARE SPECIALS: Phone for our latest list of £4 TITLES.

Current list includes: Carrier Command Flight Sim, Back to the

Future III, Fantavision Painting package, Colossus Chess, Sim City,

Fast Break Basketball, Toobin' Water Sports Sim + LOTS MORE

THIS MONTH'S RAPGAINS

Deluxe Paint III	£79.99	£39.99
Platinum Works	£89.99	£49.99
Amos	£49.99	£29.99
Fun School 4	£24.99	£14.99
Sim City + Populus	£29.99	£12.99

HOBBYTE EXCLUSIVE

Hobbyte 52 MB, A590 Hard Drive for Amiga 500 Reviewed 'BEST BUY' by Amiga Computing Dec '91 £399 INC P+P extra 2 MB RAM £70

A3000 - NEW PACK

DETAILS JUST RELEASED

A3000 25/100 WITH 6 MB RAM, SCALA, D PAINT IV, AMIGA VISION £2795+VAT

CBM CDTV

WITH FREE LEMMINGS, HUTCHISONS ENCYCLOPEDIA, WELCOME DISK AND DISK CADDY£449

ALL CDTV TITLES AT 25% OFF

FULL RANGE OF ACCESSORIES AND TITLES AVAILABLE

NO DEPOSIT CREDIT FACILITIES (UK mainland)

Credit terms at 34.8% APR (variable) can be arranged for puchases over £150, subject to status. Competitive leasing schemes are also available for businesses, including sole traders and partnerships. Just telephone for written details and

GOLDSTAR TV/MONITOR

£199 £199

AMIGA THE LOT!! EVERYTHING YOU COULD EVER NEED!!
CARTOON CLASSICS GAMES PACK AS LEFT, PLUS: 10 GREAT INDIVIDUALLY PACKAGED GAMES

previous RRPs £19.99-£39.99 each, phone to choose from current list of 15, or eave it to us! Children's games available.

35 Programme Hobbyte PD Greats pack, including Virus Killers, the BEST Stor Trek Computer Conflict, Breakout and construction Kit, Blizzard and other games, Arcade Classics, Board Classics, Shoot-em-Up Classics, Best of the Utilities, Home pack including Word Processor/Spell Check, Spreadsheet, Database

DUST COVER, 10 BLANK DISCS, DISC BOX, MOUSE MAT, MICROSWITCH TURBO JOYSTICK

1MB AMIGA 2MR AMIGA £588 With Philips 8833 Mk II Monitor + Leads.

AMIGA 1500/2000

Full UK spec. latest version with 1MB RAM, mouse, expansion as B2000, manuals and operating discs, including Workbench V2, Hard disc configurations include the high performance GVP Ilcontroller + RAM card, expandable to 8MB. Fast reliable Quantum drives only are used. All systems include 35 Programme Hobbyte PD Greats Pack including Virus Killers, the BEST Star Trek, Computer Conflict, Breakout and construction Kit Blizzard and other games, Arcade Classics, Board Classics, Shootem-Up Classics, Best of Utilities, Home Pack including Word Processor/Spell Check, Spreadsheet, Database.

AVAILABLE WITH OR WITHOUT THE A1500 SOFTWARE PACK including The Works, Platinum database, WP, Spreadsheet, Deluxe Paint III, PLUS EITHER: Sim City, Populous, Their Finest Hour, Battlechess, AZ of Computer Jargon, 'Get the most out of your Amiga', OR: Puznik, Toki, Digita Home Accounts, Amiga Book

With A1500 Without A1500

5

ш

11

HUI

	2011Mate Lack	Juli Wale I d
DUAL DRIVE	545 or 379*	595
DD + GVP + 20 MB HD	699	759
DD + GVP + 52 MB HD	845	895
DD + GVP + 52 MB + 2MB	RAM 915 or 799*	
DD + GVP + 105 MB HD	999	1039
DD + GVP +105 MB +4ME	3 RAM 1099	1139

EXTRA RAM (FITTED IF REQUIRED) £70 PER2MB

SPECIAL MONITOR DEALS WITH A1500/2000 Philips 8833/CBM Colour Monitor and leads.

High Res Colour Monitor CBM 1950 and flicker fixer ADD \$545 * These prices when you trade in your ownold A500.

Additional trade in allowances for most A500 peripherals. Trade-ins available on other configurations. **PHONE FOR DETAILS**

EXTRAS inc VAT	
Star LC200 colour printer with leads	£179
Star LC24-200 colour printer with leads	£269
Citizen Swift 9 pin colour printer with leads	£179
Citizen Swift 24e pin colour printer with leads	£279
Citizen Swift 224 colour printer	£239
Citizen Swift 224 colour printer	£229
Second external 3.5" drive with daisychain through port and disable switch.	£47
A501 The Official CBM 512K RAM exp.	£39
512K RAM Expansion + Clock	£29
512K RAM Expansion + Clock 1MB RAM Expansion for Amiga 500 Plus	£55
GVP A500 52 MB HD+2MB	.£439
AT once AT Emulator for A500	£199
A590 20MB Hard drive	£264
A590 20MB Hard drive + extra 2MB	£319
A590 52MB Hard drive	£399
10 blank discs 100% guaranteed with PIN no in box	£6.99
50 blank discs 100% guaranteed with PIN no	£16.99
Supra A500 RX 8MB RAM expansion, populated to 2MB	£199
G2 Genlock for 2000/1500 A2300 internal genlock for 2000/1500 A2088 XT Bridge Board, 640K, MS DOS 3.3 + 5.25" drive, for 2000/1500	.£670
A2300 internal genlock for 2000/1500	£99
A2088 XT Bridge Board, 640K, MS DOS 3.3 + 5.25" drive, for 2000/1500	£119
2286 AT Bridge Board	£349
A2058 8MB RAM exp board, populated to 2MB, for 2000/1500	.£199
8UP 8MB RAM exp board, pop to 8MB for 2000/1500	£399
A2630 68030 card, populated to 2MB for 2000/1500	£999
Microway Flicker Fixer for 2000/1500	£125
GVP/20MB Quantum HD (for A2000/1500 takes up to 8MB RAM)	
GVP/52MB Quantum HD (for A2000/1500 takes up to 8MB RAM)	£329
GVP/100MB Quantum HD (for A2000/1500 takes up to 8MB RAM) C8M 1950 Monitor + Microway Flicker Fixer	£449
Com 1730 molilior + microwdy riickel rixel	£569

COMMODORE PREMIER DEALER

pport. All Amigas full UK versions.

NS DETES SS

AMIGA SHOPPER Issue 11 March 1992

Editor: Andy Storer **Deputy Editor: Cliff Ramshaw** Layout Sub-Editor: Diana Taylor **Production Editor: Alison Harper** Consultant Editors: Jeff Walker, Mark Smiddy, Phil South Contributors: Jason Holborn, Paul Andreas Overaa, Jolyon Ralph, Gary Whiteley, Dean Cracknell, Mick Draycott, Phil Harris, Ian Wrigley

Guest Composer: Benjamin Britten Ad Manager: Margaret Clarke Senior Ad Sales Executive: **Shaun Lancaster**

Ad Sales Executive: Fran Clark **Production:** Tracy O'Donnell Illustrations: Kev Sutherland, Jolyon Webb

Cover illustration: Maff Evans **Production Technicians:** Simon Windsor, Chris Stocker,

Jerome Clough

Assistant Publisher: **Stuart Anderton**

Circulation Director: Sue Hartley Promotions Manager:

Michele Harris

Group Publishing Director: **Greg Ingham**

Printed by Thamesmouth Printing News Trade Distribution -UK: Future Publishing 0225 442244 Worldwide: MMC Ltd 0483 211678

This magazine is copyright © 1992 Future Publishing Ltd. No part of this magazine may be reproduced without written permission. We welcome contributions for publication but regret that we cannot return any submissions. Any correspondence will be considered for publication unless specifically stated otherwise.

Editorial

30 Monmouth Street. Bath BA1 2BW

Tel: 0225 442244 Fax: 0225 446019

E-mail: amshopper @cix.compulink

Advertising

Rayner House, 23 Higher Hillgate, Stockport SK1 3ER

Tel: 061-474 7333 Fax: 061-476 3002

Subscriptions

The Old Barn, Somerton TA11 7PY Tel: 0458 74011

News

Three brand new Amigas, a 386SX Bridgeboard and the A690 CD-ROM drive are all waiting in the wings

Talking Shop

Amiga Shopper's Editor replies to your letters

Harlequin

24-bit colour boards are arriving thick and fast but there are 16.7 million reasons why this is one of the best

Genesis

Creating detailed fractal worlds has never been easier

Brave new whirls



Hypermedia or just plain old hype? Black beauty or white elephant? Shopper spins the top disks through Commodore's CDTV and asks whether it has a future as a machine for the serious user

Writing with light

Does a lightpen make grappling with graphics easier?

Stereo Master

Shopper sounds out the latest MIDI sampler

The world of Comms

Find out why and how you can benefit from going on-line with the first installment of our new Comms series

Amiga Answers

How to stop hair loss the easy way! You need never have a problem again once you've read these sixteen pages of expert advice from our unrivalled panel of cognocenti



Perfect Printing

Don't be perplexed by your Printer Preference panel any longer. This six-page special tells you all you need to know to get the most from your printer

Beginners' Answers If you're new to the Amiga, this is the place to start

69

Video

13

22

26

28

31

34

41

90

104

110

How to get good grabs with a digitiser - Plus NewTek's Elan Performer 2.0 - the best presentation package yet?

Desktop publishing

News of a top-notch low-cost hand scanner

AmigaDOS

How to create your own custom boot disks

Languages: Assembler

Just how low can you go to program efficiently?

The AMOS column

AMOS TOME laid bare, easy sprite positioning and Oasis' NCOMMAND extension disk - all reviewed and rated.

Mastering MIDI

116

How to get your MIDI codes under complete control

Programming

133

Learn to program like the professionals with our brand new beginners' guide

UK User Groups

150


151

Get in touch with other Amiganauts in your area

Code Conundrum

Win yourself £50 with a little cunning coding!





Big Blue Amigas

The days of PC emulators with 4 colour CGA graphics are over. KCS's new Power PC board is the first to handle VGA - but is it worth buying?

Charts and Graphs

153

Is this low-cost package essential for business users?

Turbo Printing

155

158

How to get even more control over your printer!

Public Domain World

Turn here for all the latest PD and shareware releases

Buying advice

169

Follow our simple rules for hassle-free buying

Win a CDTV!

It might cost ordinary mortals £500 but thanks to Merlin Express you can get your hands on one for free!

ANNOUNGING THE



Wembley Exhibition Centre May 15 – 17

Seminars • New products
Amazing bargains

DETAILS ON PAGE 125

You'll save serious money

Three New Amigas Waiting in the

ndustry sources close to
Commodore US have
revealed plans for as many as
three new Amigas. The
rumours suggest that the A500
Plus marks only the beginning
of a radical re-structuring of the
Amiga line-up.

The additions to the range are the A300, a cut down version of the A500, now no longer in production; the A800, a mid-range machine with increased processing power; and the A4000, due to snatch the crown from the A3000 as king of the Amigas. All are due for release within the next 18 months.

News of the first of these was leaked some time ago, causing uproar amongst developers at the time. Amiga Shopper can now state that the machine will not be a console-based Amiga as some have suggested, but a fully fledged computer. It will have 0.5Mb of RAM, but will come without a numeric keyboard and with limited expansion possibilities. Some sources suggest the machine will be unexpandable, perhaps even without a keyboard or with an infra-red controller as used with CDTV. It seems more likely, however, that the machine is intended to fill the gap left by the 0.5Mb A500, but at an even more attractive price. As such, it is almost certain that it will retain a

keyboard and at least some possibility of expansion.

The price is expected to be some way under £300. In the current economic climate a cheaper Amiga seems an attractive proposition. It's likely that Commodore hope the machine will compete with the more limited console systems not only is there a wealth of excellent games software already available for the Amiga, but the more interactive nature of a computer gives it far more educational and creative potential.

The A800 is rumoured to be an Amiga based on the faster, more powerful Motorola 68020 processor. It is expected to come with 16-bit, CD quality sound as standard, and may well be with us by the end of the year. Some sources suggest that it will be bundled with a hard drive and monitor.

Many have seen the launch of the A500 Plus as creating an imbalance in the Amiga range, with the B2000 and A1500 uncomfortably sandwiched between it and the A3000. The A800 would provide an attractive mid-range solution.

Finally, the A4000 is

said to be the forthcoming top-of-the-range Amiga, based on the brand-new Motorola 68040 processor. Other goodies include 16-bit sound as standard and, most interestingly, 24-bit graphics, bringing the machine into direct competition with professional workstations such as those produced by Sun and Apollo.

Wings

THE RISC BUSINESS

Commodore has stated that it intends to continue development on the Amiga range, and the A4000 is just one of the possible high-end Amigas that may be appearing in the future.

Rumours are still circulating of a RISC-based Amiga, providing yet

Launched in May 1990, the A3000 is currently top of the Amiga range. How long will it stay there? 1993 could well be the year of the A4000

more processing power.

Meanwhile, more down-to-earth Amiga users can only wait and hope that the advantages of Commodoreapproved 16-bit sound and 24-bit graphics will filter down to their machines.

Educational package materialises from Lander Software

Our hero, armed with nothing more than a death-spitting helicopter, braves the horrors of the subterranean world in an effort to become a man of letters



Scotland-based educational software house Lander Software (formerly Scetlander Software) has released a new package by the name of Spellbound!

The package is intended to develop logic, memory and spelling skills. Unlike the company's previous releases (Henrietta's Book Of Spells and Hooray For Henrietta), this one takes much more of an arcade game approach, and as a consequence should also be useful for improving 'spatial awareness, judgement, tenacity and co-ordination'.

The idea behind the game is that the player must defeat the evil Professor Grime by obtaining five keys, hidden throughout five different games, to a secret room. The keys are obtained by the player collecting letters and words.

Spellbound! costs £25.99 and is available directly from Lander Software on = 041 357 1659.



All you need (except for an Amiga and a synthesiser) to get connected to the wonderful world of MIDI

New MIDI Interface

Novice MIDI musicians will be eager to hear of the latest pack from TecnoPlus. It consists of a MIDI interface with leads and *Music X Junior*, a beginners' sequencing program.

The MIDI interface has one input port, two output ports and a port which can act either as a through port or a third output port. It also includes a

serial pass-through so that further serial devices can be used in conjunction with it. The package costs £39.95. For more information, contact TecnoPlus on \bigcirc 0604 768711.

24-Bit Graphics For Less Than £500

True colour images are now available for anyone with Checkmate Digital's announcement that it is to be the distributor of a Avideo, a French-made 24-bit graphics display board costing under £500.

The board gives a full overscan broadcast quality PAL resolution of 768x580 pixels, with a palette of over 16 million colours.

What differentiates Avideo from other 24-bit boards, aside from the price, is the fact that it fits into the Amiga's Denise socket. This means that it directly interfaces with the Agnus chip. Consequently the blitter can access the frame buffer. providing a full screen update in under four 50ths of a second. Realtime 24-bit animation is now a viable option.


Animation possibilities are further enhanced by the board's ability to split its frame buffer into two 12-bit buffers. In this way, data can be written to one screen (with a palette of 4096 colours) while the other is being displayed, thus eliminating flicker.

The board will work with any

Amiga, although standard A500s will require a modification to enable the board's video connector to be accessible to a monitor. This video output overrides the Amiga's standard output. The normal Workbench screen is overlayed on the 24-bit screen as if it were genlocked.

At the moment, the board is available for £450. It can be bought bundled with TVPaint, the acclaimed 24-bit paint program, for £599, although it should be borne in mind that TVPaint requires 4Mb of RAM and a 68030 processor to run. Users of humbler systems will be pleased to learn that a version of Image Professional, the paint package supplied with the HAM-E graphics board, is under development. Furthermore, any software packages currently available which support 24-bit graphics will work with the board without problems.

A 12-bit version of the board, giving a display of 4096 colours at the same PAL resolution, is also available for £229, and it is this which Checkmate Digital reckons will become a mass-market device. For more information contact Checkmate Digital on ☎ 071 923



Images with the clarity and breadth of colour (yes, we know you can't see the colour here) of this one are now within the grasp of the A500 owner with £450)

AMIGAS AID ART EDUCATION

A consignment of 105 Amigas has been purchased by the Birmingham Local Education Authority for use in the 80 secondary schools under its jurisdiction. The Amigas have been distributed amongst the schools for evaluation purposes; the idea being that any who find the computers suitable will purchase further models themselves.

The computers - Amiga 500s with 1Mb and colour monitors - have been equally divided between art and music departments. They are being used with Electronic Arts' Deluxe Paint III and Dr T's MRS music package.

Although many of the teachers in art and design departments are familiar with the Amiga and its graphics abilities, the possibilities that it offers in the area of music are at the moment less generally understood. In an effort to overcome this, the Joseph Chamberlain sixth form college has set up a music technology centre. The centre is funded by the Local Education Authority and the Technical Vocational Education Initiative, and has been given support from Commodore in the form of four Amiga 2000s. Roland, the synthesiser manufacturer, has also done its bit by loaning the centre a number of keyboards, sound modules and loud speakers.

In return, Commodore will receive case study data from the centre to help it develop its range in support of musical applications, and in particular the national curreiculum for music. Although the national curriculum as yet has no requirement for music technology, draft statutory orders for music suggests that music technology should be taught to all children. Commodore obviously sees this as a potentially lucrative market, and intends to capitilise on it. With Birmingham's Local Education Authority being the largest in the country since the demise of the ILEA, Commodore has already achieved a significant foothold.

Cats Eyes

and he's costing the whole industry thousands."

But its not quite as straightforward as all that. One Consumer

Advice official (who prefers to remain anonymous) told Amiga Shopper of his dissatisfaction with the software industry. "We are funded by local authorities," he told us, "and that means community charge payers are funding what is essentially the software houses' problem. Pirates are discovered operating from private houses all over England. Pinning down the culprit is one thing, but local people end up footing the bill."

As the argument becomes more involved daily, rumours of a new system called CATS are starting to appear. We gather the acronym stands for "Computerised **Automatic Tracking of Software**" and it seems the system (which is undergoing trials now) may bode

the final end of mass piracy as we know it. Rumour suggests that CATS is a system by which any item of disc, cartridge, CD or tape-based software can be traced from the moment it leaves the software house, through duplication and distribution and eventually (we assume) into the hands of its new

In one fell swoop, CATS seems to remove the opportunity to illegitimately copy titles at any stage, or at least make it very difficult; once a CATS protected copy is retrieved by officials, it can be tracked back to its source in seconds. (It's a bit like following the branch of a tree back to its

roots.) It is patently obvious though that the system cannot stamp out school yard swapping this can be combated by conventional protection. CATS targets the original culprit and by legally plugging the leak, a flood is effectively prevented.

Details of how the system works at point of sale were not available at time of going to press, although this reporter feels there may be some "Big Brother" animosity felt among some users. Nevertheless, the prevention of piracy means software will become cheaper eventually, and that's good news for everyone.

oftware piracy - or theft

as its known in law - is

more rife than ever. This

has led to some software

houses taking strong measures

On the other side of the coin

though, FAST are making an increasing number of "busts" aided

"The Armchair Wizard" an

by local councils.

such as fitting "dongles" (electronic

protection) to their titles; but many

more have gone broke because of it.

by the Consumer Advice Centres run

As Amiga Shopper went to press, a software thief known as

unemployed man in his 20s received

comments an insider, "he can make

that sort of money back in a week -

a heavy fine amounting to several

hundred pounds including court

costs. "It's not nearly enough,"

The Digita range...

Home Accounts 2®

An advanced version of Home Accounts, which is limited only by the capacity of your computer. Sophisticated reporting with graphics, and special options such as VAT and loan calculation facilities. Equally suitable for businesses, clubs and charities (ST and Amiga). £54.99





Home Accounts

Ideal for home users who want a simple low-cost way to plan and manage home finances. £29.99

DGCalc

This fast, simple spreadsheet includes many advanced features, including a windowing facility, so that you can look at different parts of the spreadsheet at the same time. £39.99



Mailshot Plus

If you ever need to send out mailings or print labels, this program is for you. Animated labels appear on-screen as a continuous sheet, allowing you to scroll backwards and forwards. You can search, sort and detect duplicate labels, print side by side and much more. £49.99



If you're looking for fast access to information, and the ability to create customised reports, then this relational database is for you (ST). £49.99





Day-By-Day

An excellent way to get organised. You'll be reminded of birthdays, meetings and appointments. It includes month/week/day planners and automatic reminders of overdue events. £29.99

Personal Tax Planner

Plan your own tax with ease. This simple program will calculate your income tax liability, allowing you to perform instant 'what-if' calculations and produce pertinent facts about your tax position. A professional version is also available for accountants and financial advisers. £49.99



type

Transform your computer into a typewriter. Because text is printed instantly, you can line up your form, press return and space a few times to move to the correct place, and then start typing. Ideal for filling in forms and envelopes. £39.99

System 3

A suite of programs which perform all the basic functions for a small business. They may be used independently or integrated and include Cashflow Controller, Stock Control and Invoicing and Statements. £59.99

Like System 3, but with extended capacity for customer accounts and stock items

£79.99





Cashbook Controller

Take the drudgery out of book keeping as this program will replace your cash and petty cash books. In addition to recording cash, bank and VAT transactions, you can enter credit sales and purchases, and for all these entries the program will automatically complete double entry routines, to ensure

your records are always in balance. £59.99

Final Accounts

Using the information created with Cashbook Controller, this program will produce a complete set of accounts, including Trial Balance, Trading and Profit and Loss Account, Balance Sheet, as well as useful accounting ratios. £39.99



Cashbook Combo

A money-saving combination pack containing Cashbook Controller and Final Accounts. £79.99

The graphical nature of Wordworth makes producing documents faster and easier. With the enhanced printing fonts, Collins Spelling Checker and Thesaurus, no othe word processor comes close (Amiga). £129.99

The Digita range is available for Commodore Amiga, Atari ST and IBM PC unless stated otherwise, and every program comes with a seven day money-back guarantee.

The only way to really appreciate Digita software is to use it. Phone 0395 270273 for more information, or write to Digita, FREEPOST, Exmouth EX8 2YZ. All prices include VAT, postage and packaging.



software thats right®

The Digita range is available to the trade through Columbus, Gem, HB Marketing, IBD, Lazer, Leisuresoft, Precision and SDL.

Shopper Show Set

HOLD ON TO your hats, folks, because the Amiga Shopper Show is on its way, and it's going to be the place to be for anyone serious about their Amiga.

All of the big name exhibitors will be there, and some exciting new launches (which they won't let us tell you about yet!) are promised. In addition, there'll be bargains galore, from floppy disks to 24-bit graphics systems. Light relief comes in the form of a games arcade.

The show looks set to be a biggie, with 50% of the World Of Commodore exhibitors having already booked space in the first two weeks of the new year. Companies scheduled to be there include HiSoft, Silica Systems, Gasteiner, and Care Electronics.

The show will be taking place in Wembley on the 15 to 17 May. The ticket hotline is ☎ 051 356 5085. Companies interested in exhibiting should contact Mike Jennings on ☎ 0225 442244.

New version of PageStream shipping

At last, version 2.2 of Soft-Logik's PageStream DTP package is on sale. Enhancements to the package include driver support of more printers. Plotters are now also supported. The package's look and feel has been altered to fit in with Workbench 2, and it includes a faster displaying font/dialog box. Also, improved Type 1 extended character set support.

Support is provided for Soft-Logik's yet to be released HotLinks program. This will enable data to be readily exchanged between PageStream and other programs. For instance, a file connected to PageStream via HotLinks can be edited independently and the changes updated within PageStream.

PageStream 2.2 costs £199, and is distributed by HB Marketing (0753 686000) and SDL (= 081 309 1111). Users of version 2.0 or 2.1 can obtain a free upgrade; users of earlier versions will have to pay £67. All

Printer becomes a flexible friend

A number of new products from Care Electronics could be set to take the edge off those printer blues.

Firstly, there is an upgraded version of Flexidump, the popular printing program for colour printers. The new version can print posters by automatically splitting large images into sections of A4 sheets and printing them one after another. Gamma correction is also included, to help get the best out of colour mixes. The new version costs the same as the old, £39.95; an upgrade for existing owners is available for £11.75

Care Electronics has also released Flexijet, a version of Flexidump suitable for the growing range of bubble-jet printers. The program will provide dumps at a resolution of 360 dots per inch, and includes an auto-colour separation feature. Flexijet costs £49.95.


Also new is the Care Colour Kit. This provides a clever solution to producing colour output from mono printers. Three colour ribbons are supplied which, when used in conjunction with the printer's black ribbon, are used in a series of passes to provide full colour images. The package comes with software based on the Flexidump program. It costs £39.95. Care Electronics can be contacted on a 0923 672102.

Accelerator and networker re-vamped

The Fusion Forty accelerator board has had a heavy price reduction and been taken on by Analog Electronics for UK distribution.

The board, by Canadian firm RCS, was the first 68040 accelerator upgrade for the Amiga. It

sports a Motorola 68040 running at 28MHz with a 4K data and a 4K instruction cache, along with 4Mb of 32-bit RAM. At the new price of £1395, it is hoped that the board will achieve a significant share of the accelerator market.



Competition. This is Virus by Mark Bleakwell and Martin Nugent, and is featured on the video Animation '91

Animation Winners on a Screen Near You

New hard drives launched

Hard drive manufacturer Expansion Systems has released a new line of Dataflyer hard disk drives and controllers for the Amiga.

Unlike the company's previous models, which used the industry standard SCSI interface, these new models accept the IDE and AT hard drives commonly used with IBMs. These drives are cheaper than their SCSI counterparts, and are also claimed to be faster. For the those who choose to sit on the fence, versions of the controller cards are available which accept both SCSI and IDE drives.

Formatting software is provided, as is an interleave optimizer and a game switch. The drives are compatible with AMAXII, the Apple Mac emulator. All of the cards accept the Dataflyer RAM cards which plug on to the controller card and provide up to 8Mb of expansion RAM.

Typical prices are £199.95 for an A500 IDE controller (in a case) and £99.95 for an A2000 IDE controller (slots into an expansion slot). An A500 IDE/SCSI controller costs £259.95; with the A2000 version costing £179.95. An unpopulated RAM card costs £149.95.

Hard Cache Sales is a distributor to the trade, and can be contacted on = 071 704 1614.

Analog Electronics has also rereleased Hydra Systems' Amiganet networking system. Amiganet originally appeared two years ago but was withdrawn because of legal problems over its software. The software has now been totally rewritten, and is included with the hardware and all relevant cables for £395 for the A2000 version, or £295 for the A500 version. It may seem expensive for a single network node, but Amiganet does work on a multi-server basis: each node in the network requires Amiganet and nothing more, rather than one Amiga requiring a dedicated server system. Analog Electronics ≈ 0203 471111.

he video, Animation '91, contains 38 animations in all, including the winners in each of the three categories. The categories were commercial, noncommercial and an Eric Schwartz Award. The latter went to, wait for it, Eric Schwartz for his outstanding contribution to Amiga animation, in particular The Dating Game, Anti Lemmin' Demo and ATF Agility.

The commercial category was won by Ken Blakely with The Fly. A Harlequin 1500, donated by Keybonus, went to Paul Franklin for his Mondo Data Phage animation. A host of runners up also received prizes, donated by Checkmate Digital, Electrocraft, Electronic Arts, Future Publishing (that's us!), Intac Data Systems, Interactive Publishing, Marcam and Tecsoft.

The entries were judged by a panel of three: John Butler of Scope Picture Productions; Jessica Langford, originator of the Edinburgh Film Trust Animation Workshop; and Jack Shea, senior lecturer in Film and Television at Napier College, Edinburgh.

Martin Lowe of Amiga Centre Scotland congratulated the judges on their 'skill and judgement to ensure a fair allocation of winners'. He went on to thank the companies who donated prizes, and to commend the 'originality and technical quality of many of the animations'.

Animation '91, is available for £15 from Amiga Centre Scotland ☎ 031 557 4242.

GERMAN GENLOCK JOINS THE FRAY

GERMAN-BASED COMPANY Electronic design has launched a new genlock, called the Sirius

Compatible with all Amigas, the Sirius Genlock includes a colour splitter for use with digitisers such as Digiview. Another feature is key invert, by which means the Amiga background, over which the video image is normally displayed, becomes the foreground of the image and all other portions of the Amiga display are covered by the video image.

The unit is available in two versions. One, costing £349.99, uses PAL composite video for input create some seriously good videos and output. The other gives the

option of S-VHS input and output, and costs £449.99. The Sirius Genlock is produced by Electronic Design on # 010 49 2262 6446. It is marketed in this country by Genlock Ltd 2 0257 472887.

> **MAKING THE NEWS?** Make the call: 0225 442244

New CD Drive and Bridgeboard Ready

THE LONG-AWAITED A690 CD ROM drive is now in the UK and should be shipping by the end of March.

The device plugs into an A500's side expansion port and gives all the facilities of a CDTV. The cost should be just under £300. In addition to turning an Amiga into a CDTV, the A690 can be used as a CD-ROM drive. It conforms to the ISO 9660 standard, meaning that the discs have the same structure and use the same data format as those used by IBM PC and Mac CD ROMs, and can, in theory, read discs designed for those machines.

Obviously, programs written for one machine will not

work on another, but the sharing of data is a possibility. Already, the CDTV titles King James' Bible and the Complete Works Of Shakespeare can be used on an MS-DOSbased PC. Once a few enterprising companies have developed data conversion software, the Mac and PC world will provide the Amiga user with a wealth of CD software in addition to the available CDTV titles.

Rumours are also circulating about a new Commodore PC bridgeboard, ready and waiting in the UK. The board is based on the Intel 386SX processor, and should sell at around £400. The 386SX is a more powerful chip than the 286 used in Commodore's old AT bridge-board, and it offers better memory management and multi-tasking. Not only is the board more powerful, but it's also cheaper than the older 286 bridgeboard. Disappointingly, the only graphics adaptor supplied is the outdated CGA standard.

Amiga offers succour to dyslexics

A new software package from Sally Systems looks set to offer relief to dyslexic children in the classroom.


Dyspell was developed by Max Lipman, whose dyslexic son was doing badly at school. After a term of private tuition, Lipman's son returned to school and became top of the class. Lipman concluded that there was no problem with his son's ability, and that dyslexia is a surmountable impediment.

Observing the tutor with his son provided Lipman with the information he needed to create his system. He noticed that 'a lot of the exercises involved seeing something with the eye and then doing something mechanical with the hand so that the connections were forced to be made'. He reasoned that many of these exercises could be dealt with by a machine, leaving a teacher free to deal with those aspects of tuition requiring a more personal approach.

Lipman chose the Amiga to develop his system on because of its low price, and its graphics and speech abilities.

Dyspell has a backgroud theme of three different historical periods: medieval, machine age and the future. It helps the child improve spelling and reading skills, although a future version is intended to deal with sequencing problems. With dyslexics accounting for up to 10% of the nation's school children, Dyspell is doubtless a valuable system.

Sally Systems markets the package along with a 1Mb A500, a 20Mb hard disk, a monitor, an MPS-1270 printer and a monitor stand, together with the Class of the 90s software pack, for £1750.75. Alternatively, the software



Splash out on a Sirius genlock and

DIARY DATES

February 8: All Formats Computer Fair. Northumbria Centre, Washington. # 0225 868100.

February 14-16: 16 Bit Computer show. Wembley Exhibition Centre. London. Westminster Exhibitions ☎ 081 549 3444.

February 23: All Formats Computer Fair. National Motorcycle Museum, Solihull. # 0225 868100.

March 8: All Formats Computer Fair. City Hall, Candleriggs, Glasgow. ☎ 0225 868100.

March 14: All Formats Computer Fair. Horticultural Hall, Westminster. ₹ 0225 868100

May 15-17: Amiga Shopper Show. Wembley, London. ≈ 051 356 5085.

IN BRIEF

AMIGANS TAKE POLAROIDS

Graphic artists needing to produce colour slides will be pleased to learn that the Polaroid CI-3000 Digital Palette is now compatible with the Amiga.

Plugging into the Amiga's parallel port, the CI-3000 exposes digital computer images on to instant or conventional 35mm slides with a resolution of over 2.000 lines and with up to 16.7 million colours. The software that provides the interface is ASDG's Art Department Professional. together with a software driver module.

Art Department Professional 2 costs £211.50: the interface module for the CI-3000 costs £129.95. Both are available from HB Marketing = 0753 686000. The CI-3000 itself costs £4641.25 from Polaroid UK = 0727 59191. The price includes 12 rolls of instant and 12 rolls of conventional film.

PRICES SLASHED ACROSS **ICD RANGE**

American hardware manufacturer ICD has announced sweeping price cuts across its range.


Apparently, the company motto is: "ICD offers the best product, at the best price, with the best support." President of ICD, Thomas Harker, felt that two out of three was not good enough.

Power Computing, UK distributors of ICD products, has adjusted its prices accordingly. Reductions of note are the Novia 20i and 40i internal hard drives. down to £199 and £325 respectively, and the Flicker Free Video card down to £199.

ICD is on = 010 1 815 968 2228; Power Computing is on **= 0234 843 388.**

PROTEXT 5.5

You won't be lost for words".



"it's bloody brilliant"

"one hell of a performer"

"if you need a professional word processor Protext is perfect"

"nothing else available comes close"

PRICES (including VAT and delivery)

For Commodore Amiga, Atari ST or TT. Protext 5.5 Upgrade from 5.0 to 5.5

French or German spelling dictionary

Price: £85+VAT, upgrade from v1.1 £30+VAT.

New version of Prodata now with pull-down

automatic record numbering, merge database,

fields in any order, 2-across label printing. Full

instantaneous filtering, prologue form, edit

menus, mouse or keyboard operation,

PRODATA 1.2

details available from Arnor.

Upgrade from 4.2/4.3 to 5.5 £60 Please return your original disks when upgrading When upgrading please return any extra spell checking dictionaries for a free update to the revised version.

A Both Protext 5.5 and Prodata require 1Mb of memory





ST FORMAT

COMPUTER SHOPPER

AMIGA COMPUTING

ST APPLICATIONS

... with Protext 5.5 because the pop-up thesaurus will provide you with inspiration whenever you need it. With words provided by Collins the thesaurus has 43,000 main entries and 827,000 responses!

Protext 5.5 introduces enhanced text formatting options. Automatic hyphenation lets you produce a well-spaced page layout without the bother of manually putting in soft hyphens. Protext determines the correct hyphenation points by algorithms and look-up tables. Elimination of widows and orphans is also provided. You will no longer need to worry about those infuriating single lines at the top or bottom of pages. Protext formats the text to avoid these as you edit the text. Extra blank lines at the top of a page can be suppressed.

New document analysis features provide a wealth of information about your text. You can examine a list of all the words used - alphabetically or by the number of occurrences. Other statistics shown include average word length, average sentence length and a table of the number of lines on each page.

Plus many more improvements . . .

- Enhanced file selector with different sorting methods, bulk copy and erase.
- Prodata users mail merge directly from Prodata files, no need to export.
- A Mail merge: nested repeat loops.
- New window-based help facilities.
- A Improved line drawing.
- Spelling checker finds repeated word and missing capital letters.
- Conversion to and from WordStar 5.5 and
- Full printed documentation of new features.

Of course Protext still includes . . .

Choice of pull-down menu or keyboard operation, extensive printer font support and proportional formatting while editing, up to 36 files open, split screen editing, characters for 30 languages, index and contents, footnotes, newspaper column printing, file sorting, macros, indent tabs, mail merge programming language, exec files and the fastest search and replace around. Altogether the most comprehensive word processing software for your Amiga or ST.

Talking Shop

Welcome to your letters page.

- The only place to be if you're at all serious about your Amiga.

If you've got a view then send it to:

Andy Storer, Talking Shop, Amiga Shopper,
30, Monmouth St, Bath, BA1 2BW

You never know, you might win £20!

WARRANTY TIPS

Last year I purchased an Amiga 500, a monitor and a 1/2 Meg memory board. All went well until I treated myself to a second disc drive. The Workbench reported all my discs as "DF1:BAD".

Thinking that the drive was faulty, I took it back to the shop and had it replaced. The new drive gave the same errors. It seems the interface for the disc drive was faulty as the shop was able to demonstrate that the disc drives were working.

Fortunately, my machine is covered by the Sale of Goods Act and the shop has been helpful on this matter. If I had not had the chance to check this part of my machine until after the warranty had run out, I may have been involved in a protracted legal argument. It would be difficult to prove that the interface was faulty when the Amiga was purchased.

My point is to prompt readers who have bought their machines in the last 12 months to check all the elements of the machine.

It may be necessary to borrow a printer, modem and monitor from friends in order to perform these tests. If these tests are not made before the 12 month warranty period expires, some people could find themselves buying equipment that they cannot use.

I would also appreciate enlightenment on the legal position of those people whose faulty machines are more than a year old.

> Alan Baker Bournemouth, Dorset

I'm afraid there's no legal position open to people whose faulty machines are more than a year old, Alan. A 12 month warranty is a 12 month warranty full stop. So your advice to check all the appropriate components is sound. Not that I'm out to cause a panic by scaremongering – it's just that over Christmas a lot of new machines will have been bought, that's all, and now's a good time to check.

NEWS FROM CANADA

In reading your December issue of AS, I felt obliged to write you this letter concerning third-party developments of 24-bit graphic cards and 16-bit sound cards.

Although it is very exciting to see such enthusiasm put into the Amiga market from these companies, a nice tip should go to potential buyers: Commodore has developed a newer chip set to handle graphics and sound (and I'm not talking about the ECS).

Of course, the management team at Commodore have had a policy, that started 2 years ago, not to talk about new products until they were ready for release, so don't expect any more details.

The new graphics chip set, as conceived, should be displaying 4,096 colours in standard modes and possess a new HAM mode displaying 65,536 colours at once. Those of us who need true colour for applications can buy plug-in cords to get that kind of resolution and colour. A faster Agnus should be expected, to cope with the extra bitplanes, and the Mega-Denise.

As for sound, Commodore in cooperation with Roland, has devised a "Super Paula", which will put the Amiga at the top musically. This chip will feature 16-bit sound, exceeding CD sampling rates, over 16 voices in 8 stereo channels.

Nothing was said about DSP (Digital Sound Processing), although the technology and knowhow is readily available by Roland.

These will be the new standards all software will be conforming to



once the chips are available. They won't threaten 24-bit developers, and they will inject new life in the poor-by-today's-standards Amiga graphics.

These projects were put together over a year and a half ago, just like the 2.04 ROMS (shipping since November), so we should hear about a shipping date in early 1992 for these products. I don't feel it will put the Amiga in the same position as the STE, as this will be offered as an upgrade kit for existing Amigas, and from experience I can say they will sell like hot cakes, as this is what Amiga owners have been begging for since the A300.

A Canadian Spy Canada

Mmm...interesting...I wonder how it ties in with our main news story? Personally I love rumours like these, as long as they have a solid basis in truth, and I've come across your revelations from other sources too. So keep 'em coming... and any more spies out there who'd like to drop me a tip-off please do so at 'Deep Cover Corner', *Amiga Shopper*, 30 Monmouth St, Bath BA1 2BW.

DIY A1500/2000 WORKBENCH 2

I read with interest your readers' queries regarding an Amiga 1500/2000 with Workbench 2.

Like many of them I already had an A500 and wanted to expand with a hard drive with possible further expansion at a later date without a strengthened desk to support all the boxes hanging off the side. But, most of all, I wanted Workbench 2 and couldn't wait for ever...

At the Earls Court show, Commodore could not give me a definite date for a Workbench 2 1500/2000 so I acted as follows:-

I purchased an A500 Plus and ordered a Checkmate A1500 including a GVP/Quantum hard drive with 2 megabytes on board. I ran the A500 Plus non-stop for a week (a kind of soak-test!) so that if anything was amiss it would happen sooner rather than later, as I was about to kiss goodbye to the warranty.

I dissected the A500 Plus and

installed it in the Checkmate box (much sexier looking than the rather boxy 1500/2000). This included installing my external floppy inside the A1500 as well. Hats off to Checkmate for a clever and well thought out design.

Finally, as all was well I advertised my old A500 in the local paper and it was sold within a day (ideally timed before Christmas).

Result? A 1500/2000 with Workbench 2, hard drive and extra memory and better looking than Commodore's 1500/2000 to boot.

The risk of this approach is that it is no longer under guarantee, and this should be borne in mind if other readers proceed with this option.

Roger Kille Danehill, East Sussex

A neat idea Roger – providing you got a good price for your old A500 and nothing blows up in your face!

1 POUND = 1 DOLLAR

I have been a Commodore user for some 10 years now, and have been devoted to the Amiga for nearly 5, but I have never seen the "leeches" abusing users so much.

Yes, I'm talking about those suppliers so prevalent within the pages of all the UK Amiga mags, who are ripping UK Amiga owners off with hugely inflated prices for imported American products.

With the \$1=£1 (or worse than that) exchange rates these guys are using, you have to ask "what price fair trading" – their profit margins are nothing short of obscene!

The following examples give a good idea of what I mean and, assuming

continued on page 14

continued from page 13

the average exchange rate over recent months of \$1.75 to the £, compare current advertised UK distributor retail prices for a selection of GVP, Blue Ribbon Soundworks and Dr T products against those quoted by a major US Distributor (in the December issue of the American mag Amiga World):
*Product**
US Price**
UK Price**
GVP 680/33-4 board*

£1299 \$1399 (£799) **GVP series II HC8 Hard Card** - with 105 Mb Drive \$520 (£300) £499 - with 200 Mb Drive \$899 (£514) £899 **GVP Impact Vision Card** \$1899 (£1085) £1799 **GVP 8Mb Ram Card with 2Mb** \$159 (£91) £179 **Bars and Pipes Pro** \$209 (£119) £299 Bars and Pipes Add Ons \$32.95 (£19) £49.99 Blue Ribbon's Jam £99 \$69.95 (£40) Dr T's KCS \$229 (£130) £279 **Enough said? Given that these** distributors will be buying stock at

trade prices from the States.

Until such time as one of the mags takes a real stand on this issue (how about it *Shopper*, or are you too afraid of your advertisers?), things are never going to improve.

doesn't this show how much the UK

customer is being ripped off? The

"extra" profit margin added on in

the examples ranges from a stag-

gering 62% to a mind-blowing 151%!

UK Amiga fans should boycott these extortionists. From

experience I know that a quick evening phone call to the States with your VISA number wil get you most Amiga hardware and productivity software at a huge saving (customs duty and airmail postage is not that expensive). As long as it doesn't need a mains supply, you're generally better off buying from the States, and delivery is almost as quick as it would be from a UK supplier (ie 7-10 days).

I know that whenever this issue has been raised before, any response from UK dealers has inevitably focused on after-sales support and service, but that joke is beginning to wear a bit thin.

To put it bluntly, most of them (though again I admit not all) either don't know or don't want to know once they've got your money, and none of them offer the sort of after sales service or help-line facilities that US customers have. But then, I suppose they could say they are only following Commodore UK's example, couldn't they?

Geoff Sampher Gillingham, Kent

Ah yes, a little vitriolic, that's what makes a good letters page and Geoff's kicked into this month's with a corker. At first sight, Geoff, your letter seemed to make good sense, providing you have a VIsa card, but then I phoned a couple of importers and got the other side of the story.

First of all, they dispute the fact that a straight dollar for pound exchange rate applies in any case, pointing out that it's somewhere in between an equal exchange and the official rate. But their mark-up, or as you put it, blatant profiteering, is made up as follows. Between 8% and 10% is automatically added to the US retail price for freight and duty followed by a further 17.5% to cover VAT. Also, the US ads don't include their version of VAT, the local sales tax, which is between 4% and 8% depending on the area. Applying an average of these overheads to one of your examples – let's say the GVP 680/33-4 board – we arrive at the following comparison:

US price $\pounds 799 + 6\% = \pounds 847$ UK price $\pounds 1299 - 9\% - 17.5\% = \pounds 954$ 'But that's still another £100 over the top' I hear you say. Well, the answer being that UK importers get nothing like the discounts US distributors do from US wholesalers simply because they can't buy in volume – there isn't the market to support bulk purchases.

And in any case, I'd say the extra money more than makes up for the costs of paying to send broken kit back there, getting it fixed, phoning companies transatlantic to find out where it's got to, paying freight and duty again, ensuring you don't get hit for VAT twice and sitting out delays while Customs check if your kit is full of cocaine. As always, yer pay yer money and yer...

JUST GAME GEAR?

I've recently upgraded from an A500 1.2 to an A500P 2.04. Why has Commodore not really supported a language on the A500P? It no longer supplies AmigaBasic as software or a manual on ABasic. I know that it can still run ABasic satisfactorily because I have done so having kept it from my old A500.

The A500P's Editor can program C, code, and AREXX plus other languages. Commodore has put AREXX in ROM with rexxsupport.library in LIBS directory:; its own directory REXXC containing nine programmes and REXXMAST (with its icon) in the System directory. Yet nothing is given in the manual on how to write in AREXX. I have never seen a REXX program apart from AREXX! It must be powerful for Commodore to put so much on ROM. I believe it has some connection with Unix.

There is one book about AREXX Using AREXX on the Amiga by Kerkloh, Zoller and Tomsdorf published by Abacus. However, any book available will probably not deal with the A500 Plus and this creates a gap as the A500 Plus continues to sell during the next year or so.

Commodore has been criticised for presenting the A500 as a games machine. Yet we all know what a wonderful machine the Amiga is and how much power it has to cope with all aspects of social and business life. I have concluded that Commodore is content to promote the Amiga in its games packaging as it is selling like hotcakes!

Douglas V Griffiths Saxilby, Lincoln

Yep Douglas, point taken. You'd think that even if it couldn't bundle its own manual, Commodore would tell you where to get more info. Fortunately we can. Check out *Using ARexx on the Amiga* from DTBS on 0706 524304. Or you could track down Fish disks 463,459,450,306 and 297 for some neat PD programs with documentation.

SO WHICH IS THE BEST? - THE ARC OR THE AMIGA?

A friend who teaches media studies has persuaded the PTA at his school to buy an Amiga for TV/Video and since being installed it is quite noticeable that the students have used the machine for many applications much more enthusiastically than on the Acorns.

This is not to say that I am totally happy with the Amiga. I must say that the speed of the Arc is very impressive and the screen resolution for most applications is superior. This is one area that really bugs me. The resolutions of the Amiga are far from adequate in some applications.

This brings me to the main reason for this letter. I have now outgrown the

A500 and have the necessary funds to move up to the 1500 with HD. I would like you to give me your reasons to stick with the Amiga in preference to changing to an Arc. It would be nice for you to just this once give an unbiased answer as it is one of the areas that I most often have to give personal opinions on. I have a large software base and this attracts me to the **Commodore machines** although I would wait until the ECS is fitted as standard.

It's down to the Amiga or Archimedes, both are around the same price so your advice is crucial.

C Bancroft Heanor, Derbyshire

Just read the next letter...

Why is the Amiga such a bloody good computer?

I see my school getting 50 Archimedes 3000s and then watch them crash all over me. I hear of businesses going bust because they have had to fork out so much for a PC; and I constantly meet Atari ST owners desperately trying to flog their archaic machine for a mere £50 or

And then I come home to my Amiga sitting innocently on my desk waiting for me to effortlessly rescue some lemmings, compose some marvellous music in full stereo, or watch a 4096 colour sideshow...

And I think "OOH" I could have bought the trashiest PC or Archimedes for more than double the price of my Amiga 500! Ross Cameron Sheffield

I thought I'd drop in Ross's letter as proof of the benefits of the Amiga from a real user's point of view, but if you want my opinion then I'd say go for the Amiga too!

There's no doubt the Arc is faster and more powerful, it's got prettier icons, a more generally attractive user interface, and err.. not a lot else.

Look at it this way, why are there eight Amiga magazines in this country alone?

Because there are a lot of Amiga owners? Well yes, but because there's a lot of advertisers too. And why are there a lot of advertisers?

Because there are a lot of products available for the

machine. The Amiga's selling in droves and more and more titles are being released for it. This is the key to a machine's long term success.

With the Archimedes you're looking at a market limited by its niche — education. You're not looking at developers who specialise in video, graphics and audio, you're not looking at more and more business software or hundreds of free or shareware programs, you're looking at the disappointing results of a lousy marketing campaign by Acorn.

A couple of weeks after you read this, Commodore will be shipping the A1500 Plus. So, just ask them for the number of your nearest dealer and don't look back.



Serious CDTV

t was launched at the British Association of Film and Television Arts, by presenters from BBC's Tomorrow's World. It has been hailed as the most important development in home education ever; the most exciting new computer product of 1991; and an answer to questions yet to be asked. The CDTV is an example of the newest idea in information technology - interactive multimedia. This dreadful Americanism is a typical example of overstated hype to describe a simple idea - a TV you can control. Or, put another way, a talking book with animation and sound.

Is CDTV an executive's toy or a serious plaything? Mark Smiddy explores a range of some of the specialist software available

necessarily guarantee success.

Take Sony's ill-fated Betamax system for instance. Although costing slightly more than JVC's Video Home System, it produced far better picture quality. Look at the label on videos at any high street TV specialist - chances are they all say VHS. Betamax is long since dead; beaten not by poor marketing or market reaction, but by release date

CDTV has a much wider range of titles available and more are coming all the time. Three were released during the compilation of this article and many more are planned for release during early 1992. Time (and Commodore's best-selling C64) has also shown that it's software - not hardware - which sells computers. The major part of this feature therefore, concentrates on the wealth of information that has already appeared on just a few compact disks; with 650Mb to play with, the average disc can hold the entire works of Shakespeare or the entire King James Bible several times over.

JARGON BUSTING • JARGON BUSTING

CDTV - Commodore Dynamic Total Vision

Disc - As opposed to the variant spelling 'disk' (which refers to floppies) disc is used here to refer to a compact disc.

HAM - Hold and modify. A screen mode used on the Amiga and CDTV where up to 4096 colours can be displayed simultaneously. Although HAM pictures can be a little grainy, they are usually the best way to display still photographs and slides.

Hamster - A mouse sans tail; or put another way a remote control mouse.

Multimedia - An inexact term (American hype) used to refer to any system capable of providing information in several different flavours: graphics, sound animation text and so on. The actual media (where information is stored) is usually a single compact disc.

Programme - A CD presentation is a programme - like a television programme. The variant spelling program is used to refer to computer software.

Trackball - An upside down mouse - with more ball.

The CDTV is not unique in this area. One of the largest consumer electronics companies in the world, Philips, has its own hi-tech - highspec system. Produced in association with Sonv. CD-I apparently beats the CDTV into a cocked hat. But as history has shown, being the best does not


- when it arrived, VHS was already well established in rental stores, and therefore, in homes. Time will tell if the same fate awaits CD-I, because like Betamax before, it is also more expensive than its competitor and has arrived late; perhaps missing the

Another similarity exists in that

HUTCHINSON ENCYCLOPEDIA

The Hutchinson Encyclopedia is supplied with the CDTV and as you might expect from a freebie, it leaves more than a little to be desired in some areas. The conventional edition of Hutchinson's Encyclopedia has been in print for something like 40 years, but the 1991 CD edition is a brand new entity in its own right. It contains over 25,000 articles and 2000 illustrations, plus maps from Independent Television News and sound recordings from the archives of Aunty Beeb. From those specifications alone, you may gather what multimedia is about.

The introduction is promising - a guided tour through the programme's many features. Not surprisingly, this highlights its better ones and includes a shot of John McEnroe backed with an actual recording of McEnroe's famous argument with the referee over a suspect call, "That ball was on the line. It was clearly in," wails McEnroe. "The Linesman



hypermedia? Let's find out..." **Mark Smiddy**

000000000

SHOPPING LIST

Hutchinson's Encyclopedia...... Free Produced by: Attica Unit 2, Kings Meadow, Ferry Hinksey Road Oxford OX2 ODP

CHECKOUT HUTCHINSON ENCYCLOPEDIA

Graphics

..

Mostly monochrome and in short supply.

Sound the ground.

What there is is good, but it's also thin on

Ease of Use

.... Finding what you want can be a real chore.

Performance

Aggravatingly slow at times.

Price Value At least it's free and the update doesn't

Overall rating • • • •


cost too much.

Not one I'd pay for - but a nice freebie.

called a fault because the ball was on his side of the court..." replies the referee, obviously tired of McEnroe's temperamental bickering. The emotion present in this entry (under Lawn Tennis) and McEnroe's exuberance in the monochrome shot clearly justify the advantage of multimedia over conventional methods

The main screen splits into four sections: Title Find; Index; Maps and Pictures. These work as follows:

- Title Find: This is a list of the entries by title (as the name suggests) and is really just a glorified contents list. The alphabet appears at the bottom of the screen and the search of contents can be narrowed down by entering a sequence of letters. It works like the "high score" table present in many older arcade games - you move the cursor to each letter and press a button. As each letter is entered, the revised list of items appears. Once you find the entry you are interested in, you simply select it from the list. At the bottom of each screen, two icons determine if sound and graphics are available for that entry; although sounds (if available) are always played with the pictures.
- Index: Just that an index of all the major words held in the



Doctor Wellman - the complete onscreen health system. It's full of advice for all the family. The title screen shows how the subjects are divided for quick and easy reference. Hypochondriacs will love this one...

Maps: The map section is quite limited in the first release of Hutchinson's Encyclopedia and not all countries - in particular those in the eastern bloc - are covered. Although most of Europe, Asia, North and South America are covered, very few cities and states are picked out. The producers freely admit this in the introduction to the disc, but I feel no information would be better than the limited amount supplied. In its

Sources at Commodore have leaked information which suggests the new version is considerably better, and while the information is basically the same, the package has been improved beyond recognition. I will await the arrival of the new edition with eager anticipation. In conclusion. I would like to say that the poor quality of this title would not stop me buying a CDTV, neither would it convince me to buy one.

DOCTOR WELLMAN

Digita's health system, Dr Wellman should be a triumph both for the company and Commodore. The programme took two and a half manyears to develop, and gives a complete guide to getting fit, staying healthy and what to do when things go wrong. What makes it special is the addition of graphics, animation, music and all the other things that

standard health encyclopedias lack; all due to the CDTV approach. There is a multitude of graphics, illustrations and eight hours of narration! The system divides into many subsections which are described

briefly here; to cover them in detail would take up most of this issue.

 General Healthy Living: Everybody knows how to keep fit - but can we keep up with it? This part of the system shows what the best exercises are and how to get the best from them - no matter how young or old the individual. This section also encompasses some to solvents -"glue" and even lighter

fluid sniffing. Covered in the same category are the uses and abuses of legal drugs like alcohol, nicotine and caffeine, plus the harder drugs from cannabis to amphetamines (speed), LSD, magic mushrooms, barbituates. cocaine, crack, ecstasy etc. This follows (though not directly) into looking after you heart and a philosophy section on non-medical ways of controlling anxiety.

- Self-examination: A complete guide to checking the body for suspect lumps (in mammary tissues) and odd little moles (anywhere). Plus a section on the medical examination and what goes on at the doctor's surgery.
- Adult health: Cancer prevention and cure, B.O., the menopause etc.
- Sex: Is included (although parents will be pleased to hear, this, like other delicate subjects is userpassword protected). Covered here are topics like the male and female orgasm, sexually transmitted diseases, sex in later life. Plus specific - difficult to understand problems like low libido and impotence.
- Later life: A guide to diet and exercise for the elderly - with a health assessment built-in.
- Dental health: caring for your tootsy-pegs, coping with dental anxiety, dental repair, fillings, extractions, orthodontics and endodontics.
- First Aid: Information on how to recognise and cope with a patient suffering with angina, diabetes, heart attack etc. Including how to take a pulse, perform cardiac massage, and clear blocked

"There's a panic

button with direct

access to the

airways.

Poisoning: A full section on how to get rid of that unwanted relative and become heir to emergency section." a fortune. Topics include effects and remedies (where

> applicable) for Thorn Apple, Belladonna, scorpion stings and snake bites. "In India alone 10,000 people die each year from snake bites!" comments a Digita spokesman.

Travelling Abroad: From here you can select your destination - one of 257 available. This is followed by a short animated sequence and some appropriate music, while the next

continued on page 18

MAJOR TECHNIQUES 1ST AID External Cardiac Compression It is important to practise this technique under trained supervision. There is no substitute for practical knowledge a experience. Although it is sometimes acceptable to assist breathing with mouth to mouth resuscitation, the heart's action is easily upset.

Part of the First Aid section of Doctor Wellman, giving you all the gen on how to perform cardiac massage. There is also a panic button for emergency situations, but is anyone really so calm that they'd reach for the CDTV?

encyclopedia. Selections are made using the same awkward system as employed by the contents.

Pictures: From this selection, the encyclopedia randomly pulls out pictures from its library of 200

This gives children (in particular) access to a vast library of pictures they can search at leisure, find something of interest and then read the accompanying story at the push of a button.

present state the map section is more confusing than it is useful.


The major problem with Hutchinson's is its lack of interactivity - something which CDTV is really all about. There is no doubt it is a very important reference work, but I was left feeling cheated - as if I would have been better off just buying the "real" thing. However, it should be remembered that this is a freebie and you can buy the next edition for just 20 per cent of the retail price.

delicate areas like substance abuse - with particular attention being paid



POWER COMPUTING

PC880B POWER DRIVE



- Built-in Blitz hardware copier
- Built-in virus blocker
- No annoying click when drive is empty
- 12 month warranty

£69.95

PC880 Drive (Anti-click)

£49.95

DUAL DRIVE

The only company to make the dual drive 'Quite simply, the best all rounder' ... Amiga Shopper Best Buy April '91

New Dual 3-5" Drive with built-in power supply, same features as PC880B £119.00

A500 Replacement Internal Drive



No case modification required 40MB Slimline Hard Drive £299 A500 Internal Anti-click board £9.95

NEW BLITZ AMIGA

- Back-up your disks at lightning speed
- Copies from the internal to the external drive
- Backs-up an Amiga disk in as little as 40 seconds
- Backs-up other format disks (Atari, PC)
- Copies up to three external drives at once
- Stops ALL external drives from clicking
- Contains ANTI-VIRUS switch! prevents viruses from being written into the bootblock
- Works on Amiga 500 or 2000 Original Blitz



1.5MB Expansion Board FULLY SUPPORTS 1MB CHIP RAM MOST BOARDS DON'T Plugs easily into your Amiga* 512K RAM Card without clock 512K RAM Card with clock £29 * Fully compatible with 'Fatter Agnus' and 1MB Chip RAM Kickstart 1-3 and above, simple internal fitting

8MB A500 RAM BOARD

- Plugs in the side slot
- Fully auto-config
- Full thru' port
- Expand 2MB 8MB
- Plug in & go operation

£CALL

GVP Series 2 Hard Disk



- Up to 8MB FAST RAM on-board
- High speed "FAASTROM" controller
- Auto-boot from FFS partition

52QMB with 2MB RAM £439 105MB with 2MB RAM £639

AMIGA 500

	A STATE OF THE PERSON NAMED IN
NEW A500+, 1 MB, Kickstart V2,	
enhanced chip set	£399
Amiga 500 512K	£330
Amiga 500 1MB	£350
Amiga 500 2MB	£395
Amiga 500 1MB + 20MB Internal	
Hard Disk	£600
A500, 1MB, 52MB GVP Hard Disk	£799
Packs do not include software unless specifical	ly stated

PC501 Plus RAM Card for the A500+

Our new RAM board is designed specially for the new A500 plus computer and comes with 1MB of RAM on board to expand your memory to 2MB of chip RAM!

- 1MB RAM expansion for A500+
- Plug in and go operation fits into the trapdoor
- No need to open the computer
- Gives you a total of 2MB Chip RAM!

fPOA

GVP IMPACT VISION

24 Bit colour board

OPTICAL MOUSE



- 300 DPI resolution
- 600mm/sec tracking speed
- Mouse mat
- Mouse holder

£29.95

OPTICAL MOUSE MAT



- · A tough replacement pad for your optical mouse
- Strong plastic backing stops creasing
- · High resolution grid gives precision mouse movement

Replacement optical mouse mat £9.95

GENERAL

The second secon	Charles and the second
Hard wearing dust cover	£9
Philips colour monitor Mkl	£249
KCS PC Power Board	£235
ATonce	£169
ATonce A2000	£199
Floppy disk (min quantity 50)	£0.34 each
Maxell multicolour disk (10	£9.95
Golden Image Optical Mou	se £39
Power Mouse	£15

68040

- Accelerator board
- 50MHz
- Up to 32MB of RAM
- For Amiga 2000

(comes with 4MB)

NEXUS HARD CARDS



- · High speed controller
- Up to 8MB RAM on board
- Easy to install
- Fully autobooting
- Compatible with GVP and ICD
- Nexus software

£199 Bare with 2MB of RAM £339 52QMB with 2MB of RAM 114MB NEC 20ms £449

GVP A2000 RAM EXPANSION

- Up to 8MB
- 2MB fitted

GVP Series 2 Hard Card

- High speed 'FaastROM' controller
- Up to 8MB SimmRAM on board
- Fully autobooting
- Supports external SCSI devices

Bare with 2MB RAM £209 £339 52MB with 2MB RAM 105MB with 2MB RAM £539 £939 200MB with 2MB BAM

GVP 'COMBO' Board

68030 with 68882 co-processor

22MHz Combo with 1MB of RAM £599 33MHz Combo with 4MB of RAM £1299 50MHz Combo with 4MB of RAM £1799 Hard Drive Mount Kit

£39.95 Combo board £69 Simm 32 x 1 £249 Simm 32 x 4

CHIPS

,	256K x 4 DRAM	SE.
		LJ
1	MB x 1 DRAM	£5
*	IMB x 8 Simm	£30
4	IMB x 8 Simm	£150
8	3372 Fatter Agnus	£39
1	A3000 Static Column RAM	£24

All prices include VAT, delivery and are subject to change. Specifications are subject to change without notice. Next day delivery £4-50 (U.K. mainland only). Dealer enquiries welcome.



POWER COMPUTING LTD Unit 8 Railton Road Woburn Road Industrial Estate Kempston Bedford MK42 7PN Tel: 0234 843388 Fax: 0234 840234



continued from page 16


section loads. It gives information on - climate: rainfall, humidity, average daily temperature; emergency and medical rules; whether or not to drink the water; required clothing; vaccination both mandatory and specific for AIDS (vaccination?), cholera, tetanus and malaria. The latter for instance, has extra details like the fact that malaria vaccinations do not give complete protection. Finally there's a check-list to make sure you've got everything.

Obstetrics: From planning a family, through conception, foetal development in the uterus... through the first year's development and

may look a little high compared to conventional titles - but when you consider you can pay over £100 for a good word processor, Dr Wellman is an absolute bargain.

TIME TABLE OF HISTORY -**SCIENCE & INNOVATION**

Did you know the idea for domesticating dogs was first thought of over 9,000 years ago - in Yorkshire no less; or that Aspirin was first marketed by the Bayer company in Germany at the end of the 19th century 40 years after its discovery: or that everyone in the world today is a direct descendant of a woman living in Africa some 200,000 years ago; or that the first vending machine dispensed holy water? Just four facts from the amazing



The First Aid title screen of Doctor Wellman - as you can see from the variety of sub-headings, it contains a mine of information. Whether you're browsing or need to know something the screens enable you to access information easily

required vaccinations such as polio, growth charts, child health care etc. And not forgetting the mother topics include mastitis and post natal depression. There's even a section on that most delicate and emotive of issues, child physical and sexual abuse. But why, oh

why, is nappy rash referred to as diaper rash?

Finally, and perhaps most importantly, there's a panic button which gives direct access to the emergency section of the program. It would be interesting to speculate however, in a panic situation, how many people would reach for the CDTV player...

Nevertheless, Dr Wellman is probably the single most important development for the CDTV and deserves to do well. It's a quality product with excellent narration and masses of important and fascinating information suitable for the family and hypochondriacs alike. The price

collection (over 6,200 of them) compiled by Xiphias for the Time Table of History.

From the main screen, you can view information in two main ways: the Time Line or by keyword search. An automatic help system is also

available, demonstrating how the Time Table is used

Keyword Search: There are 157 entries in keyword search - the main index if you like - from advertising to zoology. Listed at the end of these are several entries on effects - the special buttons which lead to other entries in the Time Table, viz:

· Flemental - entries concerning elements and the periodic table

- Frequency the electromagnetic spectrum (radio, light etc)
- · Geological the geological timeline (pre-history and so on)
- · Picture stories with digitised pictures or graphics

- Power of ten power zoom from a house on earth to the sun
- · Quote quotes from famous people

Interestingly enough, you can define more than one keyword in any search criteria. The keyword "Solar" brings up a list of 85 items, from inventions to men on the moon. Adding another keyword, say astronomy, narrows the list to just 25 more salient items. An even more powerful search facility can be accessed directly from any descriptive text - more of that shortly.

Time Line: Eight main screens make up the time line - each with its own graphics and up to eight narrated scenes describing major events from the period. Thankfully, the Time Table concentrates on facts more than hype.

To wit, sensitive stories such as the destruction of Hiroshima by the Americans and dissolution of the Soviet Union are handled in detached news-like fashion. Each page is coupled to a graph of economic cycles demonstrating how the major events affected the world of the period.

OK, that allows for something like 60-odd scenes - hardly what you'd call using the media to its full. But the time line divides into even smaller segments. The bottom of the screen lists six time periods which are covered by that part of the time line. For example the early 1990s split from 1900 to 1925 in six jumps. Picking one at random, no less than 184 items are listed from 1908 to 1912. Pick one of these at random, let's say Duralumin. Discovered in 1909 by German Alfred Wilm, Duralumin is an aluminium alloy formed with small amounts of magnesium and copper. The new alloy is tough and incredibly light. leading to its use in the Zeppelin airship.

Still not convinced? At the right side of the screen, two more icons are activated for this entry. The first brings up a world map and picks up the exact geographic location where the discovery was made. The second is more interesting for aspiring chemists or the incurably curious (like me); a link to the periodic table of elements. The appropriate elements relevant to this discovery are highlighted. Let's take Magnesium - this is what the Time Table has to say, "atomic number 10; atomic weight 24.312; melting point 651 degrees centigrade; a light, silver-white chemically active metal. Burns with an intense white light, releasing great heat."

Staying with the periodic table for a moment, it's worth mentioning the top row of controls. These automatically highlight the elements

0000000000

SHOPPING LIST

Dr Wellman£54.99 Produced by Digita Multimedia Ltd Black Horse House, Exmouth Devon EX8 1JL ☎ 0395 270273

CHECKOUT DR WELLMAN

Graphics

A bit cartoon-like for my taste but clear.

Sound

0000

Excellent and lots of it - narrator 'sounds' like a doctor.

Ease of use

....

A multitude of illustrated menus and quick search index - simple.

Performance

Very good. Rarely leaves you hanging around.

Price Value

....

Good value for lots of information.

Overall rating ...

A mine of useful information - just like talking directly to your GP. Graphics do not do it justice.

000000000

SHOPPING LIST

Time Table of History -Science and Innovation.....£39.95 Produced by: Xiphias Helms Hall 8758 Venice Boulevard Los Angeles CA 90034

CHECKOUT TIME TABLE

Ease of Use

Superb, almost drives itself.

Graphics 00000 Excellent digitised images and artwork.

Sound

Crisp and clear, but a limited number of sounds, speeches etc.

Performance

0000

....

Fast keyword search and almost seamless speech.

Value

Superb - a must for everyone's collection.

Overall rating • • • •

Overall it's great value for money. It's packed full of facts, is easy to use and has excellent graphics.

that are:

- · Solid, liquid or gas at room temperature
- · Metal or non metal
- · Noble (inert) gasses
- Transition elements
- Radioactive

The current selection(s) remain highlighted while you check the facts about the related elements and their properties. Most people know mercury is liquid at room temperature, but how many can tell you its chemical symbol is Hg?

Returning to duralumin, you may remember it was used in the Zeppelin. What do you know about Zeppelins? Most people are familiar with the Hindenburg incident in 1937 when the Hydrogen filled airship exploded at Lakehurst, New Jersey. The entire vessel with 53 officers. crew and 60 passengers was consumed by fire in just four seconds. But did you know the 236metre long, Graf Zeppelin was flown for 13,000 hours without incident? Or the original 420 foot Zepplin flew its maiden flight in 1900 on underpowered Daimler engines, and was grounded after just three flights?

I located all that information, along with eight other items charting the history of the Zeppelin, in seconds simply by selecting the word "Zeppelin" in the story on duralumin. This is typical of a Time Table tour and it shows how one item leads to another, and another and another... Any tour you take will go along different routes - because you follow the paths that interest you. Most of the descriptions are short - a few short screens at most - but this is a bonus, because the casual reader never gets bored with the linearity of it all.

The problem with this title is also a credit to its design and the CDTV multimedia engine; once you start experimenting with it you just don't want to stop! This can lead to arguments between the Coronation Street addicts (for instance) and the rest of the family who are bent on increasing their knowledge. In itself, the Time Table of History defines just what can be done with CDTV and confirms its status as a true multimedia engine; a talking book suitable for all. This title is an essential purchase for your CTDV or A690 - just leave yourself plenty of time to browse.


WORLD VISTA

Personally, I have always found Geography a rather dry subject, so it was with dubious anticipation that I greeted World Vista - an interactive atlas. On the face of things, World Vista promises a lot: full colour maps from over 200 countries, samples of

the language, pictures from many places of interest and a lot more. Here are some of the facilities it offers:

Speech: Would you know how to greet a Japanese or ask where the toilet is in Hebrew? These are the sort of questions World Vista can answer. Many languages are covered, but just over 20 identical phrases are given for each one. These range from "Yes" and "No" to

atlas of the world should choose to include a city map of Liverpool in its barrage of information - but World Vista does. In fact, only two UK cities are included in this title, London being the other (and with all due respect to the scousers) it seems odd the compilers omitted Edinburgh. Worse still, this so-called Liverpool city map actually covers the area as far off as Wigan and Warrington. Each of the detail maps are actually low-resolution digitised from a series



World Vista is an interactive atlas with information on speech, music, geography and facts relating to over 200 countries. The disc brings faraway lands to your own living room...

"My name is ... ". This last is interesting, because the narrator gives their name as part of the description: so you might end up saying to a German, "My name is Egon Schmidt Mark Smiddy." Sounds daft, I know - but is your German/Hebrew/Japanese up to deciding which part of the phrase is part of the language?

- Images: The occasional browser will be fascinated by this section of the work. Hundreds of images digitised in high-resolution colour from the Photri Inc. library provide hours-worth of occasional browsing. For me, this is without doubt the best part of World Vista - being able to see places I'll probably never get a chance to visit.
- Music: In accordance with the best traditions of multimedia - World Vista proves it is possible to get an atlas to sing to you. Most countries are accompanied by a snippet of traditional folk singing. (You know, the one where the Englishman gets up, sticks a finger in one ear and wails out of tune to get people to buy more beer.) Each snippet has a short description telling who or what the song typifies about a country's culture. Like the speech though, the music is sampled and suffers from high-frequency hiss.
- Maps: It seems amazing that an

of relief maps copyright Rand McNally & Co from 1980 which probably means a lot are out of date. Each one covers about four screensworth of information which can be scrolled at will. The trackball would seem to be the ideal tool for this, but in fact it tends to make matters worse.

Facts: There are a lot of them! From the average life expectancy of males and females to a country's exports and gross national product. This section is the best organised because it allows you to cross reference countries with similar statistics or details. For instance, a woman in the UK can expect to live to 77 on average - the same as a woman in New Zealand, Belgium or Austria. Perhaps she should move to Andorra and get the extra four years women enjoy on average there.

World Vista is an early example of CDTV software though that should not be taken as an excuse. True, it contains a mass of information as you should expect from a CD title, but some of that information has been compiled in a rather devil-mavcare fashion. For instance, since when has the UK's highest peak been called "Nevis, Ben"? Some may argue this is a more realistic way to index such facts, but there is no excuse for this appearing in the main text. The speech samples (played

using Amiga audio I suspect) and maps are poor but the still graphics are quite respectable. This atlas on CD, while not a brilliant piece of interactive multimedia (mine had a nasty habit of crashing) is a very interesting resource for students of geography and is certainly worth a look - but get a good demonstration before parting with some cash.

GUINNESS DISC OF RECORDS

Guinness is Irish and its famous Book of Records is most certainly a great achievement in itself. Strange to reflect that the superlative CDTV version of the book is produced in the UK yet narrated by Americans. You could be forgiven for thinking the Guinness Disc of Records is therefore an all-American thing. Not so; it contains the entire contents of the 1991 Guinness Book of Records complete with pictures, facts and fascinating narrated tours. Most notably, it was the only title to recognise the Joy/Mouse error and gave instructions to correct it. This button on the remote handset affects how the CDTV responds to remote control and confuses a lot of titles. Also, it was the only title with a screen blanker. Two little touches which illustrate that a lot of thought has gone into the programming of

continued on page 21



World Vista£54.99 Produced by: Applied Optical Media Corp 18 Great Valley Parkway, Malvern, PA 19355

CHECKOUT WORLD VISTA

Graphics

Images are beautiful, digitised maps are

Sound

sound like too.

trackhall

Plenty of samples but that's what they

Ease of Use

.... OK with the controller, useless with a

Performance

00000

A lot of disc access even for simple operations.

Value

....

Truly a massive amount of information but pricey.

Overall rating

A nice idea but it could have been much better.



Suppliers of Discount Software since 1984

Educational, Local Authority and government orders welcome. European orders please call or write for a quotation. All goods subject to availability, prices subject

Prices include VAT and delivery by post. Courier delivery available on request.
Please allow 5 days for cheque clearance

TO ORDER: Credit card orders can be placed by calling the telephone number below - or send a cheque/PO's made out to MJC Supplies to:

MJC SUPPLIES (ASH) Unit 2 The Arches, Icknield Way, Letchworth, Herts. SG6 1UJ. Tel: (0462) 481166 (6 lines)

Meg Memory for the A500

meg internal (trapdoor) expansion, latest 4 chip design with battery backed clock MJC PRICE £25.95

NEW - A500 PLUS 1Mb Expansion

1Mb expansion for the A500 Plus - fits in the trapdoor taking your memory to 2Mb - no internal fitting MJC PRICE £44.95

SUPRA 500RX EXPANSIONS

New memory expansion for the A500 plugs directly into the HD expansion port -NO INTERNAL CONNECTOR REQUIRED

The same of the sa				
SUPRA 500	RX	1Mb	(expand to 2Mb)	£99.95
SUPRA 500	RX	2Mb	(expand to 8Mb)	£159.95
SUPRA 500	RX	4Mb	(expand to 8Mb)	£219.95
SUPRA 500	RX	8Mb	(expand to 8Mb)	£349.95

CUMANA CAX 354 DISK DRIVE

Quality brand name 3.5" second drive includes thru port, disable switch and FREE Virus X Utility MJC PRICE £54.95

NEW ROCLITE RF382C DISK DRIVE

New super slimline, super quiet second drive. MJC PRICE £54.95

A1500/2000 MEMORY EXPANSIONS

SUPRARAM memory	y cards with space for up to 8Mb
SUPRARAM with 2Mb f	fitted£149.95
SUPRARAM with 4Mb f	fitted£199.95
SUPRARAM with 6Mb f	fitted£259.95
SUPRARAM with 8Mb f	fitted£299.95

GVP SERIES II A1500 HARD DRIVES

Quality GVP controllers with Quantum drives plus the ability to add up to 8Mb memory (Simms)

52 Meg (11ms) version	£289.95
105 Meg (11ms) version	£479.95

SIMMS Modules - £69.95 per 2 Meg

NAKSHA UPGRADE MOUSE

280 DPI quality replacement mouse - pack includes Mouse House, Mat and Operation Stealth game.

MJC PRICE £21.95

AMIGA WORDPROCESSORS

Kind Words 2 (not A500 Plus)	£29.95	
PenPal	£54.95	
WORDWORTH v1.1 - SPECIAL OFFER	£75.95	

PROTEXT - VERSION 5.5

Latest version of this best selling word processor for those wanting serious processing power, includes new 110 000 word dictionary and Thesaurus (1 meg). MJC PRICE £99.95

PROTEXT	V4.3 - half price	£49.95
PRODATA	V1.2 Amiga	£64.95

PROTAR VISTO MONITOR

Based on the Phillips CM8833 the Visto has improved interference suppression and comes complete with all leads.

NEW LOW PRICE £219.95

Free Courier delivery on Protar Monitor.

PROTAR A500 HARD DRIVES

Features optional Ram expansion to 8Mb, drive disable switch and SPEED (transfer rate >1Mb/second)

PROTAR A50	O HD	20Mb	version	£279.00
PROTAR A50	O HD	50Mb	version	2369.00

Free courier delivery on Protar Hard Drives

VIDI AMIGA

NEW - TAKE 2

New Animation package from Rombo
MJC PRICE £79.95

VIDI COLOUR SOLUTION

Vidi Colour package - including Vidi Digitiser, Vidichrome software and free Photon Paint MJC PRICE £84.95

RGB SPLITTER - for use with Vidichrome or Digiview. (includes PSU) MJC PRICE £59.95

COMPLETE COLOUR SOLUTION

Package includes Vidi Amiga, Vidichrome and the RGB Splitter for a complete colour digitising outfit. NOTE: For best colour pictures you require a video camera or perfect still frame VCR

MJC PRICE £129.95

Complete Col Solution + Take 2 £179.95

DIGIVIEW 4 GOLD

Excellent results - but a bit slow! MJC PRICE £89.95

VIDEO TITLING/PRESENTATION

Big Alternative Scroller	£42.95
Broadcast Titler II	£159.95
Broadcast Font Pack	£89.95
Broadcast Font Enhancer Pack	£89.95

ZVP VIDEO STUDIO

Great Video Production package (1 Meg + 2 drives) MJC PRICE £89.95

RENDALE 8802 GENLOCK

Quality Genlock offering both Foreground and Background modes.

MJC PRICE £159.95 8802 MODE SWITCH BOX - £29.95

AMOS - The Creator

AMOS	V1.2 - The	Language£32.95
		£19.95
AMOS	3D	£21.95

MISCELLANEOUS

Deluxe Paint 3 Video Tutorial	£17.95
Stereo Master	£29.95
Techno Sound Turbo	£29.95
Personal Finance Manager	£22.95
Maxiplan Plus	£34.95
Home Accounts 2	£36.95
DELUXE PAINT 4	£59.95

FUN SCHOOL

probably the best selling Educational Software for the Amiga - great sound and graphics and now conforms to the National Curriculum (FS3 & FS4)

Fun School 2 - 8 programs per pack

Fun School 2	under 6	£12.95
Fun School 2	6 to 8	£12.95
Fun School 2	over 8	£12.95

Fun School 3 -6 programs per pack

Fun School 3	under 5	£15.95
Fun School 3	5 to 7	£15.95
Fun School 3	over 7	£15.95

NEW - Fun School 4 - 6 programs per pack

	- L. O L L	
Fun School 4	under 5	£16.95
Fun School 4	5 to 7	
Fun School 4	7 to 11	£16.95

All Fun School programs will work with a standard 512k Amiga and the new A500 Plus.

AMIGA EDUCATIONAL

KUSMUS	Answ	erback Ji	unior Quiz -		
includes	750	general	knowledge	questions	
and gan	no rou	vard	and the same of the same of		

Answerback Senior Quiz -	
	01405
as above but for age 12+	£14.95

Factfiles - add-on question packs for the Answerback

Factfile Spelling (6-11)	£7 95
Factfile Arithmetic (6-11)	£7.95
ractile Artuinletic (0-11)	27.90

KOSMOS L	anguage Tutor	s: with a voc	abulary of over
2500 wor	ds + the ability	to add your	own - up to GCSE

French Mistress	£14.95
German Master	
Spanish Tutor	
Italian Tutor	

KOSMOS Maths Adventure: The latest offering from
Kosmos covers the National Curriculum maths using a
series of four games. There are four difficulty levels
and a record of performance can be kept
and printed out. (6-14)£17.95

ICI SOFTWARE

Primary Maths Course (3-12)	£19.95
Micro Maths (GCSE level)	
Micro French (GCSE level)	
Micro English (GCSE level)	£19.95
Reading and Writing Course	

PRISMA Prof Plays A New Game (4-9)

Designed to teach youngsters a sight vocabulary of 63 words, the pack includes 5 easy reading books and an£19.95 audio cassette...

SOFT STUFF Magic Storybook (5-14)

Five animated stories featuring great sound and graphics plus the ability for children to "edit" the stories adding different sounds and graphics - even make up their very own story! (1 meg)£23.95

HOORAY FOR HENRIETTA (age 5-12)

Making maths fun - covering the four basic maths operations with 8 skill levels and a parent section for customisation.....£17.95

HENRIETTA'S BOOK OF SPELLS£17.95

Further information on our Educational range is available in our Educational Supplement - on request

continued from page 19

this title.

But this disc is all about records: For instance, did you know the largest scorpions in the world measure seven inches long, yet the smallest measures only half an inch? Or that the Cray 2 is capable of 250 million floating point operations persecond? Or the largest recorded meteorite weighs an estimated 65 tons? Or that Dave Gauder pulled Concorde 40 feet with his teeth. Or even that a snail was revived after being stored in a museum display case for four years? If that sort of information was all this disc was about it would be useful - but there's more. The tour and picture chapters.

- Pictures: In this section, records are arranged by pictures. For example, the strongest animal is (apparently) a Rhinoceros beetle which is capable of supporting 850 times its own weight! Typically all the pictures are digitised in glorious HAM from photographs (although a few are cartoon and composite illustrations). At any time, you can move from the picture to some descriptive text and back again, or just move through the pictures until you find something curious.
- Tours: This section is without



CHECKOUT **GUINNESS DISC OF** RECORDS

Graphics

0000

Excellent quality images and lots of them.

... Superb music, narration and effects but

Ease of Use 00000 Scroll and page arrows could be simpler.

Performance

limited to tours.

00000

A little slow compared to others.

Price Value Limited interest but great stuff nevertheless.

Overall rating • • • • •

Don't be put off by the score - just take a

doubt the best part of the disc when it comes to demonstrating just what the CDTV can do. Each tour (there are six in all) is a complete audio/visual presentation of the relevant subject. Although the tours are automated rather than interactive, they combine all music, graphics, pictures and sound together with a narrated sound-track. And each one is several minutes long: Record Breakers spans over three and a half minutes; and Human World is almost five minutes long.

Fuji film and Japan Airlines got together with the idea to create a multimedia presentation and learning package to help people understand Japan, its language and rich culture.

Culture is very important to the Japanese; even a slight mistake in ritual could give great offence. If you happen to be on a business trip to Japan and a very important official asks you to take tea with him, would you know how to hold the cup? Sounds trivial, but in Japan such things are surrounded in great



Japan World - everything you've ever wanted to know about the Japanese and their culture. It's an interesting idea, although perhaps a little limited in use. There's even a test section to find out how good a student you are

Anyone wanting a real demonstration of CDTV should take a look at this section: it's a real treat

For the insatiably curious, the disc is indexed by subject too. Unlike a classic index, the subjects are listed by record type: fastest, best, worst. etc. In some circumstances this leads to another sub-index to narrow down the search. It's a little tricky to use at first, but quite logical once you get used it it.

The Guinness Disc of Records may not be everyone's cup of tea since it doesn't really fit into any convenient pigeon-hole. I suppose it is best regarded as an educational title: although it only covers the best, fastest, slowest, biggest etc. it provides a fascinating and entertaining insight into fields as diverse as human achievement and the mysteries of space and time. It is also a fantastic taster of what can be achieved with the CDTV and is a credit to its producers; and for that reason alone, it deserves a place in everyone's CD collection.

JAPAN WORLD

The Japan World project has been on the go for at least 12 months and started life when a major Japanese manufacturer set up business in Derbyshire. The local council, chief educationalists and others including

mystique and the correct use of protocol is essential at all times. As you move around the programme, your guide pops up from time-to-time with snatches of digitised speech and spot animations. Many photos can be accessed upon demand too.

The programme also contains some amazing historical facts too. For instance, the Kofun period (300 to 700 AD) takes its name from the word Kofun or Tomb because many large tombs were constructed during that time. Japan can also claim the largest tomb in the world. Located near Osaka and measuring 470 metres long and 4km around its perimeter, it is the reputed resting place of the Emperor Nintoku.

A major part of Japan World is its ability to test the viewer's knowledge and understanding of the subject. Various tests are employed, usually following a multiple choice system all involve and enhance learning and better understanding of the language and culture. In school this may be of limited use, but in higher education and as resource material it is invaluable. The section on the written language includes spoken samples of each "letter" in the Hirigana and animated examples of how each should be formed. Wonderful stuff.

The Japan World programme is not for everyone - it was designed for a purpose and it does its job very

well. If I had to find fault (and as a reviewer that's my job) it would be with the graphics. Although most of the drawn pictures are fine, many of the still images look as if they were taken with a Kodak Brownie. Nevertheless, this should not be taken as a major flaw in what amounts to an excellent package.

CONCLUSION

This has merely been a quick tour of some of the better CDTV titles around - but I hope it has given you a taste of what the CDTV or an Amiga and A690 (when it arrives later in the year) are capable of. In compiling this article I have discovered what a feast of information and almost endless possibilities the CDTV offers.

Multimedia? The hype-makers can stick that one up their olfactory tract. In the 12 months or so since it appeared, CDTV has proved talking books and CD programmes are the way forward. Although they are without doubt excellent home machines, I'd like to see them in public libraries and schools because they allow anyone access to the information they require quickly and far more easily than ploughing through volumes of information; as the titles covered here prove. I have seen the future of education: its name is Commodore Dynamic Total Vision. AS

00000000

SHOPPING LIST

Japan World£49.99 Manufactured by: Global Learning Systems Lonsdale House Lodge Lane Derby Derbyshire DE1 3HB

CHECKOUT JAPAN WORLD

Graphics

Animations are excellent - digitised images not so hot.

Sound

....

Limited - but what there is is acceptable. Ease of Use 00000

Not immediately easy - logical once mastered.

Performance

.... No slouch, but it could have been faster.


Price Value limited appeal.

00000 Expensive - but par for product with

Overall rating • • • •

Well worth it if only for the animations.

Techni-coloured dream card



ne of the drawbacks of the Amiga is the lack of a true colour standard, that is, a display which provides 16 million colours. Since the Amiga is renowned for its graphics capability, this is a problem. The lack of a good 24-bit standard was until recently holding the Amiga back from the professional world.

24-BIT EVOLUTION

We know that the world and his mate want some kind of 24-bit solution, and that there are suppliers out there willing to sell them something. The HAM-E (Black Belt Systems) and DCTV (Digital Creations) offer the low end support. These have the ability

Phil South heralds the arrival of the new Harlequin 32-bit graphics card

to read and write 24-bit files, but their displays provide less than the 16 million colours of 24-bit boards.

Items like the NewTek Video
Toaster have shown that the Amiga
is able to compete in the
professional world of video and that
24-bit on the Amiga is as good as
24-bit on anything else. What was
needed was a good British product –
namely the Harlequin.

The Harlequin was the first British 24-bit (strictly speaking 32-bit, with a 24-bit display and a further 8-bit overlay) Amiga product announced. It's now on sale in quantity, and although the price is a little too rich for most people's blood, the professional market is said to be lapping it up.

IT'S IN THE BOX

When you open the box you're presented with a well produced 32-bit graphics card, a copy of *TV Paint* (a 24-bit graphics paint package), *RasterLink* (a file exchange program), plus some demo screens for you to load up. As well as this you have a disk containing the *HUser* program, which sets up the Harlequin's resolution and other settings, and also provides some test screens for you to load while you get set up.

The card itself is a two layer

affair with a flying lead going to the back of it, to which you have to connect an external monitor to view the output from the Harlequin. There are four versions of the card, the only difference being the amount of

RUNNING HUSER

Once the equipment was all set up, I booted the *HUser* program to set the preferences for the card. This is a simple program which, through a series of buttons, takes you through the various parameters of the card and lets you choose which ones you need.

The instruction manuals tell you which parameters to set initially, as there's a bewildering range of choices, and this will get you set up. If the *HUser* program works, then the card is set up properly, and you can check this by putting a few test cards on your Harlequin screen. There are the usual colour bars, which are softly graduated from dark to light colours, and a monochrome test pattern too. Once *HUser* has been run, the card is set up and you can begin to use it.



Amiga animation bites back. You may have seen these teeth in action on ITV during the early hours of the morning advertising 0898 numbers!

memory on the card itself. Obviously the more memory you have the more graphics you can pump into your card, and with the larger models "double buffering" becomes possible for loading two pictures at once.


SETTING IT ALL UP

Putting the Harlequin into the Amiga is straightforward. Once the card is in, you connect an external monitor to the feed at the back of the computer, where the socket from the Harlequin pokes out. I was supplied two leads; one for the Sony tubed Citizen multisync which I have on loan from Citizen, and another for the standard Philips 8833 that I own. For reasons I'll explain, I used the board with the Citizen multisync, running my Amiga screens and the Philips RGB taking the output from the card.

REAL TIME PAINTING

The main drawback of a 24-bit (or even a 32-bit) card is that although it promises high quality graphics, you can't create any graphics on it in real time. This is not so on the Harlequin. What was needed was a good and fast real time paint package, and *TV Paint* looks like being just that.

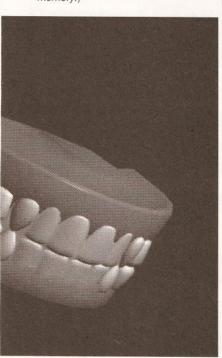
It's the best thing to hit the Harlequin in a long time, and it's a full 24-bit paint program written specially for ACS by TecSoft of France. Although previous versions of this software have been judged a little flaky and buggy, the newer versions of the software going out with the Harlequin are said to be more stable and bug free. As the program seems to be updated almost every week at the time of



Different in style to the choppers above – again the Harlequin graphics card comes off with flying colours

writing, it's impossible for me to review the latest version. But I have seen later versions and they seem to be more reliable than my version.

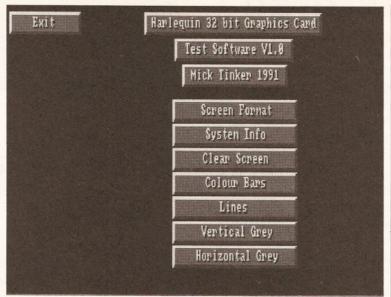
TV Paint is a 24-bit image creation and processing software package, enabling you to load and edit IFF 24-bit ILBM files as well as 24-bit files from other graphics machines such as the Targa, DEEP, and Caligari RENDITION formats. To perform image processing and other editing of 24-bit files in real time, the program and the Harlequin it drives must be inside an accelerated Amiga ie, an Amiga 2000 with a 68030 chip or an Amiga 3000. In order to function the program needs at least 8Mb of memory! This seems like a lot, except when you consider that the average image size is at least 1.5Mb. (And to think there was a time when 256K was a lot of memory!)



The proud boast of TV Paint is that it's a program designed by an artist for artists. This much is clear from the program's features, and the ease with which they are executed. The actual word the manual uses is "graphists," which is, I suppose, what you get for translating a manual from French to English yourself rather than calling in a professional. So you could say it's a program for artists, translated by programmers.

I should add that, apart from the odd mistranslation, it's a good manual, although the thing looks laser printed and for the asking price you'd have thought full colour might have been more appropriate.

The program comes on an absolute pile of disks, and a dongle (security device) to prevent anyone just copying the program, albeit a little fruitless if they did considering the outlay in memory and monitors



The HUser program's menu screen - the HUser takes you through the various choices you can make when setting the card's parameters

needed to drive the program.

Once you run the program the Harlequin screen bursts into life, whereupon you have all the colours of the rainbow in 24-bit. The quality is quite stunning and fast, but then you do have to have an 030 card to run it, so not a big surprise. Screen refresh isn't too slow, but if you've been used to the normal 8-12-bit graphics it will seem a bit slow.

But the quality of display is what gets you in the end. Try the airbrush, and what you get is a smooth spray of colour, like a real airbrush full of light! Quite a change from the usual blocky sprays of colour you get at regular Amiga resolutions. Other features have been carried over from regular graphics programs such as DigiPaint - for example "rub through", where you have one picture over another and rub it through so you can see the picture underneath. Edge transparency is another excellent feature, which enables brushes clipped from one part of an artwork to be pasted in smoothly in another position. You can also colourise, alter the density, shade and sharpness and antialias your image beyond recognition. Some of the tools are a bit less for the artist and more for the programmer. For example have you ever used a "ray" tool in you life? (You know the tools which draw lots of lines out from a common centre.) Will you ever use such a tool? Why do people put these tools in their art programs then? Beats the hell out of me!

Obviously, apart from the creation of original artwork, this system opens itself up to be used as a treatment station for photographic images which have been scanned in. Many bureaus offer this service. taking a photo or slide which you send them and making a 24-bit graphics file. Once on disk it's yours

to transform in many exciting ways.

TV Paint is the only 24-bit program to enable you to work in 24bit on screen in real time, and that's got to be worth the money.

RASTERLINK REVAMP

This is a piece of software (formerly called ImageLink) written by Active Circuits Inc, which enables you to take one type of graphics file and make another, quickly and simply. This new version permits direct conversion, not in this case to a file on disk, but to a buffer in the Harlequin. What you're doing is writing the file to the screen in Harlequin format instead of a graphics file format to disk. This is handy for displaying screens on the card as well as chopping other 24-bit files for use in DTP etc from alien formats. I've used Imagelink before now, and this program is much more solid and reliable, and produces more faithful formats, especially when writing to an alien format, especially for a different machine like the PC or the Mac.

TO SUM IT ALL UP

The 24-bit revolution won't really have arrived until the Workbench itself is a 24-bit operation, so that

00000000 SHOPPING LIST Harlequin 32-bit card 1500 (1.5Mb)£1286.63

2000 (2.0Mb)£1404.13 3000 (3.0Mb)£1521.63 4000 (4.0Mb)£1639.13 by Amiga Centre Scotland 4 Hart Street Lane Edinburgh Scotland EH1 3RN ☎ 031 557 4242

the same display is used for text and everything else, without the need for an add-on board and screen for video work. It does bother me that it takes something like the Harlequin to be invented when the Amiga should feature these kind of graphics as a matter of course, if the spec was moving at the same speed as other developments. I suppose you can't have everything.

Important programs to feature direct Harlequin support, are Art Dept Professional 2 by ASDG and Real 3D (Activa), although any 24-bit file can be converted and sent to the card via RasterLink. The teeth and helicopter images on these pages were in fact created with Imagine, loaded as 24-bit images and then displayed courtesy of the Harlequin

So all things considered the Harlequin is a very tasty piece of kit, and I wouldn't hesitate to recommend it to anyone wishing to go into 24-bit graphics or desktop video. The quality is up there with the professional workstations, and yet you can pick up the whole caboodle for about £1500. AS

CHECKOUT HARLEQUIN

Output

The full 32-bit output looks lovely, even in interlace on a Philips 8833. Video output is possible for single frame animation. 16 million colours are as many colours as you'll ever need.

Speed

Modestly fast considering the amount of graphics being moved around. Redrawing a screen only takes a minute or so, and with an accelerator the process is even

.... Fairly good, although perhaps TV Paint

could do with a more jazzy manual. **Price Value** 00000

Documentation

Expensive by beginners' standards.

Compatability Via RasterLink the board can display pictures from all manner of 24-bit sources. and direct support is available from a number of significant Amiga graphics

programs.

Nothing short of excellent, especially using TV Paint, as you can create and display artwork previously reserved for £70,000 graphics workstations. Totally professional quality, and no mistake.

Overall rating • • • • •

What we have here is the standard PAL frame buffer by which others will be judged. Although many more will come into the market under this price, few will match its spec and quality. My only hope is that more mainstream 24-bit software will come along soon, as promised ..

Price Busters!!

Graphics & General
Advantage64.99 Art Department
Pro 2139.99
Broadcast Titler 2 169.99
Colourburst479.99
Deluxe Paint IV54.99
Digipaint III34.99
Disney Animation Studio
Studio
chapinos tromonop Thos
Flow 3.059.99
Imagine147.99
Personal Finance
Manager19.99
ProDraw 2.089.99
Real 3D Beginners99.99
Scenery Animator49.99
Spectra Colour39.99 Vidi Amiga89.99
Vidi Colour Solution139.99
Vista34.99
Vista Pro64.99
VISIA 1 1004.39

Podscat Graphics Tablet	
RocGen Plus134.99 RocLite Drive54.99	*
RGB Splitter59.99	*
Rendale 8802 Genlock149.99 Mode Switch Box for 880229.99	
Scanner	*
1.5Mb RAM with clock82.99 Audio Engineer Plus159.99	* *
512K RAM with clock29.99	*

Educational

Compendium 6	26.99
Distant Suns 4.0	49.99
Fun School 4 Series.	15.99
GB Route Plus	54.99
Micro Series	16.99

Development & Utilities

AMOS	32.99
AMOS 3D	22.99
AMOS Compiler	19.99
Can Do V1.5	64.99
Cross Dos	22:99
Diskmaster	32.99
Hyperbook	42.99
Quarterback	39.99
Quarterback Tools	44.99

Hardware

A1500 CPU Case	.169.99
A1500/2000 40Mb	
Quantum Card	369.99

DTP	2	Word	processing
DII.	~	TTOTA	DI CCCCOTTING

Audition 4......34.99 *

Stereo Master......29.99
Soundmaster.....84.99
Techno Sound Turbo ..29.99

Deluxe Music Const.

Excellence 2.0	59.99 *
Kind Words	29.99
Pagesetter 2	39.99 🗱
Page Stream 2.2	139.99
Pen Pal	54.99 *
Protext V5.5	99.99
Professional Page	169.99 🗱
ProWrite 3.2	89.99
Quickwrite	29.99 🗱
Scribble	29.99
Transwrite	29.99 🗱
Wordworth 1.1	89.99
Works Platinum	59.99 🗱

FREEPOST or £5 Securicor

48 hour despatch (cheques 7 days)

Cheques should be made payable to Softstore Access and VISA cards accepted

Softstore, 410 Bath Road, Slough, SL1 6JA

0628 - 668320 CALLERS WELCOME

Swift Microcomputers Ltd

84 High Street North, Dunstable, Bedfordshire, LU6 3HP Tel: (0582) 476257 Fax: (0582) 478258

COMPUTERS

COMMODORE CDTV \$446

> AMIGA A500 + CARTOON CLASSICS £349

AMIGA A500 + 2Mb RAM CARTOON CLASSICS

A500 WITH
1Mb RAM EXTERNAL
DRIVE
\$369

SUPRA 52Mb HD £375

SUPRA 105Mb HD

GVP 52Mb HD €375

3.5" DS/DD DISKS

50£21.00
100£33.00
250£77.00
500+Call for best price

3.5" DS/HD DISKS

10	£6.00
50	.£28.00
100	.£54.00

PHILIPS CM8833 Mk2 £215 inc. lead

KAO BRANDED 3.5" DS/DD

Box of 10 DS/DD **£6.50**

UPGRADING

Internal drive£48
External drive£49
Cumana drive £59
.5Mb RAM£21
1Mb RAM (+)£41
2.04 K/Start£49
Hi-res S/Denise .£36
Fatter Agnus£49
ROM Sharer£29

PRINTERS

Canon BJ10e	£239
Star LC20	£150
Star LC24-10	£219
Star LC200	£209
Star LC24-200	£269

HOW TO ORDER

Visit our showroom with easy parking or send cheque/postal order to the above address. Visa and Access accepted.

ALL PRICES INCLUDE VAT AND DELIVERY
ADD £9 FOR NEXT DAY DELIVERY

SPECIAL OFFER QUANTUM

HARD DISK DRIVES

52MB 105MB			£155 £265
50115	0001	 6 1	0170

52MB SCSI 64K Cache £170 105MB SCSI 64K Cache £285

UPGRADE KITS AVAILABLE FOR PC's AMIGA's and ATARI

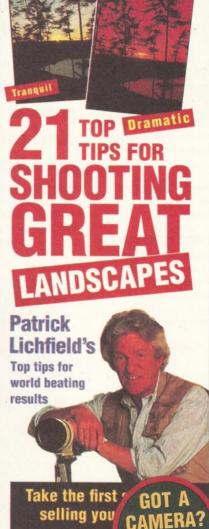
0800 220912



Prices exclude VAT and Delivery
Allow up to 28 days for delivery. E & OE

VISA





GET A

COPY

Will you be the PHOTO PLUS/Ektar Photographer of the Year?

Worth £1-89 PLUS free

Developing & Printing offer

FREE FILM COS FREE:

Kodak

TESTS

Reviewed and Rated:

7 tele zooms PLUS 5 sub-£300 AF SLRs

TIPS

Take Winning Shots

3 prize-winning amateurs reveal their secrets

Problems Solved

Tricky questions answered by the experts

TECHNIQUES

21 Top Tips for Landscapes

All you need to know to take great shots

Darkroom Plus

How to process your first black and white film

OUT NOW!

from

Ulure

The hottest PHOTO magazine to appear for years

Packed with ideas inspiration information

All you need to become a better photographer

PLUS
A FREE
KODAK FILM!

Ask your newsagent for a copy, or in case of difficulty call our subscription

HOTLINE 0458 74011



The rugged look – created courtesy of the fourth recursion level on Genesis. Compare this with the picture below right: you'll see that the higher the level, the more finely tuned the fractal pattern becomes

long time ago, in a galaxy far away, a chain of nuclear events led to the birth of the Earth. In those terms creation seems simple, but it's far more complex than that...

Since man appeared on the Earth, he's pondered over the magic of creation, developing mystical theories hoping to understand. Eighteenth century philosophy tried to rationalise creation with the edict that there is no effect without cause. They were not far wrong...

FRACTAL POWER

At the beginning of this century a branch of mathematics known as

cause has its effect. *Genesis the Third Day* works with fractals, creating landscapes in 3D.

GENESIS THE THIRD DAY

With Genesis you have the power to create your own worlds, view them from any angle, height or distance and zoom in on any special features such as lakes, valleys, waterfalls or meandering rivers.

Genesis is fairly simple to use. Once installed, you control your design by means of self-explanatory functions on pulldown menus and pop-up requesters. the manual also gives a guide to keyboard shortcuts.

Another facility is the graphical obvserver view. You can fix your view point in relation to the landscape at any distance, height or angle. Here, you're looking in detail at the foot of the cliffs on the lakeside



fractals was identified. It has since been found that fractals are an effective way of simulating nature.

Fractals can create a 'natural' effect. They mimic a chain of being – they start from a 'seed', grow and change. All this seems random, as in nature; it is in fact determined – remember every

SOWING THE SEEDS

The first choice you have to make when creating a new landscape is to pick a 'seed' for random numbers. This number will dictate the sequence of random numbers which later determines the meandering of rivers or heights of the landscapes.

Any number can be entered - it


New World Generation

Fractals have come a long way since their days forming snowflakes, dragons and paisley patterns. Alison Harper takes a look at Genesis the Third Day and joins up with the fractal generation

is best to experiment until you find a landscape you feel you'd like to work on. As I've little imagination when it comes to picking numbers from the air, I tried the serial number from my Harry Connick Jr album and my date of birth. As luck would have it, these

for, you can still alter the shape of things to come. The height of any of the points on the wireframe can be altered simply by clicking and dragging with your mouse.

When you're happy, click on OK. You can then locate springs. As is



The same landscape as above left. Here though it's drawn at the third recursion level. This gives a more undulating landscape as it is made up of fewer points and triangles

turned out to be quite effective...

Next you are required to specify a spring probability. This is largely a matter of taste – are you looking to create a water-logged landscape or not? Again you have to try it all out for yourself when you're starting out. I preferred to err on the side of caution and chose a probability of 0.5 to start with.

SPRINGING INTO ACTION

Genesis now jumps into action to calculate the landscape as it stands at recursion level 1. At this point a simple wireframe is displayed which consists of 19 points and 24 triangles. This formation is the basis of your future landscape – but don't worry if it's not what you were hoping

the case throughout *Genesis*, you can always plump for the default option. As ever you have total control. Whatever you decide it would be wise to point out that more springs means more rivers which add to your landscape's individuality.

ON THE LEVEL

You can at this stage draw a picture of your landscape. However if you do so at recursion level 1, you'll find a blocky representation of what a landscape is supposed to be. For a scene which takes on a more realistic shape, you need to increase the recursion level to at least 3.

Recursion in simple terms is the repetition and sub-repetition of an idea. Thus, in *Genesis*, with each

increase in level, the landscape becomes more finely defined by an increase in the points and small triangles making up the landscape. At Genesis' maximum recursion level (level 5) up to 118099 points, 23600 triangles, 1,200 springs and 2,000 lakes can be supported.

The big limitation here is the memory used to store the

customise your picture's colours. By clicking on the right mouse button. you'll see two menus - Project and Color. Choose Color... Although it's the least technical of all the functions, it has a stunning effect on the look of your lamdscape.

It's quite amazing what a few simple colour changes can make. You have the option of changing the

At the peak of perfection - Genesis gives you free reign to alter your design at any stage of its creation. Abstract landscapes form the basis of a scene which is out of this world...



landscape's data and the time taken for your Amiga to draw a new landscape on a higher level. It can take hours rather than minutes, particularly so if you have a large number of lakes to be 'filled'. This was a problem working on an A500 Plus. While 1Mb RAM is sufficient to use Genesis, problems will arise on occasion at level 4 and there's not a hope of reaching level 5 - 2Mb and a lot of patience are recommended.If memory management turns out to be a problem, the manual supplied with Genesis does give some useful tips.


COLOUR AND SPICE

There's hours more fun to be had once the landscape is drawn. Here colours of contours, cliffs, sky, shadows and water. By altering the RGB colour slide scale, your landscape can take on the appearance of a volcanic island, an Alpine, Martian or desert landscape. Red rivers, a dark sky and dark cliffs could mean a volcanic landscape. Surrealist tendencies are also catered for!


Colour adds life and character to your landscape, but why stop there? You can alter the sun's angle to cast varying shadows over the landscape to create just the right atmosphere.

SAVE THE WORLD

With Genesis, your fractal creations are easily saved out to disk in IFF or HAM format, whichever you prefer, by



Changing the colours on your landscape can have a dramatic effect. you Here, snow was added to the contours by colouring them white and the can cliff faces were lightened to create an Arctic landscape



The observer view in use. Here a landscape has been zoomed in on from the side. With such possibilities, Genesis enables you to create a wide range of landscapes from just one set of fractal data

choosing the appropriate command form the Project menu. Individual picture files can be saved for animation and can be combined with or altered by an art package.

There's always another option if you wish to continue work on your landscape at a later date: data can be saved to reconstruct the fractal scene you were working on.

AND THERE'S MORE

Anything you could wish to adjust has this potential. There are numerous facilities for those into animation. There are varying degrees of overscan and script commands are possible for drawing a series of pictures eg from dawn to dusk. Object files can be created to import landscapes into animation and 3D modelling programs like Turbo Silver 3, Sculpt 3D and Videoscape 2 and the like.

The Genesis package comes with a manual which is comprehensive in its coverage, although somewhat haphazard in contents. The Hints and Tips section comes somewhere in the middle of the manual: it would have made a handy appendix.

If you get stuck, Genesis comes with a second disk called "Data-Disk". This has some pre-drawn landscapes to load into Genesis to see what can be achieved.

Also included in the package is DEM2GEN which has been created from USGS Digital Elevation Model data. This enables you to fly over points of interest in the US, on the moon and Mars. You can cover up to 400 square miles.

CONCLUSION

There's an argument for saying that Genesis is an expensive executive toy, nevertheless it's addictive and you'll certainly get hours of use from the software. Creating new and more appealing landscapes will be an ongoing challenge for the true

perfectionist. Hours can be passed twiddling the options open to you. Maybe you didn't like the lakeside screen and would have preferred your fractals to work on a canyon.

Animation is the main attraction of Genesis. Using ARexx macros or picture scripts, series of pictures can be brought to life.

As a newcomer to fractals, I was amazed by what Genesis had to offer. Thanks to the power of fractals and Genesis, you can let your creativity loose - go on there's a whole new world out there.

00000000

SHOPPING LIST

Genesis the Third Day£49.95 by Microillusions Software distributed by: Software Business Ltd Brooklands, New Road St Ives, Cambridgeshire PE17 4BG **☎** 0480 496497

CHECKOUT GENESIS

Ease of Use

Wide range of easy to use controls. Mastering the observer view to zoom in can be on the tricky side though..

Speed

....

Lamentably slow at the higher levels.

Output

Devises striking landscapes at the touch of a few buttons. It can be frustrating if you're aiming for a definite idea.

Documentation

.... Rather haphazard in content, it contains everything you need to operate Genesis.

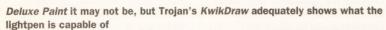
Overall rating • • • •



Genesis is great value considering its potential. Addictive enough for the casual fractal investigator.

Mightier than the Mouse

Having problems with your Amiga mouse? If so, then Trojan's new lightpen could be for you. Jason Holborn takes a look at what it has to offer



ightpens used to be trendy back in the early eighties, but the dominance of the mouse has reduced their appeal tremendously. But for education and graphics work, the lightpen still has a lot to offer. Is the pen mightier than the mouse?

Using a mouse is something that doesn't come naturally to most - if it wasn't for Xerox Research Laboratories, we'd probably still be using lightpens. The lightpen provides a more natural method of controlling a computer which is closer to the pens, pencils and crayons we were taught to use at school. Instead of drawing on paper though, you point the lightpen at the screen as if it were your canvas.

The lightpen does not leave any marks, so you don't have to clean the screen each time you use it. Instead, the lightpen contains a sensor enabling the computer to tell where on the screen you are pointing. Using a paint package, for example, the computer then provides the ink for your electronic crayon.

MOUSE SUBSTITUTE

Hoping to fill a gap in the market, Trojan has released its Amiga lightpen. This connects to your Amiga via a cable which plugs into joystick port 2 (the one that gameplayers use!). Modelled in a shade of grey, the styling of the pen leaves a lot to be desired. I always thought that pens were rounded, but Trojan seem to have got some idea into their heads that a square pen is better -Have they heard of ergonomics? In use, the pen is a little uncomfortable at first, but you soon get used to it.

The pen is designed to emulate the operations of the Amiga mouse, hence the presence of two buttons at the base of the unit. These take

the place of the two mouse buttons, enabling you to access pulldown menus and select without having to go back to your mouse. These buttons have a very positive feel to them, which certainly helps when using the pen with paint packages.


PEN PATCH

Supplied with the pen are two disks - one for those who don't have Workbench 2.0 and another for those lucky A3000 and A500 Plus owners. That second disk is quite a new addition, as the first batch of lightpens only went out with the 1.3 driver software. To the despair of users and Trojan alike, the driver didn't work under 2.0, so the company had to throw in an updated driver for 2.0 users. You may find some shops still have old stocks of the 1.3-only lightpen, so check that the pen you buy comes with a 2.0compatible driver before you hand over hard earned cash.

Once installed, you line up the onscreen pointer with the lightpen's point. This is achieved by placing the pen on the screen and moving the pointer using the right Amiga and cursor keys until they match up. Then you're ready to scrawl all over your screen. The pen works best with a monitor, but it works fine with a TV as well (don't worry, I did test this!).

The lightpen driver software is a clever piece of coding. Once installed, the Amiga is tricked into thinking that you're using a mouse, so any program which runs under Intuition works with the pen. I tested it with various programs including Deluxe Paint 3 & 4, Professional Page 2.1, ShowMaker and was surprised to find that the pen worked.

Trojan includes its own paint package called KwikDraw, but it's a rather feeble program which is by no



It's not the ergonomic design you'd expect, but it's still comfortable to use. The two buttons at the base of the lightpen are the two 'mouse' buttons

means competition for DPaint. Treat it as nothing more than a tester and you won't be disappointed!

PEN PROBLEMS

Sounds perfect? Unfortunately things aren't as clear cut as they first appear. For starters, as all lightpens work by detecting the raster position, the pen doesn't like dark colours one bit, if you have a large area of black on screen and you try moving the pointer over this, the pointer gets lost until you move the pen back to a lighter region. This isn't a fault, but a limitation with lightpens in general.

Another problem I found was that the lightpen doesn't have anywhere near the resolution of a good mouse. If you try and freeze the pointer in a single position, it hops around the surrounding 4 pixels or so. This isn't too much of a problem if you're clicking on large gadgets, but try painting a detailed picture with the pen and you'll get rather frustrated.

For some reason, the lightpen driver software doesn't seem to like interlaced screens. It will work with an interlaced program, but the lightpen driver software seems to interfere with the way interlaced screens are drawn by the Amiga, rendering the display rather unreadable.

TO SUM IT ALL UP

I am impressed by Trojan's lightpen. It's not fair to put it down because of problems you'll find with all lightpens. This serves to demonstrate why the mouse has become so popular. That problem with interlaced screens needs to be sorted out, but apart from this minor gripe, the pen performed faultlessly.

If you have children or find a lightpen preferable to a mouse, then I can recommend this. I've used a few lightpens, but Trojan's is by far the best I have encountered. AS

000000000

SHOPPING LIST

Trojan Lightpen £39.99 by Trojan Products Unit 7, Dafen Park, Llanelli. Dyfed Wales SA14 8LX ☎ 0554 777993

CHECKOUT TROJAN LIGHTPEN

Ease of Use

What is more natural than using a pen?

Features

Poor ergonomic design aside, the lightpen has all the features you'd expect.

Documentation

Rather thin but everything you need to know is in there, which is all that matters.

Operation

What spoils the operation is driver software interference with interlaced screens.

Overall rating • • • • •

The Trojan Lighpen not only fills a gap in the market, but fills it well.



A surprisingly unique shape and much more compact than most impact printers.



An amazing capacity to handle 130 column printing on A3 landscape and A2 portrait.



Astonishing versatility includes multipart printing, bar-code printing and multi-emulation.

WHEN YOU LOOK AT THE NEW DL1200 THE ONLY THING THAT'S NOT SURPRISING IS THE NAME FUJITSU.



The added distinction of a colour printing facility.



Astonishingly high-quality 24 pin printing.



A remarkably wide variety of designer fonts available on memory cards.



Incredibly, the DL1200 carries a price tag of under £500.




And all this courtesy of Fujitsu, the world's second largest computer company.

AS/3



The global computer & communications company.



Please send me further information on Fujitsu's new DL1200 printer.

Title ______Company _____

Address ______Postcode ____

Fujitsu Europe Ltd, 2 Longwalk Road, Stockley Park, Uxbridge, Middx UB11 1AB. Tel: (081) 573 4444, Fax: (081) 573 2643.

WeServe

of Hampshire Best for service

Visit our showrooms. See before you buy. High quality products. Full technical support.

New 24pin Colour* Citizen 224

Enhanced 24pin printer, *optional colour with easy to use control panel 2 year warranty. Price with cable & paper

£225 inc VAT

Optional Colour kit £26.00 with printer Amiga printer driver £5.00

All Citizen printers have 2 year warranty

Swift 24E

Enhanced 24pin. Colour printer with cable & paper

Citizen Swift 9

with cable & paper

Citizen 120D +

with cable & paper

Panasonic

KXP1123

printer available. With cable & paper

Probably the best 24pin mono

£175 inc VAT

£119 inc VAT

£275 inc VAT

Printer Drivers

 Citizen Swift Colour
 5.00

 Canon BJ-10e
 4.95

 Deskjet 500 Colour
 9.95

 Deskjet 500 Mono
 4.95

Printer Dust Covers

from £4.70 inc VAT

Deskjet 500

HP 300dpi Inkjet printer. Laser quality at dot matrix price. 3 year warranty. With cable & paper

£359 inc VAT

Canon BJ-10ex

360dpi Inkjet printer with cable & paper £229 inc VAT

Star SJ-48

360dpi Inkjet printer with cable & paper

£229 inc VAT

Panasonic/Epson

£179 inc VAT

KXP1170 9pin	134
KXP1124i 24pin	227
KXP4420 Laser	761
Epson LX400 9pin	135
Epson LQ450 24pin	239
Epson LQ570 24pin	281
Epson 4100 Laser	839
Prices include VAT cable & p	aper

Naksha Mouse

for Atari ST & Amiga with house & mat

£21.50 inc VAT

Squik Mouse

for Atari ST & Amiga

£13.90 inc VAT

Prices include VAT cable & paper Naksha Scanner

200 to 400dpi. 105mm width with express-IT software

£109 inc VAT

True Mouse

for Atari ST & Amiga

£15.90 inc VAT

New HP Deskjet 500 Colour

300dpi colour inkjet printer. Colour laser quality at 1/10 of the cost. 3 year warranty. Price with cable & paper

£579 inc VAT

Replacement Cartridges £29.00
Amiga printer driver £9.95 (free with printer)

Philips CM8833 MK1

Refurbished Colour Monitor
1 full years warranty with cable

£169 inc VAT

Philips CM8833 MK2

Colour monitor with cable £219 inc VAT

1/2 Meg Ram + Clock £24.95 inc VAT

Cumana CAX354

£54.95 inc VAT

GVP Series 2 52M

for A500 £379 inc VAT

Accessories

Joystick/Mouse twin extension 4.70 3M Joystick/Mouse lead 3.75 A500 Printer cable 7.95 Modulator/Disk Extension 10.95 23way Plug or socket 2.95 A500 Dust Cover 4.70 A501 1/2M Memory + Clock 29.00 Mouse Mat (thick soft type) 4.95 Mouse House 2.95 1M internal 3.5" drive 57.50 A500 replacement PSU 39.00 1/2Meg Ram NO Clock 23.90 GVP Series2 52M (A1500) 289.00	
	_

Amiga 1500

with full software pack

£549 inc VAT

CBM 1084SD

Colour monitor with cable

£229 inc VAT

1M Cartoon Classics +

£349 inc VAT

SONY

DISKETTES

SONY branded (lifetime warranty)

(100% certified error free)

10x	3.5	DS/DD	135tpi	 7.50
50x	3.5	DS/DD	135tpi	 32.30
		DS/DD		
250x	3.5"	DS/DD	135tpi .	 141.00
1kx	3.5	" DS/DD	135tpi	 540.50

DISKETTES SONY bulk

(lifetime warranty) (100% certified error free)

10x 3.5" DS/DD 135tpi	5.95
50x 3.5" DS/DD 135tpi	19.80
100x3.5" DS/DD 135tpi	37.95
250x3.5" DS/DD 135tpi	88.42
1kx 3.5" DS/DD 135tpi	
50 x 3.5" Disk box with lock	
100 x 3.5" Disk box with lock	7.50

Phone for our 60 page catalogue
EDUCATIONAL AND GOVERNMENT ORDERS WELCOME
All products have a 30 day money back & 12 month warranty.
Prices are subject to variation without prior notification.
Established 6 years. 3 minutes from M27 Junction 11.
Free parking. Open 9 to 5.30 Monday to Friday & 9 to 5 Saturday
Postage 94p (80p + VAT) Securicor £6.46 (£5.50 + VAT)

WeServe



Larger items delivered by Securicor



Amiga/Shopper Dept. 40-42 West Street Portchester Hants PO16 9UW Tel: 0705 325354

S-S-Stereo Master

hen MicroDeal launched its Master-Sound sampler way back in 1989, it heralded a new age in Amiga samplers. Back then samplers were terribly expensive things, but the low price of MasterSound finally gave the average user the chance to experiment with the fascinating world of sound sampling. Within weeks it outsold virtually every other sampler on the market, laying the foundations for a flood of other budget samplers soon to fill the marketplace.

These days MasterSound is no longer the market leader it was. With better (and often cheaper) derivatives now available (eg New Dimensions TechnoSound Turbo), MasterSound has been relegated to the back of the samplers line up. Not wanting to be left behind, MicroDeal is now back on the offensive with the launch of Stereo Master which is effectively MasterSound 2. Boasting everything the competition has to offer with a few tricks of its own, Stereo Master is set to regain the sampling throne for MicroDeal.

HOW BIG IS IT?!

While everyone else was churning out samplers the size of disk drives. MicroDeal was one of the first companies to produce a truly microsized sampler. Its original Master-Sound set the trend, but it has gone one better with Stereo Master by producing a sampler that is smaller than ever. The casing takes up about 3 square inches of desk space, while the PCB inside is smaller still - 1 by 3 inches. Seeing such a small, yet 30 capable sampler makes you wonder what other manufacturers are actually up to. If MicroDeal can squeeze so much power on to such a small PCB, why can't the rest?

Stereo Master connects to the Amiga via the parallel port. If you've got a printer, then I'm afraid it'll have o be unplugged whilst Stereo Master s connected, so it's hardly the kind of thing you can plug in and forget. Most samplers share this common problem, although some sampler nanufacturers do seem to have got the message by building in parallel ort pass-thru connectors, which is a

Having done very nicely out of Master Sound, MicroDeal has upgraded its budget sampler to make it even better than before. Jason Holborn grabbed a sample



Master Sound – the cheap and cheerful sound sampling facility

very good idea indeed. Even Omega Projects' budget sampler SoundTrap boasts a pass-thru, so there's simply no excuse for it not being there.

Input to Stereo Master is via one of those hideous 3.5 mm stereo jack sockets which I've grown to hate. Most stereo samplers boast at least two separate phono connectors these days, enabling the stereo signal to be fed in via two separate cables, which I feel is a better bet if you're intending to use the sampler for more serious applications. If you're just going to plug the thing into your CD player, then the connector supplied will do the job well enough. Thankfully MicroDeal does include a suitable cable, so you can plug in and go straight away.

S-S-S-STEREEEEOOO!

Stereo Master supports sampling in full stereo. Obviously you'll need a sound source which can output a

PROVIDING THE COMPETITION

Back in the days when MicroDeal launched its original MasterSound, the Amiga samplers market was a considerably less crowded place. These days though, trying to pick the sampler that is right for you is a daunting task for even the most experienced Amiga musician. Here's a quick rundown of Stereo Master's direct competition.

TECHNOSOUND TURBO – Soon to be upgraded to 12-bit or possibly even 16-bit resolution, New Dimensions' TechnoSound Turbo is the yardstick by which other budget samplers are measured. Featuring full stereo sampling with rates of up to 55 KHz, TechnoSound produces some of the cleanest and sharpest samples of any Amiga sampler.

The TechnoSound software is a very polished affair which looks quite similar to the software bundled with Stereo Master. It doesn't come with a sample sequencer like Stereo Master, but its digital effects give Stereo Master more than a run for its money. One nice feature which Stereo Master doesn't have, is the ability to switch between stereo and true mono sampling (ie, all sampling memory is allocated to a single channel).

SOUNDTRAP 3 – Omega Projects' Sound Trap 3 is starting to look a little long in the tooth these days, but it's a good sampler nonetheless. Unlike Stereo Master, it doesn't support stereo sampling, so it's a little limited in this area.

To be fair, SoundTrap was going to have stereo sampling, but designer Bob Lindsay decided against such a feature to ensure that quality of mono sampling was kept as high as possible. As a result, SoundTrap 3 has a very good frequency response indeed. SoundTrap did come with its own sample editing software, but Omega has since scrapped this in favour of the industry standard AudioMaster 3 software.

AMAS – MicroDeal's 'professional' sampler is AMAS, a nifty little 8-bit sampler which boasts both stereo sampling and a full-featured MIDI interface. The sample editing software supplied with the unit fully supports MIDI, allowing you to use the Amiga as a dedicated sampler when it is hooked up to a MIDI interface.

Having owned AMAS for over three years now, I have to say that I'm not that impressed with it. For starters, it only supports sampling rates of up to 29 KHz and the maximum length of any sample is restricted to a paitry 200k (although you can have several 'banks' in memory at once). MicroDeal has recently upgraded AMAS and I'll bring you more on this new release as soon as they send me one for review.

stereo signal, but this shouldn't prove too much of a problem. For those who long for the good old days, it can sample in mono. although it doesn't enable you to grab mono samples using all available sample RAM - only one of the two banks assigned to the stereo sampling channels (the available RAM is split between them). This isn't a problem on an expanded

25%, 50% and 75%. It sounds impressive, but it's just a cut down version of AudioMaster's 'Tune Waveform' function.

Also new to Stereo Master and possibly to Amiga budget samplers in general is a new 3D Fast Fourier display function which plots the frequency content of a sound as a graph. There's no doubting that it looks pretty, but it's just a cosmetic

including realtime reverse, pitch bend, ramp pitch up and pitch down. Most give you control, but this is by no means comprehensive.

I must admit that I wasn't totally convinced by Stereo Master's effects section. For my money, I still think that TechnoSound's effects section is far more comprehensive and most certainly more fun. What would have been nice is the ability to apply many simple process. What you must do is assign each of your 'instruments' to a key on the Amiga keypad and then tap out the tune when the sequencer is put into record mode. You can edit events individually, but even then you don't get a lot of control.

The Stereo Master sequencer is a fun to use addition. It works best with sections of music rather than individual instrument samples, but don't all sample sequencers? The present release seems to group the Amiga sound channels into two stereo tracks (pairs) for editing wouldn't it have been better if it provided four individual tracks?

A SOUND PURCHASE?

Stereo Master has some rough edges, but it remains one of the best budget samplers. Those used to programs like Audition 4 and Audio-Master 3 may hate the editing software, but it's got enough to cancel out these neg-ative points. If you want a cheap and cheerful sampler, try Stereo Master - the sound is top notch and the added effects and sequencer sections reinforce a fine product. Stereo Master comes highly recommended. (AS)



MED it may not be, but the Stereo Master sequencer is a fairly powerful tool nonetheless

MasterSound owners will instantly recognise the familiar look of Stereo Master's front end

machine, but the length of samples

Stereo Master supports sampling

is cut ifsampling on a 512k A500.

rates of up to 55.9 KHz in mono,

although this is halved when you

doubting that such a high sample

rate produces very clear samples,

start sampling in stereo. There's no

but it's hardly practical. After all, few

music packages support such high

sample rates. Even then you'll find

yourself running out of RAM rapidly.

that they're some of the cleanest

below the £100 price barrier. It

The quality of samples is very high - in fact, I'd go so far as to say

samples I've heard from any sampler

doesn't quite match up to the quality

of Audio Engineer, but then Audio

Engineer does cost four and a half

times the price of Stereo Master!

feature. More advanced sampling fanatics may find it useful.

ECHO, ECHO, ECHO...

Prompted by the popularity of the effects section built into Techno-Sound Turbo, MicroDeal has built in an effects system which enables you to carry out weird and wonderful realtime transformations on an incoming sound source. Dedicated effects units cost a bomb, so something like SoundMaster's effects section could prove to be useful to amateur musicians. It includes the usual reverb, variable echo and phaser (which is particularly good!), chorus and stereo pan effects which you'd expect, plus a few extras

of these effects to grabbed samples - then again, even TechnoSound doesn't allow you to do this!

SWEET MUSIC...

Finally, we come to Stereo Master's sequencer section, a fun feature which enables you to create tunes from short snatches of sampled sound. The demo sequence which comes with Stereo Master is impressive, bidding well for the sequencer.It's a simple affair but by no means competition for MED.

Songs can be constructed from up to 18 samples, all of which must be recorded at 14.4 KHz, so you can forget about those nice 55.9 KHz samples now. Recording tunes is a

000000000 SHOPPING LIST Stereo Master.....£39.95 by MicroDeal PO Box 68, St Austell, Cornwall PL25 4YB ☎ 0726 68020

CHECKOUT STEREO MASTER

Features

Samples in both mono and stereo, comes

....

complete with both an effects system and a powerful sequencer - what more could you ask from a sampler?

Sound Quality

Not quite on par with something like Audio Engineer, but then it doesn't cost £200! On the whole, the sound quality of Stereo Master is very good indeed.

Ease of Use

The rather quirky editing system gets in the way a bit, but apart from that it's a nice straightforward package.

Price Value

It's still slightly more expensive than its main rival, but then what's £5 these days! - £40 for a sampler of this quality is still damned good value for money.

Overall rating • • • •

TechnoSound left MasterSound for dead, but Stereo Master is unlikely to be beaten that easily! Choosing between them has now become virtually impossible!

CLOSE TO THE EDIT

Once you've grabbed a sample, you'll want to clean it up, chopping out the bits you don't want etc. Stereo Master's editing facilities are comprehensive, especially when compared to those in similar samplers. You can carry out the usual cutting, copying and pasting of regions, zooming in and out of the sample etc. What lets these functions down is their speed of execution - even the fairly menial task of cutting out a section of sample seems to take an eternity, especially if you're used to the speed of a program like AudioMaster.

Stereo Master also boasts an impressive selection of specialist sample editing functions including a stereo bounce facility which takes a mono sample and 'bounces' it between the left and right sound channels. You can compress a sample by three fixed amounts -

JARGON BUSTING JARGON BUSTING

SOUND SAMPLER - A sound sampler is a device which converts an analog signal from a CD player, Walkman etc into a series of numbers which can be manipulated and played back by your computer. The heart of all samplers is an Analog to Digital Converter circuit, the piece of silicon that does the work.

KHZ (Kilohertz) - KiloHertz are units express the number of times per second (multiplied by 1000) that a sampler 'slices' up a sound as it is grabbed into memory. Therefore, a sampled grabbed at 55.9 KHz has been sliced into 55,900 individual numbers for every second of sample. The general rule is that the higher the sample rate, the better the sound quality.


SEQUENCER - A sequencer is a program that enables you to 'arrange' sounds into a given order to produce music.

PHASER - When applied to a sample, a phaser produces a subtle whooshing sound reminiscent of the sound produced by an analog synthesiser by mixing a sound with itself. You've probably heard it a million times on pop songs groups like Depeche Mode and Erasure use phasing effects extensively.

CHORUS - A chorus effect produces a fatter sound by blending a sound with two copies of itself - one played at a slightly higher pitch and another at a slightly lower pitch. This produces a nice harmony effect.



POWER COMPUTING



Prima..the high performance, low cost hard drive for Amiga 500 computers. Prima blends a large capacity, low power Quantum hard drive with the AdIDE host adapter for an unbeatable combination.

Prima replaces the internal floppy drive but includes Shuffle Board to make your external floppy drive DFO:. Prima features auto-booting from FastFileSystem partitions, high speed caching, auto-configuring, and A-MaxII support. Formatted capacities of 52 and 105 megabytes are currently available.

Prima comes complete with instructions, software, and all the hardware necessary for a simple, clean, no-solder installation. It does require an A500 with switching power supply, 1 megabyte of RAM, and an external floppy drive for setup and installation.

52MB £299

105MB £399

Requires 1MB of RAM & external floppy drive.

A500 INTERNAL HARD DRIVE

- 20MB formatted
- a 2" Hard Drive
- High quality ICD interface
- Simple plug-in fitting

ICD FFV + VGA Monitor

£199 40MB, 60MB, 80MB

	1 (;	D	Sign	To the	
100 4 10						

£175 ICD AdSpeed ICD Flicker Free Video £250

ICD AdRAM 2080 Expand A2000/1500 up to 9MB of RAM

AdRAM with 2MB AdRAM with 4MB AdRAM with 8MB

OMB (A500 only)	£89
2MB (A500 only)	£159
4MB (A500 only)	£229
CD AdRAM 560, 2MB Upgrade	£199
ICD 1MB RAM BOARD A500+	699

Official U.K. ICD distributor. Dealer enquiries welcome

£499

OPTICAL HARD DISK

MADE BY IBM



ernal fitting for A2000 or A1500 ernal cased model for fan & PSU (A500*, A2000 or A1500) ly rewritable (At least 1,000,000 Erase/Write operations in any portion of the s into 5.25" drive bay t 60mS seek rate


to 1.5MB/s Data transfer rate

B Optical Hard Drive (Internal fitting) B Optical Hard Drive (External, cased) Controller Card for A2000/A1500 3 31/2" Optical Media Cartridge

£1199 £199 £36 each

requires a suitable SCSI Host adaptor, not supplied.

Shrinks hours into minutes



50MHz clock speed

Expandable up to 32MB of memory

18-25 MIPS

68882 Maths Co-processor

Compatible with Workbench 1.3

Up to ten times the performance of the

Installation software disk

Easy to install

Hardware select switch to enable or disable 68040 mode and run original

£1699 inc. VAT Comes with 4MB

ccelerator board

Amiga 2000 only



All Trademarks Acknowledged

Going on-line: why it's worth getting wired...

"This new column aims to help you understand the language of comms. We start this week with a look at what the bulletin boards have to offer you." **Philip Harris**

In the first of a regular series on communication, Philip Harris looks at why it's worth your while getting hold of a modem

ne of the most interesting areas of computing is in communications, linking up with other computers using a modem. Communications opens up a whole new world, even the most low cost modem gives you access to a plethora of computer systems, from the smallest hobby set up to be found on Fidonet to the enormous commercial, systems such as CIX or CIS

We'll be taking a look at overseas boards, how they can save you money by ordering from abroad, and how much they cost to use. We start this issue with a quick look at Rodelokka BBS in Norway.

But in addition to modem based communications, there are a multitude of other ways to connect two computers together, from a simple serial link for playing games to full blown hardware based networking systems costing hundreds of pounds.

ALL THIS AND MORE

With all this power at your fingertips you'll need a guide, and so over the coming months Amiga Shopper will be covering all aspects of communications, from both the beginners' point of view and that of the more advanced user.

We'll be taking a look at both amateur and commercial systems and what they can offer the average user. We'll cover such mysterious topics as transfer protocols and data compression, pointing out ways of saving money as we go.

Of course there will be reviews of any useful comms related software that appears, and details of the best places to pick up all the free software which awaits you in the world of communications, and pointers to any areas which you may

have missed

As well as modem based communications we'll be taking a look at local communications, linking individual computers or a whole bunch together to share information and resources. We'll look at what advantages this has, and how much it could cost and how to go about it.

To get us started this issue we'll take a look at one of

running different software on different machines, co-operating to provide messaging and file transfer

Every night, each bulletin board telephones the next board in the chain and passes on any messages users have posted during the day. As time progresses, messages are passed all over the world, gathering replies as they go. This message passing is a form of

You "post" a message into someone's electronic mailbox which they can then read next time they get the chance, they can then reply and

Electronic mail is a quick and easy way to communicate with people you would not necessarily be able to talk to under other circumstances. We'll be covering its many forms and how it will affect us and our social life in a future issue.

Fidonet systems use two types of electronic mail, the most common is "echomail" which consists of public messages that can be read by anyone. Indeed anyone who thinks they have something to say can reply or comment on it's contents.

WHAT'S ECHOMAIL?

Echomail is divided into subject areas. There are the obvious areas, Amiga, PC, communications etc. but there are also more unusual subjects such as Star Trek or

Echomail messages are transferred all over the world and a message asking for help in an appropriate topic will very often return a whole host of replies from all over the world, making Fidonet an ideal helpline. Despite the large number of countries that the messages go through, English is the language which has been chosen for all Echomail so the majority of replies will be readable.

There are literally hundreds of bulletin boards around Britain, all catering for different interests. Knowing where to look can therefore be difficult.

Given below are a small selection of boards which are worth taking a look at. Boards will usually contain numbers for a few other boards and you'll soon end up with a list as long as your arm and you'll be able to find a board local to you.

01 FOR AMIGA

One of the best Amiga boards.

An excellent commercial conferencing system, rub shoulders with the rich and famous but have a credit card ready!

END ZONE

A big board, with plenty of Amiga files.

GURU 10 A newly restarted board, well worth a look.

MERDIAN AMIGA BBS

A smaller board with a friendly sysop.

☎ 071 377 1358

T 081 399 1244

☎ 0524 752245

☎ 0738 52063

5 0273 588924

communications' biggest and well

electronic mail or e-mail, one of computer based communications' greatest strengths.

ELECTRONIC MAIL

Using electronic mail, it is possible to have conversations with another modem owner elsewhere in the world, without the need for both of you to be available at the same time.

WHAT ABOUT NETMAIL?

Fidonet also provides "netmail". Netmail messages are private, only the person who wrote the message and the person who receives it are able to read its contents. Netmail is addressed to a specific board using its Fidonet address and only goes to the board addressed, although it will pass through other boards on

Of course messages aren't the only aspect of Fidonet boards. Bulletin boards also carry file sections, usually divided into areas for types of computer and then into subjects. The number of files varies depending on the board. Some systems cover all major computers and have a couple of hundred files for major machines

known computer networks, Fidonet, and what it can offer you.

FIDONET NETWORK

Fidonet is a worldwide network of bulletin boards, each run by enthusiasts in their spare time. The idea behind the network is a series of independent boards,

while others specialise and can offer hundreds or thousands of files for the one machine. Amiga owners are lucky in that there are a lot of very good boards which cover all areas of Amiga computing, with so many boards available we'll be pointing you in the right direction.

Bulletin boards are a good place to obtain public domain and

Co

Boards will have their own local message areas though, often covering minority subjects such as horror films or *The Hitch Hikers Guide To The Galaxy*. Although the availability of software is a major part of bulletin board life, it is well worth taking a look at other sections of the board, you never quite know what you might find.

Over the coming months we'll

one, hopefully smaller, file. This file can then be downloaded and unpacked by the user, saving time and money.

There is a bewildering array of archive packages available nowadays, each one has its own advantages and disadvantages. Improvements made are usually in the amount of compression possible and the time the program takes to

● Z00 (.Z00)

Another old timer which is again seldom used despite being quite fast.

● ZIP (.ZIP)

A popular archiver particularly on the PC, there are versions available on the Amiga though and ZIPs are becoming increasingly common.

• LHArc (.LZH)

The most popular archiver at the moment, not much faster than the older programs but, with a better compression ratio, it is almost standard. And most boards use it.

• LHA (.LZH/.LHA)

A very close relative to LHArc and completely compatible with the latter program but offering much faster compression and decompression and smaller archives. LHA is now taking over from LHArc although it makes very little difference to the user. See below for more details

ARJ (.ARJ)

A new PC based archiver which has yet to appear on the Amiga, although there is an UNARJ which will only unpack ARJ archives. ARJ is rapidly becoming very popular on the PC and is sure to appear on the Amiga soon.

The compression ratios and times vary between the programs, Figure 1 shows some example times for compressing a selection of 41 executable programs from an A590 to RAM: and then decompressing back on to the hard drive.

All of the archivers work in a similar manner. The majority must be run from the SHELL (a couple of Intuition based versions are detailed below) by typing their name, an option to tell the program to unarchive and the name of the archive. eg:

LHARC X TERM18A.LZH <RETURN>

Typing the name of the program on its own will usually result in help being displayed.

Nowadays programs will almost certainly be compressed using LHArc or LHA so a copy of the latter is a must for the new comms addict although you could do worse than get copies of the others as well, just in case. Each BBS you call will include a copy of the archiving program it uses, so if you haven't got it, you can soon download it.

LHA VERSION 1.0

Stephan Boberg has written a shareware archiver based on the excellent *LHArc. LHA 1.00* boasts much faster compression and decompression, and smaller archives than any other Amiga archive

Figure 1: What's the best way of saving money when down-loading files?

ompression	Archive Time	Unarchive Time	Archive Size	
ARC	706.0 seconds	326.0 seconds	505116 bytes	
PKAX	N/A	109.1 seconds	N/A	
Z00	237.6 seconds	105.5 seconds	499648 bytes	
PKAZip	707.3 seconds	232.0 seconds	436898 bytes	
LHArc	707.5 seconds	266.5 seconds	392605 bytes	
LHA	326.5 seconds	65.1 seconds	391776 bytes	

shareware software for the the price of a download. In a future issue we'll be looking at the best places to go, and what you can expect to find when you get there.

For a board to become part of Fidonet it has to be checked to ensure it does not contain any unsavoury areas or callers, then it will be assigned an identification number and be required to call another board every night, to pass on its messages.

A Fidonet address or node consists of three numbers, the first is the area of the world, Europe is 2. The second number is the region, for instance 252. The third number is the board's identification number, 120 for instance. Combined, these three numbers give a unique Fidonet address, 2:252/120.

Alternatively some areas operate a "midnight line" whereby a sysop (System Operator) can pay a flat rate every month and a central board will call each night and drop off and pick up messages. This prevents the owner of the board from ending up with a large phone bill, but is not necessarily always cost effective, depending on the speed of the board's modem and the amount of mail processed each night.

Not all bulletin boards are
Fidonet of course, the cost of the
nightly phone calls often prevents
sysops on a tighter budget from
joining the net. This makes little
difference to the actual board
although the lack of echomail means
that the message base will often be
smaller and less varied.

be taking a look at some of the better boards. I'll be letting you know just what they have to offer in the terms of messages and files available

Times given are to archive/unarchive 41 files, a total of 686877 bytes

compress or decompress software.

ARC (.ARC)

Arc was one of the first archive utilities and is beginning to show its

Figure 2: A Comparison of Compression Times

Term 18aLHZH unarchived in RAM:

LHarc 106.2 secs LHA 39.4 secs

C:Directory Archive to RAM:

LHarc 359.5 secs 192389 (41.0%) LHA 159.0 secs 187382 (42.1%)

ARCHIVING PROGRAMS

One thing that should always be on a modem user's mind is money, every second spent dialling a board is pennies in BT's pocket, and it's all too easy to forget how expensive your new hobby can be and end up with an enormous telephone bill. To help avoid this, we'll be looking at aspects of comms which have been designed to save your money, and also ways in which you can help yourself.

The first thing you will notice when looking at a file list on a BBS is that the majority of the files have funny extensions, .LZH or .ARC. These files are "archives".

Archives contain all the files relating to a particular program, bundled up and compressed into

age. New versions are no longer produced although you will find files compressed using Arc.

"The faster the modem, the less time you spend putting a smile on BT's face."

PKAX (.ARC)

An unarchiving program only, PKAX allows very rapid unarchiving of ARC files.



PKAZIP has Intuition based gadgets and a mouse operated file selection. Here it's shown at work; it's slow but sure and very friendly



program currently available.

Figure 2 on page 35 compares *LHA 1.0* with *LHarc 1.21*, a commonly available version of *LHarc*. The first set of times is to unarchive the 442427 byte archive of *Term 1.8* (the new terminal program for Workbench 2). The second set of figures give the size and compression time for the contents of a C: directory of an A590 into RAM:. The directory contained 71 files, a total of 320266 bytes.

As you can see, there is a slight reduction in size of the archive produced using *LHA* but the biggest improvement is in the time taken for both archiving and unarchiving. What is even more amazing is the fact that the registered version of the software is even quicker.

The software also includes a self-extracting archive utility which will create executable programs which unpack themselves without the need for the *LHA* program itself, and indeed, this is how the archiver is distributed. Well worth the \$17 registration fee.

INTUITION BASED ARCHIVING

Many users will and do shy away from using Shell-based programs. To this end versions of *LHArc*, *LHA* and *PKZip* have been produced which use an Intuition based interface which makes things a little more friendly.

● LHARCA

LHArcA is the intuition version of *LHarc*, and is a well presented, reliable program.

Individual files can be selected using the mouse and the source and destination of files set with ease. All the usual archive facilities are there, including testing, deleting and password protection.

LHArcA manages to run as fast as LHArc so there is no disadvantage for using the user friendly front end and first time users will find the system much easier to come to grips with, particularly if only a single file is required from the archive.

PKAZIP

The second Intuition archiver is the *PKZip* version of *LHArcA*, *PKAZip*. It takes a similar approach to *LHArcA*, with Intuition gadgets and mouse operated file selection. It's not the fastest beast around but, for beginners, it's certainly very easy to use.

• LHA

Stephan Boberg has a whole host of *LHA* goodies up his sleeve for the future, not least an Intuition based version of *LHA*. At the moment *LHA* looks set to become *the* archive utility and with the addition of an Intuition interface things can only get better.

NCOMM UPDATE

There are two extremely popular comms packages on the Amiga, *JRComm* and *NComm*.

JRComm is a shareware program from America while NComm is a Norwegian comms package, designed to allow software to display Norwegian characters. Rodelokka BBS is the support board for NComm and similar programs on other machines.

Without a doubt, Rodelokka is a big board. There are over 7000 files covering everything you could think of. The software is split between Amiga, ST and PC with sections for Unix, C, general programming, Amiga, Graphics, TeX, Fish Disks, UUCP and much more, a file hunter's paradise.

Messages are less useful on Rodelokka, being a Norwegian board all the messages are in Norwegian, so, unless you're a bit of a linguist, they make difficult reading. However you can often get the gist of what is being said, and some of it is very interesting.

Of course Rodelokka is also the place to catch up on what is happening with *NComm* and get the latest updates. The current release, 1.921 contains several enhancements and important bug fixes and should be available as an update to version 1.92 from a bulletin board near you.

Development of the program continues though, and in a recent conversation with Arvid Johansen on the Rodelokka BBS, he mentioned some of the potential improvements which are on the way in version 2.

The biggest improvements are in

but you can be sure that we'll keep you posted.

Rodelokka BBS can be called on \Rightarrow 010 47 2380949. I must add that calls to Norway are not cheap and you would be advised to keep it brief, particularly if you're the one who pays the bills.



NComm, one of the most popular packages available. It's completely free and there's a new version on the way very soon...

the script handling, in particular, the addition of an ARexx interface which will enable other programs, including ones you have written, to communicate directly with *NComm*. The *NComm* script language itself is also due for improvement, with the addition of numeric variables and arithmetic operators and improved string handling facilities, similar to BASIC.

Other areas to be improved include, the phonebook, with new gadgets and encrypted password, improvements to the scrollback facility, improved macro key support, better terminal emulation, including flashing text and the addition of 1200/75 baud support, seldom found in Amiga comms packages, which will be welcomed by users on a lower budget.

Currently there is no indication as to when the software will be available and it is likely to be some time before we see the new version,

NCOMM UTILITIES

While wandering the boards *NComm* users might like to keep an eye out for a couple of useful little programs written by the program's authors: *CallInfo 1.3* and *AddCall 1.3*.

CALLINFO V1.3

The first program reads in an NComm log file which contains details of which boards you called and when, analyses it and produces a report, including graphs of weekly and daily usage, details of the boards most commonly called and most importantly, an estimate of the cost of all your excursions so to date.

The estimate is calculated from a data file which contains the cost to call a board with a particular dialling code during peak and off peak times although there are only two possible charging bands which limits the programs usefulness slightly.



Rodelokka BBS, home of NComm and several hundred Norwegian people. On Rodelokka, there are more than 7000 files which cover almost any subject you can think of. However, it would come in handy if you spoke Norwegian to get the full benefits of this board

ADDCALL V1.3

The second program also operates on your *NComm* log.

AddCall opens a window on your Workbench screen, the window contains gadgets for a name and telephone number and a gadget which you click on when starting a telephone call and again when you finish it. The call is then added to your NComm log and you can take voice calls into account when using CallInfo. Even if you don't use NComm these programs come in useful to keep a watchful eye on your phone bill.

A BRAND NEW TERMINAL HITS THE TOWN

A new German terminal program is now doing the rounds, with the aim of knocking *NComm* off its pedestal – *Term 1.8*.

Term 1.8 was written by Olaf Barthel and makes extensive use of the new Workbench 2 operating system. Although this makes for an up-to-date and exciting program, the many owners who have yet to upgrade to WB2 will be disappointed, particularly if they just spent half an hour downloading the archive.

The list of features is extensive and includes, an ARexx interface, save and print screen functions, a built-in text editor, support for XPR external transfer protocols and touch tone dialling via your Amiga's speaker, although the usefulness of this is debatable.

THE GURU STRIKES

Finally, a quick look at a board which has just reopened, Guru-10. The board has been around for some time but the system's hard drive was tragically taken ill in July. The problem was eventually fixed though, but the sysop of the board moved house and the board closed.

Guru-10 has now reopened on a new number and although, at the time of writing, things are a bit quiet, it's sure to hot up. The files section of the board is very good. A nice selection of utilities, virus killer, demos and graphics will keep you occupied for quite a while.

The board is currently awaiting to receive its Fidonet node (it did have one before so it shouldn't take long) so there are several message areas which do not work. Not for long though and there are plenty of local message areas to keep you amused.

The board also features a selection of games, including *Friday the 13th* which finds you trying to stalk Jason across a holiday camp, the space conquest game, *Space Empire*, and *Global War*. All good clean fun. Add a friendly sysop plus enthusiasm and you end up with an excellent board – well worth a visit.

GURU 10 can be found on

0738 52063 twenty-four hours a
day. However the board closes
between 1200 and 0100 for the
transfer of network mail. The sysop
is Simon Cansick and the board runs
at 300 − 14400 haud

THAT'S ALL FOR NOW

That's it for this now. Next month we'll be going into the social side of comms with a look at CIX and conferencing. (AS)

Philip Harris can be contacted on CIX as piharris or on Guru-10 BBS.

IN A MUDDLE ABOUT MODEMS?

he first thing a computer user needs to enter the world of comms is a modem, but which one? There are many types of modem, all with varying capabilities and costs. At first sight things can be very confusing.

The most important factor for any modem user is going to be speed. Obviously the faster the modem, the less time you will spend putting a smile on BT's face. The various speeds of modems are usually classed using "V" codes.

● V21 300/300

Sends and receives at 300 baud (bits per second).

V21 modems can be picked up for next to nothing these days. Unfortunately the lack of speed makes it a false economy; you'll end up spending more on phone bills than you saved on the modem.

● V22 1200/1200

Sends and receives at 1200 baud.

Slightly faster and hardly any difference price-wise, V22 modems are still too slow for most people, although they make an ideal introduction to the world of comms until you scrape together the pennies for a faster setup. This is something you will probably soon want to do.

V23 1200/75

Sends at 75 baud and receives data at 1200.

Commonly found in combination with a V21 option, this split speed can be used to access most boards and can again be picked up for next to nothing.

● V22bis 2400/2400

Sends and receives at 2400 baud.

The slowest sensible speed for even moderately serious comms work. Downloading files at anything slower will cost a fortune. V22bis modems have recently dropped in price and can now be picked up for less than £100.

Once you get serious about your comms you will want to upgrade to an even faster modem, and this is where things begin to get complicated.

V32 is one standard for 9600/9600 baud modems, introduced in 1984 with the newer V32bis standard

pushing the speed up to 14400 baud.

A second standard has also established itself, HST. HST modems are again 14400 baud and have become the standard high speed modem for most boards, finally there is the HST Dual Standard modem which is both HST and V32 compatible although the increased cost is seldom justifiable.

DATA COMPRESSION

Another area of communications which is becoming increasingly important is that of data compression, often built into the modem itself.

MNP (Microcom Networking Protocol) data compression and error correction are available to several levels. Levels 1-4 are error correction protocols which enable the modems to verify that data is transmitted correctly, instead of the transfer protocols doing it themselves. Level 5 adds data compression but trying to compress an archived file will generally increase its size, making MNP level 5 less useful than it would seem.

Some terminal programs offer built-in MNP error correction, up to level 5, but such Amiga software is rare Amiga and no-one has come up with an MNP 5 comms package for the Amiga. Although they do exist for the PC.

The CCITT V42 standard provides error correction using MNP 2-4 and a second type, LAP-M, the newer V42bis standard adds MNP5 LAP-M data compression which leads to a four times faster throughput. Of course this only applies to normal data, downloading of files will not be improved so don't be fooled by 2400 baud modems which claim to run at 9600 baud using V42bis.

AT WHAT PRICE?

Prices for the different types of modem vary considerably, 2400 baud modems can be picked up for less than £100, particularly second hand, while the faster HST modems cost £400 upwards. Obviously it would be unwise to dive in at the deep end so a cheaper 1200 or 2400 baud modem would be a good starting point, depending on your budget.

But once you get bitten by the bug a faster modem will become essential and it's worth keeping an eye out for second hand bargains. Most boards include a sales section and that's an ideal place to start looking.



PLUS A COMPREHENSIVE 2 YEAR GUARANTEE!

PRINTERS
All printers come with connecting cables free of charge

STAR **GOLD STAR DEALER**

LC-20 MONO 9 pin Dot Matrix, 180/45 cps.

£ 1 CALL 95

LC-200 COLOUR 9 pin Dot Matrix, 185/45 cps.

£2 CALL 95

LC-24/200 MONO 24pin Dot Matrix, 220/55 cps

£2 CALL 95

LC-24/200 COLOUR 24 Pin Dot Matrix, 220/55 cps SWIFT 24 COLOUR 24 Pin Dot Matrix, 160/50 cps.

£3 CALL 95

CITIZEN PREMIER SUPER DEALER

120D+ MONO 9 pin Dot Matrix, 120/25 cps.

£ 11 CALL 95

SWIFT COLOUR 9 pin Dot Matrix, 160/40 cps.

£2 CALL 95

124D MONO 24pin Dot Matrix, 144/48 cps

£2 CALL 95

£3 CALL 95

PRINTER STARTER PACK

UNIVERSAL PRINTER STAND
 QUALITY DUST COVER
 200 SHEETS OF PAPER

All for only E GALL 5

CALL NOW AND PICK A BARGAIN

POWER DISK DRIVE STARTER PACKS

BEGINNERS PACK

- PC880A Disk Drive features Anti-Click, thru port
- Ten 3.5" DS/DD disks
- 40 Capacity lockable disk
- 3.5" disk drive cleaner kit

C CALL 9 5

ADVANCED PACK

- New PC880B Intelligent Drive features Virus hardware, Blitz hardware
- Ten 3.5" DS/DD disks
- 40 Capacity lockable disk box
- 3.5" disk drive cleaner kit

CALL

CALL NOW FOR SUPER LOW PRICES

STEREO COLOUR MONITORS

PHILIPS 8833/Mk2

£2 CALL 95*

*Free F19 Stealth Fighter

CBM 1084S

£2 CALL 05*

*Free Silent Service II





Simply call our Head Office quoting your Access/Visa number on 0234 218060 (5 lines)

BY CALLING PERSONALLY

Simply call into your nearest FutureWorld store where our fully trained personnel will be more than happy to deal with your requirements

BY POST

Make cheques, Building Society drafts or Postal Orders payable **FUTUREWORLD COMPUTERS LTD UNITS 25-27 SERGEANTS WAY ELMS INDUSTRIAL ESTATE** BEDFORD MK41 0EH

Please write cheque guarantee card number on reverse of cheque to ensure same day clearance



REMEMBER ALL PRICES INCLUSIVE OF VAT & COURIER DELIVERY* * UK MAINLAND ONLY

Finance available to suit your specific needs. Written details on request. Instant credit is available in all FutureWorld stores.

PREMIER GOLD CARD

- 7 day money back guarantee if not completely satisfied
- · 30 day exchange for new policy should a fault occur
- · 2 year guarantee giving free collection and delivery service should a fault
- Exclusive Premier Gold Card with Personal Membership Number entitling you to special offers
- · All this for only £19.95 per item purchased

2 YEAR GUARANTEE

For the whole guarantee period, warranty service will be completely free of

TECHNICAL SUPPORT/ON SITE ENGINEERS

Being authorised service centres for AMSTRAD, COMMODORE & STAR, we are equipped to deal with the majority of queries

FULLY COMPUTERISED ORDERING SYSTEM

This enables our telesales staff to provide up-to-the-minute stock information coupled with efficient dispatch

FULL TESTING PROCEDURE

All computer hardware is tested prior to dispatch maintaining our motto:







WELWYN GARDEN CITY

16 Church Road Welwyn Gdn City Tel: 0707 390029



OMEGA 14 DERWENT CLOSE CULCHETH DJECTS WARRINGTON CHESHIRE, WAS 5DY

CULCHETH

FOR ORDERS AND TECHNICAL QUERIES

ALL PRICES INCLUDE VAT

ALL CHEQUES, P.O., **ETC SHOULD BE MADE PAYABLE TO OMEGA** PROJECTS LTD. WE ALSO TAKE ACCESS. VISA, MASTERCARD & EUROCARD

HARDWARE

100% COMPATIBLE WITH ALL SOFTWARE

IF YOU THOUGHT THAT THE AMIGA SOUND WAS GOOD THEN YOU ARE IN FOR A REAL SHOCK, AS YOU CAN ENHANCE THE SOUND TO NEW HEIGHTS WITH THE BRAND NEW RELEASE FROM OMEGA PROJECTS: LOOK OUT FOR THE REVIEWS

The WORLDS fastest, most reliable hard disk back-up utility available for the AMIGA. Backs up to 4 floppy drives (not 2 like the competitors) or to TAPE STREAMER without the need for additional software, has a built-in SCHEDULER. Selective back-up, or Disk Image. Guaranteed, better than any other on the market.

AMIGA DOS 2.0. COMPATIBLE

150/250Meg SCSI

TAPE STREAMER
The ULTIMATE back-up device + FREE copy of AMI-BACK

INTERNAL

499.95

EXTERNAL

599.95

AMIGA DOS 2.0 COMPATIBLE

AMIGA 1500

NO SOFTWARE

549.95

BARE SCSI (UPGRADE) DRIVES Quantum 52Meg 199.95 Quantum 105Meg 349.95 Quantum 210Meg 639.95 199.95 349.95 639.95 Quantum 399.95 499.95 175.00 599.95 109.95 44Meg 88Meg 49Meg Syquest Syquest Seagate Seagate SCSI Case 380Meg inc PSU

	are delicated as
A3000 RAM 256*4 80ns 1Meg	69.99
A3000 RAM 1024*4 80ns 4Meg	299.99
A500 Replacement Int. Drive	55.00
A1500/2000 Internal Drives	59.95
A590 CMOS RAM Chips (512K)	19.95
B2000 18 Pin Drams (2Meg)	79.95
256*1 Drams 150ns	0.99
1.3 Roms	34.95
1Meg x 8 SIMMS (2Meg) 80ns	/9.95
4Meg x 8 SIMMS (8Meg) 80ns	299.95
Sound Trap 3 Sampler	10.05
Mini-Midi Interface	34.06
4 Channel Audio Mixer + Mic Sound Trap 3 + Mini-Midi	47 OF
Sound Trap 3 + Audiomaster 2	55.00
Sound Trap 3 + Audiomaster 3	8/1 05
Mini-Midi + Music-X	99 95
Audiomaster 2	29.95
Audiomaster 3	55.00
3.5" Ext. Drive (Cumana)	59.95
23WAY Connector no hood	1.49
23Way Connector + hood	1.99
40 Cap. Disk Boxes	4.50
80 Cap. Disk Boxes	4.9
A500 Dust Covers	2.99
Mouse Mats (6mm neporene)	1.99

A500 PLUS 1 MEG UPGRADE

TAKES YOUR A500 PLUS TO 2 Megabytes of CHIP RAM

54.95

SUPER CARD-AMI II

THE ULTIMATE & GENUINE DISK DUPLICATOR. FULL UK SUPPORT & UK USER GROUP SET UP

A500

A1500/2000

ST-506 HARD DISK INTERFACE FOR A500. FITS IN TRAPDOOR COMPLETE 512K RAM + CLOCK

SUPRA RAM 500 RX

External memory expansion for Amiga 500 & 500 Plus. Adds up to 8 meg. 149.95 4 Meg 259.95 179.95 8 Meg 379.95 2 Meg

SUPRA HARD DRIVE SYSTEMS 500XP 52MEG 349.95

P 105MEG 49 PLUS UP TO 8 MEG RAM 500XP 499.95

CSA MEGA-MIDGET RACER

The UK's biggest selling ACCELERATOR card. For the A500/2000. Offering a modular design allowing you to buy what you can afford then expand later. Up to 38MHz CPU + 50MHz Co-pro + 8 Meg 32bit ram + 512k Shadow (STATIC) ram

hadow (STATIC) ram
PRICES start as low as 349.95

As OFFICIAL CSA DISTRIBUTORS for the MMR we offer a 65% buy back policy
This means that if you upgrade, you won't be stuck with anything.

MICROBOTICS VXL-30

A500/1500/2000 ACCELERATOR CARD

68030 25Mhz

289.95

68030

389.95 40Mhz

GVP SERIES 2 (A1500/2000) SCSI + UP TO 8 Meg of Ram 299.95 ADD 70.00 PER 2 meg 52Meg 499.95 IF ORDERED AT SAME TIME 105Meg

NEXUS (A1500/2000) SCSI + UP TO 8 Meg of Ram 52 Meg 399.95 ADD 70.00 PER 2 Med IF ORDERED AT SAME TIME 105Meg 599.95

IMPACT 500 HARD DRIVE

Expandable to 8 Meg ram

ADD 70.00 PER 2 Meg IF ORDERED AT SAME TIME AS DRIVE. 52Meg 399.95 105Meg 549.95

200 WATT PSU

COMPLETE WITH A500 POWER CABLE & OPTIONAL HARD DRIVE POWER LEAD 79.95 READY TO PLUG IN AND GO

68030 COMBO

ACCELERATOR affordable CARD for the A1500/2000 gives your Amiga a new outlook on processing. Complete with CO-PRO, 32 BIT RAM, and SCSI HARD DISK controller.

Allowing transfers in excess of 1.2meg/sec 22Mhz + 1Meg 32 bit ram 33Mhz + 4meg 32 bit ram 599.95

50Mhz + 4meg 32 bit ram

999.95 1499.95


24 bit professional video adaptor. Features 16 million colours on screen at once. Built in Genlock, F/Fixer, frame buffer, Frame grab-ber, and Digital keyer. Comes with Caligari 3D. Scala IV24, & Macro Paint

799.00

CONTENTS AT-A-GLANCE

Accelerators46	
AMOS	.68
ARP	.52
Arrays	.68
BBC emulator	
Bobs	
C	
CAD54,	
Chip RAM43, 62,	
CIA	
Directory Opus	
Escape codes	
File handling	
Flicker fixers46, 54,	
For/Next loop	
Genlock	
Graphics tablets	
Guru	
HAM radio	
Hard drives43, 47, 62,	
HiSoft Basic	
Include files	
Kickstart	
Libraries64,	
Maths co-processor	
MessyDOS	.54
Monitor leads43, 47,	
Monitors54,	67
NIL:	.48
NorthC	
Outline fonts	.54
Panasonic printer	.67
Paula	.46
PC emulation	.43
Power supplies	.43
Printer drivers43,	
Rich Text Format	.54
ROM sharer	
Scanners	
SCSI47,	
Spell checker	
Startup-sequence43, 47, 48,	
Transwrite	
Vertical blank	
Viewdata	
Viruses	
24-hit granhice	

OUR EXPERTS TACKLE YOUR REAL-LIFE PROBLEMS



SO WHAT DO ALL THOSE ICONS MEAN?



Beginners: this icon will appear next to any

questions which are 'basic' in content.



Printers: this icon denotes a query

about printers, printer drivers and so on.



General: this icon is used for any

general Amiga-related



any queries about

programming will have this icon next to them.



Caution: be sure that you fully

understand the answer before trying it out.



Video: this icon relates to any query about using your Amiga with video hardware.



to this question

could well invalidate your warranty - or you!



Music: this icon is for questions about

Danger:

the answer

MIDI, sampling, synthesizers and so on.



Hardware: this icon is used to denote

questions relating to general hardware.



Programs: any programspecific

queries have this icon next to them.



Buying advice: we use this icon if the

question asks us for buying advice.



Comms: if your question relates to

comms, this is the icon that we'll use.



WHATEVER YOUR PROBLEM WITH THE AMIGA, WE ARE HERE TO SOLVE IT

That's the task we have set ourselves in giving you the best possible support for your Amiga. We are confident that our experts can cope with any technical questions you can throw at them. If they don't already know the answer to your problem, they will find it out for you.

We are prepared to deal with any problem you have with the Amiga, from general enquiries about AmigaDOS or Workbench, through questions about specific pieces of software and hardware, to advice on what you need to buy to do a particular task. If it's to do with the Amiga, we will help out. What we cannot do is offer this service over the telephone – do not phone us with your enquiries, but write to us at the address below.

We also cannot enter into personal correspondence – all enquiries will be dealt with in the pages of the magazine. This does mean a bit of a delay in solving your problem, but you'll just have to be a little patient and wait for it to appear in print. You won't get a personal reply even if you enclose an SAE with your letter.

Send your question on the form below to: Amiga Answers, *Amiga Shopper*, Beauford Court, 30 Monmouth Street, Bath BA1 2BW.

The Amiga Answers panel consists of all three of *Amiga*Shopper's consultant editors – Jeff Walker, Mark Smiddy and Phil

South – and, of course, our resident technical editor Cliff Ramshaw. We will also be calling on the services of all our other contributors, so you won't be able to catch us napping whatever the subject of your query.

Each panelist will be dealing with queries in their own specialist area(s) so it would help us greatly if, when writing, you label your query envelope with the name of the expert who can solve your particular problem. Below is a list of their areas of expertise. It's a list that we will add to and update every month, so you will know who to write to about any subjects not mentioned here.

Gary Whiteley -Video Paul Overaa -Programming, music Mick Draycott -Hardware, programming, MIDI Jeff Walker -Desktop publishing, programming AmigaDOS, business, CDTV, hardware projects, Mark Smiddy hard and floppy disk drives Jason Holborn **Public Domain** Phil South -**Graphics, AMOS** Jolyon Ralph -Programming, hardware, CDTV The really hard stuff that no-one else can answer Cliff Ramshaw -

f you send in a question for the Amiga Answers experts, please fill	Hard disk:Mb as DH: Manufacturer
in and include the form below (or a photocopy if you don't want to cut up your magazine). And please also make sure that you include all the relevant details – version numbers of software and so on –	Extra RAM fitted – type, size in Mb and manufacturer
so that we have the best chance of helping you. Send your form and question to: Amiga Answers, <i>Amiga Shopper</i> , 30 Monmouth Street, Bath BA1 2BW. Sorry, but we cannot personally reply to any questions – even if you include an SAE.	Details of any other hardware which could help us to answer your question:
Name:	
Address:	New was this areas to describe your problems including as much relevant
	Now, use this space to describe your problem, including as much relevant
	information as possible. Please continue on a separate sheet if necessary.
Your machine:	
A500 A1000 A1500 A	
A2000 A3000 A	
Approximate age of machine:	
Kickstart version (displayed at the 'insert Workbench' prompt)	
1.2 1.3 2.x 1	
Workbench revision (written on the Workbench disk)	
1.2 1.3 1.3.2 2.x 1.3.2	
PCB revision (if known). Do not take you machine apart just to look	
for this!	
Total memory fitted (see AVAIL in Shell for 1.3 Workbench)	
Chip memory available (see AVAIL in Shell)	
Agnus chip (if known)	
Extra drive #1 (3.5"/5.25") as DF_: Manufacturer	
Extra drive #2 (3.5"/5.25") as DF_: Manufacturer	



BRIDGE THE GAP



I purchased an XT Bridgeboard and Hard disk second hand from an advert in *New*

Computer Express. The hard drive works fine but is it possible to speed it up (it is as slow as a floppy) and make it autoboot so I don't need Workbench floppies?

D Earl Bedford

The Janus hard drives are not fast, because the XT Bridgeboard reads the data from the hard disk, and squirts it through a block of memory that is shared between the Bridgeboard and the Amiga. An Amiga program then detects this data and converts it back to Amiga files. It's just as slow the other way around if the Bridgeboard is trying to read files from a partition on an Amiga drive and controller.

It is faster if you have an accelerator in your Amiga, or if you are using a faster Bridgeboard, but not much faster. Your best bet is to keep the Bridgeboard hard drive purely for the Bridgeboard, and get a new SCSI hard drive and controller for your Amiga side.

As for autobooting, unfortunately the Amiga Janus software has to be running for the PC to boot. You can create a very simple bootdisk that will transfer control to the PC drive when it has loaded, and if you have enough memory you can create a small recoverable RAM disk and copy these files into that so you will only have to boot from floppy once after turning the power on. *JR*

WHAT A DIN



I use my A500 with the family TV (Hitachi CPT2176), using a split feed aerial/

computer output switch into the TV aerial socket. The TV has no SCART connector, but it does have a DIN socket which is described as "AV IN/OUT for VCR/Video Disk Players". Would I get a clearer picture if I connected the A500 directly to the DIN socket and, if so, where could I get a lead for the purpose?

WT Arbon Polegate East Sussex

Good thinking there, Mr Arbon! Assuming that the DIN socket accepts either composite or RGB video signals then I see no reason why you can't use it to improve your computer viewing.

You should be able to obtain a lead ready made from a supplier such as Trilogic \$\infty\$ 0274 691115 or Videk \$\infty\$ 081 2046690. I think you'll

appreciate the difference in picture quality. ${\it GW}$

PRINT WITH PANACHE



When using PageSetter II with my DeskJet 500, it won't print the last bottom inch or

so. I've tried different paper lengths, margins, virtually everything. It also seems to offset the page slightly to the left and down.

If you ever hear of a Deskjet 500 printer driver for the Amiga please print where we can get it.

Gavin Chinien Warley West Midlands

The HP_DeskJet printer driver that comes with the Amiga will only print graphics within an 8in by 10in area, which is why your bottom inch or so is going missing.

Luckily for you there is indeed a proper DeskJet 500 driver available, and you can get it for a couple of quid from *Just Amiga Monthly*, 75 Greatfields Drive, Uxbridge UB8 3QN. Ask for Jamdisk #8. **JW**

CHEERLESS CHIP RAM



My Computer (Amiga 1500) has no fast memory which seems to affect some

programs which use this, particularly public domain demos (Zero Defects, TAS Ego Trip and so on). Is there a cheap and simple add-on solution, or am I doing something wrong when loading?

> J Gurney Gillingham Kent

The problem is due to sloppy programming. With 1Mb of Chip RAM system, memory areas are not in the same place as in machines with Fast RAM, so some programs (particularly demos) object strongly. Adding some Fast memory into your system will allow these system areas to move so more (although by no means all) of these programs will work. *JR*

OL' STARTUP BLUES



I have an Amiga 1500 with a 20Mb hard drive installed as DHO:. The hard drive was

purchased second hand and I therefore have no instructions: this is where the problem starts.

The drive was formatted and ran perfectly until I added a line to one of the Startup-sequences on DHO.

Now, every time I boot I get an error message "Invalid argument to echo" and "unknown command [1mSpirit". Spirit was resident on the hard disk as a file. Using the CLI, I have determined that all the HD files are still there, but I cannot

access anything apart from the autoboot files.

I did back up the disk with a PD hard disk backup program, MRBackup, but when I try to restore my work, I get a message "Can't lock dho:" and I can't read the backup disk because it says not a DOS disk in dfo:. I know the hard disk is OK because although its icon does not appear, the pointer on boot is the pointer used in the HD boot. The only computer shop nearby is no help, because it only wants to sell things.

CO Stride Culcabock Inverness

OK, let's take this one from the top. You are assuming the HD is OK because the correct pointer (sprite) appears. In fact, this is taken from the bootup floppy and has no bearing whatsoever on the hard disk.

What has happened is this: in editing your Startup-sequence you have inadvertently split a line in two. The original probably read something like this:

Echo "Starting *e[1mSpirit"

The idea being to print the message in bold – that's what the *e[1m bit means, try it. I suspect that part of the file now reads something like:

Echo "Starting *e [1mSpirit"

The first line will generate an error, but it won't stop the Startup-sequence script. The second line will – because AmigaDOS is looking for a command file called '1mSpirit" – note the extra quote at the end. Since it can't be found the script grinds to a halt.

Now to the solution. Boot your hard disk until it stops, then enter:

DH0:c/ED DH0:S/Startup-J sequence

Letter case is not important, but you must enter exactly that. ED should now open the offending script.
Position the cursor just after the "*e" part I've shown above, press the escape key (it's marked ESC) then press "J" then [Enter]. Notice how the two lines are joined. Now go through the same sequence again, using "X" instead of "J". That's the command to make ED save and exit. Wait a few seconds, reboot your machine and everything should be back to normal.

The problem with MRBackup is an odd one – but I'm not all that surprised. Being PD, it's hardly the most stable of backup programs around and my one and only attempt resulted in dismal failure. I suspect, given the way your boot disk is constructed, the hard disk must be fully booted before MRBackup will be able to work. There isn't room to explain why here I'm afraid. MS

THIRD TIME UNLUCKY



I am starting to get worried about my A500. I have had it just over two and a half

years and have got through no less than three power supplies. The first two didn't work at all and now the third has packed in. Could you please tell me if this is something to do with my computer, and if so, what I should do about it?

> Mark Barlow Killamarsh Sheffield

The history of A500 PSUs is surrounded with mystery and a fair amount of smoke; and it's fair to say they are the weakest link in the Amiga's system. A retailer I spoke to recently pointed to a pile of returned machines and commented angrily, "What do you reckon's wrong with that lot? Power supplies – again!"

As you can see, this problem is all too widespread – but three is verging on the absurd. Recent

continued on page 46

JARGON BUSTING • JARGON BUSTING

Chip RAM – This is the area of the Amiga's memory directly accessible by the custom graphics and sound chips.

Echo – An AmigaDOS command which outputs text to the screen, in much the same way as Basic's Print command.

Fast RAM – Any extra memory which is not Chip RAM. The custom chips cannot access it, and because such accesses to chip ram can block out the central processor and slow down its own accesses, Fast RAM is faster.

Printer driver – A program that sits inbetween any applications program producing output and the printer. It converts any codes describing text and graphics format into a form suitable for a specific printer.

SCSI – Small computer systems interface is the standard used for connecting hard drives, CD ROM drives and tape back-up units to computers.

FEBRUARY SUPER BUYS - MANY PRICES D

BIGGEST RANGE IN UK? LOW PRICES FAST SERVICE

CARTOON CLASSICS

BUILT-IN DISK DRIVE 1 MEG RAM MOUSE TV MODULATOR **WORKBENCH 2. BUILT-IN CLOCK**

LEMMINGS THE SIMPSONS CAPTAIN PLANET **DELUXE PAINT 3**

3 & 5 YEAR EXTENDED WARRANTIES AVAILABLE. PLEASE SEE BELOW.



SUPERB 10 STAR PACK

DUNGEON QUEST SOCCER KID GLOVES JOYSTICK 10 DISKS , LABELS & BOX MOUSE MAT TAILORED DUST COVER

(without clock)

No clock

of 2.4.6 or 8 meas

SIMMS 1meg x 9 70/80ns

RVF HONDA POWER PLAY SHUFFLE PUCK CAFE TOWER OF BABEL DATASTORM E MOTION GRAND MONSTER SLAM

ALL FOR JUST £39.99

WITH ANY AMIGA PACK. (Or £55.99 separately. 10 Star Games only - no joystick or accessorie Total value over £275

AMIGA 500 1.3 Base Model Amiga 500, 512k ram, workbench 1.3, psu, mouse, tv modulator & instruction manuals. No extra software. Add £20 for extra 1/2 meg

EXTERNAL DRIVES.

ROCTEC 51/4" DRIVE £79.99

All are Amiga PLUS & CDTV compatible.

1/2 MEG UPGRADES.

£26.99

AMIGA 500 PLUS COMPATIBLE

1 MEG AMIGA PLUS UPGRADE - £49.99 Just plugs into 1/2 meg slot. No soldering. Warranty unaffected.

AMIGA 1500 / 2000

MEMORY EXPANSION

vacant slot in your Amiga 1500 or 2000. It can be populated with common 1 meg * 9 simms in stages

8meg (unpop) MEMORY CARD £79.99

The Dataflyer ram card simply plugs into a

ROCLITE RF382C

ROCTEC RF332C

CUMANA CAX 354

With clock £29.99

ONLY £289.99

£59.99

£54.99

£59.99

LOW POWER. 4

CHIP DESIGN, WITH

ON/OFF SWITCH, Just plugs in. Does not

affect warranty.

£37.99

COLOUR MONITORS

PHILIPS CM8833 mk 2 with FREE F19	& ON
SITE WARRANTY. Uk model	£234.99
8833mk2, F19, TV TUNER & AERIAL	£289.99
8833 mk2 - no F19or on site warranty	£219.99
COMMODORE 1084Sdi - new model	£254.99
AS ABOVE + TV TUNER & AERIAL	£299.99
AOC CM326 MULTI SYNC HI-RES	£299.99
TV TUNER & AERIAL	£59.99
MULTISYNC RGB TV TUNER	£79.99
NB VGA monitors are NOT Amiga compatible up	

MONITOR ACCESSORIES

MONITOR PLINTH 1 - fi	ts over Amiga 500	£25.99
MONITOR PLINTH 2 WI	TH SHELF	£35.99
14" MONITOR TILT/SW	IVEL BASE	£12.99
MONITOR DUST COVE	R state momitor	£7.99
SCART SWITCH - effective	vely gives your tv or n	nonitor two
scart sockets Enables AN	two scart leads eg Ar	niga & vcr, to
be connected to one scart s	ocket. Fully switched	. £19.99

AMIGA TV/ MONITOR LEADS.

AL1 for most Scart tvs except Goldstar & vcrs	£12.99
AL2 for Ferguson MC01/3/5 with 7 or 8 pin din skt	£12.99
AL4 for Hitachi/Granada with 7 pin RGB skt	£12.99
AL6 for Amstrad CPC monitor - with no sound	£11.99
AL6B for CPC monitor with stereo sound	£12.99
AL7 for 1084 monitor inc audiolead (6pin Din plug	£14.99
AL7P for new 8833/1084s - 9 pin D plug	£14.99
AL11 for multisync with 9 pin skt	£11.99
AL12 for multisync (lead has 15pin HD skt)	£13.99
AL13 for multisync (lead has 15 pin HD plug)	£13.99
MODULATOR EXTENSION LEAD - Moves modu	lator so it
does not protrude & eliminates loose connection.	£10.99
MODULATOR SPLITTER - Enables modulator &	RGB lead to
be connected at the same time - for taping Amiga	£16.99.
TV/COMPUTER AERIAL SWITCH	£8.99
COMPUTER / AERIAL EXTENSION LEAD 3m	£2.49
All leads include audio lead where applicable & a	re approx
1.8m long. Add £1.50 per metre for longer leads.	

CITIZEN 120D+ now down in price	£129.99
CITIZEN 124D - best budget 24 pin b/w	£199.99
CITIZEN 224D (24pin - colour version)	£269.99
CITIZEN SWIFT 9 COLOUR - superb	£199.99
CITIZEN SWIFT 9X B/W wide carriage	£259.99
CITIZEN SWIFT 24E COLOUR	£299.99
5 year extended warranty \$29.99	extra.
STAR LC20 b/w now down in price	£144.99
STAR LC200 colour	£209.99
STAR LC24-200 b/w	£239.99
STAR LC24-200 colour	£299.99

UNIVERSAL PRINTER STAND - open frame type with paper holder for all 80 column printers. £12.9 TWO PIECE PRINTER STANDfor any printer £7.99 80 COLUMNPRINTER DUST COVER state printer £7.99 £12.99 £7.99 COPY HOLD - FREE STANDING OR CLAMP £16.99 60grm Fan fold 11x9.5" paper in box of 2000 sheets A4 60grm white paper in packs of 500 sheets AMIGA PRINTER PORT SWITCH -2WAY £5.99 AMIGA PRINTER PORT SWITCH - 3WAY £27.99 AMIGA PRINTER PORT SWITCH - 4WAY £33.99

cables & peripherals just plug straight in. AMIGA PRINTER LEADS

PRINTER RIBBONS (Compatible types) 9 PIN B/W 80 column ribbon - state printer - available for popular Amstrad, Citizen, Panasonic, & Star £4.99 24 PIN B/W ribbon for LC24-10 & 24-200 £6.99 Swift 9 & 24 Colour ribbon (Citizen brand) £15.99

Star LC200 & LC24-200 Colour ribbon (Star brand) £15.99 RIBBON RE-INKING SPRAY - BLACK ONLY £13.99

DATAFLYER HARD DRIVES - BIG REDUCTIONS

DATAFLYER 500 52/56	£299.99 save £50
DATAFLYER 500 120/130	£449.99 save £50
DATAFLYER 2000 52/56meg	£229.99 save £70
DATAFLYER 2000 120/130meg	£379.99 save £70
AVAILABLE NOW (In stock at tim	e of going to press)

DATAFLYER 500 HOUSING & INTERFACE £129.99

buy a hard drive for your Amiga. The Dataflyer 2000 is also suitable for the Amiga 1500. All Dataflyers come ready formatted - just connect up, plug in & switch on. Supplied with Scsi 56 / 130meg or IDE 52/ 120meg drives depending upon availability.

ROC HARD AMIGA 500 HARD DRIVES at LOW PRICES

These superb new Amiga & Amiga Plus compatible hard drives are similar in concept, to the Commodore A590, but are superior in every way - appearance, specification & performance. They come with external power unit, & sockets for upto 8 megs of ram. They are available without a drive, or we supply with Fast Quantum IDE drives fitted. Unlike GVP the ROC Hard accept either ide or SCSi drives (IDE fitted, SCSI optional at extra cost), They use only popular 1meg *8 or 1meg*9 Simm memory modules in 0,2,4, or 8 meg steps (GVP requires expensive 4meg simms for more than 4 megs).

ROC HARD 52 £389.99 ROC HARD 120 £569.99 A590 DRIVE UPGRADES. Simple to fit. 56meg NEC SCSI 25ms access time £199.99 130meg NEC SCSI 25 ms access time £329.99

SALES HOT LINES: 0274 - 691115. FAX: 0274 600150

We could save you ££s on accident & repair bills...

CITIZEN 120D+ now down in price	£129.99
CITIZEN 124D - best budget 24 pin b/w	£199.99
CITIZEN 224D (24pin - colour version)	£269.99
CITIZEN SWIFT 9 COLOUR - superb	£199.99
CITIZEN SWIFT 9X B/W wide carriage	£259.99
CITIZEN SWIFT 24E COLOUR	£299.99
5 year extended warranty \$29.99	extra.
STAR LC20 b/w now down in price	£144.99
STAR LC200 colour	£209.99

FREE PRINTER CABLE & DRIVER DISK WITH ALL PRINTERS .

PRINTER ACCESSORIES Above Printer port switch prices include cable worth £10.99 to connect switch to Amiga. These switches are fitted with sockets identical to the Amiga's printer port - so your printer

AMP1 1.8m long for all parallel pris	nters £9.99	
AMP 2 3m longfor all parallel print	ers £12.99	
AMP 3 5m long for all parallel prin	ters £16.99	
PRINTER PORT EXTENSION LEA	D (M-F) £10.99	
PRINTER PORT TO SWITCH LEA	D (M-M) £10.99	

At these prices, there's never been a better time to

AMIGA 500 4 MEG MEMORY **EXPANSION**

The Baseboard memory expansion system fits in the 1/2 meg slot, with an adaptor in the Gary socket. (Requires internal fitting, some technical ability & will invalidate the warranty.) Upgradable in 1/2 meg steps from 0 to 4 m'egs, using 256*4 cmos d rams. On board battery backed clock. Compatible with kickstart 1.2/1.3 & fat & fatter Agnus. Soldering not usually needed.

£89.99 BASEBOARD unpopulated BASEBOARD 512K special price £99.99 BASEBOARD 1meg £119.99 BASEBOARD 2meg £149.99 BASEBOARD 3meg £179.99 £209.99 **BASEBOARD 4meg**

ALL PRICES INCLUDE VAT Please see opposite page for how to order.

When you buy any computer, printer or monitor from us, we can offer you the extra peace of mind that comes from knowing that should a fault develop, or an accident happen within three or five years of purchase, you won't have to foot the bill. Our low cost Extended Warranties including Accidental Damage insurance have been specially arranged by our customers services department for the benefit of all our customers, with one of the <u>UK's leading insurance companies</u>. Example - your Amiga 500 can be covered for three years from date of purchase for only \$44.99, or \$64.99 for five years from date of purchase. Covers all repairs & accidental damage, with very few exclusions. Must be taken out within 30 days of purchase. Even one minor repair could gost more than the cost of 3year cover. Hems over \$400 - please enquire. Full written details on request. Available an most hardware Hems.

© TRILOGIC 1992. E&OF. Prices charged are those current on the day you order - occasionally, some may change either way since this advertisement was completed (8/1/92)

AOC MULTISYNC MONITOR only £299.99

The AOC Cm326 Multisync High resolution colour monitor has a dot pitch of just 0.28mm for ultimate sharpness & superb clarity, giving reduced eye fatigue.

Compatible with all Amigas with or without flicker fixer/picture enhancers. Also works with PCs from CGA to Super VGA (1024x768). Built-in tilt/swivel base. No builtin speakers, so for the ultimate in picture & sound, we suggest this monitor + our Super-fi One or Super-fi Two stereo systems. A suitable RGB Tv Tuner is available giving amazing Tv picture quality.

Please add £10 for Amiga lead & carriage

MONITOR & SUPER-FI One Stereo system only £329.99 MONITOR & SUPER-FI Two Stereo system only £349.99

DESK TOP VIDEO PERIPHERALS

VIDI+ RGB Splitter & Vidichrome	£139.99
VIDI & VIDICHROME special price	£84.99
RGB SPLITTER Rombo Electronic type	£59.99
ROCGEN GENLOCK SAVE £££s	£99.99
ROCGEN PLUS GENLOCK	£149.99
SUPERPIC - Colour Digitiser & Genlock	£484.99
COLOURPIC colour digitiser	£384.99
DIGIVIEW GOLD the best with a camera	£99.99
HITACHI MONO CAMERA.LOW PRICE	£189.99
VIDEO RECORDING ENHANCER	£37.99

HI TECH UPGRADES & SPA	RES
KICKSTART 1.3 ROM	£29.99
KICKSTART 2 ROM	POA
FATTER AGNUS 8372A	£69.99
8520A I/O chip	£15.99
A520 MODULATOR	£34.99
UPRATED A500 POWER PACK	£44.99
AT ONCE A500/ PLUS PC CARD	£189.99
256*4 CMOS D RAMS each £4.25 or	£32/meg
1meg * 9 SIMMS 70 or 80 ns	£37.99
23 WAY PLUG or SOCKET with cover	£2.99
BUDGET REPLACEMENT MOUSE	£18.99
CYCLONE COPIER ADAPTOR	£12.99
AMIGA INTERNAL replacement drive	£69.99
AMI ALIGNMENT PROGRAM	£42.99
4 JOYSTICK ADAPTOR	£7.99
AMIGA 500 ROM SWITCH roms extra	£24.99
MAINS SUPPRESSOR BLOCK 4WAY	£12.99
3.5" DISK DRIVE HEAD CLEANER	£4.99

MISCELL ANEOUS

MISCELLANEOUS	
AMIGA 500 ANTISTATIC DUST COV	ER£4.99
QUICKSHOT PYTHON JOYSTICK	£11.99
ZIPSTICK AUTOFIRE JOYSTICK	£10.99
COMP PRO COMBAT JOYSTICK	£9.99
JETFIGHTER JOYSTICK	£7.99
QUICKJOY MAVERICK JOYSTICK	£13.99
SPEEDKING AUTOFIRE JOYSTICK	£11.99
NAVIGATOR JOYSTICK	£12.99
TOPSTAR JOYSTICK	£19.99
DELTA 3A ANALOGUE JOYSTICK	£14.49
MOUSE MAT soft felt type	£3.99
MOUSE HOLDER	£1.99
GOLDEN IMAGE OPTICAL MOUSE	£38.99
50 SIZE DISK BOX - LOCKABLE	£6.99
80 SIZE DISK BOX - LOCKABLE	£7.99
100 SIZE DISK BOX - LOCKABLE	£8.99

AMIGA BOOKS

* = WORKBENCH TWO VERSION. ~ = INCLUDES 3.5" DISK AMIGA FOR BEGINNERS* £15.45 AMIGA BASIC INSIDE & OUT £18.45 AMIGA DISK DRIVES I &O £27.95 AMIGA DOS INSIDE OUT* £27.95 AMIGA PRINTERS I & O £31.95 AMIGA DESKTOP VIDEO £17.95 AMIGA 3D GRAPHICS £17.95 MAKING MUSIC ON AMIGA £27.95 AMIGA GRAHICS I&O £31.95 AMIGA MACHINE LANGUA £14.45 AMIGA C FOR BEGINNERS £17.95 AMIGA DOS MANUAL £19.95 KIDS & THE AMIGA £15.95 BEST AMIGA TRICKS & TIPS £27.45^ MAPPING THE AMIGA £24.95 MACHINE LANGUAGE FOR BEGINNERS USING DELUXE PAINT £19.95 £19.95 PRO WRITE 25 GUIDE £9.95 DISKS FOR OTHER ABACUS BOOKS where not already included £11.5 AMIGA HARDWARE REFERENCE £11.99 MANUAL* NEW £21.95 ROM KERNEL REFERENCE GUIDES - 3 AVAILABLE inc WKB 2.0 each £28.95 I&O = ABACUS 'INSIDE & OUT' SERIES. MANY OTHER BOOKS STOCKED - PLEASE ENQUIRE.

KCS PC CARD NOW ONLY £204.99

SEAL n TYPE AMIGA 500 TYPE THRU WATERPROOF KEYBOARD COVER £12.49

PROFESSIONAL 5

Latest (DEC91) version Including Cyclone adaptor £35.99 Without cyclone adaptor £27.99

TRILOGIC, Dept AS3, UNIT 1. 253 NEW WORKS RD. **BRADFORD, BD12 0QP** Sales: 0274 691115

FAX: 0274 600150 HOW TO ORDER.

Directions. Leave M62 at junction 26, take A638 to Braford, uphill, after about 1.5 miles, turn left over railway bridge. After 1/4mile, look for our sign near letterbox on right.

ALL PRICES INCLUDE VAT

BY PHONE Simply phone us with your Access or Visa number (inc Connect & most bank debit cards) for sameday despatch. (if goods are in stock & orders are received before 3pm). You are not charged until the

BY MAIL Send cheque, (made payable to TRILOGIC), POs, or your c/card number & expiry date, order

ils, & name & address to the address below.

POSTAGE: Please add nominal post & packing charge of just £1 to orders under £100, or £2 to orders over £100 unless optional Express delivery is required, then add only the amont shown below - per order. OPTIONAL EXPRESS DELIVERY - Recommended for orders over £50.00 in value.

For orders upto 2Kg, 1st class registered post - just £3.50 extra For orders over 2kg, 48hr Parcelforce - just £3.50 extra (Weekday delivery only)

For orders over 2Kg, next working day carrier - £7.50 extra (allow 2-3 days for remote areas, (Uk mainland only). Weekday delivery only. Not guaranteed next day. Datapost available. CALLERS MOST WELCOME: Open mon-fri 8 till 6, (till 8pm on Thurs), sat 8-4pm.

LOW COST TV TUNER

Use your Monitor as a excellent quality to for only £59,99. These to tuners, feature rotary tuning control, contrast, colour & volume controls, built in speaker, & socket for tv aerial - hi gain set top type included. Fully compatible with the Philips CM8833, Mk1 &2, Commodore 1084/s monitors & Amastrad CPC monitors. RGB Multisync monitor version available. Deduct £6.50 if aerial not required. State monitor when ordering to ensure correct lead.

PHILIPS/COMMODORE/AMSTRAD VERSION £59.99 Multisync monitor version with RGB output £79.99

QUALITY PRINTING FOR £399.99

The famous HP Deskjet 500 inkjet printer has a laser-like 300dpi resolution + very fast 240cps, is virtually silent & has a built-in sheet feeder Amiga driver included. Low running costs.

Carriage & lead £10.00

MOUSE / JOYSTICK PORT ŚWITCH

Has sockets for mouse & a joystick. Push button operation - uses no power unlike other types. Saves wear & tear on mouse port.

NOW ONLY £12.99

SUPER-FI ONE STEREO SYSTEM

- POWERFUL 12 wattts / CHANNEL COMPACT BOOKSHELF CABINET
- 3" WOOFER + 1" TWEETER
- * BASS REFLEX PORT
- * 30Hz 20kHz RESPONSE
- **BUILT-IN MAINS POWER UNIT** REMOTE VOLUME CONTROL
 - NOW ONLY £34.99

SUPER-FI TWO STEREO SYSTEM

- * MASSIVE 20 watts/channel
- * BASS & TREBLE CONTROLS
- * 4" WOOFER, 2" TWEETER
- * BASS REFLEX PORT
- * BUILT IN MAINS POWER UNIT * THE ULTIMATE SOUND SYSTEM FOR COMPUTERS, NICAM VCRs, SATELLITE SYSTEMS ETC

ONLY £59.99

SOUND BLASTER £39.99

MIDI INTERFACE 2

Our unique 5 port Midi interface 2 has In, Out &Thru sockets plus two additional switchable out/thru sockets for ingenious versatility.
Complete with free midi lead. Fully compatible with Sequencer One, Music X, Deluxe Music, Tiger Cub, Bars & Pipes etc etc.

ONLY £26.99. Special limited offer. MIDI 2 + MUSIC X £99.99 Extra Midi leads£1.99 each

SAMPLER 2

Our Superb sounding sampler 2 uses a state of the art A/D chip which samples so fast, it captures every detail of the sound. Easily adjusted level control, connecting lead & free stereo sampling software. Fully compatible with all popular sampling software.

NOW ONLY £37.99

Sampler 2 & Audition 4 £69.99

NAKSHA MOUSE + OPERATION STEALTH. £24.99

COLOUR STEREO MONITOR £179.99

Please add £10 for Amiga lead & carriage AMSTRAD CM14.-14" SCREEN

MEDIUM RESOLUTION LIMITED STOCKS.

* SUITABLE FOR ALL AMIGAS - DISPLAYS ALL 4096 COLOURS

DISCOUNT SOFTWARE

MANY LOWER PRI CES FOR '92 ADVANTAGE

	AMI ALIGNMENT AMOS latest version	£42.99
	AMOS latest version	£34.99
	AMOS31)	£25.99
١	AMOS COMPLIER	£22.99
1	ASSSEMPRO	£59.99
ı	AUDITION 4	£37.49
١	AUDIOMASTER 4	£54.99
ı	BARS & PIPES	£169.99
ı	BARS & PIPES BROADCAST TITLER CAN DO 1.5 CASH BOOK CONTRACTIONAL	£179.99
)	CAN DO 1.5	£74.99
	CUSTI DOOK COM IN A LIMAT	
	CROSS DOS	£25.99
١	DAYBYDAY	£22.49
1	DELUXE PAINT 4	£67.49
	DELUXE MUSIC	£52.49
	DELUXE PRINT 2 DELUXE VIDEO 3 DEVPAC 3 new version	£37.49 £74.99
	DELUXE VIDEO 3	£74.99
	DEVPAC3 new version	£51.99
	DG CALC	£29.99
	DIGIPAINT3	£49.99
1	DISK MASTER Limited stocks DISK MASTER 2	£37.49
1	DISK MASTER 2	£49.99
	DISNEY ANIMATION STUDIO	£97.49
	DOCTOR AMI	£29.99
	DR Ts TIGER CUB	£57.49
	ELAN PERFORMER 2	£44.99
1	E TYPE	£29.99
	EXCELLENCE	£59.99
1	FINAL COPY GB ROUTE PLUS	£59.99
1	GB ROUTE PLUS	£59.99
	GFA BASIC Special offer	£9.99
	COLD DIGITORITIES	£99.99
1		£40.99
	IMAGINE	£189.99
	KINDWORDS	£37.49
	MACRO 68000 ASSEMBLER MAILSHOT PLUS	£39.99
	MAILSHOTPLUS	£37.49
J	MUSIC X v 1.1 ONLINE PLATINUM	£74.99
		£34.99
١	ORGANISE	£45.49
	PAGESTEAM 2.1	£147.99
	PAGE SETTER 2 PEN PAL	£44.99 £54.99
	DEDEECT COLINID	
	PERFECT SOUND PERSONAL TAX PLANNER	£57.99 £29.99
	DIVAGATE	£34.99
	PIXMATE PROFESSIONAL DRAW 2 PROFESSIONAL PAGE	
	PROFESSIONAL DRAW 2	£97.49 £169.99
	DDOTEYT 5 5	£100 00
	PROTEXT v 5.5 PROWRITE v 3.2	£109.99 £106.99
	OLIARTERRACK	£44.99
	QUARTERBACK QUARTERBACK TOOLS	£52 00
1	OUARTET	£37.49
/	SCRIBBLE PLATINUM	£37.49
	SONIX	£33.99
1	CTEDEO MACTED	£29.99
	SUPERBASE PERSONAL 2 SUPERBASE PERSONAL 2	£29.99
	SUPERBASE PERSONAL 2	£74.99
	SUPERBASE PROF 4	£289.99
	SUPERPI AN	£74 99
	SYSTEM 3	£37.49
	THE WORKS PLATINUM	£67.49
	TRANSWRITE	£29.99
		£119.99
		£67.49
	WORD PERFECT	£159.99
	WORDWORTH	£89.99
1	XCAD DESIGNER	£84.99
	3D CONSTRUCTION KIT	£37.49

Most educational software in stock at discou nt prices.



continued from page 43

machines have been supplied with better designed PSUs but that doesn't help you. Since the machine is no longer covered by warranty, I'd suggest you invest in a high-power PSU from WTS electronics. Although it costs about 50 quid, it's worth the investment. WTS is on ☎ 0582 491949. It's probably worth mentioning, too, that power supplies are very susceptible to heat and must be given adequate ventilation. Don't place your PSU near to a radiator or bury it under a pile of magazines. I mention this as a warning to all readers - in the hope at least some of the problems can be eased. MS

FOILING THE FLICKER



I have an Amiga 500 with 1Mb Chip RAM (2Mb Fast RAM in A590) and an external

drive. My problem is with the dreaded flicker you get in hi-res modes. I have tried rapidly opening and closing my eyes to get in sync with the monitor, but to no avail! Before I end up with nervous twitching eyelids, could you please give me some idea:

- a) What is the difference between the Microway flicker fixer and the ICD flicker fixer, apart from £110 in price?
- b) Would they both work on an A500, or do I need to upgrade to a 1500/2000?
- c) If I stay with the A500, will I need to upgrade the power supply? d) If I do fit a flicker-fixer to the A500, would I ever be able to fit an accelerator (even just the AdSpeed), or do they occupy the same space?

Nigel Bates Nuneaton

OK, I'll tell you a little about the three available de-interlacer devices (to give them their proper name), and then I'll tell you why I think you don't need one.

The Microway Flicker Fixer was the original device: it only works on the Amiga 1500/2000 and does not scan double on low-res modes (which means that it tries to de-interlace them, which means that any fast movement, such as game graphics, get terribly messed up on the display). You also loose about 8 lines from the bottom of the display.

The Commodore A2320 card is by far the best available at the moment. As well as a switch to disable the deinterlacer when you don't want it, it double scans the low-res mode, removing all the black scanlines without affecting animation. Again, it only works in the 1500/2000.

The ICD Flicker Free Video board

is the only board that works in the A500, but it also tries to scan-double the low-res modes and is not switchable, so you will have to switch the monitor between the new and the old monitor outputs quite regularly.

Fitting the ICD board inside the A500 will probably not leave you any room for any accelerator except the ICD AdSpeed, which is so slow it's definitely not worth bothering with, which is why I suggest you don't get a de-interlacer at all.

Instead, buy the new Kickstart 2.0 Enhancer pack when it becomes available. This contains the new Kickstart 2.0 ROM, which you will want anyway as it is a vast improvement over Kickstart 1.3, and the new Denise chip. With the new Denise chip you can run Productivity mode, which is flicker-free with a multisync monitor. Applications such as word processors and desktop publishing will benefit from this particularly, although it will not deinterlace the standard screen modes.

As it is only a single chip replacement it is both cheaper and easier to install than the ICD board, and will work on any Amiga. It will also give you the room to install a decent accelerator board, such as the Microbotics VXL-30. *JR*

SOUNDS MONO



Audio voices 1 and 4 do not appear to work. I first noticed this using MED and naturally

assumed it was a fault with the program. I noticed the same thing using the sound commands in ABasic, GFA BASIC plus other music and sound packages.

The music in games seems OK, but I can't be sure. I suspect my machine has suffered this fault since the day I bought it. Do I need a new Paula chip or is it something else? If I do need another Paula, where do I get one from and how do I fit it?

K Jones Tenbury Wells

Not a common fault I'll admit – and I doubt your Paula chip is at fault. Although you are correct in noting that Paula controls the sound, it also manages the disk drives, so if it had gone down it seems unlikely the fault would be limited to just that. Are you sure the machine is at fault? Channels 1 and 4 (more correctly 0 and 3) are coupled to the left audio port. Therefore, have you checked the audio routing cable between the monitor and the machine? If you are using a modulator, have you checked the Y adaptor?

The easiest way to test these is to exchange the left and right channels. If the sound swaps from right to left, then the fault lies with the cabling; if not, get the machine tested by an authorised repair centre who will have the necessary equipment. It may just be a simple "dry" joint on the PCB – at the phono connector for instance.

If you decide to follow the repair route (and I'd respectfully suggest you leave it to an expert) WTS Electronics in Luton (\$\tilde{\pi}\$ 0582 491949) can supply the part. Fitting it is very simple, first take a large hammer... **MS**

VIEWDATA QUERY



I am looking for a terminal emulation program (preferably PD or shareware)

that will handle 1200/75 Videotex (Viewdata) type data like that on Prestel in Britain, Teletel/Minitel in France and elsewhere in Europe and commercial dial-up services similar to that provided by AT&T/Istel for the travel trade in Britain.

Harold Wicks HemelHempstead

As far as I'm aware, there's nothing available in the PD libraries to do the job. Standard VT100-like terminal programs are available(*NComm* is about the best though), but there's nothing in the way of Viewdata software. A couple of libraries did distribute a Viewdata package called *SuperText* about a year ago but this was withdrawn when they realised that it was a commercial product.

The only commercial Viewdata program available to fully support the split baud rates needed to access systems such as Prestel is *RubyComm* which is available from Y2 Computing on © 0923 50161. Kuma's *K-Comm II* does support Viewdata but not split baud rates, so it's a little limited. *JH*

GRAPHICS PLUS



I am thinking of buying an Amiga 500 Plus for use with my video equipment (for

graphics, titles etc). My question is whether the A500P can be fed to a Panasonic AVE5 digital mixer without needing any extra genlock? AVE5 mixers do not accept RF signals.

Also, for use as a video graphic mix would it be worth buying *Deluxe* Paint IV?

RA Hallett Tintern Gwent

As far as I can tell all you will need is a way of getting a composite video signal from your Amiga, then feeding it into one of the channels of your AVE5 mixer. By choosing your colours carefully you could then superimpose (key) or mix your Amiga graphics with the video signal being fed into the other channel. So you are going to have to purchase at least an RGB to video converter – though I'm really not sure if these are easily available any more. Triangle TV (☎ 081-8743418) used to make them, though I don't know of anyone else. So if any readers have any info on this I'd be happy to be informed.

The other alternative is to buy a genlock. I guess you were probably hoping that I wouldn't say that - but hang on a minute. Not only will you have a method of getting composite video output from your Amiga, but you could also create more complex effects than if you were to simply mix the Amiga graphics with another video signal. How about feeding one video source through the genlock, adding captions, then sending the mix to the AVE5 and adding another video feed there? Think of the possibilities! You'll probably even find this system to be more flexible in the long run. There are a number of good genlocks on the market, with a wide variation in price and features. I would have thought a model like the Rendale 8802 would be sufficient for your needs.

By all means buy Deluxe Paint IV - it's excellent and will certainly fulfil many of your graphics requirements. You will probably also want to consider buying a dedicated titling package - again there are quite a number to choose from, though Scala 500 looks as though it will best cover your needs. But be warned - to get the best out of your Amiga you'll have to think seriously about adding more memory (at least 2Mb is now almost obligatory for graphics and animation), a second disk drive and if you can afford it (along with everything else) it's worth thinking about a hard disk too. GW

TELLING TALES



I have an Amiga 500, a printer and an external disk drive. I am very forgetful when

it comes to spelling. I spell a word correctly at the beginning of the page, then spell it wrongly at the bottom. I am a very bad speller. I am trying to write poetically, and at the same time trying to write stories, which brings me to my question.

Which would be the best word processor for me? I don't have a lot of money and I am totally new to computing.

WA Hodgson Consett

Without a doubt your should go for Gold Disk's *TransWrite 2.0* word processor, which costs about £40



(or less) and comes with a fairly comprehensive spelling checker. JW

OVER THE RAINBOW



If my Amiga is switched off for 24 hours or more, when it's switched back on the

monitor first displays an orange screen then goes through shades of grey showing all is OK. Between two and 24 hours, a shade of pink appears, before the greys. Under two hours or after a soft boot. everything works as normal. The machine seems to be working normally, but I wonder if a problem is starting to appear?

I understand these colours are not recognised as error messages by Commodore. I have not managed to get the same answer twice from anyone at Commodore or my dealers. Can you help please?

> **RP Taylor** Oakwood Derby

The colours you describe are not error messages. Although I'd guess you may have heard of the boot error messages when the screen goes red, green, yellow or blue. These faults show a problem with the ROM, CPU or custom hardware, and appear during the grey-ramp test. It's most likely your monitor is playing tricks on you - especially if you have it connected directly through the SCART socket. Relax, since the machine seems to be behaving itself, just ignore those colours. If a fault develops you'll be the first to

HARD ANSWERS



I would like to fit my Amiga 500 with a SCSI hard drive which offers at least 50Mb

of storage and will allow me to add 8Mb of RAM to my machine by fitting RAM chips inside the drive. There are so many available on the market that I'm not quite sure which is the one to buy. Which would you recommend?

At a later date I want to add a **CSA Mega Midget Racer processor** accelerator to my machine. Is this a good choice or have you a better suggestion? I've also heard that the CSA unit has problems working with some hard drives, so the drive I choose will have to work properly with the CSA processor accelerator or whichever card you recommend.

> **Antonio Masse** Portugal

You're very wise in checking the compatibility of hard drives against the processor accelerator you're intending to purchase. Too many users splash out on expensive

hardware only to find that it is incompatible. This is especially true if you're going to splash out on the CSA Card - when we tested it in issue three of Amiga Shopper, we found that it didn't like a number of drive controllers including the Commodore 2090 controller and the ICD AdSCSI.

There are quite a few 'cheap' processor accelerators available but the CSA Mega Midget Racer is about the best there is. Another card worth considering is the B5000 from Solid State Leisure. It's a 25MHz unit as opposed to the CSA's 33MHz, but Solid State has recently slashed the prices on its cards so you may well be able to pick up a B5000 very

If you're after a hard drive for the A500, then there is quite simply only one choice - the GVP Impact Series II. This absolutely superb unit is available in either 52 or 100Mb capacities and offers an 8Mb RAM expansion capability onboard. What's more, it's very cheap and very, very fast (it's about the fastest A500 drive available!). Call Silica Systems on = 081 309 1111 for more.

GVP did encounter a few incompatibility problems between its drives an third party processor accelerators but I think these have now been ironed out. If in doubt, check with Silica before you buy. JH

GHOSTS IN THE MACHINE



I am using a Sony 1420 portable TV as a monitor. I bought a SCART lead but all I

got was a ghost image. I was told that I need a special lead for the Sony, but I can't get hold of one. Can you help?

D Thorogood Dagenham Essex

This ought to be no problem. Call Trilogic = 0274 691115 or Videk = 081 2046690, either of whom should be able to assist. GW

ASSEMBLER OBJECTION



10 101 I was wondering if you 0 101 11 could help me. I 10 program in machine language using a

Kuma K-Seka assembler which works well, but, when I save the assembled machine code and try to run it from Amigados using RUN, it just returns with the error: "Unable to load CODE: file is not an object module". Could you please tell me how to cure this problem?

> R Tweedie Walsall

K-Seka is hardly the easiest assembler in the world to use. I strongly suggest you invest in the

JARGON BUSTING • JARGON BUSTING

Accelerator - A more advanced central processor, operating at a higher speed. Useful for calculation-intensive applications, such as 3-D rendering.

Baud rate - Basically, the number of bits (or binary digits) that are sent down a transmission line per second.

Genlock - A way of slaving one video source (eg Amiga) to another (eg video tape) in order to synchronise their signals to allow stable wipes, mixes and other effects including overlay between the two sources.

Object file - A runnable program - one which works without the aid of an intepreter.

new Devpac 3.0 package from Hisoft: it is a far superior assembler. Your problem is that you are not writing out an Amiga object file. To do this you have to use the WO option in K-Seka. If you are interested in the actual file format of the object files, read the AmigaDOS manual (3rd Edition) by Bantam. JR

ESCAPE TO MICROLINE



I have an old Microline 84 printer which works rather well with the Generic printer driver.

However I wish to have a "Skip over perforation".

In the Workbench manual the printer escape codes give the perforation skip code as ESC[nq. Where does the escape code go? In the manual it says that I can use BASIC or C Language. How can this be if I use the CLI or Workbench to use the printer? Help please!

Raymond Taylor Dundee

Firstly, check your printer manual to see if there is a DIP switch you can set to cause the printer to skip over the perforations of fanfold paper. If there isn't one, the odds are that the Microline 84 doesn't have this feature.

Escape codes are normally sent to the printer via the software you are using - the word processor. spreadsheet or whatever. It'll almost certainly be a little different for every piece of software you use, so check your software manuals to find out how it's done. JW

TO BOOT, OR NOT



After successfully using my A590 hard drive for several months I recently had to

reformat and re-install it. Despite several attempts, the A590 now stubbornly refuses to self-boot and can only be accessed when the Workbench disk is loaded into the internal drive.

The people at Evesham Micros suggested that the startupsequence may be corrupted on the A590. I re-installed this from Workbench but there was no

change. I also followed all the prompts in the A590 setup disk. Can you help?

> **GR** Genner Stourbridge **West Midlands**

We certainly can. Under the hard disk partitioning and formatting options there is a gadget to determine if a partition is just mounted or bootable. Start the program called HDToolbox and select the gadget marked "Partition Drive" (you have to do this even if you only want a single partition). You now have two options:

- . If you want the default setup of two equal partitions, just click on the gadget marked "Default Setup".
- If you want a specific setup, click on the button marked "Advanced Options". This allows access to no less than eight more gadgets. Now click on the word "No" in the box next to "Bootable?".

Now click on the OK gadget to return to the main screen. Finally, click on the "Save Changes to Drive" gadget and exit. Your A590 should now boot as normal - it isn't usually necessary to reformat and re-copy Workbench after this operation since it only sets a flag in a private area of the disk. MS

HARLEQUIN QUERIES



I am contemplating buying a Harlequin 24bit colour card and a multi-sync monitor.

But first there are some questions I would like to ask.

My first question is how many different colours can be displayed on the screen at the same time? I know that the Harlequin has a palette of over 16 million colours, but can every pixel at any screen resolution be set to a different colour?

I've also heard that the Harlequin board gives some extra higher resolution screen modes. Is this true? Could I still use the normal Amiga screen modes?

Is the Harlequin compatible with the new WB2 and ECS screen modes?

Finally, with regard to the multisync monitor, is it possible to



convert a multi-sync into a TV, like you can with a 1084 monitor and a suitable adaptor.

F Chan

I think there are some wires crossed here somewhere about the Harlequin (and other 24-bit devices, for that matter). With regard to most of your questions it may help to remember that the Harlequin is a display device which requires a second monitor on which to show any 24-bit images which are passed to it. This means that the Amiga and its monitor will function normally (including ECS and WB2 functions) whilst the Harlequin board outputs to the other monitor, using any of the Harlequin's resolutions.

Each pixel at any resolution can theoretically be a different colour, so it is possible that all 16 million colours (actually 16,777,216 colours) could be on screen at once if you can obtain a screen resolution of at least 4000 by 4000 pixels. However, this is still a bit much for a lowly Amiga to handle. So you can only have as many different colours as you have pixels on the screen, though this also depends on the number of colours in the current palette. Dithering routines can make the number of colours appear greater by fooling the eye into mixing 2 adjacent colours together to make a third. But what the heck - even if you can't have all 16 million at once, the quality of 24-bit can still be great!

Lastly, the multi-sync question. If you buy a multi-sync monitor which can accept composite video then why not just use a domestic VCR as a tuner and take the separate audio and video lines to the monitor? Voilà, instant telly! **GW**

HAMMING IT UP



I read with great interest your article in the January issue of Amiga Shopper

concerning HAM radio on the Amiga. What I would like to know is whether it is possible to replace the HAM equipment mentioned with a communications receiver (scanner) and drive that use the *AmigaSat* software. It must be possible to connect the scanner to the

Because of the width of the columns, we occasionally have to break listings across two or more lines. Where this has occurred, and you should enter two or more lines without a [Return] between them, we have used the following symbol:

computer as the manufacturers of the unit used to sell a package that allowed the unit to be connected and controlled by a BBC Micro via an RS232 interface (the control software was supplied on an EPROM). This pack is unfortunately no longer available but I'd still like to know whether I could use this pack on the Amiga using a BBC Emulator. Failing this, do you have any ideas how I could get the scanner working on the Amiga?

Wilfred Salt Thornaby

Looking at the specification sheet you sent me, I have no doubts that the scanner could be used on the Amiga (for those of you who are interested, it's an AR2002 which is distributed in this country by Lowe Electronics Ltd which can be contacted on a 0629 2817). Although the unit uses a rather unconventional serial connector, it wouldn't be that hard to make up a lead to interface the Amiga to the scanner. I'm sure that just about any computer dealer worth their salt would be able to make up the lead for you as long as you supplied them with the appropriate pin information.

Software wise, unless you could get Lowe to supply you with the controller program on floppy disk, you most certainly couldn't run it under the BBC Emulator simply because there's no way you can connect and use BBC Eproms on the Amiga. Writing your own software wouldn't be that hard though - as long as Lowe supply you with detailed information on how the scanner communicates with a computer, it would only be a matter of writing some software to interpret the information received by the Amiga from the scanner via the serial port. JH

NIL, NULL, NIENTE, NOWT



When I finally plucked up the courage to try your new startupsequence in Issue six,

it was looking great until a system requester appeared saying, "Please insert volume NIL in any drive". What is it I have done wrong? If I name the Workbench 1.3 copy, "NIL", it loads fine. When I cancel the request, what looks like a CLI page disappears and the normal Workbench screen appears.

A Wallace West Lothian Scotland

What an odd conundrum — but give yourself a pat on the back for figuring out at least one way round it. It's always encouraging to receive letters from beginners who have managed to solve problems themselves – by

JARGON BUSTING • JARGON BUSTING

CIA – Complex Interface Adaptor. The two user-programmable input/output ports. They are used to control the serial and parallel ports, the keyboard and disk drives.

ECS – Extended Chip Set is the name given to the new versions of the Amiga's custom chips which handle graphics and sound.

Kickstart – The most basic and central part of the Amiga's operating system. These days it is held in ROM, so that it is immediately present when the machine is switched on.

NIL – A pseudo AmigaDOS device. Any output sent to NIL disappears without a trace, which is useful sometimes for hiding the output from a command from an unsuspecting user.

Pixel – A picture element - one of the thousands of tiny rectangles that make up a computer screen. A pixel is the smallest addressable area on the screen, so a screen's resolution is measured in terms of number of pixels displayable across by number of pixels down.

RS232 – A standard serial interface port, used for communicating with other computers, connecting printers, and connecting to modems.

24-bit graphics – Normally, the Amiga uses between one and five bits (binary digits) to store the colour of each pixel (picture element) of a display. This means that between two and 32 colours can be displayed. Boards which use 24 bits per pixel, giving a possible **16.7** million colours.

fair means or foul – and decided not to throw the towel in. However, there's no reason not to ask for help when you're completely stuck, and I'd be the first to admit this is a tricky problem.

The word "NIL" appears three times in that Startup-sequence and any one could be the culprit. I suspect you might have used a figure "1" instead of the letter "I"; the two look very similar. NIL is an automatic dummy device (like a disk drive) and is present from the moment the machine boots. A more common mistake is to omit the colon (:) after the device name but if you had done that, the error would not have occurred. The worst you could have got is "Volume Workbench 1.3 is write protected". If this problem is still troubling you, drop a copy of the disk to me c/o Amiga Shopper and I'll attend to it personally. MS

THE CHIPS ARE DOWN



When I connect my printer (Star 24-pin) and disk drive to my Amiga, the disk drive

will not work. Both work independently. The computer has been tested by Silica but itfound nothing wrong!

> A Pitchley East Dulwich

You almost certainly have a problem with one or both of the CIA chips in your Amiga. These control the external periperhals (including the drive and the printer) and are very easily damaged (particularly by plugging or unplugging things when the computer is on). They cost

around £10-12 each and can be bought from most Amiga dealers. \emph{JR}

CUB MONITOR USE



I have a Microvitec CUB 1431/MZ colour monitor which has dual RGB inputs as follows:

Sinclair Spectrum interface and TTL. I used my Spectrum with this monitor. Could you tell me if it would be possible to feed a composite video signal to the monitor from either a camera or VCR? Would it be necessary to modify the CUB or build a separate interface? Hope you can help.

PW Lee Coulsdon Surrey

The short answer to this is yes – you'll either have to modify the monitor or either buy or build an interface to convert composite video to RGB. All of which seems rather desperate. Microvitec ☎ 0274 390011 suggested you try calling a company called Hart Shorn Wells International ☎ 0332 766986 which apparently used to sell composite video to RGB converter kits for Microvitec monitors and which may be able to help. **GW**

KICKING IT ABOUT



Can you tell me where I can get my hands on a board for my Amiga 500 which will

allow me to plug all three Kickstart chips (1.2, 1.3 and 2.0) into my Amiga at once and then switch between them whenever I want? I

continued on page 52

CHOICE

IRST CHOICE TEL: 0532 6379

NEW OPENING HOURS

OPEN MON - SAT 9.30AM-5.30PM SUNDAY OPENING 11.00AM-3.00PM THURSDAY NIGHT LATE 9.30AM-7.30PM

WEST YORKSHIRES PREMIERE AMIGA AND ATARI COMPUTER STORE

AUTHORISED DEALERS FOR STAR, CITIZEN, COMMODORE, ACORN, ROMBO & PHOENIX









Now complete with:

- * One Mb of chip RAM expandible to 10 Mb of RAM in total
- * The new Kickstart 2.04
- * Workbench 2.04
- * Built in battery backed real time clock * New improved user friendly manuals

This pack also comes with Lemmings, (the only game ever to get a 100% rating!) The Simpsons, Captain Planet and Deluxe Paint 3 the incredible paint and animation package plus mouse, modulator

The New 1500 Plus Base pack

now complete with the latest 2.04 Kickstart chip and Workbench 2.04 the 1500 Plus!!

The Base pack is the ideal upgrade machine for those wanting to upgrade from their present Amiga 500

Amiga 1500 Plus Business & Entertainment Software pack

The same spec. as the base pack but with Deluxe Paint 3, Platinum Works (the best integrated package available for the Amiga), Home Accounts, Puzznic, Elf, Toki plus the latest Amiga Format Tips book (2.04 compatible) and Joystick.

now only £549.99

with 1084SDI colour monitor (UK Spec.)

The A500 Deluxe is an uprated version of the A500 Plus incorporating the Phoenix ROM sharer with 1.3 chip because some older software will not run on the new A500 Plus. The A500 Deluxe has been developed with a built in ROM sharer so you can choose to run either Kickstart 1.3 or 2.04 making incompatibility problems a thing of the past! The Deluxe also Comes complete with the Cartoon Classics software pack

only £419.99 or £465.99 for 2 Mb version The Amiga 1500 Deluxe is an advanced version of the standard Amiga 1500 Plus

incorporating the famous Phoenix ROM sharer and 1.3 Kickstart ROM chip. As with the A500 Deluxe, this enables you to switch between the old and new operating system to accomodate older software that can only run on the 1.3

only £559.99 for base pack version or £609.99 for the 1500 software pack version

Phoenix A500 Plus Expansions

We stock the best name in A500 Plus RAM expansions. These high quality RAM modules will take your A500 Plus up to 2 Mb of chip RAM without invalidating your warranty,

Unpopulated.....only £19.99 Populated to 512K..only £34.99 Populated to I Mb....only £49.99

Because some older software will not run on the new 2.04 operating system Phoenix have designed a high quality ROM sharer. Recognised as being the best on the market, this ROM sharer features a flexible ribbon connection so that it can be positioned anywhere within your A500 Plus.

Don't be fooled by cheap low quality alternatives to Phoenix, treat your Amiga to the best!!

£24.99

All Phoenix products come complete with a full 2 year replacement warranty

CHOICE

FIRST CHOICE TEL: 0532 637988 FAX: 0532 637689

Nearly all the products we sell are on demo at our show room. At First Choice we make a point of knowing our products before putting them on sale. Although, due to time constraints and the shear volume of new products this is not always possible!









Commodore Dynamic Total Vision

Complete with Hutchinsons Encyclopedia, Lemmings and Welcome CD disk, CDTV is a powerful media for both entertainment and education. Capable of handling up to 540 Mb of data, whole encyclopedias can be stored on just one compact disc. The CDTV is also a high quality audio CD player. We also stock a large range of CDTV software all at discount

now only £449.99 UK Spec.

New CD Rom for the Amiga A500 now available !!!

The addon that every one has been waiting for. This high quality CD ROM turns your amiga into a CDTV

only £279.99

New CDTV keyboard

Effectively transforms your CDTV into an Amiga so you can get even more out of CDTV. With the aid of a standard 3.5" disc drive the CDTV will take most of the normal Amiga software from word processing to entertainment only £49.99

New CDTV **Trackerball**

complete with 2 joystick

only £74.99

FIRST CHOICE

Take the headache out of buying a computer this Christmas with our ever popular FIRST CHOICE Pack. All the essentials required for the first time buyer. Ideal for any Amiga and great value too!

Comprises:

- Top quality microswitched **Powerplay Cruiser joystick**
- Mouse Mat
- **Dust Cover**
- * 10 Blank Disks
- * Plus 3 Extra games!!

STAR PRINTERS

guarantee

The Star LC20

Replacing the famous LC10, the LC20 is faster at 180cps draft and 45 cps NLQ. It's also quieter. The front panel now has push button operation replacing the old LC10 membrane panel. Other spec is similar to LC10.

now only £139.99!!

Star LC200

Colour 9 pin printer with 8 resident fonts and a high speed of 225cps draft and 45 cps in NLQ. A4 Landscape printing

now only £199.99

Star LC24-200

Mono and colour. 222 cps draft and 67 cps LQ. 10 resident fonts. A4 Landscape printing

only £229.99 mono or £289.99 colour

Star XB24-10 **Professional Series** Colour

The choice of many professional organisations, this printer comes with one year on-site maintenance. 240 cps draft, 80 cps NLQ. 27k buffer exp to 187k, 4 super LQ fonts

now only £339.99

Star LC24-10

24 pin quality at the price of many 9 pins. 180 cps draft, 60 cps in NLQ, 8k buffer expandable to 37k

now only £189.99

Star printer accessories: Dust covers from £4.99. Printer stand just £7.99 when purchasing printer. Mono ribbons from only £3.69

CITIZEN PRINTERS

The Citizen Swift 9

Unbeatable value colour printer. 4 resident fonts, 192 cps draft and 48 cps in NLQ. Highly recommended. This printer is also available in a wide carriage (136 column) version

only £199.99 (80 col) or £319.99 (136 col)

The New Citizen 224

A replacement for the famous 124D, the 224 now comes with the option to upgrade to a high resolution colour printer. If you want 24 pin quality, you want to print in colour if necessary and you don't want to spend a fortune, the new 224 is an ideal solution. Using the same technology as the Swift 24, the 224 is basically a cut down version. 192 cpi draft and 64 cpi letter quality with 3 built

only £219.99 (mono) or £249.99 (colour)

Citizen printer accessories: Mono ribbons only £4.99, Printer stands £24.99, auto sheet feeders £85.00, semi auto sheet feeders only £15.00

The New Citizen Swift 24e and 24x

(What Micro Best Buy) The best budget 24 pin printer has just got better!

This must be the best 24 pin colour printer for less than £300. 8k buffer expandable to 40k, 216 cps draft, 72 cps LQ and multilingual too!

only £279.99 (80 col)

or £419.99 (136 col)

THE NEW STAR SJ48 BUBBLE JET

With Epson LQ and IBM Proprinter emulation. The SJ48 is a revolution in printer technology. The quality is almost as good as an expensive laser printer yet costs less than many 24 pin printers. Portable in size, very quiet, and faster than most dot matrix printers at 100 cps in LQ. Printer cable included

only £229.99 Auto sheetfeeder £52.99

THE NEW EPSON 4100

With 512k of RAM as standard from First Choice, expandable to 6 meg. 6 pages per minute, HP2, FX, LQ. GQ compatible. 150 autosheet feeder, 12 months on-site maintenance and

only £719.99 Toner cartridge £59.99

HEWLETT PACKARD PRINTERS

The HP Deskjet 500 printer allows

you to create laser jet quality without the cost. with 100 page auto sheet feeder, printer cable, 3 page / minute speed and

> 3 year UK warranty only £359.99

The HP Deskjet 500C

The famous deskiet 500 is now available as a colour printer. With this printer you can get stunning colour output at laser quality

now only £599.99

complete with a free Amiga lead

WARNING: Before you purchase a monitor make sure it has a full UK specification. You might be buying what you think is a similar monitor at a lower price but it is likely to be a "GREY" import. These monitors do not comply with British safety standards and are not covered by an official warranty

New Protar Stereo colour monitor

This monitor uses the same tube as the Philips 8833 MK2 and has the same specification. The Protar comes with a full 12 month replacement guarantee. This must be the best value medium res. monitor on the market. Amiga cable included. Tilt and swivel stand only £11.99 when purchased with this monitor. Cover only £5.5

only £199.99 UK Spec.

Commodore 1084 SDI Stereo Colour monitor

The perfect complement to your Amiga system. This Colour stereo monitor features 640*256 line reso tion and green screen facility. Amiga cable included. Tilt and swivel stand only £11.99 when purchased with this monitor Cover for monitor

only £239.99 UK Spec.

CM7 Super VGA Colour monitor

The CF7 monitor is a high quality VGA monitor ideal for making your AMIGA into a professional system 0.28 dot pitch. Comes complete with tilt and swive stand. Monitor cover only £5.99 if purchased at the

1500 VERSION £369.99 with Flicker Free Video card

A500 VERSION £499.99

Philips CM8833 MK2 stereo colour monitor

Colour stereo monitor. 640*200 line resolution, green screen facility, one years on site maintenance, cable for Amiga included. Tilt and swivel stand only £11.99 when purchased with monitor. Cover only £5.99 only £239.99 UK Spec.

with F19 Flight Simulator

Goldstar remote control TV/monitor superior to a standard TV set.....only £189.99
AOC Multisync....only £299.99 Commodore 1900 multisync.....only £436.99

The Complete Colour Solution

As official dealers for Rombo, we are able to offer this excellent package at a great price. The complete colour solution comes with RGB splitter, Vidi Amiga, Vidi Chrome, power supply and Photon Paint

only £134.99

AMIGA

Frame grabber. High quality digitizing. Inc Vidi chrome colourising software

only £84.99

Designed to be used in conjunction with the package for the Amiga from Rombo. Features include load and save from D. Paint animations and IFF files. Supports HAM graphics.

Take

only £69.99

RGB SPLITTER

Enables you to Colour Digitizein a second. Replaces red green blue filter set. Can be used with Digi view or Rombo products

only £54.99

THE NEW MICROBOTICS **ACCELERATOR BOARDS**

The VXL is an advanced 68030 accelerator for the Amiga 500/1500/2000 with space for an optional co-processor (CP)

VXL30 25Mhz EC.....only £239.99 VXL 30 40Mhz EC.....only £369.99 68881 co-pro for above...only £134.99 The VXL 30 25Mhz EC+FPU differs from the

others in having Fast Page Mode. This allows it to accept an optional superfast 32 bit 2 to 8 meg RAM board running at 60ns

2 Mb of 32 Bit RAM (60ns)...only £214.99 8 Mb of 32 Bit RAM (60ns)...only £419.99

PANDAAL HAND SCANNER

On test this scanner has proved to be the easiest and mos effective scanner that we have used to date having compared it to most of the other major hand scanners on the market. We are able to offer this high quality scanner at a fraction of the normal cost. Complete with the latest improved version of Daata-scan software this scanner is able to pick out text and graphics at up to 400 d.p.i in real time. Daata-scan enables you to easily manipulate the image. Scans in real time up to 64 grey scales. Ideal for desk top publishing and presentation.

> now only £109.99 or £124.99 with 2 way parallel switcher box

Superb new easy to use word publisher from the writers of PenPal. With built in outline fonts for top quality output, full graphics import capability (IFF and HAM). Features include Thesaurus, spelling checker and detector, automatic hyphenation, insert date, time, and page number, scale graphics to any size, crop graphics, multiple columns layout, magnified and reduced page view, full post script support and much more. Requires 2 disk drives or a hard drive.

Highly Recommended only £39.99

or £95.99 with Cumana 3.5" external drive

PLATINUM Special offer!! WORKS now with Home Accounts

As recommended by Commodore and taken from the Amiga 1500 Plus pack, we believe this to be one of the best all round integrated business packages on the Amiga. It comes with Platinum Scribble w/p, spell checker, thesaurus, Analyse (a "Lotus 123" compatible spreadsheet with 3D graphics), a database, sideways printing utility and communications software plus the best selling Digita Home Accounts package

only £49.99!!

limited stocks

DIGI-VIEW MEDIA STATION

The new complete graphics creation presentation package for your Amiga. Comes complete with the famous Digi-View Gold, Digi-Paint and Elan Performe

only £109.99

IMAGINE

Imagine, the ultimate 3D animation ren-dering system

now only £144.99!

PENPAL This best selling word publisher incorporates many features found only in a desk top publisher. Also includes an easy to use database.

Highly recommended

now only £54.99

NEWIN!PAGESTREAM V2.2

A powerful DTP package that we recom-mend. Better than any DTP package on a PC and better than most on a Mac

only £124.99

WORDWORTH Version

The latest version of this highly acclaimed WYSIWYG word publisher. Comes with multiple fonts, powerful thesaurus, large spellchecker, speech synthesis

only £76.99

3D Text Animate	£19.99
Aegis Sonix	
Art Department Pro	£99.99
Amos Creator	£37.99
Amos Compiler	
Amos 3D	
Audio Engineer	£169.99
Audio Master version 4	
Broadcast Titleronly	£159.99
CrossDos	
Deluxe Paint 3now only	£19.99
Deluxe Paint 4now only	£57.99
Digi View Gold 4	
Excellence word publisher V2	
Flexidump printer utility	£31.99
GB Route Planner	
Gold Disk Office	
Pagesetter 2 DTP	
Pro Page professional DTP	
Pro Video Plus	
Quarterback hd backup utilon	ly £29.99

Sequencer One... SuperPlan Spreadsheet.......£29.99 £29.99 Vista Pro (2 Mb required)...£69.99 Walt Disney Animator..

Xcopy Proinc. hardwa £33.99

HARD DRIVES BAN

GVP Hard Drives for the AMIGA 500, 1500 or 2000 series

Recognised as being probably the best hard drives for the AMIGA, GVP drives come fitted with fast access Quantum drives and 8 Mb of unpopulated RAM. GVP drives use inexpensive I Mb by 9 SIMM modules at only £37.99 per Mb

AMIGA 1500/2000 VERSION

52 meg.....£289.99 105 meg.....£475.99 **AMIGA 500 VERSION**

52 meg.....£374.99 105 meg.....£569.99

Supra 52 Mb Hard Drive for the A500

Using the super fast Quantum drive, these drives also come with Express copy hard drive backup software now only £329.99

Amiga A590 20 Meg

for the A500 inc 2 meg of unpopulated RAM only £274.99

or populated to 2 meg of RAM now only £329.99

RAM CHIPS

256 * 4 ideal for A590 & I Meg by I chips suitable for 8 up boards and others:

QTY

4+ (512K)....now only £3.99 (I Mb)...now only £3.79

16+ (2 Mb)...now only £3.49

I Mb by 8 or 9 SIMM

boards as used in GVP and Cortex boards as well as most IBM compatibles

only £37.99 I Mb by 4 ZIPS

as used in Supra boards.

2 I Mb by 4 ZIPS equal I Mb

only £38.99 per Mb

DISK DRIVES

New Roclite 3.5" Disk drive

The new super slim Roclite has recently received the best review for disk drives in Amiga Format (although many of these reviews are totally misleading)

only £59.99

Cumana 3.5" Disk drive

I meg external drive. The best name in disc drives now at a super low price

only £57.99

NAKSHA MOUSE

only £24.99 SQUIK MOUSE

Virtually the same as the Naksha but without the m mat, holder or game extras. Excellent value

only £18.99

EMULATORS

KCS Power board PC/XT

emulator comes with Dos 4.01...

now only £199.99 Amiga 1500 adaptor only £64.99

New AT Once emulator turns your Amiga into an IBM AT compatible now with 16 Mhz clock speed! only £189.99

....£74.90

All Phoenix 3.5" disks are GUARANTEED FOR A LIFETIME and are CERTIFIED 100% ERROR FREE. double sided, double density disks are recognised as being of the highest quality in magnetic media and are extensively used by duplicating houses

10.....£4.99.....£6.99 25.....£11.99.....£13.99 50.....£21.99....£25.99 100.....£39.99.....£44.99 200.....£72.99.....£84.99 500......£169.99.....n/a....

1000...£339.99.....n/a... Disk Labels....500.....now only £6.99 Disk Labels... 1000.....now only £9.99

SUPRA RAM EXPANSION

The ultimate Amiga A500 expansion. Take your A500 up to 9 Mb (10 Mb with the A500 Plus). Fits onto the side expansion port Auto configured, no software patching

Please note that when 256*4 ZIPS are used, the Supra RAM can only be populated to a maximum of 2 Mb. If you use this configuration and want to further increase your capacity you must replace the 256*4 ZIPS with I Mb by 4 ZIPS.

8 Mb pop to 1 Mb......£99.99 8 Mb pop to 2 Mb using 256*4 zips.....£124.99 8 Mb pop to 2 Mb using IMb*4 zips.....£169.99 8 Mb pop to 4 Mb....£224.99

8 Mb pop to 8 Mb....£369.99

512K RAM EXPANSIONS Top quality RAM expansions for the A500 complete with battery backed clock and on/off switch. This RAM expansion will not in any way invalidate your Amiga warranty!!

only £29.99

PLEASE ADDRESS ALL **CORRESPONDANCE TO:**

DEPT AS. UNIT 8 ARMLEY PARK COURT, OFF CECIL STREET, LEEDS, LS12 2AE

FIRST CHOICE

Order by telephone quoting your credit card number. If paying by cheque please make payable to FIRST CHOICE. In any correspondance please quote a contact phone number and post code

Mail order Hotline

* All hardware/computers are genuine UK spec. * Free Fast Standard 4 to 7 day Delivery

* Guaranteed 2 to 3 day Delivery only £2.00

Guaranteed Next Day Delivery only £4.50 * Open seven days a week for your convenience

Prices are subject to change without notice. E&OE.

* All prices include VAT and Standard Delivery



continued from page 48

have quite a bit of old software that doesn't work under 1.3, let alone 2.0, but I'd still like to run both of these OS versions as well as my original 1.2 OS.

A company called Pheonix does a double one and so do Accelerators Unlimited (which is supposedly keyboard switchable), but I can't seem to be able to source a triple unit. I thought about buying all the parts and knocking the thing up myself, but I just wouldn't know where to start. Can you help? Failing that, any chance of a DIY project along these lines?

MS Smith Hereford

You're in luck! Such a device does indeed exist and the company you need to talk to is BlitSoft on ₱ 0908 666265. JH

IS PLUS A MINUS?



I was about to buy myself an Amiga A500 Cartoon Classics pack when I read about the

new A500 Plus. Now I'm puzzled about which one to get. Can you help me with the following:
a) Is the A500 Plus compatible with A500 hardware (external drives, printers, genlocks, digitizers, Action Replay and so on)?
b) What kind of software is incompatible with the A500 Plus? Is

incompatible with the A500 Plus? Is it utilities, older games – do you have any general guidelines?

c) If I get a Kickstart ROM sharer with the Kickstart 1.3 chip will the A500 Plus be just the same as an A500? Will a ROM sharer invalidate

the warranty? Will I have to take the machine apart each time I want to change the ROMs? d) Will I only need the ROM sharer to play older games? That's what

the advert claims.

John Doe

a) The new machine should be compatible with all external hardware except perhaps some designs which hang on the expansion bus. Anything fitted at the back (samplers, MIDI ports and so on) should be OK – provided the software driving it is compatible.

b) Mostly old games and demos, although there are a few problems with some serious software. Pen Pal 3, for instance, doesn't work on a Plus unless you have expansion RAM fitted to the 86-pin connector. This has been remedied and the update is free to registered users. Curiously, this also works in reverse. Early versions of Wordworth required at least 1Mb Chip, preferably 2Mb, before they would import more than a couple of images.

c) Let's get something straight about ROM sharers. First, they will invalidate your warranty and the A500 Plus is going to be an expensive machine to fix at the moment. Second, most problems I have come across are caused by hardware incompatibility when programmers "hit the metal". The downgrade Kickstart will have no affect on that situation whatsoever. In my opinion, ROM sharers went out with Kickstart 1.3 and should stay buried.

d) Games? What? This is Amiga Shopper – and we're all very serious here. Seriously, a lot of older games won't run because of the hardware problems. It's just the price we have to pay for better hardware, software and a greatly improved machine. I'm all for it. **MS**

NO SCAN



I can get my hands on a flatbed IBM MS300A scanner. Is there any way to run it

on my Amiga 500?

Robert Erbe Witney Oxon

No, not unless you fancy writing some Amiga software to work with it. On the other hand I guess it might work with a hardware PC emulator, but without actually having the emulator, the scanner and the software I can't be sure. The emulator manufacturers may know; contact Bitcon Devices \$\textit{\sigma}\$ 091 490 1919. **JW**

OPUS ANSWERS



I recently bought a copy of INOVAtronics' Directory Opus utility for my Amiga

500 but alas I am having problems with it – to be more precise, I can't even get the damned thing to run!

According to the manual it requires access to an ARP library. Bearing this in mind, I attempted to copy ARP on to my work disk from the CLI but I got an error message informing me that AmigaDOS 'Couldn't Open LIBS/ARP for input -Can't find object' or words to that effect. I then copied the ARP library using SID on to my working copy of Workbench 1.3.2 which I used to boot up my machine. I then inserted the Directory Opus disk , clicked on the Opus program icon and waited for the program to load. Even then, all I got was a recoverable alert informing me that 'You must have ARP library to use Directory Opus'. Why isn't the ARP library on my boot disk being accessed? Where am I going wrong?

The manual also claims that I can run *Directory Opus* from either the Workbench, the Shell and even the startup-sequence. I've added *Directory Opus* to my startup-sequence as instructed, but still no joy! What do I do next?

J Lejey Newport

It sounds to me as if you've stumbled across one of the most frustrating problems that many Amiga users eventually encounter. Everyone can copy programs and their associated files when they have icons, but things can get very hairy indeed if you have to start messing

around with 'hidden' files like the ARP library. To make matters even worse, files like ARP have to be placed in exactly the right place if the operating system is to know where to find them.

All 'library' files have to be installed into a logical device called 'LIBS:' which usually resides on your boot disk in a directory called Libs (logically enough). Logical devices are really nothing more than pointers that tell the operating system where it can find certain files. Simply by changing these 'pointers' (using the 'Assign' command), you can tell the system to look somewhere else for its system files.

It sounds to me as if you still haven't installed the ARP library correctly on your boot disk. You can check this using *SID*. Once *SID* is running, insert your boot disk (Workbench 1.3.2) and then get a directory listing of the disk by clicking on the 'DFO' gadget. Once the listing appears, click on the directory called 'Libs'. After a few seconds, you should have a listing of the contents of your boot disk's Libs directory. If ARP has been installed correctly, you should see a file called 'arp.library' somewhere in that directory listing.

If it isn't there, then remove your Workbench disk, insert the Opus disk, enter Opus' Libs directory and copy 'arp.library' into the RAM disk and then re-insert your Workbench disk, enter its Libs directory and copy ARP across. You should now have ARP installed correctly.

You may also want to check that the startup-sequence of your boot disk doesn't reassign LIBS: to somewhere else on your boot disk. I very much doubt if it does, but then you never know. If you do see a line that says something like 'Assign LIBS: xxxx' (xxxx being a pathname for a directory) then copy the ARP library into that directory instead. JH

KEYS TO SUCCESS



I have an Amiga with a German keyboard, plus one external drive. Due to an accident I

corrupted the startup-sequence on my German Workbench 1.3 disk. How can I edit the startup-sequence of the German Workbench with the UK Workbench? I also have a copy of Workbench 1.2 which works fine, but after using it I have to switch the machine off for 30 seconds or the startup-sequence of the next disk I insert is corrupted.

Martin Houghton BFPO, Germany

I assume you want to replace the startup-sequence of your corrupted disk with the one from the UK disk. (Some readers might be interested

continued on page 54

JARGON BUSTING • JARGON BUSTING

ARP – AmigaDOS Replacement Project. The MicroSmith's version of AmigaDOS - thought by many to be better than AmigaDOS, and certainly more friendly in many respects. Now, with the advent of Workbench 2, it has become largely obsolete.

CLI – Command Line Interface (nowadays replaced by the more powerful Shell equivalent) is provided to enable users to sidestep Workbench and use AmigaDOS commands directly using the keyboard in a manner similar to users of MS-DOS or Unix.

Digitiser – A device which takes the analogue information taken by a source such as a video camera and converts it to digital screen information for use by a computer.

RAM disk – An area of memory that is treated as if it were a floppy disk. The advantage is that files can be stored and retrieved much more quickly, though all information is lost when the power is switched off.

ROM sharer – A device which will hold more than one ROM (the chip in which Kickstart is stored) and enable the user to choose which version to use.

Scanner – A device which converts an image on paper into a digital form suitable for the computer. The digital image can then be used in a paint package such as *Deluxe Paint*. Unlike a hand scanner, a flatbed scanner works in a similar manner to a photocopier, in that the image to be scanned is placed on the machine and scanned automatically.

LOWEST PRICES GUARANTEED!



CORTEX 1/2 Mb RAM EXPANSION for the Amiga A500

Essential A500 upgrade - 1Mb Amiga is now standard • Functional equivalvent to A501 • Lower power 1Mbit DRAM • Latest technology high-quality components • 'Fatter Agnus' compatible for 1Mb CHIP MEM • Low profile enable/disable switch • Available with or without battery-backed clock/ calendar module.

CLOCK £24.95



8Mb RAM EXPANSION for the Amiga A1500/A2000

Fully implemented auto-configure Zero wait states
 Uses 1M x 9bit SIMMs 2,4, or 8Mb configurations.

2Mb £175.00

4 Mb

8 Mb

£245.00

£375.00



ROM SHARERS

Essential upgrade for all A500 Plus owners• Enables safe and easy switching between 1.3 & 2.04 Kickstart ROMS • Keyboard controlled switching . Has 3 ROM sockets

to allow for future

£39.95 expansion. £23.95 As above but with 3-position slide switch

KICKSTART ROMS V1.3 Kickstart ROM

£29.00

V2.04 Kickstart ROM IN STOCK

39.00



CORTEX 8Mb RAM EXPANSION for the Amiga A500/A1000

The ONLY RAM upgrade approved by Commodore UK • Fully compatible with A500 plus for 10Mb maximum RAM • External fitting (Warranty remains intact) • Through port (covered by blanking plate) • Fully implemented autoconfigure • Zero wait states • Compatible with A590 and all major hard disks . Uses1M x 8bit or 1M x 9bit SIMMs . Complete with its own power supply unit (UK, US, or EURO) • FullyA1000 compatible • RAM test software.

£199.00

8Mb

GVP IMPACT SERIES 2 HARD DISK WITH RAM (A500HD8+)

52Mb Hard disk system with up to 8Mb of RAM · Factory-fitted Quantum Pro-drive, 11ms access • Uses 1M x 8bit SIMMs (see RAM CHIPS section for prices) . Game switch (hard drive disable) and power supply

52Mb **≅**79.00

105Mb £569.00

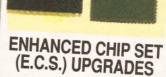
Other GVP products availble: call for prices





CORTEX 1 Mb MODULE FOR A500 plus

Gives 2Mb CHIP MEM Functional equivalent to A501 plus • Ultra low power design • Low component count for maximum reliability · Available populated to 1/2 MB or 1 MB.



8372A **Fatter Agnus** 8373

Super Denise £45.00 MegaChip 2000 with Super Agnus (allows 2Mb to be

See 'KICKSTART ROMS' for ROM upgrade.

fitted to A500/1500/2000) £199.00

RAM CHIPS

1M x 8bit SIMMs (for Cortex, GVP etc. 2Mb.

£75.00

256K x 4bit DIPs (for A590, 2091 ICD etc) each

£4.00

1M x 1bit DIPs (for older A2000 cards) each

£4.00

1M x 4bit Static-Column Mode ZIPs (for A3000) 4Mb

£199.00



High-quality silent mechanism • Through-port • Enable/disable switch

£49.00

XETEC HARD DISKS Systems available for all Amigas

INCLUDING A1000 call for prices

PRICE PROMISE

Cortex will match any genuine price offered by one of our U.K. competitors on goods that are in stock on a like-for-like basis. This offer applies at the time of purchase only and does not apply to prices offered in sales of bankrupt stock, clearance or closing down sales

2 YEAR GUARANTEE

All product bearing the Cortex brand name carries a 2-year guarantee. Other products in this advertisment carry a 1 year guarantee.

All prices include VAT and postage & packaging. All products shipped same day where possible. Allow 14 days for delivery if ordering by cheque. Make cheques/ P.O.'s payable to CORTEX.



DEPT AS, CORTEX DESIGN & TECHNOLOGY LTD, BRITANNIA BUILDINGS, 46 FENWICK STREET, LIVERPOOL L2 7NB. • 24 HOUR SALES TELEPHONE: 051-236 0480 24 HOUR FAX: 051-227 2482



continued from page 52

to note the German Amiga keyboard is considerably different to the UK version to account for special accented characters). Actually, if that's all you want to do, all that's necessary is to correct the keymap setting. Here's how:

- 1 Make a copy of your UK Workbench
- 2 Boot the copy of the Workbench 1.3 UK disk.
- 3 Pop your Extras 1.3 disk in the external drive. (If you've lost it, the original German Workbench will do if its still readable.)
- 4 Open a Shell (double click on its icon).
- 5 At the prompt (1.SYS) enter:

COPY DF1: DEVS/Keymaps/d TO → DEVS: Keymaps

Now enter this:

ED S:Startup-sequence

Move the cursor to line which reads:

SYS:System/SetMap GB

and alter it so it reads:

SYS:System/SetMap D

Use the [ESC-X] combination to save the file and exit. (Press the escape (esc) key once, then press "X", then [Enter].) Now reboot from the copy of the Workbench disk and your keyboard will behave as it should. While you're on with the Startupsequence, you might find the article in AS 6 useful since it shows how the startup works and how to hone it for speed and performance.

The problem with the 1.2 Workbench sounds like an ancient virus - possibly BSG9 or IRQ - but it could be a later one. The best solution is to get a decent virus killer and disinfect your disks. MS

WHICH MONITOR?



I own an A500 which I plug into a portable TV and I also have a 286 IBM-compatible

PC with a colour SVGA monitor. I am going to have to buy some kind of monitor for the A500 as I find character definition so bad that after a while I get a headache.

I therefore have some questions with regard to monitors: a) Is it possible to use the SVGA monitor with my Amiga if a buy a flicker fixer and connecting lead? b) Another alternative is a Commodore monitor. When the costs of both alternatives are added up I think that they will be approximately the same (as I will have to add a sound option of some sort to option (a)) but a major

consideration is that of space. Will a Commodore monitor result in a better or worse picture than option (a)?

c) If I purchase a portable TV with a SCART socket and connected my Amiga into this what quality picture would result compared to options (a) and (b)? Am I right in thinking that I would also need a sound system for this method?

> **Bill Lewis** Rugby Warwickshire

a) The simple answer to this is yes but obviously ensure that the flicker fixer is one which is suitable for the Amiga 500, such as the ICD Flicker Free Video card.

b) With flicker fixers currently costing considerably more than £200 you will perhaps want to get something more for your money than a plug-in card. If you can find the space you may find that adding a TV monitor (see below) would be the best compromise, since you'll have sound as well as vision. The quality will be less than the SVGA option (as would the Commodore option) but you'll gain an extra TV. If you can stand the flicker (which most people get used to quite quickly) this will be a good option and will be far superior to the portable TV (and modulator?) that you currently use.

And if you really are short of space it may be worth thinking about a monitor plinth so that you can stand the monitor above your A500. Typical cost would be around £30 -£40.

c) With a good SCART TV you will probably get quality superior to that produced by a Commodore monitor but inferior to a multi-sync and flicker fixer. Assuming that you have the right SCART lead for the TV there should be no need to add an extra sound system. GW

MEMORY SWITCHING



I have an old A501 memory expansion unit, and I wish to add a disable/enable

switch to it. Please could you tell me the pin(s) to connect to and/or the pinout values of the unit.

> I GIII Huddersfield

The pin-out information for the A501 connector is shown in the back of the Amiga 500 manual. To disable the A501 cut the EXRAM line on the board (and solder a switch across it so you can enable it again!).

Firstly, rip off the metal shielding from your A501 board. You don't actually need this; it's purely to prevent the A501 giving out RF emissions (which is strictly controlled in the States). Looking at the bottom

of the A501 board, there are two long rows of solder lumps which are the legs of the connector that fits into the A500. Look at the row nearest the edge of the board. Holding the board so this row is at the top (and the chips are facing away from you) counting thirteen pins along from the left, you should see a small track leading from that leg to a larger strip on the board. Cut that small track and solder two wires, one to that pin and one to the second pin from the left (this is the pin that the larger track is connected to).

Solder the other two wires to a small single pole single throw switch and you can switch the A501 on and off (but the clock will always work, which can be handy). JR

THAT'S RICH!



At work I use an IBM PC and DisplayWrite 4 word processor, and I want to be able to do

some work at home.

I have installed MessyDOS and so far I have been restricted to ASCII transfer between the PC and Protext 4 on the Amiga 1000. This is a pain when it comes to reading the file back into DisplayWrite 4 as I have to re-insert page ends, bold, etc, etc, and on a 25 page document this is no fun at all.

One way around this, as I see it, bearing in mind that the hardware IBM emulators don't seem to work on the Amiga 1000, is to find an Amiga word processor which can import or convert Revisable Text Format files. DisplayWrite 4 can convert its own documents to this format, and vice-versa.

Preliminary enquiries to advertisers suggest this is not possible. Can you suggest anything?

> PA Branningan Middlesbrough

Hmmm, never heard of Revisable Text Format. I think you mean Rich Text Format. And if you do mean this, then you're in luck because version 5.5 of Protext can convert RTF files into its own format, and vice-versa. Contact Arnor ☎ 0733 68909 for Protext upgrade prices. JW

QUESTIONS, QUESTIONS...



a) What are the differences between CAD and structured drawing packages?

b) Which, if any, PD or commercial **CAD** structured drawing packages will work properly with Gold Disk's PageSetter 2? I was wondering if New Horizons' DesignWorks would be suitable.

c) What is the difference between

Compugraphic and outline fonts? d) What is a colour font and how are they different from other types of font? Can they be used in normal graphics or DTP applications? e) When I select 'OverScan' from within Photon Paint, the screen decreases in size instead of increasing. Why is this? f) My Amiga has an internal 1.5Mb RAM expansion (strapped to the Gary Chip via a piggy-back connector). If I add further RAM via the Amiga's bus connector, will I encounter any problems with the extra RAM configuring correctly? g) My machine keeps crashing! Is this due to a lack of memory or undue strain on the power supply? I have two external drives attached to my machine.

Anon

a) Both CAD and structured drawing programs use exactly the same technique to handle images. Packages like DPaint work at pixel level which means that the quality of the images that you can create are severly restricted by the resolution of the computer's screen - ie, a low resolution image will remain low resolution even if you convert it to high resolution using something like continued on page 62


JARGON BUSTING • JARGON BUSTING

CAD - Computer Aided Design programs provide designers with the graphical facilities to design buildings, circuit boards, and so on. Rather than working with bit-mapped images, the graphics are stored as a series of vectors.

MessyDOS - A program which enables the Amiga to read and write to IBM PC format floppy disks. This does not mean that it can run PC programs, but simple text files stored in the ASCII standard can be transferred and used without major problems.

SVGA - Super Video Graphics Array is an IBM PC graphics standard which provides high resolutions with up to 256 colours on screen at once. Monitors are available which are specifically designed for use with SVGA graphics

Virus - A small program that can lie hidden in memory or on a disk, duplicating itself on to any disks inserted in the machine, and generally causing havoc. There are many virus killers available in the public domain designed to deal with this menace.



£79.95 Inc Vat

1 Meg Required

GBRoute Plus

Route Planner for the Amiga

£79.95 Inc Vat

1 Meg Required

GBRoute Plus for the Amiga computer has been carefully designed to assist the United Kingdom motorist plan easily and efficiently journeys almost anywhere in the UK. GBRoute Plus will not only find routes but will also cost, time and distance a journey in a matter of seconds, allowing the user to then print out a route or graphical map in either black and white or colour. There are many other features within the software designed for ease of use many of which allow the user to customise the program to suit the individual driver.

Features include:-

- * Over 25 Million possible routes
- * Calculate shortest, fastest and cheapest routes
- * Includes Motorways, A roads and B roads
- * Includes Cities, Towns and many Villages
- * 5 Via options, 3 Avoid places and avoid road
- * Colour and wireframe map graphics
- * Interlace display
- * Supports colour and black and white printers
- * Map scrolling and zooming facilities

Features Include:-

- * Motorway service stations included
- * Road Bias facility for six classes of road
- * 10 levels of magnification to a 1 mile scale
- * Mileage scale bar
- * National grid coordinates
- * Colour palette requester
- * ARexx support over 50 commands
- * Vector mileage calculator
- * 3D look user interface

Dealers Contact:

1. Leisure Soft

2. HB Marketing

3. Laser Distribution

4. Centresoft/IBD

5. SDL

GBRoute Plus is available from most good Amiga dealers



VISA



HARWOODS POWERPLAY PACK 1 COMES OF AGE WITH 31* GREAT GAMES & A
1Mb AMIGA A500 PLUS CARTOON CLASSICS WITH THE SIMPSONS, LEMMINGS
AND CAPTAIN PLANET PLUS 28* EXTRA GAMES ONLY FROM HARWOODS!!!

ALL OUR AMIGAS ARE UNITED KINGDOM SPECIFICATION AND INCLUDE THE FOLLOWING...

1 Mb. Disk Drive 1Mb Ram Memory TV Modulator 4096 Colours Multi Tasking Speech Synthesis 4 Channel Digital Stereo Sound Amiga Mouse **Operation Manuals** Workbench 2 Disks **ALL Connecting Cables**

PLUS...AII OUR Amigas are backed by Harwoods **Great Service**

[Please see full details in our Ordering Made Easy' panel final page]



THAT'S RIGHT HARWOODS HAVE PUT TOGETHER THE ULTIMATE AMIGA PACKS YET AGAIN.. STARTING WITH POWERPLAY PACK 1 WHICH INCLUDES 31 **GREAT GAMES!**

Just look at what you get NOW...

• AMIGA A500 PLUS COMPUTER WITH A FULL 1Mb. OF MEMORY!

THE SIMPSONS, BART vs THE SPACE MUTANTS - Thats right man! you can play the computer version of this popular TV cartoon. By Ocean.

CAPTAIN PLANET - created from the award winning TV show, now's your chance to save the earths environment with this ultimate adventure... your Eco-Copter is waiting. By Mindscape.

LEMMINGS - Are you as smart as Lemmings are stupid, match your intelligence against their lack of it as you play the 140 levels of the most original game of '91 (European Computer Leisure Awards Winner). By Psygnosis.

EDUCATIONAL BASIC LANGUAGE FOR CREATING YOUR OWN PROGRAMS

DELUXE PAINT III GRAPHICS PACKAGE WITH ANIMATION

TAILORED DUST COVER AND MOUSE MAT

OAND A SUPERB HIGH QUALITY MICROSWITCHED JOYSTICK,

PLUS.... 18 MORE GREAT GAMES, THERE'S SOMETHING FOR EVERYONE...

BLOODWYCH - Fantasy role-playing game, great interaction with your computer created environment

BUBBLE+ - Help the dawdling ghost and the soap bubble, escape from the old deserted manor house

CARTAIN PLOOD - Astoniching greatures and animated 3D greatings, this is a game you just have to be CAPTAIN BLOOD - Astonishing creatures and animated 3D graphics, this is a game you just have to play ELIMINATOR - A progressive multi stage flying shoot 'em up, on a long winding course, survive if you can!
HOSTAGES - You must get your team and hostages out of the terrorist overrun embassy, without loss of life JUMPING JACKSON - In a deluge of colour and sound save, the earth from sadness and melacholy music KRYPTON EGG - A classic Breakout game, 60 screens, separated by 6 combat sequences

LANCASTER - Your mission is to fly the classic WWII bomber on its dangerous raids over enemy territiory LOMBARD RAC RALLY - You drive your 300 bhp Sierra Cosworth through demanding stages of the rally PURPLE SATURN DAY - Four arcade games, an exciting high speed trip into total cosmic 3D space SAFARI GUNS - Live the African experience in an animal sanctuary, track the poachers & ivory traffickers STIR CRAZY (Featuring Bobo) - Bobo & his inmates are planning a stunning trampoline jump prison escape SKYCHASE - Airborne combat for every simulation fan. In this one or two player game, battle against your MIG flying adversary in your F-16 Falcon.

SKYFOX II - Skyfox II, the only ship fast enough to carry on the Skyfox legend. Fight to blow your federation enemies from the Galaxy, at speeds of 9000 kilometres/second!

STRIKE FORCE HARRIER - Puts you in the cockpit of one of Britains most exiting fighter aircraft. Multiple

skill levels let you progress to become an ace pilot

TINTIN ON THE MOON - We've been captured by Colonel Jorgen and he's tring to scupper the moon mission. Come on Tintin, you're the only one who can save us, and be the first on the moon

TV SPORTS FOOTBALL - Strap on your helmet for American football simulation that looks like the real thing XENON 2 MEGABLAST - This time it's war! The Xenites are back and have thrown time itself into turmoil.

We reserve the right to substitute individual software titles or pack items should the need arise



VAT

* OUR POWERPLAY PACK 1 PREVIOUSLY CONTAINED 21 GREAT GAMES BUT, NOW WE'RE INCLUDING THESE 10 FANTASTIC BONUS GAMES... ...BUT ONLY WHILST STOCKS LAST!

DATASTORM - The fastest shoot 'em up of all time! Defender with a vengence!!! **DUNGEON QUEST** - Ultimate in multisensory gaming! The BEST graphic mysteries! E-MOTION- 50 levels of multi-coloured puzzles. A challenging emotional experience. GRAND MONSTER SLAM - Elves, Trolls, Goblins, Orcs, Dragons & Knights do battle! RVF HONDA - Formula 1 motorbike racing at 170mph on a Honda RC30 racing bike! DRIVIN' FORCE - For driving maniacs! 12 competitions day or night with 6 vehicles! PIPEMANIA - Classic puzzle arcade game. So addictive you won't want to put it down!

ROCK 'N' ROLL - Crazy action game accompanied by fantastic Rock 'n Roll sounds!

SKWEEK- Paint the town PINK, kill Schnoreuls and dominate 99 levels of Skweezland TOWER OF BABEL - Intricate 3D strategy game. Fantastic lighting & shading effects!

AND HARWOODS ALSO GIVE YOU A SUPERB BROCHURE OFFERING UP TO 16 NIGHTS FREE HOTEL Accomodation in an extensive selection of 400 hotels around the UK Plus Now a special budget france supplement is included too!

Priced at an INCREDIBLE

Including

HARWOOD'S **BRILLIANT 1Mb** AMIGA 500 PLUS 'MEGA 31*' **GAMES PACK 2**

That's right you get the fantastic Amiga & **ALL THE EXTRAS** detailed in Harwoods "Mega 31*' Pack 1 AND you also get...

THE PHILIPS CM8833/II STEREO COLOUR MONITOR



Our monitor section on page 6 gives full details for your choice of Philips Monitors & Monitor TV's



MONITOR PACK

ROFESSIONAL

A SPECIAL PACK FROM HARWOOD'S YOU SEE AND HEAR THOSE GAMES WITH SUPERB CLARITY

(")

HARESTEEN WATER

antien |

HARWOOD'S GREAT 1Mb AMIGA 500 PLUS MEGA 31* 'PACK 3

That's right you get the fantastic Amiga & ALL THE EXTRAS detailed in Harwoods "Mega 31" Games Pack 1 (far left) AND..

then you also get. THE SUPERB PHILIPS CM8833/II STEREOCOLOUR MONITOR

Plus ..

THE SUPER STAR LC 200 COLOUR

PRINTER.

Our monitor section on page 6 gives full details for your choice of Philips Monitors & Monitor TV's



MECA

STREETS STREET

THE P

Homes

and h

185/40 cps, Full Colour 9 Pin NLQ Dot Matrix Printe with a FREE Dust Cover and cable to your Amiga. (See printer panel for details)

"IT'S THE-**BUSINESS**"

A TRULY PROFESSIONAL PACKAGE SPECIFICALLY FOR THE BUSINESS MINDED AMIGA USER. THIS ONE SHOULD **FULFILL EVERY AREA** OF HOME BUSINESS OU'RE LIKELY TO NEED!

THE BUSINESS PACK **FROM HARWOODS** INCLUDES ALL THE FOLLOWING.

AMIGA 500 PLUS WITH 1Mb. MEMORY

PHILIPS CM 8833/II

STEREO COLOUR MONITOR ee Monitor Panel on Page 6 for Details

STAR LC200 9 PIN NLC ULL COLOUR PRINTER ee Printer Panel on Page 5 for Details

HOST OF BUSINESS SOFTWARE & ACCESSOR EN PAL V1.3 (Word Processor)...1Mb. SUPERBASE II PERSONAL (Database)

A GREAT TEN **GAMES PACKAGE**

lus ...

THE SIMPSONS CAPTAIN PLANET LEMMINGS DELUXE PAINT III

Now with ANIMATION

NOW WITH ANIMAL ION
MICROSWITCHED JOYSTICK
10 BLANK 3.5" DISKS
DISK LIBRARY CASE
MOUSE MAT
3 TAILORED DUST COVERS

SUPERPLAN (Spreadsheet)...1Mb. Datastorm, Drivin' Force, Pipe Mania, Dungeon Quest, Rock-N-Roll, E-Motion, Tower of Babel, Skweek, RVF Honda, and Grand Monster Slam.

WE MEAN BUSINESS AT A GREAT PACKAGE PRICE OF JUST..



HARWOODS LEARN & PLAY

Get your children off to the right computing start with this software learn and play pack...

Active, enquiring young minds love seeing the cartoon character called Prof. entertain and teach. Children take charge of Prof. on the computer, active learning. Follows National Curriculum(N.C.)

Ideal home storage system. Keep household lists student records etc. Easy to use "push button" contr

PRIMARY MATHS COURSE
Around 24 modules in this course from 3 yrs old
right up to secondary level. Follows N.C. READING & WRITING COURSE
24 module course. Teaching from the comput
and books. For early starters & the dyslexic

A GREAT EDUCTIONAL PACK FOR YOUR CHILDREN AT A FRACTION OF THE NORMAL COST



HARWOODS LEARN & PLAY

GCSE/O' LEVEL PACK B GCSE examination level studies on your

Amiga computer that's fun!

A set of three complete self-tuition courses to GCSE level which can also be used for revision work. All programs adhere to the National Curriculum and were designed

and tested in schools by professional teachers. Micro French includes "real speech" to help your accent!

A fantastic word processor if all the tools you'll need to create effective written work. Ideal for home work, projects etc. or for fearallies letters. Text wraps automatically around graphics, even as you type! Includes a built-in database and Forms Manager.

Homebase is the ideal information storage program for things like household lists, student notes, and children's educational projects. Inc. clearly labelled "push button" controls and clear comprehensive reference manuals.

A GREAT EDUCTIONAL PACK FOR YOUR CHILDREN AT A FRACTION OF THE NORMAL COST



RESERVE -(m) mille

All our packs contain the new Amiga A500 Plus.

(1.3 Amigas may still be available to special order, please enquire.)



ALFRETON DERBYSHIRE

The Closer you look. The Better we look.

SOUND AND VISION Words and Pictures



IMAGINE, IF YOU CAN, THE CONCEPT OF A NEW, MORE POWERFUL AMIGA...

WITH 1 MEGABYTE OF MEMORY, AND A COMPACT DISK DRIVE OF ALMOST INFINITE

SIZE. A DISK DRIVE SO VAST, IT CAN STORE HUNDREDS OF MILLIONS OF DIGITS OF DATA, THIS DATA COULD BE, SPEECH, ANIMATED PICTURES, DIGITISED STEREO SOUND, COMPUTER IMAGES OR WHOLE ENCYCLOPAEDIAS AND MORE

IND YOU CAN START TO GRASP THE CONCEP THE INTEGRAL COMPACT DISK DRIVE, IS THE KEY TO THE POWER OF CDTV. ITS STORAGE CAPACITY IS EQUIVALENT TO AROUND A QUARTER OF A MILLION FULL PAGES OF TEXT. THIS WHEN INTEGRATED WITH THE 1 MB OF INTERNAL AMIGA CIRCUITRY, CREATES A SYSTEM, WHICH FROM A CD DISK, CAN GIVE YOU ACCESS TO AN UNIMAGINABLE SPECTRUM OF REAL WORLD IMAGES, NEVER SEEN COMBINED BEFORE. THESE VIVID IMAGES, WITH WORDS AND SOUNDS, GIVE YOU A WHOLE NEW DIMENSION IN HOME EDUCATION, ENTERTAINMENT & INFORMATION TECHNOLOGY. AND... DON'T FORGET, THAT CDTV CAN PLAY IN SUPERB QUALITY, ANY NORMAL AUDIO MUSIC CD, AND IT CAN

ALSO PLAY THE NEW CD+G DISKS, WHICH GIVE DIGITAL SOUND AND ON SCREEN GRAPHICS. ON CD DISKS NOW AVAILABLE, THERE ARE EDUCATIONAL PACKAGES, ENCYCLOPAEDIAS PACKED WITH REFERENCE INFORMATION, STUNNING GAMES, MUSIC SYSTEMS AND MANY OTHER NEW AND VARIED SUBJECTS, INCLUDING WHOLE WORLD ATLASES OR EVEN THE COMPLETE WORKS OF SHAKESPEARE, EACH ON ONE CD DISKII! CDTV - NOTHING LESS THAN REVOLUTIONARY

FREE CDTV STARTER PACK!!!

WHEN YOU CHOOSE YOUR CDTV FROM GORDON HARWOOD, NOT ONLY DO YOU GET OUR LEGENDARY SERVICE, BUT WE GIVE YOU A CDTV STARTER PACK. TO GET YOU EXPLORING YOUR NEW WORLD - STRAIGHTAWAY. THIS INCLUDES A SUPERB SELECTION OF CD DISK TITLES INCLUDING THE WELCOME TUTORIAL & HUTCHINSONS ENCYCLOPAEDIA, PLUS ... FOUR GAMES, SHERLOCK HOLMES & THE HOUND OF THE BASKERVILLES, SIM CITY, CHAOS IN ANDROMEDA, AND THE ACCLAIMED LEMMINGS, WORTH IN TOTAL ALMOST £170.00. IN ADDITION IS THE INFRARED REMOTE CONTROLLER, AND ALL THE HARDWARE NEEDED TO GET YOU CONNECTED.

ALL THIS FOR JUST £499.95

CDTV IS THE SAME SIZE AND STYLE AS MOST VIDEO RECORDERS, SO IT CAN SIT UNOBTRUSIVELY ABOVE OR BELOW YOUR HOME TV AND/OR HI-FI. AND WITH ITS INFRARED REMOTE CONTROLLER, IT CAN BE OPERATED FROM YOUR ARMCHAIR. BUT PERHAPS MOST IMPORTANTLY, IF YOU ARE A COMPUTER ENTHUSIAST, REMEMBER THAT INSIDE EVERY COTY, IS AN AMIGA, JUST WATTING TO BE USED. SO LATER ON, YOU'LL BE ABLE TO BLY THE OPTIONAL KEYBOARD AND DISK DRIVE, TO GET INTO THE WORLD OF AMIGA COMPUTING. PRINTERS, DIGITISERS, GENLOCKS AND OTHER ACCESSORIES, CAN ALL BE CONNECTED TO GIVE ACCESS TO MANY OTHER EXCITING FACILITIES, AND ALSO MANY OF THE EXISTING SOFTWARE PACKAGES AVAILABLE FOR THE AMIGA COMPUTER. NEVER BEFORE HAS THERE BEEN SO MUCH POTENTIAL FROM ONE NEW STUNNING SYSTEM, PACKED WITH

TODAYS TECHNOLOGY.! CALL IN AND SEE US FOR YOUR PERSONAL DEMONSTRATION, OR PHONE US FOR YOUR FREE DETAILED COTY INFORMATION PACK.

DTV ACCESSORIES Please call for latest availability

AN 89 KEY QWERTY KEYBOARD

CD 1200 TRACKBALL

CD 1400 CADDY

INFRARED MOUSE WITH BATTERY SAVER. INFRARED TRACKBALL, WITH THE OPTION £79.95 OF DIRECT CONNECTION TO EXTEND BATTERY LIFE. **DUPLICATES FUNCTIONS OF 2 BUTTON MOUSE &** INCLUDES TWO 9 PIN PORTS FOR STD. JOYSTICKS FOR HOLDING CD WITHIN DRIVE PERSONAL RAM CARD CONTAINING £79.95 64K OF MEMORY FOR STORING DATA OR AS A

CD 1401 MEMORY CARD BOOKMARK FACILITY WITHIN CDTV CD 1405 MEMORY CARD

A LARGER PERSONAL RAM CARD CONTAINING 512K OF MEMORY FOR STORING

CD 1800 FLOPPY DRIVE

DATA OR AS A BOOKMARK FACILITY WITHIN CDTV RACK MOUNTABLE FLOPPY DRIVE WITH 880K CAPACITY. CASING ALLOWS ROOM FOR ADDITIONAL HARD DRIVES OR MODEMS ETC. PAL BASED VIDEO INTERFACE CARD FOR £149.95

CD 1301 GENLOCK **CUMANA 3.5" DRIVE**

SUPERIMPOSING CDTV IMAGES OVER A VIDEO SIGNAL PROVIDED BY ANY STANDARD VIDEO SOURCE CDTV COMPATIBLE AND STYLED IN MATCHING BLACK.

(Same spec as CAX 354 on page 4 of this advertisement)
Many Amiga Accessories & Peripherals (e.g. Printers, Disk Drives, Software etc.) are compatible with CDTV. Please phone us for compatability information.

HARWOODS AMIGA NEW LOWER PRICE



otograph shows Spectracolor which has now been replaced by Photon Paint 2.0

PRO-GEN Amiga Genlock

The Pro-gen AMIGA Genlock allows you to mix your Arniga display with any PAL video signal whether it is from a VCR, Laserdisk player or a Carnoorder. In fact any item of video equipment which outputs a PAL composite video signal. Combined with the Amiga computer the Pro-Gen gives you the facilities of a special effects & video titling suite. Take your own films & give them a profilessional look by OVERLAYING TITLES or by SUPER IMPOSING YOUR OWN GRAPHICS created in packages like Photon Paint 2.0 or Deluxe Paint. Pro-Gen is supplied with micro illusions superb Photon Paint 2.0 package.

FREE

A powerful Lo-and-Hi resolution hold and modify (HAM) paint program, with overscan (NTSC/PAL) and special effects for your Amiga Computer including all the following... Contour Mapping: drapes a brush over a 30 "landscape". Pixel intensity values decide the peaks and valleys, while a specially developed ray-tracing algorithm maps the image precisely. Surface Mapping: around 3D objects, both geometric and free hand drawn. Luminance: sets the light source and intensity. Shadowing: automatically with control of size and offset. Brush Control: twist, tilt, resize, flip, rotate, bend, adjustable transparency, stretch etc etc. PLUS LOTS MOREI A great program allowing use of 4096 colours. Choice of horiz/vert page print, negatives, anti-aliasing, dithered print, adjustable bringtness etc.



PRO-GEN... NOW INCLUDES A VERY VERSATILE MULTI COMPONENT VIDEO TO GENLOCK CONNECTING CABLE KIT. THIS ALLOWS PRO-GEN TO BE USED STRAIGHTAWAY WITH MOST POPULAR VIDEO EQUIPMENT, WITHOUT THE NEED TO HUNT DOWN THE CORRECT CONN-ECTING CABLES. THIS KIT CAN ALSO BE USED TO CONNECT IN OTHER WAYS...
eg. VCR TO VCR etc.
A KIT TO START YOU OFF RIGHT FROM
THE MOMENT YOU OPEN THE BOXIII

PRO-GEN with Photon Paint 2.0 ONLY £99.95 **PRO-GEN** with

Mode Switch-box for Genlocks

Features Include -Compatible With The Pro-Gen And Rendale 8802 -Supplied With Genlock Extender Cable Worth £9.95 -Switch-box Switches Between Foreground, Background, Video And Computer Modes

AMIGA DRIVES & MEMORY

Cumana CAX354 3.5" External 2nd Disk Drive.

- Features Include
- Long connecting cable 1Mb, (880K Formatted)
- Capacity
- Enable/Disable Switch,
- Throughport
- Access Light
- Compatible with Amiga 500/1000/1500/2000/3000 and CDTV



NOW SUPPLIED WITH A 3.5" DISK HEAD CLEANER

BLACK CDTV OMPATIBLE VERSIO AVAILABLE NOW!!!

GVP 52-105Mb HARD DISK DRIVE WITH MEMORY EXPANSIONS OF UP TO 8Mb.

- Capacities of 52 or 105Mb available Connects to sidecar bus on L/H side of A500/A500 Plus Autoboots with Kickstart 1.3/2.0, boot enable/disable switch Sockets for up to 8 Mb of RAM expansion
- SCSI Port allows up to 7 other devices to be connected
- Supplied with easy to use software
- 2 Year Warranty Complete with dedicated PSU
- Mini slot for future expansion capabilities PC-AT Emulator planned to be available for 1992

S	RAM	CAPA	ACITY
SES	SIZE	52Mb.	105Mb.
SE	0Mb.	£359.95	£549.95
ОС	2Mb.	£429.95	£629.95
GVF	4Mb.	£509.95	£749.95
	8Mb	£699 95	£929 95



MICRO MATHS - 24 easy to use programs for GCSE ('O' Level) revision or self tuition

MEGA MATHS - A 9 level step by step tuition course. For mature beginners, 'A' Level studies & Micro Maths users £21 95

MICRO FRENCH - GCSE French tuition or revision course. Covers both spoken & written French

MICRO ENGLISH - A complete programe of self-tuition up

PRIMARY MATHS COURSE - Ages 3 to 12, Complete 24 Programme Course

SPELL BOOK - Ages 4 to 6, Developed with the help of a £17.95 Primary School Head Teacher to aid spelling skills.

PROF: Hunts for Words - With clues for Prof. and his young £24 95 audience, children can hunt for words and complete a story. PROF:Looks at Words - You direct Prof. around the screen 624 QF arching for letters to complete the words. 17 levels of play. PROF:Makes Sentences - Children help Prof. make up sentences by unjumbling sequences of words - great animation.

PROF:Plays a New Game- Comes with a story disk, audio tape, and an illustrated raeding book.

HARWOODS AMIGA 1Mb PRO-RAM PLUS

ADD MORE POWER TO YOUR AMIGA 500 PLUS WITH A FULL 1Mb. MEMORY UPGRAD

- 1Mb. RAM expansion for the Amiga 500 Plus
- Gives a total of 2Mb. of RAM
- Easily fitted without any dismantling in the trapdoor expansion slot underneath Amiga. DOESN'T invalidate your warranty! Low power consumption 2 Yr Guarantee!
- Low power consumption

A GREAT NEW OFFER FROM HARWOODS

O.5 Mb PRO-RAM

- Compatible with Amiga A500 and 500 Plus Gives A500 a total of 1Mb Memory + Clock Gives 500 Plus a total of 1.5Mb Memory

Music-X: The ultimate software for professional MIDI sequencing. The software includes a configurable librarian and a synthesiser patch editor. All you need to recreate a song can be recalled from one performance file including sequences, MIDI routing, sync setup, keyboard maps & synthesiser or drum machine patch libraries. (5 Port): In, Out, Through plus 2 switchable thru'/out. Includes cable. AMOS: AMOS allows you to access the power of the Amiga with ease. 500 different commands make AMOS a sophisticated development language. The AMOS animation language allows you to create complex animation sequences. 300 page manual and over 80 example programs 249.95

£21,95

£21.95

on Modules: (BOTH require Amos prog.) **Amos Compller** Amos 3D

SuperBase 4: Most powerful database available for the Amiga. Combines the ease of use of Super Base 2 with a versatile programming language so that you can tailor your data to your own specific needs for club/business/library records etc.

C: An ideal tool for the C programmer whether experienced or a novice. The best way to create applications for the Amiga. Fully supports Motorola chipset. Nearly 300 functions optimised to help the user write the tightest possible code. Includes screen editor. Most Amiga C books are based around lattice. (Requires either 2 floppy drives OR a hard disk drive)

2199.95

Deluxe Paint IV: Latest version of the Amigas first, and still the best, paint and animation package,

row including HAM mode. (1 Mb. minimum memory or more recommended)

Vidi, The Complete Colour Solution: Vidi with RGB Splitter, Frame Grabber & Digitiser. Grabs moving colour video into 16 grey scale frames (up to 16 frames in 1Mb. Amiga) and digitises from still colour video source in up to 4096 colours in less than 1 second! Requires home VCR or video camera for grabbing. Requires video camera or VCR with perfect pause for digitising. Now comes with Photon Paint 2.0 ABSOLUTELY FREE OF CHARGE!!!

RSOUND: High quality "mono" sampler (best for sampling instruments etc.)

236.95
THE ABOVE IS JUST A SMALL SAMPLE FROM OUR EXTENSIVE RANGE OF THOUSANDS OF SERIOUS, EDUCATION AND RECREATION TITLES.WE CAN'T LIST THEM ALL HERE SO PLEASE CALL US IF YOU CAN'T SEE THE PROGRAM YOU REQUIRE, IT'S PROBABLY IN STOCKI

WORD PROCESSOR/DATABASE With Pen Pal you can mix text, 4096 colour graphics & data in ways no oth w/p can! "It's handling of graphics is unsurpassed: Pen Pal is the only word sor I tested that will automatically wrap text round graphics.. - Desta Amiga World, Pan Pal

Pen Pal PEN PAL complete WITH 512K Amiga RAM Expansion

The Closer you look, The Better we look.

Availabl T

All our packs contain the new Amiga A500 Plus. (1.3 Amigas may still be available

to special order, please enquire.)

ALFRETON DERBYSHIRE

NEW FREE ACCESSORIES

All printers in our range include a standard Centronics/Parallel Port for direct connection to Amiga, PC's, Atari ST's, Archimedes etc.

We supply a connection cable to YOUR computer plus a Quality Dust Cover with ALL Dot Matrix Printers



GORDON HARWOOD PRINTER STARTER PACK

200 Sheets of Continuous Printer Paper 100 Useful Self Adhesive Continuous Labels Amiga Printer Drivers Disk R E E

TZEN 120D+ 9 PIN MONO - Up to 120/25 cps

Very reliable low cost printer with interchangable interfaces for Centronics/RS232/serial type (C64 etc.)
Full 2 Year manufacturers warranty £149.95

NEW FASTER STAR LC20 9 PIN MONO - Up to 150/38 cps - Replacement for our most popular Mono Dot-Matrix at a super low price

£159.95 Simultaneous, continuous and single sheet stationer

☐ Multiple font options easily accessible ☐ Excellent paper handling facilities

240 x 240 dpi Graphics

STAR LC200 9 PIN COLOUR PRINTER - 185/40 cps
This is the one in our packs!

80 Column Dot Matrix

940 dpi - 9 Pin COLOUR

16K Buffer, 8 Resident Fonts

Paper park with auth

£209.95 Micro paper feed, Max. paper width 11.7" Supplied with colour & mono ribbons Paper park with auto single sheet loading Programmable from front panel.

Push/pull tractor & rear/bottom feeds Reverse paper feeds

12 month warranty

£219.95 240 x 240 dpi Colour Graphics
Best text quality in our 9Pin range
2 Year Citizen warranty

CITIZEN SWIFT 9 PIN COLOUR - 160/40cps

New super high spec 9Pin colour printer

8K Buffer 4 Fonts 240

Push and pull tractor built-in Bes
Feed for labels/multi part stationery 2 Y

STAR SJ48 INKJET PRINTER

New super high quality bubble ink jet printer

64 Nozzle ink jet
Emulates Epson LQ and IBM
Proprinter for full compatibility
Complete with AC adaptor

£249.95

Large 28K Buffer
360 x 360 dpi near laser print quality
Optional Ni-Cad battery for mains free operation

STAR LC24/200 24 PIN MONO - 220/55 cps

Mono version of LC24/200 Colour, same spec except for a smaller 7K buffer

£249.95 £299.95

STAR LC24/200 24 PIN COLOUR - 220/55 cps — Colour version of the LC24-200 Mono.

80 Column Dot Matrix 360 dpi - 24 Pin MONO 30K Buffer (expandable)

10 Resident Fonts
Front Panel Pitch Selection
Push/pull tractor & rear/bottom feeds

Reverse paper feed

Paper park with auto single sheet loading Micro paper feed, Max. paper width 11.7" Supplied with mono ribbon Faster than the old LC24-10

Extra font cartridges available Program from front panel, No DIP switches 12 month warranty

NEW 24 Pin CITIZEN 224 COLOUR - 160/53 cps —
Brand New, lowest cost colour 24 Pin printer, anywhere!

80 Column Dot Matrix with 4 Fonts — Push & pull
360 dpi - 24 Pin COLOUR — Complete p.
8K Buffer expandable to 32K — Supplied wi

£259.95

Push & pull tractor feeds
Complete paper parking facilities.
Supplied with mono & colour ribbons
Full 2 Year Citizen Warranty

NEW 24 Pin CITIZEN SWIFT 24E COLOUR - 180/60 cps

Brand New, superb specification colour 24 Pin printer.

80 Column Dot Matrix with 7 Fonts
360 Golumn CoLOUR
360 Goli - 24 Pin COLOUR
Complete paper parking facilities.
Supplied with mono & colour ribbons

Easy to use LCD panel controls

NEW FASTER STAR XB 24 PIN COLOUR

Push/pull & bottom tractor feeds
Complete paper parking facilities.
Supplied with mono & colour ribbons
Full 2 Year Citizen Warranty

£399.95 £499.95 24-200 Colour 24-250 Colour

PANGE XB24-200 & XB24-250 - 275/80 cps
These NEW top of the range Stars replace the XB24/10 & XB24/15, & offer the best possible quality dot matrix printing Exceptional print quality
4 x 48Pin super letter quality fonts
14 x 24Pin near letter quality fonts

Buffer: 29K(XB24/200) & 76K (XB 24/250)
360 x 360 dpi Colour Graphics
12mths on-site warranty (UK Mainland)

£1099.95

£599.95

HEWLETT PACKARD PAINTJET COLOUR A4 INKJET

Our best quality full colour printer at a realistic price

Parallel/Centronics or Serial RS232 I/F (specify with order, MAC option available)
For presentation graphics/DTP, CAD and technical/scientific applications
A full page of colour graphics in 4 minutes (typical)

A full page of colour graphics in a humber of the Non impact printing, Will print transparencies virtually silent, 43dba 12 Months on-site warranty (UK Mainland)

STARSCRIPT - 4ppm POSTSCRIPT COMPATIBLE LASER
A4 Laser Printer, will connect to PC, Amiga, Atari ST, Macintosh etc.

300 DPI, 2Mb. Upgradable to 5Mb.
Emulations inc: HP Series II, Epson EX800, IBM Proprinter & Diablo 630
Complete with "Starscript" (Stars postscript language emulation) Serial and Parallel Interfaces
12month on site warranty (UK Mainland)
49 quality fonts built-in
Appletalk for connection to Macintosh
Every desktop publishers dream

SEE OUR LIST OF ACCESSORIES FOR BOTH STAR AND CITIZEN PRINTERS, ALL AT COMPETITIVE PRICES! All the characters Per Second speeds quoted above are Draft/LQ at 10cpl

PRINTER ACCESSORIES

CITIZEN PRINTER ACCESSORIES:

Citizen 120D+ Sheet Feeder Citizen 120D+ Parallel Interface Citizen 120D+ CBM C64 Serial Interface £13.95 Citizen 124D 32K Buffer Citizen 124D Semi-Auto SheetFeeder Citizen 124D Automatic Sheet Feeder Citizen 124D Printer Stand

Citizen Swift 9 Semi-Auto SheetFeeder Citizen Swift 9 Automatic Sheet Feeder Citizen Swift 9 Printer Stand

Citizen Swift 9X Printer Stand Citizen Swift 9X Automatic Sheet Feeder £139.95

Citizen Swift 24 32K Printer Buffer Citizen Swift 24 Semi-Auto Sheet Feeder Citizen Swift 24 Automatic Sheet Feeder Citizen Swift 24 Printer Stand

Citizen Swift 24X Auto Sheet Feeder £34.95 Citizen Swift 24X Printer Stand

HEWLETT PACKARD PAINTJET PRINTER ACCESSORIES:

Hewlett Packard PaintJet Black Ink cartridge Colour Ink Cartridge Single Sheet Printer Paper Z-Fold Printer Paper Transparency Paper: Pack of 50 Sheets

STAR PRINTER ACCESSORIES:

Star LC-20 Mono Printer Automatic SheetFeeder

Star LC24-10 Mono Printer €67.95 32K Buffer £67.95 Automatic SheetFeeder €74.95

Star LC-200 Colour Printer Automatic SheetFeeder

Star LC 24-200 Mono/Colour Printers 32K Printer Ruffer €74.95 Automatic SheetFeeder

Star SJ48 Printer **Automatic Sheet Feeder** Ni-Cad Battery

Star XB 24-200 Colour Printer €34.95 Pull Tractor Font Cartridges Styles To Be Announced £29.95 128K Centronics Printer Buffer £89.95 £114.95 Automatic SheetFeeder €429.95 **Dual Bin SheetFeeder**

Star XB 24-250 Colour Printer **Pull Tractor** Styles To Be Announced 128K Centronics Printer Buffer Automatic SheetFeeder Dual Bin SheetFeeder



ш ш

PRINTER	PRINTER TYPE	BLACK RIBBON	BLACK RIBBON 'SIX PACK'	COLOUR RIBBON	'SIX PACK'
CITIZEN 120D+	BLACK ONLY	£4.95	£24.95	N/A	N/A
CITIZEN 124	BLACK ONLY	£4.95	£24.95	N/A	N/A
CITIZEN SWIFT 9	BLACK/COLOUR	£4.95	£24.95	£16.95	£99.95
SWIFT 24/24E/224	BLACK/COLOUR	£4.95	£24.95	£16.95	299.95
STAR LC10/20	BLACK/COLOUR	£4.95	£24.95	£6.90	£36.50
STAR LC200	BLACK/COLOUR	£6.95 ZX9	£36.95 ZX9	£12.95 zx9CL	£69.95 zx9Cl
STAR LC24/200	BLACK/COLOUR	£8.95 Z24	£49.95 Z24	£14.95 x24CL	£74.95 x24CL
STAR XB RANGE	BLACK/COLOUR	£8.95 Z24	£49.95 Z24	£14.95 x24CL	£74.95 x24CL
STAR SJ48 INK CARTRIDGE	BLACK ONLY	Also compa and Ca	atible with Apple annon BJ10E Bul	Stylewriter oblejet	£14.95ea.



WE ALWAYS CARRY LARGE STOCKS OF THE FULL RANGE OF ARACUS & OTHER BOOKS... Phone us for details.

AMIGA FOR BEGINNERS - VOL. 1 ABACUS BOOKS, From unpacking your Amiga to creating your own icons, includes first use of basic and extras disk. NEW revised version covering workbench 1.3 and 2 £18.95 MIGA BASIC INSIDE AND OUT - VOL 2 ABACUS BOOKS, Definitive step by step guide to programming Amiga's in basic.

AMIGA MACHINE LANGUAGE - VOL 4 ABACUS BOOKS, £14.95 Practical guide to learning 68000 assembler language.

AMIGA DOS INSIDE AND OUT - VOL 8 ABACUS BOOKS,

Guide to Amiga DOS & CLI. NEW Edition inc. WB 2.0 (Includes Free Help Disk) AMIGA HARDWARE REFERENCE MANUAL-Addison Wesley, £21.95
Written by technical experts at Commodore Amiga Inc, USA... the people who designed your Amiga. Hardware level machine code programming at advanced level. New revision now also includes Kickstart 2.

AMIGA, BEST OF TRICKS & TIPS Vol. 17, A complete set of tricks and tips that enable you to do MORE with your Amiga and as simply as possible. (Includes Free Disk) GETTING THE MOST FROM YOUR AMIGA, From Future Publishing, the producers of Amiga Format Magazine

and fully updated for 1992 OR... available with 2 HELP DISKS INCLUDED -

£13.95

€9.95

MONITORS & MONITOR TV's

Harwoods stock a complete range of both Monitors & Monitor TV's to give you your perfect solution to the type of display to buy.



PHILIPS CM8833/II

The ever popular 14-inch Philips CM 8833 Mkll. Its versatility means you not only get excellent colour graphics & text performance with a wide range of personal computers, but when connected to a VCR, you get an amazing 600 pixel TV picture. With the 8833 Mkll, Harwoods give you the complete set up, to get you going straight away... Monitor, RGB picture and Stereo Audio Cables, Tailored dust cover, and a full 12 Months on site service warranty.

RIGBIAD, TTL, Composite, Video & stereo audio inputs Can be used as a TV with VCR or Tuner Also as a Video Camera display monitor Retractable stand Twin Stereo Speakers Headphone Jack Socket FREEIbelad for your computer FREE 12 Month on site service warranty.

A500, CGA PC,\C16-64-128.

12 Month on site service warranty.

THE MOST VERSATILE STEREO £249.95 **COLOUR MONITOR AVAILABLE**

Commodore's Own Stereo High Resolution Colour Monitor with. RGB/AI/TTL, Composite. Video/Audio Inputs Can be used as TV with VCR or tuner. Twin Speakers for stereo output Supplied with cables for

£269.95

It's important to remember that most TV Monitors, are still first and foremost televisions, meaning that their average 400 pixel tube display 50% lower resolution than a monitor) cannot be guaranteed to display 80 column text clearly without risking eye strain. If choosing a Television Monitor ensure it has the latest 2000 character tube capability, meaning it can handle the Amigas' 80 characters, by 25 line output clearly.

NEW!!! PHILIPS 15" FASTEXT TELETEXT REMOTE CONTROL 60 CHANNEL MONITOR TV. BRAND NEW SUPERB DEFINITION PHILIPS MONITOR TV. IDEAL FOR AMIGA OR CDTV USERS, GIVING FOR THE FIRST TIME TRUE MONITOR QUALITY FROM A FULL FEATURE TELETEXT TV AT AN AFFORDABLE PRICE!!!. JUST LOOK AT THE FEATURES... Direct Scart Connector for Amiga, CDTV, VCR OR SATELLITE RECEIVER RGB/AD, Composite Video & audio inputs FULL TELETEXT FACILITIES (FOR THIS FACILITY EXTERNAL AERIAL SHOULD BE USED) Headphone Jack Socket FULL TWO YEAR GUARANTEE 2000 CHARACTER HIGH DEFINITION FST TUBE SUPPLIED WITH LOOP AERIAL REMOTE CONTROL FREE lead for YOUR computer (IF YOU WOULD LIKE THE MONITOR TV IN OUR PACKS 2, 3, AND POWERPRO, AT NO EXTRA COST. TO BEPLACE THE 383311 SIMPLY ADVISE US AT THE TIME OF CROPERING. 269.95 POWERPRO, AT NO EXTRA COST, TO REPLACE THE 8833/II, SIMPLY ADVISE US AT THE TIME OF ORDERING)

MIDI INTERFACE (5 Port): In, Out, Through plus 2 switchable thru'/out. Includes cable. Wild, The Complete Colour Solution: Vidi with RGB Splitter, Frame Grabber & Digitiser. Grabs—moving colour video into 16 grey scale frames (up to 16 frames in 1Mb. Amiga) and digitises from still colour video source in up to 4096 colours in less than 1 second! Requires home VCR or video camera for VCR and the colour video camera or VCR and the colour video camera or VCR or video camera for VCR or video camera f £149.95 with perfect pause for digitising. Now comes with Photon Paint 2.0 FREE!!! (see Pro-Gen feture for full software details)

KCS POWERBOARD IBM PC EMULATOR

Allows you to run many popular IBM PC compatible software

— £219.95 titles on your Amiga A500 Plus Hercules, CGA & Monochrome Video Support, Supports Both 3.5 Inch & 5.25 Inch Diskettes
Fits Into A501 RAM Slot, 8088 XT Processor, Clock/Calendar Included, Acts As 512K RAM Exp. When In Amiga Mode, Includes
MS-DOS 4.01, Shell & GW-BASIC, DOS-Help, & On-Board Memory Supports A590 Hard Drive, Mouse Driver Software Included. KCS POWERBOARD AS ABOVE BUT WITHOUT: MS-Dos 4.01, GW-Basic, Shell, -

NAKSHA 400dpi SCANNER Switchable between 200dpi and 400dpi Supports up to 32 grey shades with adjustable contrast

Supplied with EXPRESS-IT! software, image utility allows you to save in the format best suited to your favourite package

SUPRARAM RX 500 (512K to 8Mb. RAM Expansion) The RAM expansion giving massive memory WITHOUT dismantling your Amiga, thus avoiding the possibility of invalidating your warranty. Easily connects to sidecar with bus 'pass-through' for HD's etc.

2Mb. RAM Version £199.95 4Mb. RAM Version £329.95 8Mb. RAM Version £

NAKSHA MICROSWITCHED MOUSE GOLDEN IMAGE OPTICAL MOUSE £32.95

COMPETITION PRO JOYSTICK 5000 Black £7.95 ZIPSTICK JOYSTICK

COMPETITION PRO STAR JOYSTICK £14.95 The ONLY joystick to obtain a 100% rating from a magazine review!

3.5" DISK HEAD CLEANER

BLANK DISKS with labels 10 Genuine SONY 3.5" branded 50 Genuine SONY 3.5" branded 10 Unbranded with library case 3.5" certified 200 Unbranded 3.5" certified



Apple[™] in Alfreton...

For the professional user, Gordon Harwood provides the outstanding Apple™ Macintosh™ range of computers. These superb systems are available at surprisingly competitive prices *CALL US ABOUT OUR LIMITED PERIOD FREE PRINTER OR MONITOR OFFERS* As your quality assured Apple™ Authorised Dealer, systems are available through our showrooms only. Please visit us for your personal introduction to this exceptional range of friendly yet powerful graphical computers.

*Offers open during 'Special Promotional Period' whilst stocks last

Gordon Harwood Computers Authorised Dealer

pefore you choose from whom to purchase, please phone us. We are aliw, pppy to discuss your requirements, and answer any queries you may have a specific property of the prope

All listed prices are what YOU PAY, and there are NO HIDDEN EXTRAS VAT and postage are included, and prices are correct at time of going press (Pack details may vary from time to time). Offers are subject to availability and to being the latest advertised packs and prices. Our are NOT supplied on a trial basis.

Please pay us a visit where our full range of advertised products, the SAME COMPETITIVE PRICES, & MORE, is on sale. 'ALL UNDE ONE ROOF', in pleasant surroundings at our purpose built showror (See note below map). There's plenty of FREE parking close by.

PENING TIMES: 9.00 until 5.00 Monday to Saturday 9.00 until 1.00 Wednesday. Closed on Sundays





Computers









RDON HARWOOD COMPUTERS ARTMENT ams /G3, NEW STREET,



continued from page 54

ASDG's Art Department.

CAD and Structured drawing packages like X-CAD and Professional Draw don't have this problem as the images that you create are not stored in memory as pixel representations - indeed, the screen is only used to give you a rough idea of the final image. The images themselves are stored in memory as a series of 'vectors' that are really nothing more than a bunch of co-ordinates that tell the computer where each point within the image lies in relation to others. Even when you draw a line using X-CAD, the computer only knows about the line's start and end position - it only turns the line into a line when the image data is translated into what you see on screen.

The real advantage of vectorbased packages doesn't really become apparent until you print an image out on to a very high resolution output device like an imagesetter. Whereas a pixel-based image would look 'chunky', a vectorbased image would be printed at the maximum resolution of your printer, giving lines and curves of incredible smoothness.

You're probably assuming by now that CAD and structured drawing are one in the same, but this isn't entirely correct. The differences between them occur as a direct result of the applications that they are used for. CAD packages are used to produce highly technical diagrams such as the schematics of component and architectural plans. Structured drawing packages, on the other hand, are used for more artistic applications such as DTP where you will want to create images such as company logos etc. So, although both packages use the same theory, the tools that they offer vary according to the application. b) To date, the only structured drawing package available that directly supports Gold Disk's proprietry 'clip' format is Gold Disk's own Professional Draw 2.0. It's a rather expensive package (especially when compared to the price of PageSetter 2), but it's well worth the asking price.

DesignWorks is very similar to Professional Draw in many respects, but it has one major failing that reduces its worth considerably. Because of reasoning known only to the chaps at New Horizons, DesignWorks is totally and utterly incompatible with every DTP program on the market - including PageSetter 2 - so steer well clear until they come to their senses and release an upgraded version that at least supports EPSF and CLIP format. c) Put simply, Compugraphic fonts and outline fonts are one and the

JARGON BUSTING • JARGON BUSTING

Addbuffers - An AmigaDOS command which sets aside an area of memory between computer and disk drive, helping to speed up disk accesses.

Bit - A binary digit, with a possible value of zero or one.

Bitplane/bitmap - A bitplane is an area of memory where every binary bit corresponds to a pixel. One bitplane represents a monochrome image, several can be overlayed (a bitmap) to represent a colour image.

NTSC - National Television Standards Committee. This is the name for the TV colour coding system used in the USA and other countries. It has 525 lines, running at 60 fields and 30 frames/second.

Overscan - A way of achieving a resolution higher than the Amiga's standard by utilising the border areas of the screen which are normally left blank.

PAL - Phase Alteration Line, the other main TV coding system. In fact, there are several hybrid PAL systems in use, all of which are slightly different.

same. The only difference between them is that Compugraphic fonts are a distinct type of outline font pioneered by the AGFA/ Compugraphic Corporation whereas the term 'outline font' is a more general description that can apply to a wide variety of font types on both the Amiga and the PC. In general, although outline fonts work in a very similar way, they are hardly ever compatible with each other (there are even several different types of Compugraphic outline fonts!) d) As the name suggests, a colour font is a bitmapped font that contains colour - that is, it's not a mono font like the bitmapped fonts supplied on your Workbench disk. Pioneered by Software Toolworks, colourfonts are standard Amiga bitmapped fonts that can contain up to sixteen colours making them ideal for video work. Whilst a standard font can only contain a single colour, the extra colours available with colourfonts have allowed font designers to apply textures to them wood, marble etc.

Under 1.3, only a few packages actually support colourfonts and even then you have to run a patch program to get them to recognise the fonts correctly. One of the first was Deluxe Paint 3, although most new packages also support them. Colourfont support has now been built into 2.0 (so you no longer need to run the patch program), although the package still needs to be specifically designed to handle colourfonts. As far as I'm aware, no DTP programs support colourfonts. e) This is a problem often encountered with American packages. Although they support PAL resolution screens in normal operation, when you swap to an overscanned display they think you're running on an NTSC machine and shrink the display accordingly. I'm afraid all you can do is to upgrade to the latest release, Photon Paint 2. Not only is the PAL overscan

problem cured, but you'll get lots of new features which aren't in the earlier version.

The best news of all is the price of Photon Paint 2 - although Microlllusions are still selling it at the original price, it is available from several mail order supplies for as little as £25! Shop around and I'm sure you may well be able to buy it at an even cheaper price than this. f) I can't see you having any problems (Auto-Config is a fairly intelligent beast!), but it's worth checking with the company that you buy the expansion from first before handing over any cash. g) As you haven't supplied any specific details about the nature of the problem, I can't really say what is causing it. I would guess that you're putting too much strain on the Amiga's power supply. Commodore state that the A500 can only safely power a single external drive and a 512k RAM expansion, so you may have to replace the power supply brick with a beefier unit to cure the problem. I would do this first even if it doesn't cure your crashing problems because you're obviously straining the machine. If this doesn't cure the problem, I'd advise you to take the machine along you to your nearest Amiga repair centre and ask them to check it out for you. JH

MORE CHIP RAM HASSLE



I have a trapdoor 0.5Mb expansion which I assumed when purchasing

would be considered as Chip memory. However, when I type AVAIL in the shell, I am told that it is considered as Fast memory. Why is this?.

> J Moss Barrow-in-Furness

The 0.5Mb expansion is only converted to Chip RAM if you do two things: use an Amiga fitted with the Fatter Agnus chip and do two small

solder-changes to the motherboard to convert the RAM to Chip RAM and force the Amiga to treat it as such.

I assume you have a revision 6a motherboard (which most Amiga 500s of your machine's age are). Firstly, you will have to cut the connection on Jumper J7A (next to the A501 connector). Now find three small square solder pads at J2 (this is just above the ROM chip - the 40pin chip next to the 68000, the largest chip on the board. Cut the track between the bottom two and, lastly, join the top two together with some solder.

You will then have 1Mb of Chip RAM. JR

OH, PAL OF MINE



I have a 1Mb Amiga 500 (512k Chip memory), with an added drive and a

recently acquired GVP Impact 11 hard drive. As a complete novice with hard drives I have sweated blood getting to grips with it, but have now installed some utilities and Pen Pal.

I am finding it impossible to use graphics with Pen Pal as when I try to load even a small graphic I get a "not enough memory" message, even though the set-up screen may typically show 79k available for pictures and 49k required.

I assume that something is being put into RAM, but it makes no difference if I use DiskMaster to delete all the headline fonts and the dictionary. Can you point out where I am going wrong?

On a second query, I have used Ouarterback to back up the hard drive but would like to put some of my PD games on it, and also commercial games. Can you recommend any software to do this, preferably PD?

MK Corbett Wellington **Shropshire**

The problem you are having with Pen Pal lies in the fact that you have only 512k of graphics (Chip) memory inside your Amiga. Although the Pen Pal program will load into expansion (Fast) memory, it will use graphics memory for its colourful display, its menus and requesters, its fonts, and maybe one or two other things.


The other part of your system that is using up graphics memory is the external drive and hard drive each external drive needs about 30k, and each partition on the hard drive needs the same. Also, the Addbuffers command in your startupsequence uses graphics memory for those buffers.

At the end of the day, the only honest answer is to get your

continued on page 6

Where you can stick it.





Viruses, disk swapping, clicking drives, disks which won't back up. Is there no end to the whingeing of the Amiga user?

At Power, we want to tell you just where you can stick your disks and worries. In fact we will show you. The slot in this picture belongs to our PC880B, the first intelligent disk drive. Insert a disk.

Now you can back up at lightning speeds using the inbuilt Blitz Amiga hardware*, with free software, (even if the disk is Atari or PC) and if your computer has a virus the PC880B will stop it being written to the bootblock of any of your drives, though you can still save files as normal.

When you do not want these features, switch them off and the PC880B will sit quietly, without clicking, pretending to be simply an extra drive.

The PC880B, the only drive to introduce Blitz Amiga, the Power anti-click device and to combat viruses, is only available direct from Power, priced at just £69.95.

We have noticed how pricey unintelligent drives are. Perhaps, it's your turn to tell people where to stick it.



£69.95

Due to the precision nature of the Blitz copier high density disks may be required with some internal drives.

988 COPYRIGHT ACT

ower Computing Ltd., neither condones nor authorises the use of its products for the reproduction of copyright naterial.

he backup facilities of this product are designed to reproduce only software such as Public Domain material, the ser's own programs or software where permission has been clearly given.

is illegal to make copies even for your own use, of copyright material, without the express permission of the pyright owner, or the licencee thereof.

Our latest dual drive uses the slimline, ultra low power NEC drive mechanism. This drive takes less then half the power of a normal floppy drive, so no bulky power supply is needed! The new dual drive includes all the features you would expect from a Power Computing drive.

The NEC drive mechanism is able to access high density 1.44MB disks. While this may not be of use to you at the moment (the Amiga can only access 880K), watch this space for our new "high density" Interface, on the market soon!

- High spec, low power NEC mechanism
- Whisper quiet operation
- Blitz Copier built-in (switchable)
- Virus blocker built-in (switchable)
- Anti-click



New Dual Drive £119
Optional power supply £5-99

Dual Blitz copies to two destination disks at a time, even if one of them is used as a dummy. Due to the precision nature of the Blitz Copier high density disks may be required with some internal drives.





POWER COMPUTING LTD

Unit 8 Railton Road Woburn Road Industrial Estate Kempston Bedford MK42 7PN.

Tel: 0234 843388 Fax: 0234 840234







Compiling the

PD CS We've had so many questions about using public domain C compilers that we've decided to print the definitive answer. Paul Overaa explains how to access the

Amiga libraries without the official



101 101 I own V1.3 of the
111 NorthC compiler, and
101 10 have read all the
documents. I've spent

many hours pouring over C manuals but nevertheless remain stumped. Because I cannot use some header files which appear in the examples (eg memory.h which is not supplied with NorthC) I find it hard to do even simple things such as opening a window.

I notice however that in the lib.c directory a number of library stubs are supposed to be available, in order to call AmigaDOS library functions - but I cannot get

anywhere with this and all I get are "lib member not found" messages.

Could you please give me a short example source program which will open a screen and window, plot a line, and then close them again.

Tony Poole Bristol

files Commodore includes

Your 'lib member not found' type messages seem to suggest that either you haven't defined the appropriate system structures in the first place or you have not told the compiler the location of the files that hold the definitions (Amiga Shopper's issue 7 had a 'NorthC Rescue' answer that will help here).

I suspect however that it is confusion about header files that has caused your problems so here are some notes/examples that should help.

The Amiga system header files contain definitions, structure templates, macros etc, designed to simply the task of programming. By including the appropriate headers, these definitions become available to your program. By including the exec/types.h header file, for instance, all of the Amiga data types (BOOL, LONG, ULONG, APTR etc) can be used within your program. Just because you do not have the official header files however does not mean that you cannot necessarily use such definitions - but it does mean that you'll have to create suitable definitions by getting hold of the header file listings (available in the Includes & Autodocs ROM Kernal Manual) and typing them in yourself. This is not a path I'd recommend. My advice, if you are serious about programming the Amiga, would be for you to get the official header files as soon as possible.

Since limited Intuition experimentation is possible without using the system headers files I think, by explaining in detail how it is done, it'll be possible to go over a lo of things that may be causing you much grief. To start with I've written (using Kernighan and Ritchie C, since most PD compilers use this standard) a small program which opens the graphics and Intuition libraries, prints a message to that effect, and closes them again - this is the program shown in Listing 1. In these examples I've used a technique for resource allocation and deallocation based on creating lists of things which need to be opened and closed.

As it stands the program versior will still not compile with the NorthC package as usually supplied becaus the #include <exec/types.h> reference asks the compiler to include a system header file and of course this isn't provided with NorthC. NorthC does however provid a types.h file which contains many of the standard Amiga type definitions but... it does not include a BOOL type definition and it does not include definitions for TRUE and FALSE (which are present in the exec/types.h system file).

One way of getting Listing 1 to compile under NorthC is to add tho extra typedef/#define statements. Listing 2 shows the three new lines that must be added. Alternatively ye could add those definitions to NorthC's types.h file, or re-write the program so that it does not use those statements.

One way or the other, then, you should be able to compile this

LISTING 1 . LISTING 1 . LISTING 1

```
/* test1.c */
#include <exec/types.h>
#define INTUITION_VERSION 0
#define GRAPHICS_VERSION 0
#define OPEN_INTUITION_LIBRARY 1
#define OPEN_GRAPHICS_LIBRARY 2
UBYTE g_resource_vector[3] = { 2, /* count of
labels to follow */
   OPEN_INTUITION_LIBRARY,
   OPEN_GRAPHICS_LIBRARY
struct IntuitionBase *IntuitionBase;
struct GfxBase *GfxBase;
BOOL begin_block();
void end_block();
if (begin_block()==TRUE) exit(FALSE); /* grab
required resources or quit */
if (GfxBase) printf("graphics library opened
if(IntuitionBase) printf("intuition library
opened OK\n");
 end_block(); /* Logical end of program */
BOOL begin_block()
 BOOL allocate_resource();
 void deallocate_resource();
 UBYTE i, j;
 BOOL error_flag=FALSE;
 for (i=1;i<=g_resource_vector[0];i++)
 error_flag=allocate_resource(g_resource_vecto
 r[i]);
    if (error_flag==TRUE)
         { for (j=i-1;j>0;j-
 ){deallocate_resource(g_resource_vector[j]);}
        i=g_resource_vector[0]+1; /* force
 exit from 'i' loop */
```

```
return(error_flag);
void end_block()
void deallocate_resource();
for(i=g_resource_vector[0];i>0;i-
) [deallocate_resource(g_resource_vector[i]);)
BOOL allocate_resource(function_number)
UBYTE function_number;
BOOL error_flag=FALSE;
switch (function_number) {
   case OPEN_INTUITION_LIBRARY:
        if(!(IntuitionBase=(struct
IntuitionBase *)
OpenLibrary ("intuition.library", INTUITION_VER
         (error_flag=TRUE;)
        break;
   case OPEN_GRAPHICS_LIBRARY:
        if(!(GfxBase=(struct GfxBase *)
OpenLibrary("graphics.library", GRAPHICS_VERSI
         (error_flag=TRUE;)
         break;
    default: break;
 return(error_flag);
 void deallocate_resource(function_number)
 UBYTE function_number;
 switch (function_number) {
    case OPEN_INTUITION_LIBRARY:
 CloseLibrary(IntuitionBase); break;
    case OPEN_GRAPHICS_LIBRARY:
 CloseLibrary(GfxBase); break;
    default: break;
```



program under *NorthC* without any problems and this should convince you that the Intuition and graphics libraries are openable!

As far as opening screens/ windows and using the graphics routines go, I can take you some way down the 'write your own headers' road (despite the fact that I don't recommend this approach). In order to open a screen you need to set up a NewScreen structure. This is normally defined in the screens.h system file but without that header you'll need to create your own template definition. In the program shown in Listing 3 I've added the appropriate structure definitions (typed in from the RKMs) and have also made a few alterations in the main code: I've removed the printf() statements, added a RectFill() statement to draw a box on the screen, added a short Delay(), and included fragment for opening and closing an Intuition screen.

To use the RectFill() function it is necessary to obtain the address of the screen's RastPort and this is stored in the Screen structure that Intuition sets up when you do an OpenScreen() call. To use a

LISTING 2

/* test2.c - additions to
test1.c needed for NorthC
compilation */
#include <types.h>
typedef short BOOL;
#define TRUE 1
#define FALSE 0
/* remaining code as
before */

conventional structure reference (such as global_screen_p->RastPort) I would have needed to type in further system definitions. To avoid this I looked instead in the *Includes and Autodocs ROM Kernal Manual*, saw that in the Screen structure the RastPort field offset is 0x0054, and added this amount to my screen pointer variable. This trick saved a lot of extra typing but be warned – it is not good programming practice.

The final, NorthC compilable program opens the graphics and Intuition libraries, opens an Intuition screen, draws a rectangle, waits a bit, and then shuts everything down. In theory at least you can continue in this way adding code for windows, IDCMP communications, menus etc, but as you do so more and more system structure templates and definitions will need to be added to your programs. OK, it doesn't hurt with small programs like the Listing 3 example, but with real Amiga programs the amount of additional typing involved is going to quickly become horrendous! PAO

LISTING 3 · LISTING 3 · LISTING 3

```
/* test3.c - similar layout to test2.c with
 added screen-graphics code */
 #include <types.h>
 typedef short BOOL;
 #define TRUE 1
 #define FALSE 0
 #define NULL 0
 #define INTUITION_VERSION 0
 #define GRAPHICS_VERSION 0
 #define SCREENPLANES 3
 #define SCREENWIDTH 640
 #define SCREENHEIGHT 256
 /* Some flag definitions that you find in the
 system headers... */
 #define CUSTOMSCREEN 0x000F
 #define HIRES 0x8000
 /* NewScreen structure template definition.*/
 struct NewScreen
    SHORT LeftEdge, TopEdge, Width, Height,
    UBYTE DetailPen, BlockPen;
    USHORT ViewModes;
    USHORT Type;
    struct TextAttr *Font;
    UBYTE *DefaultTitle;
    struct Gadget *Gadgets;
    struct BitMap *CustomBitMap;
 /* Since NewScreen is defined I can create a
 real structure instance... */
 struct NewScreen NewScreen = {
    0,0, /* top left */
    SCREENWIDTH, SCREENHEIGHT, /* width and
height */
   SCREENPLANES, /* number of bitplanes */
   1,0, /* detail and block pens */
   HIRES, /* ViewModes */
   CUSTOMSCREEN,
   NULL, /* Accept Default Font */
   (UBYTE *) "AMIGA SHOPPER RULES OK!", /* An
excellent Screen Title */
   NULL, /* No Gadgets */
   NULL, /* Let Intuition do bitmap */
/* AMIGA RESOURCE "FUNCTION NUMBERS" */
#define OPEN_INTUITION_LIBRARY 1
#define OPEN_GRAPHICS_LIBRARY 2
#define OPEN_CUSTOM_SCREEN 3
UBYTE g_resource_vector[4] = {3, /* count of
labels to follow */
   OPEN_INTUITION_LIBRARY,
   OPEN_GRAPHICS_LIBRARY,
   OPEN_CUSTOM_SCREEN
/* GLOBAL VARIABLES */
struct IntuitionBase *IntuitionBase;
struct GfxBase *GfxBase;
struct Screen *global_screen_p;
ULONG global_rastport;
/* MAIN BLOCK */
main()
BOOL begin_block();
void end_block();
if (begin_block() == TRUE) exit(FALSE); /* grab
required resources or quit */
global_rastport=(ULONG)global_screen_p;
global_rastport+=0x0054; /* Yuk, but now it
really points to the RastPort */
RectFill(global_rastport, 200, 100, 250,
```

```
150); /* draw an arbitrary box */
 Delay(250); /* wait for 5 seconds before
 closing down the screen */
 end_block(); /* Logical end of program */
 /* ALLOCATION/DEALLOCATION ROUTINES */
 BOOL begin_block()
 BOOL allocate_resource();
 void deallocate_resource();
 UBYTE i,j;
 BOOL error_flag=FALSE;
 for (i=1;i<=g_resource_vector[0];i++)
 error_flag=allocate_resource(g_resource_vecto
 r[i]);
    if (error_flag==TRUE)
         { for (j=i-1;j>0;j-)
 {deallocate_resource(g_resource_vector[j]);}
         i=g_resource_vector[0]+1; /* force
 exit from 'i' loop */
 return(error_flag);
 void end block()
 void deallocate_resource();
UBYTE i;
 for(i=g_resource_vector[0];i>0;i-
 ) {deallocate_resource(g_resource_vector[i]);}
BOOL allocate_resource(function_number)
UBYTE function_number;
BOOL error_flag=FALSE;
switch (function_number) {
   case OPEN_INTUITION LIBRARY:
         if(!(IntuitionBase=(struct
IntuitionBase *)
OpenLibrary("intuition.library", INTUITION_VER
         {error_flag=TRUE;}
        break:
   case OPEN_GRAPHICS_LIBRARY:
        if(!(GfxBase=(struct GfxBase *)
   OpenLibrary("graphics.library",
GRAPHICS_VERSION)))
        {error_flag=TRUE;}
        break;
   case OPEN_CUSTOM_SCREEN:
        if(!(global_screen_p=(struct Screen
*)OpenScreen(&NewScreen)))
        {error_flag=TRUE;}
        break:
   default: error_flag=TRUE; break;
return(error_flag);
void deallocate_resource(function_number)
UBYTE function_number;
switch (function_number) {
   case OPEN_INTUITION_LIBRARY:
CloseLibrary(IntuitionBase); break;
   case OPEN_GRAPHICS_LIBRARY:
CloseLibrary (GfxBase); break;
   case OPEN_CUSTOM_SCREEN:
CloseScreen(global_screen_p); break;
   default: break;
```

COMMODORE 1084S STEREO MONITOR Including FREE lead ONLY £219.00

PHILIPS 8833 MK II STEREO MONITOR

Including Free Lead ONLY £219.00

Open Monday to
Saturday 9am -6pm
Callers and Mail
Order welcome
Easy parking

KCS POWERBOARD

PC Emulator For Amiga A500 C/W MSDOS ONLY £195.00

AT ONCE AMIGA

PC 286 AT EMULATOR FOR THE A500

ONLY £159.00

HARD DRIVES

GVP SERIES II 1500/2000

1500/2000 52Mb Quantum Space for 8Mb RAM £265.00 GVP SERIES II 1500/2000 105Mb Quantum Space for 8Mb RAM

£419.00

GVP SERIES II A500

52Mb Quantum Space for 8Mb RAM £359.00 GVP SERIES II A500

105Mb Quantum Space for 8Mb RAM £495.00 SUPRA 500XP

52Mb Quantum Space for 8Mb RAM with 1Mb free

£329.00

SUPRA 500XP

105Mb Quantum Space for 8Mb RAM with 1Mb free

£479.00

AMIGA A500 FUN PACK

Amiga A500 Plus, Mouse, Modulator, Manuals, Workbench, Joystick, Disk Box, 10 Blank Disks, Dust Cover, Dpaint III, 1Mb RAM, PLUS 13 GREAT GAMES Lemmings, Simpsons, Captain Planet, Safari Guns, Bubble Ghost, Tin Tin, Purple Saturn Day, Jumping Jackson, Hostages, Bobo, Krypton Egg, Shuffle Puck Cafe,

ONLY £399.00 inc VAT

A500 PLUS CARTOON CLASSICS

...Only £349.00

SOFTWARE

DELUXE PAINT III£17.00 PIXEL 3D V2	£79.00
AMOS + EXTRAS DISK £32.00 QUARTERBACK	£33.00
BROADCAST TITLER II£149.00 PRO-WRITE V3.2	£75.00 I
TV SHOW £35.00 X CAD 3D	£269.00
DIGIVIEW GOLD£87.00 PHOTON PAINT 2	£25.00
LATTICE C V5.10£149.00 FINAL COPY (NEW)	£39.00
PAGESETTER V2£42.00 VIDEO EFFECTS 3D	£109.00
PAGESTREAM V2.1 £117.00 DRAW 4D PRO	£109.00
PAGESTREAM FONTS £49.00 Q/BACK TOOLS	£49.00
TV TEXT PRO£79.00 WORDWORTH	£75.00
CROSS-DOS V4. Multi-format file transfer	£19.00
HITACHI VIDEO CAMERA, Ideal for use with DigiView	£199.00
PEN PAI. Excellent easy to use Word Processor	£49.00
IMAGINE 3D Animations & ray tracing	£139.00
ART DEPARTMENT PROFESSIONAL V2.05	£119.00
ALL IN ONE, Word Pro Midi Music, Paint, 3 games c/w video	£115.00
VIDEO EASE. Video titling package	£35.00
BARS + PIPES PROFESSIONAL	£189.00
AMOS COMPILER, Compile your Amos programs	£23.00
THE WORKS PLATINUM. Integrated package	£49.00
AUDIOMASTER 4 Sampling Software	£49.00
DOS 2 DOS Multi format file transfer software	£28.00
WALT DISNEY ANIMATION STUDIO	£65.00
PRAL 3D REGINNERS	£99.00
REAL 3D TURBO/PROFESSIONAL	£269.00
PROFESSIONAL PAGE 2.1 (new) with tutorial video	£129.00

AMIGA A1500

The A1500 inc. Philips or CBM 1084s monitor, Twin drives, Dpaint3, The Works Platinum, Home Accounts, 3 Games + Joystick ONLY £759.00 AMIGA A500 part exchange available - please phone

ACCELERATORS

Microbotics Accelerator VXL-30, 25MHz	£222.00
Microbotics Accelerator VXL-30, 40MHz	£351.00 i
WICIODOLICS ACCELETATOL VALUE, TOTALLE	£132.00
PARAY FIGHTING FORTH CO-DIOCESSOI TOT A TITL OF THE CO.	
GVP 68030 22MHZ WITH 1 MEG RAM	£519.00
441 00000 2222222	

AMIGA A500 MAX PACK

Amiga A500 Plus, Mouse, Modulator, Manuals, Workbench, Joystick, Disk Box, 10 Blank Disks, Dust Cover, Dpaint III, 1Mb RAM PLUS 10 GREAT GAMES Safari Guns, Bubble Ghost, Tin Tin, Purple Saturn Day, Jumping Jackson, Hostages, Bobo, Krypton Egg, Shuffle Puck Cafe,

ONLY £379.00 inc VAT

Please phone for other Amiga Packs

HARDWARE

COMMODORE A590 20Mb hard disk + 2Mb RAM	£335.00
FRAMEGRABBER PAL real time colour frame grabber	£450.00
AUDIO ENGINEER 2 PLUS sampling hardware & software	£174.00
SOPHUS S5 Stereo sound sampling hardware/software	£49.00
AMICA COMPATIBLE DISK DRIVE on/off & through port	b/.bU
NAKSHA CLONE MOJISE high quality replacement mouse	£19.50
SOUND MASTER Stereo sound sampling hardware/software	£105.00
ICD Flicker Fixer for A500/A1500/B2000 (need multisync mon)	£229.00
TV TUNER for Philips and Commodore monitors	£79.00

PRINTERS

	The second secon
STAR LC-24/200 COLOUR inc. free lead	£269.00
STAR LC200 9 pin colour free lead	£185.00
STAR LASER 4 high quality laser printer inc. free lead	£679.00
CITIZEN SWIFT 24E 24 pin colour printer inc free lead	£269.00
CITIZEN SWIFT 24E 24 pin colour printer inc free lead	£239.00
CITIZEN 224 COLOGR 24 pin colour printer inc free lead	£189.00
CANON BJ10 E/EX bubble jet printer inc free lead	£229.00
STARJET bubble jet printer inc free lead	£225.00
HP DESKJET 500 inkjet inc free lead	
CITIZEN 224 MONO 24 pin mono printer inc free lead	
CITIZEN 224 MONO 24 pm mono printer me nee lead	

MEMORY

٠		
ı	SUPRA RX500, 8Mb board for A500 inc 1Mb	£95.00
ı	SUPRA RX500, 8Mb board for A500 inc 2Mb	£119 00
i	SUPRA RX500, 8MD Doard for A500 inc 2MD	£219.00
ı	SUPRA RX500, 8Mb board for A500 inc 4Mb	0000.00
ı	SUPRA RX500, 8Mb board for A500 inc 8Mb	L309.00
ı	INTOROPOTICS SM Ram Board for A1500/B2000 with 2 Mb	£155.00
:	EXTRA 2 Mb OF RAM FOR MICROBOTICS	£75.00
ı	A500 512K RAM WITH CLOCK AND SWITCH	£29.00
١	A500 512K RAM WITH CLOCK AND SWITCH	£39.00
i	A500 PLUS 1MB RAM UPGRADE	040.00
!	ROM 1.3/2.0 Sharer	£12.00

MODEMS & FAX

Į	Baud Bandit 2400 Modem, V21, V22Bis & MNP 5	£139.00
I	Supra 2400 Plus, MNP5 & V42 Bis (speeds up to 9600)	.£165.00
I	Guerra 0000 Modern Croed up to 38000	£399.00
i	Supra 9600 Modem. Speed up to 38000	£159.00
i	Supra 2400 Plus Internal Modem for A1500/B2000	

HOW TO ORDER:

Either call our number below with your credit card details, or send a cheque/PO or credit card number and expiry date to our address. Cheques made payable to

THE 16 BIT CENTRE
Prices subject to change without

All prices include VAT + Courier Service

16 BIT CENTRE

Units 15-17, Lancashire Fittings Science Village Claro Road, Harrogate HG1 4AF

Tel (0423) 531822/526322

EXTENDED WARRANTY
AND MAINTENANCE
CONTRACTS AVAILABLE
ON ALL ITEMS. PLEASE
CALL FOR FURTHER
DETAILS







continued from page 62

machine upgraded to 1Mb of graphics memory. Depending upon the age of your Amiga, this involves perhaps fitting a new Agnus chip and one or two small changes to the motherboard. Speak to WTS 491949.

The other option is to sell your old Amiga and buy a new Amiga 500 Plus, which comes with 1Mb of graphics memory as standard, not to mention the new and better version of the operating system.

As for getting your PD games on to your hard drive, it's simply a matter of creating a directory on the hard drive and copying the file or files for that game into that directory. There isn't a program that can do it for you as nobody except the programmer of the game can know which files need to be transferred. If you transfer a game to the hard drive and it won't run, it's probably because there are files on the game disk that it needs that you have neglected to transfer. In this situation your best bet is to contact either the author of the game or the PD library which supplied you with it, and ask them for help.

There are very few commercial games that can be transferred on to hard drive, and those that do will come with programs that will do the job for you. JW

PANASONIC PROBLEM



I have been trying to use the shareware program PrtDrvGen 2.4 to create a custom

driver for my printer (a Panasonic KXP1180). I've had no problem with the standard text part of it, but when it comes to printing graphics, all I get is garbage. I would be grateful for any help you could give

I did consider buying the Abacus book Amiga Printers Inside and Out but it barely mentions printer drivers and in my opinion it is not worth the paper it is printed on! How about doing an article on printer drivers? What form do these files take and how Preferences and the Amiga system uses them. I'm sure many of your readers would relish such an article!

> **Artie Ball** Southsea, Hants

The whole point of the PD program you mentioned was to allow users who owned printers that aren't supported by the standard Amiga orinter drivers to generate drivers designed specifically for their printers. What I can't understand is our reason for writing a driver for our printer - after all, the Panasonic (XP1180 provides full Epson

emulation so you'll be able to use all the facilities that your printer has to offer using the standard EpsonX driver. So why go to the trouble of writing your own driver when the system already provides a suitable driver? Just because it isn't designed specifically for the KXP1180 doesn't mean that it won't work!

The printer drivers article is certainly a good idea and I'm sure Andy, our illustrious editor, will take your idea into consideration. JH

BOBBING ALONG



101101 I wish to enquire about 1111 a discrepancy in the Hardware reference manual. It states that

there are 313 lines per vblank, each with 113 even cycles, making a total of 35369.

I have recently coded a Bob routine with four Bobs, all in 16 colours, of sizes 85x72, 85x72. 85x72 amd 45x72 and I calculate (with the extra word and restoring of the background, and excluding setup time) it to be using 42624 clocks. This is very close to the maximum possible as it starts to judder with another bob, but this is still well over 7000 clocks over the limit. I am using the interrupt vblank, waiting for line 0. So I am positive that each 50th of a second the aforementioned number can be placed on screen. Also, please could you list the ECS registers and explain their functions and why some cause incompatability?

> **Ben Cole** Wallington

The discrepancy with your Bob timings is almost certainly due to your code running from Fast memory rather than chip memory. This would explain the fact that you have more processor time available than you would expect for a 16-colour screen. The full list of ECS registers and programming information for the ECS chips can be found in the latest edition of the Hardware Reference manual, published by Addison Wesley (ISBN 0-201-56776-8). JR

MONITOR CONCERNS



Could you please advise me as to which colour monitor would best suit my needs.

I am at present using a portable colour television but find it rather a strain on the poor old eyes. I'd ideally like to use all of these in high resolution, but I fear my eyes wouldn't take the strain.

I use my Amiga primarily for X-CAD Designer, Wordworth and Deluxe Paint. I have to run all three in medium resolution simply because the high resolution flicker becomes unbearable. I've seen a

JARGON BUSTING • JARGON BUSTING

Bob - A blitter object, or software sprite. It is a user-defined graphics object which is placed on and moved around the screen by the part of the Agnus chip known as the blitter.

Graphics tablet - An alternative to the mouse whereby the user moves a pen or stylus across a flat board, and the movements are transmitted to the computer.

Registers - are memory locations internal to a particular chip. They provide means of communicating with the chip and giving it instructions. In the case of the ECS chips, storing numbers in their registers can effect things like the colours on the screen, the resolution, and so on.

VBlank - A vertical blank. A vertical scanning process takes place every 50th of a second, going from the top to the bottom of the display, drawing each line in turn. The point when the scan has passed the bottom of the display is known as the vertical blank, and is the best time to make changes to the display, since no flicker will be apparent.

number of articles written about flicker fixer cards, but as far as I am aware none of these are available for the A500 (mine as 1Mb of

I've heard of High Res, VGA. Super VGA screen modes and monitors, but I haven't a clue what to look for. What do you advise?

Because of my strong interest in CAD and computer graphics, I'm thinking about splashing out on a graphics tablet. OK, the mouse does the job well enough, but I feel that a graphics tablet would do the job considerably better. Which one would you recommend?

Finally, where can I get hold of the software which will allow me to transfer X-CAD drawings to AutoCAD and vice-versa? I understand it is called DXF or similar.

> **Tim Searle** Bristol

The Amiga's interlaced screens are indeed a strain on the eyes if you're only using a colour television, but it is possible to reduce the flicker even on the setup you already own. All you have to do is to set up the screen palette of the applications you are running so that the colours that the program uses aren't so contrasting. I find that using a range of greys can reduce flicker tremendously especially if the background colour is a set to no more than RGB 777. Try to avoid using white as much as possible; stick to the darker grey shades.

Obviously this isn't always an ideal solution, so a monitor is your best bet. The Commodore 1084S is quite a nice little unit, but it does nothing to reduce interlace flicker (in fact, it's often worse!). Unfortunately, to truly rid yourself of interlacing is not a cheap affair - expect to pay around £500 for the privilege!

I would advise you to splash out on the new enhanced chip set which provides a number of non-interlaced

screen modes, but unfortunately not all software supports them (especially older titles). A better bet is to treat yourself to the ICD FlickerFixer card which is available in this country from Silica Systems (= 081 309 1111) for about £200. It fits internally inside the A500 and works almost identically to the MicroWay unit you mentioned.

To use the board, you'll also need a multisync monitor. On the whole, multisyncs are still rather expensive, but they can be picked up cheaply if you know where to look. I've seen a number of mail order companies selling suitable multisyncs for as little as £300 so the best thing to do is to scan through the ads in Amiga Shopper for the best deal

I've used a number of graphics tablets myself and I must admit that I've never been that impressed. There's no doubting that they're a more natural way of working, but I still find the mouse to be a far more precise instrument - especially when working in high resolution.

On all the tablets I used, the pointer had an annoying habit of not wanting to stay still, prefering instead to leap around the surrounding pixels as if it were playing hop-scotch. Fact is, tablets aren't the high precision instruments that you may well think they are.

If you really need a touch tablet, then about the best I've seen is the Podscat PT-3030 which is available in this country through those nice people at HB Marketing (\$\infty\$ 0753 686000).

You may also want to check out Trojan's new lightpen which is available for the measly sum of just £39.95. This gadget enables you to 'draw' directly on to the Amiga monitor, although even this shares the same hop-scotching problem that I mentioned earlier. But, for the price, it's worth checking out.

The program you need to convert AutoCAD images to and from X-CAD



format is a little add-on for X-CAD that will allow you to save images in DXF format (which is the file format used by AutoCAD). This should still be available from X-CAD's UK developer CADVision on ☎ 081 603 3313. JH

CHIP RAM MODIFICATION



I tried to make the modification to have 1Mb of Chip RAM on my Amiga 500

with A501 RAM expansion, but it didn't work. I think everything was OK, but when I connected the computer to the mains the power light started blinking (like when a Guru occurs). However, when I put it the right way everything worked fine. What could have happened? Isn't the A501 compatible with this change?

I noticed some (4) unused places for IC's between the RAM chips. I suppose they could be used to increase the computer's memory on board to 1Mb of Chip. If that is possible could you please explain to me how? I have some electronics knowledge and would make the changes myself. What RAM chips would I need? What speed?

N Jost Gil **Portugal**

JARGON BUSTING • JARGON BUSTING

DIP switch - A method employed by several devices, including hard drives

device behaves. Printers typically have DIP switches to control line feeds,

Guru - A message from the Amiga system saying that a fatal error has

numbers which are of use to programmers trying to ascertain why their

Library - A pre-written program already present in the operating system to

Maths co-processor - A chip which sits alongside the Amiga's central

perforation skips and the kind of fonts they will use.

and printers, to enable the user to make manual adjustments to the way the

occurred. The message appears in a large, flashing red box and includes two

The early A501 used slow 120ns and 150ns chips; some of these cards are too slow to be used as Chip memory with the faster 80ns or less chips in the recent A500s. Buying a new cheaper A501 clone should solve your problem (as long as it is one of the four-chip boards)

You can add extra chips inside the A500 to give 1Mb of Chip RAM, but you can't use this at the same time as an A501 card fitted.

Do the same changes to the board as for the 1Mb Chip RAM modifications and solder four chip holders into the space for the sockets. Solder a decoupling capacitor for each chip (0.1uF should

do) in the space below the chip. You will need four 256x4 80ns CMOS DRAMs to place in the sockets.

If you want a clock as well. disable the memory on your A501 (by cutting the EXRAM line as described elsewhere in the answers page this issue), and you will purely have a clock card. This, by the way, is how my A500 is expanded. JR

MATHS PROCESSING



1012101 When I purchased an accelerator board from Solid State Leisure I took the opportunity to

obtain a maths co-processor (25Mhz 68881) as I like to dabble in ray tracing and fractals.

The problem is how to make sure that programs I write address the 68881. When I telephoned SSL I was advised that the necessary libraries come with the programming language, in my case HiSoft Basic; but when I telephoned HiSoft I was told that the software should come from SSL! I've since been told that the 1.3 maths libraries automatically detect and use co-processors if fitted. Who is correct?

> **Andrew Roddis** Co. Antrim N. Ireland

The Amiga system maths libraries were re-written for 1.3 and the good news is that besides the faster software floating point emulation, the new versions do support the 68020/68881 processor/coprocessor combination. The result of this should be that the system's use of the 68881 chip is transparent and when programming in a high-level language which either makes use of the system maths libraries (or implements alternative 68020/68881 routines) you shouldn't have to do anything -68881 use will occur automatically if the processor is present. HiSoft's technical department has in fact

confirmed that its Basic does automatically recognise, and use, the maths co-processor if it is fitted.

This transparent detection and use is a great advantage - it means that any piece of software you write will run on either a standard Amiga or one fitted with accelerator/floatingpoint hardware without you having to create separate versions of your programs. (What in fact happens is that the software-emulation/68881hardware calculation decision making is done by the library when it is first initialized and from that point on the system uses the fastest resources available for performing subsequent calculations.) PAO

SEQUENCE OF ERRORS



I have the following problem with sequential files in AMOS: I have 10 array variables,

each with dimension of 100 (Dim A(100), B(100) etc). I want to save/load the variables in a sequential file using a single For/Next loop. The saving works fine, but I am unable to load the information back in. I can get the program to work fine if each variable has its own corresponding loop; but this is bad programming, wasteful of time and memory. Can you help?

> **Andrew Evans New Tredegar** Gwent

This seems to be a bugette in AMOS - one which has caused me headaches in the past. The problem seems to arise when more than one variable is sent to a file with a single Print statement. The commas seem to cause confusion.

The easiest way around it is to use a separate line to output each variable. A simple example looks like

Dim A(100), B(100), C(100)

For I=1 To 100

A(I) = Rnd(25)

B(I) = Rnd(25)

C(I) = Rnd(25)

Next I

Open Out 1, "file"

For I=1 To 100

Print #1,A(I)

Print #1,B(I) Print #1,C(I)

Close 1

Open In 1, "file"

For I=1 To 100

Input #1,A(I)

Input #1,B(I)

Input #1,C(I)

Next I

Although each Print statement needs to be on a separate line, it's not necessary to use a separate

For/Next loop for each variable, so it's still reasonably efficient. CR

SPACED OUT AMOS



I have recently been using AMOS 1.2 to write a program for my A-level project

which handles football leagues. My teacher said I will need a printout of my program, so I connected my Amiga to the college's Epson printer.

I highlighted my program as a block and used the Print Block command from the Blocks menu. As the printout arrived I was horrified to see that it was printing with triple line spacing. Apart from taking an age to print, it would have used up a mountain of paper and been very difficult to read.

> Paul Watson Nottingham

If you get double line spacing in printouts it's because the Amiga is sending a line feed at the end of every line, and so is the printer. Check to see if there is a DIP switch on your Epson printer which lets you switch the printer's automatic line feed off. If there isn't one, you can suppress the line feed by cutting or disconnecting line 14 in the cable.

But you say you're getting triple line spacing. In theory this would happen if at the end of every line AMOS sent a line feed, the Amiga sent a line feed and the printer sent a line feed. The people I've spoken to say they've not experienced this problem with AMOS listing printouts, but they're all using 1.3, which is what I suggest you do. Contact Europress Software ☎ 0625 859333 for details about upgrading. JW

SWAPPING SCSI DRIVES



Is it possible to take my SCSI 105Mb hard disk mechanism out and swap it with the

52mb hard disk mechanism in the A500 GVP HD8+? Is it just a case of unscrewing them and swapping the mechanism over?

Ben Andrews High Wycombe

Yes, it is fairly straight forward. Remove the drives from their respective controllers and plug each into the other controller. With both the Fujitsu 105Mb drive and the Quantum 52Mb drive you must make sure that pin 1 on the SCSI cable (with the red edge) is plugged into the side of the SCSI connector nearest the power connector. You may also have to reformat both drives with the software supplied with each controller, so back up the drives first. JR

processor and performs complex mathematical operations as single machine code instructions. This method is much faster than using many more of the central processor's similar instructions to achieve the same effect.

programs have failed.

make use of the Amiga's features.

AMIGA SHOPPER • ISSUE 11 • MARCH 1992



Beginners start here

aving taken your brand new Amiga out of its box and plugged it in, you may well be more than a little bewildered at what confronts you. Although the machine is on the whole easy to use, there are a host of concepts to learn before you can make full use of it. Here we aim to outline some of these fundamentals to save you time and effort in coming to grips with your new machine; but always remember that the best way to learn about the Amiga is to experiment.

WHAT IS A COMPUTER?

A computer is a machine which will follow a set of instructions. It cannot think, but merely does what it is told. The instructions which it follows can come from a number of sources: instructions held internally, from the makers of the computer: instructions from a third-party program which is loaded in from a floppy disk; instructions from you, the user, typed in at the keyboard. The results, known collectively as 'output', are sent either to the screen, to the printer (if you have one) or to the disk in the floppy disk drive.

HOW DOES IT WORK?

Well, without getting carried away... at the heart of the machine is something called the Central Processing Unit (CPU). This is the bit which interprets the instructions sent to it (in a very simple language called 'machine code') and does what they tell it to. The instructions are held in the computer's memory.

SO WHAT IS MEMORY?

The classic analogy is that of comparing memory to matchboxes. Imagine an incredibly long row of matchboxes, each numbered and each with something inside it. The contents of a memory location can be found or changed by referring to the number of the relevant matchbox, opening it and taking a look (or putting something else in). In practice, all that these matchboxes contain is numbers, but these numbers can be understood by the computer as words, pictures or sound (or indeed they can be kept as numbers). There are two main types of memory: RAM and ROM. RAM (standing for Random Access Memory) can be altered at any time by the computer. Once the power is switched off, the contents of RAM are 'forgotten'. ROM (Read Only Memory), on the other hand, is never changed, even when the power is

On the next three pages, deputy editor Cliff Ramshaw answers a number of questions frequently asked by those new to the Amiga

switched off. It contains the basics of the operating system - the set of instructions which determine the overall behaviour of the machine at

Memory is measured in units known as bytes. In every byte a number between 0 and 255 can be held. To hold bigger numbers, or more complex items of information. bytes are joined together into larger units. More conveniently, memory is spoken of in terms of kilobytes (K) or Megabytes (Mb). A kilobyte is 1,024 bytes; a megabyte is 1,024 kilobytes or 1,048,576 bytes. The reason that they are not nice round 1,000s and 1.000,000 lies in the organisation of bytes according to the rules of binary arithmetic, but that's not important right now...

WHO IS FAT AGNUS?

Possibly the most common question we get asked here at Amiga Shopper is about the Fat Agnus chip. Agnus is one of several custom chips inside the Amiga dedicated to producing graphics and sound. Whereas the Amiga's central processor can access all of the memory in the machine, the Agnus chip is limited to a much smaller portion, known as Chip RAM (since it can be accessed by the custom chips).

It is here that graphics

information must be stored. Anything you see on the screen has an equivalent form inside the Amiga's memory, in Chip RAM, and it is Agnus (amongst others) that does the job of converting this information into the form of a picture

The rest of the Amiga's RAM (as opposed to ROM) is termed Fast RAM.

accesses the Chip RAM, it prevents the Amiga's central processor from doing so at the same time. Because much of what a processor does involves accessing memory, this has a tendency to slow the processor down. Memory which is not Chip RAM, on the other hand, can be accessed by the processor whenever it likes, without a speed penalty. And that's why it's called Fast RAM.

Now, the more Chip RAM, the better, since it means that more complex graphics can be on screen at once, bigger and smoother animations can be performed and more impressive sound samples used. The early Agnus chips could access 512K of Chip RAM, or half of a megabyte (the amount of memory that comes with an Amiga 500). This chip is numbered 8361, and was present on A1000s and early A2000

After that came the Fat Agnus, with a shape more like that of a square and a couple of extra features. This is the one in the majority of Amigas. Its part number is 8371 (or 8370 for the American version). Like its predecessor, it can access 0.5Mb of Chip RAM.

In the last year or so, Amigas have been released with an even newer Agnus chip. This is known as the Fatter Agnus, and it can

Norkbench Special Open Close Duplicate Rename Info Discard

A close-up of the Workbench menu; and someone's about to try duplicating a disk

recognise 1Mb of Chip RAM. It has part number 8372a. An even newer version exists, accessing 2Mb of Chip RAM, but this is only available for the Amiga 3000 and A500 Plus. Hope that's cleared things up.

WHAT ABOUT DISKS?

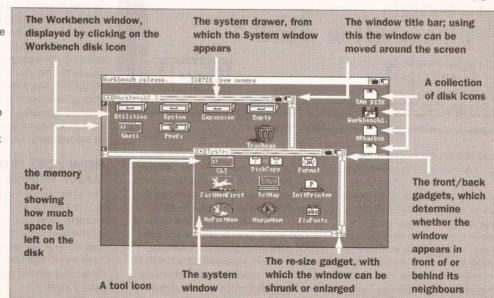
Disks can be thought of as removable memory. The difference is that the processor cannot directly access anything held on a disk. Before it can get its hands on it, the contents of the disk must be 'loaded' into the computer's RAM.

Information is stored on a disk in the form of files. A file is simply a grouping of related infomation with a name. The information is referenced by using the file name.

WHAT KIND OF INFO?

Two types of information may be held in memory and on disks. The first type is the information which makes up a program. A program is a collection of instructions for the computer to follow. As well as the operating system, which is nearly always present, the Amiga may have several programs 'running' inside its

continued on page 70



Whenever Agnus This illustration shows the basic components of the Amiga's Workbench screen



continued from page 69

memory at any one time. These can instruct it do such things as draw pictures or operate a spreadsheet.

The second type of information is known as 'data'. This is also held in RAM, but instead of providing instructions for the CPU, it provides information on which the programs may operate. For instance, a program which adds two numbers together needs some data before it can be of any use. These two numbers are the program's input data. The result of the addition is the output data. Another example is given by the Deluxe Paint package. This is a program. Any key presses or mouse movements you make are input data for the program; the picture that is gradually drawn is the output data. Of course, this picture may be saved on to a disk at any time, and loaded back at a future date. In such a case, the picture has now become input data for the program. As you can see, the distinction between input and output data can become somewhat blurred.

WHO'S A WIMP?

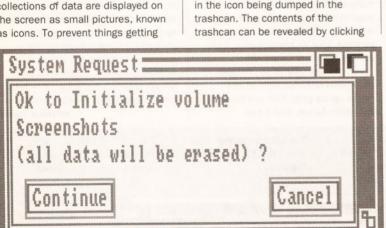
In days of yore, people used to control computers exclusively by keyboards. Because of the relatively new WIMP (windows, icons, menus, pointer) system, many tasks can be greatly speeded up and performed in a more intuitive manner (hence the name of the part of the Amiga's operating system that deals with this: Intuition).

All disks, programs and related collections of data are displayed on the screen as small pictures, known as icons. To prevent things getting

window's borders that represent these functions. Windows may be nested hierarchically inside each other by means of drawer icons. Whenever a drawer icon is opened, a new window is drawn with its own icons within it

Icons are accessed with the screen pointer, which is moved across the screen by moving the mouse across the desk. Once the pointer is above an icon, that icon can be accessed by pressing the left mouse button twice in quick succession (a process termed 'double-clicking'). The effects of this will vary depending on the icon in question: in the case of a disk or drawer icon, a window will be opened; in the case of a program (or 'tool'), the program will be loaded from disk into RAM and run (in other words, the Amiga will start to follow the instructions contained in the program); clicking on a data icon (or 'project') will result in the data's corresponding program or tool being loaded from disk along with the data on which it will begin to operate. The pointer is also used to control a window's gadgets, but in this case the left mouse button need only be pressed once

A special type of icon that you should be aware of is the 'trashcan' icon. Other icons may be moved inside here by placing the pointer above them, pressing and keeping pressed the left-hand mouse button, and moving the pointer and icon until they are above the trashcan. Releasing the mouse button results in the icon being dumped in the



A system requester, giving a chance to reconsider

too cluttered, the screen is divided into small sections called windows, in which the icons relevant to that window are displayed. Each window may be open or closed (in which case it reverts to either a disk or a drawer icon), moved around relative to the screen, moved in front of or behind other windows on the screen, and resized to display more or less information. All of this may be done by means of gadgets - small graphical symbols around each

on it in the same way as you would click on a drawer icon. The difference is that the trashcan may be emptied, in which case all of its contents are gone for good. Handle with care.

Menus are another innovation of the WIMP system. Menus are a list of options displayed in a text box, selected by means of the pointer. In this way, more complex operations can be performed with the mouse and without recourse to the keyboard. When first switched on



The Shell provides a command-line interface to the Amiga, similar to that used on IBM PC-compatibles

and with Workbench loaded in RAM (Workbench is the part of the Amiga's operating system which is not held permanently in ROM), a basic set of menus are available which enable you to do such useful things as copy disks and so forth. Most programs have their own custom set of menus, relating to the particular things that the program is used for.

Menus are displayed at the top of the screen. Pressing the righthand mouse button (and keeping it pressed) reveals the title of each available menu in the white bar at the top. Moving the pointer up to one of these titles (with the mouse button still pressed) will cause the Amiga to display the list of options in a box beneath the title. As the pointer is moved down this box, each of the options will be highlighted in turn. Releasing the right-hand mouse button with one of the options highlighted will result in that option being executed.

Although not mentioned in the WIMP acronym, another aspect of the system is the 'requester'. A requester is a box that appears on the screen during an operation usually a dangerous one such as erasing a disk - displaying a small amount of text and asking the user for what is normally a yes or no reply. In the case of erasing a disk, the text will say 'Ok to initialise volume [name of disk] (all data will be erased)?'. Two gadgets are displayed, one with 'Continue' written in it, the other displaying 'Cancel'. The option you want is selected by moving the pointer over the relevant box and pressing once on the left-hand mouse button.

HOW DOES IT DO SO MANY THINGS AT ONCE?

One of the Amiga's special features is multi-tasking. The Amiga is unique amongst home computers in having this feature; in fact it's not until you begin to look at computers very much more expensive than the Amiga that you will normally find such a thing.

But what is it? Basically, multitasking is the ability to run more than one program at the same time. This may not seem like a big deal: after all, there is only one of you controlling the thing, and you can't control more than one program at a time. There are advantages to multi-tasking, though.

At its simplest, multi-tasking allows several programs

to be running in memory, waiting for you, the user, to use them. You can be working on one of these programs, a word processor for instance, and suddenly realise that you need to do some mathematics so that you can put the answers to some calculations in your document. Ordinarily, you would have to guit out of the word processor, load up the calculator program (OK, I'm assuming you don't have a pocket calculator, but you get the idea), do your sums and write down the answers, then guit out of the calculator and load your word processor again, load in your document, find where you were in it and type in the answers from your piece of paper. Quite a hassle. With the Amiga, the calculator could have been waiting in the background all along, eager to help you out. A couple of mouse clicks brings it into action, and you can get your results there and then. Again, a couple of mouse clicks brings back the word processor, exactly where you left it. With more sophisticated software, you will often find that the data can be directly transferred from one program to another, saving you even more work.

Another advantage of multitasking is in running programs which require little or no user input. For instance, you could set a landscape generator going, and meanwhile get on with adding up your family accounts or whatever.

Theoretically, there is no limit to the number of programs you can have running at once. In practice, the number is limited by your available memory: each program requires its share. Also, the more programs that are running, the slower the machine becomes overall. This is because of the way multi-tasking works.

The central processor of a machine like the Amiga can only do one thing at a time. A part of the Amiga's operating system known as Exec (for Executive) decides what the processor will do next. It looks at all of the programs running, and gives each of them in turn a little slice of the processor's time. This swapping from one program to another



happens so fast that all of the programs seems to be running at once. It's all very clever, especially when you consider that Exec itself is just one amongst the many programs running in this way.

To be fair, of disadvantages to multi-tasking.

The first is that it is often unnecessary. It can be useful, but ore often than not you will want to use your computer for one job at a time. But because multi-tasking is such a complex business, it means that the Amiga's operating system is much bigger and complex than it might otherwise be. And this means that it is more likely to fall over occasionally, which leads us on to the second disadvantage: crashing. On mini and mainframe computers, which as well as being multi-tasking also support several users, each program is well protected from all of the others running at the same time. That way, if one program crashes, the rest can go on unharmed. With the Amiga, though, this is not the case. It is possible for a rogue program to effect any others that may be present. In general, if one program crashes on the Amiga, they all crash and the machine has to be re-booted. If you've been entering your accounts for the last hour and a half when your Mandelbrot program decides to crash, all of your typing will be lost. This is one good argument for saving your work to disk at regular intervals.

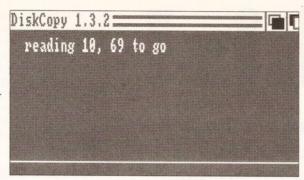
HOW DO I COPY DISKS?

The first thing that you should do after unpacking your new Amiga is to make copies of your Workbench and Extras disks. This advice also applies to any other disks that you get - although most games and some serious software won't allow you to do this in the interests of preventing piracy.

Copying disks is a good idea because disks have a tendency to get corrupted and lose whatever is stored on them from time to time. Always use the backup copies that you have made, and store the originals in a safe place against the eventuality that your backups fail.

Copying disks on the Amiga is easy, although if you only have one disk drive it can take a little bit of time. In the following description, I'll assume that you only have one floppy disk drive.

First, boot the machine up as normal (this simply means 'switch it



there are a couple The display when duplicating a disk. A disk is divided up into 80 cylinders, most of which have yet to be copied

on and put in the Workbench disk when you are told to do so'). Then insert the disk that you want to copy. Move the pointer over the disk's icon, and click on it once with the left-hand mouse button. The icon should change colour. Now, using the right-hand mouse button, go to the Workbench menu at the top of the screen and select the Duplicate option. A requester will appear asking you to replace the Workbench disk. Do this. There is no need to click on the 'Retry' box (although you can if you really want): the Amiga will realise when you have inserted the

You will then be asked to insert the disk that you want to copy. Having done this, you will be asked to insert the 'SOURCE' disk. Actually, this is exactly the same as the disk that you want to copy. If you are sure you have inserted the right one, click on the Continue gadget in the requester with the left-hand mouse button. The Amiga will start reading the information from the disk, keeping you informed as to how much of the reading it has done and how far it still has to go.

After a time, you will be asked to insert the 'TO' disk. Insert a spare disk, but be sure that there is nothing on it which you want to keep. since all of its original contents will be lost. Once this disk is inserted, click on the Continue gadget. The Amiga will start writing the new information to the disk.

Once this is done, you will be asked to insert the SOURCE disk again. This process of swapping disks will continue until the whole of the original disk has been read and susbequently written to the new disk. After this, the new disk will be named as 'copy of [name of

It is usually a good idea to rename the disk as something more sensible. To do this, select the disk by clicking once on its icon with the left-hand mouse button, then go to the Workbench menu and select the Rename option. Delete the text of the old name in the box provided. and then type in the name by which you want to refer to the disk. When

you are done, press the [Return] key and the whole process is finished.

WHAT USE IS THE SHELL?

Although most things that would ordinarily require a keyboard can be done on the Amiga using the mouse and WIMP system, there are nevertheless hidden depths which can only be accessed by means of good old typing. These functions are performed by using the Shell, which has an icon that looks like a miniature window.

Older versions of Workbench (version 1.2 and below) don't have a Shell. Instead, they have a CLI (standing for Command Line Interface), which works in pretty much the same way but lacks some of the Shell's more advanced features and is therefore a bit more awkward to use. The CLI's icon looks just like that of the Shell, and may be found in the System drawer of the Workbench disk. If it is not visible, the Preferences icon must be clicked on (inside the Preferences drawer). Once loaded, Preferences will display a screen-full of options, one of which will refer to the CLI. Click on this, and next time you look in the System drawer the CLI will be there, ready

Clicking twice on the Shell or CLI icon will open a text window on the screen. It is generally a good idea to enlarge this window so that it takes up all of the screen, since a lot of text can be generated when you are working here.

A full description of what can be done in the Shell is really beyond the scope of this section, but we'll give you a quick taster. One of the most used commands is the 'directory'

command, which gives a list of files (programs and collections of data) on a disk. When the Shell opens, you are presented with a 'prompt' inside the window. At this prompt, type the word 'dir' and press the [Return] key.

The disk will whirr, and you will be given a list of all of the files on the disk. You may be surprised to find that there are a lot more files than there are icons when viewed from an ordinary window. For a file to be shown as an icon, it must have a corresponding file with the same name but followed by the characters '.info'. This second file contains information about the icon, such as what it looks like, what kind of file it represents, and where on the screen it should be displayed.

Some filenames have the characters '(dir)' after them. This is not part of the name, but an explanation that the file in question is not a file at all but a directory. A directory is exactly the same as a Workbench drawer. Things are held within it. For example, on the Workbench disk there is a directory called 'c' (standing for 'commands'). This is not visible except from the Shell, because there is no corresponding 'c.info' file and therefore no icon. To find out what is in this directory, type 'dir c' and press [Return]. What is displayed is a list of files. In this case, each of them is a program which you can run by typing its name in at the Shell prompt. If you look closely, you will find a command called 'dir', which is the one you have been using to look at the Workbench disk's contents. For more information about the Shell, check out Mark Smiddy's monthly AmigaDOS column. AS

IN NEXT MONTH'S ISSUE...


Every month in Amiga Shopper we print 16 pages of Amiga Answers answers for everyone from beginners to experts. If you have a question, fill in the form on page 42 and pop it in the post to us.

Amongst the questions we intend to answer in next month's issue are the following:

- "How can I get an SVGA graphics card to work with my XT Bridgeboard?"
- "I am thinking of putting together a customised version of Workbench but I need a few points clearing up. Can you help?"
- "Is it possible to convert the Amiga 500 to IBM PC compatibility. Will it make any difference to the performance?"

- "If I put an AMOS program in my startup-sequence and another program after it, I find that they lerk badly. Any ideas? Also, how do I make cycle bars with all of the colours available?"
- "Would I be able to take the SIMMs from my Cortex expansion and use them in a hard disk such as the GVP Impact II+?"
- "What is the difference between standard, multisync and autoscan monitors?"
- "I have fitted a fatter Agnus chip to my machine but now it always starts up in NTSC instead of PAL mode, which means that I cannot access the whole of my previously created PAL pictures. What have I done wrong?"

Grab This!



f you're all fingers and thumbs at art, one technique which can be immensely useful to DTV-ers is digitising (which isn't Latin for getting your fingers in a twist). Imagine the scene, you can't draw to save your life, but you need a simple animation of a cat to go on a title screen for an advert you are creating for the local vet. Since you can't draw the cat, you have to find some other way of getting it on to the computer.

GETTING FRAMED

Well, you could always pay someone else to do the animation for you, but you've got a photograph you would rather like to use as a starting point instead. If you didn't need to combine the image into an animation you could just use a genlock and superimpose the text over a video shot of the photo. But for now the only serious option is digitising. In your case it's from a photograph, but a picture could also be captured from video tape or scanned in from a piece of artwork. With some judicious cleaning up and colour changing you could end up with just the image for the job. Of course, you could always buy some library art, but it's more likely you'll want to do it yourself. But where do you start?

First, you'll need to get hold of the necessary equipment - a video digitiser or perhaps a flatbed scanner, depending on your needs. If you already have a video camera (which is likely if you are involved with video!) then video digitising would be the obvious way to go. But if you plan on regularly inputting a lot of artwork or photographs you may

The second part of our beginners' guide to DTV takes a look at grabbing some more attention

be better off considering a scanner although it would be possible to get images scanned by a bureau if necessary.

On the video digitiser side there is now a range of devices from relatively low-cost sources such as Rombo's Vidi-Amiga and NewTek's Digi-View, through to real-time devices which can grab images direct from moving video. The latter can get rather pricey, depending on the resolution of the images they can grab. Examples would be Progressive Peripheral's FrameGrabber and

If you choose to use a video camera you will also need some additional kit - lights and a tripod or copy stand, for instance. But you needn't go to massive expense - a tripod will often do just as well as a copy stand, and at least it has other uses. Regarding lights, even in this country there is a source of free lighting which is often ideal for digitising. It's called the sun though it seems to be in short supply at the moment, so rather than spend ages hanging about for that gap in the clouds, or just daylight, for that

VIDEO RGB SPLITTER R,G,B DIGITISER AMTGA

A typical colour video camera digitising set up. A VCR could be substituted for the camera if it has a rock-solid pause. A black and white camera will require colour filters



An image created with an inexpensive black and white camera and Digi-View Gold.

Anglepoise lamps are an effective replacement for when the sun is in short supply. Easily rotated, they can be adjusted to fit in with your set up

ColorPic or SuperPic from JCL, and suitably-equipped 24-bit framebuffers such as ACS's Harlequin, G2's Imagic, NewTek's Video Toaster and GVP's Impact Vision 24.

matter, you will find that you will need some alternative light source. Common domestic light bulbs (eg 60 watt pearls) aren't particularly good as they don't give even illumination.

COPYRIGHT

Generally speaking, if you do not own the image (le the video or printed picture you wish to digitise from wasn't made by you), or it is not explicitly in the public domain, then you should seek permission from its owners to use it for your work. It should be possible to find out some more details on Copyright Law in your local library.

but they can produce usable results if you don't mind doing some retouching. But they will often suffice as an extra boost to fill-light those dreary corners the sun cannot reach - so get those Anglepoise lamps out. Fluorescent lighting works best, whether in strips or in rings, as it can be arranged to give the overall flat lighting cover required for good digitising.

COLOUR CONFIDENCE

If you want to digitise in colour then you'll need a colour splitter. These come in two basic forms, depending on the video source you are using. If you use a black and white video camera then you should use the coloured gels (one each for the red, green and blue parts of a colour video picture) which are provided with digitisers such as Digi-View. If you have a colour camera or VCR which has no separated RGB outputs then you'll need an electronic splitter.

The reasoning behind splitting is that three separate 'component' images are made, one each for R, G and B, which are then combined together to make a colour picture rather like the process used in colour printing, though in this case it is light which is being mixed together rather than coloured pigments. In the case of electronic splitters the video signal (which contains the RGB elements mixed together) is electronically 'colour-filtered' to separate the RGB. If you have a Hi-8 or S-VHS camera make sure the splitter can accept their Y/C output, as the image quality should then be much improved over the standard video signal. With a black and white camera the colour filters themselves do the splitting. In each case though, the information required to 'digitise' (ie convert to digital, computer-style data) each colour element of the picture is supplied to the digitiser before being recombined and displayed as the finished image.

A note on cameras - as a general rule the quality of the picture from a camera increases in proportion to the price of the camera, but today's modern technology results in excellent pictures from cameras which cost relatively little compared to the heavyweights of broadcast. But if you have to use a camera which leaves a little to be desired don't forget to use adequate lighting and check the focussing carefully - this will usually help enormously.

HOLD IT RIGHT THERE

Still with me after all that? Right then, back to our cat. Let's assume vou've given up trying to get your moggy to sit still long enough to be frozen for posterity and have instead found a photograph which satisfies your design criteria. Set it under your camera, get the focussing and framing to your liking (and don't forget to white balance, if your camera allows it).

Make sure that the subject is well lit and there are no 'hot spots'. If you are using Digi-View you will have to either use the viewfinder of your camera to check alignment or, if this is not possible, you can either switch between a composite out connected to your Amiga monitor (though you'll have to remove the SCART connection while you do this or the picture will be unsynchronised and wobble like crazy) or somehow pass the camera signal through another monitor so you can see what is going on. One way to do this might be to connect the video out from the camera to the video in of a VCR, take the video out to Digi-View (or the RGB splitter if you have one) and then take the RF (aerial) output to a normal TV.

FLASH, BANG, WALLOP

When all is set, start digitising. Now, you'll have to make a choice about the resolution you'll need for your work - setting it now makes more sense than converting later. If you require the image to be artwork for video then you will require at least a 32 colour interlace, but the choice. as always, is yours and ultimately depends upon your Amiga's memory. Generally I like to work in 16 colour Hi-Res. Set the resolution and start the scan. When it is finished make sure that everything is how you want it to be. You may find that the colour is not to your liking - this is often caused by lighting which has a blue or yellow cast, rather than natural tones. You can generally make adjustments for this, and other parameters, in the digitisers' software or by hardware controls. So make some adjustments and repeat the procedure again until you are happy. If you are just starting out in digitising you'll find it may take a while to get all the various elements of the process under control - if in doubt read the manual, as it will often contain useful tips.

WHAT A PICTURE!

Finally you've grabbed the picture you wanted. Now what? Perhaps you need to tidy up some rough edges, or remove parts of the image you don't require. Get out your paint program, because the real fun can often start here. Cut and paste as you like – photomontage by Amiga! But whether you want images for serious applications like video or DTP, or just want to try out new ways of making graphics, digitising can open lots of new doors to your art.

Elan Performer 2.0 - A Bit of a Media Station!

f you're a regular Amiga
Shopper reader you'll probably
recall my rather mixed review
of the InvisionPlus combo in
AS 8. And if you do, you may also
remember that I described the
Invision software as being a relative
of Elan Performer.

A rather grown-up relative actually. But for those of us nearer the ground NewTek – who is now handling Elan Design products – has recently released *Elan Performer 2.0* as part of the NewTek MediaStation bundle (which also includes Digi-View *Gold* and *Digi-Paint 3*), though I believe it should also be available separately.

As most people will have read a review of *Digi-View* or *Digi-Paint* already (and more than likely own at least one of these products) I'm just going to concentrate on *Elan Performer 2.0.*

Now, let's be straight right from the start: Elan Performer 2.0 is not a stand-alone equivalent of the Invision program. There are no effects, no wipes, no transitions or other fancy stuff. Nor are there any facilities for adding text.


Fine. Now we know what it isn't. But how about what it is? Simply this – an easy-to-use presentation system which can be used to rapidly put together and display a sequence of pictures and animations. Like a super slide show for the Amiga.

POWERFUL POTENTIAL

So what kind of uses would Elan

Performer 2.0 have? How about a run through of a batch of the best pictures you've done over the last year on your Amiga? It's more than likely that you've produced them in varying resolutions and with vastly different colour palettes, leaving you

Tell Elan Performer where to find the image you require by double clicking on the name from the requester list, then assign the image to any of the keys represented on the screen. If you build up a sequence like this, you



Elan Performer 2.0's a simple to use presentation sytem. It's an effective way of getting together a presentation which is sure to impress your workmates

with no chance of using a program like *Deluxe Paint III* or *IV* to combine them into a single animation, even assuming you have enough memory to display such a file. This is where *Elan Performer 2.0* could come in.

can fire it off straight away or, if you are more fussy, do some fine tuning before unleashing your creation on the gathered hordes.

Elan Performer 2.0 will work with all Amigas but, as is so often the case nowadays, the more memory you have on board, the better it will perform. The same goes for the addition of a hard drive as you will get much faster access to data stored on hard disk than you will from floppies. But even if you don't have any of these extras you will still be able to use Elan Performer 2.0 to the best ability of your Amiga set-up, although you will be restricted by the amount of free memory your machine has. For instance, with 1Mb of Chip RAM only (ie no additional RAM) in my Amiga I would be unable to load any single image or animation which took the total memory usage over 1Mb.

I said Elan Performer 2.0 was easy to use, but it isn't as featureless as this description would suggest. For instance, there are adjustments which can be made

continued on page 74

JARGON BUSTING • JARGON BUSTING

Anim -

A method of storing animation frames, whereby only the changes between successive frames are stored, thus saving large amounts of space.

Transitions -

Are used to change from one image to another by employing such effects as wipes, fades, cuts, teletypes and so on. In video, transitions are normally carried out using a vision mixer or a Special Effects Generator.

Lifects deficie

Wipe -

Describes a visual transition between two images, where the edge of one progressively obscures or reveals the other.

RGB - R

Red, Green and Blue. The three component cplour images which, when combined together, produce a full colour picture.

continued from page 73

for each loaded image to determine the length of time it remains on screen (in minutes, seconds and

Animations can be looped a chosen number of times, or played in reverse. And you have choices about the overall control of the presentation - from fully automatic playback to manual mouse control. Or simply by pressing a pre-loaded key you can call up any picture available from the current environment. Presentations can even be adjusted on the fly, with timing alterations being entered directly from the keyboard for the on-screen image.

Elan Performer 2.0 can handle many different file types including all the current Amiga IFF picture formats, RIFF, ANIM3 and ANIM5 animation files, Sculpt4D Movie files, Impulse RGB8 and RGBN files and NewTek's 21-bit RGB files. Images which don't normally display directly on an Amiga screen (such as IFF24) are converted before display, which could initially take a moment or two. But you could save the images to disk directly from Elan Performer 2.0 if you wanted to store them for later use (with faster loading). So mark another product up that will also convert a variety of formats to standard old IFF HAM

And you're not limited to just being able to load single images or animations into keyboard locations!

If you run out of space you could always load an environment into a single key (by 'attaching' it); this will play back everything it contains when triggered. Such 'nested' keys could be used for cataloguing information, for instance, where an hierarchical search pattern would be used to provide access to increasingly detailed information.

You can even build up animations into a single key location by appending images or ANIMs to

Move, then click on the new key you wish to move the image to. Voila! Files can be cleared in a similar way.

When you think you've shaped the presentation to your requirements you can store the 'Environment' on disk, thus preserving all the timings and

Finally there's MIDI - a utility to allow you to control the presentation from a MIDI keyboard or sequencer if you so wish. By pressing a key on the keyboard (connected by MIDI interfacing to the Amiga, of course) the picture corresponding to that key will be displayed. There is a slight

WHAT ARE ANIMATION FILES?

The ANIM format was developed by Spartafilm as a method of storing computer animation frames, whereby only the changes between successive frames are stored, thus saving significant amounts of space.

There are now several forms of animation files in use on the Amiga, each of which work in slightly different ways. For example, the ANIM3, ANIM5, RIFF, Sculpt Movie and Impulse formats spring to mind. RIFF files will allow the combination of various format images into a single animation, ANIM5 will combine those images which may have different colour maps between frames, so long as the size, number of colours and format does not change either to or from HAM. ANIM3 is similar to ANIM5 but does not allow colour map changes. Sculpt Movie and Impulse animation files are proprietary formats developed by Byte by Byte and Impulse respectively.

sequencing of your work.

Outside the main program there are also some added tools for interactively choreographing your presentation or manipulating animation files. Of these, the MIDI and Recorder utilities need ARexx to run, which you will have to purchase separately if you wish to use them. Workbench 2.0 users are, however, provided with ARexx as part of their system software.

Within the Tools drawer are utilities for manipulating animation files. For instance the Anim Splicer tool will construct an animation from separate pictures (in either ANIM3, ANIM5 or RIFF format. Conversely, if you have an existing animation which you need to split into its component frames, there's a tool called Anim Cutter to do just this. Handy if you're one of the few people who haven't got Deluxe Paint III or IV yet or the animation is in a RIFF format.

With the Recorder utility a prepared environment can be loaded, then altered as it plays delay between key press and action, but this could be easily compensated for. Additionally, there are settings for the MIDI channel/s that the MIDI program will receive from and for offsetting the MIDI note information so that your keyboard corresponds with Elan Performer 2.0's key layout. It certainly works, and I can see a lot of potential for it if the user has the right MIDI equipment. For example, by using one MIDI channel exclusively for 'picture information' messages, Elan Performer 2.0 could display images synchronised to a MIDI sequencer playing music back. The only drawback I found here was that I couldn't exit MIDI without a visit from the GURU, But I couldn't pinpoint the fault, so it might be something in my MIDI set-up, rather

than a bug in Elan Performer 2.0. THE OVERALL RESULTS

I found Elan Performer 2.0 a breeze for slapping strings of single images together.

There are none of the common problems with transitions, such as colour palette or resolution changes, because there are no transitions the pictures simply cut from one to the next. Sure, there is an occasional hiccup if Elan Performer 2.0 needs to load an image, but if you have enough memory on board to hold the whole presentation then replay will be almost instant after the initial load has finished.

Animations were a little more problematical. I sometimes found that I had a two frame jump back to the start of the currently-displayed anim before the next image was displayed, irrespective of whether Elan Performer 2.0 had it ready or not. Obviously something to do with

the two extra frames required by looping animations, but what?

I reckon that Elan Performer 2.0 is a lot more useful than I would have initially believed, had I just read the adverts. Obviously there's a world of difference between it and, say, Scala, but there's room for both in the presentation armoury of the serious Amiga graphics producer.

Hmm. Now, what else could I use Elan Performer for? How about a front of store presentation, or an interactive information base, or a simple alphabet/keyboard learning tool for youngsters, or... or...

Gary Whiteley is available as drgaz@CIX.Compulink.Co.UK

00000000

SHOPPING LIST

Elan Performer 2.0 £179.95 part of the New Tek MediaShow package (with Digi-View Gold and Digi-Paint 3)

from HB Marketing Unit 3. Povle 14 Colnbrook Berks SL3 ODX ☎ 0753 686000

Silica Distribution 1-4 The Mews Hatherley Road Sidcup Kent DA14 4DX ☎ 081 309 1111



CHECKOUT

ELAN PERFORMER 2.0

Ease of Use Very easy to use.

Features Simple but effective. 00000

Speed

.... Fast, with a hard disk and lots of memory.

Documentation Good if a bit repetitive.

....

Price Reasonable (but see note below).

Overall rating ••••

Undoubtedly would be a useful tool for many DTV users.

Note: Price would probably be around £63 if sold separately, but this is only an estimate based on the US price. Requirements: 1Mb memory (preferably more) and a hard drive will make a huge difference to loading speed. But of course this depends on the size and type of files

you wish to present with Elan Performer 2.0.

LATE NEWS • LATE NEWS • LATE NEWS

NewTek has announced that it will be offering upgrades to MediaShow for Stateside residents who can prove that they already own any Digi- or Elan product. So instead of the \$249.95 cover price all they will have to pay is

This sounds like yet another good deal from NewTek. And by the time you read this in Amiga Shopper UK distributors should have announced the upgrade price for us Limeys.

the current key. You could then save the resulting animation as a RIFF or ANIM file.

Making changes to the position of an image or animation in the performance is easy - select the key which holds the chosen image, click

back, facilitating the tailoring of a presentation to your required timing and order. Of course, you could do all this by numbers in the main program - it's just more interactively done here, which some users may prefer.

have been stumped - not the greatest start for

Nevertheless, I would have to agree with the distributors that the program is definitely aimed

at home users, although I would have liked to

have seen a little more advice on the use of

Video Ease within a home video set up.

The documentation is adequate, if skimpy,

the budding Amiga DTV producer!

and the novice user would need some acquaintance with the Amiga environment in order to make the most of Video Ease.

Video Ease

A TITLER FOR THE COUCH POTATO?

It's a while since I reviewed some cheap and basic titling software for those Amiga videophiles out there who want nothing more than to add some text to their videos with the minimum of fuss. So I was keen to get hold of Video Ease and test it on your behalf.

As you have probably gathered by now I try to make sure that if a product claims to be of 'professional' quality then it really should live up to that promise. No such quibbling here -Video Ease actually proclaims that it is for 'home users', which I take to mean those who are interested in dabbling in video but aren't particularly serious at the moment. Professional does get mentioned - but only in the context of 'professional looking'.

Arriving in a large plastic box containing a small manual and a single disk, Video Ease is not copy protected in any way and can be run from hard disk if you have a little Amiga nouse.

Loading is as normal - either boot from the floppy disk and click on one of the two icons to load either the Medium resolution version or the Interlace version - in case you are averse to the Amiga's flicker (which personally doesn't bother me in the slightest - I've been used to it for a long time now!) - or load the program from hard disk in your usual way (though the manual makes no mention of hard disks), in which case you'll probably have to assign a new path for Video Ease's fonts.

Up comes the only screen you have to deal with. All the functions of the program are available here - which makes sense as there really aren't that many of them (a simplicity aimed at keeping the software accessible to even the daftest DTV-er). This is where you make your choice of display style, font style and colour, display timing and line spacing.

WHAT STYLE PRESENTATION?

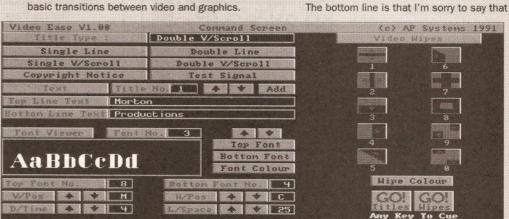
There are two styles of text presentation either as static screens or as vertically scrolling captions. A static page can contain either one or two lines of up to 27 characters each. Text is entered from the keyboard and each separate line can be a different colour and/or font. Only eight fonts can be accessed (and only one size each), though if you can use the CLI or a utility such as Disk Master or SID then you'll be able to edit the font list to your requirements by replacing one or more of the disk fonts with any other suitable Amiga font. Colorfonts are not supported.

You are further limited to a recommended maximum font size of only 38 pixels, which I would consider to be rather on the small side for flexibility (especially with interlaced screens), but which, of course, ensures that the scrolling will always be fairly smooth. The result of this size restriction is that the largest of the provided fonts is 29 pixels high. I did like some of the fonts provided though.

Another feature of Video Ease is the wipe panel, where 10 simple wipe effects are

available. They are all stand-alone, with no Amiga text or images being used. I would

assume that they are simply meant to provide basic transitions between video and graphics.



Video Ease provides you with two styles of text presentation, static screens or scrolling captions. It also gives you a basic wipe facility which enables you to trigger or reverse it at the touch of a button

The wipes are easily selected from the keyboard, with an initial key press actually triggering the wipe and the next one reversing it. Wipes are selected manually, and in any order. None of the wipes can be altered either in speed or shape, so it's all a bit basic.

I was frustrated to find that Video Ease does not utilise the Amiga's multitasking capabilities. Rebooting becomes rather tedious when you want to switch back and forth between other programs in order to edit font lists, access the Shell and do the other small housekeeping operations which help the Amiga user. Whilst I appreciate that this is intended to be in the interests of the inexperienced user, it appears to reduce the life of the software - which could be quickly discarded in deference to a fully operational multitasking titler at a sooner, rather than later stage.

A CAUSE FOR CONCERN

One inexcusable fault is the pointer staying on screen during the text display! Is this for real? The second is that there is no load or save facility - the user has to type in information whenever he needs to caption a video.

I was also concerned about the fact that it took me ages to get the software working in the first place - I just couldn't get it going at all. After proving it worked OK on my old A1000 I was confused until I unplugged the genlock from the RGB port. Only then would Video Ease run! Now, I don't know about the programmer, but my idea of video titling would include being able to superimpose words on pictures. A genlock is probably the most obvious way of doing this. OK, I didn't test it out with any other genlocks (so I'm not going to name names), but I was concerned that Video Ease just curled up and died without even a whisper of a warning message. If I had only a limited knowledge of Amigas and peripherals I would

I was really hoping for something better from this package. As an easy-to-use program it works fine but as even a home-user titler it could be much better. A lot of great Amiga products came out of 1991 but I'm afraid Video Ease didn't quite make the grade.

If you are just starting out in DTV, save your pennies for Scala 500, BAS or even TV Text. Forget Video Ease.






INCREDIBINEW RELEAS

FOUR GREAT GAMES

and all this Maths revision...

Times Tables Addition Subtraction Multiplication Division Fractions Decimals Using calculators Shape & Space Money problems SUPER FREE GIF Measurements



CASIO SOLAR Number patterns | CALCUL

For ages 6 - 14

Price £25.99 inc. VAT

Now available from your dealer or direct from Kosmos.

Write or telephone for our new FREE 16-page colour brochure of Educational and Leisure software (Please state computer type)

Kosmos Software Ltd. FREEPOST (no stamp needed) **DUNSTABLE, Beds. LU5 6BR** Telephone 0525 873942 or 875406







VISA

DATAPLEX COMPUTERS LTD.

129 Bath Road, Slough, Berkshire, SL1 3UW Tel: 0753 535557

Old Town,

19 High Street, Swindon, Wilts Tel: 0793 488448

open: Mon - Fri 9.30 - 5.30 Saturday 9.30 - 4.30 MAILORDER Consumables £2.50 Hardwar £8.00

SHOWROOM

Prices excluding VAT

AMIGA A500 PLUS (CARTOON CLASSIC PACK)

Includes new A500 Plus with 1Mb RAM, Lemmings, The Simpsons, Captain Planet, Deluxe Paint III

£299 + VAT

AMIGA A500 (FIRST STEPS)

Amiga A500 Plus educational software

£369 + VAT

AMIGA A1500

A1500 Accounts Plus pack including Puzznick, Toki, Elf, Operating Systems Software, Home Accounts, Platinum Works, Deluxe Paint III + manual

£479 + VAT

AMIGA DRIVES

1 Meg 3.5" internal	£49
1 Meg 3.5" externa	I (Cumana)£50

ACCESSORIES 512K Ram + clock . Joystick..... 10 Blank disks in library box Mouse Mat.... £3

INTRODUCTORY OFFER

Screen Filter for your monitors. Protect those precious eyes **£15** (Woven nylon fibre, flare reduction 90%, cuts ultra-violet reflection by 85%)

Star LC20 Mono	£120
Star LC200 Colour (9 pin)	£160
Star LC24 200 (24 pin mono)	£180
Star LC24 200 Colour	£220
Panasonic KXP1124i	£199
Panasonic KXP 1123	£155
Panasonic KXP1624	
Citizen 120D +	£105
Citizen Swift 24E + Colour Upgrade	£249
Citizen Swift 9 + Colour Upgrade	£160
Canon BJ 10E Inkjet	£190
Canon BJ10EX	£199
HP Deskjet 500 + Leads	£299
HP Deskjet 500 (colour)	£499
Sheetfeeder	£49
All above come complete with le	eads

New Stariet Bubbleiet Printer, SJ48 ...

AMIGA HARD DRIVES (DATAPLEX)

69Mb Hard Disk for the Amiga 500, upgradable to 8Mb, Onboard drive£349 + VAT £299 + VAT

Amiga Hard Disks and Ram

Fuiitsu 3.5" SCSI Hard Disks

43Mb, 25ms, 1" high	£199
90Mb, 19ms	£329
135Mb, 19ms	£425
180Mb, 19ms	£495
330Mb, 12ms	£795
425 Mb, 12ms	
525Mb, 12ms	£995
All Fujitsu drives fully support synchronous (with Amiga 3000 and some Amiga 2000	SCSI transfer

Tapestreamers 150Mb Internal..... 150Mb External£565.00 320/525Mb Internal£665.00

320/525Mb External All the above include one cartridge

Seagate, WD, Conner, Maxtor
Far too many drives to list here, please ring for details and prices.
MFM, RLL, ESDI, SCSI and AT drives available.

SCSI controllers (No hard disk) A500 A1500/2000

Dataflyer	£129.00	£79.00
Supra	£219.00	£109.00
Commodore A2091		£159.00
GVP		£169.00
11/5	£199.00	£149.00

GVP controllers with Quantum hard disks

with 52Mb Quantum....£385.00 with 105Mb Quantum..£585.00

For the A1500 with 52Mb Quantum.....£299.00 with 105Mb Quantum....£499.00 **GVP** "Combo" boards

22MHz with 1Mb RAM......£595.00 33MHz with 4Mb RAM£1,245.00

GVP Impact Vision24bit board£1,699.00 Adaptor for A2000£49.95

IBM

128Mb rewritable optical drive internal£995 external£1,195 M128Mb cartridge£35

SYQUEST

SQ555 44Mb removable cartridge drive with one cartridge......£399 SQ400 44Mb cartridge.....£59

Plus 3.5" SCSI Hard disks (Quantum) 52Mb, 17ms, 1" high£230 105Mb, 17ms, 1" high£390

210Mb. 15ms All Plus hard disks have a 64kb inbuilt cache which gives an 11ms read access time. Quantum is a subsidiary of Plus Development

FREE PUBLIC DOMAIN

Buy any hard drive over 100Mb from us, and we will put on as much free Public Domain software for the Amiga as you want! Just say how much you want, you can list specific Fish disks in your order if you wish.

Almathera Systems Ltd.
Tel (081) 683 6418 Fax (081) 689 8927
Challenge House, 616 Mitcham Rd,
Croydon, CR9 3AU.

All prices **include** VAT and delivery.

Data cables and 5.25" mounting frames are extra. Free PD can only be provided for controllers that support Commodore's Rigid Disk Block standard (CBM A2091 & A590, GVP Series II, Microbotics Hardframe, ICD etc). Please check your controller manual.

All prices are correct at time of going to press. E&OE. All trademarks respected.

A.Hill/P.Wattis - All Rights Reserved

Fade to

f it has done nothing else, the release of the Power Scanner has achieved one worthwhile task – it has brought down the price of Amiga greyscale hand scanners to something more affordable.

Pricing the Power Scanner at £99 is a brave move. Prospective customers will no doubt look at the advertising and then ask themselves if it can be as good as a rival scanner costing half as much again. More money usually means more features and higher quality. But not always.

The Power Scanner, like most of its rivals, plugs into the Amiga's parallel (printer) port. However it is unique among Amiga greyscale hand scanners in that it comes supplied with an interface into which both the scanner and the printer can be plugged. In use, switching between scanner and printer is automatic – in other words there is no physical switch to flip or special software to run – but the interface needs to be powered (via the supplied separate power supply unit) for it to work. No power, no parallel port.

Herein lies the first potential problem. If permanently powered up, will the interface get hot and burn out? Well, I've had this review model plugged in for a couple of months, 24 hours a day, seven days a week, and it doesn't even feel warm. The power supply unit (PSU) is warm, of course, but these widgets are built to stand the heat and can usually be left plugged in for long periods without worrying.

In practice you would probably plug the PSU in at the start of your session and unplug it when finished, just as you would (should!) any other electrical device.

The scanner head is manufactured by Marstek and is the 100, 200, 300 and 400 dpi M-105 Plus model. This is significant because all the rival scanners that use Marstek heads (currently) use the M-105.

The M-105 Plus is an improved design internally and produces better black and white dither patterns for the 64 grey levels than the older M-

These improved dither patterns result in better quality scans of halftone material like photographs and coloured illustrations. The difference is *very* noticeable. While greyscale pictures converted from

GRAY

Can the least expensive greyscale hand scanner produce quality images? Jeff Walker investigates...

black and white dither patterns produced by the M-105 are usually quite dark, even with the brightness wheel at maximum, those produced from the M-105 Plus are brighter and therefore show greater detail

SPECIALLY DEVELOPED SOFTWARE

So on the hardware side of things the Power Scanner currently has the opposition beaten hands down. But the hardware is useless without software.

The PowerScan Professional software was specially developed by Power Computing. Initially the company was going to license Pandaal's DaataScan Professional software, but after seeing it Power decided that it wanted something

After scanning a photograph PowerScan displays a large black and white dither pattern representing 64 levels of grey, shown here in magnification

with more features.

PowerScan is heavily biased toward creating and manipulating greyscale images. The scan is read in as a black and white dither pattern, of course, but these images are very large and awkward to work with. PowerScan's answer is to convert the black and white dither pattern (which represents 64 levels of grey) to a real 16 grey level image.


In the process the image gets reduced to a quarter of the size of

the dither pattern – for instance a default 104mm by 64mm scan at 400 dpi gives a 1,664 pixels wide by 1,024 pixels high, black and white dither pattern. After converting to grey this comes down to 416 by 256 pixels; this image uses less memory and is much easier to work with.

The conversion is achieved by the software reading 8 pixel by 8 pixel areas of the dither and converting the pattern it finds in that 'grain' to a shade of grey.

Although the greyscale image contains only 16 actual shades of grey (two of which are pure black and pure white of course), the conversion routine employs a 'double dither' technique which results in 31 'apparent' levels of grey. Instead of the software converting an 8 by 8 black and white grain into a single grey pixel on the screen, it converts it to a 2 pixel by 2 pixel grey level dither. Because pixels are so small the eye sees the 2 by 2 on-screen grain, which will normally contain two actual shades of grey, as a single shade of grey.

Now, this makes you wonder why the scanner head scans in 64 grey levels in the first place. Surely if it scanned 32 grey levels instead the



Selecting the Convert to Grey option makes PowerScan turn the black and white dither pattern into a 16 grey shade image, double dithered to give the appearance of 31 shades of grey

DESKTOP PUBLISHING

conversion process would be more accurate? Well, the answer is that the Marstek head is an 'all formats' device, used on many different computers, some of which can display more than the 16 shades of grey that the Amiga can.

MEMORY CONSIDERATIONS

I mentioned the fact that one of the reasons to convert to greyscale was to use less memory. This is a very important consideration with *PowerScan* because it employs only graphics (chip) memory for storing scans. The program itself will load into expansion (fast) memory if you have some fitted, but scans will only use graphics memory.

This restricts the maximum size of scan you can achieve. If you have an old Amiga with only 512k of graphics memory, by the time Workbench and PowerScan have taken their bits for their screens and so on, you will have enough memory left for only a 104mm by 100mm scan at 400 dpi (about 4in by 4in) or 104mm by 170mm (4in by 7in) at 300 dpi.

With more graphics memory, like the 1Mb inside the Amiga 500 Plus, things are a little more comfortable, but even then you won't have enough to scan past 10 inches in length at 400 dpi.

Now, as *PowerScan*'s main use was plainly designed to be scanning photographs and coloured illustrations (although it will of course scan black and white line art perfectly well), and because the originals you will be scanning will for the most part probably be of sizes below the approximate maximums mentioned above, this graphics memory restriction is not as serious as it at first appears.

MEMORY HOG

The programmers believe that the speed gain benefits of using graphics memory far outweigh the maximum scan size drawbacks.

At first I was sceptical. After some months of using the software I am less sceptical, but I am annoyed when I can't multitask with *PowerScan* because an image is hogging all the graphics memory, making it impossible to open windows on the Workbench, let alone run anything. If I wanted to load a *PowerScan* greyscale into *Deluxe Paint* for instance, I would have to save the image and quit *PowerScan* before loading *Deluxe Paint* and importing the picture.

Of course, if you have only 1Mb or 2Mb of memory, you'd probably need to do this anyway, even if PowerScan used expansion memory instead of graphics memory, so I can see the programmers' point of view.



A high magnification detail from the greyscale image showing the intricate pattern of pixels that forms the eye in the 'actual size' window at top right.

WORKING ON THE IMAGE

PowerScan has a number of image manipulation tools, including some drawing tools for freehand sketching, creating lines, boxes, ellipses and polygons, either outlined or filled with to being square), but if you wanted a greyscale image for, let's say, a disk based presentation and didn't want the problems with larger files, greater memory usage and a flickery interlace screen, you can scale the image by 50 per cent in the Y

to half size, as it does with text scans, which are pure black and white, no greys.

Rotation is useful for scanning something sideways because it is wider than the scanning head, but not higher. After scanning you can rotate it by 90 degrees (either way) so that it is upright again. But if you want to create a slightly skew-whiff picture, rotated by something other than 90 degrees in other words, you can't.


PowerScan has no automatic feature for 'cleaning' a dirty scan – removing isolated black and/or white pixels to put it another way – so if required this has to be done by hand in high magnification mode. This facility is needed most when scanning text that is going to put through some optical character recognition software (something Power Computing is working on).

BRUSH STROKES

There is a clipboard, of course, and this can be scanned separately from the main image.

After scanning, the clipboard is attached to the mouse pointer in the

These screen grabs show the difference in quality between greyscale scans produced with the old M-105 scanning head and the new M-105 Plus head that comes with the Power Scanner. The M-105 Plus gives brighter and clearer results



a selection of patterns.

The drawing tools are simple and are limited in their use; it's no Deluxe Paint, but then it's not supposed to be.

The image manipulation tools are also quite simple. Images can be inverted, rotated in 90 degree increments, flipped horizontally or vertically, and scaled down by 50 per cent horizontally or vertically.

This scaling feature has been thought about. Rather than having just the one 're-scale' button for both directions, there are four – X and Y direction ones for photo scans and the same for text scans. Now, scans only look properly proportioned on-screen in interlace mode (because the pixels are nearer

direction (vertically) and get a medres, non-interlaced version of the same thing. It's surprising how little detail goes missing.

There are separate buttons for photo and text because the greyscale (photo) images are based on 2 by 2 grains so the software needs to do more than just remove every other pixel to reduce the image

same way that a brush is in an art package. The 'handle' of the brush – the position at which the pointer is attached to the brush – can be changed to any of the four corners, or left in the default central position.

The clipboard's main use is for gluing the two separate halves of a wide image together in order to

get a complete image. For instance, let's say your photo was 150mm wide, then you'd set your scanning width to 150mm and the height to whatever the height of the photo is, scan the left-most 104mm (the width of the scanning head) as the main image, convert to greyscale

"The fill patterns have been mysteriously forgotten."

to reduce memory usage and then scan the right-most 104mm into the clipboard.

Because the main image is a greyscale the clipboard is automatically converted to grey and then attached to the pointer ready for you to overlap the left-hand part of the photo with the right-hand part so that they match up, and then paste the clipboard

each time I had to have a few goes, but after a couple of hours I did have four or five greyscale images in which you could not see the join. So there you have it, practice makes perfect.


Scanning two halves of an A4 piece of paper with text on (for OCR) is a different matter. Only a true scanning genius will be able to do this without the aid of a scanning

CROP AND COPY

PowerScan enables you to cut out and copy parts of the main image to the clipboard, and this can be done with a normal rectangular brush, or a lasso type brush that can be drawn around an irregular shape. All the image manipulation process can be performed on the contents of the clipboard as well as the main image.

As well cutting and copying to the clipboard, there is also a cropping feature that lets you drag a rectangle around the area of the main image you want to keep, discarding the

The main image or the contents of the clipboard can be saved in the



Any shape can be filled with any of the built-in fill patterns

down by pressing the left mouse button. The more regular patterns there are in the overlapping part of the images, the more difficult this operation will become.

In fact you may well be thinking that this is an incredibly fiddly and time consuming operation that depends almost entirely upon luck for good results.

And you'd be wrong. Provided you use a straight edge (something heavy that won't move is best) and line it up perfectly vertically for each half of the scan,

it is quite easy to run the scanner head down the straight edge and produce two scans which match up without a join showing. I tried it a number of times, and

standard Amiga IFF ILBM format, and PowerScan will load any ILBM graphic of four bitplanes (16 colours) or less, automatically converting colours to shades of grey. Graphics can be loaded as the main image or into the clipboard, where they act like a brush.

PowerScan utilises (and is distributed with) the ubiquitous ARP library for its file requester, even when running under Kickstart 2 and Workbench 2 when it should really being using the built-in and much more useful asl.library. But this is a minor quibble.

A Print option allows you to send the main image to an attached and on-line printer, taking its settings from those you have

specified in Workbench Preferences. This is a simple graphic dump and there are no facilities from within PowerScan to adjust printer density or re-scale the output. And no matter what the width of the main image, PowerScan prints it about eight inches wide, adjusting the height to keep the aspect ratio correct. And once the the Print option is selected there is no way to stop the graphic dump short of resetting the computer.

The Print option, therefore, is

which Power Computing is already talking about.

FINAL THOUGHTS

The documentation for PowerScan comes in two forms, a proper printed manual and a ReadMe text file on the disk; the latter is useful for reference purposes as it can be loaded into a word processor and a search performed for every occurrence of the word "clipboard," for example.

The instructions are clear, easy

II M

y

dren? you s to without sonal n, and while we oot up D disks. ve begin hings: author of nown, as lowledge d that just

number

Project

Format, DiskSpeed, MRB Showdisk, SID and Zap. F Convert To Grey Storate Interlated to the one of the most user-friendly disk salvage programs around: if you accidentally delete or scramble any part of any sort of disk, you may well be able to recover it with this program. MRBackup enables you to back up your hard disk, in case the unthinkable should happen. If you store a lot of data on your hard disks I recommend that you back up at least once a week - that way you lose only a week's worth of work, rather than a whole year's. We tend to think of hard disks in general as being very robust, and they are, but many people have horror stories

Clipboard Edit Ops. CLR CX-O P used it extrem C PR Electric A bunc progran any ser

While PowerScan's forte is creating greyscale images from photos or coloured illustrations, it handles black-and-white text scans adequately

limited in its use and is almost certainly not required since even the AmigaDOS GraphicDump command can do a better job. I would imagine you'll be using art or DTP software for printer output, anyway.

A most useful feature is the screen mode toggle which flips between interlace and non-interlace at a touch of the Esc key. This allows you to save memory by working in med-res, only flipping into hi-res when you need to see the graphic in a more correct aspect ratio. (It'll never be a perfect aspect ratio because even hi-res screen pixels are not exactly square.)

All of PowerScan's features can be operated either from pulldown menus, an on-screen toolbox of icons, or by keyboard short-cuts. The fill patterns have been mysteriously forgotten and are only available on the F4 function key which steps through each pattern one at a time. There is no way of knowing which is the current pattern except by stamping a filled shape on to the image; and there is no Undo option so whatever you stamp on to the image is permanent. This makes saving your image regularly imperative and is a feature I expect will be put right in the version 2

to follow, and include some practical examples of how to achieve certain

Hard drive owners are left to install the program themselves by hand, a pet hate of mine because it is so damn simple to write a script or a program to do the job automatically. However, there are only three files to copy across - the program and its icon, plus the arp.library file into LIBS: if you don't already have it there.

Now, the question I suppose you want me to answer is this: "Is the Power Scanner better than all the others?"

Damn, I knew you'd ask that... Well, the yardstick it has to be measured against is the Gasteiner (née Golden Image) scanner that comes with the excellent Touch-Up software. (See the long promised review on page 80.)

There is no doubt that Touch-Up can handle larger scans and has more image manipulation features than PowerScan. But on the other hand the Power Scanner comes with the newer M-105 Plus scanning head, has an interface with a built-in throughport so you can have the printer plugged in at the same time, and the PowerScan Professional

DESKTOP PUBLISHING

software is faster and heats the current version of Touch-Up well and truly into the ground with the quality of its greyscale conversions.

And bear in mind the fact that the Power Scanner is (at the time of writing) about £40 cheaper.

My recommendation is that if you are primarily interested in producing 400 dpi black and white text images for OCR, or black and white dithered halftone images for importing into DTP packages, particularly if they are big scans, then the Touch-Up software and Gasteiner scanner is still your best bet, although it may well be worth hanging on until Gasteiner is supplying the newer M-105 Plus scanning head.

If, however, you are more interested in producing greyscale IFF ILBM images for either presentation purposes, desktop publishing, or even for inclusion in programs, and provided you are scanning from originals which are no bigger than about 40 square inches, and provided you have at least 1Mb of graphics (chip) memory, then the Power Scanner is easily the champion of the Amiga greyscale hand scanners currently available. AS

000000000

SHOPPING LIST

Power Scanner £99 Available from: Power Computing Ltd Unit 8. Railton Road Woburn Road Industrial Estate Kempston Bedford MK42 7PN **☎** 0234 843388

CHECKOUT **POWER SCANNER**

Hardware

The interface's printer throughport is most

welcome Software

....

Lacking some features at the moment, but does the job.

Ease of Use

A few hours use and you'll be an expert.

Speed Uses graphics memory to speed things

....

Documentation Not much of it, but enough to get by.

Price Value

.... Currently the cheapest on the market.

Overall rating • • • • •

Really wanted to give it four blobs for Overall, but had to knock one off because the software won't utilise expansion memory.



Halftone scans converted to grey levels turn out great (but small) if you don't select doubledither...

s promised last month, a look at Version 2 of Touch-Up, the software which comes with the Goldenlmage hand scanner. I haven't got hold of MiGraph's scanning tray and Merge-It software yet, nor the Optical Character Reading software, so we'll look at those another time.

Unlike version 1.x, which always runs on the Workbench screen, Touch-Up 2 can be forced to open on its own screen - two-colour or four-colour, and in interlace if you like. A palette requester has been added so flicker can be reduced on a non-multisync monitor.

It's been upgraded with the new operating system in mind and allows Kickstart 2.x users to specify the degree of overscan. It intelligently recognises which version of Kickstart you're running and will automatically adjust its default palette to suit, and it will use either its own file requester or the KS2.x built-in one.

It is also a little faster than version 1, enough to make the difference noticeable but you will still have to twiddle your thumbs between operations, even with a turbo-board fitted.

Apart from this the main addition to Touch-Up 2 is a greyscale preview feature, so you can see what the 16 grey level conversion of a halftone scan looks like before saving, thus allowing you to re-scan if it is too dark, too light, too wobbly, or whatever.

Alas, the grey scale conversion routine has not been changed to take into account the 8 by 8 matrix dither patterns (known as 'grains') created by the Marstek 64 grey level scanning head supplied. Touch-Up still works out the grey levels by reading the image in 6 by 6 grains, which only works properly with a 32 grey level scanner, like the one MiGraph supplies with Touch-Up. Because of this, in double-dither mode you end up with a horrible chequer-like pattern overlaying the image.

The pattern is too small to discern in single-dither mode, so acceptable 16 grey level images can be produced with Touch-Up, the problem being that they are quite small. A typical 300 dots per inch 4in by 6in scan of a photograph will be about that big on-screen when converted to greys, but if you're going to use it for DTP then you will need to reduce to at least a quarter that size to get an acceptable output resolution of 300 dots



...however the more useful size that double-dither produces is spoilt by a nasty 'interference' pattern because of the discrepency between the different matrices used by the scanner head and the software

per inch, meaning the size of the published picture comes down to about 1in by 1.5in, which is a bit small really. A double-dithered version would be better because it would be twice as big (although only half the size of the original scanned photograph), and also because there would be 31 'apparent' greys in the picture, thus enhancing the areas of the picture which have subtle changes in tone.

As this undocumented feature (known as a 'bug') has been annoying me no end, I set myself the task of finding a work-around. After a few disastrous ideas bit the dust, it suddenly hit me like a brick in the face - why not use the bug to fix the bug? Sounds silly maybe, but it works.

What you need to do is first scan your image to the full page and then save it. Select the Page/Clip Information tool, change to Pixels measurement (because, then, what we're going to do in a tick will be more accurate) and make a note of the Page size. Let's say for argument's sake that it is 1,600 by 2,400 pixels.

Now reduce those figures by 25 per cent (use a calculator to multiply them by 0.75) and you get 1,200 by 1,800 pixels. Why did we do this? Because the 6 by 6 grains are 25 per cent smaller than the 8 by grains, that's why.

OK, re-set your Page size and Clip size to these smaller measurements. When Touch-Up asks whether it should Wipe or Adjust the image, select Wipe. (You did save it first, didn't you?) Now make sure the clip area is visible on-screen (you should be able to see the square control points, or 'handles', around the edges) and select the Ignore item (not Preserve) of the IFF section in the Load Clip tool.

Touch-Up will now import the image into this smaller area, re-scaling it and recalculating the dither pattern in 6 by 6 grains. So now when you convert to grey the conversion routine works correctly, even in double-dither mode, and there is no nasty pattern overlaying it.

The results aren't as good as they would be if Touch-Up worked in 4 by 4, 8 by 8, or 16 by 16 grains because some of the detail is lost in the re-scaling process and the image darkens a little, but I think you'll find them acceptable, especially if you experiment with the image processing tools to try and brighten the image before converting to grey.

DIRECT FROM AMERICA LOW PRICE AMIGA CHIPS & UPGRADES 8372A (PAL) 1 Meg Agnus 5719 Gary £10.44 8372B (PAL) 2 Meg Agnus . 1.3 Kickstart ROM..... £46.40 £19.70 £13.90 £15.60 A500 Keyboard-factory new... ...£40.60 8520A CIA (2MHz) Great price £6.35 A500 PC Motherboard-PAL, populated & tested - complete £115.40 UPGRADE YOUR A500 TO THE A500 PLUS 8373 SUPER DENISE - £24,90 Add productivity mode, superhi-res mode, scan mode, genlock capability & superhi-res capabilities 2.0 Upgrade Kit: Just released. Contains ROM, 1, 000 page manual and diskettes. STU (System Test Utility): Very popular complete diagnostic trouble-shooting program A500 PLUS RAM EXPANSION AdRAM 510 by ICD: Take your A500 Plus up to 2Mb of fast RAM (inc battery) Newly designed just for the NEW 500 PLUS. £47.50 £118.90 Flicker Free Video by ICD: Eliminates interlace flicker £163.50 Flicker Fixer by Microway (PAL) .. £130.50 Buying directly from the U.S. with your credit card offers you the same protection as it does in the U.K. with the added benefit of saving lots of money. Deal directly with North America's largest distributor of custom Commodore & Amiga parts and chips. The Grapevine Group has been successfully servicing the U.K. and the Continent for 12 years. All our parts and chips are new and guaranteed for 90 days. DO NOT FEAR! SEND FOR OUR FREE 36 PAGE CATALOGUE THE GRAPEVINE GROUP INC. 3 Chestnut Street, Suffern, New York 10901 U.S.A. International Fax: 0101-914-357-6243 Customer Order Line: 0101-914-357 2424 NO VAT REDUCED **NECESSARY** VISA Telephone Hours: 1pm to 11pm Mon-Fri British time Prices subject to change International Orders; If your order is over £40 send or fax front of credit card. Air Parcel Charges: All chips -£5.36 Keyboard & PCBoard -£8.40 2.0 Kit -£22.6.

PROFESSIONAL T.V. - VIDE AMIGA GRAPHICS SYSTEMS

COMPUTERS - GENLOCKS - SOFTWARE - TRAINING PHONE: 071-284-1366

REPAIRS

NO FIXED CHARGE - COMPETITIVE RATES PHONE: 071-284-4030 44 MALDEN RD, LONDON N.W. 5 (CAMDEN TOWN)



Be An X-GAD Pro III

By Using X-CAD SYMBOL LIBRARIES from COMPUTECH SERVICES.

ARCHITECTURAL MECHANICAL ENGINEERING ELECTRICAL ENGINEERING X-CAD 2000 & X-CAD 3000

П

Δ Π Δ Π Δ

<u>Δ</u> Π

Δ Π Δ Π

٨ П

Δ П

Δ

£259

£399

PRICE MATCH Before you try anyone else ring us for the best price!!

Total of 48 library disks at present.

We are constantly adding to these. In addition to the libraries we sell all X-CAD programs, products and peripherals including the latest Imagine 3D rendering program which is compatible with X-CAD 3D. We also can supply complete CAD systems based on X-CAD and the A2000 or A3000 Amiga computers. Upgrade your current X-CAD system with a digitising tablet and menus.

We can write specialised X-Macro routines.

All of the libraries are DXF compatible and will work with other programs such as Auto-Cad. We are the sole U.K. distributors and manufacturers of the symbol libraries for X-CAD. "Proven experts in their field."

For details write or phone:

Computech Services, 87 Victor Gardens, Hawkwell, Hockley, Essex SS5 4DY. Fax/Tel: 0702-206165 or Tel: 0702-523966

ПАПАПАПАПАПАПАПАПАПА

ПАПАПАПАПА AUTHORISED DEALER FOR * AMIGA * STAR * AMIGA (UK MODELS ONLY) Amiga 1500 PLUS with KICKSTART 2/WB 2 & S/WARE Supra 8Mb RAM Board Pop 2Mb.... Supra 8Mb RAM Board Pop 4/6/8Mb... A500 PLUS Cartoon Classics Pack... A2086 XT Bridgeboard A2286 AT Bridgeboard PRINTERS Citizen 120D+ . Citizen 120D+ Star LC-20 Star LC-20 Colour Star LC24-10 Star LC24-10 Star LC24-200 Colour Star LC24-200 Colour Star LC24-200 Colour Star XB24-200 24 pin Colour Star Aber-Printer 4 Star LaserPrinter 4 Postscript Okimate 20 ribbons/heads/paper £135.00 £195.00 £179.00 £219.00 ...£219.00 ...£269.00 ...£398.33 ...£797.83 ..£1086.88 ...PHONE Δ MONITORS £249 00 £189.00 **MICROBOTICS 68030 ACCELERATORS** VXL-30 25MHz Without/With 25MHz 68882 FPU VXL-30 40MHz Without/With 25MHz 68882 FPU .£269/£399.00 .£399/£539.00 **DISK DRIVES** Roclite Super Slim Amiga Ext. 3.5" A2000 Internal 3.5".....A500 Replacement Internal 3.5".... Golden Image Opto-Mechanical Mouse KCS PC Board for A500 Inc MSDOS 4.01 Roctec A500 512K RAM/Clock + Disable Sw & lead A500 Plus - 1Mb RAM Expansion Kickstart V1.3 ROM for A500/2000 Kickstart ROM Sharer 1Mb Fat Agnus 8372A. CIA Chip 8520 p&p £2 £59.95 Δ D&p £2 £199.00 ...p&p £2 .free p&p .free p&p .free p&p .free p&p .free p&p £29.95 £49.95 £29.00 £23.99 £55.00 £16.00

Bargain Buys for Amigas

Supra WordSync 2000 Drives

52Mb Quantum LPS 11mS with 64Kb Cache 105Mb Quantum LPS 11mS with 64Kb Cache

Amiga 500 Hard Drives

GVP Series II HD8+ 52Mb (11mS) £379 SupraDrive 500XP 52Mb (11mS) £329

(Both drives may be fitted with up to 8Mb RAM) ICD Internal 52Mb Quantum LPS £299 £459

ICD Internal 105Mb Quantum LPS (Replace df0. External drive becomes df0)

Interquad Multiscan Monitor £329

0.28mm Dot Pitch Max Res 1024x768 Ideal for New A500 PLUS (No F/Fix Regd) Commodore A2320 Display Enhancer £219

SupraRAM 500RX RAM for A500/A500+

4Mb £249 8Mb £429 (Provides Pass-Thru connector)

ALL PRICES INCLUDE 17.5% VAT CARRIAGE £5 (EXPRESS £10)
Prices subject to change without notice. E. & O. E.

Delta Pi Software Ltd

VISA

I

8 Ruswarp Lane, WHITBY, N. Yorks YO21 1ND TEL/FAX: 0947 600065 (9am - 7pm)



How to perfect your printing



"There's nothing more satisfying than seeing yourself in print. If you're new to printing don't miss our Preferences Guide. It's all you'll ever need to know."

Jeff Walker

here are times in the life of every serious Amiga owner when he feels like throwing all his computer kit through the window.

Like when the expensive program you've just bought keeps crashing and nobody can tell you why. Like when you put a data disk in a drive and the Amiga tells you it's not a DOS disk. Like when you put the carefully stored back-up of the data disk in the drive and the Amiga tells you that's not a DOS disk either.

And like when you buy yourself a shiny new printer, rush home, try to print something... and get three reams of garbage.

Printers are a problem. To start with there are several types. Most of us think of a printer as a smallish lump of plastic which drowns out the TV when working, but that's just the most common type of printer, properly known as 'impact dotmatrix'. You've probably heard of three other types of printer, laser, inkjet and bubblejet. But what about thermal printers and line printers? Or band printers?

There are probably 50 or so printer manufacturers worldwide, and most make scores of models, leaving us with a few thousand

From Preferences to printouts, Jeff Walker takes on the Herculean task of guiding the Amiga beginner through the hardcopy jungle

different printers to choose from, most of which are 'old' models inasmuch as they have been superseded by later and better versions which are almost, but not quite, the same.

It's certainly a jungle out there, but armed with at least a little knowledge it is actually a lot easier than it may at first seem to hack your way through the undergrowth.

PASS THE PORT

At the simplest level there are only two types of printer – those that plug into the serial port and those that plug into the parallel port.

The differences between the serial port and the parallel port are not complicated. Data sent down the serial port goes one 'bit' at a time. One ASCII character consists of eight bits – one 'byte' – so to print a letter A, for example, the eight bits which make up the ASCII code for that letter have to be sent one after the other – in single file, if you like.

If you could send all eight bits of a character at once, printing would be quicker, yes? Well this is what happens to data sent down the parallel port – all eight bits that make up the ASCII code travel together down eight separate but parallel lines, and all arrive at the printer at the same time.

Most printers these days have parallel interfaces, some have both parallel and serial (or the option to fit either), a few still have only serial interfaces.

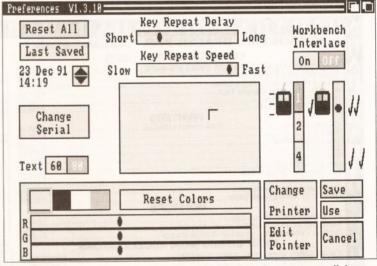
At the next level of understanding there are the different ways that printers actually make marks on the page.

Impact dot-matrix printers work by making little pins strike an inked ribbon, thus transferring a pattern of dots on to the paper on the other side of the ribbon. The cheapest type of impact dot-matrix printer has only 9 pins in its 'print head' and consequently the quality is not high because the characters it produces are made up of only a few quite large dots. The next step up is 18-pin printers which (obviously!) have more pins, and the pins are smaller meaning that the dots they produce

constructed from a matrix of dots, just like impact dot-matrix printers except that the dots are a lot smaller, which means that the characters are of a higher quality than impact dot-matrix, even though the claimed dots-per-inch (dpi) resolutions may be the same or similar.

Believe it or not, laser printers are also dot-matrix printers, for exactly the same reason that inkjets and bubblejets are. Laser printers use heat to glue extremely fine particles of 'toner' on to the paper, and because the toner isn't wet (like ink is) there is no chance of getting fuzzy output from the ink soaking into the paper and 'spreading'. You get very sharp edges with laser printers.

These three are the most popular types of printer. On the



The main Preferences screen of Workbench 1.3. From here you can click on 'Change Printer' and go on to make all the printer decisions you need

are smaller and so the characters they produce are of a higher quality.

Currently the most popular impact dot-matrix printers are the 24-pin variety, but there's at least one 50-pin impact dot-matrix printer available, the Mannesmann MT98, which manages somehow to emulate the Hewlett-Packard DeskJet Plus inkjet printer.

Inkjets and bubblejets use different methods to spray ink from a reservoir or cartridge on to the paper. Both are also dot-matrix printers because the characters they print are periphery, and becoming more popular in the professional world as prices drop, are thermal printers which require special (and expensive) heat-sensitive paper. These are mostly very high quality 300 dpi colour jobbies that are designed to be used with the Apple Macintosh, although most have parallel interfaces and can emulate Hewlett-Packard laser printers – and some have PostScript built-in – so we Amiga owners can use them too. (Prices range from about £300 for the very slow black-and-white Citizen

PN48, through about £7,000 for the NEC Colormate PS/80, right up to about £40,000 for the 40 pages-perminute Brother SL-40PC.)

WORDS AND PICTURES

Printers can print two types of things, graphics and text. The way in which printers print text is simpler to understand so we'll start with that.

To be able to print, printers have to speak a language. I don't mean English or French, I mean a language as in programming language.

A programming language is defined by its syntax and all the different keywords and data structures it uses; the language a printer speaks is defined by things called 'control codes'. It's these control codes which cause all the trouble. For instance, a control code that tells one model of printer to set the page length to a certain number of lines might tell another model of printer to set the character pitch to condensed. To get around this problem the Amiga uses programs called 'printer drivers'.

But we're running ahead of ourselves, let's learn to walk first...

The basis of all printer languages is ASCII – the American Standard Code for Information Interchange. There are 256 ASCII codes, numbered from 0 to 255. Every character you type at the keyboard has an ASCII code – A, for instance, has an ASCII code of 65, B is 66, C is 67. Lower case letters and punctuation marks all have ASCII codes too, as do some common foreign letters and some common symbols like @ and £. Even 'non-printable' things like carriage returns and backspace have ASCII codes.

When a printer is printing ASCII data – letters, numbers, punctuation, symbols, carriage returns and so on – it knows what to print because the software has sent the ASCII code for that character. But what if the software wants to tell the printer to switch to condensed characters? How does the printer know that the ASCII code the software has sent to it is a command to do something and not a character to print? This is where the 'escape' code comes in, which is normally written as ESC.

ESC has an ASCII value of 27 and when the printer receives this code it knows that the very next ASCII code it receives will be a command to do something. Depending on what that code is, there may very well be one or more codes following the command that are the 'parameters' to that command. The printer command ESC x, for instance, might mean 'print quality', but not until the printer receives a following 0 or 1 does it know whether it needs to switch into draft quality or letter quality.

So the full printer command to switch letter quality on might be written ESC x 1, and these three elements together comprise the printer 'control code' for Letter Quality ON.

That's how they are normally written, but another way is to use the ASCII codes for those characters – 27 120 49 means exactly the same

printers. For the sake of this example imagine that printer drivers haven't been invented yet.

OK, I've got an Epson LQ-500 printer and I want my letter to be printed out so that there are eight lines of text to every inch – ie 1/8th of an inch line spacing. So at the top of my document I insert the control code to make the printer do this. The

whatever ESC 0 means to it.

We need another standard. We need a set of codes that the printer driver (not the printer itself) understands, which can then be translated into whatever control codes are correct for the printer the driver is meant to work with.

That standard was invented by the American National Standards

WHAT ARE DIP SWITCHES?

Printers can be set up to work in many different ways. It is possible to arrange it so that each time you switch on the power your printer is ready to work in exactly the way you want it to. To do this you simply alter the settings of small switches known as DIP (Dual In-line Package) switches.

Every printer has a different number of DIP switches which are specific to that model of printer, so it is impossible to provide a fool-proof guide to what they mean. However there are a number of things for which most printers have DIP switches, and some of these are quite important.

Firstly there's the page length. One of the DIP switches will be used to tell the printer whether the page length is 11 inches or 12 inches. If this switch is left on the 11 inch setting and you use A4 sized paper (which is longer than 11 inches), the paper will always feed out when it reaches 11 inches, print the rest of the page on the next piece of paper, which is often only three or four blank lines, and then feed out again because there is a 'form feed' control code in the document at the end of the page. To the unknowing

user it would appear that the printer is feeding out an extra blank sheet after every printed page.

So find which DIP switch sets the default page length and switch it to the 12in setting. If you are using a cut sheet feeder (often abbreviated to CSF), check first to see if your printer has a DIP switch for A4 paper.

Another one to look out for is the Skip-over Perforation switch. If you are using fanfold paper and this is set to ON, then the printer will always provide a margin between the last printed line on one page and the first printed line on the next, usually about one inch.

If the first printed line on a sequence of pages is getting lower and lower on the page, turn the Skip-over Perforation switch OFF. (Some software will allow you to do this in a Print requester.)

Lastly there's the character set. If you are getting # instead of £ then it's likely that your printer is using the USA character set instead of the UK one. Check your printer manual and find which DIP switches have to be set to ON and OFF to specify the UK character set as default. Three or four DIP switches are normally employed for this purpose.

thing; 27 is the ASCII code for the escape code, 120 is the ASCII for the 'x' character and 49 is the ASCII for the '1' character. (Yet another way is to write the numbers in hexadecimal form instead of decimal, which would be 1B 78 31, but we won't confuse matters by going any further down this road.)

So, in general, printer control codes consist of the escape code, the printer command, and sometimes one or more parameters, which can be though of as 'data for the command' if you like.

I say 'in general' because there are a few control codes which don't need to be preceded by the escape code. The ASCII codes from 0 to 31 are 'non-printable' characters and, depending on your printer, some of these are employed to control certain things. Epson compatible printers, for example, can be switched into condensed printing mode by sending just the ASCII code 15, and every printer I know of recognises the ASCII code 12 as the command to advance to the top of the next page, known as a 'form feed'.

DRIVING FORCE

Before we get on to printer drivers, let's look at a real example of how the same sequence of ASCII codes can mean different things to different control code is ESC 0, or 27 48 in decimal. (Exactly *how* you insert control codes into documents, or whether you can, depends upon the specific software you are using.)

Brilliant! I printed it and it worked a treat.

Now I send the document to a friend because he wants to print it on his Okimate 20 colour printer. Only instead of getting eight lines to the inch the whole document is printed out with the default 1/6th of an inch line spacing in his printer's Data Processing quality (what the rest of the world calls 'draft' quality).

This is because to an Epson compatible printer the ESC 0 control code means change to 1/8th of an inch line spacing, while to the Okimate 20 printer ESC 0 means switch into Data Processing print quality.

With me so far? Good.

So let's invent the printer driver.... Ah, but hang on a moment, if the document is sending ESC 0 to the printer, how will the printer driver know whether we mean 1/8th line spacing or Data Processing quality, or whatever else ESC 0 may mean to any other printer?

It can't know. It doesn't matter what *you* mean it to do, if ESC 0 is sent to the printer, the printer will do

Institute (ANSI) and the Amiga's printer device (PRT:) recognises 77 of these ANSI commands.

Going back to our example, the ANSI command for 1/8th of an inch line spacing is ESC[0z. So if our document sends that command to the PRT: device, the printer driver will intercept it and understand that we want 1/8th of an inch line spacing and send the correct control code to the printer – an Epson LQ-500 driver would send ESC 0 to the printer, whereas an Okimate 20 driver would send ESC 8.

FINDING FAULT

There is one major fault in this system – if the Amiga's printer device doesn't recognise the ANSI code for what you want the printer to do, you can't do it.

Unless, that is, you bypass the printer driver and send specific printer control codes straight to the printer.

Now I've got a feeling I might have been going through this concept a little too quickly, so let's recap on the two ways that software can send data from the Amiga to the printer:

 It can do it 'by the book' – the software sends ANSI commands to the PRT: (printer) device, which are

continued on page 87

Preferences Guide

Here it is, the most comprehensive guide to Amiga printer preferences ever published...err...probably

Make no mistake – setting up your printer can be a frustrating experience. Unfortunately, the documentation that comes with your Amiga does little to alleviate the problems you are likely to come across. That's where *Amiga Shopper* comes in, of course.

This guide to the printer preferences screens for both Workbench 1.3 and 2.04 gives details and explains away the mystery of every single option available to you. More often than not, you'll find that your printing problems can be solved by choosing the correct printer driver and getting the right preferences settings.

Now read on, and find out exactly what each of those settings does...

CHANGE PRINTER

1. PARALLEL INTERFACE

Select this button if your printer has a parallel interface and is connected to the Amiga via a parallel cable to the parallel port.

2. SERIAL INTERFACE

Select this button if your printer has a serial interface and is connected to the Amiga via a serial cable to the serial port.

See also items 42-50 concerning the serial settings in the Change Serial requester.

NOTE: Workbench 2.0 users select parallel or serial printing by clicking on a single cycle gadget, as is the case with many of the options detailed in this article. In these cases, you will see several circled numbers clustered around the same screen gadget in the diagrams.

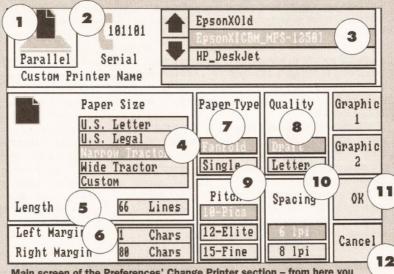
3. PRINTER TYPE

This is where you select the correct printer driver for your printer. The list that appears will be taken from the files inside the DEVS:printers directory. This directory is on the disk you booted from (usually your Workbench disk), unless you have reassigned the DEVS: logical device elsewhere.

The empty text gadget underneath the list of printer drivers, which in 1.3 Preferences is labelled Custom Printer Name, can be used to supply a path and filename to a printer driver which isn't kept in

DEVS:printers. For example, if you had all your printer drivers on a single disk called Drivers, you could click in the Custom Printer Name gadget, type Drivers:drivername, and Save that setting. After doing this,

paper you are using. This depends on what line spacing you have set (see 10). For the four preset sizes the length is 66 at six lines per inch (lpi) and 88 at eight lines per inch. For A4 paper it is 70 at 6 lpi and 93 at 8 lpi.



Main screen of the Preferences' Change Printer section – from here you can choose the correct printer driver

the first time you try to print something a System requester will pop up asking you to insert volume Drivers in any drive (assuming it isn't already inserted, of course) after which the printer driver called drivername will be loaded. Once loaded, the printer driver remains in memory until a re-boot, so you'll only need to insert the Drivers disk once.

In 2.0 Preferences the same thing can be achieved by typing a custom path and filename into the text gadget at the foot of the printer drivers file requester.

4. PAPER SIZE

There are four preset paper sizes under Workbench 1.3: US Letter (which measures 8.5 inches by 11 inches), US Legal (8.5in x 14in), Narrow Tractor (9.5in x 11in), and Wide Tractor (14.875in x 11in). The last two allow for an extra half inch either side of the paper to make up for the perforated strips of fanfold (or 'tractor fed') paper.

Two others are supplied with Workbench 2.0: DIN A4 (8.3in x 11.7in) and DIN A5 (5.8in x 8.3in).

5. LENGTH

This is where you enter how many lines of text will fit on to the size of

6. LEFT & RIGHT MARGIN

These settings specify how far from the left edge of the paper printing will begin, and how far from the right edge printing will stop.

These figures are specified in

greater than 98, at 15 cpi the maximum is 123.

7. PAPER TYPE

Select Fanfold if you are using continuous stationery: select single if you are using single sheets. Having said that, if your printer has a paper feed tray in which you can stack a pile of paper (like laser printers do), select Fanfold because in effect you are using continuous stationery as sheets of paper can be fed through automatically without your help.

8. QUALITY

For faster but lower quality printouts select Draft; for higher quality but slower printouts select Letter.

9. PITCH

Determines the width of the printed characters. 10-Pica (pronounced 'piker' not 'peeker') is 10 characters per inch; 12-Elite is 12 characters per inch.

10. SPACING

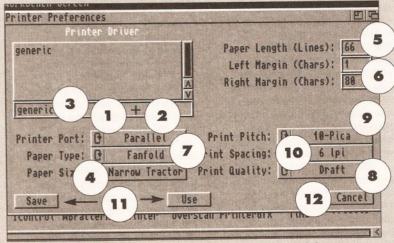
This determines how close together the printed lines of text are: 6 lpl is the normal setting; 8 lpl will get more lines on to a page (see 5).

NOTE: Some applications will use the Length (5), Margin (6), Pitch (9) and Spacing (10) settings to determine how large the paper is, rather than the Paper Size setting. Therefore, if printouts are coming out badly, check you have these preferences set up correctly.

11. OK

(SAVE/USE under Workbench 2)

Confirms changes you have made on this page and takes you back to the



The equivalent Preferences screen under the new Workbench 2.0

characters and the actual distances depend on the Pitch setting (see 9). At normal 10 characters per inch (cpi) printing the Right Margin setting for A4 paper should be no greater than 82, at 12 cpi it should be no first page of Preferences.

NOTE: Workbench 2 users have the choice of just using the changes for the rest of the session until the next reset or of saving them to the disk for future use.

12. CANCEL

Cancels any changes made then returns you to the first page of Preferences.

GRAPHIC 1

NOTE: With Workbench 2.0, this and the Graphic 2 screen have been replaced by the single PrinterGFX screen.

13 THRESHOLD

This is for black-and-white output only, no grey level shading to represent colours. The setting determines at what point on-screen dark colours will be printed as light grey levels, white will be printed as hlack

18. SHADE BLACK AND WHITE

Select this if you want black-andwhite printouts, where some colours print as black and some print as white, no in betweens (see 13).

19. SHADE GREY SCALE

Select this if you want the printer to represent on-screen colours as different levels of grey.

20. SHADE GREY SCALE 2

Select this only if you have an

22. OK (SAVE/USE)

Confirms any changes you have made since you opened this page and returns you to the Change Printer page.

23. CANCEL

Cancels any changes you have made since you opened this page, then returns you to the Change Printer page.

GRAPHIC 2

24. SMOOTHING

Preferences V1.3.10

27

Color Correct

Width Limit

inches

38

GB

Smoothing 24

OFF

If you set this to ON an attempt will be made to smooth diagonal lines.

dump should begin - a left-hand margin.

Switch Center ON if you want the dump to be centred between the left and right edges of the paper (doing so will override the Left Offset value).

26. DENSITY

Left Offset 25

Center ON

28

30

34

Dithering

Halftone

F-S

<- Limits

Bounded

Absolute

Pixels

Multiply

inches

Selects the graphics output density (also called dots per inch (dpi) resolution). The actual dpi values are determined by the printer driver. The lowest resolution is 1, the highest 7.

Some printers (and printer drivers) will have fewer than seven resolutions; laser printers, for example, typically have only four

31

29

33

35

37

Density

Scaling

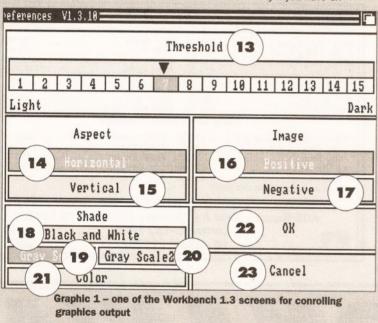
Integer

OK

Cance:

32

1 2 3 4 5 6



colours will be printed as solid black or solid white, depending on whether you have selected a Positive or Negative image. When the image is set to Positive, the lower the Threshold setting the lighter are the colours that are printed as black.

14. ASPECT HORIZONTAL

Select this if you want the top of the on-screen graphic to appear along the horizontal top of the paper, that is as it looks on screen - known as portrait.

15. ASPECT VERTICAL

Select this if you want the graphic to be printed sideways (aka landscape) so that the top of the graphic appears on the vertical side of the paper.

16. IMAGE POSITIVE - Select this if you want the graphic to be printed as it appears on the screen.

17. IMAGE NEGATIVE

Select this if you want the graphic to be reversed; on-screen black will be printed as white, light colours will be printed as dark grey levels,

A2024 monitor (or another 4 greyshades monitor) and want the graphic dump to appear exactly as it does on-screen in the same 4 grey shades grey as the monitor shows.

Height Limit 39 36 inches Graphic 2 - the second graphics control screen This is best used with programs that do graphic dumps of text (Notepad, Pen Pal, Wordworth, KindWords, et al). Output is twice as quick (and is, almost as good) with smoothing off.

resolutions and these will be on 4 (lowest), 5, 6 and 7 (highest). In these cases settings 1-3 will usually be the same resolution as setting 4.

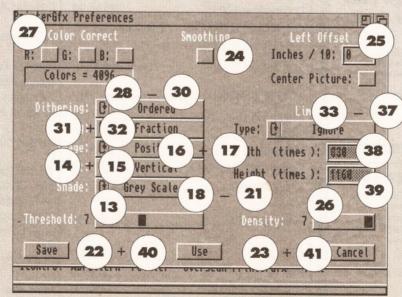
27. COLOR CORRECT

This is very complicated to explain, and very difficult to get right. Basically, this option attempts to match the colours which are produced by the colour printer to those colours on screen. Without colour correction the printer can print all 4,096 colours displayed by the Amiga, with RGB colour correction switched on the total number of printable colours is reduced to 3,172.

You will need to experiment with mixtures of the R. G. and B buttons on and off to see which setting is best for your particular colour printer.

28. DITHERING ORDERED

This should be used to give the best results if you are printing either Grey Scale (see item number 19) or Color (see 21) shades at a low resolution (see 26) of 150 dots per inch or below.



Under Workbench 2.0, both have been incorporated into a single screen

21. COLOR

Select this for colour output if you've a colour printer.

25 LEFT OFFSET

The distance in inches from the left edge of the paper that the graphic

BlitSoft

YBIL - THE *ULTIMATE* AMIGA UTILITY. Whole disk compressor - Save an entire disk as AmigaDOS files. retaining copy protection. Files can then be transferred to ANY media for safe keeping. Increase floppy capacity to 1.12 Megabytes of data by fomatting a standard DSDD disk. Non SYBIL users can still pead those diskel.

standard DSDD disk. Non SYBIL users can still read these disks!

AMAX-II patch - Allows Amiga drives to read and write MAC format. This is now compatible with ALL AMIGA systems.

Multi-DOS transfer program allows transfer of IBM, MAC, ATARI and AMIGA files to any DOS format.

Super-Card AMI style back-up system

- super-Card AMI style back-up system
- uses one or more drives. Unit
compensates for drive speed
incompatibilities, removing the
inconsistencies found in other devices.
- Simple to install - Hardware and Software.
ALL THIS FOR ONLY £89.00 INC. P+P!

Odds and Ends.

ROM Switcher: Keyboard/Mouse control Fit 1.3 and 2.0 ROMSOnly £29.95 Boot Drive Board: Boot from DFI and remove that annoying click......Only £29.95 SuperCard Ami II Utilities: Disk Analyser, Copier Construction Kit, Drive Alignment Speed Checker & MFM Editor ... Only £19.95 Super Tracker: Displays Disk Track/Side ..Onlu £34.95

AMI - BACK THE ULTIMATE HARD DISK BACK UP SYSTEM - £49.95

The NEW GENERATION in Hard Disk Back The NEW GENERALION IN HARD DISK BACK-Up systems is here! Includes SCHEDULING, IMAGE back-ups (AMAX or PC partitions), Back-Up to an AmigaDOS file, Back-Up to floppy, hard disk or SCSI tape drives, Perform complete, incremental or selective Back-Ups. This is the FASTEST for the Amiga. Many more features. SEE THE REVIEWS!

BLITSOFT. 6 DORNEY PLACE, BRADWELL COMMON, MILTON KEYNES, BUCKS. MK13 8EL. ENGLAND. TELEPHONE/FAX: (0908) 666265 - 24 HOURS

of Amiga utility products. SUPER CARD AMI II - USERS

Present their fine range

OLD AND NEW!!
The ORIGINAL and MOST POWERFUL hardware back-up device now comes with the brand new VERSION 3 SOFTWARE! the brand new <u>VEHSION 3 SOFTWARE</u>. This consists of improved performance and greatly enhanced parameter options. Beware of CLONE systems to appear recently. SUPERCARD AMI II is the ORIGINAL SUPPORTED SYSTEM with CONTINUOUSLY UPDATED SOFTWARE. Simply the BEST available

As **EXCLUSIVE** appointed distributors we offer:

FREE USER GROUP!! - TOTAL SUPPORT!!! AN ORIGINAL PRODUCT - SUPPLIED BY THE DESIGNERS OF THE SYSTEM

VERSIONS FOR ALL AMIGA SYSTEMS - 500/1000/2000/3000 (PLEASE STATE) REGULAR UPDATES FOR SOFTWARE (THAT'S WHY WE ARE AT VERSION 3!)

AMAZING NEW PRICE! ONLY £34.95 INC P+P! you are already a SUPERCARD AMI II owner, why not enhance your system to the new specification of <u>VERSION 3</u> SOFTWARE. It's comprehensive update yet! the

YOURS FOR ONLY £9.95 INC P+P!

MAVERICK V3

A totally new tool in the Amiga Archiving market. It's features include: For fast error free HyperCopy -

Back-Up Buddy - Fully supported.
Parameters - Custom routines regularly updated to keep up with software releases. Create and store custom

OverRide - A new tool that makes a program useable on a hard drive.

Inspector - An MFM track editor with whole track or data block modification macros for automation. ONLY £24.95


VISA



Each disk contains between 120 and 260 original, high quality, images for use with Amiga and and DTP programmes - Deluxe Paint, Pro Page, Word worth, Penpal, etc.

2. Castles, cottages and churches 5. Wild Animals 4. Signs and symbols

Inclusive of 1st class P&P. £6.99 each - Buy 3 or more for only £6 each



1, Pond View, Wootton, Ulceby, S.Humberside. DN39 6SF # 0469 588138 Orders normally dispatched within 48hrs or immediately after cheque clearance

AMIGA REPAIRS & SPARES

8371 ½ Meg Agnus £45.00 8372A 1 Meg Agnus £60.00 8375 2 Meg Agnus PHONE 5719 Gary £24.00 8364 Paula £40.00 8362 Denise £29.00 8373 Denise £39.00 8520 CIA £17.00	5721 Buster £16.00 ROM V1.2 £32.00 ROM V1.3 £32.00 ROM V2.04 PHONE 41256 Dram £3.00 414256 Dram £7.50 68000 MPV £24.00 M5M 6242 Clock £12.00
--	--

Many other parts available

warry other p	al is available
Cumana External Drive 3.5"	A500 Internal Drive £65.00 A500 PSU £50.00 Amiga Mouse £38.00 Boot Selector £20.00 ROM Selector £30.00

All prices include postage and packing. Fast Amiga repairs - Phone for details.

ACE Repairs, Dept AS, Outways Farm, Pelynt, Looe. Cornwall PL13 2NW



£250 00

VISA 暨 (0503) 220282

Commodore Amiga Plus **Cartoon Classics Pack**

3 Great Games Lemmings (Psygnosis' Smash Hit) The Simpsons versus the Space Mutants Captain Planet and the Planeteers

Also Deluxe Paint III (Electronic Arts Superb Art Package) Computer comes with 1mb chip Ram as standard

£359.99

Commodore Amiga 1500

1 Megabyte of memory, two 3.5" disk drives and the following software: Toki, ELF, Puzznic, Home Accounts and The Works (integrated word processor, spreadsheet and database)

£599.99

With Philips CM8833 Mk2 Colour Monitor

£829.99

MONITORS

Commodore 1084S	£259.99
Philips CM8833 Mk2 (inc. cable,	free copy
of F19 and one year on site	
maintenance)	£244.99

PRINTERS. (all printers include cable)

I Italia I Dieto. (an printers i	nordae cabre,
Citizen 120D+	£124.99
Citizen 124D	£189.99
Citizen Swift 9 Colour	
Citizen Swift 24E Colour	£289.99
Citizen Project	
Canon BJ10EX	£249.99
Star LC20	£149.99
Star LC200 colour	£229.99
Star LC24-200 mono	£259.99
Star LC24-200 colour	

ACCESSORIES

Cumana CAX354 External Disk Drive£59.	99
512K memory upgrade with clock£29	.99
Contriver Replacement Mouse£14 Naksha Mouse with Operation Stealth£26	.99 .99

Above for Amiga 1500/200£289.99 Dataflyer 500 fitted with 52Mb Hard Drive..£299.99

GVP Series II 52mb Hard Drive.....£379.99

VXL030 25MHz Accelerator Board for Amiga 500, 1500 & 2000£259.99 VXL030 40MHz Accelerator Board for Amiga....POA Maths-Processor (FPU) upgrades and up to 8Mb of 32 bit memory also available for VXL030.

KCS PC Emulator.....£224.99

Many other products available. Please phone for a price on your specific requirement.

All prices include 17.5% VAT and **Next Day Delivery** on Hardware



TECHNOMANIA, VISA 13 WELLBURN STREET DUNDEE, TAYSIDE DD2 2RR.

FAX: 0382 400444 PHONE: 0382 22323

Please allow five working days for cheque clearance. Prices are subject to change without prior notice. Orders received by 3pm despatched same day.

29. DITHERING HALFTONE

Gives the best results if you are printing Grey Scale (see 19) or Color (see 21) shades at a high resolution (see 26) of 150 dpi or above.

30. DITHERING F-S

F-S stands for Floyd-Steinberg. This dithering method distributes the dots randomly, the advantage of this being that it is no longer possible to identify any one pattern in the finished picture. It gives the best results if you are printing Grey Scale (see 19) or Color (see 21) shades at a low resolution (see 26) of 150 dpi or below. F-S dithering takes twice as long as the other two methods and cannot be used in conjunction with Smoothing (see 24).

31. SCALING FRACTION

Normal scaling is performed useful for pictures with lots of shading.

32. SCALING INTEGER

If this is activated every pixel on the screen is guaranteed to appear as an even number of dots on the printout in both the X (horizontal) and Y (vertical) directions. For example, if the graphic is 320 by 256, the printed picture will be 320, 640 or 960 dots wide (and so on); the height will be 256, 512 or 768 dots (and so on). This option is best when a picture contains lots of thin vertical and horizontal lines, like a grid.

33. LIMITS IGNORE

With this the picture's printed size is determined by the size requested by the application, bounded horizontally by (Right Margin - Left Margin + 1) / Pitch (see 6 and 9), and bounded vertically by Length / Spacing (see 5 and 10).

34. LIMITS BOUNDED

With this selected the printed picture's size is bounded by Width Limit and Height Limit (see 38 and 39). The picture is printed as large as possible within these limits, the correct aspect ratio of height to width being maintained.

35. LIMITS ABSOLUTE

With this selected the printed picture's size is no longer bounded. Instead it will be printed the absolute size specified by Width Limit and Height Limit (see 38 and 39). This completely overrides the aspect ratio so can result in distorted looking pictures.

36. LIMITS PIXELS

With this selected the Width Limit and Height Limit figures (see 38 and

39) are interpreted as pixels instead of tenths of an inch. Apart from this the same rules as for Absolute apply (see 35).

37. LIMITS MULTIPLY

With this the Width Limit and Height Limit figures (see 38 and 39) are used to multiply the picture's width and height. For example, if you specified a Width Limit of 2 and a Height Limit of 4, the printed picture would be twice the picture's width and four times the height, in pixels.

43. BUFFER SIZE

highest.

correct for your printer.

The number of bits sent along the

serial cable each second. Click on

the up and down arrows to change

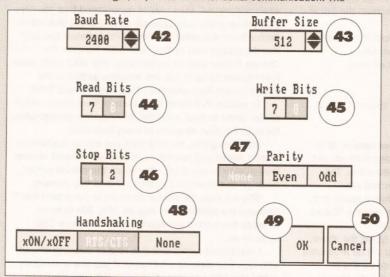
the setting. Most serial printers are

capable of communicating at

several baud rates - choose the

42. BAUD RATE

An area of memory set aside for serial communication. The



Setting the parameters for the serial port under Workbench 1.3 – only needed

The same rules as for Absolute. Integer Scaling (32) works well with this option.

38. WIDTH LIMIT

Limits the width of a printed picture in tenths of an inch (see 34 and 35), pixels (36) or a multiplication factor (37).

39. HEIGHT LIMIT

Limits the height of a picture in tenths of an inch (see 34 and 35). pixels (36) or a multiplication factor (37). When the Width Limit is specified and the Height Limit is at zero, the picture keeps its correct aspect ratio in Absolute, Pixels and Multiply mode.

40. OK (SAVE/USE)

Confirms any changes you have made on this page and returns you to the Change Printer page.

41. CANCEL

Cancels any changes you have made on this page and then returns you to the Change Printer page.

CHANGE SERIAL

Change these settings if you have chosen Serial (see 2) on the Change Printer page. You'll need to work in conjunction with your manual to ensure that these settings are

printer sends the data to the buffer, when the buffer becomes full the data is sent to the printer. As data leaves the buffer, so

for both.

Under Workbench 2.0, only one value is given for both.

NOTE: The Read Bits and Write Bits are normally referred to in printer manuals as one thing called Data Bits. If the manual says 8 data bits then set Read and Write Bits to 8.

46. STOP BITS

The number of bits that are added to the end of each character to mark where it ends. It is most commonly set to 1. Some printers, however, require a Start Bit as well as a Stop Bit. If this is the case with your printer, set Stop Bits to 2.

47. PARITY

This is a data checking method which is used to reduce transmission errors. Most commonly set to None.

48. HANDSHAKING

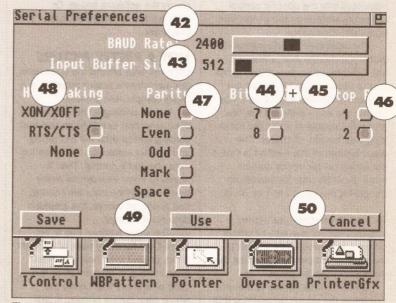
The method used to control the flow of information through the serial port. xON/xOFF is the most common method. If your manual doesn't mention handshaking, select None.

49. OK (SAVE/USE)

Confirms any changes you have made on this page and returns you to the first Preferences page or, in the case of Workbench 2, it returns you to the initial Preferences window.

50. CANCEL

Cancels any changes you've made since you opened this page,



The equivalent screen under the new Workbench 2.0

more data is sent to it by the computer, until all the data has been sent. The larger the buffer, the faster the printout.

44. READ BITS AND WRITE BITS

The number of bits expected for reception and transmission of each character. Most commonly set to 8

then returns you to the main Preferences screen.

FINAL NOTE

Remember that you need to select Save on the first Preferences page if you want the changes you have made on any or all of the other Preferences pages to be permanent.

HOW TO INSTALL A PRINTER DRIVER...

rinter drivers are best copied into the 'devs/printers' directory on the disk you boot from (your 'boot' disk, usually Workbench) that means into a directory called 'printers' which is inside a directory called 'devs'.

Normally at startup the devs directory on the disk you boot from is assigned the logical name DEVS:, so if you see DEVS: mentioned below you know it means the devs directory on the disk you booted from, which is normally your Workbench disk.

For the purposes of this example we'll go through the steps required to copy the EpsonQ driver from the Extras disk on to your Workbench disk.

- 1. Boot from Workbench. Leave your boot (Workbench) disk in the drive, it needs to be write-enabled.
- 2 Open a Shell (double click on the Shell icon).
- 3. At the prompt type:

Copy "Extras 1.3:devs/printers/EpsonQ" TO → DEVS:printers

It doesn't matter if you type it all in upper case or all in lower case, or mixed (as above). But make sure you put spaces only where they appear in the above line. The double quotes are needed before Extras and after EpsonQ because the name of the disk has a space in it. (If you've renamed your Extras disk then replace "Extras 1.3" with whatever you've called your disk.)

4 Press the Return or Enter key after typing the above. If you have only one floppy drive you will be requested

to swap disks at certain points; simply do as you are asked. If the driver won't copy because the Workbench disk is full, you will have to delete something from that Workbench disk (eg tools in the Utilities drawer will do).

This kind of file management is much easier to do with a 'directory utility'. Speak to your local PD library about this. There are lots of them to choose from, the

most popular is called SID.

5. After you have copied the driver on to your boot disk you need to run the Printer program in the Prefs drawer on the Workbench disk. After double clicking the Printer icon you will go to the Change Printer page of Preferences and you will see a list of drivers at top-right of the screen. Use the mouse and the arrow buttons to highlight the new driver, then click on the SAVE button. That's it.

If you boot from many different disks and want to ensure that the same (and correct) printer driver is used when printing out, then I would recommend that you copy your printer driver (say EpsonQ) on to a blank disk called PrinterDriver and enter the string "PrinterDriver:EpsonQ" into the gadget next to Custom Printer Name in the Change Printer page of Preferences. (For WB2 Prefs enter PrinterDriver:EpsonQ into the filename gadget in the printer drivers file requester.) Then click OK and SAVE.

To ensure that every disk you boot from knows which printer driver to load, copy the DEVS:system.configuration file in to the devs directory of every boot disk.

After doing this, the first time you ask an application to print something you will be requested to insert volume PrinterDriver in any drive, after which the named printer driver (in this example EpsonQ) will load into memory.

Why not copy the printer driver on to every boot disk? Because the printer driver may be 10k, 20k or more, whereas the system.configuration file is a mere 200 bytes or so.

I mentioned earlier that this kind of messing around with files and disks is a lot easier if you use a 'directory utility' like SID. I cannot emphasise this enough. If you don't already own one, I strongly recommend you acquire such a program. If you want the absolute best, there is a commercial one called Directory Opus which costs about £40. You can get it from Checkmate Digital ☎ 071 923 0658. Believe me, it will transform your life.

interpreted by the printer driver and translated into the specific control codes understood by the printer that works with that driver.

The advantage of this method is that if you change your printer you only need to load a new printer driver for the document to be printed out on your new printer exactly as it was on your old one - provided the new printer is capable of doing the same things as the old, of course. The disadvantage of this method is that if the Amiga printer device doesn't know the ANSI code for something the printer can do, it can't be done.

It can 'break the rules' - the software has its own type of printer driver(s) and sends data directly to the printer, completely bypassing the Preferences printer driver.

The advantage of this is that you can make the printer do anything it is capable of doing by sending 'raw' printer-specific control codes. The disadvantage is that if you change your printer you may have to change all the codes in your document(s) to the equivalent for the new printer.

To find out which method your software employs, and to what extent it can control printers, you will need to read the manual that comes

with the software. Or, failing that, phone the software house. Or write a letter to Amiga Shopper - In that order.

NOT A PRETTY PICTURE

Let's not beat around the bush here, the way printers output graphics is a highly complicated process.

Before printing a line of graphics the printer first needs to be told that some graphics data will be coming and at what resolution that graphics data should be printed. Then it needs to know exactly how many bytes of graphics data are coming, and finally, of course, the graphics data must be sent.

The same process has to be carried out for every pass of the print head, or until the whole page has been built-up in its memory in the case of printers that create the whole page before printing it, like laser printers. This is why it takes longer to output graphics dumps than text.

Because of all the different dotsper-inch resolutions in the different types of printers, there are many control codes that tell the printer that graphics data is coming and switch it into the correct resolution.

The printer is much more

sensitive to these codes than to control codes that deal with text styles. Often you'll find that an Amiga printer driver will work fine when printing text, but ask it to dump a graphic and you get wonderful flashing lights on the printer control panel, multiple warning beeps, and garbage. Either that or nothing at all and a crash.

The garbage or crash is caused by an incompatibility between the printer driver and the printer. Don't fall into the mistake of blaming the software, the printer driver or the printer. Each of them is doing its job correctly. The software passes the codes and the graphics data to the printer driver; the printer driver sends to the printer the correct control codes for the printer it was written to work with; the printer receives the codes and carries out the actions those control codes mean to it.

SWEET NOTHINGS

A control code that means 'there is graphics data coming' to one printer might mean nothing to another. So it does nothing and then treats the following bytes of graphics data as ASCII data, resulting in weird characters all over the place. If the graphics data that is being treated

as ASCII data contains the value 27, then the printer will read this as the escape code and the following value as a command. That's why the lights flash and the beeper beeps, because the command to do those things is being received.

The answer is to use a correct Amiga driver for your printer. This, as many of you will have discovered, is easier said than done.

THE GREAT PD SCAM

Now, there is a PD program out there called Printer Driver Generator. Let me warn you that this piece of software is only slightly more useful for creating printer drivers than a stick of Blackpool rock would be. Despite the assurances you will get from the PD libraries, Printer Driver Generator cannot be used to create a proper driver for your printer because it knows nothing at all about graphics. On top of this it only produces Workbench 1.2 compatible drivers. In short, it is useless so please don't waste your money.

There's another PD scam you ought to be warned about, the Printer Driver disks that many libraries advertise. I've seen quite a few of these and they are all 90 per cent full of renamed Extras drivers; in other words they are mostly selling you the Commodore drivers that come on the Extras disk, renaming them (for example) from EpsonX to Citizen_120D or EpsonQ to Star_LC24 and so on and so forth.

Nevertheless, PD libraries (and bulletin boards if you have a modem) are your only source of new printer drivers because none are developed commercially. Why not? Because writing a printer driver is about as interesting as watching grass grow and takes a lot more time, effort and testing than you can imagine. It simply isn't commercially feasible.

AND FINALLY

I'm an avid collector of Amiga printer drivers so it's worth a letter to me at Amiga Shopper if you can't find a library with a driver for your printer.

It has been impossible for me to cover every aspect of printers in this article, nor has it been possible to go into any great depth. If enough letters come in, the editor may allow me to expand on this in a future issue. I'd recommend a book for further info-rmation, but I can't because the only one I can find is Printers Inside and Out by Abacus, and it isn't very good.

What I do recommend is that you get out your printer manual, your Amiga manual with all the ANSI codes in, the manual of the program you are using to print with... and then experiment until your head hurts.

There is no gain without pain. You better believe it! AS

SPECIAL OFFER

QUANTUM

HARD DISK DRIVES

52MB	IDE	64K	Cache	£155
105MB	IDE	64K	Cache	£265

52MB	SCSI	64K	Cache	£170
105MB	SCSI	64K	Cache	£285

UPGRADE KITS AVAILABLE FOR PC's AMIGA's and ATARI

0800 220912

Prices exclude VAT and Delivery Allow up to 28 days for delivery. E & OE







983 551496 Monday to Saturday



Structured Clip Art38.54	
DUST COVERS Deluxe Buff	
Amiga 500 Deluxe7.99 Monitors 1084S/88339.87	
Monitors 1084S/88339.87 EDUCATION Distant Supe 4 59.69	
EDUCATION	
Distant Suns 4	
Mega Maths A Level24.44	
Micro English (GCSE)23.97	
Micro French (GCSE)23.97	
Micro French (GCSE)23.97 Micro Maths (GCSE)23.97	
My Paint 224.91	
Primary Maths24.44	
EDITORS	
CygnusEd Pro 259.69	
GRAPHICS	
Animation Studio79.90	
Art Department Pro 2 149.93	
Animation Studio	
Deluxe Paint 349.82	
Deluxe Paint 464.86	
Deluxe Video 3 69 56	
Digi Paint 3	
FantaVision35.72	
Imagine 3D Modelling 169 67	
Naksha Scanner 109 98	
Pixmate 39 95	
Real 3D 1.3 119.85	
Pixmate	
Scene Generator	
Scenery Animator *69 56	
Sculpt Animate 4D 2Mh 337 23	
Sharp Colour Scanner599.72	
Vista Pro 3Mb79.90	
HARDWARE	
1Mb A500 Plus RAM 49.82 2.0 ECS ROM Chip *34.78 2.0 ECS Denise Chip *39.95 3.5" External Drive 59.69	
2.0 ECS ROM Chip *34 78	
2.0 ECS Denise Chip*39.95	
3.5" External Drive 59.69	
3.5" Int A2000 Drive59.69 512K A500 RAM/Clock29.61	
512K A500 RAM/Clock 29 61	
A590 20Mb Hard Drive. 286.23	
A590 20Mb Hard Drive. 286.23 A590 With 2Mb RAM349.68	
Amiga SparesPhone	
Amiga 500 only 299 86	
Amiga 500P only329.94	
Amiga 500P only329.94 Amiga 500P CC Bundle 379.76	
Amiga 1500/1 Drive449 79	
Amiga 1500/2 Drives499.61	
Amiga 1500 & S/W579.98	I
Amiga 1500 Mon & S/W820 55	
Amiga 3000 16/40 1999.85 Citizen 124D 24 Pin 189.88	
Citizen 124D 24 Pin189.88	
Fatter Agnus	
GVP 24 Bit Gfx card 1599.88	
GVP 68030 22MHz	
1-13Mb	
GVP 80286/16MHz PC*289.99	
GVP A500 105Mb 0-8Mb559.77	

1	GVP A2000 2-8Mb RAM.169.67	S
	GVP XC SCSI Exp. Case189.88 Naksha Mouse & Game29.61	A
9	Naksha Mouse & Game 29.61	P
7	Quantum 52Mb SCSI HD199.75	S
	RAM SiMM's For GVP's 34.78	U
į	SCSI HD Case & PSU 109.98	Α
1	SupraRAM A500 1-8Mb 139.59	В
	SupraRAM A500 0.5-8Mb129.72	В
	INTEGRATED PACKAGES	В
,	Appetizer30.55	C
	Graphics Starter Kit56.40	D
	Office By Gold Disk89.77	D
,	The Works Platinum69.56	G
e	MULTIMEDIA	G
	AmigaVision (CBM)95.88 Hyperbook49.82	M
	Hyperbook	P
	PROGRAMMING	Q
	AMOS Compiler24.91	Q
	AMOS Creator34.78	S
	ARexx	٧
	CPD (5 disks) 9.87	В
	Devpac 2 Assembler 43.71	D
	Devpac 3 Assembler*59.69	H
	GFA Basic Compiler23.97	H
	GFA Basic Interp39.95	R
	Hisoft Bas. Compiler 57 81	R
	Hisoft Bas. Compiler57.81 Hisoft Pascal*89.77	S
	Lattice C 5.1159.80	S
	Pascal PD2.82	Vi
	RIBBONS	Vi
	6 CBM MPS123025.38	Vi
	6 CBM MPS150031.02	Vi
	3 CBM MPS1500 Colour.36.66	W
	SOUND Also see Hardware	E
	Audiomaster 3 s/w39.95	Fi
	Bars & Pipes Pro219.96	Ki
	Deluxe Music54.99	Pe
	GVP D. Sound Studio *59.69	Pe
	MIDI Master Interface29.61	Pr
	MIDI Plug Interface25.38	Pr
	Music X Junior66.27	Qu
	Sonix 249.82	Tr
	Sound Enhancer*34.95	W
	Soundmaster Bundle109.98	W
	Sound Trap 3 Sampler 30.55	W
	Stereo Master34.78	
	510.00 master 54.76	

SPREADSHEETS	7
Advantage 69.56	6
Advantage69.50 Professional Calc*Quen	V
Superplan	ź
UTILITIES	
Ami-Back SCSI Backup 49.83	2
B.A.D. Optimiser 34 78	R
BBC Emulator35.72	2
Byte 'N' Back 19.7/	1
CrossDOS Transfer24.91	1
CrossDOS Transfer24.91 Directory Opus	2
Doctor Ami 40 89	9
GB Route Planner 33.84	1
GB Route Plus 64 86	2
Mayis Beacon Typing 27.73	3
Mavis Beacon Typing27.73 Personal Fonts Maker49.82	5
Quarterback HD Backup 39 95	5
Quarterback Tools59.69 SaxonScript Prof94.94	á
SaxonScript Prof. *94 94	1
VIDEO Also see Hardware	
Broadcast Titler 184 01	
Digi View Gold 4109.98	1
Hitachi Camera/Lone 204 45	
Home Titler34.78 Rendale 8802 Genlock189.88	1
Rendale 8802 Genlock, 189 88	1
RocGon Gonlock 00.00	
Scala 500 *79 90	,
Scala 500*79.90 ShowMaker Gold Disk.*229.83	
Video Ease Titler 37 60	1
Video Outline Fonts*59.80 Vidi Complete Solution 159.80	
Vidi Complete Solution, 159 80	
Vidi Take 2 Animator*89 77	
WORDPROCESSORS	
Excellence 269.56 Final Copy Outlines*79.90	
Final Copy Outlines *79.90	
Kindwords 236.66	
PenPal 1 3 50 60	
Personal Write*29.61 Protext 5.5	
Protext 5.5 101 99	
ProWrite 3.?99.64	
QuickWrite39.95	
Scribble Platinum42.77	
TransWrite 32 90	
Wordperfect189.88	
Wordworth 87 89	1
" = new or down in price	1
Please check availability	1
	1

Compater Care (South)



495-499 Oxford Road, Reading Berks.RG3 1HQ. © (0734) 393615 Fax No. (0734) 574650

Commodore Amiga 500, 1 Megabyte upgrade.

Days of Thunder, DPaintII, Fantavision & Shadow of the BeastII, Also supplied with Dust cover & mouse mat

Our Price £339.99 inc. VAT while stocks last

Commodore Amiga 500 Plus, Cartoon Classics Pack, with

Lemmings, DPaintIII, The Simpsons and Captain Planet. Runs Workbench 2 and comes with 1Mb as standard.

Our Price £349.99 inc. VAT

Commodore Amiga A1500, including 1084s Monitor, DPaintIII, Games Pack, Home Accounts, Platinum Works, mouse mat Our Price £799.99 inc. VAT

CDTV including Lemmings, Hutchinson's Encyclopaedia and Welcome disk Now Only £499.99 inc. VAT

Printers

Citizen 120D+ 9 pin dot matrix	£144.99
Citizen Swift9 Colour 9 pin dot matrix	£199.99
Citizen Swift24e Colour 24 pin dot matrix	£299.99
Star LC200 Colour 9 pin dot matrix	£199.99
Star LC24-200 Colour 24 pin dot matrix	£275.00
Panasonic 1123 Good budget 24 pin printer	£199.99
Panasonic 1124i Fast High quality 24 pin printer	£259.99
Other Peripherals	
Microbotics 8up Board with 2meg Ram suitable A1500	£199.00
1/2 meg upgrades for A500 with clock & battery	£39.99
52Mb Quantum Pro Hard Drive for A500 or Plus	£349.99
Philips CM8833 MkII Colour monitor	£219.99
Sharp JX100 18bit colour Scanner with software	£599.00
Scala 2, Art Dept Pro 2, Pro Page 2, DPaintIV and many of and hardware items are available from a vast range of storage.	other utilities

Please call for details

Please add £10 Carriage for next working day delivery. Callers welcome at our large showrooms.

Specification & prices subject to change without prior notification.



"Boot disks can often be the source of much aggravation. Here's a simple and effective guide to making them without fuss."

Mark Smiddy

The bright screen cast eerie shadows across the room. The disk snapped home with a satisfying thunk and the drive spun into action.

"Amiga Workbench Disk release 1.3." Said the screen, "My first Notepad disk."

Then... "Unknown command: NotePad."

The Hacker cursed.

reating an efficient boot disk is an Orwellian nightmare. But it need not be all that difficult if you follow a few simple guidelines – precisely what this feature is about.

Boot disks come in a variety of flavours. The table shown on page 92 divides this into eight levels of increasing complexity and one glance at it will tell you why things tend to get so apparently tricky. In practice it is rarely necessary to create a boot disk from scratch since you already have one that just needs a few modifications – Workbench!

SIMPLE BOOT DISKS

The most logical way to create a boot disk is to custom build a disk which will automatically start applications from a special Workbench drawer. Amiga Shopper's sister magazine, Amiga Format carried one of my special script programs (MakeAuto) in issue 20 which was designed for absolute beginners who had yet to master things like DIR and CD. It was less than perfect in some areas and in this feature I will tackle the problem directly.

This example applies to all releases of Workbench from 1.3 onwards. Although the Workbench already has an auto start drawer (WBStartup) it does not work correctly for applications which

Cracking the Shell

What makes a boot disk bootable? How can Workbench start an application? It's easier than you think. Mark Smiddy tells all...

don't exit quickly. This makes it unsuitable for things like EMacs and lconEd for instance.

1. Boot your Workbench disk, make a copy of the Empty drawer and rename it Auto. (Those users equipped with Workbench 2 should use the New Drawer function to do this.)

2a. If you have Workbench 1.3, open a Shell and enter:

1>ED S:Startup-sequence

2b. If you have Workbench 2.04, open a Shell and enter:

1>ED S:User-Startup

3a. Workbench 1.3 users should move the cursor to the line where EndCLI >NIL: appears, press Return to open a blank line and move the cursor into it. Now enter the lines shown in Listing 1.

3b. Workbench 2.04 users have it easier. You might find a message saying "Creating new file". This is quite normal because the user startup is reserved for user functions and prevents you accidentally making a hash of the main Startup-sequence script.

Enter the lines as shown in Listing 2.

4. Now drag one or more applications (tools) to the Auto drawer and reboot the machine. Typical examples are Clock and NotePad (on 1.3).

This patch only works on "tools". If you are unsure what an icon is, select it and choose Info from the menu.

The icon's type must be a tool otherwise it will not work. (The Shell's icon for instance is a Project.)

The advantage of this system is that you can change which items boot automatically on startup by moving them between drawers. The disadvantage is that some programs work differently when started from the CLI and they might not work quite as you expect them to!

HOW IT WORKS: LISTING 1

- 1. Checks for the Auto drawer required by the patch. If it is missing, execution passes to step 6 and allows the startup to continue as normal. This enables you to modify one Startup-sequence and copy it to different disks without having to create an Auto drawer on every one.
- 2. This creates a script (T:AutoTemp) using LIST's LFORMAT argument. Typically it will look something like this if the Clock and NotePad tools were placed in the Auto drawer:

;SYS:Auto/ Echo "Executing: .info" RUN <NIL: >NIL: J SYS:Auto/.info

continued on page 92

LISTING 1 · LISTING 1 · LISTING 1

The Auto patch for Workbench 1.3

- 1. IF exists SYS:Auto
- 2. LIST >T:AutoTemp SYS:Auto LFORMAT ";%s*nEcho *"Executing: | %s*" *nRUN <NIL: >NIL: %S%S"
- ECHO >T:Strip "0(F/.info/;d;)"
- 4. EDIT T: AutoTemp TO T: RunIt WITH T: Strip ver=nil:
- 5. RUN >NIL: EXECUTE T:RunIt
- 6. EndIF

BEGINNERS

What is a boot disk?

Any disk you can use to start the machine after switch on or reset is a boot disk. The most common example is the Workbench disk which boots Workbench. Most games are started automatically from special boot disks.

Why do I need a boot disk?

It is more convenient and cheaper to start a micro from a disk than it is by plugging in a variety of cartridges. Boot disks give developers complete control over the software and hardware with the minimum of fuss and guarantee the environment remains constant.

What is a Startup-sequence?

Essentially it's a simple program (more accurately called a script) built from AmigaDOS commands which tailors the machine to a specific application, say

BEGINNERS

Workbench. The Startup-

sequence, which lives in the S (or scripts) directory is always run automatically from a valid AmigaDOS boot disk.

Does every boot disk have a Startup-sequence?

No. Startup-sequence scripts are only found on AmigaDOS boot disks.

Special boot disks used mainly by games also have special 'boot loaders'. These tiny programs are started by the machine automatically and are designed to load and run the main program without needing to resort to AmigaDOS.

Will an AmigaDOS boot disk work without a Startup-sequence?

Yes – after a fashion, but it won't be much use. In practice, all boot disks should have a Startupsequence.



RAM expansions made for the older A500 will not work with the new A500 Plus if they are populated to more than 512k. Phoenix have developed a range of RAM expansion units specifically for the new A500 Plus.

WHY DO YOU NEED PHOENIX RAM EXPANSIONS?

Phoenix RAM Modules can expand your chip RAM up to 2Mb using the trap door expansion port.

The A500 Plus can only be expanded to 2 Mb of chip RAM using the trap door expansion port.

Chip Ram is required to unleash the full graphics capabilities of the Amiga 500 Plus

Phoenix Ram expansion modules are built to the highest possible standards in the U.K.

Each unit is individually inspected and tested before release.

Phoenix 1 Mb RAM modules come in either 512K, 1Mb or unpopulated configurations.

All Phoenix product is backed by a full 2 year replacement guarantee.



EXPAND

your **GAMIGA A500 Plus**

with the

A500 Plus 1Mb RAM modules

The Phoenix 1mb RAM expansion is available either unpopulated, populated to 512K or fully populated to 1Mb. All boards use industry standard 256 by 4 DRAMs. The Phoenix Ram will fit simply into the trap door expansion port without any modification and **Will Not** invalidate your warranty.

Unpopulated only £19.99

512K populated only £34.99

1Mb fully populated only £49.99



Kickstart ROM 1.3/2.04 sharer,

Because some older Games and Business software will not run on the new Kickstart 2.04 ROM Phoenix have designed a sharer for both ROM chip sets.

Switchable between 1.3 and 2.04 you can get all the benefits of the latest A500 <u>Plus</u> without the drawback of losing some of your



Kickstart ROM 1.3/2.04 sharer only £24.99 (ROM chip not included)

Kickstart ROM 1.3 chip only £29.99

Kickstart ROM 2.04 chip only £39.99

Order Hotline

NOW IN STOCK

TEL. 0532 311932

FCC Distribution, Unit 8, Armley, Park Court, Stanningley Road, Leeds LS12 2AE Tel (0532) 311932 Fax 637689

Phoenix products are solely distributed in the UK by FCC Distribution Ltd.
TRADE ENQUIRIES WELCOME









continued from page 90

; SYS: Auto/ Echo "Executing: → Clock.info" RUN <NIL: >NIL: → SYS: Auto/Clock.info ;SYS:Auto/ Echo "Executing: → NotePad.info" RUN <NIL: >NIL: → SYS: Auto/NotePad.info ; SYS: Auto/ Echo "Executing: Clock" RUN <NIL: >NIL: → SYS: Auto/Clock ;SYS:Auto/ Echo "Executing: NotePad" RUN <NIL: >NIL: → SYS: Auto/NotePad

3. Creates a macro (T:Strip) for the EDIT command. There isn't room here to describe EDIT, but this macro will force EDIT to search for and delete any lines containing the string ".info". Here is how it breaks down:

O(...) - Forces a group of EDIT commands to operate until the input file is exhausted. (Under automatic control EDIT does not display warning condition when this happens).

f/.info/ - Find. Used in this way, EDIT stops at any line containing the string ".info".

;d; - Deletes the current line. Delete is surrounded by semi-colons (;) to separate it from the search string and the closing bracket of the command group.

4. Creates the final script (T:RunIt) by removing any lines containing the substring ".info". The new script will typically look something like this:

> :SYS:Auto/ :SYS:Auto/ ;SYS:Auto/ ;SYS:Auto/ Echo "Executing: Clock" RUN <NIL: >NIL: SYS:Auto/Clock :SYS:Auto/ Echo "Executing: NotePad"

RUN <NIL: >NIL: → SYS:Auto/NotePad

As you can see, this script only attempts to RUN tools. The original MakeAuto program tried to run everything - icons and all, and this slowed things down.

Redirection to and from NIL: (<NIL: >NIL:) is used to stop any tools getting a "lock" on the CLI window, thus allowing it to close.

You should note here that it's quite possible to remove the remarks (;SYS:Auto/) but doing so is rather pointless and would take

more time than it would save.

Level Requires

Level 1+

C directory

Level 2+

Level 3+

L directory

Level 4+

Level 5+

directory

Level 6+

Level 7+

S directory

LIBS directory

DEVS directory

System directory

Libraries, handlers,

DEVS/printers directory

device drivers and

system software

printer driver(s)

DEVS/keymaps

keymap file(s)

Prefs directory

Preferences tool

Startup-sequence

System-configuration

1

2

3

5

6

7

8

A valid bootblock

5. Executes the script. The reason for using RUN might not be clear to you, but in some releases **EXECUTE** complains about the lack of a .KEY statement, This fixes that problem at the expense of an extra [CLI 2] message during startup.

6. The tag for the IF statement in line 1.

HOW IT WORKS: LISTING 2

This works in just the same way as Listing 1. with the exception that the script is created without the dot-info files. This is afforded by the new "~" (NOT) wildcard modifier which stops the dot-info files being included here.

BETTER BOOT DISKS

This system is all fine and nice because it's automatic, but the one big disadvantage is that you have no control over the program's automatic parameters. Many Workbench-based programs support

parameters passed in the Tooltypes array and this is completely ignored by the auto system described above.

In order to compensate for this, it is normal practice to support the Tooltypes arguments with similar ones accessible from AmigaDOS. In fact, some programs offer more options from the Shell than they do from Workbench. Whichever way you choose, all auto-starting

continued on page 94

Notes

Drops you into an AmigaDOS CLI with the default Preferences (60 columns), blue screen etc). No commands are available unless they are accessed from a different disk (or held in RO<M on AmigaDOS 2.04). Only the ROM resident libraries are available. Keymap setting defaults to US.

AmigaDOS commands are available. Preferences set to ROM defaults. Workbench can be started manually but formatting will not be possible.

As level 2, but the preferences settings will be correct.

Enough to start the machine and use AmigaDOS under CLI. (The Shell cannot be used unless the NEWCON: device is explicitly mounted.) Format and Diskcopy are available. Many applications can be launched manually.

Printing can now take place from the default printer. (That's the one set in preferences' System-configuration file.)

Keymap can be set manually using SYS:SYSTEM/SETMAP < keymap >. Only applies to new Shell or CLI windows.

The preferences settings can be altered using: SYS:Prefs/Preferences.

General purpose boot disks start here! Applications can be launched during boot.

LISTING 2 · LISTING 2 · LISTING 2

The Auto patch for Workbench 2.04

IF exists SYS: Auto LIST >T:AutoTemp SYS:Auto/~(#?.info) LFORMAT ";%s*nEcho J *"Executing: %s*" *nRUN <NIL: >NIL: %S%S" RUN EXECUTE T: AutoTemp EndIF

JARGON BUSTING . JARGON BUSTING

AmigaDOS - The Amiga's disk or device operating system. AmigaDOS the collective term used to describe a set of commands entered by name through a command line interpreter (the CLI) or the Shell - an improved version of the CLI.

NIL - A dummy device. As far as AmigaDOS is concerned, NIL is just another device - a disk drive, printer, whatever; it neither knows nor cares. NIL is all things to all men - it behaves as every command expects it to, but doesn't actually do anything. If a


command sends output to it, the output is thrown away; if a command tries to get input from it, it gets nothing. This is much more useful than it sounds.

Redirection - The action of sending a command's output (display) or input to another device. Typically redirection will go to files (for creating scripts); to the printer (for printing); or to the NIL: device to prevent them displaying anything. Redirection from NIL: is used to stop some commands holding the initial CLI window open.

EXPAND YOUR AMIGA QUALITY PRODUCTS at affordable prices

at affordable prices W.T.S. ELECTRONICS LTD





A500 PRO-RAM BOARD 1/2 MEG UPGRADE

- Latest design incorporates chipmem option at no extra cost
- Increases computer memory from 1/2 Megabyte to 1 Megabyte
- Allows all 1 Megabyte software to run
- Direct replacement for Commodore A501, 16 Chip Technology for complete compatibility.

£25.00 without clock £28.00 with clock

SUPRA RANGE

the most cost effective, highest quality, technologically advanced products available 🛠



500RX 1Mb - 8Mb MEMORY EXPANSION

- Simply plugs into the side port of the Amiga 500
- Auto configures to work in conjunction with computer memory
- Easily expandable from 1Mb 8Mb using latest Zip chips
- Proclaimed as being the best expansion available
- This neat robust unit is set to revolutionise the market.

500RX 1Mb£149.00 500RX 4Mb£273.00 500RX 2Mb£189.00 500RX 8Mb£423.00


SUPRA MODEMS



- 100% Hayes compatible
- Tone Pulse auto dial/answer
- RS232 Interface
- Internal diagnostics
- Programmable number storage

Supra	2400	£1	19.00
Supra	2400 +	£1	74.00
Supra	9600	£4	99.00

A2000 MEMORY UPGRADES



2Mb ...£179.00 4Mb ...£289.00

0Mb ...£119.00

8Mb...£409.00

GVP 52Mb HARD DISK CARD 1-8Mb EXPANDABLE MEMORY.....£299.00



CUMANA 3.5" EXTERNAL **DISK DRIVE**

- High quality
- High specification
- Anti click
- Long moulded cable

A500 Internal replacement drive	£59.00
8372 Fatter Agnus Chip (allows Chipmem feature)	£52.00
1.3 Kickstart Chip	



Allow addition of many peripherals without damage to computer or power supply

Switch mode design

British Made All prices include P&P & VAT A Please add £5.00 if you require 24 hour courier to your door or parcel post will be used A 12 month warranty

W.T.S. ELECTRONICS LTD, Chaul End Lane, Luton, Beds. Tel: 0582 491949

continued from page 92

Workbench programs must be run from Startup-sequence, so let's examine that first of all.

SYNCHRONOUS COMMANDS

The Startup-sequence is a script which runs in an initial CLI window as the machine boots. This might seem a little obvious, but it is important that you don't freeze the CLI by any action you might take – such as directly launching a program. Try the following (all of the Amiga's responses are shown in bold – you do not need to type these parts).

Open a new Shell and start another new shell like this:

1>NEWSHELL

In the new Shell window (it's process 2 here) enter:

2>Clock

When the clock program appears, click in the Shell window again and enter:

2>ENDCLI

Nothing happens because the Shell is still running the clock program in process slot 1.

You are able to confirm this by returning to the original Shell and entering:

1>Status

Process 1: Loaded as command: Status Process 2: Loaded as command: Clock

Now stop the clock program (click in its close box) and the second Shell goes away. This is called "synchronous" processing. Only one program is active in a Shell window at any time. This method is not usually suitable for Startup-sequences.

ASYNCHRONOUS COMMANDS

The synchronous method is doomed to failure, so what about Asynchronous commands started using RUN? Let's see.

Make sure you have two Shell windows open and enter the following in one:

2>RUN Clock
[CLI 3]
2>ENDCLI
CLI process 2 ending

This seems strange. Even though the ENDCLI command has executed the Shell window remains open. It will

SMIDDY'S RED HOT TIP

Editing your Startup-sequence can be a real chore because every time you want to make a change you have to enter:

1>ED S:Startup-sequence

or, if you are editing from another disk, say drive 0:

1>ED DF0:S/Startup-sequence

This is very prone to typing errors, so here are a couple of ALIASes to add to your Shell-Startup file:

ALIAS EDS ED S:Startup-sequence ALIAS EDX ED DF[]:S/Startup-sequence

To edit the current Startup-sequence (the one of the disk you have most recently booted from, just enter:

1>EDS

or, .to edit the Startup-sequence on the disk in DFO: (say) enter this instead:

1>EDX 0

You only have to enter the number of the drives you want to access – the alias does the rest. Easy huh?

stay open until you close the CLOCK program.

Although the Amiga is multitasking, the CLOCK program has its little claws firmly stuck in the Shell's output handle and isn't about to let go. Check this with STATUS:

1>Status

Process 1: Loaded as command: Status Process 3: Loaded as command: Clock

Do you notice ttat there is no sign of CLI process 2 any more? Even so, its window remains open. This is a deliberate feature of asynchronous processing because it enables runlaunched commands (CLOCK in this case) to display output in a CLI window if they need be. Note that this technique is not suitable for Startup-sequences because the CLI window will not close at the end of the script.

Now we get to the good bit. A modified version of the command given to start an asynchronous process can be used to produce a complete background process. As it happens this is just the effect we require.

As before, start a couple of Shells and enter this in the second:

2>RUN >NIL: Clock
2>ENDCLI
CLI process 2 ending

This time, the second Shell window

does disappear – even though the clock program is running – and you don't need STATUS to tell you that. However, you should notice the [CLI nn] message does not appear.

You can check which slot CLOCK is running in and confirm CLI slot 2 is free like this:

1>Status

Process 1: Loaded as command: Status Process 3: Loaded as command: Clock

This technique will be suitable for most programs and can in fact be used to launch just about anything in the background during startup, and the CLI window will close correctly too.

It should be noted that very few programs (and my own *Sleepy* is a prime culprit) will stolidly hang on to the input handle even if they don't need it. This can be fixed by adding input redirection from NIL: like this:

2>RUN <NIL: >NIL: → Sleepy eggy1 eggy2

This technique is used in the Simple boot disk example above to make sure that the initial CLI window always closes.

You should use this with some care because a few compiled programs try to write to the NIL: device and cause the machine to visit the guru land.

WATCH MY BACK

Using NIL in this way gives rise to a useful little ALIAS. Called BAK, this simple command adds functionality to all machines because it allows you to run any command completely in the background and prevent it getting locks on your Shell windows. Add this to your Shell-startup file:

ALIAS BAK RUN <NIL: >NIL:

Once defined the new alias is a breeze to use, you just enter it instead of RUN, viz:

1>BAK Clock

YOUR TIME'S UP

All this theory and experiment is no good without a good solid practical example, so here's one. In the simple example outlined at the beginning of this feature I suggested using the Clock in the Auto folder. However, this only brings up an analogue clock which isn't really much use for general purpose Workbench disks. Having the time tucked away at the top of the Workbench might be though.

To achieve this, just add this line to your Startup-sequence between LOADWB and ENDCLI, or to the end of User-startup if you are using Workbench 2.04:

RUN <NIL: >NIL: CLOCK J DIGITAL2=300,0 24Hour J Seconds

If you are feeling particularly frivolous, you might want to try it this way instead:

RUN <NIL: >NIL: CLOCK → ANALOG=0,0,640,256 Seconds

COMING VERY SOON

Next month, I will be delving even deeper into the actual contents of a boot disk and taking you step-by-step through the commands which are necessary to create one from scratch.

GOTTA PROBLEM?

If you get stuck with AmigaDOS or there is anything specific you would like to see covered here, drop a line detailing your conundrum to: Mark Smiddy, Amiga Shopper, 30 Monmouth St, Bath BA1 2BW.

Sorry no personal correspondence can be entered into. You can EMail me on CIX @ 'SMIDOID'.



YOU'LL NEVER KNOW UNTIL YOU TRY.

Tel. 0803 666003

Attention Amiga A500 Owners

As every Amiga A500 owner knows, to back-up software from one disk to another is not the easiest of things to do. Unless you have the right utility.

The trouble is finding one for the right money.

Well you just have. It's called 'Blit-a-copy'.
'Blit-a-copy' is a software and hardware-based intelligent back-up system manufactured and distributed under license here in the UK by Media Direct.

And, at just £34.95 inc VAT, it's being sold at a price that no-one can reproduce!

Alternatively, purchase the Cumana CAX354 external drive together with Blit-a-copy for a combined price of £87.95

Trade enquiries welcome.

Please add £3.35 post and packing or £6.95 for a two day delivery service or £9.00 for a 24hour service.

Media Direct Computer Supplies Limited does not condone or encourage the reproduction of copyrighted software.

MEDIA

Media Direct Computer Supplies Limited, Unit 3, Railway Enterprise Centre, Shelton New Road, Stoke-on-Trent ST4 7SH Tel: 0782 208228 Fax: 0782 281506 **New CD ROM Drive for your** A500/A500 Plus with 2 Free CD's ONLY £299.00



DIAMOND TV Monitor The best available £249 INC VAT! OR ONLY £229 when purchased with a computer!













Powerplay, RVF Honda, Shufflepuck Cafe, Soccer, Tower Of Babel, Dungeon Quest, Emotion, Speedball II, Shadow Of The Beast II, Carv Up, Corporation, Xenon II, Back To The Future II, Cadaver, Line Of Fire, Teenage Mutant Ninja Turtles, ST. Dragon, Gazza II, Gunship, Judge Dredd, Man United, Netherworld, Predator II, Double Dragon II, Toyota Celica GT Rally, Rick Dangerous II, Ultimate Golf.

> ONLY £375.00 INC VAT Or with 8833 Mk II Monitor

ONLY £599 INC VAT

Personal Callers ONLY Not Available for Mail Order





HI FANS! I GET A LOTOF

LETTERS NOT ONLY SAYING

WELL, FAIR ENOUGH ... THE BRILLIANT PRICES ARE DOWN TO ME ... BUT REMEMBER, GREAT PRICES ARE NOTHING WITHOUT GREAT SERVICE ...)





SPECIAL MAN, WHOSE JOB IT

IS TO MAKE SURE THAT EVERY



P/X Your old 500 for a new Amiga 1500 for only £379.95



ROCTEC Slimline External Drive For The AMIGA ONLY £49.95

CAPTAIN DIAMOND'S 500 EXTRAS PAGE

ALL PRICES INCLUDE VAT

ROCTEC PRODUCTS

Hard Drive For A500. simply the best in our opinion

External hard drive with streamline plastic casing for perfect fit to A500. Autoboot + Autoconfig with Kickstart 1.3 and above. Supports up to 2 IDE Hard Drives + 7 SCSI Drives or devices with the SCSI External Port. Expandable to 8Mb SIMMs memory with 2Mb, 4Mb increments. External power adaptor unit included. Games Switch to disable HDD and memory or disable HDD only for full games compatibiliy. Quiet + reliable operation with cooling fan. User friendly installation + easy upgrade.

ROCHARD HARD DRIVES FOR YOUR AMIGA

0Mb Rochard IDE Card 0k	£199	
0Mb Rochard IDE Card 2Mb	£249	
0Mb Rochard IDE Card 4Mb	£299	
0Mb Rochard IDE Card 6Mb	£349	
0Mb Rochard IDE Card 8Mb	£399	
52Mb Quantum Hard Disk 0k	£349	
52Mb Quantum Hard Disk 2Mb	£399	
52Mb Quantum Hard Disk 4Mb	£449	
52Mb Quantum Hard Disk 6Mb	£499	
52Mb Quantum Hard Disk 8Mb	£549	
105Mb Quantum Hard Disk 0k	£449	
105Mb Quantum Hard Disk 2Mb	£499	
105Mb Quantum Hard Disk 4Mb	£549	
105Mb Quantum Hard Disk 6Mb	£599	
105Mb Quantum Hard Disk 8Mb	£649	

All Rochard drives and controller cards come with a 2 year warranty

GENLOCKS

EXTERNAL FLOPPY ROCTEC DISK DRIVES

UltraSlim Roclite £54.95
Slimline Roctec £49.95
CDTV DRIVE £64.95
AMIGA internal floppy £39.95

GVP SERIES 2 HARD DISKS

52Mb ONLY £369.00
105Mb ONLY £529.00
Perfectly matched in colour + style to the AMIGA

500p. 11ms access drive. 1" high drive by Quantum. Room for up to 8Mb of RAM expansion. Cut Off switch for games Expansion 'Mini Slot'. External SCSI port Dedicated PSU and fan. 2 years free warranty. Add £65.00 per extra 2Mb RAM

52Mb	Ok	£369.00
	2Mb	£434.00
	4Mb	£499.00
	6Mb	£564.00
	8Mb	£629.00
105Mb	Ok	£529.00
	2Mb	£594.00
	4Mb	£659.00
107	6Mb	£724.00
	8Mb	£789.00



MONITORS

High Res 14" colour £349 High Res 21" colour £1599
Microway Flicker Fixer £149 CBM Flicker Fixer £199
PHILIPS 8833 MkII colour monitor
+F19 promo and free lead & Dust cover only £229

PUBLIC ANNOUNCEMENT

Did you get F19 with your 8833 MkII monitor this Christmas? If not, you may have got an imported monitor, which does not conform to the U.K. electrical safety standards. Captain DIAMOND, in his enormous generosity, advises you to take back your monitor to the unscrupulous dealer who grey imported it and either insist on a safe model or come to a retail Diamond store, with a photocopy of your original purchase and until Feb 29th 1992 we will let you have a genuine U.K. monitor with F19 for the same price -

because we love our customers!

WE GET HUNDREDS OF LETTERS LIKE THIS ONE FROM MR GIBSON FROM WINCHESTER: "I WOULD LIKE TO TAKE THIS OPPORTUNITY TO THANK YOU FOR YOUR EXCELLENT SERVICE! AND PRICES!"



DIAMOND COMPUTERS
WILL NEVER SACRIFICE
GOOD SERVICE FOR PRICE.
WE NEVER FORGET: IT'S
YOU, THE CUSTOMER, WHO
PAYS THE WAGES. ANYWAY
MUST DASH...





ALL OUR PRICES INCLUDE VAT



CAPTAIN DIAMOND'S 500's SPECIAL PAGE

IVS TRUMPCARDS

ONLY £79.95

The IVS Trumpcard is the top selling SCSI hard drive controller. Representing the latest in technology directly from the USA, it is the only controller to support IBM, Amiga and Apple MAC partitions on one hard disk. This allows you to run software for the three main hardware platforms on one machine. Only one computer can do this

HARD DISK DRIVES

Faster Drives forLlower Prices

QUANTUM IDE SCSI 52Mb £169.95 £179.95 105Mb £269.95 £279.95

2 Year Warranty

SYQUEST

removeable cartridge drive

44Mb 28ms £299.00

TRUMPCARD FOR ABOVE add £69.95

CAPTAIN'S CHIP SHOP

2.0 ROM ROM Sharer	99 99 4.99 59.95 4.95 9.99
POM Charar	9.99
£2	J.A. 4.99

These prices do not include fitting; however if you don't want to fit them yourself then this can be performed by one of our Qualified Engineers at any of our branches.

SPARES AND REPAIR

Internal A500 Disk Drive £41.95 Fatter Agnus £74.95 fitted by one of our qualified engineers C.I.A. chips £14.95. A500 fixed repair cost £44.95

DOT MATRIX PRINTERS

STAR LC 20	£124.95	ZA 200 COLOUR	£299.95
CITIZEN 124D	£179.95	ZA 250 COL	£379.95
STAR LC 24/10	£179.95	NEW SP2400 SEIKOSHA	£129.95
STAR LC 200	£173.90	PANASONIC KXP 1123	£159.95
STAR LC 24/200 COL	£269.95	OKI 380	£199.95
SWIFT 9 COLOUR	£179.95	SWIFT 9X	£259.95
SWIFT 9	£169.95	SWIFT 24X	£379.95
NEW SWIFT 24E COL	£269.95	NEW SWIFT 224	£229.00
XB 24 - 200 COL	£379.95	NEW SWIFT 224 colour	£239.95
XB 24 - 250 COL	£469.95		

INK JET PRINTERS

HP PAINTJET	£529.95	CANON BJ10EX	£229.95
HP DESKJET	£349.95	CITIZEN PN48	£269.95
HP DESKJET COLOUR	£579.95	STAR SJ48	£229.95

LASER PRINTERS

OKI 400	£569.95
HP III P	£784.95
Toner if purchesed with above 1 only	£59.95
OKI LASER 800 0.5MB	£999.95
OKI LASER 800 Dual Bin 0.5MB	£1199.95
OKI LASER 830 Postscript 2MB	£1099.95
OKI LASER 840 Postscript 2MB	£1399.95

DATA/PRINTER ETC CABLES

Parallel Printer Leads		Monitor Cables	
1.8M Printer Cable	£9.95	AMIGA > CBM 1084/S	€9.95
2.0M Printer Cable	£11.95	AMIGA > Philips 8833 MK I	£14.95
3.0M Printer Cable	£14.95	AMIGA > Philips 8833 MK II	£9.95
5.0M Printer Cable	£19.95	AMIGA > MULTISYNC	£9.95
10M Printer Cable	£29.95	AMIGA > TV	£14.95
Centronics to Centronics		Please state TV make & model	
cable for data boxes etc	£9.95	*	

PRINTER PAPER

High Quality Micro Perforated 60 gsm 1000 sheets of tractor feed £9.95 90 gsm 1000 sheets of tractor feed £14.95

PRINTER RIBBONS & ACCESSORIES

Unlike some of our competitors, DIAMOND guarantee that all our ribbons and accessories are genuine manufacturer's products and not out of some dreary, inferior Taiwanese sweat shop. We could import that sort of pile of poo, but then you'd only bring it back as unsatisfactory and we'd spend all our time burning it. So we might as well just sell the best and be done with it. It's cheaper in the long run to use the appropriate tool for the job. Write to Capt. DIAMOND at Southampton and tell him what you think about it!

PRINTER	PRINTER	BLACK	BLACK	COLOUR	COLOUR
MODEL	TYPE	RIBBON	RIBBON 6 PAK	RIBBON	RIBBON 6 PAR
CITIZEN 120D+	BLACK	£4.95	£24.95	-	-
CITIZEN 124	BLACK	£4.95	£24.95	-	
CITIZEN SWIFT 9	BLACK/COL	£4.95	£24.95	£16.95	£99.95
SWIFT 24/24E/224	BLACK/COL	£4.95	£24.95	£16.95	£99.95
STAR LC10/20	BLACK/COL	£4.95	£24.95	£6.90	£36.5
STAR LC200	BLACK/COL	£6.95 zx9	£36.95 zx9	£12.95 zxect.	£69.95 zxecL
STAR LC24/200	BLACK/COL	£8.95 z24	£49.95 z24	£14.95 z24CL	£74.95 Z24CL
STAR XB RANGE	BLACK/COL	£8.95 z24	£49.95 z24	£14.95 z24CL	£74.95 z24CL

CITIZEN PRINTER ACCESSORIES		SWIFT 24 printer stand	£24.95	XB24/200 colour printer 128k Centronics buffer	£89.95
124D 32k buffer	£13.95	SWIFT 24X automatic sheet feeder	£139.95	XB24/200 colour printer auto sheet feeder	£114.95
124D semi auto sheet feeder	£39.95	SWIFT 24 X printer stand	£34.95	XB24/200 colour printer dual bin sheet feeder	£429.95
124D automatic sheet feeder	£79.95			XB24/250 colour printer pull tractor	£34.95
124D printer stand	£24.95	STAR PRINTER ACCESSORIES		XB24/250 colour printer 128k Centronics buffer	£89.95
SWIFT 9 semi auto sheet feeder	£39.95	LC20 mono printer auto sheet feeder	£74.95	XB24/250 colour printer auto sheet feeder	£174.95
SWIFT 9 automatic sheet feeder	£79.95	LC24 mono printer 32k buffer	£67.95	XB24/250 colour printer dual bin sheet feeder	£469.95
SWIFT 9 printer stand	£24.95	LC24/10 mono printer auto sheet feeder	£74.95		Accepted to
SWIFT 9X printer stand	£34.95	LC200 colour printer auto sheet feeder	£74.95	HEWLETT PACKARD PAINTJET ACCESSORIES	
SWIFT 9X automatic sheet feeder	£139.95	LC24/200 mono printer 32k buffer	£34.95	Black ink cartridges	£25.95
SWIFT 24 32k buffer	£13.95	LC24/200 mono printer auto sheet feeder	£74.95	Colour ink cartridges	£31.49
SWIFT 24 semi auto sheet feeder	£39.95	LC24/200 colour printer 32k buffer	£34.95	Transparency paper 50 sheet pack	£52.95

XB24/200 colour printer pull tractor

SWAP IT FOR ONLY £379.95

CAPTAIN DIAMOND'S 1500 & 3000 CENTRE

ALL PRICES INCLUDE VAT

AMIGA 1500							
Specials							
A1500 GVP 52Mb							
+ 8833 Mk II Monitor							
A1500 GVP 105Mb							
+ 8833 Mk II Monitor							

AMIGA 1500	0Mb	P/X	2Mb	P/X	4Mb	P/X	6Mb	P/X	8Mb	P/X
Specials										
A1500 GVP 52Mb	£839	€669	2899	£729	£959	£789	£1019	£849	£1079	2909
+ 8833 Mk II Monitor	£1039	€869	£1099	£929	£1159	6863	£1219	£1049	£1279	£1109
A1500 GVP 105Mb	€978	8082	£1038	2868	£1098	£928	£1158	£988	£1218	£1048
+ 8833 Mk II Monitor	£1178	£1008	£1238	£1068	£1298	£1128	£1358	21188	£1418	£1248
all MK II Monitors come with F19 promotion			PX= Part	Exchan	ge From	Amiga 5	00 to Am	iga 1500)	

AMIGA 3000

The NEW Commodore AMIGA 3000

25Mhz processor,100Mb hard disk, 4Mb Fast RAM, 2Mb Chip RAM, + SCALA + Deluxe Paint IV

£3295.00 INC VAT

AMIGA 1500 SPECIAL PROMOTION Comprising RHE NEW AMIGA 1500 PACK

Amiga 1500 52Mb 9ms access hard disk driven by the NEXUS SCSI hard disk controller with 2Mb of RAM which can be expanded in 2mb steps up to a maximum of 8Mb. The NEXUS also comes with a suite of storage software utilities: Flashback, Powerbench, SmartCache, Spoolit, DiskSurgeon, InstantFormat, MemoryDoctor. Utilities to enhance the control of your SCSI hard

ALL DIAMOND 1500'S COME WITH NEW WORKBENCH 2.04

Software with the machine comprises DeluxePaint III, The Works, Home Accounts, 3 Games (Puzznic, Toki and Elf), and a book entitled "Get The Most Out Of Your AMIGA".

> Or with 8833 MKII Monitor + F19 Promotion Or with Multisync Monitor and CBM Video Card (Flicker Fixer)

ONLY £899 ONLY £1099 ONLY £1349

PROGRESSIVE PERIPHERALS

68040 Board for your A1500/2000 50 MHz Clock speed

> OMb RAM £1499 4Mb RAM £1599 8Mb RAM £1699

FUSION 40 68040 The Leader In Accelerator Cards with 4Mb on board RAM £1299

GVP PRODUCTS FOR THE AMIGA 1500 &2000

22MHz **ACCELERATOR**

22MHz 68030 CPU 68662 22MHz maths co-pro 1Mb 32-bit RAM installed Expands to 13Mb 32-bit RAM. 32 bit SCSI HD onboard controller

upgrades for the Amiga. It is supplied with 1Mb 32-bit RAM, upgradeable to 13Mb 32-bit RAM. This card runs approximately 7 times faster

ONLY 2585

33MHz ACCELERATOR

33MHz 68030 CPU 68882 33MHz maths co-pro 4Mb 32-bit RAM Installed

supplied with 4mb of 32-bit RAM installed along with a 68882 maths co-processor Runs approximately 11.5 times faster than a standard Amiga 1500/2000.

ONLY 21289

50MHz ACCELERATOR

68882 50MHz maths co-pro 4Mb 32-bit RAM installed Expands to 32Mb 32-bit

IMPACT II HC8

Wide range of drive sizes 52Mb and 105Mb options Sockets for 8Mb RAM Uses easy to install SIMMs Supports virtually any SCSI device.

HD8+ hard drive, but for the Amiga 1500 and 2000 models. It features the same

52Mb version £295

105Mb version £425

150Mb STREAMER

Over 6Mb per min, backup TapeStore software Mounts in the 5.25" drive bay Optional external casing includes 1 DC150

media back-up tape streamer device for the standard Solvin Deckup speeds in excess of 6Mb per minute; the GVP WT150 is a fast and efficient back-up nind for serious users. The WT150 tape streamer requires SCSI interface such is Impact II ONLYE739

IMPACT VISION 24

768x580 PAL resolution Supports composite video, S-VHS and RGB

Broadcast quality genlock Software included

Profesional Video Adapter. It features 16 million colours, built-in genlock, flicker fixer, frame buffer, frame grabber and digital keyer. Supplied with Caligari 3D modelling and rendering software, Scala IV24 video titling software, plus Macro Paint

ONLY £1785

SUPRA 8Mb BOARD FOR 1500/2000

Bareboard €89

> Add £69 for 2Mb Add £138 for 4Mb Add £207 for 6Mb

> £275 for 8Mb Add

CAPTAIN DIAMOND 3000 "BASHER" PACK

The New Commodore Amiga A1500 with twin 3.5" floppy drives, Multisync Colour Monitor. CBM Flicker Fixer (video card), 68030 33MHz Processor, 105Mb hard drive with 4Mb RAM and s/w, Deluxe Paint III.

The Works, Home Accounts + 3 Games Puzznic, Toki and Elf.

ONLY £2595 INC VAT


NEXUS BOARD

Bareboard 0Mb HD 0k RAM ONLY £149

Prices for Nexus Board options

0Mb 2Mb 4Mb 6Mb 8Mb No HD £149 £199 £249 £299 £349 52Mb HD £299 £349 £399 £449 £499 105MbHD£399 £449 £499 £549 £599 DIAMOND HIGH QUALITY DISKS
WE SELL IN EXCESS OF 1 MILLION A YEAR
1-50 £0.40 EACH
50-100 £0.39 EACH
100-200 £0.38 EACH
500+ £0.37 EACH

WE CAN ACHIEVE THIS INCREDIBLY LOW PRICE THROUGH BULK BUYING FROM SONY AND OTHER TOP MANUFACTURERS OF HIGH QUALITY DISKS!



OVER 100,000 SATISFIED CUSTOMERS EVERY YEAR!

You've seen the rest now meet the best!

THE CAPTAIN DIAMOND PRICE SAVERS CLUB

ALL PRICES INCLUDE VAT

DIAMOND TOP TEN TITLES

1 Populous II £19.49, 2 WWF Wrestle Mania £16.89, 3 Birds Of Prey £22.74, 4 Robocop 3 £16.89, 5 Lotus Turbo Challenge £16.89, 6 Robocod £16.89, 7 Jimmy White's Snooker £19.49, 8 Heimdall £22.74, 9 Another World £16.89, 10 The Godfather £20.14

DIAMOND FAMOUS £5 BARGAINS

Predator 2, Shadow Of The Beast II, Back To The Future 3, St. Dragon, Line of Fire, Teenage Mutant Turtles, Final Battle, Netherworlds, Datastorm, Grand Monster Slam, Kid Gloves, RVF Honda, Shufflepuck Cafe, Soccer, Tower Of Babel, Dungeon Quest, Emotion, Powerplay, Speedball II, Teenage Mutant Ninja Turtles, Carv-Up, Corporation, Xenon II, Cadaver, St. Dragon, Gazza II, Gunship, Judge Dredd, Man United, Toyota Celica GT Rally, Double Dragon II, Rick Dangerous II, Ultimate Golf.

DIAMOND NEW RELEASE TITLES

DIA	TIMOTAL	NEW HELE	ASE	1111
4D BOXING	£16.89	GAME PACK III	£32.49	RBI 2
7 COLOURS A10 TANK KILLER ENH	£12.99	GATEWAY FRONTIER	£20.14	REAL
A10 TANK KILLER ENH	£22.74	GAUNTLET III	£16.89	REDI
ACTION PACK	£17.54	GODFATHER	£20.14	RISE
AD & D ACTION COMP	£19.50	GOLDRUSH COLLECTION	£16.89	ROBO
ADDICTED TO FUN	£12.99	GAUNTLET III GODFATHER GOLDRUSH COLLECTION GRAND PRIX GRANDSTAND GUY SPY HAND OF ST JAMES HANNA BARBA COLL HARD NOVA HARLEQUIN HEIMDELL HEROQUEST WITCHLORD	£22.74	ROBO
AGONY	£16.89	GRANDSTAND	£19.49	ROBO
AIR COMBAT ACES	£20.14	GUY SPY	£19.49	ROLL
AIR SEA LAND	£22.74	HAND OF ST JAMES	£19.49	ROUN
AIR SEA SUPREMACY	£20.14	HANNA BARBA COLL	£12.99	RULE
AIR SUPPLY ALIEN BREED ALIEN STORM ALTERED DESTINY ANOTHER WORLD BARBARIEN II BATTLE ISLE BEAST BUSTERS	£12.99	HARD NOVA	£16.89	SCEN
ALIEN STORM	£16.24	HARLEQUIN	£16.89	SECO
ALTERED DECTINY	£16.89	HEIMDELL	£22.74	SEXY
ANOTHER WORLD	£19.49	HEROQUEST WITCHLORD HOME ALONE	£9.74	SHAD
BARRADIEN II	210.89	HOME ALONE		SHAN
DANDANIEN II	210.89	HUDSON HAWK INT CHAMP ATHLETICS INT SPORTS CHALLENGE	£16.89	SHOE
BEAST DISTERS	016 90	INT CHAMP ATHLETICS	£16.89	SILLY
BIG BUSINESS	016.00	JAMES BOND COLL	£19.49	SIMPS
BILL FLLIOT	C16 90	JIMMY WHITE SNOOKER	£16.24	SLOT
BILLY THE KID	016.00	KAISER	010 00	SOCO
BIRDS OF PREY	622.74	KAWASAKI TEAM GREEN	C16 90	SON
BLUES BROTHERS	616.89	KEN WRIGHT GETTYSBURG		SOUN
BONANZA BROS	£16.89	KEYS TO MARATHON	C16 80	SPAC
BREACH II ENHANCED	£19.49	KINGS BOLINTY	620 14	SPAC
BRIGADE COMANDER	£16.89	KEYS TO MARATHON KINGS BOUNTY KINGS QUEST V KNIGHTMARE	\$25.99	SPAC
BUSHBUCK	£19.49	KNIGHTMARE	£19.49	SPOT
CAPCOM COLLECTION	£19.49	KNIGHTS OF THE SKY	£22.74	STAR
CAPTAIN PLANET	£16.89	LAST BATTLE	£16.89	STAR
CARDIAXX	£16.89	LAST NINJA III	£16.89	STRA
CASINO(TRUMP II)	€16.24	LEANDER	£16.89	STRIK
CASTLES	£16.89	LOGICAL	£12.99	SUPE
BARBARIEN II BATTLE ISLE BEAST BUSTERS BIG BUSINESS BILL ELLIOT BILLY THE KID BIRDS OF PREY BLUES BROTHERS BONANZA BROS BREACH II ENHANCED BRIGADE COMANDER BUSHBUCK CAPCOM COLLECTION CAPTAIN PLANET CARDIAXX CASINO(TRUMP II) CASTLES CELTIC LEGENDS CHAMPIONSHIP GOLF CHART ATTACK CISCO HEAT CONAN COOL CROC TWINS CRIME CITY DAEMONSGATE DARK SPYRE DEATHBRINGER DEUTEROS DEVIOUS DESIGNS DINO WARS DIZZY COLLECTION	£20.14	KNIGHTMARE KNIGHTS OF THE SKY LAST BATTLE LAST NINJA III LEANDER LOGICAL MADDOG WILLIAMS MAGIC GARDEN MAGIC POCKETS MAGNETIC SCR COLL MAX PACK COMP MEDIEVIL WARRIORS MEGA LO MANIA MEGA TWINS MEGATRAVELLER II MIDWINTER II	£19.49	SUPE
CHAMPIONSHIP GOLF	£22.74	MAGIC GARDEN	£16.89	SUPE
CHART ATTACK	£19.49	MAGIC POCKETS	£16.89	SUPE
CISCO HEAT	£16.89	MAGNETIC SCR COLL	£19.49	SUSP
CONAN	£19.49	MAX PACK COMP	£19.49	SWAF
COOL CROC TWINS	£16.89	MEDIEVIL WARRIORS	£16.89	TEAM
CRIME CITY	£19.49	MEGA LO MANIA	£20.14	TERM
DAEMONSGATE	£22.74	MEGA TWINS	£16.89	THUN
DARK SPYRE	£19.49	MEGATRAVELLER II	£23.39	TILT
DEATHBRINGER	£16.89	MIDWINTER II MIG 29 SUPER FALCRUM MINI GOLF SUPER EDIT MOONFALL MOONSTONE	£22.74	TOP L
DEUTEROS	£16.89	MIG 29 SUPER FALCRUM	£25.99	TOP V
DEVIOUS DESIGNS	£16.89	MINI GOLF SUPER EDIT	£16.89	TRAD
DINO WARS	£16.89	MOONFALL	£16.89	TURB
DOUBLE DOUBLE BULL	£16.24	MOONSTONE	£19.49	TURT
DOUBLE DOUBLE BILL	£23.39	MR. BACKUP PROFF	113.43	TWILI
DOUBLE DRAGON III	£16.89	MYTH	110.89	ULTIN
ELVIDA II	£10.24	NAPOLEONIC BATTLE	£19.49	UMS 2
ELVIRA II	C16 00	NAPOLEONIC BATTLE NEBULUS II	119.49	UNDE
EPIDEMIC/ENEMY WITHIN	£10.09	ECRONOM	£16.89	UTOP
EVE OF THE BEHOLDER	621 44	NEIGHBOURS	£16.89	VENG
EYE OF THE STORM	610 40	NEVERENDING STORY II		VENG
FACE OFF	016.89	NEVERENDING STORY II NO GREATER GLORY	£10.09	VIRTU
FALCON CLASSSIC COLL	623 39	OBK	C16 80	VIRTU
FIGHTER COMMAND	£10.49	ORK OUTRUN EUROPA PAPERBOY II	C16.09	VOLF
FINAL BLOW	£16.89	PAPERBOY II	£16.89	VROC
FIRE FORCE	£16.89	PAPERBOY II PILOTS IN PARADISE PIT FIGHTER POOL OF DARKNESS POPULOUS II	£16.89	WARN
FIRST SAMURAI	£16.89	PIT FIGHTER	£16.24	WEST
FORT APACHE	£19.49	POOL OF DARKNESS	£20.14	WILD
FOUR WHEEL DRIVE	£19.49	POPULOUS II	£19.49	WOLF
FUZZBALL	£12.99	QUEST FOR GLORY	£20.14	WORL
G LOC	£16.89	QUEST FOR GLORY QUEST FOR ADVENTURE R TYPE 2	£22.74	WWF
GAME PACK I	£32.49	R TYPE 2	216.89	ZONE
DEVITENOS DEVIOUS DESIGNS DINO WARS DINO WARS DIZZY COLLECTION DOUBLE DOUBLE BILL DOUBLE DRAGON III ELF ELVIRA II ELVIRA ARCADE EPIDEMIC(ENEMY WITHIN) EYE OF THE BEHOLDER EYE OF THE STORM FACE OFF FALCON CLASSSIC COLL FIGHTER COMMAND FINAL BLOW FIRE FORCE FIRST SAMURAI FORT APACHE FOUR WHEEL DRIVE FUZZBALL G LOC GAME PACK I GAME PACK II	£32.49	RACE DRIVIN	£16.24	

ITLES	
31 2	010 40
EALMS	£19.49 £19.49
ED BARON	£22.74
SE OF DRAGON	£22.74
DROCOD	£16.89
DBOCOP III DBO ZONE DLLING RONNIE	£16.89
OBO ZONE	£16.89
OLLING BONNIE	£16.24
OUND THEBEND	£16.89
JLES OF ENGAGEMENT	
CENERY DISK 12	£11.69
COND WORLD	£16.89
XY DROIDS	£12.99
HADOW SORCERER	£18.19
HANGHAI II	£19.49
HOE PEOPLE	£16.89
LLY PUTTY	£16.89
MPSONS	£16.89
OT MACHINES	€9.74
MASH TV	£16.89
	£16.89
ON OF ZEUS	£16.89
OUND FX	£32.49
PACE ACE 2 BORFERS	£22.74
PACE CRUESADE	£16.89
PACE GUN	£16.89
OT	£12.99
AR COLLECTION	£12.99
ARFLIGHT II	£16.89
RATEGO	£16.24
RIKE FLEET	£16.89
JPER HEROES	£19.49
JPER SEGA	£19.49
JPER SIM PACK	£19.49
JPER SPACE INVADERS	£16.24
JSPICIOUS CARGO	£16.89
VAP	£16.89
AM YANKEE II	£19.49
RMINATOR II	£16.89
IUNDERHAWKS	£20.14
LT	£13.64
OP LEAGE	£20.14
OP WRESTLING	£16.89
RADERS	£16.89
JRBO CHARGE	£12.99
IRTLES II	£16.89
VILIGHT 2000	£22.74
TIMA 6 AS 2 PLANET EDITOR	£20.14
AS 2 PLANET EDITOR	£10.39
NDER PRESSURE	£16.89
NREAL	£12.99
OPIA	£19.49
NGEANCE OF EXCAL	£19.49
DEO KID	£16.89
RTUAL REALITY	£22.74
RTUAL REALITY II	£19.49
DLFIED	£16.89
ROOM	£16.89
ARM UP	£16.89
ESTERN FRONT	£20.14
ILD WHEELS	£16.24
OLF CHILD	£16.89
ORLD AT WAR	£16.24
WF WRESTLEMANIA	£16.89
ONE WARRIOR	£16.89

IN A RECENT SURVEY we found that over 40% of our business is coming from personal reccommendation and this proportion is growing daily. The only reason for this must be that we are providing you with what you want. We

to offer the best service and prices because at DIAMOND we love our customers.

always try

20 % 20% OFF 20 % CDTV Software



ORDER FORM PLEASE NOTE THAT PRICES ON THIS PAGE ARE TO CLUB MEMBERS ONLY. ADD £10 TO JOIN THE CLUB AS YOU ORDER. ADDRESS..... POSTCODE..... TEL..... COMPUTER..... MEMBERSHIP NUMBER..... please send me item item item item item ALL PRICES INCLUDE VAT Cheque/P.O./Access/Mastercard/Visa

Credit Card only please.

£449 95 With Encyclopaedia & Lemmings



£479.95 With Normal Titles & Starter Pack

CAPTAIN DIAMOND'S CDTV PAGE



C40 05

€49.95

£79.95

£99.95

£149.95

P.O.A.

£64.95

Imagine, if you can, the concept of a new, more powerful Amiga...

With 1Megabyte of memory and a compact disk drive of almost infinite size. A disk so vast, it can store hundreds of millions of digits of data. This data could be speech, animated pictures, digitised stereo sound, computer images or whole encyclopaedias... and more

Imagine this and you can start to grasp the concept of CDTV

The integral compact disk drive is the key to the power of CDTV. Its storage capacity is equivalent to around a quarter of a million full pages of text. This, when integrated with the 1Mb of internal RAM, creates a system, which, from a CD disk, can give you access to an unimaginable spectrum of real world images, never seen combined before. These vivid images, with words and sounds, give you a whole new dimension in home education, entertainment & information technology.

Don't forget that CDTV can play, in superb quality, any normal audio music CD. It can also play the new CD+G

disks, which give digital sound and on-screen graphics.

On CD Disks now available, there are educational packages, encyclopaedias packed with reference information, stunning games, music systems and many other new and varied subjects including whole world atlases or even the complete works of Shakespeare, each one on CD Disk. CDTV - Nothing less than revolutionary

CDTV STARTER PACK

When you choose your CDTV from DIAMOND, not only do you get our legendary service, but for only an extra £30 you get the CDTV Starter pack to get you exploring your new world - straightaway.

This includes a superb selection of CD Disk titles including the Welcome Tutorial & Hutchinsons Encyclopaedia and Lemmings plus four more games; worth in total almost £200. In addition is the infrared remote controller and all the hardware you need to get you connected.

CDTV with Starter Pack Only £479.95

CDTV is the same size and style as most video recorders, so it can sit unobtrusively above or below your home TV and/or HiFi. With its infrared controller it can be operated from your armchair. But, perhaps more importantly, if you are a computer enthusiast, remember that inside every CDTV there is an AMIGA just waiting to be used. So Later on you'll be able to buy the optional keyboard and disk drive to get you into the world of AMIGA computing. Printers, digitisers, genlocks and other accessories can all be connected to give access to many other exciting facilities and also many of the existing software packages available for the AMIGA computer Never before has there been so much potential from one stunning system, packed with today's technology.

Call in to your nearest branch and have a personal demonstration, or phone for your fully detailed CDTV

CDTV ACCESSORIES

Due to be released soon Please call for availability

CD1200

CD1800

CD1301

CD1321

Matching External Disk Drive

CD1220 An 89 key QWERTY Keyboard Keyboard CD1252 Infrared mouse with Mouse battery saver

Trackball Infrared trackball with the option of direct connection to extendbattery life. Duplacates functions of two button mouse and includes two 9 pin ports for

standard joysticks £79.95 CD1400 For holding CD within drive £9.95 CD1401

Memory Card Personal RAM card containing 64k of memory for storing data or as a bookmark facility within CDTV

Floppy Drive Rack mountable floppy drive with 800k capacity. Casing allows room for additional hard drives or modems etc

Genlock PAL based video

interface card for superimposing CDTV images over a video signal provided by any PAL standard video source

Video Card PAL based video interface card to allow connection to TV's, videos etc requiring UHF, SVHS or composite inputs

Many AMIGA accessories and peripherals (printers, disk drives, software etc) are compatible with CDTV.

Please phone for information.

MULTIMEDIA IN YOUR OWN HOME

CDTV brings information and entertainment into your home in a way that has never been possible before. It is based around the familiar compact disc player combined with a computer which simply connects to your television and combines still and moving pictures with sound and thus offers a whole new world of possibility

Whether you want to improve the quality of reference material available to your studies or to enhance your hobbies CDTV has the information at your fingertips. The clever design of the hardware and software means that you pick the information you want in the way that you

Advanced Military £22.47 Fred Fish Collection £37.47 Snoopy Battlestorm £29 99 American Vista £41.25 Sim City £37.50 Hound of the Baskervilles £22.50 Time Table Science CD Remix £29.99 £22,50 World Vista £41.25 Eves of the Eagle £26.25 Peter Rabbit £29.99 Benjamin Bunny £29.99 Paper Bag Princess £26.25 Heather Hit Home Run €26.25 Thomas Snowsuit €26.25 Moving Gives Me A Stomach Ache £26.25 Mud Puddle £26.25 Cinderella £26.25 Scary Poems Rotten Kids £29.99 Long Hard Day At The Ranch Wrath Of Demon £26.25 £22.50 Super Games Pack Psycho Killer £22.50 £23,99 Classic Board Games £26.24 Time Table Business £29,99 Science And Innovation £31.99 **Business Politics** £31.99 £43.99 Electric Cookbook £31.99 All Dogs Go To Heaven £27.99

Complete Works £27.99 Illustrated Holy Bible £27.99 Music Maker £23.99 Barney Goes To School £23.99 My Paint £27.99 A Bun For Barney £23.99 Defender Of Crown Garden Plants £27.99 £27.99 Trees And Shrubs £27.99 Fruit Vea And Herbs £19.99 Funschool 3(5-7) £19.99 Mind Run £23.99 Timetable Of History £31.99

THE CAPTAIN DIAMOND APPLICATIONS PAGE

THE U.K.'s MOST COMPREHENSIVE LIST OF SERIOUS AMIGA APPLICATION SOFTWARE

DIGITISERS		TV TEXT PRO	£66.69	PLAY READ	£19.09	PERSONAL TAX PLANNER	£30.50
DIGIVIEW V4	£109.00	VIDEO EFFECTS 3D VIDEOTITLER V1.5 3D	294.09	PRIMARY COURSE	£19.09	PERSONAL FINANCE MANAGER	£22.89
DIGIVIEW V4 + ELAN PERF	£109.00	VIDEOTITER VI.5 3D	€66.79	PUZZLE BOOK READING WRITING COURSE	£15.29 £19.09	DDOODAMMINO	
DIGIDROID	£47.00	CAD		RUSSIAN	£13.99	PROGRAMMING	
DIGIVIEW FILTER WHEEL VIDI AMIGA	£10.50			SPANISH	£13.99	ABSOFT A/C FORTRAN	£130.15
VIDICHROME	£119.99 £18.99	3D CONSTRUCTION KIT 3D PRO	£37.50 £132.50	SPANISH TUTOR	£13.99	AMOS AMOS COMPILER	£29.85 £20.05
VIDI COLOUR SOLUTION	£164.00	DRAW 4D	£136.99	SPELL BOOK	£5.99	AREXX	£19.79
		DRAW 4D PRO	£201.99	WORLD ATLAS THINGS TO DO WITH WORDS	£23.50 £15.29	AZTEC C PROFESSIONAL	£78.49
SOUND		IMAGINE	£137.49	WEATHER WATCHER	£15.29 £18.69	AZTEC C DEV 5.0	£116.45
AMAS	£72.50	INTRO CAD	£19.60	WEATHER WATORER	210.03	BBC EMULATOR CAMBLE	€7.05
AUDIO ENGINEER II	£179.00	INTERCHANGE INTERIOR DESIGN DISK	£19.60 £20.59	GRAPHICS		BBC EMULATOR	£29.89
PERFECT SOUND	£46.95	INTERIOR DESIGN DISK	£20.59 £47.00			BLITZ BASIC BENCHMARK MOD 2	£85.09 £129.80
AEGIS SOUNDMASTER	£92.49	INTROCAD PLUS	£39.50	& ANIMATION		CAN DO V1.5	£66.09
STEREO MASTER	£34.49	INT DESIGN DISK SCPT	£20.50	ANIM FONT 1	£19.59	CYGNUSED PRO	£41.69
DATABASES		PIXEL 3D	€50.99	ANIM FONT2 ANIM FONT 3	£19.59	THE DIRECTOR 2.0	£50.99
		REAL 3D BEGINNERS	£78.50	ANIMATION STATION	£19.59 £19.59	DIRECTORS TOOLKIT	£15.69
INFOFILE	£37.99	REAL 3D PRO/TURBO SCULPT 4D	£195.99	BIRDS 1&2	£22.89	EXTEND	£15.69
ORGANISE SUPERBASE PRO V4	£45.99	SCULPT 4D JNR	£245.00 £104.99	DIGIPAINT III	£39.19	GFA BASIC COMPILER GFA BASIC INTERPRETER	£22.89 £37.39
SUPERBASE PERSONAL 2	£299.00 £76.49	SCULPT 3D XL	£114.49	DISNEY ANIMATION STUDIO	£57.39	HISOFT BASIC	£61.09
SOF ENDAGE PERSONAL 2	170.43	SPACE DESIGN DISK VD	£22.99	DELUXE PAINT III	£61.10	HYPERBOOK	£39.18
COMMS		TURBO SILVER	£23.59	HORSES	£19.09	LATTIC ++	£146.89
	000.00	ULTRA DESIGN	£79.95	HUMANS	£22.89	LATTICE C V5.1 DEV SYS	£171.19
A TALK III BBS PC BULLETIN BOARD(AM)	£26.99 £58.99			KARA FONTS 1 KARA FONTS 2	£53.49 £45.79	LOGO	£39.25
GP TERM	£53.99	EDUCATIONAL		KARA FONTS SUB HEADLINE	£27.49	RESOURCE DISASSEMBLER	£53.45
ONLINE	£30.50	ANSWER BACK JNR QUIZ	£15.25	MACRO PAINT	£149.49	W SHELL	£30.50
O'TENTE	200.00	ANSWER BACK SNR QUIZ	£15.25	MEGA PAINT	£89.69	ODDE A DOLLETTO	
BUNDLES		DATA DISK FOR ANSWER BACK		MY PAINT	£14.95	SPREADSHEETS	
KINDWORD/ORGANIZER	£48.99	ARITHMETIC	₹7.69	MY PAINT CLR DISK 1	9.90	ADVANTAGE	£76.35
SYSTEM 3	£38.49	20TH C HISTORY	£7.69	MY PAINT CLR DISK 2	9.90	ANALYSE 2	£53.45
WORKS PLATINUM	£68.99	SPELLING WORD GEOGRAPHY	£7.69 £7.69	P.A.S.E. PHOTON CELL ANIMATION	£57.29	DG CALC	£30.55
HOME OFFICE KIT		ENGLISH WORDS	£7.69	PHOTON CELL ANIMATION PHOTON PAINT V2	£76.39 £68.70	LITHITIES	
KINDWORD/INFOFILE/CLIPART		FIRST AID	27.69	PIXMATE	£27.49	UTILITIES	
MAXIPLAN/PAGESETTER	£69.95	FOOTBALL	£7.69	SCENBE GENERATOR	£19.59	AMI ALIGNMENT SYST	£30.55
		KNOW ENGLAND	£7.69	SPECTRA COLOUR	£57.39	AMKIT B.A.D. V4	£26.69 £22.05
DTP		KNOW SCOTLAND	£7.69	STARFIELDS	£23.59	BOARD MASTER	£39.19
AWARD MAKER PLUS	£19.59	GENERAL SCIENCE	£7.69	TAD THE ART DEPT	£52.29	BYTE N BACK	£17.65
COMIC SETTER	£27.49	SPORT DONALDS ALPHABET	£7.69 £6.59	DPILE MOD FOR ART DEPT GIF MOD FOR ART DEPT	£14.95	CROSS DOS V4	£17.65
C SETTER SUPER HEROES	£13.70	DINOSAURS DISCOVERY KIT	£17.69	PCX MOD FOR ART DEPT	£30.55 £29.89	DAY BY DAY	£22.89
C SETTER SCI FI C SETTER FUN FIGURES	£13.70 £13.70	DESIGNASAURUS	£15.69	ART DEPT	£52.29	DOCTOR AMIGA	£19.59
CLASSIC CLIP ART	£13.70 £31.39	DISTANT SUNS	£27.49	ART DEPT PRO	£117.60	DOS 2 DOS	£21.19
GOLD DISK DECORATE	£23.49	DEEP SKY OBJECTS	£14.90	TIFF MOD FOR ART DEPT	£29.89	DISKDISK LABELLER DISK MASTER	£22.89 £26.95
GOLD DISK DESIGN	£30.50	SKYMAP EXPANSION	£14.90	VISTA	£23.50	DISKMASTER 2	£59.79
GOLD DISK PUBLISH	£30.50	YALE BRIGHT STAR	£11.49	VISTAPRO	€58.79	FLOW	£43.15
GOLD DISK VIDEO	£30.50	FAMILY TREE V2 FUN SCHOOL 2 UNDER 6	£31.49 £18.69	MUDIO		GB ROUTE PLUS	259.79
MASTERPIECE FONTS	£97.04	FUN SCHOOL 2 6-8	£18.69	MUSIC		ICON PAINT	27.65
OUTLINE FONTS PAGESETTER II	£78.49	FUN SCHOOL 2 OVER 8	£18.69	4D COMPANION	£74.75	IMAGE FINDER	£28.65
PAGESTREAM V2.1	£45.79 £132.49	FUN SCHOO: 3 UNDER 5	£18.69	ALTER AUDIO	£76.35	IMAGE LINK	£78.40
PEOPLE CLIP ART	£31.39	FUN SCHOOL 3 5-7	£18.69	AUDIOMASTER 3	£44.09	MAC 2 DOS	£35.29
PRO PAGE V2.01	£116.49	FUN SCHOOL 3 OVER 7	£18.69	AUDIOMASTER 4 BARS & PIPES	£44.28 £175.69	MAILSHOT PLUS QUARTERBACK	£37.29 £27.45
PROCLIP	£18.69	FUN SCHOOL 4 UNDER 5	£18.69	BARS & PIPES PRO	£156.89	QUARTERBACK TOOLS	£35.29
PRODRAW	£78.49	FUN SCHOOL 4 5-7	£18.69	COMPANION	£74.75	X-COPY PRO	£30.39
PROVECTOR V2	£132.39	FUN SCHOOL 4 7-11 FRENCH	£18.69 £13.99	DELUXE MUSIC CONST SET	£31.05		,
SAXON PUBLISHER	£117.69	THE FRENCH MISTRESS	£15.49	DR T COPIEST APPRENTICE	£58.85	WORD PROCESSING	
STRUCTURED CLIP ART	£23.50	GERMAN	£13.99	DR T COPYST DTP	£137.25	BABY	£14.89
TEMPLATES	£23.50	GERMAN MASTER	£15.49	DR T D110/D10 EDITOR	£58.89	ELECTRIC THESAURUS	£14.89
DESKTOP VIDEO		GOOFY'S RAILWAY	£19.09	DR T KC5 LEVEL II V3	£147.09	EXCELLENCE V2	£70.59
		GREEK	£13.99	DR T KORG M1 DR T KEYBD CONT SYS	£50.99 £152.75	KIDS TYPE	£18.65
AMIGA VISION	£41.19	ITALIAN	£13.99	DR T MIDI REC STUDIO	£27.45	KIND WORD	£38.15
BROADCAST TITLER HOME TITLER	£152.99 £29.89	THE ITALIAN TUTOR LETS SPELL AT HOME	£15.49 £15.49	DR T TIGER CUB	£54.89	PEN PAL	£58.75
INVISION PLUS/LIVE	£625.90	LETS SPELL AT HOME LETS SPELL OUT & ABOUT	£15.49 £15.49	DR T V2 RIDER	£58.85	PROTEXT V4.3	£74.75
PHOTON TRNSPRT CONT	£82.29	LETS SPELL OUT & ABOUT	£15.49	MUSIC X V1.1	£87.79	PRO WRITE V3.1 QUICKWRITE	£68.00 £38.15
PRO VIDEO POST	£117.60	MICKEY'S RUNAWAY ZOO	£6.99	QUARTET	£26.45	SCRIBBLE PLATINUM	£38.15 £31.35
PRO VIDEO PLUS	£117.60	MICRO ENGLISH	£19.09	SEQUENCER ONE	£67.29	TRANSWRITE	£27.45
PRO VID + FONT SET 1	£24.95	MICRO FRENCH	£19.09	SONIX SYNTHIA 2	£35.27 £76.35	WORDSWORTH	260.89
PRO VID + FONT SET 2	£24.95	MICRO MICRO MATHS	£19.09	STATEMAZ	170.35	WORD PERFECT V4.1	£122.55
PRO VID + FONT SET 3	£24.95	MEGA MEGA MATHS	£19.09	EINANCIAI			
PRO VID + FONT SET 4 PRO VID + FONT SET 5	£24.95 £24.95	MATCH PAIRS MATH A MAGICIAN	£15.29 £30.59	FINANCIAL			
TV SHOW	£24.95 £34.29	MAVIS BEACON TYPING	£30.59 £22.99	CASHBOOK/FINAL ACCTS	£53.49 £22.89		
TV TEXT	£34.29	THINGS TO DO	£15.29	HOME ACCOUNTS HOME ACCOUNTS 2	£22.89 £41.15		
			2.0.20	HOME ACCOUNTS 2	1.41.10		

PACK 1 - MUSIC EDITOR

Disk 1 - Med 2.13 Disk 2 - Instruments Disk 3 - More Instruments

PACK 2 - INSTRUMENTS

Disk 1 - Additional Instruments Disk 2 - Instruments

Disk 3 - Various modules

PACK 3 - HOME/ BUSINESS

Disk 1 - Wordwright 62 Disk 2 - Amibase Version 3.76

Disk 3 - ProcalcVC, Calkey, Calc

PACK 4 - "C" PROGRAMMING

Disk 1 - Archive of a 3 disk manual - Needs 3 disks

Disk 2 - North C the program Disk 3 - North C examples

PACK 5 - UTILITIES #1

Disk 1 - Var/popcli/quadprint virusx/noclick

Disk 2 - Lookfor / atree / crossdos pow'pack / machll / keymac

Disk 3 - Labelprint/password pcopy /simge / kwikbackup

FLAMINGO AMIGA PD & SHAREWARE **EACH PACK ONLY £5.00**

PACK 6 - UTILITIES #2

Disk 1 - More useful utilities Disk 2 - diskx / memopad1.1 / dcat dirm'ster/smartd'k/wblace

Disk 3 - mymenu/jazzbench/az alarming clock / viewboot

PACK 7 - STARTREK GAME

Disk 1 - This is a 3 disk game Disk 2 - written for Startrek fans Disk 3 - great sound and pics!

PACK 8 - GAMES # 1

Disk 1 - Zon-V1 Disk 2 - Battleforce

Disk 3 - Mechfight

Disk 3 - Drip Game

PACK 9 - GAMES # 2 Disk 1 - Breaker (breakout game) Disk 2 - Flaschbier (bolderdash)

PACK 10 - RAYTRACING

Disk 1 - C-Light Rendering

Disk 2 - C-Light Animate Disk 3 - D.B.W. Render

PACK 11 - CLIP ART

Disk 1 - 3 disks of clip art Disk 2 - animals, cartoons, Disk 3 - christmas & teddys

PACK 12 - EDUCATION

Disk 1 - Talking coloring book Disk 2 - Blackboard maths games, colorpad Disk 3 - Flower garden, stepstone

tug, puppy, spellquiz

PACK 13 - ANIMATIONS 1MB

Disk 1 - Puggs in Space demo Disk 2 - Stealthy anims Disk 3 - Walkerdemo by Imaginetics

PACK 14 - MUSIC DEMOS

Disk 1 - Taipan 24 trk collec. dsk1 Disk 2 - second disk for disk 1 Disk 3 - Zarch music collection

PACK 15 - DEMOS

Disk 1 - Defjam demo - music and nice graphics

Disk 2 - Pure Metal Coders High speed fractals Disk 3 - Phenomena Enigma

PACK 16 - VIDEO TV GFX

Disk 1 - Lacer, stillstore, vpgen logtape

Disk 2 - Sportstext, titlegen, vtot anim-tools, text-display
Disk 3 - Iconed, DOS, dpaint, lo-res, disk-stuff

PACK 17- VIRUS KILLERS

Disk 1 - Vscan, Zero Virus, BootX, Vcheck Disk 2 - MVK Master Virus

Killer V2.1 Disk 3 - KillaDaViris, Nuke

Immune, Virus Expert

PACK 18- GAMES 3#

Disk 1 - Megaball Disk 2 - Super Quiz Disk 3 - Cubulus

PACK 19- GAMES 4#

Disk 1 - Dynamite Dick Disk 2 - Empire Disk 3 - Marble Slide

PACK 20- UTILITIES 3#

Disk 1 - Amiga Real Time Monitor, Auto Centre, BTMTape, + more

Disk 2 - Right Button Mouse Shift, Add Menu, System Info, Auto CLI+ Disk 3 - Muchmore,

Toolmanager V1.5, Addressor, Flash Copy + more

PACK 21- HOME HELP

Disk 1 - Text Engine, Flexibase Ledger Disk 2 - Amiga Cash Disk 3 - AMIGA FOX(DTP),

Cheque Book Accountant Star Buy at £5.00 D501 512k RAM card + clock ONLY £19.95

ALL PRICES INCLUDE VAT



ALL PRICES INCLUDE VAT

D501 512k RAM card + Disk Drive ONLY £74.95

We are now open 7 days a week!

DIAMOND JOYSTICK DEALS

SPEEDKING STANDARD	£9.95	JOYSTICK TESTER	£12.99
WITH 4 GAMES	£14.95	MANTA-RAY AUTOFIRE	£13.99
SPEEDKING AUTOFIRE	£10.95	MEGA JET	£19.95
NAVIGATOR	£13.95	MEGADRIVE JOYPAD	£12.99
STINGRAY STANDARD	£14.95	MISTER CRYSTAL STD	£13.99
STINGRAY AUTOFIRE	£15.95	MISTER CRYSTAL TURBO	£14.99
ZIPSTICK STANDARD	£11.95	MISTER CRYSTAL SEGA	£14.99
ZIPSTICK AUTOFIRE	£13.95	NAVIGATOR AUTOFIRE	£15.32
COMPETITION PRO5000 BLACK	£11.95	NAVIGATOR HOTSHOT RED	£15.32
COMPETITION PRO5000 CLEAR	£11.95	NAVIGATOR LTD ED GREY	£15.32
COMPETITION PRO GLO EXTRA	£13.95	QUICKJOY 2 PILOT	£6.95
COMPETITION PRO STAR	£13.95	QUICKJOY 2 TURBO	£8.95
PYTHON I TURBO III QS137F	£9.95	QUICKJOY 3 S/CHARGER	£9.95
APACHE 1 QS131	£6.95	QUICKJOY 5 SUPERBOARD	£17.95
FIGHTGRIP 1 QS129F	£8.95	STAR NINTENDO	£20.38
MAVERICK 1 QS138F	£13.95	STAR SEGA	£18.34
ALPHA-RAY AUTOFIRE	£11.99	SUNCOM VALUE PACK 1	£49.99
CONVERTA	29.99	SUNCOM VALUE PACK 2	£69.99
CRUISER BLACK	£10.99	SHURESHOT SEGA SUPREME	£17.31
CRUISER CLEAR	£13.27	SHURESHOT STANDARD	£10.99
CRUISER MULTICOLOURED	£10.99	SHURESHOT SUPREME	£14.99
DELTA 2000	£9.95	TERMINATOR	£15.99
DELTA 3A ANALOGUE AMIGA	£16.95	TURBO BLASTER	£10.99
FREEDOM CONN. INFRA-RED	£19.95	TURBO PRO	£13.99
GAMMA-RAY AUTOFIRE	£22.99	WARP 1 SEGA	£17.99
GUNSHOT GS2	£6.95	WICO BOSS	£14.99
GUNSHOT NINTENDO 228N	£9.95	WICO ERGOSTICK	£18.99
GUNSHOT SEGA 228S	£7.95	WICO RED BALL	£19.99
ICONTROLLER DESKTOP	£59.99	WINNER 2000 FLIGHT YOKE	£59.95
ICONTROLLER LAPTOP	£69.99	WINNER PISTOL STICK	£29.95

HOME OFFICE KIT ONLY £69.95 Word Processor, Spreadsheet, Database.

MEMBERS ONLY ABAC	CUS E	300KS	- WITH 40% OF₽	EMBERS	OM: v.
ADVANCED SYSTEM PROG.			AMIGA DISK DRIVES INSIDE		PIATA
GUIDE AMIGA AMIGA 3D GRAPHICS PROG.	£32.45	€19.47	& OUT AMIGA FOR BEGINNERS	£27:95	£16.77
BASIC	€18:45	£11.07	AMIGA GRAPHICS INSIDE &	£12.95	£7.77
AMIGA BASIC INSIDE & OUT	£18.95	£11.37	OUT	£32.45	£19.47
AMIGA C ADVANCED			AMIGA MACHINE LANGUAGE		
PROGRAMMERS	£32.45	£19.47	AMIGA PRINTERS INSIDE &	£14.95	£8.97
AMIGA C FOR BEGINNERS	€18.45	£11.07	OUT(+VAT)	£32.95	£19.77
AMIGA DOS INSIDE & OUT	£18.45	£11.07	AMIGA SYSTEMS PROG.		
AMIGA DOS QUICK			GUIDE	£32.95	£19.77
REFERENCE	28.95	£5.37	BEST AMIGA TRICKS &		
AMIGA DESKTOP VIDEO			TIPS(+VAT)	£27.95	£16.47
GUIDE	£18.45	£11.07	MAKING MUSIC ON THE		
			AMIGA(+VAT)	£32:95	£19.77

DATA SWITCHES

Parallel	Serial
2 Way Parallel Data Switch £14.95	2 Way Serial Data Switch £14.95
3 Way Parallel Data Switch £17.95	
4 Way Parallel Data Switch £22.95	

ACCESSORIES

Mousemat Red/Blue/Grey	€4.95	2 piece printer stand	£5.95
Mouse House	€4.95	YU Printer stand	£29.95
3.5" disk drive cleaner	20.99	Philips tilt and turn	
5.25" disk drive cleaner	£1.95	Monitor stand	£14.95
Amiga dust cover	£4.95	TV tuner for PHILIPS	
Printer cover		8833 & CBM 1084/S etc	£79.95
Please specify	£7.95	Premier Micros Console	£39.95

MISCELLANEOUS

AMIGA 4 Player Adapter	€6.95	Mouse/Joystick Extender	
AMIGA 4 Player Adapter Mouse/Joystick Switch	£12.95		£5.95

FLOPPY DISKS

DIANMOND sell in excess of 1,000,000 of our own high quality branded diskettes. Because our name goes on the disks we ensure that the quality meets our exacting standards. We normally source Sony Bulk because of their high clip rate

Due to occasional shortages we have to use other manufacturers but we do make sure that they meet our exacting standards - our reputation is on the

200-500

Clip Rate is the amount of oxide coating that a disk can loose before it becomes unuseable. It is usually expressed as a percentage. Most high quality disks have a clip rate of 60% or higher.

100-199

DIAMOND DS D/D 135 T.P.I. 3.5" 50-99

£0.40	£0.39	£0.38	£0.37	€0.36	
50 disks i	n 100 capacit	y lockable box	£22.95		
DIAMON	D HD 3.5"				
1-49	50-99	100-199	200-500	500 +	
£0.59	£0.58	£0.57	€0.56	£0.55	
Storage	Boxes		3.5"	5.25"	
100 capa	city		£4.95	£4.95	
150 capa	city Passo sta	cking box	£15.99	-	
Cleaning	Kits (Limited	d Offer)	3.5"	5.25"	
Disk drive	e cleaning kits		20.99	£1.99	

ks we are having to pass on increased costs. As a token gesture we are offering 3.5" cleaning kits for just £0.99



Diamond Computers 121 Regents Street Leamington Spa - Warks TEL 0926 312155 FAX 0926 883432



Diamond Computers 144 Ferry Road EDINBURGH-Scotland TEL 031 554 3557 FAX 031 554 3557



Diamond Computers 1022 Stockport Road **MANCHESTER** TEL 061 257 3999 FAX 061 257 3997



Diamond Computers 232 Tottenham Ct Rd LONDON W1 TEL 071 580 4355 FAX 071 580 4399 (RETAIL ONLY this branch)

Simply telephone through your order, giving your Access or Visa card Number or send a cheque or postal order to your Local Dealer. All prices include VAT unless otherwise stated. Courier Service Delivery £11.75

Please allow 5 working days for cheque clearance.

Bankers drafts clear on the same day ALL POSTAL ORDERS TO OUR ROMFORD BRANCH ONLY PLEASE.

If, whilst buying goods from us, you can show us a better price on the same goods from one of our U.K. competiors then Diamond will match that price.

> Even if our prices have increased, we will honour the prices in this advertisment on items in stock.

This PLEDGE applies only to customers producing or relying on this advertisment before the end of the month of publication. It does not apply to competitors prices offered in closing down or stock clearance sales

Diamond Computers 84 Lodge Road SOUTHAMPTON TEL 0703 232777

FAX 0703 232679

500 +

Diamond Computers 406 Ashley Road POOLE - Dorset TEL 0202 716226 FAX 0202 716160

Diamond Computers 443 Gloucester Rd BRISTOL (EXPORT) TEL 0272 522044

FAX 0272 521738

Diamond Computers 1045 High Road Chadwell Heath -ROMFORD TEL 081 597 8851 FAX 081 590 8959









68000 Assembly Language



"Assembly language is the best way to really get to grips with your Amiga - I'm here to tell you what it's all about."

Paul Overaa

his month we take a look at assembly language - the programming language which is understood by the central processing unit and to which all other programs must be translated.

At the heart of any computer system is the processor. This will have registers for storing data, some hardware-oriented means of communicating with the outside world, and it will have its own 'instruction set', ie a collection of logic/arithmetic instructions which cause it to perform various tasks. The 'language' that the processor understands is based on binary numbers. Given suitable hardware (a processor chip, memory, some input/output facilities, and all the associated electronic support) one way of programming such a system would be to enter suitable binary numbers directly into system memory and then get the microprocessor to execute the instructions.

This approach was actually used to create and run programs in the early days of computing. It didn't take long before programmers realised that this sort of programming was a pain because the numbers which related to particular processor instructions didn't have any obvious connection with what the programmer was really trying to do. The solution was to give the instructions meaningful names (or as meaningful as possible) eg ADD, MOVE, SUB and so on. These

humanized instruction names were called mnemonics because they were a memory aid which helped programmers to remember the purpose of the underlying processor instructions. The next step was to automate the process of converting mnemonics back to the numbers which represented the processor instructions. Programs which did this translation effectively 'assembled' the runable program from the mnemonic instructions that the programmer had provided so they were called assemblers. And so, the assembly language was born!

Over the years, processors, assembly language programming concepts, and development software have all become increasingly sophisticated but these assembly languages (and each processor has its own) are always close to the actual machine and its underlying hardware - hence they are called low-level languages. The Amiga, as you'll already know, uses a microprocessor called the Motorola 68000 so to program at this level you need to learn 68000 assembly language!

THE MOTOROLA 68000

The 68000 is a processor which has eight 32-bit data registers, seven 32bit address registers, two 32-bit stack pointer registers, and a 32-bit program counter. There is also a 16bit status register (divided into two eight bit registers) - these contain flag bits (the values of which are set and cleared according to particular results and processor operations), and a number of other mask/mode

Five flags are available including ones for carry and overflow detection, and zero condition testing. If, for example, the result of some arithmetic operation was zero then the 68000's zero flag would be set. By convention the data registers are labelled d0-d7, the address registers AO-A6, and the combined twin stack pointer register A7. Even though the 68000 is a 16-bit processor the internal registers are 32 bits wide and many instructions can in fact work with bytes (8 bit), words (16 bit) or long word (32 bit) values. The assembly language programmer

Our language column digs down even deeper as Paul Overaa has a look at assembly language and the Motorola 68000...

identifies these variants by placing .b. .w or .l after instructions.

The 68000 instruction set is large and almost all sensible addressing modes can be used with any instruction. There's no way we can talk about, or even just list, each instruction - so here is a very brief outline of the type of things the 68000 can do:

DATA MOVEMENT

The 68000 has a large number of instructions which allow the transfer of data to and from memory and/or the 68000 microprocessor's internal registers. Eg the instruction...

move.b d0, d1

transfers the lower eight bits of data from register d0 to register d1. This is an example of register addressing. On the other hand...

move.1 #0, d1

places a zero value in register d1. The hash # sign indicates an operand source addressing mode known as 'immediate' addressing in terms of the final 68000 instruction this means that the operand (in this case a 32-bit zero value) is stored immediately after the move. I instruction code.

Data can also be moved to memory locations, so to move the full 32-bit contents of register d0 to

Addressing modes

features of the 68000 instruction set is the rich variety of addressing modes available. Most processor instructions work on a piece of data (the operand). This data has to be stored somewhere. Many instructions will use some real or implied source address, do something, and then transfer the result to its destination address - the processor's addressing modes enable these source and destination addresses to be specified. With the 68000 there are eleven basic addressing schemes and for completeness here are their names:

- Inherent
- Register
- Immediate
- Absolute
- Address register indirect
- Address register indirect with displacement
- Address register indirect with postincrement
- Address register indirect with predecrement
- Address register indirect with index and displacement
- Program counter relative with displacement
- Program counter relative with index and displacement

Inherent addressing means that the instruction itself implies the location of the operand. Register addressing implies that the operand resides in one of the 68000's internal

Absolute addressing means that the ADDRESS of the operand is located just after the instruction in memory, whereas immediate addressing implies that the operand itself is located just after the instruction in memory.

Indirect addressing is a very powerful concept and on the 68000 a variant called register indirect addressing is used. In short, an address register is used to specify the ADDRESS of the operand. In addition to these straightforward addressing modes it is possible to specify displacements, to autoincrement or auto-decrement an address by 1.2, or 4 bytes (this comes in handy for stepping through lists of 1,2 and 4 byte data items) and to write program counter relative code (which is necessary when writing truly relocatable code).

It's not possible to explain all of these addressing modes (proper explanations would take an article in itself) but you'll find a couple of addressing mode notes elsewhere in this article.

a memory location which has been given the symbolic name _DOSBase you would use this instruction:

move.1 d0, _DOSBas

ARITHMETIC AND LOGIC **INSTRUCTIONS**

The 68000 supports a standard set of logic and arithmetic operations which allow it to perform addition, subtraction, multiplication and division. In addition to this it also supports all of the common logic operations (AND, OR, XOR etc.) As an example, the instruction:

add.1 d0, d1

adds the full (32 bit) contents of data register d0 to the contents of register d1.

FLOW CONTROL

Without flow control instructions a processor would only be able to execute program instructions sequentially. The ability to execute different parts of a program under different input/data conditions is fundamental to the nature of computing so the 68000, like all other processors, provides a number of useful mechanisms.

The 68000 provides both conditional and unconditional branch/jump type instructions for transferring control from one part of a program to another. One such instruction is called beq (Branch on EQual to zero) and this is a flow control branch which is only taken IF the 68000's zero flag is set. To use this instruction to conditionally branch to a symbolic address called EXIT you would write:

beq EXIT

Unconditional branch/jump instructions are also available and I'm always reminded, when I discuss this particular area, about Basic's goto instruction. This got the blame for helping programmers to produce tangled web, spaghetti type, programs which no-one could understand, debug or alter. Goto is now defunct within the world of highevel languages, discredited and argely unused. Any competent programmer, however, will tell you hat gotos can be used properly and an result in tidy well structured programs. The difficulty is of course hat it is only too easy to use the oto statement in an undisciplined vay... and it's that which leads to rogram structure problems.

THE GOTO INSTRUCTION

Vhy have I mentioned the goto at his time? It's because it has a trong connection with the branch nd jump instructions of the 68000

processor. Programming at low-level then has all the disadvantages, yet none of the advantages, of the primitive high-level language facilities which have long since been superseded by forms which encourage the programmer to produce, or at least facilitiate the production of, tidier programs. When you program using 68000 assembly language, or any assembly language, you'll find no such encouragement. To a large extent any structure and tidiness in the code will have to come from you the programmer.

Subroutine oriented branch and jump instructions are also available on the 68000 and these automatically store a 'return' address on the stack (after a subroutine call has been executed this return address is used to transfer control back to the main part of the program).

OTHER INSTRUCTIONS

Instructions are provided which allow the 68000 to test, set, and clear individual bits and to rotate and shift operands. There are powerful address calculation instructions.

automated loop instructions, and even instructions which allow data areas to be allocated within stack space as subroutine calls are made. A variety of instructions are also available for comparing particular operand values (these set the appropriate status register flags).

There is of course a lot more to 68000 assembler programming than we've been able to cover in this article, but hopefully the general flavour of this style of low-level language programming will have become apparent. The instruction sets of most processors, even powerful ones like the 68000 used in the Amiga, are then quite limited and there is nothing complex about their operations. Each instruction carries out some elementary task, perhaps adding two values together or copying the contents of one memory location to another.

Despite this underlying simplicity there's no doubt that tackling 68000 assembly language is not a task to be undertaken lightly. Problems will arise when you try to work out how to combine thousands of assembly language instructions into a program

which does a particular job. It is a task which is error prone and time consuming. The benefits? Firstly you'll be able to make your programs run at the ultimate speed. Secondly, you will develop a 'gut feeling' for what computing is all about at the 'nuts and bolts' level.

LAST WORDS

Assembly language programming on the Amiga adds another dimension the complexity of the operating system itself. Before you can comfortably write assembler code to do a job you need to know enough about the operating system and its library code system call arrangements to work out what your assembler code should be doing.

Don't forget that it is often possible to combine high-level and low-level approaches. Here the bulk of the code is written as normal using a high-level language, and any routines which are critical are added as assembler patches. This gives the programmer the best of both worlds - high-level development coupled with absolute speed and control in the sections where it counts! (AS)

or reasons of space it's not possible to give a fully fledged 68000 Amiga program but this example, though useless in terms of what it does, should give you an idea of what 68000 programming is all about. First of all here is the piece of code itself:

OPEN DOS:

move.1 #dos_name,a1 J load pointer to library name move.1 #0,d0 place → library version in d0 CALLEXEC OpenLibrary J this is an Amiga system J

move.1 d0, _DOSBase _J save the returned pointer beg EXIT test to 4 see if it is non-zero

CALLEXEC CloseLibrary J only close if OpenLibrary J was OK

rts logical J end of program

_DOSBASE ds.1 1 dos_name dc.b J

'dos.library', NULL

An assembly language program consists, in the main, of statements which can contain up to four fields... a label, a mnemonic code, operands/addresses, and

Labels are used to identify particular places in the program (ie they provide symbolic names which make the program more readable), the mnemonic codes and

A Short Example

operands/addresses fields are the instructions we've talked about and the comments are used to provide in-line program documentation.

Most of the instructions in the above example program have already been explained. The first statement, for instance, loads register a1 with the start address of the DOS library name (this name has been stored as part of the program's static data by using an assembler directive called dc.b (define byte constants).

The next instruction places a zero in register do. Why is this done? It's an Amiga system convention - we are using an Exec system call named OpenLibrary and this function (which is documented in the Amiga RKM manuals) requires the start of the library name (ie the address of its first byte) to be in register a1 and the version number to be in register d0!

The third program line, CALLEXEC OpenLibrary, is not a 68000 instruction - it is an assembler pseudo-instruction which identifies a group of instructions (called a 'macro'). In this particular example the real instructions are defined in the Amiga header files and the assembler inserts the appropriate instructions automatically.

The OpenLibrary system call, like a great many Amiga system

calls, may not succeed so when the program runs two possibilities present themselves:

1: The OpenLibrary call succeeds in which case register d0 will contain a valid 'base address' for the library (this return value again stems from RKM documented system conventions).

2: The OpenLibrary call fails - here system conventions dictate that on return from such a call d0 will contain a zero failure indicator.

The program must take account of these eventualities which is what the example program does: the program stores, using a move.l instruction, the contents of dO in a memory location which has been given the symbolic name _DOSBase. As the data is moved the zero flag is modified to reflect the value of the data item - a beg (Branch on EQual to zero) instruction is then used to decide whether or not the library was successfully opened. The result of this branch based jiggery-pokery is that the library is closed ONLY IF the library was successfully opened in the first place. The last program statement, an rts instruction, is the 68000's return-from-subroutine statement in this case is being used to signify the end of the program.

Media Direct 0782 208228

AMIGA 500 PACKS



All our Amiga's are UK specification and come complete with the following:—

Amiga Pack 1 (Classic Pack)
512K random access
memory
Built-in disk drive
4096 colour graphics
4 channel stereo sound
Kickstart 1.3
Workbench 1.3
Extras 1.3 and tuforial disk
Amiga mouse
TV modulator
Power supply unit
A500 keyboard

Bart Simpson
Captain Planet
Deluxe Paint III
and 'game of the year'
Lemmings

We also give you:—
Mouse mat and pocket of dust cover, 10 blank disks and box, Quickshot Python, 1 joystick.

Plus
10 more Great Games
Football Manager
Hotshot
Las Vegas
Flight Path 737
Fireblaster
Karting Grand Prix
Thai Boxing
Seconds Out
Mouse Trap
Plutos

Amiga Pack 2 (Classic Pack Plus) As Pack 1 but also includes the Cumana CAX354 external disk

Amiga Pack 3 (Classic Printer Pack) As Pack 1 but includes the Star LC200 full colour printer

Amiga Pack 4 (The Ultimate Pack) As Pack 1 but includes Star LC200 colour printer plus Philips CM8833/II stereo colour monitor

Amiga Pack 5 (Educational Pack) As Pack 1 but includes a selection of educational software: Spell Book (ages 4-9) Things to do with words (ages 5-12) Things to do with numbers (ages 5-10) Let's spell at the shops (ages 4-10) Let's spell at home (ages 4-10) Let's spell out and about (ages 4-10) Puzzle Book 1 (5 to adult) Puzzle Book 2 (5 to adult)

Amiga Pack 6 (Gamers Pack)
As Pack 1 but also
includes some of the
hottest games:—
F29 Retaliator,
F19 Stealth Fighter,
Lotus Esprit Turbo
Challenge,
Swiv (Silkworm II),
Flight of the Intruder.

covered by a 12 months warranty. All the prices include a printer lead and a tailored dust cover.

specification and are

All our printers are UK

PRINTERS



Star LC-20 A popular low cost Mono Printer
Multiple font options from front panel
Excellent paper handling facilities
Simultaneous, continuous and single sheet stationery 240x240 DPI graphics

Star LC 24-10
24 Pin Version of LC10
Excellent letter quality print
360x360 DPI graphics
8 resident fonts
Additional font cartridges
available

£454.95

Star LC200 Colour Printer
An excellent value for money
Colour Printer
240 DPI 9 pin colour
Front panel pitch selection
Push/pull tractor feeds
Reverse paper feeds
16K buffer
8 resident fonts
Supplied with colour and
mono ribbons
Front panel programmable
Paper park with auto
single sheet loading

Star LC24-200 Mono Printer
80 column dot matrix printer
7K buffer expandable to 39K
10 resident fonts
Paper park with auto single sheet loading
Supplied with mono ribbon
Faster than LC24-10
Extra font cartridges available
Front panel pitch selection
Programmable from front panel

Star LC24-200 Colour Printer
360 DPI 24 pin colour
printer
30K buffer expandable to
62K
10 resident fonts
Front panel pitch selection.
Reverse paper feed
Paper park with auto
single sheet loading

Supplied with colour and mono ribbons , Front panel programmable Extra font cartridges available

£29

214

Ciizen 120D+

A very popular low cost mono printer centronics/ RS232/CBM 64 serial. Please specify interface when ordering (two year warranty)

Citizen 124D 24 pin Mono Printer

8K buffer expandable Push and pull tractor feeds 3 fonts with excellent letter quality (two year warranty)

Citizen Swift 9 pin Colour Printer

8 K buffer 240x240 DPI colour graphics Push and pull tractor feeds Excellent print quality (two year warranty)

Citizen Swift 24 pin Colour Printer

European Printer of the Year 1990 24 pin version of the 9 pin colour printer 360x360 DPI colour graphics Push and pull tractor feed

£149.95

£214.95

£204.95

€249.95

PERIPHERALS

We stock a large range of peripherals, all of the highest quality. If you can't see the one you require please give us a call to see if we stock it.



Mice and Trackballs

Naksha Upgrade Mouse Amiga/Atari switchable Simply the best 280 DPI resolution Ergonomic design Smooth precise operation 2 years guarantee Free mouse mat Free mouse pocket Now includes Operation Stealth from US Gold Only

GOVERNMENT, TRADE AND EDUCATIONAL ORDERS WELC

Mega Deals, Multi-Choice

cost Amiga/Atari acement mouse OPI resolution oth slick operation.



£29.95

CRQ 95

€26.95

€29.95

€79.95

a Trackball by Alfa

nable between Atari miga with the third

nust be the best trackball available

laksha Scanner e Amiga A500 Pl 32 grey shade eld scanner ge includes a hand scanner Interface supply unit can professional re "The Ultimate er Software'

(pansion Boards

A500 0.5 Mb RAM sion board

ses memory to 1 Mb technology sement for A501 ninutes switch.

1.5 Mb RAM

Version

sion need more memory is board is for you. an extra 1.5 Mb of o your machine a total of 2 MEGS ete with clock/ ar. Uses the latest logy DRAMS for low consumption. 12 s quarantee es Kickstart 1.3 or asily fitted into the der your A500. es no soldering (the of your A500 must loved for fitting the n'' Connector)

service available. for details

RAM 500 RX y expansion 2, 4, or 8 M 4, or 8 Mb fast r Amiga 500

Easily plugs into A500 Amiga bus through port Easily expandable zero wait states and hidden refresh lets you run larger and more sophisticated programs Allows creation of large and very fast RAM disks Test mode and software simplify troubleshooting On/Off switch

Supraram 500RX 2Mb Supraram 500RX 4Mb Supraram 500RX 8Mb

£195.00 €270.00 £420.00

External Disk Drives



Supradrive for Amiga

Using state of the art technology, these drives use the same amount of power as a floppy disk drive. These drives are shipped formatted and ready to use, so you can simply plug-in your drive. turn on your computer and the system is ready to use. The drive can be configured as autoboot or non autoboot, it can have upto 8Mb of Ram and as many as six SCSI drives can be connected together. The drives also come with "express copy", hard disk backup software, "superboot" and "supertools", file management and formatting programs

52Mb Hard drive with 0.5Mb Ram 52Mb Hard drive with 2Mb Ram 80Mb Hard drive with 0.5Mb Ram 80Mb Hard drive with 2Mh Ram 105Mb Hard drive with 0.5Mb Ram 105Mb Hard drive with 2Mb Ram

€449.00

£509.00

£549.00

€599.00

£599.00

£659.00

We also stock the range of Supra modems, phone for

Zvdec External Drive Very quiet Slimline design Quality citizen drive mechanism On/off switch on rear Long connecting cable 880K formatted capacity Fits all Amigas. Only



Master Sound -Mono Sound Sampler A low cost high features sound sampler package includes hardware and software with a host of features to sample and edit music live onto your Amiga. Only

Miscellaneous Midi Master - Midi Interface for the Amiga Midi in - 3X Midi out and Midi through Compatible with all leading midi software Fully OPTO isolated Includes two free midi cables Please state A500/1000/ 2000 when ordering. Only

Action Replay MKII by Datel

A whole host of features including Freezeframe, Boot Selector, Virus Detection and much much more. Only

Replacement Amiga A500 power supply Replacement internal disk drive for Amiga A500 (original Commodore one no modification required)



adds a new dimension to your games. Blasting out stereo sound at 5 watts per channel into two high quality 50 watt 3 way speakers. The pack comes complete with an AC power supply and as an added bonus there is a pair of free stereo headphones.

ONLY £44.95

DISKETTES

Amazing Offers on 3.5" DSDD KAO BULK DISKETTES 25 DSDD 135 tpi 50 DSDD 135 tpi 75 DSDD 135 toi 100 DSDD 135 tpi 200 DSDD 135 tpi

500 DSDD 135 tpi

1000 DSDD 135 tpi

€49.95

£34.95

£26 95

€57.95

€39.95

€69.95

£169.95 £309.95

All 3.5" disks are supplied with labels and are 100% error free. 2 for 1 guarantee.

Rainbow Diskettes

Red, green, yellow, orange, black, white. Colours and quantity of your choice

3.5" DSDD Disks 25 DSDD 135 tpi 50 DSDD 135 tpi 100 DSDD 135 tpi 200 DSDD 135-tpi

3.5" DSDD SONY BULK DISKETTES

25 DSDD 135 tpi 50 DSDD 135 tpi 100 DSDD 135 tpi 200 DSDD 135 tpi 500 DSDD 135 tp 1000 DSDD 135 toi £11:95 £21.95 £31.95 £37.95 £71.95

£13.75

£26.45

€84.95

£13.45

£23.95

£42.95

£81.95

£189.95

£349.95

Remember!! Remember!! Remember!!

We only supply top quality diskettes. Our 3.5" diskettes are manufactured by KAO and our 5.25" diskettes are manufactured by ATHANA

We do not sell substandard diskettes from the Far East.

MONITORS



Philips CM8833/II Stereo Colour Monitor All our monitors are of UK specification, are covered by a 12 month warranty and come complete with a connecting lead

£244.95

Media Direct Computer Supplies Ltd Unit 3 Railway Enterprise Centre Shelton New Road, Stoke on Trent Staffordshire ST4 7SH

Media Direct 0782 208228

DISKETTE STORAGE BOXES

All our storage boxes come with anti static lid, two keys and dividers where applicable



3.5" 100 capacity box	25.95
3.5" 80 capacity box	€5.45
3.5" 50 capacity box	€4.95
3.5" 40 capacity box	£4.45
5.25" 100 capacity box	£5.95
5.25" 50 capacity box	£4.95

Offer

Deduct £1.00 from above box price, if purchasing a quantity of diskettes. (Min 25 disks).



5.25" or 3.5" 10 capacity boxes	
	€0.95
5	£4.50
10	€7.95

Stackable Storage Boxes

These boxes are ideal for the person who requires an alternative to the standard style box or who has a large number of disks to store.



£16.45

Posso Box The Posso box holds 150 3.5" diskettes or 70 5.25" diskettes and can be stacked horizontally or vertically.

Please state 3.5" or 5.25" version when ordering

Bulk Storage Box Ideal for bulk storage of diskettes, each box can hold upto 250 3.5" diskettes

dishelles	
1 6 6 6 6 6 6 6	£22.9
3+	£21.9
5+	£20.9

Banx Box

Stacks horizontally and vertically and can hold upto 90 3.5" diskettes



	NAME OF TAXABLE PARTY.
1 2 2 3 4 3 7 7 7 8	£9.00
3+	£8.50
5+	28.00

JOYSTICKS

Speedking Standard	£9.95
Speedking Autofire	£10.95
Speedking Sega	
Megadrive	£10.95
Navigator	£13.95
Sting Ray Standard	£14.95
Sting Ray Autofire	£15.95
Sting Ray Sega Megadrive.	£.
Manta Ray Standard	£12.95
Manta Ray Autofire	£14.95
Manta Ray Sega	
Megadrive	£14.95
Zipstick Standard	£11.95
Zipstick Autofire	£13.95



Competition Pro 5000	044.05
Black Competition Pro 5000	£11.95
Clear	£11.95
Competition Pro Glo Extra	£13.95
Competition Pro Extra	£13.95
Competition Pro Star Python 1 Turbo III	£13.95
(QS137F)	€9.95
Python 3 Sega Megadrive	£9.95
Apache 1 (QS131)	£6.95
Flightgrip 1 (QS129F)	€8.95
Maverick 1 (QS138F) Chimera 3 Sega	£13.95
Megadrive (QS140)	TBA
Intruder 1 (QS149) Intruder 3 Sega Megadrive	TBA
(QS150)	TBA
Aviator 1 (QS155) Aviator 3 Sega Megadrive	ТВА
(QS156)	TBA

ACCESSORIES

of the highest quality	
General	
Mouse mat	£2.50
Mouse pocket	£1.50
3.5" disk drive cleaner	£1.95
5.25" disk drive cleaner	£1.95

Atari dust cover
Amiga dust cover
Star LC10 dust cover
Star LC24-10 dust cover
Star LC200 dust cover
Star LC200 dust cover
2 piece printer stand
Tilt 'n' turn monitor stand
Monitor plynth

£3.95

£5.95

€5.95

£5.95

£5.95

£12.95

£19.95

€9.95

€9.95

£9.95

Switches and Cables

Monitor Cables
Amiga to CBM 1084S
monitor cable
Amiga to Philips CM8833
cable
Amiga to scart cable
Amiga to Hitachi/Granada
7 pin din
Amiga to multisync 15 pin
3 row plug
Amiga to multisync 15 pin
3 way socket



Data/Printer Cables	
Parallel printer cablé	£7.95
36 way to 36 way	
centronics cable	£7.95
25 way D-type male/male	
cable	£7.95
25 way D-type	
male/female cable	£7.95
25 way D-type fem/fem	
cable	£7.95
where the transfer of	
Data Switches	
2 way parallel data switch	£12.95
2 way serial data switch	£12.95
3 way parallel data switch	£17.95
4 way parallel data switch	£22.95
The Control of the state of	
Miscellaneous	
Amiga 4 player adapter	£6.95
Atari 4 player adapter	£6.95
Mouse/joystic1: switcher	£12.95
Mouse/joystick extender	
cable	CE 05

PRINTER RIBBONS

We stock a la range of ribbons. can't see your par type listed then pl phone us for a qu	If you ticular ease	
Sfar LC10 mono LC10 colour LC24-10 mono LC200 mono LC200 colour LC24-200 mono LC24-200 colour	1 £2.95 £5.95 £4.95 £5.50 £10.95 £4.95 £11.95	5 £13.25 £26.75 £22.25 £24.75 £49.25 £22.25 £53.75
Citizen 120D Mono Citizen Swift 24 mono Citizen Swift 9	£3.29 £3.29	£14.80
colour Citizen Swift 24 colour Citizen Swift 9 colour	£3.29 £11.95 £11.95	£14.80 £53.79 £53.79
The state of the s	N 907	

EDUCATIONAL SOFTWARE



Spell Book (ages 4-9)
Things to do with words (ages 5-12)
Things to do with numbers (ages 5-10)
Let's spell at the shops (ages 4-10)
Let's spell at home (ages 4-10)
Let's spell out and about (ages 4-10)
Puzzle Book 1 (ages 5-adult)
Puzzle Book 2 (ages 5-adult)

BOOKS

€17

£17

£17

£17

£17

£18

218

£18

33

218

£27

€12

214

£32

227

£32

We stock a large range of Abacus books suitable for advanced programmers as well as beginners



Advanced system programmers guide Amiga 3D graphics basic programming Amiga basic inside and out Amiga C advanced programmers guide Amiga C for beginners Amiga DOS inside and out Amiga DOS quick reference Amiga desktop video Amiga disk drives inside and out Amiga for beginners Amiga machine language Amiga printers inside and out Amiga system programmers guide Best Amiga tricks and tips Making music on the Amiga

Quality and Value Direct to You

CONSOLES



Sega Game Gear

बितारि दिर्दे Official UK Version ONLY £94.95

Atari Lynx Software A.P.B £23.95 Blockout £23.95 £23.95 Blue Lightening California Games £23.95 Chess Challenge £23.95 Chips Challenge £23.95 Electrocop £23.95 Gates of Zendocon £23.95 €27.95 Gauntlet III £23.95 Klax MS Pacman £23.95 Ninja Gaiden £23.95 Pacland £23.95 Paperboy £23.95 Rampage Road Blasters €27.95 £23.95 £23.95 Robo Squash Rygar £23.95 Shanghai £23.95 Slime World £23.95 Turbo Sub £23.95 £23.95 Warbirds Xenophobe £23.95 Zaylor Mercenary £23.95 Atari Lynx Accessories

£9.95
£6.95
£9.95
£14.95
£12.95

It's not possible to list all Console Software as we hold large stocks. Please ring for latest releases and prices.

Car Lighter Adaptor Sun Screen

Carry Pouch

Mains Adaptor

Kit Bag

HOW TO ORDER



0782 208228



BY POST

Make cheques and postal orders Payable to MEDIA DIRECT. Please send this together with your name and address, daytime telephone number if possible and your order requirements, to:

MEDIA DIRECT COMPUTER SUPPLIES LIMITED DEPARTMENT 6 UNIT 3, RAILWAY ENTERPRISE CENTRE SHELTON NEW ROAD, STOKE ON TRENT STAFFORDSHIRE ST4 7SH

FAX: 0782 281506



Carriage charges Please add £3.35 per order for postage and packing. £5.00 for orders over £150.00

Software and cartridges £1.25 per item Guaranteed TWO Day delivery £6.95 Guaranteed NEXT Day delivery £9.00

Remember!!! Remember!!! Remember!!! Media Direct are a well established company with a reputation for its quality and service. A point to consider before purchasing your computer goods. So why not buy from us and put our reputation to the test.

All stocks, offers are subject to availability and to being the latest advertised packs and prices

(Pack details may vary from time to time) E&OE

Print No. 4-11 A. Tallinia	A STATE OF THE STA
rive Software	
urner II	£27.95
d Beast	£27.95
(idd)	£24.45
Palmer Golf	£27.95 £27.95
Squadron	£31.45
can	£31.45
ins	£24.45
down	£27.95
ball	£27.95
racey	£31.45
nite Duke	£27.95
inte Duke	£27.95
ten Worlds	£27.95
Ground	£27.95
ousters	£27.95
s 'n' Ghosts	£35.45
1 Axe	£27.95
2 Zwe	£27.95
Pond	£31.45
uglas Boxing	£27.95
Madden U.S. Football	£31.45
attle	£27.95
attio	121.55

/ Mouse

er Lair erboy III) /alker Defender iolf Tour sy Star II y III ge of Shinobi w Dancer

nan

he Hedgehog TBA Harrier II £27.95 €34.95 Hang On £27.95 League Baseball £27.95 Monaco G.P €27.95 Real Basketball £27.95 Thunderblade £27.95 of Sodan £31.45 of Vermillion £39.45 rforce II £27.95 awk £27.95 Cup Italia '90 €24.45 £31.45

ve Accessories power stick £32.95 rideo cable £6.95 £12.95 base converter \$27.95

Game Gear Software

£31.45

€27.95

€27.95

£27.95

£31.45

£46.95

£31.45

624 45

£27.95

£27.95

€24.45 TBA

£31.45

Atari Lynx

Atari Lynx Console with

Atari Lynx Console with

mains adaptor and

Atari Lynx Console

California Games

mains adaptor

Columns	£16.95
Pengo	£16.95
Psychic World	£16.95
Putter Golf	£16.95
Super Monaco G.P.	£16.95
Wonder Boy	£16.95
Woody Pop	£16.95
Dragon Crystal	£19.95
Donald Duck	£19.95
G. Loc	£19.95
Golden Axe	£19.95
Mickey Mouse	£19.95
Ninja Gaiden	£19.95
Outrun	£19.95
Space Harrier	£19.95
Shinobi,	£19.95
Baseball	TBA
Frogger	TBA
Joe Montanna Football	TBA
Kinetic Connection	TBA
Talot	TBA

Game Gear Accessories AC mains adaptor AV cable

Game Gear to Game Gear Game Gear TV tuner Rechargable battery pack

Car lighter adaptor

TBA

TBA

TBA

TBA

TBA

TBA

£119.95

£74.95

THIS MONTHS

SPECIALS

CUMANA EXT DRIVE

OFFER 2 ACCESSORY PACK ACCESSORY PACK

MOUSE POCKET,

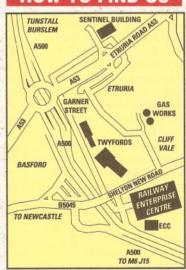
MOUSE DUST COVER

CUMANA EXT. DRIVE PLUS XCOPY PRO PLUS XCOPY 289.95

CUMANA EXT. DRIVE

OFFER 5 200 3.5" DSDD \$ 200 CAP BOXES 100 UAT 207.95 E78.95 267.95

HOW TO FIND US



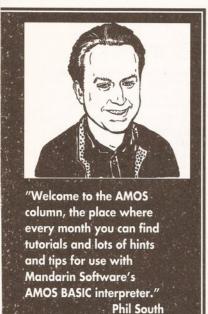
Come and visit our showroom where these and many other products are on display



Media Direct Computer Supplies Ltd Unit 3 Railway Enterprise Centre Shelton New Road, Stoke on Trent Staffordshire ST4 7SH

VERNMENT, TRADE AND EDUCATIONAL ORDERS WELCOME

Amos Action

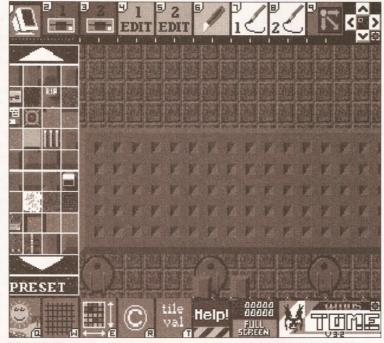


lot has been happening this month, not least of which was a call from Aaron Fothergill,

organiser of the AMOS Club and writer of *SpriteX*, *CTEXT* and *AMOS TOME*. Many thanks to Aaron for sending me a copy of *AMOS TOME* which I'm about to review. Thanks also to Oasis Software for dropping me a line about the *NCOMMAND* 2.02 extension for AMOS, a disk which adds some very clever routines to your AMOS system. And finally thanks to all of you who sent in some contributions for me to look at. For some reason I got an absolute *torrent* this month, and all of it was brilliant.

I'll get around to answering your letters in due course, but first of all a few pointers based on what I've received. If your program is good, but large, I'll review it, suggest alternative routines etc, and if it's really good I'll review it as PD and pass it on to an AMOS PD Library. If you have supplied a short program, such as a routine or PROC which could be used by anyone, I'll probably print it as a tip. But in all cases I would like the following: a disk with the program on, preferably with an uncompiled version of your AMOS code on it, a listing on paper, and return postage in the form of a first class stamped addressed jiffy bag just big enough for a disk. So there you are, that's how you can get your stuff looked at.

This month AMOS chief Phil South looks into AMOS TOME, the Oasis NCOMMAND extension disk, plus all the regular hints and tips



With TOME you save time and memory when creating mapped games. The program works like a collage; simply paste together your building blocks...

AMOS TOME

TOME is something that's much heard of and rarely seen in AMOS circles, and this is mainly because it's a super extension to the AMOS system which enables you to create mapped games with ease. In fact anything which would require screens to be linked in a certain order can be more easily carried out with TOME installed.

TOME began life as a small utility program on the Atari ST (spit!) which enabled the user to produce game backgrounds which were much larger than the actual physical screen.

Over the last few years the product has been improved, until, when AMOS was finished, an Amiga version of *TOME* was created. AMOS *Total Map Editor* is the ultimate MAP designer for use not just with AMOS but with any language on any computer!

The program takes the form of the *TOME Editor*, where all your bits of map are patched together and saved as a file, and the *TOME* extension, which is added to the AMOS system to do various map type commands for you.

The version I got to review is the newest AMOS 1.3 or Compiler compatible version called *TOME 3.2*, which has recently been supplied free to all previously registered AMOS *TOME* users, and is included in all new AMOS *TOME* packages. (Note: If you're still using AMOS 1.23, then I would advise you to upgrade to AMOS 1.32 right now!)

WHY USE TOME?

The reason for using *TOME* is that it enables you to create giant

screens in memory using a series of simple building blocks, these areas of memory are called MAPs – for obvious reasons.

You can design a giant MAP the height of many screens and it will not take up nearly as much memory as drawing a picture that big.

TOME works a little bit like a jigsaw or collage in that you first create building blocks called Tiles, you then use the editor to paste these building blocks on to your MAP area thus creating a giant picture.

Tiles are simply square blocks of a picture, cut out using the utility supplied with *TOME*. This utility cuts up a picture into 16*16 or 32*32 pixel blocks and stores them as AMOS Icons in an AMOS Icon bank.

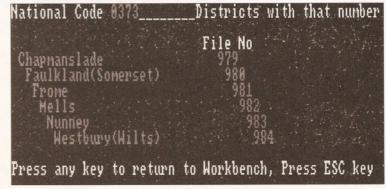
Tiles are created by drawing them on an IFF screen, starting from the Top Left (Tile number 0) and working right, then going to the next line, working right and so on. You then load up the TileMaker program, which converts the picture into AMOS Icons. AMOS Icons are areas of a screen which can be cut out and saved inside a safe area of memory ready for later use. They can be thought of as less flexible versions of AMOS BOBs.

The practical use of *TOME* can be seen in many different commercial games which have large scrolling areas, *Ghouls'N'Ghosts* by US GOLD and *Rainbow Islands* by OCEAN/GRAFTGOLD are two good recent examples.

INSTALLING TOME

Before you can use the *TOME* commands, or any of the programs on the *TOME* disk, you need to install the *TOME* extension on

continued on page 112



If you need to locate calls you've made, when all you have is a number, Natcodes is what you need. See Amos Hints and Tips for more details

AMOS HINTS AND TIPS . AMOS HINTS AND TIPS

Curs Off : Paper 22 : Pen 15 : Rem - J

Locate 0,0 : Print " X Hard is ";

Locate 0,1 : Print " Y Hard is ";

Locate 20,0 : Print X Sprite(9);"

Sprite 9.X Mouse, Y Mouse, 1

or whatever !

Every month I will be printing AMOS hints and programs from my own sources and from you the readers. If you have any hints and tips you want to send me (preferably accompanied by your listing on a disk), send them to: Phil South, AMOS Action, Amiga Shopper, 30 Monmouth Street, Bath, Avon, BA1 2BW. Or you can e-mail me on:

CIX – snouty@cix.compulink.co.uk Telecom Gold – 74:MIK2077 The Direct Connection – uad1135@dircon.UUCP

Tony Ashton has come up with the ultimate solution to sprite positioning. I'll let Tony tell the story:

"I often find that I need a bob or sprite to appear at a specific location. Also since I sometimes need to flash or change colours. I need to know which colour is at which location in my palette. For this reason I wrote the enclosed tool, which loads up the background scene, and picks up your bob/sprite so that you can position it exactly on the screen while showing the hardware co-ords. Click the sprite in place, and it gives you the screen co-ords. Now you can use the two menus to select the screen and sprite palettes. Highlight the colour you want to alter and the program prints the hex number of the colour to the screen. Now you have a record of all you need. To change the sprite you position, simply alter the sprite number in the XMouse/YMouse Do Loop."

A neat and quick programming util, which you could program as an accessory. What about writing a way of saving the data in a meaningful form to a file or the printer? Any ideas how that could be done? Thanks anyway to Tony. This is an excellent example of the programs I like to see: short, neatly and logically written, and useful too.

X Sprite - Y Sprite by Tony Ashton

```
^{\prime} Converts Sprite Co-ords to Screen \ensuremath{ \mathcal{A}} Co-ords
```

' Shows Sprite Register

 $^{\prime}$ Position sprite - click mouse - $\mbox{\ensuremath{\square}}$ shows screen co-ords

' Menu shows colour chart & Hex no. 4 (excl. colour 0 (black))

' Select Hex no. - click left mouse J

- Hex no, printed to screen

' Move colour charts to convenient J position by "picking up" with left ' mouse.

'Change to required sprite in X J Mouse, Y Mouse loop

Cls

Erase 1

F\$=Fsel\$("DF0:",""," Load Background ↓
Picture ")

If F\$="" Then Edit Load Iff F\$,0

Load III F\$,0

SPR\$=Fsel\$("*.Abk",""," Load Related ↓
Sprite Bank ")

If SPR\$="" Then Edit Load SPR\$,0

Get Sprite Palette

```
Locate 20,1 : Print Y Sprite(9);"
If Mouse Key=1 Then Goto LABEL
Loop
LABEL:
Locate 28,4 : Print "Sprite";
Locate 28,5 : Print "Register";
For C=16 To 31
Locate 28,C-9
Print Hex$(Colour(C),3)
Next C
Locate 0,4 : Print "Screen";
Locate 0,5 : Print "Register";
Locate 0,7
For C=1 To 15
Print Hex$(Colour(C),3)
Next C
Locate 0,0 : Print " X Screen is ";
Locate 0,1 : Print " Y Screen is ";
Locate 25,0 : Print X Screen(1);" ";
Locate 25,1 : Print Y Screen(1);" ";
Menu$ (1) ="
            0 to 15 "
Menu$(2)="
                        16 to 31 "
For D=1 To 15
  Menu$(1,D)="(IN 1,"+Str$(D)-""+")→
              (BA 30,12)"
Menu$(1,D,1)=Hex$(Colour(D),3)
Next D
For C=16 To 31
Menu$(2,C)="(IN 1,"+Str$(C)-""+") →
(BA 30,12)"
Menu$(2,C,1)=Hex$(Colour(C),3)
Next C
Menu On
```

Tony's excellent program gave me an idea, and I whipped up this little program to show up mouse co-ords. I know the thing which flummoxed me about limiting and reading the mouse over certain points on the screen was positioning. And this program enables you to do this very accurately. Load an IFF picture, preferably the one you want to locate the mouse over, and then just read the figures (and write them down) as you move the mouse over the screen.

Locate 28,25 : Pen 24 : Inverse On : →

Print Hex\$(Colour(Choice(2)),3)

Mouse locutor

If Choice

End If

'A program to show the location of $\mbox{\ensuremath{\beth}}$ the mouse on screen, for positioning $\mbox{\ensuremath{\beth}}$

```
over an IFF fileof your choice ...
Paper 0 : Clw
Curs Off
F$=Fsel$("*.IFF",""," Load Background J
If F$="" Then Edit
Load Iff F$,0
Locate 0,0
Print "Snout's Mouse Co-ord Engine"
Locate 0,1 : Print "X= " : Print J
"Y= "
Locate 0,20 : Print "CTRL-C to stop"
  Y1=Y Mouse
   X1=X Mouse
   Y1$=Str$(Y1) : X1$=Str$(X1)
  Locate 6-Len(X1$),1 : Print X1 :↓
Locate 6-Len(Y1$),2 : Print Y1
```

And finally from Graham Jones, a replacement for the Sort routine on page 59 of the AMOS manual. Graham invented this routine as part of an excellent program he wrote called *Natcodes*, which will soon be appearing as licenseware. This program takes the STD codes for different parts of the country and tells you where that place is. The phone book tells you the place and then the number. This way you can type in a code you've dialled and find out where it was you were calling.

'Stringsort' by GH Jones

```
Screen Open 0,640,256,4, Hires
Paper 0 : Clws
Locate 0,0
Print "This routine replaces that J
given in the "
Print "AMOS manual for the Sort →
Print "It can also be modified to J
use variables."
Print
Print "<Press a key>" : Wait Key : Cls
Input "Enter max No. of Array values J
";N
Print : Inc N
Dim AS(N)
P-1
Repeat
    Input "Enter string →
(Null to stop) "; A$(P)
   Inc P
Until A$(P-1)="" or P=N
Sort A$(0)
For T=N-(P-2) To N
   C=I-(N-P+1)
   A$(C)=A$(I)
   A$(I)=""
Next I
Cls
Print "Sorted array in ascending →
order." : Print
For J=1 To N
   Print A$(J)
Next J
```

Wait Key

continued from page 110

to your copy of AMOS. Once the extension is installed into AMOS, you can use the AMOS *TOME* commands within your programs or even in direct mode, as they become part of the AMOS Language. Installing *TOME* 3.2 is a little more taxing than previous versions as you have to bolt on the thing manually rather than just running a neat install program. This is no real problem though.

To install the *TOME* tools, just load the TOME_INSTALL.AMOS program into your AMOS 1.3 and run it. Then all you need to do is to select which version of AMOS it is that you wish to install the extension on to. The program will then look for a disk called AMOS: (if you have ASSIGNed this on your hard drive it will also work) and save a program called TOME.Lib into your AMOS_SYSTEM directory. Once this is done, you can quit the TOME_INSTALL program.

The next step is to load in the AMOS configuration program. In 1.3 of AMOS it's called CONFIG1_3.AMOS. Next you will have to load the default configuration.

After carrying out the above steps you have to select the LOADED EXTENSIONS item. This will give you a listing of all the extensions that have been installed into AMOS. You will probably have something like the following:

1:AMOS_SYSTEM/Music.Lib 2:AMOS_SYSTEM/Compact.Lib 3:AMOS_SYSTEM/Requester.Lib 4:

5:AMOS_SYSTEM/Compiler.Lib 6:AMOS_SYSTEM/Serial.Lib 7:

8:AMOS_SYSTEM/CTEXT.Lib 9:AMOS_SYSTEM/Range.Lib

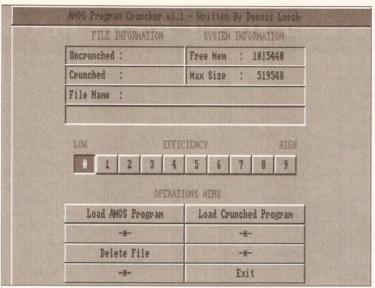
next you have to click on the blank Line 7 and enter:

AMOS_SYSTEM/TOME.Lib

then save that configuration as the default. Now when you reboot your AMOS, it should load up with the TOME extension installed, ie it will show up on the list of loaded extensions when AMOS starts.

DOCUMENTATION

The docs to the *TOME* program are featured on the *TOME* disk as a home built hypertext program. You can click on various text screens and get info about the program, roaming around the text for the manual in an interactive way. I must admit this is quite impressive, but I still prefer paper manuals. All the same the information in the *TOME* hypertext manual was easy to obtain and fast



NCOMMAND in action. It adds all the usual characterisitics of Workbench 2. Check boxes, number requesters and text lines all feature

too. Not bad for an AMOS program, eh?

THE TOME EDITOR

The TOME editor enables you to create, edit and save all of your game Maps. It is a powerful map editing system which includes simple drawing facilities similar to those found in *Deluxe Paint*, therefore, to get the most out of the system, you must have at least 1Mb of memory.

When you load the editor you see that the screen is divided into four main parts. The first two are Icon bars which run along the top and bottom of the screen and control all of TOME editor's functions. Each bar is divided into a number of small Icons, and as you click on an Icon on the top bar a new selection of options appear on the bottom bar.

The next part of the screen at the far left is the tile selector and contains copies of all the Tiles you created with a paint program and TileMaker. The scroll arrows at the top and bottom of this area allow you to move through a selection of your Tiles. You can also click on the right hand button while positioned over the map to select a tile. At the bottom of this part of the screen is an Icon with the word PRESET on it. If you click on this you will see the current range of TILEs replaced with another set, a user defined set.

The last bit of the screen is of course the Map itself. This is a large area just off centre and to the right of the screen. To move around the MAP you can use the joystick, cursor keys or the little arrows in the far right corner of the top Icon bar.

NICENESS...

Isn't this an Edna Everage song? Sadly no, it's the configure *TOME* editor menu. The Niceness menu option enables you to configure the editor to suit your own tastes.

The different options displayed on the menu enable you to change the screen from PAL to NTSC, switch on the cursor co-ordinates, adjust the Tile/Icon bar palettes, save the settings exactly how you want them and even return everything back to their default states, the usual config fare.

The palette controls are the

your mouse movements and will create instant mazes as you draw. This is a really good feature, but Auto Map is even better. Whereas Maze Mode will follow your mouse movements to produce a maze of your own design, this mode goes a step further and does all the work for you. This mode can take a while especially when used on large Maps.

THE TOME COMMANDS


The actual *TOME* extension only works from within AMOS and on files created with the *TOME* Editor. Here are some of the commands you can use from within AMOS:

MAP DO x,y

Redraws the map starting from map co-ordinates "x,y" to the current screen. It's suggested by the manual that you draw your maps to a single buffered screen and SCREEN COPY them to a double buffered screen, as drawing icons to a double buffered screen is very slow.

MAP TOP x,y
MAP BOTTOM x,y
MAP LEFT x,y
MAP RIGHT x,v

These four commands are exactly the same as the MAP DO command,



The Niceness menu of TOME enables you to adapt the editor to your own taste. The palette controls are similar to those of *SpriteX* (seen above)

same as in the AMOS Sprite editor (and *SpriteX*), and enable you to set either the colours of the control icons or the tiles (to your own preference). Simply click on the colours you want to change, and use the sliders to set the RGB values.

AUTO MODES

There are a couple of automatic modes you should know about. First is Maze Mode. By using this and selecting Tiles for corners and junctions etc, *TOME* will follow

except that they only redraw one edge of the display area. This is very handy for fast scrolling.

MAP VIEW x1,y1 to x2,y2 This command creates a window to which TOME will limit all of the MAP drawing functions. Obviously the window cannot be any bigger than the currently defined screen.

TILE SIZE x,y

This sets the size of the tiles to be used. Normally X & Y will be either

16 or 32, but smaller sizes can be used.

MAP PLOT t,x,y

Places tile "t" at co-ordinates x,y in the map. The same as using the DRAW function within the TOME Editor.

tx=MAP X

Returns the width of the current map in TILEs. The width is passed back into variable "tx".

ty=MAP Y

Returns the height of the current map in TILEs. The height is passed back into variable "ty".

xt=XTILE(x)

Changes pixel co-ordinate "x" into a TILE co-ordinate. The co-ordinate is passed back into variable "xt".

yt=YTILE(y)

Changes pixel co-ordinate "y" on to a TILE coordinate. The co-ordinate is passed back into variable "yt".

tn=MAP ↓
TILE(x,y)

Returns the tile number as found at MAP coordinates "x,y" into variable "tn". Changes the TILE value list bank from the default of 8 to "b". This is very handy if you want to keep multiple TILE value banks in memory at one time.

=MAP CHECK

This function will run through the map data, checking all the tiles used in the map against those available in the tile bank. If a tile is used in the map which isn't available in the tile bank, then the function will change its tile number to zero. MAP CHECK returns the number of tiles that it has had to change.

OH GOODIE!

The AMOS TOME Goodies Disk is only available to registered AMOS TOME Users, and includes three new games written with AMOS TOME.

today, and create game maps as big as your ideas.

NCOMMAND

NCOMMAND caused a bit of a surprise, as it was sent directly to me without any warning whatsoever. The idea behind it is apparently to add some commands to AMOS which make it look just like Workbench 2.0, although why you'd want to do this, I'm not too sure. But it sounded interesting so I thought I'd take a look at it. Initially I got it wrong; the purpose of the program is actually to "emulate a Workbench 2.0 environment" to produce "professional quality displays" with the minimum of fuss and bother.

The program has got a few restrictions; it uses zones 1-210 so

you can't use them, it also uses icons 100-115 so you can't use them either. This shouldn't be too much of a problem if you only intend to program professional displays or utils, and besides this subsystem doesn't lend itself to games anyhow.

The NCOMMAND commands are actually a set of AMOS procs, so you don't have to install them directly to the system and they don't become part of the system. You simply load up the NCOMMAND program, add

your program to the bit in the code where it says *add your* program here, and then use the commands in the setting up of your screens.

The command set includes all the usual Workbench 2.0 stuff like buttons, check boxes, rotating requesters, boxes, text lines where you can add text, and number requesters too.

In addition to the above the colour palette has been chosen to coincide with the Workbench 2.0, colours, and the effect, although not exactly like Workbench 2.0 is very professional.

NCOMMAND adds a lot of new instructions (such as Procs) to your programs. Unfortunately this does mean that every program you merge with NCOMMAND goes up in size by the size of NCOMMAND, which amounts to about 63K. Still, if it's a small util you're creating, you're not going to worry about that too much. The documentation details the new commands at your disposal in a nicely DTPed paper manual, which also has instructions on how to use the program.

DON'T FORGET...

The AMOS conference which can be found on CIX, has bundles of programs and bags of hints and tips for all AMOS users.

Join CIX by dialling their voice line and asking for details on 081 390 8446, or just log on to 081 390 1244 and have your credit card ready.

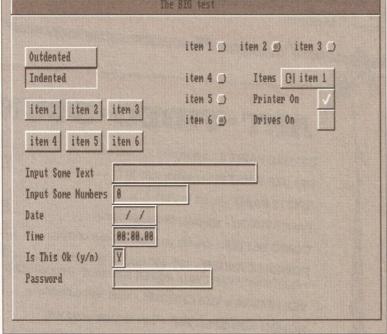
TO SUM IT ALL UP

NCOMMAND is well programmed. Although it is not an exact replica of Workbench 2.0 buttons etc, it's good enough to pass for it at a glance. And this is a very clever way of adding commands to the system without actually building an extension module, as Aaron Fothergill did for TOME.

No sir, this is straight AMOS, and very good it is too.
Congratulations are in order to the author Dennis Leech for coming up with such an original and well organised utility.

TIME TO GO

OK, that's all we have time for this month. Sad to say there was no room for our usual AMAL tutorial or AMOS PD reviews, but no big loss, we'll catch them again next time. Join me again next issue for more AMOS action. See you then!



If you're thinking that this looks familiar, then you'd be right. NCOMMAND's purpose is to emulate that authentic Workbench 2 look and feel

=TILE VAL(x,y,1)

Returns the value from list "I" of the tile at MAP co-ordinates "x,y".

MAP BANK b

Changes the bank used for map storage to bank b.

Normally, the default is bank 6, which you should reserve to the length of the map, and then load the map in. e.g

Rem this finds the length of J
the map
Open in 1, "Mymap.map"
L=Lof(1)
Close 1
Rem This loads the map
Reserve as work 6, L
Bload "Mymap.map", start(6)
TILE BANK b

These are: Magic Forest II,a horizontal scrolling platform game. Green Flag, an Isometric 3D scrolling game. The Dungeon, a dungeon Master style 3D dungeon game. All three are supplied in AMOS 1.3 form, so that you can use the routines in your own games. The TOME Goodies Disk 1 costs £5 and is only available to registered TOME users who have sent in their registration card.

CONCLUSION

AMOS TOME is just one of those things you have to have if you're serious about AMOS. TOME costs just £24.99 (or £19.99 to AMOS Club members) from Shadow Software. The next upgrade is said to be TOME 4, release date expected to be some time around March 92. But don't wait for that. Install TOME

SHOPPING LIST

00000000

AMOS can be obtained from your

local stockist or from:
Europress Software
Europa House
Adlington Park
Macclesfield
SK10 4NP

20625 859333

All AMOS PD software and licenseware can be obtained from:
Deja Vu Software (aka: the AMOS PD Library)
25 Park Road
Wigan
WN6 7AA

☎ 0942 495251



AMIGA A500 PLUS PACKS

Latest enhanced Amiga from Commodore with 1MB of RAM, Kickstart and Workbench Version 2.04. Complete with mouse, STANDARD TV modulator, manuals etc.

Contents as standard pack plus the following: The Simpsons • CARTOON CLASSICS Captain Planet • Lemmings • DeLuxe Paint III

Latest enhanced Amiga from Commodore with 1MB of RAM,
Contents as Cartoon Classics Pack plus:- Robocop • Batman-The
Movie • Indiana Jones • Ghostbusters II • Microswitch Joystick • Dustcover • Mousemat

£329.99

£349.99

£369.99

COLOUR MONITORS

DYNAMITE EXCLUSIVE

PHILLIPS 3332 15" FST TV/MONITOR

High quality FST TV with dedicated monitor output. Complete with remote control, sleeptimer, cable and a 2 year guarantee! PLUS FREE F19 STEALTH FIGHTER

All this for the DYNAMITE price of

£239.99

PHILLIPS 8833 MKII DEDICATED STEREO MONITOR

Complete with cable

£229.99

COMMODORE 1084S STEREO MONITOR

£229.99

ART · VIDEO · SOUND

DELUXE PAINT II - a bargain! £19.99 DELUXE PAINT III - upgradeable to IV £19.99 SPRITZ PAINT - joyful to use! £14.99 FANTAVISION - special effects generator £19.99 COMIC SETTER - create your own colour comic £19.99 POWER SCANNER - 100-400 dpi, 64 grayscales £99.95 POWER SCANNER - 100-400 dpi, 64 grayscales £99.95 * FREE SPRITZ PAINT WITH POWER SCANNER WHILE STOCKS LAST! VIDI - AMIGA + VIDI CHROME - start frame grabbing £79.99 ROMBO RGB SPLITTER - Can also be used with DIGIVIEW £59.99 COMPLETE COLOUR SOLUTION - everything you need + PHOTON PAINT II £19.95 MUSIC X JUNIOR - brilliant for beginners £19.95 4 PORT MIDI + MUSIC X JUNIOR - excellent combo £49.95	PARCE VILLE	£9.99
SPRITZ PAINT - joyful to use! \$14.99 FANTAVISION - special effects generator \$19.99 COMIC SETTER - create your own colour comic \$19.99 POWER SCANNER - 100-400 dpi, 64 grayscales \$99.95 POWER SCANNER - 100-400 dpi, 64 grayscales \$19.99 **FREE SPRITZ PAINT WITH POWER SCANNER WHILE STOCKS LAST! **IT TO STOCKS LAST! **TO STOCKS LAS	DELUXE PAINT II - a bargain!	£19.99
FANTAVISION - special effects generator COMIC SETTER - create your own colour comic POWER SCANNER - 100-400 dpi, 64 grayscales FREE SPRITZ PAINT WITH POWER SCANNER WHILE STOCKS LAST! * FREE SPRITZ PAINT WITH POWER - start frame grabbing VIDI - AMIGA + VIDI CHROME - start frame grabbing ROMBO RGB SPLITTER - Can also be used with DIGIVIEW COMPLETE COLOUR SOLUTION - everything you need + PHOTON PAINT II \$19.95 MUSIC X JUNIOR - brilliant for beginners \$29.95	DELUXE PAINT III - upgradeable to IV	£9.99
COMIC SETTER - create your own colour comic	SPRITZ PAINT - joyful to use!	£14.99
POWER SCANNER - 100-400 dpi, 64 grayscales	FANTAVISION - special effects generator	£19.99
POWER SCANNER - 100-400 dp, or specific to the	COMIC SETTER - create your own	£99.95
VIDI - AMIGA + VIDI CHROME - start frame grabbing	DOWER SCANNER - 100-400 OPI, O 19 WHII F STOC	KS LAS !!
COMPLETE COLOUR SOLUTION - everything you need + PHOTON PAINT II \$19.95 MUSIC X JUNIOR - brilliant for beginners \$29.95	* FREE SPRITZ PAINT WITH POWER Start frame grabbing	£79.99
COMPLETE COLOUR SOLUTION - everything you need + PHOTON PAINT II \$19.95 MUSIC X JUNIOR - brilliant for beginners \$29.95	VIDI - AMIGA + VIDI CHROME Standard be used with	000 00
need + PHOTON PAINT II	ROMBO RGB SPLITTER - Call also do de	£59. 99
MUSIC X JUNIOR - brilliant for beginners	DIGIVIEW	£129.99
MUSIC X JUNIOR - Dilliant to the sycolleget combo £29.95	need + PHOTON PAINT II	£19.95
	MUSIC X JUNIOR - brilliant for beginners	£29.95
4 PORT MIDI + MUSIC X JUNIOR - excellent services 49.95 MUSIC X - latest version for the professional	MUSIC X - latest version for the professional	

DYNAMITE COMPUTERS DIG DEEP FOR THESE SPECIAL BARGAINS....

CARTOON CLASSICS SOFTWARE PACK Bart Simpson .v. Space Mutants • Lemmings • Captain Planet	£19.99
'SCREEN GEMS' SOFTWARE PACK Back To The Future II • Nightbreed • Shadow Of The Beast II • Days Of OFFICIAL COMMODORE A501 1/2 Meg Upgrade	Thunder . £19. 99
ASTRA TEN GAME SOFTWARE PACK RRP £279 DataStorm • Dungeon Quest • E-Motion • Grand Monster Slam • Kid Glo	oves el£19.99
GFA BASIC 3.5 INTERPRETER RRP £49.95	

DISK DRIVES

FREE DYNAMITE DISK DRIVE STARTER KIT WITH EVERY DRIVE PURCHASED FROM THIS SECTION! Starter Kit comprises:- 31/2" disk drive cleaner kit • Pack of ten 31/2" disks • 40 capacity k

DIRECT A500 roples	odpacity lockable disk box
DIRECT A500 replacement drive, no modifications required 31/2 EXTERNAL PC880A POWER DRIVE featuring anti-pilet.	
PC880A POWER DRIVE featuring anti-click	0740-
GVP Series II HD8 + 52Mb board 45	£119.99
GVP Series II HD8 + 105Mb hard disk	£539.99

STAR/CITIZEN PRINTERS £11499

CITIZEN 120D+ RRP £232.83 144/30 CPS, 4K Buffer, 2yr guarantee

STAR LC20 RRP £238:83 150/38 CPS, Multiple Fonts, 240x240 dpi

CITIZEN SWIFT 9 RRP \$280.83 192/48 CPS, colour kit option, 2 yr guarantee

STAR LC200 COLOUR RRP £304.33 185/40 cps, with colour & mono ribbon

CITIZEN 224 (New) RRP 5316.08 192/80 cps, colour kit option, 2 yr guarantee \$214.99

WAMITE

STAR LC24-200 MONO RRP 5351-83-220/55 cps, 24 pin 360 dpi, 7K Buffer expandable to

£129,99

£169,99

£18499

CITIZEN PN48 (New) RRP 5381.88 39K

Portable A4 notebook £249₉₉ printer with 'laser quality'

STAR LC24-200 COLOUR RRP 5410.00 220/55 cps, 24 pin colour, 30K buffer

CITIZEN SWIFT 24e RRP £428.88

216/80 cps, colour option, 2 yr guarantee £269.99

ACCESSORIES

£3.99 Parallel Printer Cable. £3.99 Universal Printer Stand.... 500 sheets of continuous £4.99 paper.....

Colour kit option for £26.95 Swift 9/224/24e.

ACCESSORIES & EXTRAS

Pack of 10 blank 31/2" DS/DD disks £4.99

Box of 50 blank 31/2" DS/DD disks .. £19.99 512K RAM expansion

(Plus compatible)£19.99

512K RAM expansion with clock £24.99

1Mb RAM expansion (upgrades

Amiga dustcover + Resolution 101

Euromouse (quality replacement mouse)£12.99

80 capacity lockable disk box £5.99

150 capacity 'stronghold' box (lockable)£17.99

6mm quality mousepad£2.99

ALL PRICES INCLUDE VAT at 17.5%

TO PLACE YOUR ORDER PHONE THE DYNAMITE HOTLINE

DYNAMITE HOUSE, 44a STANLEY STREET, BEDFORD

HOW TO ORDER



Call us NOW on 0234 214212

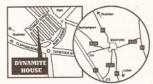
Send cheque or postal order to



DYNAMITE COMPUTERS Dynamite House 44a Stanley Street Bedford MK41 7RW

NB Please write cheque guarantee card number on the reverse of cheque to ensure same day clearance (cheques without card number subject to 10 day clearance) Call into our showroom for a fast and friendly service

Retail/Queries 0234 364428



DELIVERY CHARGES*



£2.95 for orders less than £100 £4.95 for orders over £100 Next day express service £7.50

*Charges applicable to UK mainland only

PLATINUM SERVICE CARD

Only £19.99!

Features: •Next day courier delivery •30 day exchange for new

•1 year guarantee giving free collection and delivery

should a fault occur



"If MIDI throws you into a muddle, then that's where I step in. Magic with your MIDI was never easier."

Paul Overaa

he other day I was asked why the MIDI Standard doesn't get altered to include more channels. Although a lot has been written about MIDI messages, their layouts and their uses, no-one seems to have dealt with the structure of these messages from an 'overall plan' type of viewpoint. As it is the MIDI spec's status byte structure definition which limits the MIDI messages that can be formed it seemed worthwhile spending some time discussing how the various message classes were created.

Before this, a few words about the main categories of messages supported by MIDI: At the highest level MIDI distinguishes between Channel messages (those which contain a channel number) and System messages. Channel messages can be one of two types -Voice messages, which are concerned with creating melodies/rhythms and selecting various sounds etc, and Mode messages which define different message interpretation schemes. System messages deal with the transmission of information of interest to the MIDI system and they come in three forms: Common, Real-Time and System Exclusive (SYSEX).

STATUS BYTE LAYOUT

For the moment it's the status byte layout which concerns us: Status byte values have the most significant bit of the byte (bit 7) set high. However this distinction is only the beginning of the hierarchy within the multi-byte MIDI message system, but it's not hard to see that this scheme immediately limits the number of different messages that MIDI can use there are effectively only 7 bits of the status byte available to represent different message types).

Now let's look at the status byte bits b6 – b4. These can form eight different patterns: 000, 001, 010, 011, 100, 101, 110 and 111. Seven of these are used to define channel

Don't skip

In this month's instalment Paul Overaa takes a look at the MIDI standard and explains just how the various classes of MIDI messages can be categorised...

Figure 1: Channel messages in the status byte					
b6	b5	b4	Message Type		
0	0	0	Note Off		
0	0	1	Note On		
0	1	0	Polyphonic key pressure		
0	1	1	Control Change		
1	0	0	Program Change		
1	0	1	Channel Pressure		
1	1	0	Pitch Bend Change		

messages as shown in Figure 1.

These bit patterns have been designated as channel messages. Where does the channel number go? It's stored in the lowest four bits b3-b0 of the status byte number. Channel numbers 1-16 are stored internally as the numbers 0-15, so a note-off status byte for channel 1 is represented as shown in Figure 2.

discussion as it has nothing to do with channel messages at all – it has been reserved for various system messages as shown in Figure 3.

For these System messages, bits b6-b4 can only take the value 111, because all of the other combinations have been used to represent channel message types. So how are the System messages that, with the exception of SYSEX status byte (which defines its own special group of 'non-standard' messages), are collectively called System Common messages. Figure 4 shows how the bit values fit into the overall scheme of things.


If bit 3 is set high (ie to 1) we get the sub-group, called the real-time message group as shown in Figure 5.

That's covered the ideas behind the status byte, now we can look at the purposes of the messages...

SYSTEM MESSAGES

The messages vary in length... some are single byte, some contain 2-3 bytes, others more. Real-time (RT) messages contain a single byte, ie the status byte is actually the whole message. There are RT messages for Start (decimal 250), Stop (decimal 252), Continue (decimal 251), Active-Sensing (decimal 254), System-Reset (decimal 255), and Timing-Clock (decimal 248).

Start, Stop and Continue announce the obvious... if for



This, incidentally, explains why the 16 conventional MIDI channels limit exists: Four bits b3-b0 can *only* store 16 different patterns... 0000, 0001, 0010, 0011, 0100, 0101, 0110, 0111, 1000, 1001, 1010, 1011, 1100, 1101, 1110, and 1111. So, unless the whole of the status byte was redefined and expanded, it's impossible to include more than sixteen channels.

In defining the channel message status bytes, the bit patterns have taken up all of the combinations in the upper four bits except for one... the pattern 1111. I didn't include this combination in the above

represented? It's easy... System messages do not have a channel number, so bits b3-b0 can be used to identify 16 different types of system message. What happens is that b3 is used to indicate one of two message sub-classes. If the value of b3 is zero we have a group

instance you hit the start button on a drum machine, it will transmit a 'start' message. Active Sensing is one of those background messages you'll never see in your sequencer event lists – units which implement active sensing can tell whether there are communications problems by

b6	b5	b4	Message Type
1	1	1	System Messages

a beat!

Figure 4: The various MIDI system messages					
	b3	b2	b1	bO	Message Type
	0	0	0	0	SYSEX Message
	0	0	0	1	Midi Time Code
	0	0	1	0	Song Position Pointer
	0	0	1	1	Song Select
	0	1	0	0	Undefined
	0	1	0	1	Undefined
	0	1	1	0	Tune Request
	0	1	1	1	End of System Exclusive

transmitting 'dummy data', streams of active sensing messages, during the times when there is no other data on the MIDI line. If a unit which was receiving such messages suddenly finds that there is no real MIDI data and no active sensing messages either then it will switch off its sound generators as a safety precaution. When you buy a piece of MIDI equipment you'll get a manual including a MIDI Implementation Chart. This gives a standardized summary of the facilities on offer and you'll see details on active sensing. System Reset is a command which will force a piece of equipment to

246) asks all synthesizers to tune their oscillators. Song Select (decimal 243 followed by a number from 0 to 127) enables you to specify a song by providing a reference number - if, for instance, you've a selection of songs programmed into a drum machine you can use this message to make selections automatically. Song Position Pointer messages allow songs and sequences to be started from places other than the beginning. They're three bytes long and consist of a status byte (decimal 242) followed by the two data bytes which identify the start. For the

Figure 5:	The rea	al-time	messa	age group
b3	b2	b1	bO	Message Type
1	0	1	1	Continue
1	0	0	0	Timing Clock
1	1	0	1	Undefined
1	0	1	0	Start
1	1	1	1	System Reset
1	1	0	0	Stop
1	0	0	1	Undefined
1	1	1	0	Active Sensing

assume a 'just switched on' state.

Timing clocks are transmitted by sequencers, drum machines, master keyboards etc, as a means of keeping everything 'in sync' – since they provide a timing reference to be used by all units, it's obvious that only one MIDI unit should be generating them at any one time. You'll also read about three common messages... Tune Request (decimal

techies the gory details are shown below... the two data bytes are sent as low byte followed by high byte and because only 7 bits of each byte are used, you combine the lower 7 bits of each data byte to produce a 14-bit number and it's this number which identifies the starting position – it identifies the MIDI beat, (1 MIDI beat = 6 clocks) and corresponds to a starting resolution of one semi-

quaver in a song, see Figure 6.

CHANNEL MESSAGES

Channel messages constitute the largest of the MIDI message groups. In the MIDI spec these messages are divided into two sub-categories: 'Mode messages' affect the way that units interpret the data they handle, and 'Voice messages' are concerned with sound production.

Synthesizers contain sound generators, 'voices'. 'Voice assignment' is the term given to the process of routing note-on and note-off data from the keyboard (or MIDI terminals) to the voice circuitry – so that the right notes are played with the right sounds. With MIDI the

to four possibilities and the MIDI standard sets out the definitions shown in tables 1 and 2...

THOSE MIDI MODES

Well, that covers the details. Now for the question which everyone asks at one time or other... What does it all mean? Here's a condensed version of the main ideas: Mode 1, because it disregards channel info, is only useful as a 'fail safe' mode. A unit set to Mode 1 will respond to any channel message it receives. It's useful for trouble-shooting, checking leads etc, but there are few occasions where you would deliberately want a single unit to respond to data from all channels!

Mode 2 (OMNI ON / MONO) is another mode which ignores channel selectivity. You can forget about this mode – rumour has it that the definition was a mistake and it has no obvious advantages or uses!

Mode 3, (OMNI OFF/POLY ON) is the most widely used of all the MIDI modes. Synthesizers will transmit polyphonic data on the selected

Figure 6: Song Position pointer message layout... a 14 bit number corresponds to the start position in terms of MIDI beats.

1st byte	2ndb	yte	3rd byte
242	0111	1111	Ohhh hhhh
	hh hhh h	111 1111	Resulting 14-bit number
	bit 13	bit 0	

relationship between the sixteen available channels and the voices also has to be defined and here the MIDI standard specifies separate modes of operation. These modes are usually selectable by front panel operations or by remote selection via an appropriate MIDI message.

There are two variables involved: The first option is whether the unit is going to receive data on all 16 channels or not - the term for the former state is OMNI ON, that for the latter is OMNI OFF. In short, when you select a mode that is OMNI ON based... every channel message that the unit receives will be acted upon, meaning that you loose the benefits of channel selectivity! The other characteristic under your control is whether you specify polyphonic or monophonic operation. Here the situation tends to get complicated... MONO, when on, restricts the assignments of voices to one voice per channel. With POLY ON (POLY ON = MONO OFF), any number of voices can be assigned by the MIDI unit's voice assignment mechanism.

The various pairs of combinations of these choices lead

channel, and any receiving equipment which is in this mode (and set to receive on the same channel) will interpret and use the information to play polyphonically.

Mode 4 is special. With Mode 4 selected each synthesizer voice gets its own channel number. With an 8 note polyphonic synthesizer tuned to basic channel 1 the first voice responds to data received on channel 1, the second to data on channel 2 etc. In other words Mode 4 uses a 'user-definable' set of MIDI channels for its operations. As far as applications (eg MIDI guitar control) go, there are some grey areas but there's no doubt that it does have some interesting potential.

Although there are only four official MIDI modes, the facilities now offered on some expander units have added an interesting new slant to the MIDI mode debate. Many multi-timbral expanders and synthesizers can now be set up to behave as though they are two or more separate synthesizers each controlling their own voices and responding to their own channels.

continued on page 119

ES

ES

ESAL

-

5

IGA PACK

ALL PRICES INCLUDE VAT. ALL ORDERS OVER £100 ARE SUBJECT TO £5 UK DELIVERY CHARGE, ORDERS OVER £100 RECEIVED BEFORE 2PM ARE USUALLY DESPATCHED THE SAME DAY FOR DELIVERY ON THE NEXT WEEK DAY, ORDERS UNDER £100 ARE SENT 1ST CLASS RECORDED POST, ALL PROD STOCK AND CARRY A FULL 12 MONTH COMMODORE WARRANTY, PLEASE RING US BEFORE ORDERING TO CHECK STOCKS AND CURRENT PRICES.

All A500 packs include the AMICA A500 PLUS.

AMIGA A500+ 1MB BASE A500 computer supplied with 1MB ram built in, Kickstart V2, expansion to 2MB ram possible via "trap door", mouse, tv modulator, manuals, Workbench V2 software, etc supplied 'bare' with no games software.

£325.00

AMIGA A500+ 2MB BASE A500 computer supplied with 1MB ram built in and an extra 1MB expansion board (giving a total of 2 megabytes of ram), Kickstart V2, mouse, tv modulator, manuals, Workbench V2 software, etc supplied 'bare' with no games

£370.00

AMIGA A500+ 1MB CARTOON CLASSICS Amiga A500 computer, supplied with 1MB ram built in, Kickstart V2, expansion to 2MB ram possible via "trap door", mouse, tv modulator, manuals, Workbench V2 etc disks, plus the following top selling software titles: Lemmings, The Simpsons, Captain Planet and Deluxe Paint 3

£359.00

AMIGA A500+ 2MB CARTOON CLASSICS Amiga A500 computer, supplied with 1MB ram built in and an extra 1MB expansion board (giving a total of 2 megabytes of ram), Kickstart V2, mouse, tv modulator, manuals, Workbench V2 etc disks, plus the following top selling software titles: Lemmings, The Simpsons, Captain Planet and Deluxe Paint 3

€405.00

AMIGA A1500 BASE A1500 computer with 1MB ram, detachable keyboard, 2 x 3.5" 880k disk drives built in, mouse and all manuals. The Amiga A1500 accepts A2000 peripherals. The A1500 base pack is supplied with no software. Please note that the A1500 does NOT have a modulator.

£549.00

AMIGA A1500 PACK A consists of A1500 base pack and the following software: Platinum Works, Deluxe Paint Version 3, Populous, Simm City, Battle Chess, Their Finest Hour (Battle of Britain) and 2 books

2599.00

AMIGA A1500 PACK B consists of A1500 base pack and the following software: Platinum Works, Deluxe Paint Version 3. Home Accounts, Elf, Puzznic, Toki and Getting the Most Out Of Your Amiga book

£599.00

Hard Disk Drives

A500 HARD DISKS

GVP Series II 52Mb Hard Disk £389.00 GVP Series II 104Mb Hard Disk £589.00 £389.00

Protar 20Mb Hard Disk Protar 50Mb Hard Disk Protar 80Mb Hard Disk £275.00 £369.00 £595.00 PHONE FOR OTHER PROTAR SIZES

A1500 HARD DISKS

GVP 52Mb Hard Card GVP 105Mb Hard Card GVP 200Mb Hard Card £289.00 £489.00 £849.00

PLEASE PHONE FOR PRICES ON RAM UPGRADES ETC FOR ANY OF THE ABOVE HARD DISK DRIVES.

ROM Switcher

Some older software will not run on the new Amiga A500 Plus with Kickstart V2.04 Rom but they do run on the older V13 A500s. We a now stocking the Phoenix Rom Switcher which means, once installed, you can switch between Kickstart 13 and 2.04 giving you all the benefits of both Amigas and solving those incompatibility problems, it can be easily installed to the A500 Plus and comes supplied with Kickstart V1.3 Roms. Included in the kit is a microswitch which can be mounted virtually anywhere to enable toggling between the two Rom versions. versions.

£49.99 FOR USE WITH THE A500 PLUS ONLY

ATTENTION ALL CITIZEN PRINTER BUYERS

We are offering, to all buyers of Citizen printers some very special offers:

1. CITIZEN PRINTER STARTER PACK. The pack comprises of : 3.5° disk full of printer drivers for the ST, Amiga & PC; 200 sheets of fanfold tractor feed paper; 200 fanfold tractor feed address labels; 5 tractor feed envelopes all for only £12.99.

2. CITIZEM COLOUR PRINTING KIT. This kit enables you to upgrade either the Swift 9, Swift 24E or 224 to a full colour printer. The kit comes with a colour ribbon. Normally retailling at around £40.00, we are offering while stocks last, the chance to buy this colour kit for only £19.99.

Citizen 120D + (9-pin, 144 cps draft, 30 cps NLQ)
Citizen Swift 9 (9-pin, 192 cps draft, 48 cps NLQ)
Citizen Swift 2(4-pin, 144 cps draft, 48 cps LQ)
Citizen Swift 224 (24-pin, 192 cps draft, 64 cps LQ)
Citizen Swift 24E (24-pin, 216 cps draft, 72 cps LQ)
Citizen Swift 24X (24-pin, 15" carriage) £139.00 £199.00 £199.00 £229.00 £299.00 £399.00

Star LC20 Mono (9-pin, 180 cps draft, 44 cps NLQ) Star LC200 Colour (9-pin, 180 cps draft, 45 cps NLQ) Star LC24-200 Mono (24-pin, 200 cps draft, 67 cps LQ) Star LC24-200 Colour (24-pin, 200 cps draft, 67 cps LQ) £159.00 £220.00 £295.00

Canon BJ10EX Bubble Jet (ink jet, now EPSON compatible) £265.00 Hewlett Packard DeskJet 500 (ink jet, 3 pages per minute) £399.00 Hewlett Packard Deskjet 500 Colour (NEW! full colour inkjet) CALL

SOFTWAREISPECIALOFFERS

LEMMINGS THE SIMPSONS **CAPTAIN PLANET** D PAINT 3

€7.99 €7.99 €7.99 £29.99

OR ALL 4 TITLES FOR JUST £49.99

1MB Ram Upgrade

If you want to expand you Amiga A500 Plus to a total of 2MB then why not fit the new 1Mb Ram Board? This extra ram will unleash the full graphics capabilities of the A500 Plus and is ideal for may other applications such as sound sampling, data storage etc.. It's simple to fit, without any modification, and will not invalidate your computers warranty.

£49.99

FOR USE WITH THE A500 PLUS ONLY

Colour Monitors

PROTAR VISTO C14M

* 14" Colour monitor

* Stereo speakers * 600 x 285 pixel resolution * RGB / Composite inputs * Green screen switch

* Free with Amiga lead * Improved version of 8833 II * 1 year REPLACEMENT warranty

only € 239.99

Accessories

£29.99 £65.00 512K ram expansion + clock External disk drive External disk drive
Squick replacement mouse
Amiga A500 dust cover
Mouse Mat
Cruiser Joystick
Zipstick Joystick £14.99 £6.99 £3.50 £8.99 £9.99

IF YOU WISH TO ORDER WITH US, THEN PLEASE SEND YOUR CHEQUES, BANKERS DRAFTS, POSTAL ORDERS, CASH ETC TO OUR MAIL ORDER ADDRESS (PLEASE MAKE CHEQUES PAYABLE TO BEST PRICES) OR RING OUR MAIL ORDER HOTLINE ANY TIME BETWEEN 10.00AM AND 12 MIDNIGHT, 7 DAYS A WEEK, (OUR LINES A PERSONALLY MANNED THIS IS NOT AN ANSWERPHONE) AND USE YOUR CREDIT CARD. ALL ORDERS OVER \$100 SUBJECT to \$5 DELIVERY CHARGE

VISIT OUR SHOWROOM

CHIPS COMPUTER CENTRE, 53 RUGBY ROAD. WORTHING. WEST SUSSEX. BN11 5NB.

TEL & (0903) 700304.

OPENING: MON TO FRI TOAM TO 6PM. SAT 9.30AM TO 5.30PM FINANCE / CREDIT FACILITIES (SHOP ONLY) PART EXCHANGE CONSIDERED (SHOP ONLY). NEW AND USED ST, AMIGA & PC EQUIPMENT ON DISPLAY ALL TYPES OF SOFTWARE (BUSINESS / LESUIRE / EDUCATIONAL) REPAIRS UNDERTAKEN. TRAINING. INSTALLATION. ON-SITE WARRANTIES



MAIL ORDER ONLY

BEST PRICES (DEPT AS), 53 RUGBY ROAD, WORTHING WEST SUSSEX BN11 5NB.

TEL & (10908) 7007/14.

OPEMING: 7 DAYS A WEEK 10AM TO 12 MIDMIGHT ALL PRICES INCLIDE VAT. ALL ORDERS OVER \$100 ADD \$5 FOR NEXT WEEKDAY COURIER DELIVERY. ORDERS UNDER \$100 ARE SENT BY POST. GOODS USUALLY SENT OUT THE SAME DAY WHEN CLEARED PAYMENT IS RECEIVED BEFORE 2PM. PERSONAL CHEQUES REQUIRE 7 DAY CLEARANCE

All prices include 17.5% VAT. Free delivery ONLY on orders under \$100. All prices / specifications / special offers subject to change without notice.

MODE	OMNI	POLY	
1	ON .	ON	Voice messages are received on <i>all</i> channels and assigned to voices polyphonically.
2	ON	OFF (ie MONO ON	Voice messages are received on <i>all</i> channels but control only one voice.
3	OFF	ON	Voice messages are received on the selected channel N and are assigned to voices polyphonically.
4	OFF	OFF (je MONO ON	Voice messages are received in voices N, up to (N+M-1) and are assigned monophonically to voices 1 thru M. The number of voices is specified by the third byte of the MONO Mode message.

Table 1: Receiving Equipment Mode Definitions (for a receiver assigned to a **Basic Channel N)**

continued from page 117

Some of Mode 4's uses have therefore been rather quenched by the multi-timbral facilities now available with many units.

Explaining the MIDI Mode messages is easy - they are 3 bytes long and have the same status byte (written in binary as 1011nnnn where the lower four bits 'n n n n' are the binary form of the channel number). The data bytes which follow enable you to set Omni Mode On (decimal 125, 0), Omni Mode Off (decimal 124, 0), Mono Mode On (decimal 126 followed by a byte specifying the number of channels) and Poly Mode On (decimal 127, 0). There are a few other messages, including local control messages and a panic button 'All Notes Off' message, which have also been placed in the Channel Mode Message group.

VOICE MESSAGES

The MIDI channel 'voice' messages are about sound production. There's guite a collection but the ones which get used more than any other are those which turn notes on and off. When you press a key on a synthesizer keyboard three pieces of data get transmitted - first a status byte which announces that a key has been pressed, secondly a number identifying the key itself (Middle C is assigned a value of 60 and for every semitone above or below this the note number changes by plus or minus one). Last is a number which tells the receiving equipment how hard this key has been hit. In MIDI terms the last piece of information is called the velocity byte and at the end of the day (and in less than

down the MIDI lines as in Figure 7.

This message format (with one exception that I'll look at in a moment) is fixed and this means

1/1000th of a second) this travels

MODE	OMNI	POLY	
1	ON	ON	Voice messages are
2	ON	OFF (ie MONO ON	One voice message is sent on Channel N
3	OFF	ON	Voice messages are transmitted on selected channel N
4	OFF	OFF (ie MONO ON	Voice messages for voices 1 thru M are transmitted in voice channels N thru (N+M-1)

Table 2: Transmitting Equipment Mode Definitions (for transmitters assigned to channel N)

course that all MIDI keyboards have to transmit velocity data - even those without touch sensitivity. The big difference is that touch sensitive keyboards work out how hard you've hit the keys, and translate that 'pressure' into a velocity value between 1 and 127. Non touch sensitive keyboards transmit a fixed 'default' value (decimal 64) instead.

NOTE OFF MESSAGES

As you release keys on the keyboard, streams of messages must be transmitted to indicate the notes to be turned off. The MIDI standard allows two ways of doing this...

Firstly the keyboard can send an equivalent 'Note-Off' message. This contains three bytes but although it

takes the same form as a 'note-on' message, it uses a different status byte as in Figure 8.

A second way that 'Note-Off' information can be transmitted is by sending 'Note-On' messages using zero for the velocity value. With this approach the equipment loses the ability to transmit a 'release velocity' value, but it gains an important potential advantage in another area.

When the second approach is used the messages which turn notes on and off are transmitted in terms of streams of MIDI's 'Note-On' messages. Why is that useful? It just so happens that part of the MIDI specification defines 'running status', which allows all messages after the first one to be transmitted without their status bytes - providing they form part of a stream of identical message types. The benefit of turning notes on and off using Note-On messages is that running status enables a third of the transmitted data to be eliminated quite a significant saving.

Well, that's about it as far as note-on and note-off messages are concerned. The Program Change message, discussed earlier in the series, is another from the voice message group and there are a few more voice messages that ought to

Because of this, their indiscriminate use can lead to two types of problems... firstly sequencer memory can get 'eaten up' like there's no tomorrow, and secondly you may experience 'MIDI-clogging' problems owing to the fact that too much information is being transmitted.

The Aftertouch message layouts were provided last month so there's no point in repeating the details. Pitchbend (Pitchwheel) messages are sent whenever the pitch wheel or lever changes position and they take the form shown in Figure 9

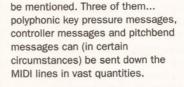
CONTROLLER MESSAGES


MIDI's controller messages are an area which cause more confusion than expected. Part of this stems from the fact that many people are under the impression that there are many different controller messages involving switches, continuous controllers, and both high and low resolution facilities. It's true that several types of MIDI controller are available - but there is only one type of MIDI controller message and once you understand its format and the way it is used, all of the categories of controller use will fall into place.

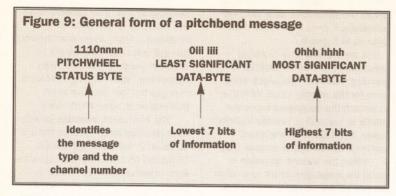
A MIDI controller message requires three bytes and takes the general form shown in Figure 10.

The first byte, the status byte, is the value BO hex combined with a channel number. The two bytes which follow are both MIDI data bytes, so they can only take values between 0 and 127 (0 hex - 7F hex). The second byte of a controller message is termed a controller number and although it could take values as high as 127 it's limited to 120 for controller number purposes the MIDI specification has used values 121-127 for other purposes (local control, all notes off and the mode messages). Another simplification is that, at the moment, the controller numbers 102-120 are undefined, so you don't need to worry about them. We can also knock out the 96-101 controller range because these have been assigned for rather specialised increment/ decrement/parameter-number uses.

That, to all intents and purposes, brings us down to a set of controller numbers from 0 to 95 and these are







split into two groups, switch controls and continuous controls, which I'll now try to explain in detail...

SWITCH CONTROLLERS

The switch controllers (there are 32 of them) are the easiest to deal with because they're just the MIDI equivalent of an on/off switch. The third byte of a switch message can take one of two values... 0, which means that the switch is off, and 127 (ie 7F hex) which means that the switch is on. Switch messages therefore look like Figure 11.

For controller switch use, the controller data values which fall between 0 and 127 (ie values 1-126) are meaningless and are ignored. This definition is a bit wasteful of byte-space but a more efficient bit encoding scheme, eg perhaps representing 7 switches per single controller message (using one bit per switch), would have meant that such messages would take longer for the receiving equipment to decode.

Examples? If you look at the MIDI Implementation sheet for Yamaha's TX81Z expander you'll see that switch numbers 64 and 65 are used to control sustain and portamento. Since 65 decimal = 41 hex it's not too difficult to work out that, if the unit was set to channel 16, the message which would turn the portamento on would consist of the three values BF hex, 41 hex, and 7F hex. The equivalent message which turns the portamento off would just use a zero last byte rather than the 7F hex 'switch on' value.

ONGOING MESSAGES

Controller numbers 0-63 are known as continuous controllers and these probably are the worst offenders as far as confusion goes. To start with they do *not* represent 64 different 'controllers' – they're effectively only meant to represent 32 physical devices. Here's the reason why...

A continuous controller can be thought of as an analogue dial which can be adjusted from a low value, zero, to a high value which actually has the numerical value 3FFF hex. If you convert these to decimal values you'll find that means these controllers can be adjusted from 0 to 16383. These number ranges were

selected so that a high resolution, (ie a 'dial' containing many different intermediate states) could be used. From the viewpoint of those who defined the MIDI standard the use of continuous controllers presented two problems: first of all the proposed

is being transmitted? Each continuous controller is assigned two different controller numbers. One number says 'here comes a new value for the highest 7 bits of the controller data value', the other says 'here comes a new value for the lower 7 bits'. Which values are used? Controllers 0 - 31 carry the most significant bits (MSB). Controllers 32-63 carry the least significant bits (LSB). Controllers 0-31 and controllers 32-63 are paired and in reality each pair (0/32, 1/33, 2/34 etc.) represents the values for the same physical controller.

The MIDI standard, in an attempt to save space on the communications lines, allows for partial transmission of these continuous controller data values. It

Figure 10: General form of a MIDI controller message

Status Byte Controller number Controller value

(Bn hex)

byte 2

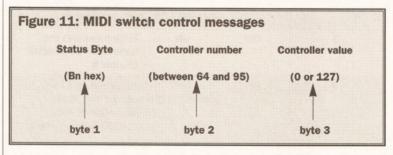
high resolution might not always be needed. Secondly, because a single controller message can only carry a 7-bit controller value, some alternative means of representing the full controller value (which needs 14 bits) had to be found.

byte 1

The solution, which has been subjected to more than its fair share

states that it is only necessary to send both parts of the controller value if... both parts are needed and both parts have changed in value. In other words if a manufacturer only wants to implement some particular low resolution controller facility it can arrange to transmit and recognize controller messages using a

byte 3



of criticism, was as follows: If you look at the 3FFF hex maximum value and express it in binary form you'll see that it does indeed need 14 bits since 3FFF hex = 11 1111 1111 1111 binary. If you take those bits and divide them into two groups – you have two groups each consisting of 7 bits. The left hand group contains the most significant bits of the number, whereas the right hand group contains the least significant.

If you return to the generalized controller message you'll see that there's only space for one data value. So, how are continuous controller messages sent which need the full 14 bits, ie need 2 data bytes, to specify the 'controller position'? It's easy... two different controller messages are transmitted. How do you tell which part of the data value

controller number between 0 and 31.

By taking the Yamaha TX81Z mod-wheel control as an example I'll show how this works in practice: In general, MIDI Controller 1 is designated as the modulation wheel's MSB and controller 33 represents the LSB part. Yamaha's TX81Z implementation chart shows

that the unit recognises controller number 1 messages, but doesn't recognise controller 33 messages. It shows that Yamaha has implements low resolution mod-wheel control.

Nothing can change this, so even if a keyboard could send high resolution mod-wheel messages to the TX81Z (which would consist of a combination of controller 1 and controller 33 messages) the TX81Z, because it only understands the controller 1 messages, would still provide low resolution response.

The use of high resolution controllers means that more data has to be transmitted but, it's not always necessary to transmit both parts of the controller's data values. If some recognised control movement results only in a change in the LSB part of the controller value... then only one controller message (the LSB part) need be sent.

The controllers specified in the MIDI standard are a description, a logical blue-print, of 32 switches and 32 'dial type' continuous controllers. The relationship between the controllers and particular effects is 'soft', ie it exists only in the eves of the software controlling the transmitting and receiving equipment. There's no reason why controller 1 messages, sent by an instrument which is registering the effects of mod-wheel changes, couldn't be mapped by the receiving equipment to some other synthesizer/voice characteristic. This is the idea behind the use of assignable controllers which let you decide which controller number will be used when a dial or pedal is moved, and lets you decide which effect will be modified when a controller message is received. Many controllers now have standard recommended uses (1=mod-wheel, 2=breath-control, 7=volume etc.) but it's unlikely that we'll ever see 100% standardisation, so synths and expanders with assignable controllers will always give you that bit more flexibility.

Next month I'll complete these 'techie' discussions by looking at MIDI's SYSEX messages, at some fault-finding/diagnostic schemes. I'll also be talking about areas which become important as you get into more advanced MIDI use...

JARGON BUSTING • JARGON BUSTING

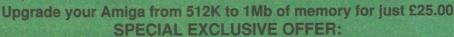
Bit positions – It is common practice to label the 8 bits of a byte (just another name for an eight bit binary number) as b7, b6, b5...b0 with bit b0 being the least significant bit, ie the one on the far right of the number. Bit 7 is therefore the most left hand bit – the one which, when set high, indicates a status byte.

Portamento – A sound effect created by rapidly sliding from one note to another – today almost all synthesizers have in-built circuitry for producing portamento effects.

TX81Z - A programmable 8 note polyphonic sound expander module by Yamaha.

JUST £44.95 inc.

- ★ Commodore registered
- Over 10 years experience with Commodore computers
- ★ 20 qualified technician engineers at your disposal
- ★ We will undertake to repair your Amiga 500 computer for just £44.95 including parts, labour, VAT and post & packing
- ★ Most computers should be repaired within 24 hours of booking in.
- ★ Prices include full service check, overhaul, soak-test and replacement of power supply unit if necessary
- * Repairs to keyboard and disk drive also included (£25 extra if these units are unrepairable and require complete replacements)
- ★ All repairs covered by a 90 day warranty



If you submit your computer to ourselves for repair, enclosing this advert along with just an additional £25, we will supply and fit a 512K memory expansion at no extra cost.

How to take advantage of this exceptional offer: simply send or hand deliver your machine to the workshop address detailed right, enclosing payment and this advert and we will do the rest. (If possible please include a daytime telephone number and fault description).

* If you require 24 hour courier to your door, please add £5 else your computer will be sent back by contract parcel post.

WTS ELECTRONICS LTD

STUDIO MASTER HOUSE **CHAUL END LANE** LUTON, BEDS, LU4 8EZ Telephone (0582) 491949 - (4 lines)

WTS reserve the right to refuse machines that in our opinion are tampered with, to an extent beyond reasonable repair

OFTMACHINE AMIGA *AMIGA*

COMMODORE HARDWARE

A500	324	.99
A500 Plus Cartoon Classics.		
A500 First Steps		
A1500 or A2000 with WB2.		
A2000 WB2 + AT Bridgeboard		
A2000 WB2 + 105Mb HD.		
A3000 25MHz + 50Mb HD 9		
A3000 25MHz + 105Mb HD3		
A1084S Colour Monitor		
A1950 Multisync	.439	.99
A590 20Mb HD		
A1011 1Mb 3.5" Drive	79	.99
A501 RAM Expansion/Clock		
A520 TV Modulator		

HARDWARE/ PERIPHERALS

The same of the sa	
Philips 8833/II + F19	.239.99
Citizen 120D+	.124.99
Citizen Swift 9	.194.99
Citizen Swift 24	.264.99
Citizen Swift 9 Colour	.194.99
Citizen 224 Colour	.249.99
Citizen Swift 24e Colour	.284.99
HP Deskjet 500	.379.99
HP Deskjet 500 Colour	.614.99
Star LC-20	.144.99
Star LC24-10	.194.99
Star LC200	.214.99
Star LC-200 Colour	.199.99
Star LC24-200	.234.99
Star LC24-200 Colour	.299.99
Cumana 1Mb 3.5" Drive	54.99
Roclite 1Mb 3.5" Drive	59.99
Microbotics VXL30	
25MHz	.239.99
Microbotics VXL30 40MHz	.374.99
68881 Co-Proc for VXL30.	
68882 Co-Proc for VXL30.	.125.00
M501 0.5Mb RAM	
Exp/Clock	29.99

Please call us for a price on any hardware, software or peripherals you may require but can't see listed

THE RESERVE AND ADDRESS OF THE PARTY OF THE
M502 1Mb Chip RAM Exp
A500+44.99
Supra 500RX 8Mb Ram ExpCa
AT Once179.99
AT Once Plus
Rocgen Plus Genlock139.9
Supra 2400 Modem114.9
Supra 2400 Plus Modem 169.9
Supra 500XP 52HD A500324.9
Technosound Turbo29.9
Midi Connector + Cables 24.9
Universal Monitor Stand 11.9
3.5" 40 Capacity Box4.9
3.5" 150 Capacity Posso Box . 19.9"
10 x Sony 3.5" DS/DD7.9
10 x TDK MF2DD 3.5* DS/DD .7.9
GVP Series II 52Mb HD
A500359.9
GVP Series II 52Mb H/Card269.9
Tekno Amiga79.9
Mediastation144.9
Rocgen89.9

10 x Sony Bulk 3.5"

50 x Sony Bulk 3.5"

100 x Sony Bulk 3.5

VISA

DATABASES

Home Base	.24.	95
Superbase Personal	.26.	95
Superbase Personal 2	.34.	95
Superbase Professional .1	164.	95
Superbase Professional 41	164.	95
K-Data	.37.	95
Prodata	.67.	95

SPREADSHEETS

K-Spread 4	75.95
Pro Calc	164.95
Advantage	76.95
DG Calc	27.95
Maxiplan Plus	51.95
Superplan	64.95

ASSEMBLERS/

LANGUAGE	S
Devpac 3	49.9
Highspeed Pascal	
Hisoft Basic	52.9
AMOS	34.9
AMOS 3D	24.9
AMOS Compiler	21.9
GFA Basic Compiler	22.9
GFA Basic Interpreter	39.9
Hisoft Basic 2	Ca
Hisoft Extend	14.9
K-Seka Assembler	37.9
Lattice C v5.01	174.9

AUDIO MUSIC

Jam		89.9
Audiomaster	IV	46.9

Audition 4.. Bars & Pipes Prof. Dr T's Copyist App

222.95

.219.95

.264.95 .219.95

.94.95

.209.95

.99.95

.36.95

.74.95

134.95

56.95

94.95

.78.95

Dr T's Copyist DTP
Dr T's KCS Level II 3.5
Dr T's Phantom
Dr T's Tiger Cub
Dr T's X-OR
Mininy

Quartet. Sequencer One

Title Page

TV Show v2

TV Text Professioal

Video Titler 3D.

TITLING	
Scala	199.95
Scala 1Mb	199.95
Scala 500	94.95
Big Alt Scroller	42.95
Broadcast Titler 2	189.95
Home Titler	34.95
HyperBook	54.95
Pro Titler	196.95

3D/ANIMATION/CAD/

GRAPHICS	
Deluxe Print II	39.95
Imagine	194.95
Art Department	
Art Department Pro	134.95
Deluxe Paint IV	64.95
Deluxe Video III	69.95

Design Works	84.95
Director 2	97.95
Draw 4D	149.95
Imagine	179.95
PIXmate	
Professional Draw v2	99.95
Real 3D Beginners	127.95
Real 3D Pro Turbo	359.95
Spectracolour	58.95
Take 0	

EDUCATIONAL

1700	
he French Mistress	.14.95
he German Master	.14.95
he Italian Tutor	.14.95
he Spanish Tutor	.14.95
etter Maths 12-16yrs	.19.95
etter Spelling Over 8	.19.95
un School 2 Under 6	.14.95
un School 2 6-8	.14.95
un School 2 Over 8	
un School 3 or 4 Under 5.	.17.95
un School 3 or 45-7	
un School 3 or 4 Over 7.	.17.95
Magic Maths 4-8 yrs	
Maths Mania 8-12 yrs	
A Beacon Teaches Typing	
Mega Maths A-Level	
Aicro English GCSE	
Aicro French GCSE	
Aicro Maths GCSE	
Primary Maths 3-10 yrs	90 95

tment55.95	UTILITIES	
tment Pro134.95	Cross DOS24.9	
int IV64.95	GB Route	
deo III69.95	GB Route Plus59.9	

The Three Bears ..

Please make cheques/postal orders payable to SOFTMACHINE. All items subject to availability. All prices and manufacturers specifications subject to change without notice.

All prices include VAT and UK delivery. E & OE. All trademarks acknowledged.



.24.99

44.99



.19.95

	Cabillo Coll Colla Cil
	Home Accounts 2
4.95	Home Accounts
7.95	Personal Finance
9.95	Manager
7.75	System 3

K-Comm 2

Quarterback. Quarterback Tools ..

Outline Fonts

Pagesetter II..

Excellence 2

Kindwords 2 Pen Pal..

Protext v4.3

Protext v5 5

Pro Write v3.2. Quickwrite...

Transwrite 2 ..

Word Perfect

Turbo Text...

Scribble Platinum

Wordworth v1.1...

Cashbook Combo.

Cashbook Controller

Proclips.

Pagestream v2.1.

DESKTOP PUBLISHING

Gold Disk Typeeach 31.95

Professional Page v2.1 ... 199.95

TEXT EDITORS

59.95

46.95

91.95

69.95

36.95

.59.95

49.95 109.95

102.95

42.95 49.95

.34.95

49.95

199.95

..89.95

54.95

.34.95

.37.95

.21.95

.34.95

.164.95

Callers welcome. Our hours of business are 9.30am till 5.30pm Monday to Saturday

ACCOUNTS

Dept. AMS 3, 20 Bridge House, Bridge Street, Sunderland SR1 1TE. Sales Tel: (091) 510 2666 Enquiries Tel: (091) 510 2777 Fax: (091) 564 1960 Goods are not offered on a trial basis. Goods are offered for sale subject to our conditions of sale.

sing the complete set? - well get your back issues NOW while you ca





BACK ISSUES

Did you miss these Issues...?

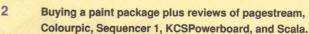
Both issue 1 and issue 6 are already sold out, so grab the rest while they're still available. Use the form opposite to claim your back issues of Amiga Shopper for only £1.50 each including post and packing.







...This is what you missed:



3 Accelerating the Amiga plus reviews of Bars & Pipes, Daatascan, ATonce, DynaCADD and Basic languages.

4 Buying a printer plus reviews of Pro-24, Real 3D, Wordworth, TEX, Imagine and Superbase 4.

5 Amiga Answers special plus reviews of Spectracolor, Superbase 4, Touch-Up, Action Replay, VideoCenter Plus and more.

7 Buying a 3D graphics package, plus setting up a DTP system, learning BASIC and MIDI music. With reviews of Vista Pro and a font designer.

A hardware and add-on buyer's guide special, tons of tips for Professional Page and an in-depth look at the HAM-E colour system. Plus reviews of Invision Plus and Dr T's KCS.

The definitive guide to the A500 Plus, down-loading satellite images, choosing sequencers, using video and hands on advise for ProPage 2.

A special graphics issue featuring the Amiga's top art packages plus reviews of Audition 4, Sound Enhancer and a guide to desktop directing with Showmaker.











So, don't miss any more!

Why don't you subscribe now to ensure your copy each month? For just £14.95 you will get the next 12 issues delivered direct to your home plus a special sampler disk — a gift with our compliments.

Such has been the demand for our demo disks that we've now decided to offer you all three of these fabulous floppies for just £1.75! Yes, that's £1.75. Just use the order form opposite and they'll soon be on their way.

DISK 1 Contains demos of AMOS from Mandarin — the programming language that took the Amiga world by storm, Devpac 2 from HiSoft — the assembler that's used by the professionals, Real Things from RGB Studios — it brings things to life in Deluxe Paint III and lets you design, build and fly your own butterfly.

processor from Digita International is described by the company as 'a writer's dream' and you'll be able to see if it is for yourself with this demo. You will also get a voucher enabling you to buy Wordworth for just £99.95 – that's a saving of £30 on it's normal price! SEQUENCER ONE In issue 2 of Amiga Shopper we said of this new sequencing

program from Gajits Music Software "it has to be the budget priced sequencing software for the Amiga." Why not find out for yourself and take advantage of our special voucher offer to obtain a free disk of exciting new samples for use with Sequencer One?

3D CONSTRUCTION KIT If you've ever wanted to create your own three dimensional worlds then now is your chance with Domark/Incentive's brand new game creation program. It allows you to use Incentive's famous Freescape programming system to create your own stunning three dimensional games — without a scrap of programming knowledge. Don't be fooled though, this is a utility that will put great programming

power at your fingertips.

DISK 3 SPECTRACOLOR: The new entry into the HAM painting arena looks set to upset the applecart. Try its 4,096 colours and animation facilities out for yourself with the demo version. You can wrap brushes on to three dimensional objects, and try out the rub-through effect for blending two images.

a lot about the Amiga's premier database, and now here's your chance to try it out for yourself.

Superbase is a fully relational system with its own programming language, and with it you can set up a database for any purpose you like. It can even handle graphics, as well as numbers and text.

.but better still, book up for the year ahead - and never miss out ag



eep your
pies of
miga
hopper safe
nd protected
ght from the
ery start!

4.95

the form below to te your order.

Don't bother looking for us on the shelves anymore – it could be a complete waste of time!

No really, you'd be far better off buying up a whole year's worth of the only definitive guide to your favourite machine in advance! That way you'd be sure of getting your copy each and every month right on time with no more scrambling for that last remaining copy. Amiga Shopper sells like there's no tomorrow so make sure you get your future issues today!

You get all these benefits when you subscribe . . .

- you save time
- you save trouble
- you guarantee your copy
- you get it delivered

... all for just £ 14.95!

FILL IN THE COUPON BELOW OR CALL OUR CREDIT CARD HOTLINE ON 0458 74011

(ES, YES, YES! I WISH TO	D BECOME A SUBSCRIBER TO AMIGA SHOPPER. PLEASE SEND ME THE NEXT 12 ISSUES. UK £14.95 EUROPE £33.25 (Airmail) REST OF WORLD £50.30 (Airmail) WORLD £27.60 (Surface)
Please also send me please tick BACK ISSUES £1.50 EACH	2 3 4 5 7 8 SAMPLER DISKS 1, 2 and 3 £1.75 BINDER £4.95 Total amount payable £
IAME	TELEPHONE NO
DDRESS	
	POST CODE_
NETHOD OF PAYMENT please tick	
VISA/ACCESS	CARD NO EXPIRY DATE
CHEQUE Please make cheques payable to FUTURE PUBLISHING LTD and send together with this card in an envelope to the	
following address: AMIGA SHOPPER, FREEPOST, SOMERTON TA11 7BR	

PUBLIC DOMAIN

GREAT SOFTWARE

CAN BE YOURS FOR AS LITTLE AS ABSOLUTELY, TOTALLY, DEFINITELY, VERY NEARLY, JUST ABOUT NOTHING AT ALL. (HONEST)

Owning an Amiga, PC or ST now means that you can buy incredibly good software for little more than the price of a disk. Stunning games, utilities, demos, graphics, word processors and more can be found in Public Domain and Shareware software.

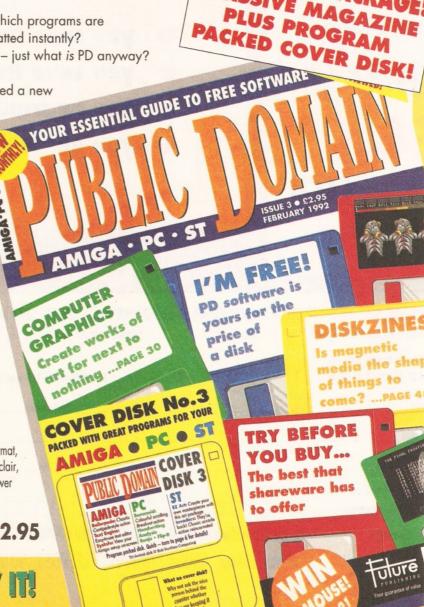
But (but! but!!) where do you start? How do you know which programs are completely wonderful and which ones should be re-formatted instantly? What's the best way to buy PD? And – whilst we're at it – just what is PD anyway?

For these answers and a whole trainload more, you'll need a new magazine called **PUBLIC DOMAIN**.

- Every issue is packed full of reviews PD programs assessed for the Amiga, PC and ST.
- Every review is screenshotted. You can see exactly what you'll be buying.
- Every copy of PUBLIC DOMAIN comes with an incredible program-packed coverdisk – so you can get the very best PD for your machine every time.
- Every page is in glorious full colour, so you'll have unrivalled quality.
- And every edition of PUBLIC DOMAIN is backed by the full editorial resources of **Europe's most** successful news-stand computer magazine company, Future Publishing.

PUBLIC DOMAIN comes to you from the company that brings you Amiga Format, PC Format, ST Format, Amiga Shopper, PC Plus, Commodore Format, Your Sinclair, New Computer Express, Amiga Power, Amstrad Action, PC Answers, Sega Power and 8000 Plus; markets leaders all.

Issue 4 on sale 6th February at £2.95



IF YOU WANT OUR ADVICE, BUY IT!

IF AMIGA SHOPPER HAD ITS OWN SHOW, YOU WOULD EXPECT:

a) The latest software b) The fastest hardware c) The best advice and....



DE LES LA LES LA

YES! I would like to order advance tickets to the Amiga Shopper Show and save £1.05 a ticket. Please send me adult tickets at the special discount price of £4.05

Address	AMIGA SHOPPER PO Box 2 Filesmere Port
Name	Send this form to:
Credit card number Expire Expire Please make all cheques payable to AMIGA SHOPPER SHOW	ry date
Method of payment (please circle) Access/Mastercard Visa Chequ	e PO
Total payment: £	
Please send me adult tickets at the special discount price of £4.9 Please send me under-14 tickets at the special discount price of £4.9	

SHOW

South Wirral L65 3EA

This offer closes on May 8th.

Amiga Shopper is dedicated to helping you make the most out of your Amiga. So when we organise a show we do it with you in mind. And we have organised a good one this year, at Wembley from May 15-17. You'll find help and advice from the Amiga Shopper team. You'll find the latest hardware and software on display. And of course you'll find bargains galore. We think the Amiga Shopper Show will be your kind of event. Book your tickets now and save money into the bargain.

Ring our ticket credit card hotline on: 051-356 5085



It'll save you serious money

Cliff's Code Conundrum

his month's conundrum is an easy one; but then, I always say that don't I? Well, I'm only trying to encourage you to have a go. Anyway, what I want this time is a program that will convert from denary to other number bases.

The user of the program is to give it three inputs: the number base to which everything should be converted, and the start and end values (in denary, of course) that should be computed. The resultant output should be a table presenting a list of denary numbers along with their equivalents in whatever wacky base the user has chosen.

If the user specifies a number base above ten, then use the same system as is used in hexadecimal use the letters of the alphabet to

Once more Cliff's here to test your programming mettle and reveal the winner of December's teaser

represent digits with a value greater than nine.

And those of you who aren't sure what all this denary and number base nonsense is about could do worse than check out my series on programming starting on page 133.

So, er, that's it. Good luck. May the best coder win, and may all your Christmases be white.

As usual, send your answers in on an AmigaDOS formatted disk. along with any relevant documentation, and enclose an SAE if you want it back. Feel free to use any language you like, but don't

can't init sentence bufferJ

forget to include source code if you've used a compiler or an assembler. The closing date for entries is 7th March, and the prize is the customary £50.

THE RESULTS ROUND-UP

It gives me a near preposterous amount of pleasure to announce that the winner to issue 8's conundrum is Michael Gordon of Edinburgh.

The task was to write a program which performs basic analysis on a text file, giving statistics about number of commas, colons and so on. All of the entries received work,

but Michael's, written in C, is one of the few that could deal intelligently with abbreviations ('e.g.' for example). It is also very fast and efficient on memory usage. Well done Michael, you'll be receiving a cheque for £50 in the near future.

I've had a few enquiries about what is and what isn't important in entries. A flash front end is all very well, but not what I'm judging; what I want to see are elegant and efficient programs to solve the problems. Comments in programs are useful, because they help me follow a listing through, and they are, after all, one of the elements of good style. Finally, speed is important, but not to the exclusion of everything else and I won't be making any direct comparisons between a program in Basic and one in assembler. (AS)

```
/* count.c - M. Gordon
 * 10/10/91 * Compile with:
 * lc -cfist -Lm count.c */
#include <ctype.h>
#include <string.h>
#include <stdlib.h>
#include <stdio.h>
char *prog_name;
int num_sentences, num_words,
num_commas, num_colons, num_sem
icolons:
/* Reads the next sentence of
the file into a dynamically
grown buffer and returns a
pointer also keeps track of
the number of words in the
sentence. The function is
complicated by the necessity
of handling abbreviations.
When we find a full stop we
do the following:-
If it's followed by anything
other than a space we're
part way thru an abbreviation
and we carry on. If it's
followed by a space it's
either the final full stop of
an abbreviation in the middle
of a sentence or, if the next
non-space character is a
capital letter, the end of a
sentence. While this is not
perfect, it's simple to
program and gets it right
most of the time. */
char *get_sentence(FILE *fp)
 static char *buffer=NULL;
  static int buffer_size=80;
  int length, num_spaces, c;
 if (buffer == NULL)
   if ((buffer=calloc()
buffer size, sizeof(char))) __
     fprintf(stderr, "%s: 4
```

```
\n",prog_name);
    exit(1);
 length=0:
 while ((c=getc(fp))!=EOF) {
   buffer[length++]=c;
   if (length>=buffer_size-5)
    buffer size *= 2;
     if ((buffer=realloc.)
(buffer, buffer size*sizeof.)
(char))) == NULL) {
      fprintf(stderr, "%s:...
can't grow sentence bufferJ
\n", prog name);
      exit(1);
   if (isspace(c))
    num words++;
   if (c=='.') {
    num spaces=0;
     while (isspace(c=.
getc(fp)))
      num spaces++;
     ungetc(c,fp);
     if (num_spaces>0) {
      buffer[length++]=' ';
      num words++;
      if (isupper(c))
        break:
 buffer[length]='\0';
 if (length==0)
   return(NULL);
   return(buffer);
void process_sentence(char
*sentence)
 char *p;
   num sentences++;
```

```
p=sentence;
 while (*p) {
   switch(*p) {
     case ',':
      num commas++:
      break:
     case ':':
      num colons++:
      break;
     case ';':
      num_semicolons++;
      break:
   D++;
void print_results(char
*file_name)
 printf("File J
%s:\n",file_name);
 printf("\tsentences:%d _
words:%d\n", num_sentences, J
num words):
 printf("\tcommas:%d 4
colons:%d semicolons:%d\n\n"_
, num_commas, num_colons, J
num semicolons);
 if (num sentences>0) {
   printf("\tAverages per J
sentence: \n");
   printf("\t\twords:%-_
8.2f". (double) num words/-
num_sentences);
   printf("commas:%-↓
8.2f", (double) num_commas/ \( \square\)
num sentences);
   printf("colons:%-J
8.2f", (double) num colons/
num_sentences);
   printf("semicolons:%-...
8.2f\n\n", (double)num_-
semicolons/num sentences);
main(int argc, char **argv)
```

```
char *sentence;
 int num errors;
 FILE *fp;
 /* dig the final component
of the name out of argv[0] */
 if ((prog_name=strrchr.)
(*argv,'/'))==NULL) {
   if ((prog name=.
strrchr(*argv,':'))==NULL) {
    prog_name=*argv;
   } else {
    prog_name++;
 } else {
   prog_name++;
 argc-;argv++;
 if (argc<=0) {
   fprintf(stderr,"usage: △
%s file ...\n",prog_name);
   exit(1);
 num errors=0;
 while (argc) {
   if ((fp=fopen.)
(*argv,"r")) == NULL) {
    fprintf(stderr, "%s: ...
can't open %s\n",prog_name, J
*argv);
    num_errors++;
   } else {
    num_sentences=_
num_words=0;
    num_commas=J
num_colons=num_semicolons=0;
    while ((sentence=get J
sentence(fp))!=NULL)
      process_sentence.
(sentence);
    fclose(fp);
    print_results(*argv);
   argc-; argv++;
 return(num_errors);
```



Read the first review anywhere of the new A690 CD-ROM drive for the Amiga.

Find out what exciting new horizons compact disc software can open up for you.

Roam through the first comprehensive round-up of the CD titles that are now on sale.

PLUS Discover how you can learn to play the piano and edit your own home video masterpieces with the help of your Amiga: and get in on the action as our new series for newcomers to the Amiga makes its first tentative steps into using Workbench and the CLI.

AMIGA FORMAT ISSUE 32 MARCH 1992 ON SALE THURSDAY FEBRUARY 13TH £2.95

JOINT WINNER OF COMPUTER SHOPPER'S Best Customer Service' AWARD FOR 1991 -

PRICES INC.DELIVERY & VAT @ 17.5%

Express Courier Delivery: (UK Mainland Only) £6.50 Extra

HERE TODAY ~ HERE TO STAY


TO ORDER....



Call us now on 0386 765500



TELESALES OPENING TIMES 9am - 7pm Monday-Friday 9am - 5.30pm Saturday



Evesham Micros Ltd. Unit 9, St Richards Road Evesham, Worcs. WR116XJ



ACCESS / VISA Cards Welcome



Same day despatch whenever possible Express Courier delivery (UK Mainland only) £6.50 extra Please note that 5 banking days must be allowed for cheque clearance. Immediate clearance on Building Society cheques or Bank Drafts.

Mail Order Fax: 0386-765354

SHOWROOMS

ETAIL

Unit 9 St Richards Road, Evesham Worcestershire WR11 6XJ

T 0386 765180 fax : 0386 765354 Open Mon-Sat., 9.00 - 5.30

5 Glisson Rd, Cambridge CB1 2HA

T 0223 323898 fax: 0223 322883 Open Mon-Fri, 9.30-6.00 & Sat, 9.30-5.30

Corporate Sales Dept. • IBM dealer

251-255 Moseley Road, Highgate, Birmingham B12 0EA **2** 021 446 5050

fax: 021 446 5010 Open Mon-Sat., 9.00-5.30 • Easy Parking

320 WITTAN GATE MILTON KEYNES MK9 2HP

7 0008 230 898 fax: 0908 230 865 Open Mon-Sat., 9.00-5.30

TECHNICAL SUPPORT

T0386-40303 Monday to Friday, 10.00 - 5.00

12 MONTHS WARRANTY ON ALL PRODUCTS

All details correct at time of going to press . All goods subject to availability

AMIGA 500 SOLDERLESS RAM UPGRADES



19.99

☆ DIRECT REPLACEMENT FOR THE A501 EXPANSION☆ CONVENIENT ON / OFF MEMORY SWITCH☆

'A500 PLUS' 1MB RAM

UPGRADE

UPGRADE YOUR A500+ TO 2MB RAM!

Simply Plugs into trapdoor expansion area Increases total RAM capacity to 2Mb 'ChipRAM' ☆ RAM On/Off Switch ☆ Compact unit size ☆ Only 8 low power RAM IC's & High reliability

ONLY £44.99



CLOCK FOR ONLY:


UPGRADE TO 2MB FOR

ammananan

Fully populated board increases total RAM in A500 to 2Mb!☆ Plugs into trapdoor area, & connects to 'GARY' chip & Includes Battery-Backed Real-Time Clock & Socketed RAM ICs on 512K / 1Mb Versions

Unpopulated RAM board with clock...... £ 34.95 with 512K installed....£ 54.95 with 1Mb installed....£ 69.95 RAM Board with 1.5Mb FASTRAM installed £ 79.00

N.B.: The expansion board requires Kickstart 1.3 to operate - Kickstart 1.3 upgrad available from us for £29.95



'MEGABOARD'

With our MEGABOARD, you can further With our MEGABOARD, you can further 512K RAM UPGRADE expand your A500's memory to a total of 512K RAM UPGRADE 2MB without disposing of your existing 512K upgrade (must be 4 x RAM-chip type, or not exceeding 9cm in length)

ONLY £54.99

CONNECTS TO YOUR



AT LAST ... the chance to buy Quality High Capacity Hard Disk Systems for the

Amiga 500 at realistically low prices!

NEC SCSI HARD DISK MECHANISMS for optimum performance.
25ms Access Time & Autoparking
Includes its own DEDICATED PSU. CBM recommends against use of
Hard Disks without independent power supply.
Option for up to 4MB additional easy RAM EXPANSION. using 'SIMMS'

.. by popular demand, we have now fitted a Cooling Fan

GAME SWITCH allows Games to be loaded without disconnection Includes SCSI THROUGHPORT at rear for further expe

High quality metal casing, colour matched to the Amiga 500 Includes 'MRBACKUP PRO' as well as Configuration/Form

40Mb MODEL ONLY £ 299 100Mb MODEL ONLY £449

2Mb RAM Version: ADD £80 • 4Mb RAM Version: ADD £160

31/2" EXTERNAL FLOPPY DRIVES

AMAZING LOW PRICE!

including VAT & delivery

Very quiet

Slimline design

Suits any Amiga

Cooling Vents

Sleek, high quality metal casing

Quality Citizen/Sony drive mechanism

On / Off switch on rear of drive

 Full 880K Formatted Capacity Long reach connection cable

Also available: 5.25" External Drive 40/80 Track Switchable Only £99.00 inc.VAT/delivery

EW TELESALES OPENING TIMES: 9AM - 7PM (MONDAY-FRIDAY) • 9AM - 5.30PM (SATURD)

amplified_stereo speakers

REALISE THE TRUE SOUND POTENTIAL OF YOUR AMIGA WITH THIS PAIR OF **FULL RANGE** SPEAKERS!



Your Amiga produces fine quality hi-fi stereo sound.

Enjoy quality stereo sound reproduction to the full with this specially designed, great new livin angels. Enjoy quality stereo sound reproduction to the full with this specially designed, great new twin speaker system! Features reliex ported speaker design with 3 separated drivers in each unit, and incorporates a built-in amplifier with adjustable volume control. Runs from PSU (supplied) or from batteries (not included). Speaker Dimensions 248x63x125mm (HxWxD)

ONLY £39.95

NEW! TOP VALUE 400dpi HANDY SCANNER

QUALITY SCANNING - AT THE RIGHT PRICE!

Representing outstanding value for money, this package combines top quality scanning hardware with the distinctively powerful DAATASCAN PROFESSIONAL software.

At a genuine 400dpi scanning resolution, this new scanner produces truly superb qualify scans. Has a full 106mm scanning width, variable brightness control and 100 / 200 / 300 / 400dpi resolution. Dattascan Professional scanning and editing

Professional scanning and editing software allow art or in up to 64 simulated grey scales. Provider

400dpi resolution. Daatascan F real-time scanning in either line powerful editing features and excellent compatibility with most DTP and Paint Packages, eg. Deluxe Paint 4, Touch-Up.

ONLY £99.99

TRUEMOUSE



WE GUARANTEE that this is the smoothest, most responsive and ccurate replacement mouse you can buy for the Amiga. Exce performance, now with a 300dpi resolution. Amazing new price!

£16.99 SATISFACTION

GOLDEN IMAGE OPTICAL MOUSE Amiga/ST compatible - excellent travel+accuracy assured. NEW LOW PRICE!.. £ 29.00

ROCGEN GENLOCK MK.II



OFFERING EXCEPTIONAL VALUE FFERING EXCEPTIONAL VALUE
FOR MONEY, this fully
compatible GENLOCK
adaptor offers levels of
quality, function and
sophistication not normally
available in this price category.
Special features include the ability
o record graphics & animations on to record graphics & animations on video recorders and overlay graphic and text onto video. Capable of smooth and stable fading and overlaying effects with special tuning knob.

ONLY £99.99

NEW! 'ROCGEN PLUS'

Compatible to any Amiga or Commodore CDTV, this NEW Genlock Adapter provides Advanced Special Effects and

Performance Features without sacrificing user-friendliness! New Special Features include: Dual Dissolve control knobs providing freely adjustable degrees of overlay or invert (keyhole) effects; Auto Video pass-thru;



extra Video throughport for separate line monitoring; RGB pass-thru for real-time editing of Amiga real-time editing of Amiga graphics; plus Key-In port for use with an external keying device.

ONLY £129.95

PHILIPS 15" TV/MONITOR



With its dedicated monitor input, this model ntages of a high quality medium resolution colour monitor with the conv control Teletext TV - at an excellent low price Features dark glass screen for improved co plus full range 3-way speaker sound output

£269.00 Including VAT, delivery & cable

Philips CM8833 Mk.II including cable ... £ 239.00

A590 ADD-ON HARD DRIVES

A500 OWNERSI Expand your hard disk storage further with one of our add-on, ixternally cased SCSI Hard Drives, with 25ms autoparking NEC mechanisms an eparate power supply. Plugs into the socket provided on the rear of the A590 unit

External 40Mb SCSI Drive cased with PSU to directly add-on to the Commodore A590 External 100Mb SCSI Drive cased with PSU £ 399.00

* AMIGA 500+ SPECIAL OFFERS

INCLUDES 3 BRILLIANT CHART-TOPPING GAMES III

A500+ CARTOON CLASSICS PACK

TOP VALUE PACKAGE INCLUDES: NEW 'AMIGA 500 PLUS' with 1Mb RAM. 1Mb Drive, Kickstart 2, Workbench 2, TV Modulator, Mouse, etc.

o 'DELUXE PAINT III', PLUS:

'LEMMINGS' (top seller!) CAPTAIN PLANET

£349.99 2MB CHIPRAM

VERSION £379.99 BART SIMPSON vs. THE SPACE MUTANTS'

limps to Evesham Micros in our brilliant value Classics Extra Pack!

'Tracksuit Manager 90' '20,000 Leagues Under The Sea 'Better Dead Than Allen' 'Tank Battle'

MEGA GAMES! Protector, Mouse Mat, Top Quality Joystick plus 19
FABULOUS GAMES including: 'GAZZA 2' 'Germ Crazy

00

TOTAL OF 22

'Diet Riot' Treasure Trap

A590 512K RAM Upgrade A590 1Mb RAM Upgrade A590 2Mb RAM Upgrade

'Night Walk' 'Lost'N'Maze PLUS! 'Wordwright' wordprocessor and 'Scalc' spreadshe

'NIGEL MANSELL'

......

'UNDER PRESSURE' 'SUBBUTEO'

'The Ball Game 'High Steel' 'Block Alanche 'DiskMan'

£ 29.95 £ 59.95 £ 99.95

'CARTOON CLASSICS EXTRA' PACK

Features Amiga 500+ 'Cartoon Classics' Pack as detailed above,

£369.99 ASTERIX 2MB CHIPRAM **VERSION £399.99**

Amiga 1500 Starter Pack (1Mb RAM, 2x3.5*, Col Monitor, 'DPaint 3', 'Platinum Works', 'Home Accounts', 3 x Games, etc) £ 97

REPLACEMENT AMIGA 500 **INTERNAL 3.5" DRIVE KIT**

Fully compatible, with 1Mb unformatted capacity. Straightforward installation procedure. Kit includes full fitting instructions ONLY £41.99

£ 499.00 £ 549.00 £ 299.99

TRACKBALL

igh performance trackball, directly compatible to any Amiga or Atari ST. Plugs into mouse or joystick port. Super-smooth and accurate - you probably won't want to use a mouse again after using this Trackball ! Full one-handed control. Ton quality corto-mechanical control. Top quality opto-mechanica design, giving high speed and accuracy every time. No driver software needed **ONLY £29.95**

REPLACEMENT A500 PSU



Genuine Commodore Amiga A500 type replacement Power Supply Unit. Good quality 'switch mode' type. Super low price!

ONLY £39.95

STEREO SOUND SAMPLER

Offering full compatibility with almost any Amiga audio digitiser package, our Sound Sampler features excellent circuitry, yielding professional results. The main A/D converter gives a digitising resolution of up to SOKHz, with a fast slew rate. Two phono sockets are provided for stareo line input, plus an option for microphone. Adjustable

is achieved with built-in rol knob. Complete with public ain disk containing sound pling applications / utilities.

ONLY £29.95

MIDI INTERFACE

Our fully compatible, high quality MIDI interface connects directly with the Arniga serial port and provides IN. OUT & THRU ports for good flexibility. Features LED indicators on each port for

ONLY £19.95

VIRUS PROTECTOR

Our compact Virus Protector fits easily to the Port of the last disk drive in your Amiga system, protecting all internal and external drives from bool

block viruses. Incorporates a switch to enable or disable **ONLY £6.95** the protection facility.

AMIGA 1500/2000 UPGRADES

HARD DRIVE / RAM UPGRADE BOARD KIT Our hard drive kits include full size hard disk controller cards with unpopulated SIMMS RAM upgrade sockets for fitting up to 8Mb RAM, plus high speed, new technology NEC Hard disks.

40Mb HARD DRIVE & INTERFACE / RAM CARD £ 349.00 100Mb HARD DRIVE & INTERFACE / RAM CARD £ 499.00

PLEASE NOTE: These are empty RAM sockets - Add £80.00 per 2Mb RAM required. VIDI-Amiga video digitiser package inc. VIDI-Chrome.....£ £ 110.00 me Amiga colour frame generation kit from B&W images. £ 16.95 VIDI-Chr VIDI-RGB colour frame generation kit from B&W images . Kickstart 1.3 Upgrade € 29.95 Amiga 500 Dust Cover

PRINTERS

Prices Include VAT, Delivery and Connection Cable

REGISTERED ହଉୋଟ Dealer

EVESHAM MICROS STAR PRINTERS INCLUDE 12 MONTHS ON-SITE WARRANTY

STAR LC20 9-Pin Printer



NEW SUCCESSOR TO THE STAR LC-10, WITH MANY FEATURES AND A FASTER PRINT SPEED

Providing superlative paper handling, four excellent NLQ fonts and a new super-fast print speed of 180cps in draft and 44 cps in NLQ, the LC20 appropriately supercedes the

Only

£249.99

ONLY £139.99

phenomenally successful LC10 ! Star LC 200 9-Pin Colour, 4 fonts, 180/45cns € 199 99 Star LC 24-10 24-Pin, 4 fonts, 180/60cps ... £ 199.99 Star LC 24-200 24-Pin, 5 fonts, 200/67cps. € 239.99 Star LC 24-200C 7 colour version of above . £ 269.99 Automatic Sheet Feeder for LC 10" printers (pls.state model) ...£ 64.95 NEW! Star XB24-200 COLOUR 24-pin, 80 col. power printer ... £ 399.99 NEW! Star XB24-250 132 column version of XB24-200...

NEW! CITIZEN 224 **Excellent 24-Pin COLOUR Printer**

YOU DON'T NEED TO SPEND A FORTUNE TO GET A GOOD QUALITY 24-PIN PRINTER WITH COLOUR CAPABILITY. THE NEW CITIZEN 224 GIVES YOU QUALITY YOU CAN AFFORD!

Tough, Versatile 24-pin Colour Printer
 Excellent Colour Presentation Results

3 Superb Letter Quality Fonts Built-in

Fast 192cps in Draft, 64cps in Letter Quality ○ Easy-To-Use Multi-Function Control Panel

Backed by Manufacturer's 2-Year Warranty Cut Sheet Feeder available for only £79.95

Citizen Swift-24E including COLOUR kit.

Olivetti JP-150 inkjet good quality - exceptional value...

Olivetti JP-350 inkjet excellent high speed 300dpi printer
Hewlett-Packard Deskjet 500C (Colour)

Espan LX400 budget 10° carriage 9-pin 180/25cps

Epaon LQ670 24-pin 180/60cps, 8k buffer... £ 299.99 £ 249.99 £ 349.99 £ 359.00 £ 589.00 £ 139.00 £ 289.00 £ 229.00 £ 279.00 £ 215.00 sonic KXP1124i uprated 24-pin model 300/100cps sonic KXP1123 good value 24-pin model.....

SOFTWARE	Deluxe Video 3 £ 84.95 MR Backup £ 29.95
Special! Digita Wordworth£ 99.00 Kind Words 2£ 37.95	AMOS £ 37.50 HiSoft Lattice C £ 199.00 GFA BASIC V3 £ 39.95
Protext V5£ 119.95 Digita Home Accounts V2£ 49.00	GFA BASIC Compiler £ 34.95 Devpac 2.15 £ 44.95
Deluxe Paint 4£ 79.99	Disney Animation Studio£ 69.95

TELESALES OPENING TIMES: 9AM - 7PM (MONDAY-FRIDAY) . 9AM - 5 30PM (SATURDA

€ 4.95





Please Read: Terms of Sale.

Ladbroke Computing are the longest established Atari dealer in the UK. We have developed an extensive customer service policy which means that we test all Hardware prior to despatch to ensure that goods arrive in working order. Although our price are not always the chaapest we do endeavour to offer consistently good service and backup. This isn't just our opinion, we were voted "Best Dealer 1989" by the readers of ST World magazine, not for "the number of boxes shifted", but for quality service.

All prices are correct at copy date 13/01/92 (while stocks last), and are subject to change without prior notice. Please phone for up to date prices. All prices include VAT & deliverylin mainland UKI, there are no hidden extras (WYSIWYG). Next day courier delivery is available for an extra £7 (Mainland UK). All prices available on Mail Order, Shop prices may differ.

GVP II A500 Hard drives include injection moulded styling, Internal RAM expansion to 8Mb via SIMM boards, Capacities from 52Mb, 3.5" 11ms Quantum mechanism, Internal Fan, Game switch and mini slot for future expansion.

GVP 52Mb	£389.99
GVP 105Mb	£579.99
GVP 52Mb + 2Mb Simms	£464.99
GVP 105Mb + 2Mb Simms	£654.99
GVP 52Mb + 8Mb Simms	£719.99
GVP 105Mb + 8Mb Simms	£879.99

1Mb Cartoon Classics Pack

£349.99

Includes: A500 Plus computer with 1Mb on board RAM, mouse. modulator, Workbench 2, Lemmings, Captain planet, Simpsons, Deluxe Paint III

1Mb Cartoon Classic Extra Pack £389.99 Includes: 1Mb Cartoon Classics (as above), Datastorm, Dungeon Quest, E-Motion, Monster grand slam, Kid gloves, Powerplay, RVF Honda, Shuffle Puck cafe, Microprose Soccer, Tower of Babel, GFA BASIC, 10 disks + box, Mouse Mat, Dustcover, Apache 1 joystick.

£39.99 Inter Word wordprocessor £99.99 Vidi-Amiga video digitiser £19.99 250 capacity disk box £17.99 150 Capacity disk box

Star LC24-200 £229.99 Price 222 cps 5 Resident LQ fonts

Accepts font cartridges **Bottom feed** Push or pull tractor feed Paper parking

HP Deskjet 500 Star LC24/10 Star LC-20 Star I C-200 Colour

Star LC24- 200 Colour Men

£289.99 24 Pin printe 222 cps 5 Resident LQ fonts Accepts font cartridges **Bottom feed** Push or pull tractor feed

Paper parking

£389.99 £189.99 £149.99 £199 99

Starjet SJ48 2239.99 48 nozzle Bubbleiet printer

Fully portable 166cps Epson & IBM Competible 2 resident LQ Fonts Near Laser Quality Output Rechargeable pack available

All Star Printers carry 12 months on site warranty(Mainland UK). All printers include ST/AMIGA/PC compatible cable. Phone for ribbons,

Golden-Image D

- Data enable/disable switch
- Daisy chain "through" connector
- Digital Track Counter

Only £59.99

tenna i

- ★ 200 DPI scanner, thermal printer, and photocopier.
- Upto 16 grey scales or B/W mode.
- * Compatible with Amiga and ST.

RAM Upgrades Hand Scanner

The Golden Image Hand Scanner scans at 100,200,300 and 400 Dpi. The package includes Touch Up and Deluxe Paint 3 Art package. £149.99

Golden Image 512K Upgrade with clock £2799

Phoenix 1Mb Board (A500 Plus only) £49.99 £399.99 while stocks last



£5 10 bulk disks £19 40 Bulk disks £41.5 100 Bulk disks 10 Sony Branded disks £7.80 Jin Mouse, High quality replacement

£12 98

Philips 8833 MK II Colour, Stereo monitor 229.99 Cmdr 1084S Colour monitor * limited offer * £ 269.99 3 269.99 Philips 15" FST CUBE TV

The philips 15" FST Tv includes remote control, Scart input, 60 tuner pres Fastext. All displays include Scart cable. ets, sleep timer and

£79.99 Lynx 2 Power supply

Lynx 2 (Console only) £9.99 Ninja Gaidon £24.99 £11.99 Lynx soft cases £31.99 Turbo Sub £29.99 Qix £24.99 Paper Boy £29.99 Many more games in stock, Please phone for details.

Commodore Dynamic Total Vision

Titles in stockWorld Vista, Electronic cook book, Advanced military systems, Classic board games, All dogs go to heaven, Fun school 3 (under 5's), A bun for barney, Illustrated Holy Bibble, Psycho killer, Defender of the crown

<u>CDTV In stock now</u> includes Welcome disk and voucher for Lemmings, encyclopedia. Phone for further details.

Software for Amiga From £4.99. Phone for Megadrive £124.99

Includes Altered Beast. Keypad controller Other titles available



Shop & Mail order premises: 33 Ormskirk Road, Preston, Lancashire, PR1 2QP Open Monday to Saturday 9:30am to 5:00pm. Phones enswered from 9.00am. Dealer enquiries welcome. Ladbroke Computing International is a trading name of Ladbroke Computing Limited. All trade marks recognised.

You Too Can Program

f you're a beginner, a brief glance through the programming-orientated articles in Amiga Shopper has probably convinced you that you don't understand it and that it's all beyond you. Pieces of code look terribly obscure, there's all sorts of talk of libraries and Intuition messages and so on, and there's a horrendous amount of jargon.

In fact, programming is easy. As with anything else, it's a matter of learning the basic principles first. Once you have these under your belt, you'll find yourself solving more and more complex problems without a qualm. Before long it will be time to delve into the innards of the Amiga and start doing some really fancy things.

One of the great benefits of learning to program is in gaining a better understanding of your machine. You'll begin to see how other people's programs work, and to know what is and what isn't possible on the Amiga. You'll feel much more comfortable using the machine, and more confident to boot. And, apart from anything else, programming itself is great fun.

This series aims to take you. gently, from programming ignorance to a state of competence. Most of the principles I'll be discussing are general; they're applicable to any anguage. It will be necessary from time to time to use short code examples, and in these cases the anguage used will be Basic.

GOING WITH THE FLOW

A program is written as a series of statements, representing an nstruction to the computer, and isually each is on a separate line. In he normal course of events, each statement is executed in turn, from he start of the program at the top to he end at the bottom.

The order in which the statements are executed is called he 'program flow'. It is possible for he programmer to control the rogram flow with the aid of 'flow ontrol' language statements - this eing one of the main reasons why omputer programs can be so lowerful. We'll look at flow control inlepth later.

Learn to program like a true professional with a little help from Cliff Ramshaw...

EASIER THAN SPEAKING


Program languages are very different from spoken languages such as English. For one thing, they have a very much smaller vocabulary. Also while English is rich with potential for metaphor and ambiguity, every statement in a program language must have a single, precise meaning.

Much more care must be taken over the ordering and structuring of statements in a programming language. In English you could say 'I took the dog out' or 'the dog was

taken out by me' and be understood in both cases. With a programming language, there is usually only one correct way to express something. Also, characters such as punctuation marks are of crucial importance and can only be used in specific places for specific reasons.

OUT WITH THE NEW

Well, it's about time to start writing a program. Most of



JARGON BUSTING • JARGON BUSTING

Address - A number used to refer to a specific memory location.

Assignment - The process of storing a value in a variable.

Basic - Beginners' All-purpose Symbolic Instruction Code, a language designed to teach people to program.

Binary - A number system consisting of two digits (zero and one), useful because it corresponds directly to the electronic signals used in logic

Bug - A mistake in a program.

Compiler - A program which translates other programs wholesale into the machine code that the central processor understands.

CPU - Central Processing Unit, the controlling part of the computer which follows all program instructions.

Data - A computing term for information.

Denary - The number system used by everyone, which makes use of ten

Hexadecimal - A number system used by programmers which makes use of sixteen rather than ten digits.

Input - A Basic statement which takes a value typed by the user and puts it

Interpreter - A program which translates other programs line by line into the machine code that the central processor understands.

Machine code - The set of instructions understood and followed by the central processor.

Memory - Set of chips used to store information and programs.

Operating system - A program which runs continuously and provides 'housekeeping' facilities.

Program counter - A register inside the central processor which keeps track of where the next instruction to be executed is held in memory.

Print - A Basic statement which puts information on the screen.

Register - A memory location within the central processor.

Variable - A number of memory locations grouped together and referred to by name, of use for storing information.

what we discuss here will be very simple Basic, so whether you are using AMOS, Amiga Basic, GFA or

whatever, you should have no problems in getting anything to work.

One of the first requirements of your program will be to produce some output on the screen - that way you can easily tell whether or not it has worked properly. The classic beginners' programming example is the 'hello world' program, which, as you might expect if you've been following carefully, prints the words 'hello world' to the screen. The Basic program to do this is shown below:

Print "hello world"

It's pretty short, isn't it? The 'Print' statement is a Basic instruction to send output to the screen. It can send lots of different kinds of things, but by enclosing the following text in quotes we've instructed it to print the text exactly as it is written.

A program to print two lines of text looks like this:

Print "hello world" Print "how are you doing?"

At the end of a 'Print' statement, the Amiga assumes that output has finished on that particular line, and that any further output should be sent to the next line. You can overide this assumption by ending the 'Print' statement with a semi-colon:

continued on page 135

Telephone: (0543) 473131

MEMORY UPGRADES A500

The state of the s		THE REAL PROPERTY.
512K no clock	16 chip	£19.99
	4 chip	£23.95
512K with clock	16 chip	£24.99
	4 chip	£27.95
1Mb thru board	1	£59.95
(To use v	with 512K	upgrade
to give	1.5Mb up	grade)
1.5Mb with clo	ck	£69.95

MEMORY UPGRADES A500 PLUS

1Mb (Populated to 1/2Mb)£39.99 1Mb (Fully populated)£59.95

ROM SHARER 2-04 -- 1-3

Rom Sharer	£29.99
Enables A500 Plus owr	ners
to run A500 compatible so	ftware.
Will need 1.3 Kickstart	£39.00

DISKS

3.5" DS/DD	100+	only 33p
		only 36p
		only 39p



ACCESSORIES

Mouse ST/Amiga replacement	£14.99
20 Cap. Disk Box 3.5"	£2.99
40 cap. lockable disk box 3.5"	£4.50
80 cap lockable disk box 3.5"	£5.99
100 cap lockable disk box 3.5"	£6.99
Dust covers Am/ST	£3.99
Dust covers printer/monitorfr	rom £5.99
Mouse mat 6mm	£2.99
Mouse mat 9mm	£3.99

Leads and ribbons - most requirements can be supplied - please telephone for quote.

SERVICES

Fitting and repair£P.O.A.

SIMMS

Amazing pricing on the following. Can you beat these prices? 256K x 8/9 (1/4Mb)Only £10.00 1Mb x 8/9 (1Mb)Only £30.00 4Mb x 9 (4Mb)Only £120.00

CHIPS & BITS

256K x 1 DRAM	90p
256K x 4 DRAM	£3.95
1Mb x 1 DRAM	£3.95
1Mb x 4 DRAM	£25.00
4Mb x 1 DRAM	£25.00
8372A Fatter Agnus	£POA
1-3 Kickstart	£39.00

SUPRA 500 RX EXTERNAL MEMORY EXPANSION

500 RX	1Mb	Only £145.00
	2Mb	Only £185.00
		Only £269.00
	8Mb	Only £419.00
Only 1"	wide. Plugs	directly onto the side of
your An	niga - it only	takes a few moments to
		fit.

Phone now for your best deal around.

FLOPPY DRIVES

3.5" DS/DD external	drive£49.99
3.5" DS/DD internal	replacement£44.00
Quiet, slim, high	quality mechanisms.

Telephone: (0543) 473131

HARD DRIVES

As we supply nearly all makes please state the make and model on your enquiry/order and we will supply at "The market price". Please call for confirmation of price and delivery.

SUPRA MODEMS

Get to those software bill boards; or anything you want down the phone - ready to go on line. Supra 2400.....£174.00 Supra 2400+.....

2400+ has error correction and data compression. Both include:

- ★ RS232 interface
- ★ Internal diagnostics
- ★ Programmable number storage
- ★ Tone pulse autodial/answer
- ★ 100% Hayes compatible

QUALITY GUARANTEE

All products are made using leading edge technology to the highest standards and are fully guaranteed.

Prices include VAT. P&P EXTRA please enquire when ordering. Prices and specifications are subject to change without notice. E. & O.E.

GLOBAL COMPUTING

Yoxall, Burton-upon-Trent, Staffs DE13 8NR Telephone: (0543) 473131



THIS IS IT!

C and Assembler programming for the Amiga.

In just 12 comprehensive lessons even beginners can learn how to use COPPER, BLITTER, HAM, OVERSCAN, INTERRUPTS, BOBS, SPRITES, and a whole lot more. By the end of the course, and with a little practice you should be able to write your own programmes, either for fun or for business.

The course, successfully running in Denmark for some years, is now available to YOU! Each lesson costs £12.00 and will be sent out monthly on receipt of payment. Two disks are also available at £10.00 each to enhance your enjoyment of the course. Should you pay for all twelve lessons in advance, these disks will be sent to you free - a saving of £20.00!

Please send me the first lesson in DataSchool's correspondence course for:

.....

C programming

Assembler I enclose a cheque for £12.00 per. course payable to DataSchool for the first lesson.

Name:

Address:

Send to: DataSchool, P.O. Box 2550, London N19 5AF. Tel. 071-272-6981.

THIS IS NOT A MISPRINT

GUARANTEED DISKS AT CRAZY PRICES

3.5" DISKS

50 DS/DD....£22.00 100 DS/DD£37.50 200 DS/DD £69.95 250 DS/DD£82.50 500 DS/DD...£165.00

50 DS/HD.....£30.00 100 DS/HD.....£55.00

STAR OFFERS 100 3.5" DS/DD + 100 CAP BOXONLY £41.00

200 3.5" DS/DD +2 x100 CAP BOX.....ONLY £77.95 5.25" DISKS

50 DS/DD....£12.50 100 DS/DD£23.00

50 DS/HD.....£20.00 100 DS/HD.....£38.00

> **ALL DISKS COME** WITH LABELS

100 3.5" DS/DD

BULKONLY £49.95



E/OE



100% PRODUCT SATISFACTION OR MONEY BACK

LUXURY STORAGE BOXES: LOCKABLE + ANTI-STATIC 10 Cap* (x5)£4.95 50 Cap*£3.95 80 Cap*£4.50 100 Cap*£5.50 BANX (80 Cap)£9.95

Printer Stands	£7.95
Re-ink	
Dust Cover*	£3.95
Head Cleaner*	£2.95
Mouse Mats	£2.95

ALL PRICES INCLUDE V.A.T. and P&P

DIAL A DISC 6 Walsingham Road St. Pauls Cray Kent

BR5 3BW

"PERSONAL CALLERS BY ARRANGEMENT"

*ONLY IF BOUGHT WITH DISKS

PHONE + FAX O81-309-5556



THE OPERATING SYSTEM

If, you may be wondering, the computer is constantly executing instructions, why does it appear to be doing nothing when it's first switched on? In fact a number of programs are running which collectively make up the operating system.

The operating system performs the house-keeping operations of the computer – It makes the disk drives work, reads the keyboard and mouse, displays text on the screen and so forth. It is especially complicated on the Amiga because of the computer's multi-tasking ability. More than one program can be running at once because of a timing trick carried out by the operating system. It devotes a little bit of the processor's time to each programming running in turn – these slices of time are so small that, to the user, everything seems to be running at once, including the operating system which itself is another program running along with the others.

It's not really necessary to know too much about the operating system when writing simple programs, but it's as well to bear in mind that any program you write and subsequently run will not be the only one running on the machine.

continued from page 133

Print "hello world"; Print " how are you doing?"

will print everything on one line. Notice that there is a space between the quotes in the second line and the first word. As with everything else between the quotes, it will be printed on the screen – it is used so that the two words 'world' and 'how' are not printed as running into each other.

INCONSTANT SYMBOLISM

Obviously computer programs do more than just print text on the screen. Anything more, though, requires an understanding of variables.

Variables are imaginary containers which hold things: their contents may vary throughout the life of a program, hence their name. Every variable in a program has a name, beginning with an alphabetic character and followed by a number of alphanumeric characters.

A variable is referred to by its name, but what is actually meant by such a reference within a program is the variable's contents, or 'value' – the variable name is merely a symbol used to get at the value.

It's a good idea to choose sensible names for the variables in your programs. Then, when you look back at them, you will have some idea of what sort of values each variable is supposed to be holding.

Note that although just about any word can be used to name a variable, there are some restrictions. For one thing, there is the restriction of length: in Amiga Basic no variable name can be more than 40 characters long. More importantly, a variable cannot have the same name as one of the language instructions. Imagine the confusion if there were a variable in

your program called 'print'.

A variable is a more sophisticated form of memory location. Rather than just being able to store numbers between 0 and 255, variables can store all manner of things.

Exactly what use a variable is to be put to within a program must be stated before it is used. If no other declaration is made, then the variable is usually assumed to be a number variable. Some Basics, such as AMOS, assume that the kind of number is an integer (a whole, non fractional one), and others, such as Amiga Basic, that it is one with a decimal point in it. A distinction is made because although integer numbers don't have the precision of decimal ones (called 'floating point' numbers) they are quicker to use and take up less of the computers

memory, and often the precision of a decimal number is unnecessary.

Variables can have values assigned to them. In Basic, this is done in the following manner:

MONEY=100

The variable is called 'MONEY', and it has been given a value of 100. This value may subsequently used in a calculation:

pay=MONEY-20

which would assign a value of 80 (100-20) to a variable called 'pay'.

As well as subtraction, it's possible to perform addition, multiplication, division, and a number of scientific operations such as sine and cosine. Several mathematical

continued on page 139

How Computers Work

A Rough Guide

rough understanding of how computers work is of real help to the programmer.

At the heart of the computer is a silicon chip called the central processing unit. This is the bit which controls everything else – it is the computer's 'brains' (don't make the mistake, though, of believing that computers can think – they can't). The other main element of the computer is memory where, naturally enough, information is stored. There's a load of support circuitry to aid the passing of information between the processor and the memory (as well as support circuitry to control the screen, keyboard and so forth), but these are the two essentials as far as the programmer is concerned.

Memory is a collection of individual cells, or locations. In the case of a 0.5Mb Amiga, there are over 500,000 of these locations. Each one can store a number between 0 and 255. How this information is used is entirely dependant on the processor. You may have been under the impression that computers can store more than simple numbers. In fact, it's a question of how these numbers are interpreted by the processor. Two numbers can be joined together to form a larger number; a number can be used to represent a letter (so forming part of a word); a number can represent an area of colour on the screen; or it may be used to represent part of a sound sample.

As well as having a number as its contents, each memory location is also referred to by a number. This is known as the location's address. For example, the first location in memory has an address of 0, but it could be holding any number between 0 and 255, say 36. If the processor wanted to know what was in the first location it would ask the support circuitry to provide the contents of address 0 and be presented with the result 36. This would be stored in the processor's own memory, which is much smaller (64 locations in total) compared to the external memory but can be used much more quickly since it is physically part of the same chip. The processor might then add 71 to the number in its own memory, giving the result 107. This result could then be

stored back in location 0.

All operations are performed in this way – the processor's internal memory is used rather like a scrap of paper for performing quick calculations, but all of the important results are stored in the main memory. The processor follows one instruction after another, doing exactly as the instruction tells it. But, you might ask, where do the instructions come from?

As with everything else, the instructions are numbers – with each number representing a specific action that the processor must perform – and as such they must be stored in memory. A collection of these instructions forms a program. Things are beginning to get a little confusing – not only are the results of the computer's calculations held in memory, but so are the instructions which actually describe the calculations. What's going on? So far as memory is concerned, one number is the same as another – it's the processor that makes the distinctions.

One of the processor's internal memory locations (actually, several joined together so that large numbers can be stored) is called the Program Counter. This holds the number of an address in memory. The processor looks at the contents of the Program Counter, and then fetches the information stored in the location whose address is stored in the Program Counter. This fetched information is the next instruction. The processor does what the instruction tells it to, and then adds one to the contents of the Program Counter. It then goes through the whole rigmarole again, getting its next instruction from memory and dealing with it.

These instructions, known collectively as machine code, are very simple. They tell the processor to store things in memory, to retrieve things from memory, to add or subtract things, and other very basic tasks – it takes a lot of these instructions to do anything useful. Anything that the instructions tell the processor to store or retrieve is known as data, which is just another word for information. This can be put anywhere in memory so long as it is safely away from the area of memory where the instructions themselves are stored.

And that is basically how a computer works. The processor just goes on getting its next instruction from memory and doing as it's told until the power is switched off.

MORE MEMORY POWERS

NOW YOU CAN ADD UP TO 1.5 MEGS TO YOUR AMIGA AT THE LOWEST PRICES EVER!!



THE FIRST RAM UPGRADE CARD TO OFFER THE UNIQUE FASTMEM OR CHIPMEM OPTION AT THE FLICK OF A SWITCH*. NOW YOU CAN HAVE THE EXTRA SCREEN HANDLING ABILITY OF THE A2000 - PLUS LOTS MORE!!

- Simply plug into your Amiga A500 and upgrade to a full 1 Meg in minutes!!
- Features the latest 1 Meg DRams. Low chip count means very low power consumption. No bigger than a Credit Card!!
- Top quality high grade PCB and connector to give unmatched reliability - 12 months guarantee.
- Switch to enable/disable plus "ChipMem" option* (02 Agnus).
- Now you can run ALL Amiga 1Meg programs.
- Also available with clock/calendar option.
- Easily fitted into the slot under any A500 does not affect warranty.

NOW ONLY £24.99 STANDARD VERSION £29.99 FOR CLOCK VERSION

RAM-MASTER II™

- IF YOU NEED EVEN MORE POWER THEN THE RAM-MASTER II™ IS FOR YOU!!
- Adds an extra 1.5 Megs to your A500 (giving a total free memory of 2 Megs).
- Uses the latest 1 Meg DRams resulting in extra low power consumption.
- Ram-Master II needs Kickstart 1.3 onwards.
- Complete with onboard clock/calendar.
- Top quality connections used throughout.
- Comes with 12 months guarantee.
- Easily fitted into the slot under your A500 requires no soldering (the cover of your A500 must be removed for fitting "plug in" connector #)

NOW ONLY £79.99 WITH 1.5 MEGS OF RAM

ONLY £39,99 FOR CARD WITHOUT RAM




ATTENTION ALL A500 PLUS OWNERS

IF YOU HAVE AN AMIGA A500 PLUS THEN WE CAN OFFER A PLUG IN RAM UPGRADE TO BRING YOUR MACHINE UP TO A FULL 2 MEGS OF CHIP RAM

- Simply plug in no modifications.
- Uses low power surface mount chips.
- Does not affect warranty.

1 MEG RAM BOARD ONLY £79.99





HOW TO GET YOUR ORDER FAST!

TELEPHONE [24Hrs] 0782 744707 CREDIT CARD ORDERS ORDERS NORMALLY DISPATCHED WITHIN 48 Hrs. ALL CHEQUES/POSTAL ORDERS MADE PAYABLE TO....



GOVAN ROAD, FENTON INDUSTRIAL ESTATE, FENTON, STOKE-ON-TRENT, ST4 2RS, ENGLAND, FAX 0782 744292 TECHNICAL/CUSTOMER SERVICE 0782 744324





Full easy to follow instructions.

This is the input method used on professional systems - now a can add a new dimension to graphics/CAD.

Fast input of drawing by "tracing" is made easy - plus solute reference" means you can move around the screen ny times faster than by a mouse.

The Genitizer fits in the serial port of your Amiga)/1000/2000 and "co-exists" with mouse.

Unlike a mouse, the Tablet gives absolute co-ordinates so it tracking and menu selections are possible from the tablet e.

A pressure sensitive switch built into the stylus tip activates Tablet overriding the normal mouse input. When you are using the Tablet, you have normal mouse control. Complete system - Graphics Digitizer Tablet, Stylus, Deluxe nt Template, Power Adaptor, Test Software, Interface Unit, s Driver Program - no more to buy!

- The Genitizer Graphics Tablet utilises latest technology to offer up to 100 dpi resolution at the tip of a stylus.
- Complete 9" x 6" digitizing area plus super accurate stylus combine to enable fast, accurate and easy control.
- Works by "mouse emulation" so the Genitizer will work with most packages where mouse input is the usual method -Deluxe Paint, Photon Paint, CAD Packages, etc. etc.
- Supplied with a template for Deluxe Paint.



OPTIONAL PUCK

As an alternative to the stylus input the Genius Tablet also has an optional four button puck. Ideal for tracing etc.

ONLY £29.99



HOW TO GET YOUR ORDER FASTS

TELEPHONE [24Hrs] 0782 744707 CREDIT CARD ORDERS ORDERS NORMALLY DISPATCHED WITHIN 48 Hrs. ALL CHEQUES/POSTAL ORDERS MADE PAYABLE TO...



GOVAN ROAD, FENTON INDUSTRIAL ESTATE, FENTON, STOKE-ON-TRENT, ST4 2RS, ENGLAND, FAX 0782 744292 TECHNICAL/CUSTOMER SERVICE 0782 744324

DATEL LONDON SHO



222, TOTTENHAM COURT RD, LONDON, W1P 9AF.

PRICES

BCS SPRING OFFERS

CDTV CAA5

* OFFER 1 *

Philips CM8833 Mk II + on-site maintenance + F19 Flight Sim + lead £228

* OFFER 2 *

A500 Plus Cartoon Classics Pack + Philips CM8833 MUII Lead + F19 + On-site maintenance. £575

New 100 capacity 3.5" lockable

boxes & disks

No quibble lifetime guarantee

50 3.5" DS/DD + 100 cap lockable box...£25.50 100 3.5" DS/DD + 100 cap lockable box...£40.50

150 3.5" DS/DD + 100 cap lockable box...£56.50

200 3.5" DS/DD + 2 100 cap lockable boxes ..£74.95

400 3.5" DS/DD + 4100 cap lockable boxes .£149.00

500 3.5" DS/DD + 5 100 cap lockable boxes .£187.00

All prices include VAT & free

* OFFER 3 *

A500 Cartoon Classic Pack + Cumana External Drive

€400

5.25" DS/DD Disks... .21p each 5.25" DS/HD Disks...... .39p each

10 Cap boxes.....£1.00 each 40 Cap boxes.....£4.10 each 3.5" 100 Cap boxes....£4.50 each

* OFFER 4 *

A500 Basic Pack

£299

5.25" 50 Cap boxes......£5.10 each 5.25" 100 Cap boxes....£5.90 each

3.5" DS/HD Disks 60p each

100 3.5" DS/HD (incl P&P).£61.00

150 Cap 3.5" Posso Box.....£15.50 60 Cap 3.5" Stackable Box....£10.00

LOOK! **NEW BANX BOXES**

....£8.95 80/90 Cap .. 130/150 Cap£16.95

DISKS DISKS DISKS

100% certified error free 50 3.5" DS/DD£22.50 100 3.5" DS/DD£27.00 150 3.5" DS/DD£37.00 200 3.5" DS/DD£69.00 400 3.5" DS/DD£138.00 500 3.5" DS/DD£172.50 + Call for spot prices Prices include VAT & free delivery & free labels

Please call for latest prices

PRINTERS

Star LC - 20£150 Star LC - 200 Colour.....£205 Star LC - 24 200 Colour.....£265

delivery & free labels Please call for latest prices

ALPIAN MALLERA	
A500 Plus 2Mb Cartoon Pack	£405
A500 1Mb Cartoon Pack	£345
Class of the 90's	£450
A1500	£650

AMICAC

A500 Plus 2Mb Cartoon Pack f	2405
A500 1Mb Cartoon Packf	2345
Class of the 90'sf	450
A1500	2650

A	C	C	E	S	S	0	R	DOUGH	E	S	

New GVP Products in St	ock	CAI	L FOR PRICES
1/2Meg + Clock		A590 Hard Drive	
1000 Labels	£8.00	Printer Lead	£8.00
Cumana Drive	£58.00	A590 + 2Mb Ram	£370.00
1000 Tractor Labels		Zipstick	£11.00
Amiga Mouse		A500P 1Mb Upgrade	£57.00
Mouse Mat	£2.50	A590 Hard Drive	£265.00
Stingray Joystick		1 meg A500 Plus Upgrade	£59.00
AND THE RESERVE TO THE PARTY OF			

ORDER HOTLINE: 0273 506269 / 0831 279084

All prices include VAT. Add £4 delivery unless stated. Add £10 next day. Cheques will be held for clearance.

Call or send cheques / postal orders to:

BCS Ltd.,

349 Ditchling Road, Brighton, East Sussex, BN1 6JJ

All offers subject to availability. E&OE



Due to shortages of 3 "DSDD disks, prices may change without notice

VISA

3+" DISKS BENCHMARK 4 BRAND DSD

25

50

100

£18.00

£31.00

£45.00

200

500

1000

£80.00

£173.00

£329.00

3[‡]" DISKS UNBRANDED DSDD

25 £12.80 50

100 £39.00

200

£21.00

1000

£73.50

500 £166.50

£313.50

GITAL VGA DRIVERS ALL FIRST COME FIRST SERVED 10.000 AVAILABLE. DON'T

DISK STORAGE BOXES

3^{1/}2" 10 capacity (5 boxes).....£4.50 3^{1/}2" 50 capacity lockable.....£3.70 3^{1/}2" 100 capacity lockable.....£4.70 3^{1/}2" 240 capacity stackable....£15.00

THESE PRICES ONLY IF BOUGHT WITH DISKS

ALL PRICES INCLUDE VAT & P&P UK ORDERS ONLY

Cheques and Postal Orders to:






24 HOUR ORDERLINE 0597 851784

Manor Court Supplies Ltd

Telephone: 0597 851792 Fax No: 0597 851416 Dept AS03, Glen Celyn House, Penybont, Llandrindod Wells, Powys, LD1 5SY

EDUCATION AND GOVERNMENT ORDERS WELCOME

ALL DISKS 100% CERTIFIED ERROR FREE



continued from page 135

operations may appear on the same line, and in this case it's necessary to have some rules about which operations are performed first, known as the order of precedence. In most languages, including Basic, multiplication and division have a higher precedence than addition and subtraction. Eg, the following assignment to the variable MONEY:

MONEY=100+20*10

sets it to a value of 300. Because multiplication has a higher precedence than addition, the two numbers to be multiplied are done so before the addition is performed.

The order of precedence can be artificially changed by the programmer with the use of brackets. If the above example was re-written as:

MONEY=(100+20)*10

then MONEY would end up with a value of 1200. Brackets have the highest precedence of all, and in this case they have forced the computer to evaluate the addition before going on to perform the multiplication.

It's all very well being able to give variables values and to do arithmetic with them, but really we'd like to be able to see what values they hold as well. Needless to say, this is possible with Basic, and it's carried out with the Print statement, which was introduced earlier in this article. Before, Print was used with quotes, which meant that everything within the quotes was to be printed literally

If Print is used without the quotes, but with a variable name,

Programs are written with the aid of an editor – a Compilers

the aid of an editor – a kind of word processor – and are stored as text

files. Each character of a program is represented by a number between 0 and 255. All of the characters, reading from the top left to the bottom right of the program, are stored consec-utively. Once in memory, each of its characters is stored in a single location.

In a language such as Basic, each instruction is made up of one or more words, which in turn are composed of several characters. These are not the same as the machine code, mentioned earlier, which the Amiga's processor understands. Before the Basic instructions can be processed they must be translated into machine code by another program.

There are two different approaches to the problem of translation. The first is that employed by an interpreter program such as AMOS or Amiga Basic. An interpreter is a machine code program. It looks at each line in turn of a user's program, works out which instruction the line represents, and executes a set of machine language instructions to perform the desired operation. Once it has done this, it then goes on to the next line in the program and translates it in the same way. If the program is run again, then each of its lines must once again be translated – the interpreter's translation is not remembered, it is only used on the fly.

A compiler translates a user's program wholesale, producing a program which is composed entirely of machine code. This program can then be run independently of any further translation.

then the value held by that variable is output:

Print MONEY

would output whatever number was currently stored in the variable MONEY. Both variables and text can be mixed, as in the following:

Print "The amount paid ↓ is":MONEY

Notice the use of the semi-colon. As before, it instructs the computer to print the next item immediately after the text in quotes, but it also serves another purpose: it acts as a separator between the two things to be printed; its use is necessary if the two items are to be printed with a single Print statement. Any number of items can be included in a single Print statement, up to the line length limit of the particular Basic you are using, but each of them must be separated from the rest.

As well as the semi-colon, it is possible to use a comma as a separator. This has a slightly different effect. Whereas a semi-colon meant 'print the following on the screen immediately after the preceding output', a comma means 'move to the next tab position across the screen, and print the following'.

Tab positions are ways of organising the screen into vertical columns. In Amiga Basic there are six, with the first starting at the left-hand column of the screen and the second being fifteen spaces along to the right. Commas are useful as separators when you are printing out lists of numbers, since they allow information to be tabulated in a neat way onscreen.

GETTING IT IN

Now that you know how to mess around with information inside the computer and how to print it out, you might be interested to know about getting it into the computer in the first place. This is usually handled in Basic with the 'Input' statement, followed by the name of a variable:

Input MONEY
Print "The amount you ↓
entered is"; MONEY

When a program is running and the computer comes across an Input statement, it stops what it is doing and waits for the user to type a response. In AMOS and Amiga Basic, it lets the user know that it is waiting by printing a question mark. The user then types in the required input, presses [Return], and the program carries on, with the value the user typed being stored in the variable following the 'Input' statement.

continued on page 140

Input and output

Just about every program requires data to run properly. Programs can be viewed as machines which take a lump of data and convert it into another, different lump of data. An adding program is a good example: it takes two numbers as data and produces another number. The first two numbers are known as the program's 'input'; the last is the program's 'output'.

For any important application, the data is actually more important than the program. People want programs to do particular jobs – they are not interested in a program per se, only in what it will do to their data. Obviously then, when writing a program it's important to consider what kind of data it's going to need, and in what form, and what form its output will take.

One thing to realise (although you probably already have, if you've used an Amiga for any length of time) is that programs are not infallible. A program can have a mistake (or 'bug') in it, causing it to behave erratically and perhaps give false results; or it may simply be given incorrect input data, in which case its output will assuredly be wrong also. This latter case is summed up by a famous old computer professional saying, "garbage in: garbage out."

We'll discuss different forms of data in more detail once a few of the basics of programming have been dealt with.

continued from page 139

Giving the user nothing more than a question mark when your program expects input can be confusing, so it's a good idea beforehand to print a little message telling them what your program expects:

Print "Please enter the J amount of cash" Input MONEY Print "The amount you J entered is"; MONEY

That's one way of doing it, but there is another, slightly shorter way. It is possible with Basic to use the 'Input' statement like a 'Print' statement, and actually print text to the screen as well as getting the value for a variable from the user:

Input "Please enter the → amount of cash? ";MONEY Print "The amount you → entered is";MONEY

In this case, the message to be printed must be in quotes – it cannot be a variable – and the variable to which the value is to be input must follow the quoted message and a separator.

In AMOS, the separator must be a semi-colon, and no question mark is printed as with an ordinary 'Input'.

In Amiga Basic, either a semicolon or a comma is used: in the case of a semi-colon, a question mark is still printed (so two would be printed in our example above); in the case of a comma the behaviour is like AMOS' 'Input', with no question mark being printed. As you can see, the differences between the various versions of Basic are many and subtle.

VAT AND ALL THAT

There's just space this month to introduce a very simple program. The

following program will ask the user for the price of an item, and then print this out along with the price including VAT:

Input "Enter cost price J
of item ";COSTPRICE#
SELLINGPRICE#=COSTPRICEJ
#+COSTPRICE#*17.5/100
Print "Cost price"," J
Selling price"
Print COSTPRICE#, J
SELLINGPRICE#

The first line prints the message in quotes to the screen and then gets a value from the user which is stored in the variable COSTPRICE.

Note the hash signs after the variable names. This is for AMOS, and it tells the computer that the variables are to hold numbers with decimal points. The hash is not needed for Amiga Basic.

A value for SELLINGPRICE is then calculated by adding 17.5% (the asterisk means 'multiply' and the slash means 'divide', so multiplying by 17.5 and dividing by 100 calculates 17.5%) of COSTPRICE on to the unmodified value of COSTPRICE.

Next, two table headings are printed out, with a comma in between ensuring that the second heading starts at the next tab position onscreen. Finally, the values of the two variables are printed out, again separated by a comma to tab them across the screen beneath their respective headings.

Obviously the program is a little simplistic, but it will do for a start.

COMING NEXT MONTH

Next month we'll get stuck into loops and your programs will start to look much more sophisticated. Until then, experiment with what you've learnt so far – you never know what you might discover.

Binary and its chums

Sooner or later in your programming endeavours you're going to come across binary arithmetic. An understanding of what it is will be an asset in such a situation.

Binary is a way of representing numbers. Normally, we represent numbers in what is termed 'denary' form – everything is based around the number ten, presumably because we have ten fingers and counting evolved in this way. We have digits from 0 to 9; if we want to represent numbers higher than 9, then we put a 1 in the 'tens' column and a zero in the 'units' column, giving us the number 10. Higher numbers are achieved by increasing the units, until 9 is exceeded once more, at which point the 'tens' column is increased and the 'units' column goes back to zero – the result is the number 20. In a similar way, larger numbers have a 'hundreds' (ten tens) column, a 'thousands' (ten times ten times ten) column, and so on. We learnt this so long ago at school that it's now second nature – we don't normally have to think about it at all.

Binary is based around two digits instead of ten. The reason this is useful is that a computer works by a series of electronic switches, each of which can be either on or off. It's a simple matter to interpret 'on' and 'off' as two digits. In binary, the two digits are '0' and '1'. For higher numbers, a column to the left must be added, just as we add a 'tens' column for denary numbers above 9. In the case of binary, though, the column is a 'twos' column. With a two digit binary number, the highest value that can be represented is 3, and it is written as 11. This means that there is 1 '2' and 1 '1' – a total of three. Another column can be added to the left to give 'fours' (two twos), and a further one to give 'eights' (two times two times two).

As you can see, it takes a lot of binary digits (known as 'bits') to represent even relatively small denary numbers. In the Amiga's memory, eight binary digits are grouped together to hold the contents of each location. Consequently, numbers between 0 and 255 can be stored there, since 255 is the largest value that can be represented with eight bits.

Another number system often used in programming is hexadecimal. This is based around 16 digits – 0 to 15. Anything written in the column to the left represents the number of 'sixteens' in the number. Although the 'units' column of a hexadecimal number may hold a value higher than 9, it would be impractical to write this as an ordinary number with two digits – it would be impossible to tell whether the left-hand digit referred to 'sixteens' or whether it was part of the units. Instead, units between 10 and 15 are written as the letters A to F.

Programmers often use hexadecimal because it is a much more convenient and easier to read notation than binary, yet translation between the two is relatively simple. Here's a table comparing the binary, denary and hexadecimal notations for a set of numbers:

Comparison of denary, binary and hexadecimal numbers

DENARY	BINARY	HEXADECIMAL
0	0	0
1	1	1
2	10	2
3	11	3
4	100	4
5	101	5
6	110	6
7	111	7
8	1000	8
9	1001	9
10	1010	A
11	1011	В
12	1100	C
13	1101	D
14	1110	E
15	1111	F
16	10000	10

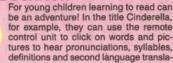


CDTV finds its place alongside the TV and Hi-Fi | FOR EDUCATION system in the home. It is similar in appearance to ex isting video and CD players and, with its infra red remote control, is just as simple to operate. But that's just the beginning. CDTV transforms television from a passive to an active medium. The vast storage capabilities of the CD make it an ideal mass informa-

tion provider, capable of storing and displaying a combination of colour pictures, text, graphics, voice and stereo music of the highest quality. CDTV offers a new realm of audio and visual experience for everyone.



ENTERTAINMENT



FOR FUN

There is a wide range of entertainment titles available for every age-group. Sherlock Holmes,

Consulting Detective, includes a

video and audio tour of Victorian London. Players can choose

suspects for Holmes and Watson

to interrogate and can search issues of the London Times for

clues. A CDTV disc's graphics capabilities take action and simulation games to a new level.

Falcon makes you a pilot of an F-16 fighter and has accurate

simulations of weapons systems,


cockpit controls and flight char-

tions. And learning about the world can be fun too. The World Vista Atlas provides detailed information in words and pictures on the history, architecture, language and geography of each country. This can be cross referenced to compare with details of other countries



REFERENCE

FOR REFERENCE



perform, follow the score and read about the composer's life and times. The Timetable of Science and Innovation walks you through 6,250 key events in scientific history. It employs animated maps to show where every event occurred and a visual lift-off from occurred and a visual int-off from the earth's surface. Key events are accompanied by audio presentations with graphics and sound recordings from the archives of the world's

great museums. Browse quickly or examine an exhibit in detail.

FOR HOBBIES

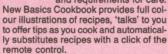
FOR COLLEGES & BUSINESS When Toyota, decided to open a car assembly plant in Derby, Derbyshire County Council commissioned



the production of Japan World', a CDTV title which allows students to explore and experience the Japanese language, lifestyle and culture. It also provides a valuable insight to businessmen with information on Japanese business philosophy and negotiation protocol.

CDTV can also enhance your personal interests. The Gardenfax Series is designed for use by novice or expert and provides hundreds of full colour illustra tions, as well as information on planting and requirements for care.

acteristics allowing you to zoom like the ultimate stunt pilot with extraordinary realism.





CDTV offers a seemingly endless range of possibilities for learning, entertainment and enrichment for everyone whether in the home, the classroom or in business.

C Commodore INTERACTIVE MULTIMEDIA

MULTIMEDIA SYSTEM FOR

Are you bored with the TV? Do you yearn for something a little more interesting, something which stimulates the old grey matter and indulges your desire to be entertained? Enter the Commodore CDTV, the world's first advanced learning and entertainment system which plugs straight into your television. Based upon the familiar compact disc player, the CDTV offers a rich set of information and communication capabilities. It brings together pictures, words and sounds in a new format, joining them together in a fascinating world of audio visual challenge and experience.

The multimedia CDTV player combines a professional CD audio system, advanced computer technology and infra red remote control, to offer a wide variety of interactive applications. These range from games, music, gardening and personal health, to educational discs for any level. In addition, CDTV provides high quality audio reproduction for existing music CDs. CDTV is very easy to use and gives you total control over what you see and hear, offering you the chance to learn new skills and discover hidden talents



With every CDTV from Silica, you will receive: WELCOME - A GUIDE TO CDTV

The 'Welcome' disc replaces a weighty printed manual with col-ourful and exciting animation, sound, voices and text.

WORTH: £34.99

Up to 100 loveable Lemmings drop in to over 100 screens full of danger in this best selling arcade classic.

HUTCHINSON'S ENCYCLOPEDIA WORTH: £49.99 The first British multi-media encyclopedia. It features over 1.8 million words, 700 biographies, 2000 pictures, 150 maps from ITN and 200 audio samples from the BBC sound archives.

PLUS: FREE HOLIDAY
HOTEL ACCOMMODATION
Every CDTV from Silica comes with a FREE 72 page colour

brochure with accommodation vouchers. These vouchers entitle 2 people to up to 16 nights FREE hotel accommodation (other options allow 4 people to stay up to 6 nights). There are also accommodation offers on hotels in London and France.

			ACCUSE OF SECTION SECTION
SILICA	SYSTEMS	OFFER	YOU

- FREE OVERNIGHT DELIVERY: On all CDTV players shipped in the UK mainland.
- FREE OVERNIGHT DELIVERY: On all COIV players shipped in the UK mainland.

 TECHNICAL SUPPORT HELPLINE: Team of technical experts at your service.

 PRICE MATCH: We normally match competitors on a "Same product Same price" basis.

 ESTABLISHED 12 YEARS: Proven track record in sales and service.

 BUSINESS + EDUCATION + GOVERNMENT: Volume discounts available for large orders.

 SHOWROOMS: Demonstration and training facilities at our London & Sidcup branches.

 THE FULL STOCK RANGE: All of your requirements from one supplier.

 FREE CATALOGUES: Will be mailed to you with offers and product details.

 PAYMENT: By cash, cheque, all major credit cards, or extended payment plan.

THE COUPON







MAIL ORDER: Order Lines Open:	1-4 The Mews, Hatherley Rd, Sidcup, Kent, DA14 Mon-Sat 9.00am-6.00pm No Late Night Opening	4DX Tel: 081-309 1111 Fax No: 081-308 0608
LONDON SHOP:	52 Tottenham Court Road, London, W1P 0BA	Tel: 071-580 4000
Opening Hours:	Mon-Sat 9.30am-6.00pm No Late Night Opening	Fax No: 071-323 4737
LONDON SHOP:	Selfridges (1st Floor), Oxford Street, London, W1A 1	1AB Tel: 071-629 1234
Opening Hours:	Mon-Sat 9.30am-6.00pm Late Night: Thursday until 8pm	Extension: 3914
SIDCUP SHOP: Opening Hours:	1-4 The Mews, Hatherley Rd, Sidcup, Kent, DA14 of Mon-Sat 9.00am-5.30pm Late Night: Friday until 7pm	4DX Tel: 081-302 8811 Fax No: 081-309 0017

To: Silica System	s, Dept AMSHP-0	392-71, 1-4 Th	e Mews, Hatherl	ey Rd, Sidcup,	Kent, DA14 4DX
DIEAC	E CEMI	MAE	A COTI	CATA	LOCILE

Mr/Mrs/Ms:	Initials:	Surname:
Address:		
		Postcode:

Tel (Home): Tel (Work):

Company Name (if applicable): ... Which computer(s), if any, do you own? ...

AMGA

SPECIAL OFFER

Get on line with our Amiga Shopper modems

HYUNDAI HMD2401



This excellent budget modem (RRP £129+P&P) is capable of respectable speeds - up to 2,400 baud. It supports the V21, V22 and V22bis protocols. To use it you'll also need a serial cable, and of course some comms software!

Only £99.95

CONNECTIONS M5024/5



If you want higher speeds, the Connections Interdial M52024/5 includes MNP4 error correction and MNP5 data compression, giving effective speeds of up to 4,800 baud. Again, you'll need comms software and a serial cable.

Only £299.95

I'd like to go on-line. Please send me a modem at your special discount prices:	Name
 ☐ Hyundai HMD2401 at £99.95 including VAT and P&P CODE:AS010 ☐ Connections Interdial M5024/5 at £299.95 including 	Address
VAT and P&P code:Aso11	
Total: £	
Method of payment (please ring) : Visa Mastercard Cheque PO Make all cheques payable to Future Publishing Ltd	Postcode Send to: Future Publishing, The Old Barn, Somerton, Somerset
Card No: Exp date	TA11 7BR

PC side of things – including the clock and mouse drivers, plus a 200K PC-reset proof RAM disk. More notable though are KCSEMS.SYS and KCSXMS.SYS – two drivers for the long awaited Extended (XMS) and Expanded (EMS)

memory system. In one fell swoop, these two little programs solve what some have seen as a major flaw in the original software. Practically speaking, these will allow you to access up to 16Mb extra memory in PC mode; allowing massive Lotus 1-2-3 spreadsheets and effective use

of Microsoft Windows. KCSXMS.SYS

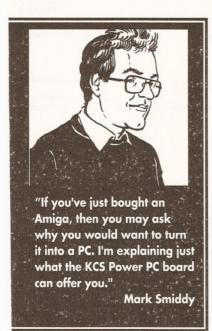
replaces the MS-DOS HIMEM.SYS which only works on 80286 type

GRAPHICS UNLIMITEDThis is the bit we have all been

waiting for, the high-resolution colour

machines.

Pretentions on the PC



t's a sad fact that most PC emulations – and you can include machines such as ST and Archimedes – only go as far as emulating IBM's colour graphics adaptor (CGA). There's a good reason for this: the later standards EGA and VGA create a greater demand on the emulation; and therefore the machine performing it.

POWERBOARD V3

To some extent emulating some modes available on these cards is either impractical or plain impossible because of the physical resolution employed. Vortex boasted a monochrome subset of E/VGA with the last edition of ATOnce; but this proved to be more trouble than it was worth. Almost a year later, KCS has finally released a 16 colour E/VGA solution that promises to be much more compatible. (If you are not yet familiar with the KCS Power PC Board, further details are given in the Beginners Section on page 145).

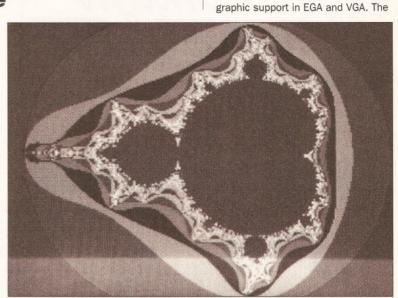
The most notable change in the new software is that the board is now started from a Workbench icon and not by a direct boot disk – making hard disk installation possible. Floppy disk users have an option to convert to a bootable disk if they wish. Three versions are

The KCS Power PC board's long awaited colour EGA/VGA upgrade has finally arrived. Mark Smiddy exclusively examines a dream come true

supplied: one for standard machines, one for machines with extra RAM and another optimised for the 68020/30 CPUs. Auto sensing installation software automatically ensures you boot with the correct one. The PC Preferences (configuration) software can now be launched from Workbench – far more friendly than the original method.

MORE MEMORY

In addition, the Amiga side of things includes another little program which creates an MS-DOS utilities disk. This obviously saves money for everyone when it comes round to sending out the updates, since only one disk has to be duplicated. The software's front end is a little crude but it works, and you only need it once. The disk created contains no less than ten utilities for use with the



Another example of the ubiquitous Mandelbrot set, this time produced by the popular PC public domain program *Fractint* in the Power PC Board's 16

JARGON BUSTING • JARGON BUSTING

CGA - Colour Graphics Adaptor. 4 colour low-resolution graphics board.

EGA – Enhanced Graphics Adaptor. 16 colour low or medium-resolution graphics board.

EMS – Expanded Memory System. Memory located above the normal DOS limit of 640K up to a maximum (usually) of 384K. EMS co-devised by Lotus, Intel and Microsoft (hence LIM) is a paged system, so although you can have very large amounts, only small (384K) chunks are available at any one time. How this affects you depends very much on the software.

MCGA – Multi-colour graphics adaptor, 256 colour low-resolution graphics board.

MDA - Monochrome Display Adaptor.

VGA – Video Graphics Array. 16 or 256 colour, high-resolution graphics

XMS – Extended Memory System. Memory located above the 1Mb limit. Used for large RAM disks usually – but only available on 386 processors and above. task of emulating these modes is by no means as easy as you might think – since PCs have a wide range of graphics modes that must be catered for. ATOnce owners are stuck with mono EGA and VGA which doesn't work very well; so the acid test must be to see how well KCS has addressed the problem. The answer is well, though not perfectly.

In text modes, only the normal 25 line display is supported: there's no support for the 43 line EGA or 50 line VGA modes. Not a lot of programs actually support these, but it would be nice to have the option; although it must be said, Amiga hardware restrictions are partly to blame here. Speedwise, there is little to tell between a real XT (or an AT for that matter) and the emulator. In many tests the video BIOS is actually faster than a real PC in text mode. At this point, it's probably worth mentioning a curious new text mode continued on page 145

FRUSTRAT

Struggling with your Amiga? Having problems with the CLI/Workbench? Tired of looking through all those PD lists for the right program for YOU? Then stop right now because help is at hand with the latest and greatest Disk Magazine for your computer... SCANNER 5

If you want the best utilities / demos / animations / games / news / reviews / music / articles etc, then look no further. PLUS easy to understand tutorials on the Workbench & CLI to help you get to grips with the power of your machine and that includes you Amiga Plus users too!

AND WHAT DOES ALL THIS COST I CAN HEAR YOU SAY?

Just £2.50 + 50p p&p for 2 cram packed disks!

Please make cheques & postal orders payable to N. Jordan and post now to Telescan Computer Services, (AS), Handsworth Road, Blackpool, FY5 1SB



YOU WON'T FIND A BETTER OFFER FOR AMIGA PD ANYWHERE ELSE...GUARANTEED!!

- * Over 1000 disks at an amazing 39p each + p&p!
- * Once only small fee and you're a member for life!
- * Free games! Free PD programs! Free £24.99 gift! Free adverts! Free magazines! Free CD updates!

Send 50p for sample disk, full details & freebies!

P.A.S. Enterprises, Amiga PD Club, 3 St. Johns Walk, St. Ives, Cornwall TR26 2JJ, England.

ANALOGIC ANALOGIC ANALOGIC

Analogic Computers (UK) Ltd 152 Latchmere Road **Kingston-upon-Thames** Surrey KT2 5TU

Telephone Mon-Sat 9am-7pm 081-546 9575 Tel/Fax: 081-541 4671

COMPUTERS

Amiga	A500 Cartoon Classics Page	ck (1Mb)£3	59.00
Amiga	A500 1Mb Class of the 90)'s Pack£4	99.00
Amiga	A500 1Mb Class of the 90)'s (The First Steps)£4	99.00

SPECIAL OFFER

Amiga A500 Cartoon Classics Pack + Protar's Visto colour monitor & cable......

DISK DRIVES

Internal Sony 3.5" Disk Drive External 3.5" Disk Drive

PROTAR HARD DRIVES

.....Please phone for prices

MONITORS

Protar Visto C14M colour monitor and cable	£220.00
Philips 15" TV/monitor (model 2331), remote control + teletext +	
scart cable	£269.00
Philips 15" TV/monitor (model 3332), remote control + scart cable	£239.00

ACCESSORIES

Amiga 512K RAM + clock	699.95
Amiga Plus 512K RAM	
Amiga/Atari Squik mouse (290 dpi)	
Mouse mat	£4.95
Dust cover	£4.95
Amiga power supply	
Super Pro Zip Stick (Joystick)	£14.95

AMIGA A500 REPAIRS Without diagnostic fees ★ Fixed charges ★ Fast turnaround

£49.95

★ We provide pick-up service for repairs for only £5.00 + VAT





★ Please phone for other Commodore products

VISA





ACCESSORIES - POST FREE! Amiga External Drive54.99 Amiga 512k Upgrade, clock......23.99 Amiga 512k Upgrade, No clock21.99 Mouse Mat (Boxed)£2.99 Mouse Holder£2.99 2 Piece Universal Printer Stand.....£6.99 3.5" Disk Clean Kit.....£2.99 5.25" Disk Clean Kit£2.99 Roll of 1000 3.5" disk labels.....£8.99 Printer Cable (1.5mtr)£3.99

PAPER 7	op Quality
FANFOLD WITH MICRO-	
11 x 9.5 60GSM	£7.99
11.66 x 9.25 (A4) 70GSM	£10.49
11.66 x 9.25 (A4) 80GSM	£11.99
11.66 x 9.25 (A4) 90GSM	£13.99
SORRY! MAIL	ALL PRODUCTS TO AVAILAB
ORDER ONLY Access VISA	ALL PRICES INCLUD PLEASE ADD £2.99 POS' PACKING FOR DISKS &


000 2000 .99 £13.99 0.49 £18.49 99 £20.49 3.99 £23.99

DUCTS SUBJECT AVAILABILITY



INCLUDE VAT. 99 POSTAGE AND DISKS & BOXES £3.99 FOR PAPER E.O.E.

1st Floor, I-Mex Business Park, 42 Flaxley Road, Stechford, Birmingham B33 9HL



No stranger to Amiga users, this is the PC version of *Deluxe Paint*, which runs at a pinch with the Power PC board emulator

continued from page 143

which allows the screen to be stretched to double its normal width. The screen displays just 40 characters, but the software thinks the screen is still 80 columns wide. A simple keypress scrolls around the display. A nice touch for the visually impaired, I feel.

FLICKER OFF

Graphics fair slightly less well. As far as I could determine, all the standard 16 colour modes are supported - some using interlace, others not; a full list appears elsewhere. However, although most programs ran perfectly under CGA, a few (notably As-Easy-As 4) failed to work properly, if at all, in EGA and VGA. The resultant output ranged from usable (As-Easy-As) to totally garbled (Cadaver). KCS is aware of the problems and is determined to correct them soon. Based on my previous experience, I believe the company will too. You should also note, due to the type of emulation the aspect ratio of some screen modes gets a little distorted.

Interlaced screens are used whenever the software calls for a display with more than 256 vertical lines - say 640x480 16 colour VGA mode. Interlace, and the flickering screen, is a fact of life but KCS has made things a little easier on the eye with an anti-flicker mode. In colour modes a simple keypress selects an interlaced or low-res display. The full interlaced screen is correctly drawn even when flickering is switched off. The anti-flicker for the monochrome modes is slightly more sophisticated: no less than 17 levels are available at the touch of a button.

SPEED TESTS

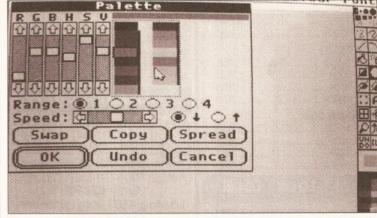
As I have said before, I am not a big fan of benchmark tests – because the only thing you can test with a benchmark is the benchmark test. Even the highly respected Landmark couldn't make its mind up whether the system was running like a 8MHz or 6MHz AT and the Norton index

result came in at 5.1 – faster than the original version 2 software. (Those with a thirst for figures will enjoy the comprehensive list I've compiled here.) My personal preference is to test the system with the software you want to run on it, and then decide.

Text emulation is excellent, and a surprising number of PC programs – like Central Point's *PC Tools* – use nothing more than flashy text displays to achieve the desired result. These programs run without a glitch – so you can run *DBase IV*, Turbo BASIC, Pascal, C, and so on just as if they were running on a real XT. (The mouse emulation comes in surprisingly handy here; and since

runs – at a pinch, as do *GEM*, *GEOS* and *Windows*. But these systems are not really designed for XTs anyway, so you can't expect the Powerboard to make them do loop-the-loops.

Games are graphics and sound



The palette requester for *Deluxe Paint* running in 16 colour VGA mode. Again it's the PC version of the software

the Amiga already has a mouse, there's no need to rush out and buy one for the PC.)

Graphics intensive programs are a whole new ball-game. Deluxe Paint

START HERE

intensive things too; although most will work in icky CGA (very well too, all things considered) EGA and VGA are a dead loss – so you can forget

continued on page 147

BEGINNERS

What is the Power PC board?

It's a 11MHz IBM PC-XT clone on a simple plug in card that fits all Amigas. 1Mb of memory is available to the PC side, 512K is added to the Amiga. A special version for the A500 Plus makes a full 1Mb available, taking the machine to 2Mb CHIP RAM; and 1Mb of FAST RAM on the A1500 and above. The BIOS is based on a ROM from Phoenix Software.

Hardware emulation includes: one serial port (COM1 or COM2); one parallel port; a mouse and joystick driver. Screen modes for Hercules monochrome, MDA, plus partial colour EGA and VGA.

So what's a PC?

A personal computer. When the PC was introduced it created a whole new market. Previously computers were massive affairs housed in purpose-built rooms. Each operator would have their own terminal (keyboard and VDU) but no access to the CPU itself.

The advent of the personal computer revolutionised all that. For the first time ever, computers became desk-sized single user affairs. Since the marketing muscle of IBM came to bear the term, PC has become synonymous with one particular breed of these machines – the IBM PC.

So what's an IBM PC?

The term PC and IBM PC are very often confused – even by the people who sell them. An Amiga is a PC, as is the Mac – they are all personal computers. Most people regard a PC as being any computer which is based around an Intel 8088 (or compatible) CPU and is capable of running a version of MS-DOS. The range starts with the 4.77MHz 8088-based systems – called as PC-XT clones – rising to the powerful 33Mhz 80486 (aka 486) systems.

Between the two extremes (rising in power) are

BEGINNERS

the 8086, 80286, 80386SX, 80386DX and 80486SX – each with a variety of different clock

speeds. These days, XT-type systems run at 8 or 10MHz; AT-type systems (based on an 80286 or higher) range from 8MHz to 33MHz and are getting faster all the time. As a benchmark, the 7.14MHz Motorola MC68000 found in most Amigas is roughly equivalent to a 8Mhz 80286.

What makes the IBM system clever though, is its modularity. Just about everything you add to the system is plugged into a "slot" in the motherboard. Therefore, you can change just about any aspect of the hardware by exchanging or adding a card.

I'm happy with my Amiga, what good is a PC?

The PC comes into its own when you look at business applications. It will allow you access to top-selling titles such as Windows 3, Lotus 1-2-3, Aldus Pagemaker, Microsoft Word, DBase IV and so on. To get the best from any of these you'll need a good graphics adaptor too. CGA is not good enough and EGA is really the minimum; and that's what makes the latest edition of the Power PC board so exciting.

What are CGA, EGA, VGA and MCGA?

CGA (colour graphics adaptor) was IBM's first attempt at a graphics card – one graphics mode (320x200) is offered in a choice of two sickly palettes. Later came EGA – this improves the situation with three 16 colour modes: 320x200, 640x200 and 640x350 with a 64 colour palette. VGA adds 640x480 to the standard EGA modes and a palette of over 260,000 colours. MCGA is the 320x200, 256 colour mode of VGA. Third party cards offer an even more bewildering variety of modes. However, it's worth mentioning that on a "real" PC these modes all fill the screen; this is not true of the current batch of emulators.

OPEN ALL HOURS (WELL, NEARLY!)

9am-10pm Mon-Sat 10am-6pm Sun No Answerphones!

3.5" Disks with labels

BUIK DISKS	
1-100	38p
100+	36p
500+	34p
1000+	32p
SONY Disks	
1-100	45p
100+	42p
500+	
1000+	37p
RAINBOW Disks	
1-100	44p
100+	41p
500+	
1000+	

LOOK! LOOK! LOOK!

! TRACTORFEED DISK LABELS! 500 Labels plus FREE software to print your own professional labels!!

*** ONLY £9.95 ***

DISK STORAGE BOXES

10 cap	5p
50 cap	
Stackable Disk drawers Posso (150 cap) £15 250 cap £18	

MISCELLANEOUS

512K Ram (No Clock)	£24.99
512K Ram (+ Clock)	
Zydek Ext Disk Drive	£54.95

*** SPECIAL OFFER *** Amiga 500+ Cartoon Classics Only £349!!!

1.5 Meg A500 Ram Expansion Only £79.95!!!

Mousehouse	£1.60
Mousemat	£2.49
Diskdrive Cleaner	£1.79
Comp. Pro Autofire	£12.95

DIRECT COMPUTER SUPPLIES 0782 642497 9am-5.30pm Week 0782 311471 Evening/Weekend 0630 653193 Evening/Weekend 54 Spring Road Longton Stoke-On -Trent Staffs ST3 2PX

Prices Inc VAT P&P Please add £3.30 We accept cheques/P.O's/Visa/Access

SPECIAL OFFER QUANTUM

HARD DISK DRIVES

52MB	CCCI	ZAIZ	· C - L	\$170
105MB	IDE	64K	Cache	£265
52MB	IDE	64K	Cache	£155

105MB SCSI 64K Cache £170

UPGRADE KITS AVAILABLE FOR PC's AMIGA's and ATARI

0800 220912



Prices exclude VAT and Delivery
Allow up to 28 days for delivery. E & OE

VISA

AOUARIAN PUBLIC DOMAIN

All orders by phone or post to 78, Merridale road, Southampton. SO2 7AD Hot line open 9am to 6pm Monday to Saturday. All prices include VAT

ORDER HOT LINE 0703 685006

AMIGAS

A500 Plus	£380
A500 512K	£330
A1500 + S/ware	£570
A2000 + 40H/D	£1100
A3000 25MHZ	£2500
1084S 14" Screen	£239
Philips cm8833	£240

HARD DRIVES

GVP 52Meg -A500	£360
GVP 52Meg -A2000	£270
A590 20Meg	£280
105Meg Quantum	£320
>>> NEW <<	<
FITTED FREE	
3.5" Read / Write 128	8 Meg

Optical Disk System £899
Postage and Packing £7:50p

CHIPS

OFFICAL UPGRADE V2.04 Rom Kit:-Manual + Four Disks £89 V1.3 Rom £27 Hi Rez Denise £46 Fatter Angus £46 Super Angus £60

ADD - ONS

MegAChip A500/2000 MultiStart Rom switch	£198
From the KEYBOARD	£40
BattDisk	£160
Insider II A1000	£169
Rom board A1000	£59
	£78
Roclite Disk Drive	£56

CHIPS Postage £2:00p

DISKS

UNBRANDED inc Labels
GUARANTEED 100%
3.5" DS/DD 38p each
3.5" DS/HD 68p each
5.25" DS/DD 28p each
128Mb 3.5" Optical
Media Cartridge £35

STORAGE

3.5" CAP 80	£6:00p
3.5" POSSO	£17:00p
3.5" BANX	£8:50p
3.5" Holds 10 Disk	
NEW !! 3.5"	12 CAP
LIBRARY BOX	£12.00
Holds disks and record c	ards
individually. Stackable,	
those originals or person	al disks.
Postage and Packir	ig £3:50p

continued from page 145

about Wing Commander 2. Games players will enjoy the new features such as pause mode and speed adjustment though.

SLOT IT IN

Perhaps the Powerboard's biggest shortcoming was its inability to run in Commodore's premier machines, that is, those above the A500. This has recently been addressed in the form of a simple plug-in adaptor board. (A similar remedy to the one offered for ATOnce.) The original board simply slots into the adaptor, which in turn drops into a vacant slot in the host machine; including an A3000. Therefore, if you decide to upgrade to an A2000 machine later on, you can still enjoy the KCS

emulation without having to resort to Commodore's own mediocre offerings or the ATOnce.

Interestingly enough, owners of these machines can enjoy other benefits too. Since the emulation is software based, the added speed and power of, say a 25MHz 68030, speeds up many functions. This is most noticeable in graphics modes, games such as Flight Simulator 4 and Lemmings. Also, Hercules and the high-resolution E/VGA modes are flicker-free.

CONCLUSIONS

When it comes to PC emulation, the KCS card has always been the one I have unreservedly recommended: in terms of value for money, ease of use and compatibility it is still the best. Version 3 was a long time

(CS Power PC board relative to:	4.77Mhz XT	8Mhz AT
RAW TEST (A500)		
nstruction Mix	2.6	0.7
128K NOP loop	3.1	1.3
Do nothing loop	2.2	0.8
Integer add	2.9	0.6
Integer multiply	4.3	0.5
Sort and move	2.8	0.7
Prime sieve	2.6	0.7
Float mix	3.4	0.7
OVERALL (mean)	3.0	0.8
ACCELERATED TEST 68030 25MHz		
nstruction Mix	2.5	0.7
128K NOP Joop	3.4	1.4
Do nothing loop	2.5	0.9
Integer add	3.3	0.7
Integer multiply	5.0	0.6
Sort and move	2.8	0.7
Prime sieve	2.9	0.8
Float mix	3.4	0.7
OVERALL (mean)	3.2	0.8
ACCELERATED TEST 68030 25MHz		
DOS disk access (drive C)	5.0	1.9
File access (small records)	2.3	1.3
File access (large records)	4.1	1.7
OVERALL (mean)	3.8	1.6
RAW TEST (A500)		
Direct screen access	9.7	7.6
Bios teletype no scrolling	4.4	1.9
Bios teletype with scrolling	5.7	2.7
OVERALL (mean)	6.6	4.1
ACCELERATED TEST 68030 25MHz		
Direct screen access	11.6	9.1
Bios teletype no scrolling	8.6	3.6
Bios teletype with scrolling	23.4	11.2
OVERALL (mean)	14.5	8.0
Conventional memory read	3.2	0.7
Conventional memory write	3.2	0.7

A Guide	to Video Compatibility	
XxY	Туре	Results
40 x 25	Text	Pass
40 x 25	Text	Pass
80 x 25	Text	Pass
80 x 25	Text	Pass
320 x 200	4 colour CGA	Pass
320 x 200	4 colour CGA	Pass
640 x 200	2 colour CGA	Pass
80 x 25	Monochrome (Hercules)	Pass
320 x 200	16 colour EGA	Pass
640 x 200	16 colour EGA	Pass
640 x 350	Monochrome EGA	Pass
		(Interlace)
640 x 350	16 colour EGA	Pass
		(Interlace)
640 x 480	2 colour MCGA/VGA	Pass
		(Interlace)
640 x 480	16 colour VGA	Pass
		(Interlace)
320 x 200	256 colour MCGA/VGA	Fail
		Pass
	X x Y 40 x 25 40 x 25 80 x 25 80 x 25 80 x 25 320 x 200 320 x 200 640 x 200 640 x 200 640 x 350 640 x 350 640 x 480 640 x 480	40 x 25 Text 40 x 25 Text 80 x 25 Text 80 x 25 Text 320 x 200 4 colour CGA 320 x 200 4 colour CGA 640 x 200 2 colour CGA 80 x 25 Monochrome (Hercules) 320 x 200 16 colour EGA 640 x 200 16 colour EGA 640 x 350 Monochrome EGA 640 x 350 16 colour EGA 640 x 480 2 colour MCGA/VGA 640 x 480 16 colour VGA

coming, but it has been worth the wait. The bugs (buggettes really) are being addressed but hardly detract from what must still be the best value-for-money upgrade for the Amiga vet devised. Hard disk owners should still check for compatibility, because although the Powerboard works with most systems it does not support every one - UK suppliers, BDL, will furnish the information at the cost of a phone call.

"It costs less and does many things better than the real thing."

Existing users will probably already have their copies by the time they get to read this since KCS has agreed to send free updates to all registered users; unusually generous for a manufacturer - it's a real pity there aren't more like them. Bitcon also must be complimented on their excellent helpline service, one of the best I have come across.

The Powerboard will never replace a dedicated PC, but for occasional use you won't find a better system at the price. What next? I think everyone wants 256 colour MCGA/VGA but that's a bit of a pipe-dream given Amiga hardware. If anyone is going to crack that one, my money's on KCS. AS

000000000

SHOPPING LIST

KCS Power PC Board

for board and software only£189.95 inc of MS-DOS & GW Basic......£219.95 for A1500/2000/3000 adaptor.£74.95 by Kolff Computer Supplies BV Dordrecht, Holland

UK importer: Bitcon Devices Ltd, 88 Bewick Road, Gateshead, Tyne and Wear NE8 1RS ☎ 091 490 1919

CHECKOUT KCS POWER PC BOARD

Stability

Can't find fault with it here.

Features

.... Even more options than the original.

Documentation Getting better - new manual expected

Compatibility 00000

EGA/VGA is a little shaky in some modes.

Speed

many things better.

Excellent, by far the fastest XT I have ever

....

Costs less than the real thing, and does

Overall rating

The best PC emulator around, and it keeps getting better.

Shopper Reader Ads

... Or how you can reach thousands of fellow Amiga owners for only £5

FANZINES

Premier: New monthly disk magazine with something for everyone. The best utilities, applications and games in userfriendly format. £1.50: A Dunbar, 180 Mountsorrel Lane, Rothley, Leicester. LE7 7PW.

Digital Access 7 out now! Two disks brimming with software and articles. Try it! Send £2.550 for immediate despatch to: S Lord, 6 Stubbing Brink, Hebden Bridge, W Yorks, HX7 6LR.

20 0422 844215.

WANTED

Swap your PD discs for mine. Over 100 titles in my list, all virus free. Send your list to Harry Hutchinson, 53 Cumberland Rd, Loughborough, Leics. LE11 0DE.

Wanted urgently. Amiga Workbench 1.3 Enhancer software. Good price paid. © 0795 423518.

Amiga computing magazines wanted in good condition. I need August 1990, October 1990, November 1990, December 1990, March 1991 and May 1991 editions. Will pay £5 and postage for each. Coverdisks not wanted.

Dave 0382 812374.

PERSONAL

PD swappers wanted to swap one for one, many recent titles, please send lists plus SAE to: J J Meachen, 59 Lee Road, Dover-Court, Harwich, Essex, CO12 3SB. Hurry!

FOR SALE

XCad-Designer £30. XCad-Professional £90, XCad 30 £90, Pacesetter II £20, K Spread II £15, GFA basic V3 £20, Hi soft basic and debugger £30, Amplot £25, Photon Paint II £10, 120 + PD disks £40, disk mechanic £10, plus loads of games \$\frac{\pi}{2}\$ 071 738 7517 after 6.00 pm for details, ask for 'Guppy'

Amiga 1500, offers over £4000 52 meg hard drive. 2 meg Ram offers, over £300. Star LC24-200, offers over £200. Some software also available with above.

Chris, evenings, weekends 0533 835671.

Professional page 2.1 £90, Pagesetter II £25, Superplan £30, cashbook combo £30. All as new and boxed. ☎ 0592 741325.

Flicker fixer (Microway) for Amiga 1500/2000. Boxed, as new, £85. = 0298 22862.

Amiga 500 and 511k upgrade digitizing system. Coloupic and

vidi Amiga colour RGB Digitizers 1084 Monitor Citizen 120D printer Cumana Ex Drive many art software and manuals. • Steve 0539 846470 for details. £750 the lot. Will split. Excellent condition.

32 bit accelerator. 5 times speed increase 68020 5.5 MIPs. Includes 2 Meg 32 bit super - fast RAM. Space for Co-pro. Only £230. 34 Paston Road, Mundesley, Norwich, Norfolk, NR11 8OW 0263 720900. It flies.

Amiga 1500 with ad speed 14 MHZ. Over 100 disks of software £600. Also quantum 106 meg HD extra RAM. # 0738 24471 9am - 5pm (Perth, Scotland).

Amiga 1500 3 Meg, on 8 up board. Multisync monitor, flicker fixer (Commodore). Much software, books etc. All brand new. Cost £1500, asking £1000. Peter 0666 823077, any time.

Home office kit £25. Benchmark Modula.2 £50. Various games including balance of power, TV Sports Football, Robot Monsters, F29 Retaliator etc. Any offers? All boxed originals 0425 622991.

Real 3D version 1.4 Pro Turbo editiion. Worth over £300 but selling for £220 or near offer.

□ 0733 555888 ext. 2251, ask for Robert. 9am to 5pm. Mon to Fri

Amos boxed as new £30. Datel GeniScan 4500 Hand scanner used twice as new, complete with manual and software £90 ono.

2 Michael 0831 520905 10am - 4pm. Mon - Fri

Supra RAM board 4Mb fitted £180. ICD advantage hard disk controller £70. ICD adspeed £100. M1 tank platoon £12. A10 tank buster plus mission disk £18. Drakkhen £6. Cambridge £13704.

XT Bridge board £90 or swap for unregistered Pro Page 2.1 ☎ Alistair 0222 693537 after 7.30pm

HAM-E Plus with spectracolour for HAM-E £320. Amiga

Amiga 1.5 RAM expansion. Take your Amiga up to 2 Meg total. Needs Kickstart 1.3 plus Fat Agnus (not Fatter Agnus compatable!) to work. Only £55 plus free Anti-lemmings 2 meg demo. Also 1/2 meg expansion plus 5 free 1 meg demos £20.

20742 438542 Julian, 45 Maplecroft Cres. Sheffield. S9 1DN.

Amiga A2630 accelerator 680330 68882 4 megs RAM 25 MHz £750. HTSC A2000, complete ECS and Workbench 2.0 2nd drive £675. NTSC frame grabber £250. ☎ Roger on 0462 8111113.

Genius digitizing tablet almost new £100 and Poloer Computing Dual Drive unused £100. Items unwanted due to system change. All software and manuals in orig. packing.

☐ R Sullivan 0375 375811 or 379795 after 6pm

XT Bridgeboard, 20 meg hard disc 640k enhancer £200 the lot Digita's Home Accounts 2 £30 Toke Nick 071 229 3600.

A500 with 1MB RAM, insured for five years, joystick, mouse mat and dust cover, many titles. Total worth £850, will sell for £350 (everything immaculate and still boxed). \$\pi\$ 081 541 1319

Amiga 500, 1MB RAM, clock, midi interface, midi keyboard, leads, sampler, midi and sampler software, over £150 decent original games. Worth £750, sell £450. \$\pi\$ 0276 34023 (Aldershot area) evenings.

Amiga 2000 complete with 40MB 19mmm/sec hard disk/controller, Philips stereo colour monitor CM8833/11, software, books and magazines. \approx 091 584 5961.

Amiga 500 still boxed in maker's packaging, plus Commodore's original 1 Meg expansion, plus easy to sue superb sound sampling package and modulator. Accessories include graphic and text editing software, the latest arcade quality games in large disk box, a clear plastic joystick with autofire and slow motion. All the instruction booklets, manuals and all the special leads. £300.
☎ Office hours (081) 961 0316; home number (081) 948 1091, ask for Reza.

Only £5 to sell your used hardware and software in Amiga Shopper

Sell your excess hardware and software with *Amiga Shopper* Reader Adverts. Just fill in the form and send it to us along with a cheque (made payable to Future Publishing) or postal order for £5. But **BE WARNED**. This magazine is not a forum for selling pirate software or other illegal goods. Software must include all issue disks, manuals

and a signed statement that all other copies have been destroyed. Please advise us if you are offered pirate or copied software by advertisers. All ads are accepted in good faith. The editor reserves the right to refuse or amend ads. We accept no responsibility for typographical errors or losses arising from the use of this service.

Trade ads will not be accepted, including anyone advertising the sale of PD software.

ostcode	OF THE STATE OF TH	
ate		
əl		
Tick one box to show required section heading	Use one space for each word. Only the words in this section will be prin	Return with you cheque to:
For sale		Reader Ads,
Wanted		Amiga Shopper, 30 Monmouth
Personal		Street,
Fanzines		Avon BA1 2BW
	guarantee insertion in a particular issue.	



GREAT VALLEY PRODUCTS INC

QUALITY AMIGA PERIPHERALS WITH 2 YEAR WARRRANTY

Silica Systems are pleased to present the GVP range of peripherals for the Amiga. GVP are the world's largest third party manufacturer of peripherals for the Amiga and have a reputation for high specification, quality products. The company was founded only three years ago by a man who understands the Amiga - Commodore's ex-Vice President of Technology. He, along with a team of Amiga experts including other ex-Commodore staff, can claim to understand the add-on requirements of Amiga owners better than anyone. Not only do GVP provide the peripherals that Amiga owners want, they also offer peace of mind, with a 2 year warranty on their products. So, if you are looking for the very best in Amiga peripherals, look no further than GVP.

This is a complete low-cost sound and music solution for the semi-professional and the audio hobbyist. The system consists of a small, high quality 8-bit stereo sound sampler that



connects in to the parallel port on any Amiga 500, 1500, 2000 or 3000. Com-bined with one of the fastest, most powerful and easy-to-use sound and music editing programs available

Any RCA-type audio source can be connected to the sampler, giving you a vast array of effects such as, filter, reverb, echo, fade in/fout, etc. Supports MIDI instruments and can create songs in multiple file formats including

- · 8-bit Stereo Sampler
- Plugs into parallel portExtensive editing features
- · Works with all Amigas

FOR THE

AMIGA

52Mb HARD DISK DRIVE

LIGHTNING QUICK 11ms ACCESS A 1,100K per second transfer rate hard drive available for the Amiga.

LEADING EDGE TECHNOLOGY
 High tack gustom VISI and Fagast ROM chins

SMb RAM SOCKETS - UNPOPULATED
 Incide every unit there are sockets to expand the Amiga's RAM by 8Mb

USES EASY-TO-FIT 1Mb/4Mb SIMMS
To upgrade the memory of your GVP HD8+ up to 4Mb, please quote order ref: MEM 3639 at £49.95 per megabyte. Alternatively, to upgrade your HD8+ to 8Mb, please order 2 MEM 3849 at £199.95 per 4Mb SIMM.

CUT-OFF SWITCH FOR GAMES
The GVP HD8+ features a unique switch to 'cut off' the hard disk for games that won't work with a hard disk. Most other drives require unbolting from the Amiga.

'MINI-SLOT' EXPANSION This slot has been built-in to allow future expansions to made without using risky 'Pass-through' techniques.

EXTERNAL SCSI PORTYou can add up to 6 external SCSI devices, eg CD-ROM, tape streamers, additional hard drives, scanners, etc.

STYLE CO-ORDINATED
The GVP HD8+ is perfectly matched in colour and style to the Amiga 500.

 DEDICATED PSU + FAN

Acros recommendations for Amiga Following Commodore's recommendations for Amiga peripherals, the GVP HD8+ is supplied with its own external power supply and cooling fan.

FREE 2 YEAR WARRANTY

WHAT THE PRESS SAY

'Superb build, excellent aesthetics and blinding speed make this the best A500 hard drive...' - AMIGA SHOPPER

'GVP claims this is the fastest hard drive in the world and none of our tests could prove that wrong.' - AMIGA SHOPPER

'Overall: Untouchable. THE choice.' - AMIGA SHOPPER 'Still the best hard drive 92%' - AMIGA FORMAT

'The fastest hard drive we've had the pleasure

of using.' - AMIGA COMPUTING

GVP HD8+ 52Mb HARD DRIVE



INCLUDING VAT & DELIVERY - ref: HAR 0852 £599 WITH 105Mb HARD DISK - ref: HAR 0905

3000 PRODUCT 2000



- 22MHz 68030 CPU
 68882 22MHz maths co-proc
- 1Mb 32-bit RAM installed
 Expands to 13Mb 32-bit RAM
- 32-bit SCSI controller on board
 This low cost, quality 68030 accelerator, memory upgrade, SCSI device interface 32-DIT SUST CURRENCE
 This low cost, quality 88030 accelerator, memory upgrade, SCSI device Interface and 68882 maths co-processor board offers the perfect Introduction to low cost upgrades for the Amiga. It is supplied with 1Mb 32-bit RAM, and can be upgraded to 13Mb 32-bit RAM. Runs approximately 7 times faster than a standard Amiga 1500/2000.

 Ontar Ref:



- 4Mb 32-bit RAM installed
 Expands to 16Mb 32-bit RAM

33MHz 68030 CPU
 68882 33MHz maths co-proc

22MHz ACCELERATOR 33MHz ACCELERATOR 50MHz ACCELERATOR

- Expands Xu DoMD 32-bit FARM
 32-bit SCSI controller on board
 This fast 68030 accelerator, memory upgrade and SCSI device interface board delivers uncompromising speed and performance without a high price, it can take 18Mb 32-bit RAM and is supplied with 4Mb 32-bit RAM installed along with a 68882 meths co-processor Runs approx 115 bines maths co-processor. Runs approx 11.5 times faster than a standard Amiga 1500/2000



- 50MHz 68030 CPU 68882 50MHz maths co-proc

 - 4Mb 32-bit RAM installed
 Expands to 32Mb 32-bit RAM
 - 32-bit AT hard drive controller.

 The FASTEST accelerator card and memory upgrade available from GVP. Featuring a 88030 CPU running at 50MHz, on-card memory expansion to 32Mb of 32-bit RAM and an IDE hard disk drive interface all on one card. Makes your Amiga run approx 13 times faster 1500/2000.

IMPACT II HC8

- Wide range of drive sizes
 52Mb and 105Mb Options

 - On-card 8Mb memory sockets
 Uses easy to install SIMMs

Supports virtually any SCSI device.
This is the equivalent of the HD8+ hard drive, but for the Amiga 1500 and 2000 models. It features the same unmatched facilities and performance giving unrivalled power. With GVP's innovative custom.

INC VAT 52Mb ref: HAR 1352 INC VAT 105Mb ref: HAR 1405

Which computer(s), if any, do you own? ..



150Mb STREAMER

- Over 6Mb per minute back-up
 Inc GVP's TapeStore software
- Mounts in the 5¼" drive bay
 Optional external casing
- Includes 1 DC150 cartridge
 This high performance media back-up to streamer device for the Amiga, uses Industandard 150Mb DC150 cartridges. standard 150Mb DC150 cartridges. With back-up speeds in excess of 6Mb per minute, the GVP WT150 is a fast and effi-cient back-up method to offer peace of mind for serious users. The WT150 tape streamer requires SCSI interface such as Impact II.



- 768 × 580 PAL resolution Supports composite video, S-VHS and RGB signals
 Broadcast quality genlock
- Range of software supplied
 This is the very latest 24-bit Professio
 Video Adaptor. It features 16 million colo
 on screen at once, built-in genlock, filic
 fixer, frame buffer, frame grabber and dig

SYSTEMS

- FREE OVERNIGHT DELIVERY: On all hardware orders shipped in the UK mainland.
 TECHNICAL SUPPORT HELPLINE: Team of technical experts at your service.
 PRICE MATCH: We normally match competitors on a "Same product Same price" basis.
 ESTABLISHED 12 YEARS: Proven track record in professional computer sales.
 BUSINESS + EDUCATION + GOVERNMENT: Volume discounts available for large orders.
- SHOWROOMS: Demonstration and training facilities at our London & Sidcup branches.
 THE FULL STOCK RANGE: All of your requirements from one supplier.
 FREE CATALOGUES: Will be mailed to you with offers and software/peripheral details.
 PAYMENT: By cash, cheque, all major credit cards, or extended payment plan.

Before you decide when to buy your new Amiga products, we suggest you think very carefully about WHERE you buy them. Consider what it will be like a few months after you have made your purchase, when you may require additional peripherals or software, or help and advice. And, will the company you buy from contact you with details of new products? At Silica Systems, we ensure that you will have nothing to worry about. We have been established for over 12 years and, with our unrivalled experience and expertise, we can now claim to meet our customers requirements with an understanding which is second to none. But don't just take our word for it. Complete and return the coupon now for our latest Free literature and begin to experience the "Silica Systems Service".





MAIL ORDER: Order Lines Open:	1-4 The Mews, Hatherley Rd, Sidcup, Kent, DA14 4DX Tel: 081-309 111: Mon-Sat 9,00am-6,00pm No Late Night Opening Fax No: 081-309 0608
LONDON SHOP: Opening Hours:	52 Tottenham Court Road, London, W1P 0BA Tel: 071-580 4000 Mon-Sat 9.30am-6.00pm No Late Night Opening Fax No: 071-323 4737
LONDON SHOP: Opening Hours:	Selfridges (1st Floor), Oxford Street, London, W1A 1AB Tel: 071-629 1234 Mon-Sat 9.30am-6.00pm Late Night: Thursday until 8pm Extension: 3914
SIDCUP SHOP: Opening Hours:	1-4 The Mews, Hatherley Rd, Sidcup, Kent, DA14 4DX Tel: 081-302 881 Mon-Sat 9.00am-5.30pm Late Night: Friday until 7pm Fax No: 081-309 0017

To: Silica Systems, Dept AMSHP-0392-68, 1-4 The Mews, Hatherley Rd, Sidcup, Kent, DA14 4DX

DIEACE CEND ME CVD COLOUD LITE	ATIIDE
PLEASE SEND ME GVP COLOUR LITE	MIUNE

Mr/Mrs/Ms:	 Initials:	Surname:		١
Address:	 			
	 		Postcode:	
Tel (Home):	 		Tel (Work):	į

Company Name (if applicable): ..

E&OE - Advertised prices and specifications may change - Please return the coupon for the latest information.

Find your local group

1520 Plotter Group (ICPUG) Contact John Bentley **☎** 06286 65932.

Amiga Artists Club 34 Roundhay Mount, Leeds LS8 4DW. A club for Amiga artists, musicians and coders for mutual assistance and programming demos. Pirates not welcome. Free membership. Contact KAM on \$\pi\$ 0532 493942, 5pm-8pm.

Amiga Beginners' Club 110 Whitehill Park, Limavidy, Co. Londonderry, BT49 0QG. A club to help newcomers to the Amiga. Bi-monthly club disk, and a small PD library. Membership £2 for a single disk, or £20 for every issue.

Amiga Helpline Service DTP, PD, Help/problem service. Free membership. Beginners welcome. Send stamp for info to: G Keenan, 21 Skirsa PI, Glasgow G23 5EE.

Amiga Musicians' Club Membership gets you a disk with 50 IFF samples a month for 12 months. Also sample service. Membership £30. Contact Gavin Wylie, Guthrie Street, Carnoustie, Angus.

Amiga Users' Klub, Windsor House, 19 Castle Street, Bodmin, Cornwall PL31 2DX. Meets every Friday from 6.30-9pm, to expand members' knowledge of Amiga computing and to help solve people's problems. Contact Jack Talling.

Amiga UK Newsletter offering reader to reader advice. Free ads and PD library plus DTP scanning service. Membership £10 per annum. Contact Ken Harvey, 67 Waverley Rd, South Benfleet, Essex SS7 4AX © 0268 793973.

Amiga Users Group - FYLDE Advice on Amiga, technical support, discussions, workshops, tuition etc. Free membership. Contact A Wilkinson, 25 Gleneldon Rd, Lytham St Annes, Lancs = 0253 724607.

Amiga Video Producers' Group Meets quarterly in Swindon. For info pack send SAE to J Strutton, 8 Rochford Cl, Grange Park, Swindon, Wilts SN5 6AB # 0793 870667.

If your group isn't mentioned, fill in the form at the bottom of the page to let us know about you

Amiga Witham Users' Group 85 Highfields Rd, Witham, Essex CM8 1LW. Distributes tips and Basic programs. Keith Anderson © 0376 518271.

Amigaholics Club For beginners and some experts. Free membership. Own disk magazine. For further information contact Kevin Bryan # 071-580 2000 Ext 240 or write to 29 Wolfe Crescent, Charlton, London \$F7.8TS

Amigamania Quarterly newsletter (tips, advice etc), quality PD, discount hardware, software and acccessories, free advice. Annual membership fee £7. Contact S Green, 9 St Lukes Walk, Hawkinge, Kent CT18 7EF

AMOS Programmers' Exchange Free membership. Swapping software and ideas. Help available. J Lanng, 7 Majestic Rd, Hatch Warren, Basingstoke, Hants RG22 4XD

AMOS User Group Swap ideas, help on any AMOS subject, swap PD and own creations. Contact Andy **2** 0323 26790

Anglesey ICPUG Meet every Monday 6pm-9pm at Holyhead Unemployed Workers Club. All machines from C64 to Amiga. Contact Nick Massey ☎ 0407 765221.

Avon Micro Computer Club Graphics and animation, business and the chance to speak to professional users. £3 per annum. Contact Roger for more information: 95 Downend Rd, Horfield, Bristol # 0272 513224.

Ayr ICPUG Meets at Radix Training Centre, West Sanquhar Road, Ayr. Contact John Smith © 0292 261408 Ext 202. Basic Programmers' Group 68 Queen Elizabeth Drive, Normanton, West Yorkshire WF6 1JF. Encourages the use of Basic, exchanges ideas and assists beginners to the language. Free newsletter from Mark Blackall # 0924 892106.

Bury St. Edmunds ICPUG Contact Alan Morris ≈ 0359 51446.

Buxton ICPUG Contact Peter Richards on

□ 0298 23644.

CanDo User Group Interested in helping start a group to swap applications, hints, via disk, newsletter and occasional meetings send SAE to J Ransley, 3 Berry Close, Telscombe Cliffs, Peacehaven, E Sussex BN10 7DW.

Champion PD Club PD at 30p, newsletters, advice, help and more. Membership £10. Contact: Steve Pickett, 31 Somerset Close, Catterick, N Yorkshire, DL9 3HE.

Chester-le-Street 16-Bit Computer Club
Ground floor function suite, The Civic Centre,
Newcastle Road, Chester-le-Street. Club
meets Mondays from 7.30-9.30pm to look at
software, exchange advice and swap tips.
Contact Peter Mears # 091-385 2939.

CDTV Users Club Exchanging views on software and hardware. Contact Julian Lavanini, 113 Fouracres Rd, Newall Green, Manchester M23 8ES.

Chic Computer Club Full details with an SAE to STAMP, Chic Computer Club, PO Box 121, Gerrards Cross, Bucks. Contact Steve Winter © 0753 884473.

Club Amiga Membership of this national group costs £10 a year for PD software and a 24-hr telephone helpline service (091-385 2627). For more information send an SAE to Chris Longley, 5 Bowes Lea, Shiney Row, Houghton Le Spring, Tyne and Wear.

Comp-U-Pal Australian user group for users in the outback. Newsletter, phone helpline, PD library. Membership A\$24. Write to Comp-U-Pal, c/o MDA, PO Box 29, Knoxfield 3180, Victoria, Australia.

Computer Club 16 Laton Road, Hastings, East Sussex ≈ 0424 421480. A 16-bit club dedicated to being computer enthusiasts without being pirates. Membership costs £15 per year, and the club has discounts with several local firms.

Disabled Group (ICPUG) Contact David Bate, 71 Bedford Road, Bootle, Merseyside L20 7DN.

Durham PD Club Free PD, help with Amos or general problems. Membership £12 for 6 months. Contact Scott Harvey, 68 Wood Vue, Spennymoor, Co Durham DL16 GRF

Edinburgh Amiga Group Membership £5, includes free advice and PD. Contact Neil McRea, 37 Kingsknowe Road North, Edinburgh EH14 2DE with SAE.

Edinburgh ICPUG Contact Martin Lowe, Amiga Centre Scotland # 031-557 4242.

Hereford Amiga Group Membership free, help for beginners, exchange of PD and shareware. Linked Amiga stunt car racer championship. For more details contact John Macdonald, Alma Cottage, Allensmore, Hereford HR2 9AT © 0981 214 14. Imagine Users' Group To encourage use of Imagine and other ray tracers. Affiliated to US group. Object library. Membership free. Contact Brian Walker, 16 Cambridge Road, Newton Cambridge CB2 5PL.

Independent Commodore Products Users'
Group Biggin Hill Library, Church Road, Biggin
Hill, Kent. Meets most Thursdays from 7.459.45pm. There are lecture nights and open
nights where members can get help. See
also regional entries. Contact John
Bickerstaff after 8.30pm
9081-651 5436.

Kent Youth Computer Group Computer fair visits, programming, video and DTP work, monthly newsletter. 30p entry/evening. Meetings Sundays 6.30 - 9pm at the D Bowen Youth centre, Kingsnorth Road, Ashford, Kent TN23 2LY. # 0233 629804

Macclesfield ICPUG Meets at The Harlequin Club, Chestergate, Macclesfield, every Tuesday from 8-11pm. Contact Peter Richardson # 0298 23644.

Mid-Thames ICPUG Meets at Cox Green Community Centre, SW of Maidenhead, on the second Thursday of the month at 7.30. Open nights and some talks. Newsletter. Contact Mike Hatt

7753 645728.

Northern Ireland Amiga User Newsletter, free PD library. Send SAE for further info. £5 annual membership. Contact: S Hamer, 98 Crebilly Rd, Ballymena, Co Antrim BT42 4DS

Pennine Amiga Club 26 Spencer Street, Keighley, West Yorkshire BD21 2BU. Offers free membership, free advice, and circulates a newsletter. Contact Neville Armstrong © 0535 609263.

Public Domain User Group Swaps PD between members, provides advice and reviews of PD. Basic membership free, advanced £3 per year for newsletters and price reductions. SAE to 12 Oxford Road, Guildford, Surrey GU1 3RP.

Slim Agnus 1.15 Brocks Drive, North Cheam, Sutton, Surrey SM3 9UW. Meets on the last Thursday of the month. PD library, bulletin board, advice from Amiga experts. Contact Philip Worrel.

Software Exchange Service 13 Bournville Lane, Stirchley, Birmingham, West Midlands B30 2JY. Offers a forum for exchanging old, unwanted games for a small price. Contact Michael Pun # 021-459 7576.

Solent ICPUG Meets at GEC Aerospace Sports and Social Club, Titchfield, Hants, first Tuesday of the month at 7.30. Contact Anthony Dimmer \$\infty\$ 0705 254969.

South West ICPUG Meets second Sunday of the month at Queens Arms Hotel, Charmouth, Dorset, at 10am. Bring your computers. Some talks. Contact P Miles © 0297 60339.

Watford ICPUG Long-standing club with friendly atmosphere. Meets third Wednesday of the month, 7.30pm St Thomas Church Hall, Watford. Membership £15. Contact Mark Pryor

0442 864234.

Wrexham District Computer Club PD, library of books, equipment loan. 10p to join, plus 50p to get in. Held in Memorial Hall, Wrexham every Thursday, 7-10pm. Contact Paul Evans, 3 Ffordd Elfed, Rhosnesi, Wrexham, Clwyd LL12 7LU.

GET YOURSELF LISTED

If you run a user group which isn't listed on this page, fill in the form below for your free entry. Send it to *Amiga Shopper* User Groups List, 30 Monmouth Street, Bath BA1 2BW. We reserve the right to refuse entries.

AS11	
Group name	
Contact name	
Contact telephone number	
Contact address	
Place of meetings	
Time of meetings	
Type of activities	
Membership fee	



Due to massive bulk buying and low cost advertising we can offer you The Best Disks at most Competitive Prices

INC VAT + LABELS For Qty's of 100+

Qty's below 100 @38p each; 250+@34p each;500+@33p each. **ALL DISKS CERTIFIED 100% ERROR FREE**

3.5" DSHD ..65p 5.25" DSDD.24p 5.25" DSHD 36p

100 Capacity Disk Box.....4.25 50 Capacity Disk Box3.50 Mouse Pockets.....1.75 Mouse Mat2.25 Amiga/Atari Dust cover....2.50 Printer Stand4.25 3.5"/5.25" Cleaning Kit ... 1.95 Posso Box.....15.95 Amiga 512K RAM Expansion with clock24.95 Amiga/Atari External Drive.....54.95



THIS MONTHS SPECIAL OFFER 200 3.5"DSDD Disks +2 x 100 Cap Boxes **74.9**5

Please add £3.35 p&p/next day £8.50. Cheques/POs to PLC COMPUTER SUPPLIES

PLC COMPUTER SUPPLIES (Dept. ASH) 11 Meakin Avenue, Clayton, Newcastle, Staffs, ST5 4EY.

TELESALES HOTLINE 0782 212970 🐷



JOTS USERS **FREE PD Software** Six 100 Page Magazines Technical Advice - Discounts

£19 a year includes £1 joining fee. FREE PD CATALOGUE DISK ON JOINING. We support all CBM Machines and PC compatibles.

1991 back issues £2.50 each.

SAE for details to Jack S. Cohen PO Box 1309 London N3 2UT.

Call for overseas rates.

IS your AMIGA your best 'AMIGO'? A 500 & A 500 plus compatible. WE CAN HELP!
A SMALL SELECTION FROM OUR VAST AMIGA PUBLIC DOMAIN LIBRARY

STARTER PACK (Superkillers, Wordwright + Amiga spell, SID copy util, label maker, Icon maker + more) 8 disks.

HOME BUSINESS PACK (Wordprocessor, Spellchecker, database, home banking, memopad + more) 8 disks...

C PROGRAMMING PACK (C compilers, C utils + debugger, QED editor, C manual, Rom Kernel Ref.) 9 disks...

EDUCATION PACK (Wolton, Draw map, German tutor, Speak & spell, Chemistry periodic table) 5 disks...

RED SECTOR DEMO MAKER PACK (Bob, Font & Vector Editors, Program & Utils disks) 5 disks...

MUSIC MAKING PACK (MED, Noisetracker, Psound player & samples, sound modules) 8 disks...

ASTRONOMY PACK (Starchart, Amigazer, Deepsky, Planets, Moonphase) 4 disks...

SOUND & VISION PACK (3D demo Enigma, Ray traced Anim Juggler, Technotronics, Madonna + more) 8 disks... U1000 Lattice C U0064 Iconmiester & Iconn

U860 Sid, Label Maker, disk utils U2000 Superkillers (latest virus killers)
U737 Messydos (read PC disks)
U2010 PC Emulator
U647 ICONS (over 300)

B700 Home Banking, Turbo Backup BP10 Home Management Pack (3 disks) 2.00 Learn & Play (2 disks) 1.50

SL861 Invisible World (creepy crawlies) MS77 Technotronic Remix G847 Mental Images (Gridrunner, Invaders) G342 Start Trek 3 (2 disks) 1.50

E34 Talking Colouring Book (NP)

B100 Business letters (600) B623 Visicalc (similar to Lotus) E100 World Data base (11+) (NP) MS627 Madonna (Justify, Vogue) G732 Megaball

U0843 Biorythms U2030 Pascal Compiler (NEW)

U841 D.T.P. Amigafox

U2020 Genealogy family tree dbase

ICPUG

CALL

081-346-0050 after 6.00pm

SOUND SAMPLES (Licenceware) SCI-FI, DRUMS, GUITARS, ATMOSPHERICS + lots more 2.50p each or 8.00 for pack of 4. Disks are Virus checked and Verified. (NP) = Not A500+ compatible Order 10.00+ and choose 2 free PD disks Blank disks available at 45 each. 100 capacity disks boxes 7.50 (inc. P&P)

U1004 North C (2 disks) 1.50

B407 Clerk (accounts) B555 Label Base, designer

U1005 C Manual (4 disks) 3.00 U2001 ROM Kernel Ref.

CBM64 Emulator (NP)

MAIL ORDER:- Disks despatched within 48 hrs of receipt of order. Comprehensive brochure returned with order, OR send an S.A.E. for brochure only. P&P UK 60p Europe 1.00 World 2.00. Cheques & postal orders payable to 3 AMIGOS. 3 AMIGOS, DEPT AS11, 16 MARSETT WAY, LEEDS LS14 2DN. Tel. Enq. welcome after 6.30pm TEL (0532) 733043

FOR A FAST AND RELIABLE BUT FOREMOST FRIENDLY SERVICE

1-9 disks disks 22p

No minimum order (All orders despatched within 24 hrs)

A selection from our vast library...

DEMOS

DE001 Red Sector Demo Maker DE006 Ghost Writer DE008 Speech Toy DE009 Abnormal Demo DE015 Predators (2) DE017 Wave Sailing (2)

DE019 Robocop 2 DE020 Light 3D (Anim)

DE021 Harlequin Demo DE022 Red Dwarf (2)* DE025 Bass Megademo

DE037 Budbrain 2 DE042 Real Time Fractal

DE045 Simpsons Slideshow DE047 Fraxion Revenge

DE060 Kefrens Wall Demo DE075 Star Trek (Dry Dock) DE076 Star Trek (Craft)

DE078 Iraq v USA Demo DE088 Rush Amiga Tools DE092 Life of Brian (2)

DE099 Robocop 1 Anim DE103 It Came From The Desert DE106 Evil Dead (2)*

DE107 Evil Dead 2 (Playable) DE128 Magnetic Fields Demo 40 DE129 Magnetic Fields Demo 41

DE140 Adams Family DE147 Space Balls Demo DE148 Aliens Slideshow

DE165 Dark Demon Slideshow DE166 Can I Play With Madness

Free Programs

Order 10 get 1 FREE Order 20 get 2 FREE Order 25 get 3 FREE

GAMES

GA001 Air Warrior GA003 Boulderdash GA004 Monopoly (E/Version) GA008 Pipeline GA009 Classic Games (Vol 1) GA010 Classic Games (Vol 2) GA011 Classic Games (Vol 3)

GA012 Classic Games (Vol 4) GA013 Classic Games (Vol 5) GA014 Star Trek Next Generation GA015 Star Trek (Eng) v2.0 (2)

GA018 Pac Man GA018 Pac Man GA021 Robocop Goes to Iraq GA026 Dragons Cave GA030 Tennis

GA031 Treasure Hunt GA038 Trek Trivia

GA041 Drip, 15 playable levels GA042 No One Mines

GA043 Lemming, 5 playable levels GA047 Sealance GA052 Llamtron by Jeff Minter GA064 Two Player Soccer GA067 Truckin' (Brill) (2)

GA070 Tomcat GA073 Zeus the Game

> Feel free to call Startronics for any Amiga title you wish to get hold of.

ACCESSORIES

3.5" 50 cap box 3.5" 100 cap box £5.90 £9.00

DISKS SPECIAL OFFER

Sony Bulk 10. KAO Bulk 10.. Phone for price

UTILITIES

UT001 Batbench UT005 A-Gene (Family Tree) UT009 Rainbow Writer

UT013 Jazzbench UT014 Icon mania

UT017 Beginners Set (Get It) UT018 Adventure Writer

UT024 Fonts & Logos UT025 Keymap Editor UT028 Pagesetter Clip Art

UT030 Noise Player v3.00 UT031 QED Text Editor

UT032 Ultimate Bootblocker UT035 Digitised Sample Player

UT039 Steel Moon Utils UT042 Text Plus (w/p)

UT043 Wordwright (w/p) Brill UT046 Pendle Europa Utils UT051 Amibase v3.76 d/base UT052 IFF Fonts and Surfaces

UT057 C64 Emulator UT065 Super Copies Disk

UT069 Icon Fun UT076 Disk Salvager (A must) UT089 The Sand Man Utils

UT092 Darkstar Utils 2 UT093 Darkstar Utils 3 UT100 Full Force Utils

UT104 Public Enemy Utils UT106 Word Frenzy

UT107 Golf Recorder v1.6 UT108 Virus Blitz

MUSIC

MU001 57 Amazing Tunes

MU004 Genesis MU008 Dirty Digit Songs MU010 Desire Lego Land MU015 100 Greatest (C64) Tunes

MU017 Digital Concert 2 MU018 Digital Concert 3

MU019 Digital Concert 4 MU020 Digital Concert 5

MU021 Digital Concert 6 MU024 Betty Boo MU026 Phil Collins

SPD014 Edu/Science.

MU031 Vivaldi's Four Seasons MU036 The Wall by Pink Floyd (6)

SPD001 Beginners 1 SPD002 Beginners 2 .(5 disks - £5.80) .(5 disks - £5.80) ..(4 disks - £4.60) SPD003 Clip Art 1.. SPD004 Clip Art 2.. .(4 disks - £4.60) .(5 disks - £5.80) SPD005 Adult 1.. SPD005 Adult 1 SPD006 Adult 2 SPD007 Beginners 3 ... SPD008 Clip Art 3 SPD009 Adult 3 (5 disks - £5.80) (5 disks - £5.80)

.(4 disks - £4.60) .(5 disks - £5.80) .(5 disks - £5.80) .(5 disks - £5.80) SPD010 Games 1 SPD011 Games 2. SPD012 Educational 1 ... SPD013 Educational II... ..(4 disks - £4.60) ..(4 disks - £4.60)

> = 2 drives needed No. in brackets = no. of disks

370

4 Arnold Drive, Droylsden, Manchester, M35 6RE

Postage and Packing 70p. Add £3.15 per item for disk boxes Please submit payment by cheque or postal order



(4 disks - £4.60)

DISKS DISKS DISKS DISKS DISKS

BRANDED DISKS SPECIAL

Why buy bulk when you can have top quality TDK branded disks at such low prices.

TDK BRANDED DISKS

3.5" DS/DD 10 Disks £5.50. 3.5" DS/HD 10 Disks £11.50.


bulk disks (FREE labels with disks)


3.5" DS/DD due to shortage - please call for availability and price.

Quantity 25 50 100 3.5" DS/HD disks 87p 85p 82p g08

BANX BOXES, 3.5" AND NOW 5.25" Lockable, stackable storage system

Stacks vertically or horizontally Holds over 80 disks. Four colour coded dividers





Holds 180 5.25" or 130 3.5" disks. Also holds compact disks.

One box....£16.95 each Two or more boxes

STORAGE BOXES

3.5"

40 cap box £4.50 80 cap box £5.00

120 cap box £6.00

ACCESSORIES

Mouse mat Mouse pocket £1.95 Cleaning kit £1.95

EXTRA LABELS

100 labels£2.00 1000 labels£9.00

VIDEOS

E180.....£1.90 each

We also stock a large range of 5.25" products. Please call for our price list.

All our prices include VAT We offer a no quibble replacement or money back guarantee Prices subject to change without notice

Media Value The Windsor Business Centre. Dept AS03, Vansittart Estate, Windsor SL4 1SE.

Tel: (0753) 833555 Fax: (0753) 832394 Call in at our showroom Monday to Friday 10am - 5pm Saturday 10am - 1pm

enclose a cheque/P.O. for £

Please charge my credit card no..... .Expiry date .. Price Postage & Packaging £3.00 Next day £10.00 E. & O.E.

CUT-PRICE ACCELERATORS

GVP 68030 33 MHZ COMBO SCSI 4 MEG RAM £975 GVP 68030 50 MHZ 4 MEG RAM £1599 GVP G-FORCE 68040 for 3000 25 MHMHZ £1950 each 1 meg £179

THE NEW GVP 030 FOR THE A500 NOW IN STOCK FITS INSIDE YOUR EXISTING GVP IMPACT HARD DRIVE.

SPECIALS ON CSA 68030 cards MMU chip and 68882 all 20mhz £299 030 with 25MMU & 25 68882 £329 030 with 68882 both at 33mhz £399

2 meg 32 bit dram £199 4 meg £299 8 meg £450

PROGRESSIVE PERIPHERALS 040 Cards cheapest yet!!!

VISION A 24 Bit Colour Card (The Fastest Yet With 130 Mhz Processor And 40 Nanosec Video Ram) £2495 Nearly all features of Quantell Paintbox GVP IMPACT VISION 24 Bit Colour Card £1499

MegAChip convert to 2 meg chip mem now needed for serious use. £199
MultiStart II for taking and switching btw 3 K/S ROMS £39

WORKBENCH 2.04 AND 2.04 ROM KIT £79 SUPER DENISE ROM £40

SPECIAL UPGRADE PACKAGE Workbench 2 and K/S 2.04 kit, Super Denise, Megachip & Multistart unit £320 Save £30

ACCELERATORS UNLIMITED

P.O. BOX 87, LYTHAM St ANNES, LANCS, FY8 5SP
TEL 0253 795796 FAX 0253 736035
Open 10Am To 5Pm Monday Thru' Thursday Mail Order Only-Overseas Welcome

SPECIAL OFFER QUANTUM

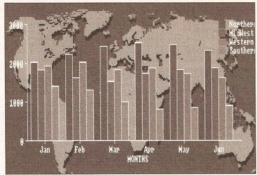
HARD DISK DRIVES

52MB IDF 64K £155 Cache 105MB 64K Cache £265 SCSI 52MB 64K Cache £170 105MB SCSI 64K Cache

UPGRADE KITS AVAILABLE FOR PC's AMIGA's and ATARI

00 220912

Prices exclude VAT and Delivery Allow up to 28 days for delivery. E & OE



IFF images can be used as a backdrop to any graph and produce interesting results

Chart Attack

If you're bored with facts and figures, then why not spruce them up a bit with TRSL's new Charts&Graphs. Jason Holborn improves his presentation

preadsheets like Advantage have offered graphing functions for years, but Bars&Graphs is the first dedicated graphing program for the Amiga. Is it any good?

Most of us associate charts and graphs with school mathematics lessons, but they can also be jolly useful things if you use your Amiga for any one of the many forms of computerised presentation. Whether you're a whiz with a genlock, a master of DTP or a high-flyer in business presentation, being able to get complex statistical information across to your given audience is an art form that few have mastered.

Drawing up a decent graph is easy using a program like DPaint, but it's hardly the most enjoyable task at the best of times. What's more, if



CHECKOUT CHARTS & GRAPHS

Despite crashes and a slow user interface, a wealth of graphing functions.

Ease of Use

.... Getting used to the program takes some

Documentation

Apart from the occasional techie twiddle, the manual is actually very well written.

time, but perseverance can reap rewards.

..

Chugs along at an acceptable pace, but start to throw complex data at it and things can slow down considerably.



Cheap for a commercial product, but still very rough around the edges.

Overall rating • • • • •

Locked away by some lousy programming is a gem of a program - it's a shame that the damned thing keeps crashing!

you're dealing with a complex set of numbers, hand-drawn graphs have a habit of being imprecise. This is where Charts&Graphs comes in. It's dedicated to producing attractive charts and graphs in different formats. It does most of the work for you, so put away DPaint now!

TECHIE TWADDLE

I'm one of those people who likes to dive straight in and get started with a program, but soon discovered I'd have to sit down with the 230 page manual to see anything even slightly resembling a graph on my screen. I'm not calling it unfriendly, but it's hardly the easiest program to use.

The Charts&Graphs manual has one major problem - it was written by the programmer. On the whole he does a good job of explaining the program's operation, but he manages to fall into the trap that most programmers do - namely, techie twaddle. We all like to know a little about how programs work, but I hardly think that most users want to know the reasoning behind the programmer's decision to use PUBLIC memory instead of CHIP RAM for the requesters!

Thankfully he does include a couple of tutorials which take you through the process of creating charts. It really is worth following these tutorials before you go it alone. By the time you've worked through them, you should have grasped the majority of the features!

SPREADING IT ABOUT

When Charts&Graphs loads, you're presented with a screen with more than a passing resemblance to a spreadsheet. It doesn't have all the high power number-crunching features you'd expect in a spreadsheet, but the spreadsheet way of working has been brought across. It's a sensible move - after all, most computer users should have a basic knowledge of spreadsheets, so it should be fairly simple to use.


Like a real spreadsheet, your graph data is entered into Charts&Graphs by typing each set of numbers into their own columns. You're not restricted to a single set

of graph data, so if you're feeling extravagant, you can let your imagination run wild. Bar some pretty basic addition and subtraction facilities, Charts&Graph's spreadsheet interface is a little lacking in features - It would have been nice to have a few of the more basic spreadsheet functions on tap.

CRASH AND SPURN

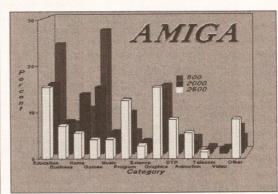
Once your data is entered, you must save your chart data off to disk. Charts&Graphs managed to crash on me more than a couple of times, so I wouldn't trust it with anything more than the simplest of graphs - there's nothing more frustrating than having to type in numbers from scratch (it's bad enough the first time!).

controls range from the tweaking of the colour palette, right up to 3D extrusion and the inclusion of IFF clip art. Indeed, IFF support is one factor that makes the program shine - a backdrop created in a paint package can be draped behind your graph by loading a complete image whilst individual IFF brushes can be loaded and used as the rendering graphic for bar and column charts.



Charts&Graphs is a pretty well endowed program when it comes to saving and printing graphs. You can save your graph either as a standard IFF image (handy for other presentation programs) or even as a Postscript file for inclusion within

DTP programs like ProPage. Postscript support is extended to printing, allowing you to dump your graph out to anything from a Laser to an Imagesetter with the graph being printed at the highest resolution of your printer. For those of you with slightly more humble printers, Charts&Graphs also supports the usual preference printers.



With a single click of the mouse, your graphs can be brought into the third dimension

Selecting 'Graph' from the pulldown menus takes you into the Charts&Graphs graphing module the part of the program which does all the hard work. At the simplest level, there are 19 types of graph to choose from - four line charts, six column charts, five bar charts and four pie charts. Selecting one brings up a requester which asks you which of the columns of data you created earlier is to be used for labelling and which are to be graphed. Once you've told it this, Charts&Graphs puts its thinking cap on and after a few seconds your chart is displayed onscreen in all its pixelised glory.

If you're not quite happy with the appearance of your graph, Charts&Graphs gives you extensive control over its appearance. These

CONCLUSION

Charts&Graphs is the work of a single programmer and it shows. It can produce impressive results, but lacks the professionalism that should separate it from other graphing programs. The programmer seems to have spent too much time making the requesters look pretty rather than making the program smoother in operation.

It is hindered by its ability to crash when least expected. I thought this might be a problem with my machine, but it continued to crash on two other Amigas - unacceptable when you're paying £50!

Charts&Graphs has potential, but this release fails to realise it. You're probably better off paying for something like Advantage. (AS)



CUT, TICK & POST.....CUT, TICK & POST Credit Card Hotline (0702) 466933

PD Soft (AS11) 1 Bryant, Southend-on-Sea, ESSEX, SS1 2YD

VARIOUS UTILITIES

U V016 FISH TANK SIMULATOR A program the simulates an aquarium. Visually pleasing.
V028 SPELICHECKER Current glossary contains 000 words. You can add more words as you go alone VO29 HOUSE HOLD INVENTORY Means of maintaining all your House hold possessions.

V041 DPAINT ART Conditins loads of pictures for you to mess around with. Loads into your Dpaint.

V048 TV & VIDEO GRAPHICS (8) Packed with creens for your video productions, s of graphic styles, **Peel** takes an IFF Packed with video & genlock utilities.

1 V090 PDS UTIL'S No 1: D-Copy, Music grabber Slideshow maker & picture ripper.

1 V108 AMIBASE V3.76 This is the Most popular

Amiga Database. Very good

VIOP PRINT STUDIO Excellent for printing pict.
or text. For Printer users. An excellent program fo
printer owners. inc other uils.

VI31 C-UGHT This is the most well known ray

tracing proram on the Amiga to date.

V191 MASTER VIRUS KILLER Virus Checker & Killer
With Excellent against Includes search disk With Excellent options, Includes search disk.

V193 THE EMULATORS Covers Various (2)
Formats which includes CBM, IBM-PC & ST (IBM & ST Programs requires two disk drives.

V194 M.R.BACKUP HD An excellent Hard disk back up aroarom. Backs up all or any part of the drive. etween Alari St/PC Graphics to the Amiga.

1 V210 ARP (V1.3) W81.3.2 Install to speed up you forkbenchs operations, replaces some command a your workbench dier. p program. Backs up all or any part V195 GRAPHIC CHANGE Exc

(OrkDehicis upersident) in your workbench disk. I V215 DISKMASTER V3.2 Copys files from one isk to another. DISKSALV corrects & repairs INDEA MED Brand new version & includes Med disk to another. **DISKSALV** corrects & repairs

2 **V259 MED** Brand new version & includes Med songs (2) Disk 2 packed with Med modules.

2 **V261 TEXTPLUS VERSION 3.0** This disk is not just n update butcompletly New Word processor.

I V262 DUPLICATION & BACKUP: Super

I V262 DUPLICATION & BACKUP: Super

uper, furbo copy, sonly copy & Puppy, Four new copies: backup your originals for save keeping. 1 V263 DRAWMAP3D V3.2b Generate flat Globes rbital & Mercator Pictures of the Earth. 1 V274 DICE C SYSTEM (2) Dillons Inter-grated pulcopage Laceton V3.04.61 viroment system. V2.06.15 V276 DISKPRINT V2.7 Prints labels for 3.5 disks

imarily for small PD Library

V277 FORTRAN -77 V1.3c Compiler, linker & run
ne support library. F470 me support library. F470

V279 CROSSWORD CREATOR A program that eales crosswords. UPDATED VERSION.

1/284 MCAD PROGRAM The Object Drawing rogram for the Amigo. Ie CAD

1/285 EDUCATIONAL: TYPING TUTOR A Simple

tor which measures speed.

1 V286 DKB RAY TRACING PROGRAM New Trace with excellent Effects (3)

☐ V291 POSTSCRIPT INTERPRESTER V1.5 An

xcellent Post script Interpreter for the Amiga V298 NORTH C V1.3 (2) Unpacked Version of th est c programming program.

V301 EYE OF THE BEHOLDER HINT BOOK Inc.

Aaps, Strategy & Solution.

1 V304 CHAOS STRIKES BACK HINT BOOK Inc. laps, Strategy & Solution.

V306 A-GENE V3.125 Lastest version of the amily Tree program. reviewed in CU Amiga V307 VIDEO TAPE DATABASE PRGRAM: talogue all your video tapes on a datab V311 JACK NICKIUS COURSE DISKS (5)

arious New courses for the Golf Game.

V318 PRO TRACKER V1.1B & SOUND TRACKER V2.6 ne Lastest & best versions these's programs.

V323 ANALTICALC SPREAD SHEET (2) At last a new version that works. Excellent disk.

UV327 SOUND TRACKER CONVERTER Conv. nusic modules in executables. 1 V329 MESSY SID Converts/Transfers Amiga Tex o and from any IBM PC disks/Amiga. 1 V332 AMIGA PUNT PROGRAM Horse racing

prediction program for the amiga.

2 V333 KING JAMES VERSION OF THE BIBLE cked on four amiga disks (4)
V338 TRANSFORMER V3.3 This is the Latest version of the IBM Emulator disk.

V339 SPECTRUM EMULATOR DATA DISK 1:

Adventure Classics needs v216 or V443

V341 CLIP ART COLLECTION 2: Eight more disks of all packed with excellent clip art. (8) totaly packed with excellent clip art. (8)

V349 SID (V1.06) Replaces the CU command line & makes life every easy recommended for all

V350 BUSINESS CARD MAKER Design your own

□ V350 BUSINESS CARD MAKER Design your own Business corts on the Amiga □ V354 PDS UTLITES No 13 Free Copy, Removes protected games copy protection so that the user can install them on his/her hard disk. VMK, Another new virus killer. Disk-Car. Can creator your own disk catalogue. Scenery, creates some excellent fractal based land scapes. Nulke, Kills the Latest virus. □ V358 GENESIS LANDSCAPE Sculpt or mould any landscape fractal. various types IF501) □ V361 PDS UTIL'5:14 Music based collection this makes the latest mad convert program, the New Noise Player program. The Latest Multi Player program, which will play various modules not just one type. Some Modules for most music programs. & New instruments. □ V366 600 BUSINESS LETTERS There are over 600 Standard business letters on this disk. Can be used as they are or inset some parts into your own letters/text.

□ Y390 DESK TOP PUBLISHING PRAJORAM HE HIST amiga PD Desk Top Publishing program. Endudes various extra features over the old Word processor, Test Editor, Graptics editor & loads more. □ Y392 AMICASH The best bankin program that I have ever used on the amiga, easy controlls. □ Y393 PDS UTL No 15: Boof Games, The idea is to install one of two games only our disks bootblock, Brackout and Breaker, very simple to use. BoofGen. Anothe booty block program. BoofFe. This program will install any IF picture only our disks bootblock, Trainer Maker.

picture onto your disks bootblock, Trainer Maker.

1/394 CHEMESTETIC is a program that draws to lockules using the collotte model. This means that toms are drawn as bowls. Using this model, even strengly drayer as the programs makerules like disvine.

hareware word processor editor with various se-dese, a command language, menu customiza ion, hypertext, on line help, a teach mode, splat windows. copy & paste, undo, features. vindows, copy & paste, undo, features. V 396 PDS UTL No 16: Dataeasy. Excellent alabase program which needs NO CU knownage o use, nice menu driven system. LandScape, windows, copy & paste, undo V396 PDS UTL No 16: Date

drawning program based around a landscape.

V397 MANDELBROT ADVENTURE KIT a lince done mandelbrot generator with full source cool about 18,000 lines of C code). Includes some

sample images along with the parameters used to generate them, and lots of built-in help screens.

V399 PDS UTIL'S No 17 Stitchery is a patten V400 RAY TRACER CONSTRUCTION KIT Anonther ray tracer for the amiga computer.

2 V401 WINDOWBENCH V1.0 (2) This is an amiga computer.

To the program Amos.

V410 PDS UTIL'S No 1: PRINTING UTILITIES. □ V410 PDS UTIL'S No 1: PRINTING UTILITIES.

Various utilities for any printer user, theres some excellent programs here like, PPType, PPShow, ABFD, View, Tiny Print, Tokes a teet file and when printed through this program the text comes out very small To the printer). PPMore, Font List, Extraxt, Printfont, FastJef A program for Deskjet 500 users you want to use the A program for Deskjel 500 users you want to use the resolution enhanced graphic set. GWPrint II.

2 V41 NCOMM V1.921 The latest version of that excellent Modern program. On of the best

Modem programms on the Amiga.

V413 WORKBENCH 2 & WORK STATION This is not just another workbench clone. It's a collection of utilities with the Workbench theme. (2) V415 VIDEO SCREENS:1 Another clisk packed with excellent back ground pictures for video ocement disk with more utilities than the original V

V420 CURSOR BASIC COMPILER Compile

Amiga Basic program with Arniga Basic program with this utility disk.

V422 C: COMMANDS This disk is filled with utilitie which can be used in any Sariup-sequence

"1424 PDS UTILITIES No 18 Another collection of
utilities by us here, Utilities include, Anrifficker
program, said to stop the flicker in High Res. Atari
Emulator, Another program to turn your amiga inte
an ST, Smart Icon. This program will change your
workbench & smart up the window system.

new demo creator and not by Rec
V433 ANIMATION STUDIO An Animation crestor for you to make your own.

V438 OPTI UTILITIES V2.0 This disk is packed with some excellent hard disk utilities.

□ V439 AMIGA C: MANUAL II This manu complete C: manual for the Amiga & describes work with all parts of the C: system. It also con examples, some simple & some more complete through the disks at hisrall is there to be approximately a system.

examples, some simple & some morecomplex all the through the disks a futorial is there to help you out. [4]
V443 SPECTRUM EMULATOR V1.2 By KGB
Various new features but the

instructionon how to install them.

2 V445 JRCOMM V1.02 This is the latest version. of the excellent modern based computer program

V455 LAND BUILDER A fractal generating

program to generate landscapes.

2 V456 PRINTING UTILITIES No 2: LABELBASE
V3.0 An Excellent data base program this is very ea: V3.0 An Excellent data base program this is very easy to use. Recomended, Varuious other good utilities.

U458 NIB COPIER Another coping program.
Please check the copyright of the program that you tend to copy. Very good new version.

V465 1000 UTILITIES Multi Plot, multi draw, Multi

Mcad & VT-100 v4.036.

V468 DIGITAL ADRESS BOOK Collect & save □ V468 DIGITAL ADRESS BOOK COILER & sove your address lists on computer, By Mark Jarvis. □ V469 MEAN 18 COURSE DISK 1: This is ythe course disk that we missed back above 100 disks □ V479 CLIP ART Another excellent collection of dip art to load into any DTP program (4) □ V479 P.SUITE V1.4 A collection of programs called P.Write, a simple word processor, P-Draw, P-Render and much much mare. Excellent disk

P-Render and much much more. Excellent disk
V476 VOYAGE OF COROMIANDEZ This Did Debrige Hall's Inp to Australia, Will Waps.

D V477 THE SUPER KILLERS II: BOOT X v4.13 This is An excellent program for hard disk users. Recomender

V479 CHESS & CHESS UTILITIES A collection o

chess related Puzzles, Programs & Utilities.

V484 ADVETURE SOLUTION (2) Another good collection of adveture solutions for various games collection of adveture solutions for various games.

V486 DWB RENDER Another my Incoling prog.

V487 HACKS & POKES Excellent new collection

V488 A-RENDER V3.0 Another my tracing prog.

V489 AMIBASE II This is the latest updated version of the excellent actionabes program, now includes various excellent new features.

V490 MSSV SID II This is the latest version. If will read MS-Dos disks and fronter any text flies to & from the collection of the collection o

read MS-Dos disks and tranfer any text files to & from the PC disk / Your Amiga. So you can do work on an IBM or an Amiga and swop text between them. 2 V491 TEXT ENGINE V2.1 Another excellent word processor program that works on the A500 Plus.

V492 JAM RIPPER V1.7 & JAM CRACKER V1.0 A

excellent music ripper program.

V493 DESKBENCH V (3) This is an excelle Workbench replacment with special utilities. (3) "V496 EECFROCAD V13. Another Updated on the cod drowning preview written in Arnos. "V497 BEATRIX POTTER CLIP ART An excellent collection of clip or for only DIP program or Dipoin "V498 THIEF SOUND RIPPER V3.6 in finds Sidmon T498 THIEF SOUND RIPPER V3.6 in finds Sidmon T498 THIEF SIDMON RIPPER V3.6 in soundsystem, david Whiaker & V499 STAR CHART V1.2 This

plotting program with some intresting features.

V500 FAULTY TOWERS SAMPLES With these sames you can create some weard music.

V501 NEWSFLASH 21 System Info update mon V3.0, IFF Con, Moni, No Directory, Last I

FLETCHER VIDEO FONTS

Calour Pack 4 (FPAIS)x disks packed with a varied assortmen of coloured fonts. In many colours, shapes & sizes, For use with Dipoint programs or any video production utilities. This pack has some totaly outstanding fonts and for only £15 they give you over 70 fonts to play with. Have fun, Other packs are now stock colour packs 1-4 & mono packs A to 8.

FLETCHER FONT PACK : 5

MEGA DEMOS

graphical mega demos we have seen he at PD-Soft 1995 KEFRENS - GUARDION DRAGON The latest 2028 IBB - MANGAD This production has been voted DEMO OF THE MONTH NOV/91 by all here PD-Soft. Excellent Sound, music & Grpahics.

2043 PHENOMENA - OBVIOUS DISASTER More

2120 DMOB - ITS A LAME D-MO That right after 2124 SHADOWS MEGA DEMO This is a great action
 packed mega demo to keep to well amused for hours.(2)
 2143 PARADISE - INFINITE DREAMS Great demo new stero mega mix from kefrens.

□ 2151 BLOODSUCKERS - NAKKISORMIS MEGA
DEMO A Great 3d Grapfix effects show.

□ 2152 BLITTER MIRACLE MEGA DEMO - A Great looking colourful interactive demo.

2174 HYPNAUTIC HAMMER A Fantastic fast noving Animating Mega Demo with great effects.

2 2203 RAM-JAM / THE GROVE An action packet Mega Demo credted by Ram-Jam. Very Goo 2208 MAGIC / MEGA DEMO An intrestin 2211 TRACKRO / VECTRA A New style Me

STAR TREK SECTION

2217 TRACKMO / REDMIX An int

☐ AT03 NCC 1684 Reliant Shutle fly by, F15 Jet Ar By Allen Hastings. NCC-618 Nelson. ☐ AT05 Klingon D7 Cruiser fires torpedoeswhile passi NCC-1864 reliant Very good. up Aueri Hosings, NCC-61B Nelson.

AT05 Klingon D7 Cruiser fires torpedoeswhile passi
NCC-1864 reliant Very good.

AT10 ENTERPRICES Leaves the Star station dock.
NCC 1701-4. The classic animation.

AT14 GRABBER WORKBEE lands on the Enter-prise
Ship, Anim & conther NFC 1844 Pelianut Ship. Anim & another NCC 1864 Reliant.

AT16 THE STAR TREK Animation of the bridge & various pictures from the films Star trek. AT17 THE TWOK NCC-1860 1701-A-Enterprise, MENSCH ROBOTER

ATIB TWOK-0 Anim NCC 1860 Avenger & NCC 1701-A-Enterprise, NCC 1089 Grissom.

AT22 APPROACHING VESSELS Animation, Binary Flight Wireframe landscape by T.Richter

AT23 STAR TREK FLEET MANEUVER NCC-1940 Fly

over & by animation, excellent classic

Lat26 THE SHIP Animation rocking at sea. Star Trei
animation NCC 1701-A Dry docking.

AT33 THE PROBE II. Animation & BRID OF PREY Over & by difficient ☐ AT33 THE PROBE II Animation & BRID OF PREY Animation from Star Trek, KUNGONHIT ☐ AT34 LEAVING SPACE OFFICE Animation , DOCKING Animation from star trek. ATTACK MODE

Bird of Prey Scout hip in attack mode

1060 STAR TREK THE NEXT GENERATION This game is by Terry A. Mc Intosh. v1.4/ *

1081 THE UTLTIMATE STAR TREK Game by Tobia: Richter. v1.0, requires 1Mb & (2) disks 1254 Star Trek The Shoot m Up game

□ 1696 The Star Trek trivia quiz game □ 2031 STAR DREK MUSIC (2) □ 2033 STAR TREK MEGA DEMO (2) T.Richter ☐ 2033 STAR TREK MEGA DEMO (2) I. (Richler presents a Mega demo of Star Trek pictures. ☐ SMAUG120 The Star Trek the game by Eric Gustafsan US Inport regires IMb and (2) disks ☐ SMAUG156 The Star Trek the game by Jimbo Barbi American version IMb and (3) disks ☐ AMUSEIP TREK73 A strek trek Battle Simul-ator where was rea or other k-tilingene. ₹ Demuleage.

where you can attack klingons & Romulans

V367 STAR TREK INFORMATION A Data base of al

Cast of Star Trek original

V480 WHOM II - THE NEXT GENERATION

DEMOS

excellent pictures from the film (2)

1867 THE KLF EXTERNAL STEREO REMIX One of the better house music disks. Stereo

1951 CRYSTAL SYMPHONIES BY PHENOMENA Anonther excellent production, recomended.

2004 TECHNOTRONIC MIX (1Mb) The Beat Factory Presents this excellent Megar

2037 ENIGMA - SADNESS 1 Anoth all of there excellent computer games.

2105 QUAD - DEATH BY STERO Excellent looking music disk from the group Quad.

2110 TARROT II (2) Excellent prohram 2 disks

2126 FRACTALE MOUNTAINS A Slideshow of various Fractale calculated landscapes. (2 Disks 2157 CENTURY - AUDIO DEMO Original new excellent track Move any mountain.

2213 PLAY SID V2.0 The Best Comm

HOT NEW AMOS

to win the Amosbowl.

APD340 KARATE WORM By Mark Potter, various levels with jumping, Kicking & throwing Weapons, Another cute & unusual game.

APD343 SAVE THE TREES by Mark Potter, Move

□ APD343 SAVE THE TREES by Mark Potter, Move around the screen in your tank rolling over any body trying to chop the worlds trees down. □ APD347 THE JOTTER small collection of utilities. NOTEBOOK, A staight forward & easy to use note booke program. SHOPPER, Enter prices, Quanties to build up a list, Also gives to a running total. □ APD350 STORY BOOK2 is cute activity adventure where you have I so little the 'Uniform.

where you have to kill the EVII witch.

APD356 POWERBASE V2.0 This is an easy, friendly and Powerfully database which can handle

A500 PLUS - SPECIAL NOTICE : When ordering any disks from Pd-Soft Please state your machine. & we will test all disks before they leave the office.

game with new improved graphics.

— 1073 TETRIS ORIGINAL Closest to GAME,Better that any Full Price Games).

1 1486 SOLITAIRE & SOLITAIRE ROYAL Two very

excellent & addictive card games.

13 1534 THE HOLY GRAIL Text adventure simular in styleto the inforgam games.

— 1561 TRITWIS This is the best version of Tetris on

the amiga with a 3 play option.

1 1664 THE CASTLE ADVENTURE Excellent new Text adventure simular to the infocom

1 1665 BATTLE FORCE ROLE PLAYING Fight in robo form within this excellent game.

— 1707 IMPERIUM Another excellent strategy game

classic. Remember that Classic.

1747 LLAMATRON GAME 2001 By Jeff Minter

Brillant stuff & Excellent production

1749 SCRAMBLE The Original Remember that old classic well is now on the Amiga. The Shoot em up.

1816 SUPER TWINTRIS Totally playable. up game with an armed teenage turile.

1870 PATIENCE'S & DOMINOS The famous card.

game, this is the best version to do 1964 AMIGA COLUMNS Famous original game columns. Tetris variant

1977 POM POM GUNNER Shoot down the

trading game. An excellent simulator. (2)

1984 AIR WARRIOR The first real flight simul-ator on the amiga with various Air planes to fly

2018 JETMAN Another spectrum classic converted to the amiga. It's JetPak.

2020 JEOPARDY (RISK) A converson of that class

poord game titled RISK.

2022 SEA LANCE The first Silent service type sub war game within our amiga PD collection. BEST GAME OF 1991 BY AMIGA FORMAT ISSUE 30

2054 ATIC ATAC A rendition of the game from the collections. original Spectrum computer.

2128 DUNGEON MASTER EXSTRAVAGANZ Load

ans save each level you wish to go to.

2154 MEGA TWIN TRIS PREVIEW Demo version of a game like or simular to Tetris. Excellent.

2161 ETHOS GAME An excellent new role playing/

☐ 2161 EIMOS GARRE AT HOUGH Workbench.
☐ 2162 BATTLE OF BRITIAN WAR GAME 2 Strategy
☐ 2162 BATTLE OF BRITIAN WAR GAME 12 Strategy. war games which both need loading through
2164 DUNGEON ON NADROJ This is the be

2 164 DIVINEEOR ON NADROJ This is the best Dungeons & Drogons Public domain type game we have played in a long time. GAME OF THE MCNTH JANY2. Recommended for all Hote. & morta players 2 170 NU GAME A vertically scrolling shoot em up where you must bottle through various motherships. 2 1771 WESTANDS An excellent game, viewed in most Magazine with very good reviews. 2 1773 CARD GAMES Various card games tilled Cribboge, Blue moon, King, Pallence & Hearts. 2 1776 CARE VRINNER Another very simple but addictive version of the original game Boulderdash. 2 1777 MSSION X: RADI This is a shoot em up game in the style of SWIW & 1943. Very good game 2 1778 SURVIVOR An excellent space based adveture game in the Aliens theme. Nice colourful graphics & recomended by oil here at PD-50ft. 2 1779 ADVENTURES IN HELL A collection of six games, Jed.), Soft reek, Allonisk, Ring & Indication. games, Jedi, Star trek, Atlantis, Ring & Indic 2180 SKODA CHALLENGE An excellect 4 hot Pad Games 11784 holRod game written in Amos. Simple but good fu 2165 BATTLECARS This is one of the best PD Games on the Amiga to date, Solid 3d graphics. travel ground, track down the other Gomes on the Amiga to odie, Soila 3g argpnics. Trovel around, incik down the other cars and destri2199 PARACHUTE JOUST Another excellent gam where you are foiling down to earth, you must take it Parachute from the other player by hilling him, there excellent granklice anding for the loosing player.
2218 THE BEAST Simular game play to the classic chees Take you side and frop the Beast very good.
2219 NAPOLENIC WAR SIMULATOR vs.0

LICENCEWARE £3.00

□ L8 LIZZYS FUNTIME: Share, Clock, Pictures, Keys, money, seasions Mouse (2 disks).
□ L11 TRON DIMENSION X (1MB): Brilliant Light hat the Amos Sprite grabber program.

L13 BOUNTY HUNTER - HIGH NOON * Take Lucky Luke □ L13 BOUNTY HUNTER - HIGH NOUN - Tone body some finough a Graphic adventure, Excellent arcade shoot outs where you contail the Gun, then ride your horse & take out the bad guys. □ L14 CLASSROOM MATH'S Educational programs for the L12 The Class room. Liftoff, Rescue, & Goal. age group 6-12. The Class room, Liftoff, Rescue, & Goal
LIS SPACE BLOB II THE CRYSTAL CAVERNS * convertion of the ultimate classic game from the Atari VCS called combat. Two Player **2 L20 AYINA BLUE** A sideways shoot em up in the scrable style. Simple but very active to play.

L21 CHALLENGE OF THE MATRIX The idea of the

vectors & bob Coords lables.

U V365 - RED SECTOR MODULES (MUSIC): Variou

mats including sprite 4, Sprite 16, Copper, ILBM w Norm, Raw Blit & Outline. This is a Pollysoft

RED SECTOR Inc SECTION

To run any of the programs under, Excellent

□ V330 - RED SECTOR EXTRAS DISK 1 : Or music Space Journey - Lorna. By I deadzone Troope

V331 - RED SECTOR EXTRAS DISK 2 : On thi

are big logos, lifle Logos, Vector Stars, Starti Anims, Vector Objects, Vector Ball Objects, S Point Fonts, Also the only Full Documents on

demo maker at present.

V340 - TSB VECTOR DESIGNER PROGRAM: The

this program will create filled vector objects, lin

In the subject of version. Also confains full instrustions to be it. This is a Polisyoff tiencewere program and costs \$3.00

L 1.19 - DIANETIX RED SECTOR EXTRA DISK 3 : FONT EDITOR Now you can create & Edit any font. Also comes with full documents & Helpi files, This is a Pollysoff licenceware program and costs \$3.00.

ERIC SCHWARTZ

□ F423 Miss 'A' Sele Pago Animation
□ 0991 STEALTY MANOELVRES & Flyby
□ 1034 AT THE MOVIES Animation *
□ 1085 SWIS ARMY ON Manoeuvres *
□ 1862 ARMY 'S THE WALKER *
□ 1609 THREE More STEALTY Anims
□ 1700 ANIT LEMMINS Anim Requires 2Mb (2 Disks)
□ 1703 THE DATING GAME Anim requires 3Mb (2)
□ 1716 VABIOUS ANIMS INC AMY JOES
□ 1716 VABIOUS ANIMS INC AMY JOES AS Inc AMY JOES

1716 VARIOUS ANIMS Inc AMY JOES
1794 VTOL CONTEST Features a helicopter & the

steally let plane. Hell try to keepup.

1880 LATE NOCK Animation

1880 LATE NIGHT & TERMINAL Anim *

2013 AGILLITY Animation disk *

2021 VETNAM CONFLICT Animation *

2133 GULF WAR CONFLICT An Excelled onlimation. *

8 Very North Conference of the Conference of the Conference of the Conference on th

■ 2133 GULF WAR CONFLICT An Exce-animation. By far his best work to date. ed by all PD-Soft. Thanks eric for the ab

LATEST FRED FISH

☐ F561 SUPER DUPER II A Very fast disk copier & formatter. Copys verified disks from ram: in 67s ☐ F563 bBASE II A simple database program usion intution interface. Stores, sorts, searches & a

an intultion interface. Stores, sorts, searches & a special fast search system. It's ready easy to use.
☐ F572 MULTIPLOT An intultible data plottling program learluring flexible input options.
☐ F573 MATHPLOT Another function plottling program.
MULTIPLAYER & PLASMA Gendes coloufful potterns.
☐ F575 DATAPLOT A v2.16 A program that plots data & algebric functions in 2d. Pfots in any resolution.
☐ F576 TERM II v1.1 A telecommunication program.

☐ F5/6 TERM II VI.1 A telecommunication program with some nice features, including ARexx port.
☐ F580 WORLD BATA BANK Using a data base of coordinates compiles by the C.I.A

THE COMPLETE FRED FISH

The Fred Fish Booklet has changed it is no professional printed, bound & Includes a sorte index of all the disks. It now stands at over 13 Pages. The Complete Fred Fish also comes wit free update pages as the new disks are release

PD-SOFT STOCKS ALL THE FISH DISKS

FRED FISH is a collection of Amiga Game Much, Much more, Each of the 580 plus dis packed with programs. All Fred Fish disks full instructions. There are over 2,000 pro the Fred Fish collection. Only £4.99

THE PD DATABASE SET

red of boring catalogue disks? Get the unique, use PDSOFT Database Catalogue Disks. They cor etails of over **4,500** disks available directly from

£1.50 (2 Disks)

Contains details on Fred Fish, TBAG, Amos, FAUG, SMAUG, Scope, Agatron, APDC, Panorama, Amicus, Slip disk & Licenceware. Cooming Soon T.C.U.G & Larson Anims. Over 4,500 Disks in Stock at PD-Soft MONTLY UPDATE SHEETS SENT TO REGUAL CUSTOMERS

EXTRA BITS THE MOUSE PAD Used to protect mouse vs dust & D A500 AMIGA DUST COVER Lised to protect □ ASDO AMIGA DUST COVER Used to protect keyboard from dust.

□ 3.5 INCH DISK CLEANING KITS Hoving trobble we software loading then by deaning your drive □ ROLL OF 1000 DISK LABBLE 3.5 □ 2M PRINTER LEADS □ 2M PRINTER LEADS □ DISK 80X (40) 3.5 INCH □ DISK 80X (80) 3.5 INCH □ DISK 80X (80) 3.5 INCH □ SIZK UPPGRADES inc a Clock □ SIZK U ¥3.99

EASY ORDERING INFORMATION

When ordering disks please lick the boxes to the left of the disk numbers (Any coloured pen, Hi-Lighter or just just outline the disks). Aafter chosing the disks that you require, Cut out or Photocopy this advert/ pagels) of the magazine. Hand written orders are acepted. Post to the addess below/Above. Cheques & Postal orders should be make poyable to: PS-SOF (ASTI), & Peace enclose your Name, Address & Tel Number. NON EUROPEAN ORDERS: (AIRMAIL ONLY)
All orders are sent by air mail. For european orders please add 20% (Minimum £2.00), Internation &

Postal orders should be make payable to: PD-SOFT (AS11), & Please enclose your Name, Address & rei number.

Postal orders are sent by air mail. For european orders please add 20% (Minkhall ONLY)

All orders are sent by air mail. For european orders please add 20% (Minkhall ONLY)

All orders are sent by air mail. For european orders please add 20% (Minkhall ONLY)

All orders are sent by air mail. For european orders please add 20% (Minkhall ONLY)

When ordering from within Europe remember that there is a min order of 5 disks but with all orders from now an the is NO POSTACE CHARGE. Mailshot will also now be sent to all regular customers.

ORDERNO BY TELEPHONE:

The Telephone hotfline is open six days a week from 9am - 7pm Meek days! & from 9am - 5pm [Saturdays], Answer Phone after hours; lost quale your Credit card number. Name, Adverss, if you have ordered before. Day time telephone Number, Date, Disk numbers & Where you or ordering fromile the Magazinel.

CALLERS - COLLECTING VOUR DISKS.

You can now collect any disks at our New office address 6-8 DURHAM ROAD, SOUTHEND-ON-SEA, SS1 2YD.

PRICES ARE PER DISK 1 -5 Disks £2.50.....6-10 Disks £2.25 11-20 Disks £2.00.....21-49 Disks £1.75

50-99 Disks £1.50.....100+ Disks £1.25 ALL ORDERS ARE DISPATCHED WITHIN 48 HOURS



The quality of TurboPrint is more than obvious - just compare these two grabs. The top one was produced using the standard Workbench drivers and the bottom one was printed using TurboPrint

Prints Charming

If the quality of your printouts isn't up to scratch, then Turbo Print Professional could be for

> wasted lots of paper trying it out

you. Jason Holborn

drivers for Panasonic, Foson. Seikosha. NFC and Brother printers. The TurboPrefs program is split into four subsections.

There's a page set aside specifically for TurboPrint's extensive colour correction options, one for the print mode (B&W, grey scale, colour etc), another printer drivers, density etc plus a fourth screen which handles TurboPrint's Poster and Hard Copy options (more on these later).

One aspect of TurboPrint which is particularly powerful is the control it gives you over the dithering pattern used in screen dumps. There is a total of 12, ranging from the pattern used by the Workbench drivers to some more elaborate patterns such as vertical and diagonal lines, dots of varying sizes (a bit like the pattern used in newspaper print) and the usual Floyd-Steinberg dither modes.

LOOPY PRINTS

The first thing you'll want to do once TurboPrint has been installed is to print something. Due to the design TurboPrint should work with all software without you having to inform the software of its existence. I tested it with a selection of titles and this claim certainly seems to be true.

The name TurboPrint is a little confusing. With the word 'Turbo' in it, you'd expect a speed improvement, but this didn't seem to be the case. The difference between the standard drivers and TurboPrint's wasn't really worth writing home about. The only real difference you'll notice is in

quality - and what a difference! Having suffered the standard drivers for years. I was surprised by the increase in print quality I obtained.

HOT STUFF

TurboPrint isn't one of those programs that just replaces the systems software and nothing more - it does actually give you a few extra facilities. These are accessed via 'hot keys' (pressing a combination of keys simultaneously) and can be used within just about any program. There are four of these: hardcopy screen, hardcopy area, save screen and save area.

The two hardcopy options enable you to immediately dump just about any screen that was opened under Intuition to your printer. Hardcopy area enables you to specify which part of the screen is to be printed by enclosing it in a rectangle. The two save options do the same job but the results are saved as IFF files.

Finally we have poster mode. This enables you to print any screen across several sheets of paper which can be joined together afterwards to form a massive poster with a maximum size of 8 by 7 sheets of A4. I couldn't quite face waiting for 56 sheets to churn out of my printer, but I did try it with a poster size of 2 by 2 sheets and the results were impressive.

CONCLUSION

Well, I'm a convert. TurboPrint hasn't increased printing speed but the difference in quality is unbelievable.

If you use your printer just for letters, there's no point in buying TurboPrint. It's really geared towards the printing of pictures, which it does very well. If you think your output could be improved upon, rush out and buy it now. AS

he Amiga's printer drivers are good as they stand, but I've always suspected that there was still room for improvement. IrseeSoft's TurboPrint Professional claims to do the job.

If there's one aspect of the Amiga which causes frustration, it must be getting it to work with printers. Even once you've convinced the Amiga that it ought to talk to your printer, the results are often disappointing, to say the least.

but is it any good? Let's find out....


TurboPrint Professional may be able to help you put. It is a vastly enhanced version of Irsee's TurboPrint utility, launched about 4



SHOPPING LIST

TurboPrint Professional £49.95 by IrseeSoft, Am Schlachtbichel 1 D-8951 Irsee, Germany

Distributed in UK by: **HB Marketing** ☎ 0753 686000



PROTECTION RACKET

TurboPrint can be installed on both hard disks and boot disks, but there's one major problem that proves to be a real pain - it's copy protected. Each time you run the program in a fresh machine, TurboPrint asks you to insert the original disk. If it likes what it finds, then it'll continue but if your original becomes corrupt, you're stuck. Thankfully this only has to be done once every time the machine is switched on, so it's not a problem if you use your Amiga for long periods.

Getting TurboPrint up and running isn't that complex once you've fought your way through the strange English translation of what was a German manual. Things are helped along by a well designed Preferences-like program called TurboPrefs which allows you to carry out printer related tasks like telling TurboPrint which printer you have and so on. There's a wide selection of printer drivers bundled with TurboPrint including

CHECKOUT TURBOPRINT PRO

Print quality plus a poster module. hardcopy options and even an IFF screen grabber! What more could you ask for?

Ease of Use

....

TurboPrint is completely transparent!

Documentation

the manual is comprehensive.

.... The translation's a bit dodgy at times, but

Print Quality

Even on my naff 24-pin, the results I obtained were quite simply astounding.

Printing certainly isn't any faster under TurboPrint, but then it isn't slower either!

Overall rating • • • •

A must for anyone who uses their printer for graphics. Miss it at your peril.



169 DALE VALLEY ROAD, HOLLYBROOK, SOUTHAMPTON SO1 6QX ENGLAND WORLDWIDE DISTRIBUTORS OF THE DEDICATED AMIGA CODERS CLUB DISKS EUROPEAN DISTRIBUTOR FOR THE T.BAG DISKS. Numbers 1 to 61 NOW AVAILABLE



IMPORTANT NOTICE!

All advertised programs will run on the A500 plus (V2.04 ROM). Programs that will run on the V2 chip are also denoted in our catalogue disk. Mail Order only - If making an enquiry please enclose an s.a.e.

A note to all customers, please remember to add

post/packing. (see below).

Into music? Then the eight channel midi compatible OctaMED V2 is for you! Contains full notation with notation editor, (staves), print facility plus 16 track display for Midi users. It also has it's own built in sampler. All this for £20.00. (Note that you do not need a Midi leaband to the thing the state of the same keyboard to use this excellent music program)

BUG-BASH: Zap the bugs, clean up the garden. Great game by Mutation Software£3.50 1212: GULF CONFLICT ANIM BY ERIC SCHWARTZ. New 2

Meg version, excellent£2.50 1214: SCRAZZLE. Enjoy playing the game with a similar name? You'll love it!.....£4.00

1226: PETERS QUEST. An excellent 1 Mb game with many levels to clear.....£2.50

PAINT FUN: A good painting program for youngsters up to 8 years old. Nice!£4.00

1068: MOD PROCESSOR V1.92 MAKE PICTURE AND/OR MUSIC PROGRAMS, adjust picture height/width. This version will load the 8 channel Octamed music and it

....£3.50 1199: AMNUTS TEXT/VIDEO DISPLAYER. A brilliant new way to display your text! It displays different fonts in the will make etc. It contains a massive glossary of size you choose, control colours and presentation of the display search for a given word, print out the whole file or excellent easy to use program.....£15.00

IT'S HERE AT LAST!!!

The OctaMED manual will show just what a fantastic program it is. Sections also cover the earlier public domain MED program as well. Send for your copy now ...

£9.95

Please allow 28 days for delivery.

Into coding? - Want to learn? The Amiga Coders Club is for you! If you want to learn assembly, using DEVPAC, (or our own ACC special assembler disk), this is the club for you! ACC is now being sold worldwide, so why not find out why they are so popular for yourself? Each issue contains hints/tips/advice plus heaps of source code for you to assemble. Our introductory issue ACC 1 to 4 is only £2.00. The Amiga Coders Club Disks are packed with source, hints, tips, advice from many of the well known coders that are on the Amiga scene today. I attest issue is No. 20 today. Latest issue is No: 20.

Into coding? - Want to learn? The Amiga Coders

ACC is published monthly and is available for the low price of £4.00 per issue.

just the screen etc etc., It will even load crunched powerpacked files! £8.00 877: 1 across 2 down, a fully fledged crossword program, (Data disk no:1 is supplied free!), for only.£5.00 Data Disks 2,3,4 and 5 now ready at.....each....£2.50 powerpacked files!..

1161: Intuimenu V3. The easy way to execute your programs. Treat yourself......£5.00
DISKLOCK: This excellent program by Leclercq Xavier will turn your disks into Non-Dos format. They will boot & run

but cannot be altered. Very useful.....£10.00 (When ordering Disklock, state which chip version you have, ie V1.3 or V 2.04)
MIKE SIMPSON'S A-GENE V3.29 (full two disk version)

available directly from us. Price: Europe£15.00 Rest of the world£20.00

+ Postage. The best genealogy program.
WORDS V3. By ACC Editor Mark Meany. Enter those anagram contests, see how many words a given phrase

ORDERING: Please add the following to your order to cover return post & packing:-All EC Countries, (inc U.K.), add 50p - non EC £1.00 - Rest of world add £2.00. The new 1992 catalogue is available now!!! £2.00 (This includes return postage)

SUBSCRIBE SUBSCRIBE SUBSCRIBE SUBSCRIBE SUBSCRIBE

If you would like to get hold of the Amiga Coders Club disks as soon as they are published, why not send £44.00 and ask to go on the ACC mailing list now?

We will send you each issue as soon as it's ready, (applies to issue 14 onwards).

PLEASE NOTE THAT ISSUES RELEASED PRIOR TO ACC 14 MUST BE PURCHASED SEPARATELY. (Subscriptions from outside the European Community, please add an extra £6.00 for postage costs). The Amigas Coders Club Special is a low priced assembler package for all you coders out there in Amigaland. (Instructions on disk.)

Received good review: £6.00

VERY IMPORTANT!

From Feb 28th to March 15th, we will be closed for refurbishment. Orders received during above dates will not be posted back before March 18th. So please send no orders during this time as otherwise it means delays for all.

ALL DISKS STILL ONLY 99p EACH

(*) = 1 Meg(P) = Works on A500 and A500 Plus

only 70p - Includes a superb Scenery Generator!

(Outstanding collection for video producers, includes Rolling Credits, Sildeshow, Video Backgrounds, Special Effects, Pattern Generator and more!!! DESKTOP VIDEO PACK (P)

HOME MANAGEMENT PACK 3 DISKS (P) £2.97 Calender, Mortgage, Spreadsheet, Grammar, Mileage, World Time, Budget, Chequebook, Database, Typing Tutor, Typewriter, Grocery, List Maker, Home Banking.

CLIPART PACKS 1, 2 OR 3 EACH PACK = 5 DISKS £4.95 3 different packs of 5 disks, all full of the very best clipart different packs of or DPaint etc. (P)

FONTS PACK 1 OR 2 EACH PACK = 5 DISKS S £4.95 2 different packs of 5 disks, pack 1 contains: Publisher fonts, various fonts, fonts disk 2, Cosmopolitan fonts, large fonts (loads of great fonts for DPaint etc.) (P)

ANGLIA COLOURFONTS (P) 5 DISKS £4.9 Contains 5 disks full of original colourfonts produced here at Anglia, ideal for captions, titles, etc. Use with DPaint

CARD & BOARD GAMES 4 DISKS Cluedo, Cribbage, Monopoly (English version!), Mastermind and much more!

GAMES GALORE PACK 5 DISKS 44.95 Over 30 Games on 5 disks! Includes great games such as Sky Fight, Dad, Trek Trivia, Five-in-Line, Diplomacy, Chess, Monopoly, Othello, Space Age, Air Traffic Control, and loads more!

UTILITIES PACKS 1, 2, 3 OR 4

4 different packs with all the utils you will ever need! Pack 1 contains: Chet Solace disk (26 utils), Diskmaster v3.0, Darkstar Utilities 2, 3 & 4.

EDUCATION PACK 1 (P) 5 DISKS \$4.9 German, Globe, Geotime, Drawmap, Evolution, Clouds, Formula, Airfoil, Gravity Sim, Weather, Wave Maker, World Data Bank and more! (This pack is one of our best sellers and is incredible value for money).

ASTRONOMY PACK (P) 4 DISKS £
Star Chart, Amigazer, Deepsky, Gravity Well, Grav Sim,
Orbit, Planet.

PRINTER USER PACK (P) 4 DISKS 23.9 Essential for all printer owners! Includes, Label Designer, Label Printer, Printer Driver Generator, Print Studio, Plus More!

ARTISTS PACK (P) 5 DISKS Spectrapaint, C-Light, Image Lab, Filter Pics, Image Tools, Direct Action, Clipit, Auto Pics, View Iff.

NEW! MUSCIANS PACK 5 DISKS £4.9
Med V3, Soundracker Pro, Oktalizer (8 Channel!), Games
Music Creator and Loads of Samples!!

FRACTALS PACK (*) (P) 4 DISKS £3
If you want to explore fractals then here's everything you need: CPlot - SMan - Mandelpaug - Polysys - CPM - ZPlot - Fractal Lab - Mandanim - Mandelbitt: Polysysexamples - Julia - FCS - Mandelmountains

PUZZLES PACK II (*) (P) 2 DISKS £1.98
Superb new pack for fans of crossword type puzzles, includes:
Wordsearch Reader-Wordhat Wordgame - Crosswords CWP - Scrazzle - Disearch

ERIC SCHWARTZ CARTOON PACK (*) (P)

Brilliant cartoons just click and run!: The History of Amy - Aggressor - Batman - Skydive - Terminal - Amy Jogs - Amy Walks - The Big Sneeze - Coyote 2 - How To Run Wall.

Run Wall.

SIMULATIONS PACK (*) (P) 5 DISKS £4.95
All of the best PD simulations in one pack! Metro - Be a
city planner, King Oil - you are J.R.! Nuke - Nuclear arms
race, Imperium Romanum - Grab ancient Mediterranean
power, Sealance - Save the world with your nuclear sub,
Truckin - Run your own truckin company, DC10 - Learn to
fly a DC10 jet, Lore of Conquest - Two players: take over
the galaxy!, Insiders Club - Superb stockmarket
simulation, Air Warrior - Take your pick from a huge
range of aircraft with this excellent flight simulator!

EASY BUSINESS PACK (P) £4.8
All programs included are powerful but easy! Includes:
Text Engine V3 (The very latest wordprocessor). Spread
V1 (Spreadsheet), QBase (Simple Database), BBase II
(Good Database), Bankn (Great accounts package), XSpell (Spell checker), Print Studio, Business card maker EASY BUSINESS PACK (P)

Spett (Spett Checker), Frint Statalo, Business cara maker.

INTERMEDIATE BUSINESS PACK (P) 5 DISKS \$4.9

Wordwright (Wordprocessor including Mail Merge and
Macrost), S-Cale (Good Spreadsheet), Amibase Pro 2

(Stunning PD Database - New!), Amigaspell (Spell
Checker), LS Label (Infinite label control), Messysid V2

(Amiga File Management + PC File Transfer), Amiga
Fox (Desktop Publishing)

If you want to learn more about your Amiga, get this pack! - You'll be a disk expert in no time! Includes Power Packer (Easy file compacter), Sid (Brilliam CLI Replacement Too!)!, tonnania (Change any Icon in seconds), Pixdisk, Viruschecker V.3., D-Copy (Copies, Repairs, Formats and more), CLI Tutorial (All you need to know) and 202 other utilities!!! DISK EXPERT PACK (P) 5 DISKS

"C" PROGRAMMERS PACK (P) 6 DISKS 25.94 A complete "C" language and superb instruction manual provide all you need to learn the "C" language, includes North C (2 disks) and the C Manual (4 disks)

North C (2 disks) and the C Mantau (4 disks)
MED V3.2 MUSIC PACK (P) 4 DISKS 2.3.8
MED is widely recognised as the best music package, Pl
or otherwise!! This pack contains V3.2, the latest versic
complete with loads of digital samples, a disk full of
MED music scores and some great MED music to load
and play! Listen to what your machine is capable of!
Please note all pack disks may be bought singly at 99p!

SINGLE DISKS AT ONLY 99p! BUSINESS
B301 Bankn (Excellent home banking package) (P) B303 Flexibase (Good DBase with form designer) (P B321 Amigafox (English Desk Top Publishing) (P) B322 600 Business Letters (Superb! - Ready to use) (P) B313 Amibase V3.76 (The best PD Database available) (P)

B313 Ambase V3.70 (The best PD Database available) (P)
B324 Q Base (The perfect database for beginners) (P)
B314 Business Card Maker (Design Your Own)
B330 Amicash (P) (Superb new bank account manager)
B331 QED (P) (Very good wordprocessor for beginners)
B332 U-Edit V2.6H (P) (Latest and greatest word pro)
B333 Amibase Professional 2 (P) (Now PD! - Superb database)

adiabase)

UTILITIES

UAGA Master Virus Killer v2.1 (The best Virus Killer)

UAGA Master Virus Killer v2.1 (The best Virus Killer)

UAGA Master Virus Killer v2.1 (The best Virus Killer)

UAGA Coll Tutorial (Learn all about 11) (P)

UAGA Coll Tutorial (Learn all about 11) (P)

UAGA Demolisher Utilities (over 200 utilities on one disk) (P)

UAGA Demolisher Utilities (over 200 utilities on one disk) (P)

UAGA Coll (P) (As good as X-Copy)

UAGA Typing Tutor (New! Great features) (P)

UAGA Massysid (Read + write MSDOS disks-simple!) (P)

UAGA Massysid (Read + write MSDOS disks-simple!) (P)

UAGA Backup + View Bo (Good HD backup to floppy) (P)

UAGA Pascal (2 disks - brilliant language) (P)

UAGA William (P) (The latest - For the plus too!)

UAGA Massysid V2 (P) (Reads and writes PC disks)

UAGA STOOL Utilities (P) (For the ASOO - only!)

UAGA STOOL Utilities (P) (For the ASOO - only!)

UAGA STOOL Utilities (P) (For the ASOO - only!)

UAGA STOOL Utilities (P) (For the ASOO - only!)

UAGA STOOL Utilities (P) (For the ASOO - only!)

UAGA Turbotitle (P) (Add subtilets to your videos!)

UAGA Coross (P) (Good crossword maker)

UAGOB Drawmap V3.1 (Latest version, save and print maps)


GAMES (*=IMEG)

U4003 Drawmap V3.1 (Latest version, save and print maps)
GAMES - (*=1MEG)
G6012 Backgammon (P) (Great version of a great game)
G6013 Chess Tutor (P) (Improve your skill)
G6014 Ultimate Card Games (P) (Cribbage, Hearts,
Bluemoon, Patience and Solitaire)
G6015 Super Skoda Challenge (P) (New car race game)
G6017 Star Trek Next Generation (P) (Strategy Game)
G6018 Dominos and Connect 4 (P) (Good versions of the
originals)
G6019 A5004 Games (P) (21 Games for the Plust)
G677 Amigoids (The best Asteroids Game) (P)
G625 Drip! (*) (You must get this classic game!) (P)
G628 Bitzard (*) (PD s best shoot em up) (P)
G689 Pom Pom Gunner V2 (Latest - New levels)
(THILDRENS

CHILDRENS

CHILDRENS
C701 Learn + Play (2 disks-super education for 4-10yrs) (P)
C704 Simon SaysiSpace Maths (P)
C705 Treasure Island X marks the spot - with speech!)
C705 Snakes + Ladders (Classic board game fun)
C707 Pair It (*) (Match the cards great fun!) (P)
C708 Crossfire (*) (Hectic arcade game) (P)
C709 Pixie Kingdom (2 disks - save the pixies) (P)
C710 Numbler Fumbler (sliding block puzzle) (P)
C712 Colour Pad (New colouring book for youngsters) (P)
C713 Peters (pust (P) (Lots of fun platform game)
C714 StorylandII (Brilliant kids game)

Simply phone your order through or send a cheque/postal order. Please add 60p to cover post and packing.



ANGLIA PUBLIC DOMAIN LIBRARY



LE 2 0394 283 CREDIT & 494



Amiga Public Domain Software

PD GAMES! PD GAMES! PD GAMES!

117 MONOPOLY (NP) popular old board game
135 CARD & BOARD GAMES (NP) Cluedo + solitaire games
138 PACMAN (P) old but addictive!
195 ELECTRIC TRAIN SET (NP) for when the kids are asleep!
315 RETURN TO EARTH (P) "Elite" type space trading game
496 HOLY GRAIL * (NP) excellent text adventure
648 STAR TREK (USA) (2) * (NP) graphic adventure
680 LEARN & PLAY (2)(P) maths, words and colouring for kids
727 RICHTER'S STAR TREK (2) (P) best version to date
766 TREASURE HUNT (NP) pirate treasure map game for kids
957 PIPELINE (P) assemble your pipe quickly to keep the oil flowing
962 DRIP! (P) rust the pipes, avoid the nasties arcade game
987 SNAKEPIT (P) eat the food in the maze without eating yourself
991 JEOPARD * (P) 2 player game of world conquest
1004 GAMES DISK 9 (P) including Tetrix Metallical
1113 WET BEAVER GAMES (P) funny demo plus arcade Ping Pong
1230 DRAGON CAVE (P) Sokoban type game with excellent gfx
1245 RINGS OF ZON * (NP) arcade RPG game
1411 ARCADIA (P) excellent breakout game
1520 BALLOONACY * (P) bomb the buildings & land your balloon
1539 MEGABALL (P) the best breakout game around!
1544 SEVEN TILES (NP) futuristic football game like Speedball
1577 FRUIT MACHINE * (NP) best fruit machine simulator bar nonel
1584 MISSILE COMMAND (NP) stop missiles destroying your cities
1591 QUIZ MASTER * (NP) excellent trivia game
1670 WHEEL OF FORTUNE (P) based on the TV show
1700 TERROR LINER II (X)(P) adults only arcade game!
1711 MENTAL IMAGE GAMES DISK (NP) 3 brill games on one disk!
1715 FRANTIC FREDDIE (NP) C84 favourite platforms & ladders
1720 CABARET ASTEROIDS (NP) faithful version of the classic
1748 WORD GAMES VOLUME 1* (P) exercise the grey matter
1748 STRATEGY GAMES * (NP) serious stuff including See Lance
1749 TRUCKIN' (2) (2D) (P) run your own trucking company
1832 POM POM GUNNER *(P) WW2 arcade action - our No.1 game
1879 SEA LANCE * (P) Trident submarine simulation
1882 SIMPSONS GAME (P) help Bart in this S.E.U.C.K. game
1883 BIONIX II * (P) never-ending shoot 'em up!
1905 J NICKLAUS COURSES 1 data disk only!
1916 AIR ACE II (P) excellent WW1 shoot 'em up
1926 NAPOLEONIC WARFARE SYSTEM * (P) war game umpire
2011 TWNTRIS * (NP) 1 or 2 player Tetris clone - very good!
2013 ZEUS (P) simple but addictive puzzle game
2016 DOWNHILL CHALLENGE (NP) fun on the ski slopes
2018 WZZY'S QUEST" (NP) wizard fun! excellent game!
2049 MATHS DRILL (NP) maths exerciser for all ages
2050 INSIDERS CLUB * (NP) good stock exchange simulation
2051 ATIC ATAC * (NP) explore and collect arcade game
2052 SHAPES (P) addictive puzzle funi
2057 BATTLE PONG * (NP) 1 or 2 player arcade classic 2155 GHOST SHIP (NP) 3D arcade adventure
2155 GHOST SHIP (NP) 3D arcade adventure

DEMOS AND ANIMATIONS

747 POPEYE MEETS THE BEACHBOYS (P)	very funny!
773 SHARK ANIMATION * (NP)	deadly ray-tracing!
	demo + naughty bits!
	lemo with a difference
	ort digitised animation
	lent Madonna sample
1033 AT THE MOVIES *** (NP)	loves of a squirrel?
1188 FILLET THE FISH (P)	funny cartoon
	s first one? you judge!
	m before they get you!
1453 MORE AEROTOONS * (P)	3 Schwartz classics
	Schwartz at his best!
	y Schwartz animation
1552 MAGICIAN ANIMATION 2 * (P)	simply magic!
1580 PHENOMENA ENIGMA * (P)	superb gfx and music
1628 DO THE BART, MAN * (NP) a must	for all Simpsons fans!
1701 TRON ANIMATION (2) * (P)	based on the film
1707 DECAY : SIMPSONS DEMO * (P) shou	ild appeal to everyone
1753 LIFE OF BRIAN (2) (P)	sample from the film
1841 ANTI LEMMIN' DEMO (2) (NP) = for Lem	mings fans with 2 meg
	Pink Floyd six disker!
1856 BETTY BOO ANIM / SLIDESHOW (P)	doing the Amiga
1885 ROBOCOP ANIMATION * (P)	digitised from the film
	rb music and graphics
1902 VIRTUAL WORLD * (NP)	3D filled vector demo
1943 WINDSURFER ANIMATION (2) (P) *	very good
1947 MR POTATO HEAD (P)*	funny cartoon antics
1948 MR POTATO HEAD CHIPS ARE UP! (P)*	more adventures from the TV adverts
1956 CREATURE COMFORTS DEMO (NP)	beautiful ray-tracing
1982 3D PINBALL ANIMATION * (P)	Deautiful ray-tracing

AMIGA A500 PLUS

certain software will not work on the new Amiga. We are compiling a list of compatible titles, but this will take some time to complete. In the meantime, problems can only be checked as they occur.

USEFUL UTILITIES

I	81	UEDIT W/PROCESSOR (NP)	1545	SPECTRAPAINT V3.0
l	119	AMIGA MCAD (P)	1550	FLEXY-BASE V2.0 (P)
l	410	DPAINT CARTOON BRUSHES	1569	LANGUAGE TUTOR (NP)
l	442	DPAINT FONTS DISKS (4)(P)	1808	DATABASE MASTER 2.0 (NP)
l	458	HAM RADIO UTILITIES (5) (NP)	1629	SPECTRUM EMULATOR(NP)
ı	571	JAZZBENCH (NP)	1663	DYNAMITE BRUSH FONTS (P)
l	580	DOPE INTRO MAKER (NP)	1858	202 UTILITIES (NP)
ı	591	BUSINESS CARD MAKER (P)	1878	TEXTPLUS WORD PROC. (P)
l	632	MSH (MESSYDOS) (NP)	1880	DCOPY & UTILITIES (P)
l	642	C MANUAL	1884	EQUINOX INTRO WRITER*(NF
l	661	PROGRAMMING DISK 1 (NP)	1886	MED V3.10 (P)
l	682	SOUND APPS. (2) (NP)	1893	DICE V2.08A (NP)
l	684	VIDEO APPLICATIONS (2) (P)	1896	DESK BENCH (3) (NP)
	901	THE COMMS DISK (NP)	1906	PAGESETTER CLIP ART (8) (P
	1022	AMOS UPDATE 1.32 (P)		SLIDESHOW CONSTRUC. (NP)
	1095	DATABASE WORKSHOP(2)(P)	1942	MASTER VIRUS KILLER 2.2(P
	1097	DPAINT CLIP ART (2)(P)		KING JAMES BIBLE (3) (P)
	1099	VIDEO GRAPHICS (4)	1954	CELTICS DEMO MAKER(NP)
	1117	GENEAOLOGY * (P)	1960	RSI DEMO MAKER (ENG.) (NP.
	1228	ST EMULATOR (GERM.) (NP)	1961	RSI DM UTILITIES/HELP (NP)
	1234	TETRA-COPY (P)	1982	TSB 3D VECTOR DESIGN. (NP
ı	1273	C-LIGHT (P)	1987	QUICKBENCH *(NP)
ı	1450	NEW SUPERKILLERS (P)	1990	NIGHTFLYERS UTILS. IV(NP)
ı	1451	ELECTROCAD V1.4 DEMO (P)		TURBO IMPLODER V4.0 (P)
1	1452	AMIBASE (P)		DRAW MAP V2.3D (P)
1	1536	NORTH C (PACKED) (NP)		VECTOR BALL EDITOR * (NP)
١	1537	NORTH C (UNPACKED) (2) (NP)	2156	CODERS UTILITY DISK (P)

MUSIC DISKS

J M JARRE - DEFINITIVE (P)
CD PLAYER DEMO * (P)
FLASHI - QUEEN (2) (P)
TECHNOTRONIC REMIX (P)
CRUSADERS BACTERIA (P)
S/TRACKER JUKEBOX (NP)
SCOOPEX BEAST SONIX(NP)
DIGITAL CONCERT VI(NP)
CRUSADERS : GENESIS(NP)
DEPECHE MODE MUSIC (P)
ART OF MED MUSIC DISK
SEAL CRAZY REMIX * (NP)
SPACED OUT VOLUME 1
SPACED OUT VOLUME 2 (P)
I THINK WE'RE ALONE (P)
EVERYBODY DANCE NOW(P)
DOING THE DO(P)
AMAZING TUNES 2 (3) *(NP)
CATS SING KYLIE! (NP)
SAMPLE SENSATIONS * (NP)

617 NEIGHBOURS SLIDESHOW 725 DIGGY PIGGIES (2) (NP) MADONNA SLIDESHOW (P) 814 VIZ SLIDESHOW (P) CREEPSHOW (P) 891 MADONNA S/SHOW 2 (2) *(NP) GOREZONE SASHOW (X) (P) 1051 TOTAL RECALL S/SHOW(NP) 1085 COMIC SLIDESHOW (X)(NP) 1103 SPORTS ILLUST. GIRLS (P) 1263 RICHTER S/SHOW (2)(2D)(P) 1277 DIVINE VISIONS (2) *(NP) 1279 FORGOTTEN REALMS '90 (P) 1708 INVISIBLE WORLD (P) 1719 YABBA DABBA CARTOONS (P) 1781 REFLECTIONS (NP) 1835 NIGHTBREED SLIDESHOW (P) 1876 REFLECTIONS 6 (P) 1901 LEEDS UNITED S/SHOW (P) 1919 DEBBIE HARRY (2) (2D) * (NP) TERMINATOR S/SHOW(NP) 1964 ALIENS SUDESHOW (NP) 1991 AQUARIUS IMAGES (P)

SLIDESHOWS

282 FORGOTTEN REALMS (P)

BLANK DISKS Please call for latest prices!

2008 MOVE ANY MOUNTAIN * (P)

2059 VIVALDI 4 SEASONS (2) ° (P)

2159 CHARLY (P) 2160 WHAT CAN U DO FOR ME?(P)

DISK BOXES

10 capacity	99p
40 capacity	£4.99
80 capacity	£6.99
100 capacity	£7.99

512k MEMORY **UPGRADES (NP)** Non clock £27.50 With clock £31.50

A500 PLUS 1 MEG UPGRADES **NOW IN STOCK!** Takes A500 Plus to 2 Meg! £54.99

ACCESSORIES

ROMBO VIDI-AMIGA £149.00
MASTERSOUND SAMPLER £32.99
MIDI INTERFACE INC.LEADS . £14.99
KEYBOARD COVER £2.99
PRINTER COVER £4.99
Mouse Mat £2.99
2 PIECE PRINTER STAND £4.99
PRINTER CABLE £6.99
MODULATOR/DISK DRIVE
EXTENSION CABLE £12.99
ACTION REPLAY III £56.99
NAKSHA MOUSE £26.99
POCTEC SUM DISK DRIVE £59.99
CUMANA DISK DRIVE £59.99
1000 DISK LABELS £12.99
STEREO AUDIO LEADS £3.99
DISK DRIVE CLEANING KIT £1.99

We stock Deja Vu

Licenceware Full details on request

HOW TO ORDER

Please send cheque / p.o. payable to "Crazy Joe's" to : CRAZY JOE'S DEPT. AS 145 EFFINGHAM STREET ROTHERHAM S. YORKSHIRE S65 1BL

CREDIT CARD ORDERS (0709) 829286 **FAX YOUR ORDER ON** (0709) 878308

> **DISK PRICES** 1 - 9 disks £1.25 each 10 or more 99p each

POSTAGE

INCLUDED IN PRICE IN UK EUROPE, EIRE . . . ADD £2.50 REST OF WORLD . . ADD £4.00 **OVERSEAS ORDERS** SENT AIR MAIL PAYMENT IN STERLING PLEASEI

SEND A STAMPED ADDRESSED **ENVELOPE FOR OUR** FREE LIST! LOADS OF TITLES TO CHOOSE FROM! CATALOGUE ON DISK 60p

KEY TO SYMBOLS USED

(2) = NUMBER OF DISKS * = 1 MEG, ** = 2 MEG, ETC. (2D) = 2 DRIVES (X) = ADULTS ONLY (P) = A500 PLUS COMPATIBLE (NP) = NOT A500 PLUS COMPATIBLE

P.D. PACKS

GAMES PACK 1

(SOME 1 MEG - NOT A500+) 37 TITLES INCLUDING INVADERS, TETRIS, ASTEROIDS, MISSILE COMMAND, AND MANY MORE! 8 DISK SET ONLY £7.95!

GAMES PACK 2

(1 MEG ONLY - NOT A500+) BALLOONACY, CROSSFIRE, TWINTRIS, WIZZY'S QUEST, ARCADIA

5 DISK SET ONLY £4.95!

GAMES PACK 3

(ANY AMIGA - A500+ COMPATIBLE) DRAGON CAVE, DRIPI, ZEUS, MEGABALL, AIR ACE II 5 DISK SET ONLY £4.95!

GAMES PACK 4

(NOT A500+ COMPATIBLE) CARD & BOARD GAMES, SHAPES, FRANTIC FREDDIE, SERENE II, MENTAL IMAGE GAMES 5 DISK SET ONLY £4.95!

Fishing for Compliments

"There's loads of PD and shareware available for the Amiga - it's my job to find the best available."

Ian Wrigley

his month, I'm mainly looking at programs available on recent Fred Fish disks. So rather than giving a 'value for money', I rate the individual program. You'll see from the table, which is on page 165, exactly which disks the programs are on - sometimes more than one reviewed program is from

If you have access to a modem, many of the programs are available from bulletin boards such as CIX; if you don't, then the easiest way to get hold of the latest version of a program is to buy the Fish disk in

Often PD houses take the programs from the Fish disks and collect them into sets - for example, programmers' utilities, or 'business productivity packs' or whatever. However, it takes a little while for updates of programs to get to these collections, so your surest way of

Ian Wrigley goes in search of more perfect PD, superb shareware... and fish?

File Name File*	Go!	df8:	df1:	df2:	A	bout
Device dff:	QUIT	uio.	B11.			
Status : Search Complete, 5 files	found.	sys:	dh0:	dh1:	- 40	ntinue
Path/Name			Size	D	ate	Time
AmigaLibDisk531:FileSearch.info			624	26-	98-91	17:56:43
AmigaLibDisk531:FileSearch/FileSea	rch.info		234	26-	98-91	17:56:48
AmigaLibDisk531:FileSearch/FileSea	rch.doc.i	nfo	734	26-	08-91	17:56:49
AmigaLibDisk531:FileSearch/FileSea	rch.doc		2342	26-	08-91	17:56:56
AmigaLibDisk531:FileSearch/FileSea	rch		29732	26-	08-91	17:57:07

If you can never find the file you've been looking for, Filesearch may be the answer to all your problems. Be warned though - it's not exactly the fastest program in the world...

making sure that you have the latest version is to buy the Fish disk.

All the Fish disks mentioned this month were supplied by Unique Computing, which claims to be one of the most up-to-date sources of Fish disks in this country.

in place when the requester appears) and for the device to search - the program defaults to dh0: when launched, but there are buttons for a number of frequentlyused devices. Hitting the 'GO!' button sends the program off to search for files - and that's where the only problem appears. It's sloooow. OK, not as slow as searching through a 52Mb hard disk 'by hand', but even so you could take a few turns around the room before the program comes up with the goods.

Another criticism is that after Filesearch has found eight files which match the search criteria, it pauses and waits for you to hit the 'continue' button before it finds the next eight - wiping the first eight from the screen as it does so. What's wrong with the system found on a number of other computers, like the Mac, where the files are listed in a scrolling window which can be perused at leisure?

Still, beggars can't be choosers, and Filesearch does perform a function which is sorely missing from the Amiga.

Program rating6/10

FORMAT

Fish disk 535

Format 1.1 is a public domain utility written by Olaf 'Olsen' Barthel to replace the standard Workbench 2.x

BEGINNERS

What are PD and

shareware?

PD stands for public domain. and is a term used to describe software which - quite simply you don't have to pay for. It's

The only money you'll need to pay is to a 'PD house' which duplicates the disks and sends them to you.

Shareware is similar. except that if you like a program you are asked to send the author a fee for using it normally around \$15-\$25.

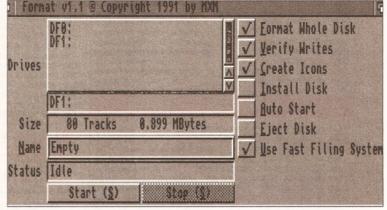
It's a sort of 'try before you buy' scheme. If you don't like the program, you just delete it and you don't have to pay the author anything at all.

BEGINNERS BEGINNERS START HERE

So where exactly can I

get hold of this stuff?

PD and shareware is known as 'freely distributable software' so if your mate's got a PD or shareware program that you like, you can just take a copy of his. Don't forget to send the author his fee if it's shareware, though. You can also get freely distributable software from 'PD houses', which make a small charge for duplicating disks. There's a list at the end of this article, and loads of adverts dotted about the magazine. Finally, if you've got a modem you'll find lots of PD and shareware on bulletin boards. And it won't cost you a penny to obtain (other than your phone bill, of course).



For those not happy with the Shell, this replacement for Commodore's 'format" command enables you to do everything from the Workbench. Format produces a requester which lists all mounted devices with handy check boxes

FILESEARCH

Fish disk 531

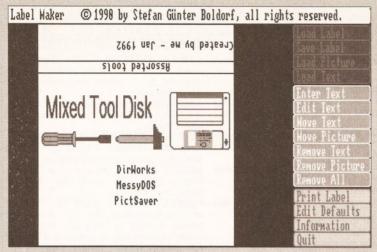
This program, written by Matthew Crowd, is public domain. It enables a user to search any mounted volume - ram:, rad:, df0:, dh1: or whatever - for a specified filename. Although Amiga wildcards are not supported, the MS-DOS '*' wildcard is ('*' is the equivalent of '#?' on the Amiga).

Filesearch can be launched from the Shell or directly from the Workbench, and presents a simple requester which asks for the filename (a '*' wildcard is already

'format' command.

In the (extremely sparse) documentation he treats it as almost not worth talking about, but in fact it will be extremely useful to those Amiga users who aren't really too happy just typing 'format' from the Shell prompt, or for those who want access to a fully-featured disk formatting command from the Workbench (it can be accessed either way).

Running the program produces a requester which provides a list of all mounted devices, and a number of check-boxes for such



If your floppy disks are covered with crossed-out scrawl, LabelMaker could be the program you need to eliminate scruffy unreadable labels

Filer V2.05 CHIP:1387952 FAST:0 09-Jan-92 21:58:27 0 bytes in 1 file(s) Expansion Fonts ibs lonitors refs Refresh CD / Pattern All 41 1-CD / Pattern All Copy MakeDir Tupe Edit Info MakeLink Format Relabel Lade IFF Extract Search List

Filer - yet another file management utility, but the screen layout is neat and uncluttered, making this one of the easiest to use

things as whether to use the FFS (fast filing system), whether to verify writes, whether to create icons etc.

These check-boxes can be activated either by clicking on them or just pressing a key on the keyboard corresponding to the first letter of the description. Give the disk a name (which defaults to 'empty') and you're ready to go.

Format is an extremely useful command - unless you're a die-hard CLI user, I recommend that you replace the format command on your Workbench disk working copy with this one immediately. It can even be made resident, if you so wish

Program rating9/10

POWERSNAP 1.1

Fish disk 542

Nico Francois' freeware PowerSnap utility gives Amiga users full 'copy and paste' functionality in all programs. It can be invoked from the Shell or from the Workbench, and supports a huge number of different options.

After installing the program (you


"Term's a giftware program by Olaf Barthel - which means if you like it you send a gift."

can either use the installation routine supplied or just double-click on the program's icon to try it out), holding down the left [Alt] key and clicking the left mouse button will mark the position at which to start copying text. Drag the cursor to the end position and the selected text will be highlighted.

To paste, you just move the cursor to the appropriate position Fred Fish is an American who seems to spend all of his time collecting Amiga PD and shareware. Since its beginnings in 1985, the Fred Fish collection, as it's known, has grown to 580 or so disks of programs and utilities - that is, there were 580 disks available when this column was put together; by the time you read it there will doubtless be 20 or 30 more, Indeed, as

the Amiga hecomes more and more popular. so the rate of production of Fish disks increases.

ho on ear is Fred Fish



If you've got a Fred Fish disk in your collection you'll be able to recognise it immediately because all these disks have a standard appearance

Since disk 421, Fish disks have been created on an Amiga running Workbench 2.0, and indeed many of the new programs being distributed now require Workbench 2.0 to run. Of course that doesn't leave Workbench 1.3 owners out in the cold, though - many of the programs on the disks will still run on older machines. However, since machines sold in the States have been supplied with Workbench 2.0 for some time, and since Commodore has now dropped the A500 in favour of the A500 Plus, it is a fact of life that more and more programs will require the new operating system in the future. You should find that, wherever possible, I've noted whether the program will work with Workbench 1.3 machines. They have all been tested on an A500 Plus, running Workbench 2.04

Unlike some PD distributors, Fred makes sure that his disks have a consistent look to them, so you don't have to waste time working out how to read the doc files or whatever. There is a standard line of icons containing information such as the contents of the disk, where to contact Fred and so on, and all documentation is set up to use the MuchMore text reader, which is included on each disk. The disks don't self-boot - you need to load Workbench to access them - but they include utilities like LHarc if it's necessary to use a program, so they're fairly self-contained.

and either hit [Alt]-T or press [Alt] and the right mouse button. The text is then copied into place. This copying isn't always instantaneous - it depends on the amount of text you've copied and the font that the text is in - but it's far faster than even the best touch-typist could manage.

PowerSnap has numerous 'switches' which make the program perform differently; these can either be entered in the normal way following the program's name if you are running it from the Shell, or by adding tooltypes from the icon's 'Info' window if you are running it from the Workbench. These include selecting what key should be pressed in conjunction with the mouse button for copying and pasting, adding text before and after the selection is pasted, and removing all carriage return characters, so that the pasted text is run on to one line.

PowerSnap recognises all Amiga fonts, including scalable fonts in Workbench 2.0, and fully supports clipboard.device, so you'll be able to paste into programs which support that either by using PowerSnap or the program's own Paste command.

The program is compatible with Workbench 1.2, 1.3 and 2.0, and is highly recommended - it's another that I will be installing and using all the time.

Program rating8/10

POWERPACKER UTILITIES

Fish disk 542

Fish disk 542 contains routines which support Nico Francois' PowerPacker program, which is used to crunch files. PPMore is the main program - it allows you to read ASCII files and files which have been crunched with PowerPacker.

Running it (from Shell or Workbench) produces a requester

continued on page 161



A500 AND A500 PLUS SOFTWA

AUTHORISED DISTRIBUTORS OF NEWSFLASH, DEJA-VU & POLLYSOFT LICENSEWARE ALL DISKS CHECKED AND GUARANTEED VIRUS FREE

THE COMPLETE FISH **COLLECTION 1 to 580 ALL MAS-**TERS ARE ORIGINALS DIRECTLY FROM FRED FISH IN ARIZONA

FF-563 BBASE II V5.0: a simple database program using an intuition interface. Sorts and searches for information. Limited to 9 fields in each record, features include fast sorting, search in any field, and best of all it is really easy to use.

FF-564 DISKEY V2.1: a sector oriented disk monitor with lots of useful features like disassemble. user friendly ASCII and HEX editing facility and extensive search options. Useful for salvaging data from damaged disks or learning about the Amiga's inner workings.

FF-568 CALORIEBASE V1.1: a program designed to provide a calorific and fat count for recipes that do not provide this information. It can also quickly give the calories for a specific food or total the calories you consume

throughout the day.

FF-571 SYSINFO V2.53: a program which reports interesting information about the configuration of your machine including chip versions

and some speed comparisons.

FF-572 MULTIPLOT XLNc: An intuitive data plotting program featuring flexible input options, arbitrary text addition, automatic scaling, zoom and slide with clipping at boundaries, a range of output file formats and publication, quality printed ouput. Workbench printers are supported via transparent use of the PLT; device. Postscript and HP laserjet are directly supported.

FF-573 Multiplayer V1.11a: music player program that plays Soundtracker/Noisetracker modules MED modules and over 15 other types. Contains a single control panel and allows creating "programs" to play a list of modules in sequence or random order. Plays modules at correct speed regardless of video mode (NTSC PAL) works well with Dos 1.3 and 2.0

machines

FF-574 NEWZAP V3.3: a third generation file, sector editing utility from the author of filezap.

Displays and edits full 512 byte sectors via 106 character wide internal font. Includes a search feature to find specific strings or hex digits forwards or backwards. User customizable with new printing feature added. Plus compatible.

FF-575 AMIGATONTSC: Patches graphics library so it will think you have an NTSC Amiga. Custom windows open in the mode selected. AMIGATOPAL also included.

FF-576 TERM II V1.1: a telecomunications program with some nice features, including an ARexx port, external process communications, XPR support, programmable function postscript downloading to laser printer, phone book, programmable panel buttons, public screen support etc documentation in English and French. Requires Dos 2.0.
FF-577 TURBOQUANTUM: A SCSI bit twiddler

program that will set or clear the "disable disconnection" bit in a quantum drive's control parameters. Can result in a large perfomance

boost on some systems.

FF-578 SPICE3 V3e2: A circuit analysis program -This version was written in C and includes dynamically allocated memory, interactive post processing and graphical plots. Requires a minimum of 1 meg.

FF-579 BINTOHUNK: A utility to convert a raw data file (text, bitmapped graphic etc) into an Amiga hunk format object file that can be

linked using Blink.

FF-580 WORLDDATABANK V2.2: using a database of co-ordinates compiled by the CIA and made available under the freedom of information act, this program plots world maps in cylindrical or spherical projections with vari-ous degrees of magnification. Includes the largest available data file for detailed mapping of even small sections of the globe. Disk includes source code.

THE FRED FISH BOOK.

A fully descriptive book with 128 pages along with a full sorted index. Covers disks 1 to 560 only £4.99

ALL DISKS LISTED IN THIS COLUMN ARE 500 & 500+ COMPATIBLE **DEJA-VU LICENSEWARE** £3.50 PER DISK INCLUSIVE

LPD-001 COLOURING BOOK: A nice colouring in program with several nursery rhyme pictures. An excellent program for young children.

THINGAMAJIG: Kiddies jigsaw type LPD-004

program with 24 pictures to choose from and a difficulty level. 1 meg. LPD-008 WORK AND PLAY: 3 educational programs for kids. Click Clock, Fun Times Tables and Lets Go Shopping. 1

LPD-010 THE WORD FACTORY: A neat

spelling game for the kids. 1 meg
ARC ANGELS SHAPES: Fun for the LPD-015 kids. Build colourful pictures from prede-

fined shapes. 1 meg.

LC10 FONTS: Down load more fonts to LPD-022 your Star LC10 or LC200 printer. Also a utility to help create your own fonts for these printers

BIG TOP FUN: A top quality educational LPD-029 program, three games based on circus acts.

MAĞIC FOREST II: Version 1 was LPD-039 given away free with Amos. This program is far superior and continues the story set

by version 1. 1 meg.

RESCUE: A 3D adventure in which you LPD-041 must solve a murder. You can click on objects and examine them for clues etc. Excellent game.

LPD-052 LC24/200 FONTS: Down load more fonts to your 24 pin printer. This program is compatible with most 24 pin printers.

LPD-057 KIDDIES CLIP ART: Lots of good quality clip art designed with children in mind. Can be used in your favourite graphics package

POWER PLANNER & DIARY
CHECKER: A database in which you can store telephone numbers and addresses LPD-065

etc also a diary to help keep track of appointments.

CYADONIA (CYAD II): The follow up LPD-067 to Cyad with improved graphics and even more devious puzzles. Very addictive.

POLLYSOFT LICENSEWARE £3.00 PER DISK INCLUSIVE

SPACE BLOB: Multi level game where you collect all the glowing items but avoid the beasties like the plague.

PS-003 Q-BOID: A nice variation on the tetris theme good fun and very addictive.

SUBCULTURE: A shoot em up similar to PS-005 R-Type with extra large creatures at the end of each level.

DIZZY LIZZY'S DASH: A boulder dash PS-007 type game with large graphics.

DIZZY LIZZY'S EDUCATIONAL 1:

PS-008 Four games to make learning fun.
DIZZY LIZZY'S EDUCATIONAL 2: PS-009

Three games to continue the theme that learning

PS-011 TRON: A two player variation of the light

cycles game.
BOUNTY BOBS HIGH NOON: Playing PS-013 the part of Lucky Luke you have to capture 20 bad guys dead or alive. 1 meg.

CLASSROOM MATHS: A selection of PS-014 Mathematical games so your kids can learn and play at the same time.

PS-015 CRYSTAL CAVERNS: A follow up to space blob with more levels and oh no more monsters.

FLETCHER FONTS DISKS

each disk is full of various fonts ideal for a paint program or video titling only £15 per pack Inc.

FF-P1 FLETCHER COLOUR PACK (1) 6 disks FF-P2 FLETCHER COLOUR PACK (2) 6 disks FF-P3 FLETCHER COLOUR PACK (3) 6 disks FF-P4 FLETCHER COLOUR PACK (4) 6 disks FF-PA FLETCHER MONO PACK (1) 6 disks FF-PB FLETCHER MONO PACK (2) 6 disks

ALL DISKS LISTED IN THIS COLUMN ARE 500 & 500+ COMPATIBLE

UT-014 AMIGA SYSTEMS TEST: Tests keyboard, mouse, disk drive, memory - both chip and fast - screen resolutions, clock, sprites and more.

AMIBASE V3.76: An easy to use database. UT-016 IIT-018 D-COPY: Disk copier up to 82 tracks and nibble modes.

VISICALC V3.0: A spread sheet program. UT-041 M-CADD: Computer aided design program UT-044 with lots of drawing tools and load/save feature.

AGENE V1.3: A database designed for keeping track of the family tree. Register

births, marriages etc.

COMPATIBLE C MANUAL V2.0: 4 UT-064 disks each one about 98% full. A must for anyone wanting to learn C. Executable examples along with the source code to take you through screens, gadgets, windows etc. On disk documentation shows how to use a compiler, how to link code etc a very useful tutorial

BANK'N V1.5: An excellent utility for keeping track of your bank account, produces reports on income and expenditure so UT-072 you can see where the money is going. Handles multiple accounts.

UT-174 TEXT ENGINE & AZSPELL: A very nice

wordprocessor along with a spell checker.

AMIGAZER & STARCHART: If you UT-094 want to know what's up there then these programs will help.

PRINT STUDIO: Will print text with differ-UT-108 ent options. Will also print/save screens & windows or parts of, alter colour palette etc.

UT-110 MED V3.1: 2 Disks: the ever popular music program along with some examples. (500 & 500+)

UT-116 CLIP IT Vol 1: 5 disks various clip art

CLIP IT Vol 2: 5 disks various clip art UT-121 UT-126 CLIP IT Vol 3: 5 disks various clip art

CLIP IT Vol 4: 5 disks various clip art UT-131 CLIP IT Vol 5: 5 disks Christmas clip art UT-175

UT-180 CLIP IT Vol 6: 5 disks monsters clip art

UT-139 DRAWMAP V2.30D: An upgrade of the excellent map drawing utility.

UT-142 MESSY-SID: Converts data files from Amiga Dos to MSDos and visa versa.

NCOMM V1.9: 2 Disks. This is one of the

UT-144 best communication packages available for the Amiga.

BOOT X V4.1: (500 only) read next entry. BOOT X V4.1: (500+ only) An excellent UT-151 UT-152 (probably the best) and easy to use virus killer for the Amiga. Also on this disk is LVD which works alongside Boot X to give

even more protection. LABEL MAKER: Brilliant. Allows you to

UT-185 create and print full 3.5" disk labels with graphics and in colour too. Nothing is static you can move text and graphics around at will. Full load and save features.

UT-186 FREEPAINT: An excellent paint program with loads of features: create, load, save, print pictures, create, save and load brushes, add text, spray paint, fill, etc etc.

ALL CHEQUES, BANKERS ORDERS PAYABLE IN POUNDS STERLING TO UNIQUE COMPUTING AND DRAWN ON A BANK IN THE U.K.

2 DISK CATALOGUE £2.00 OR £1.00 WITH ORDER 1-4 Disks £2.00 per Disk

5-9 Disks £1.75 per Disk 10+ Disks £1.50 per Disk

MINIUMUM FOREIGN ORDER 6 disks EUROPEAN PLEASE ADD 50p per disk REST OF THE WORLD ADD £1.00 per disk

Above prices apply to P.D. & Shareware only. Licenseware is as quoted. All prices include postage and packing. Please send orders to:

UNIQUE COMPUTING Dept A/S 114 Salters Road, Gosforth Newcastle upon Tyne NE3 3UP, England

Telephone or Fax 091 2847976



The range of PD software is

bewildering. That's where

Public Domain World comes

in, helping you to make your

choice between the good, the

becoming increasingly

continued from page 159

which provides a directory listing from which you can select the file to read. A program that every user should have.

The other utilities extend the usefulness of *PowerPacker* (which is available as shareware up to version 2.3b, or as a commercial program from version 3.0 upwards). For example, *PowerPacker Patcher* makes *PowerPacker* files act as if they were 'normal'. For instance, if you crunched all your .info files with *PowerPacker* you would save space on your disk, but the icons would act perfectly normally.

PowerPacker Patcher also lets other programs like text editors and IFF file viewers access crunched files directly. PowerPacker LoadSeg does the same with fonts, libraries and devices (note that an update to this program is on Fish disk 569).

The *PowerPacker* utilities are well worth having, although it's rather a shame that the disk doesn't contain *PowerPacker* itself.

Programs' rating7/10

LABELMAKER 1.5

Fish disk 548

This freeware program, by Stefan G Boldorf, allows you to create and print 3.5" disk labels using any prayers – it takes too long to create each disk to be usable by a commercial organisation.

All things considered, Labelmaker creates nice, neat disk labels and should certainly smarten up the appearance of the average software collection. What better way to be neat and tidy?

Program rating6/10

needed to run the program. This is a superb way of working, and means that absolutely anyone can use the program (although the instructions could have been a little clearer).

ToolsDeamon is certain to find a place on my hard disk – now, instead of ferreting through a million drawers to get to my wordprocessor,

whicho

whichever text editor you prefer.

bad and the ugly.

Filer has a built-in text viewer, sound player and IFF viewer, but the text viewer can be overridden, so that selecting the 'Type' button launches PPMore, MuchMore or whatever, and the 'Edit' button can be set to launch your preferred editor. The program can be set to launch de-archiving programs (if you have them, that is) when the 'Extract' button is pressed.

Filer has a two-directory buffer built-in (although it can be disabled if required), so changing between a sub-directory and its parent is faster than in many such programs. It also supports hardlink and softlink.

The program is shareware, and some of the features of the demo version are disabled (although very few). The registration fee is \$20.

My only real complaint with Filer

JARGON BUSTING • JARGON BUSTING

File compression – This is a procedure whereby files are reduced in size, thus allowing more to be packed on a disk. To make the files usable, you must have a decompression utility – there are several around, with names like LHarc, Zoo and so on. The Chris Hames disk covered in the 'Every home should have one' box on page 162 contains a number of such utilities.

SID – SID is a file management program which has become incredibly popular due to its ease of use. It allows users to do things like display full directories of disks, copy files, rename them and so on without having to resort to the Shell or without having to cope with icon-filled screens.

TOOLSDEAMON 1.0


Fish disk 561

This freeware utility, written by the ubiquitous Nico Francois, allows you to run programs by selecting an item from the Tools menu of Workbench 2.0.

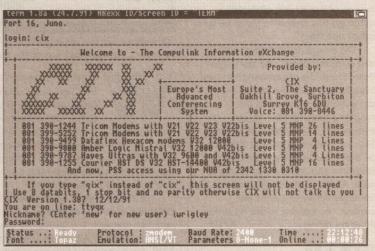
Installation is a simple matter of

comms program and the like I can just select their names from my Workbench Tools menu. Thanks, Nico!

Oh, and in case you're wondering, the word 'deamon' (or more often daemon) comes from the Unix world, where small programs which sit in the background and look



Just one of the programs on PD Soft's disk V479: here's the ultimate chess challenge, solve the puzzles within a given time limit ${\bf v}$



Term (see page 162) is an excellent 'giftware' comms package – it's almost worth upgrading to Workbench/Kickstart 2.x just for this!

printer supported by Preferences. It works with Workbench 1.2, 1.3 or 2.x and will even output coloured labels if your printer can cope with colour.

Graphics (in IFF format) can be imported, as can text (although the formatting commands which you'll have to add to a text file mean that it is easier to re-type the text directly into the program). Text and images can be moved around, text font can be changed and the words coloured.

However, this program isn't going to be the answer to a PD library's

running an installation program and copying a file into the WBStartup drawer of your startup disk. Then running the ToolsPrefs program allows you to define menu items and decide what Shell or Workbench commands should be executed when you select that item. But since this is not a particularly intuitive process for many, Nico has improved the interface by allowing the user to just drop a Workbench icon on to the running ToolsPrefs window. This will create a menu item named after the icon, and will generate a list of commands

after system housekeeping tasks are known as daemons. Just thought you'd like to know...

Program rating8/10

FILER

Fish disk 562

This is a shareware program by Matthias Scheler. It is similar in some ways to *SID*, although to my mind it's a little clearer and easy to use. It has a very 'Workbench 2.0' look – indeed, it requires Kickstart 2.0 to run. Configuration is either via a menu for simpler options, or via a text file which can be edited using

is that the instructions are formatted to be read by some *TeX* variant or other, which means that anyone viewing them with a normal text reader like *More* or *Filer's* own built-in viewer has to plough through loads of formatting information to get to the actual text.

Complaints aside, though, I would recommend that anyone who feels, as I do, slightly unhappy about using *SID* (I don't know, I've just never felt too keen on it) should check *Filer* out right now.

Program rating8/10

CHESS PROGRAMS AND UTILITIES

PD Soft disk 479

This disk contains a selection of programs by Australian international chess player Bill Jordan. The programs are freeware, but are only demonstration versions – the library of games, puzzles and so on is only limited. The full versions of the programs are available by sending payment to Bill in Australia.

There isn't actually a chess program on the disk; instead there are programs with numerous 'white to move, mate in two'-type puzzles for you to solve. You can, if you want, have a time limit within which

"If you've got a modem and an Amiga, get yourself a copy of Term and be prepared to junk whatever you're using."

you must make your decision. There is also a program which plays back some major games, with you required to select the correct move for one of the players each time (although this seems to me to be a rather odd idea).

TERM 1.8A Fish disk 534

Term is a 'giftware' program by Olaf Barthel – if you like it, he asks that you send him a gift. The program takes up the whole of Fish disk 534 and is, quite simply, the best shareware comms program that I've seen for the Amiga – it beats NComm into a cocked hat.

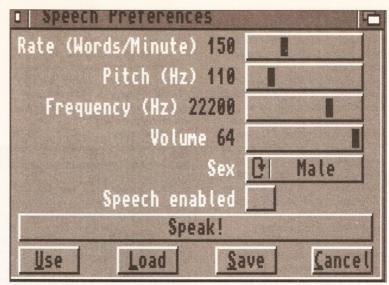
It's also the first written specifically for Workbench 2.x users – you must have Kickstart and Workbench 2.0 or above for it to work. And boy, does it work! I could go on all day listing its features; for instance, it supports ARexx, can be configured to use any Amiga screen mode, can have up to 40 macros defined, has an option for a spoken

narration of what's going on... and much more.


The program takes an interesting approach to file transfer: instead of having its transfer modes built-in, it comes with a number of 'xpr libraries' which must be installed in the libs: directory of the startup disk. This means that owners of floppy disk-only systems will have to create a cut-down Workbench disk so that there is room for the libraries to be installed: it's a bit of a tight squeeze, but it can be done.

The libraries are installed just by double-clicking on an icon – there's no need to manually copy them across. Libraries supplied included those for the x-modem, z-modem and Kermit protocols, which should cover any eventuality. However, the beauty of the system is that if

continued on page 163



lan's favourite this month – *Term* has got an endless list of features; it even enables you to have a spoken commentary



Dirworks – not the most intuitive file management program, but certainly one of the most powerful

ell, every home with an Amiga, anyway. The 'one' in question is a self-booting disk from George Thompson Services, called 'Chris Hames Utility Disk', which contains a great collection of utilities perfect for anyone who's just starting in the world of Amiga PD and shareware. None of them are particularly exciting in themselves, but the combination is one of the most useful I've seen in some time.

The main program on the disk is something called *DirWorks*, which is yet another *SID*-alike disk organiser cum file manager. The version on the disk is 1.12, which isn't the latest (1.43, which can be found on Fish disk 570), but its real saving grace is that it's tiny – only 29K, in fact. It is much less intuitive to use than *SID*, but its size and extra power makes up for this. Built in to *DirWork* are buttons which do things like de-ARC and de-ZOO files automatically. And this brings us to the other utilities on the disk. The buttons in *DirWorks* call the dearchiving utilities which are in the c: directory of the disk – so owners of two-floppy systems can boot from the Chris Hames disk, put their archived disk in df1: and dearchive the files with no disk swapping necessary.

All the buttons in DirWorks are, in fact, completely customisable – full instructions are included on how to do it – and that's what makes the program so powerful.

Other programs on the disk include:

• Fast Smooth Dirs 1.3: This utility patches into the Amiga's operating system and speeds up disk access. It also reduces the amount of grinding noise produced by the disk drive, since it cuts down jumps between tracks. Definitely worth installing in your startup-sequence.

Every home should have one

- VirusMemKill 27: Actually, this one's only of use to owners of older Amigas – those of us with Kickstart 2.0 can't use it, since it doesn't recognise the new operating system and immediately assumes that there's a virus in place.
- NoInfo: A program which stops applications creating .info files every time you save a document.

There are also numerous files in the c: directory, including *PowerPacker*, *LHarc*, *Zoo* and *Arc*, which are all file compression utilities, and *Most*, *PPMore* and *MuchMore*, all text-readers which can be used as a replacement for the standard *More* reader. Few of the utilities are the most up-to-date versions (although they are updated from time to time), but they all work fine.

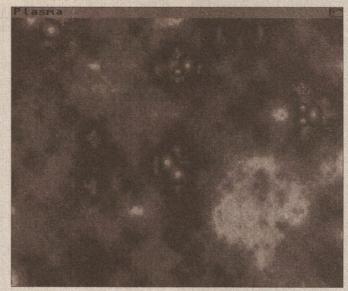
There is only one problem with the disk: the version we were supplied with had *DirWorks* configured so that it automatically checks for viruses in memory. While this is no problem for Kickstart 1.3 users, those of us with Kickstart 2.0 find that as soon as the program is loaded an orange screen appears, which warns of a possible (but non-existant) virus. Fortunately, this can be easily overcome: click the right mouse button a few times until the program's main screen appears, then go immediately to the menu and un-check the 'Periodic Virus Memory Check' option. Then save this newly-configured DW on top of the old one.

Hopefully, by the time you read this the disk will have been altered so that either a newer version of DirWorks is included, or at least the one present doesn't default to checking memory.

That minor gripe aside, the Chris Hames Utility Disk is a very useful collection of utilities that every Amiga should have, and is well worth purchasing.



According to Sysinfo, my Amiga is running exactly 1.04 times faster than a standard A500!



There had to be one didn't there - a fractal design that is! Plasma draws fast, attractive fractals

someone invents a new, faster transfer protocol, the main program doesn't have to be updated. Instead, all that is needed is a new library to be written. And the libraries are, of course, available to any other program which can use them.

The program has so many different preferences screens it's incredible: virtually anything can be configured, from the emulation mode through the screen mode to whether to have voice commentary or not. All the preferences are set via gadgets in windows, and the whole thing gives the impression of having been really well thought

Term is this month's favourite program for me: if you've got a modem and an Amiga with Kickstart 2.x, get yourself a copy of this program and be prepared to junk whatever you're currently using. Program rating10/10

QUICKIES

AWP

Fish disk 544

AWP stands for Animate Workbench Pointer, and is a program to do just that - it animates the hands on the Workbench 2.0 'busy' clock, revolving both the minute and hour hands at a user-definable speed. It's only invokable from the Shell, but it's worth putting on your startup disk just to amuse other Amiga owners! After all, it's only about 1.5K long.

Note that this program requires Workbench 2.x; if you have 1.3, SandGlass, by Dirk Remmelt, is on Fish disk 548 and will do a similar thing to the Workbench 1.3 'busy' pointer for you.

Program ratingEr...

PICTSAVER 2.0

Fish disk 543

This is a program which won't be useful to everyone, but people like me, who need to grab screens from Amiga programs and save them as IFF files will find it invaluable. Written by Preben Nielsen, it is installed by typing its name from the Shell or by double-clicking on its icon in the Workbench. After the program is installed, grabbing screens is simply a matter of holding down [Ctrl][Alt]-a: the screen is then saved with a name which can be determined by holding down [Ctrl][Alt][Help].

Sequential numbering of saved screens is supported, as is file compression.

Not only whole screens need be saved, though - you can save individual windows or select a specific rectangle of screen to save just by hitting the correct key combination. And you can choose to only save certain bitplanes to disk.

All in all, a very useful program if only to a fairly small number of people.

Program rating8/10

RMBSHIFT

Fish disk 547

This tiny program by Preben Nielsen takes only 174 bytes of memory when it's running. Its task is to allow multiple selection of icons without using the [Shift] key on the keyboard. Instead, the right mouse button performs as a Shift key.

If you have a three-button mouse, MMBShift on the same disk will let you use the middle mouse button instead of the Shift key.

RMBShift is one of those tiny utilities which you soon find you're using all the time. Just add it to your startup-sequence and see how you

Programs reviewed this issue

Chris Hames Utility Disk George Thompson Services A neat collection of utilities that every Amiga owner should have.

Filesearch

Fish disk 531

At last, a utility for finding files buried deep in your

Term

Fish disk 534

A Workbench 2.x-only comms program that beats the opposition hands-down.

Fish disk 535

A replacement for Commodore's disk formatting utility.

PowerSnap

Fish disk 542

Enables copying and pasting text in any application.

PowerPacker utilities

Fish disk 542

A suite of routines to maximise the power of PowerPacker.

PictSaver

Fish disk 543

A routine for grabbing portions of screens and saving as IFF files.

Fish disk 544

Makes the hands on the Workbench 2.0 'busy' clock revolve.

RMBShift

Fish disk 547

Allows you to use the right mouse button as a Shift key when selecting icons.

LabelMaker

Fish disk 548

A disk label creation tool.

Tools Deamon

Fish disk 561

Allows you to launch programs by selecting them from the Tools menu in Workbench 2.0.

Filer

Fish disk 562

A file management utility à la SID.

Sysinfo

Fish disk 571

Find out those vital details about your Amiga.

Fish disk 573

An extremely fast fractal drawing program.

Chess programs and utils PD Soft disk V479

Brush up on your chess with these tutorial programs.

PD PAYMENT

Is PD for free? Well PD is, but disks, postage and the wages of the men who sit at the machines all day aren't - so be prepared to pay from 99p to £2.50 per disk, although price can vary depending on where disks are bought and from whom. It may depend on how the disks are copied. Obviously if there's an office and a duping machine, then it costs money to run. In any case the only way to find out if it's good value is to spend the cash or read Amiga Shopper, of course.

struggle when you try to use an
Amiga that doesn't have it installed!

Program rating8/10

SYSINFO 2.53

Fish disk 571

I don't know why, but this program is incredibly popular with large numbers of Amiga users – especially the more teccy ones.

If you're interested in finding out how your Amiga's speed compares to another member of the Amiga family or to an IBM PC, or if you've a deep desire to know what memory address all your RAM resides at, this one's for you.

The program is also useful to refer to if you're sending in a query to *Amiga Shopper* – it will tell you virtually everything you need to know to fill in the Amiga Answers form.

Program rating7/10

PLASMA

Fish disk 573

Those of you who collect fractal generating programs might like to take a look at *Plasma*, by Roger Uzun. It creates plasma cloud fractals, which exhibit very smooth colour graduations.

Colours can be cycled, and the program draws the fractals remarkably quickly.

Hint: to quit the program, use [Amiga]-Q – the documentation, such as it is, doesn't bother telling you that.

Program rating6/10

MKSLENS

Fish disk 574

This program, written by Michael Sinz, produces a window which displays a magnified view of the area around the cursor. The magnification is adjustable from 1

to 16 times. Useful if your paint package doesn't provide a magnification facility – rather a waste of time otherwise.

Program rating5/10

THAT'S ALL, FOLKS

And that just about wraps it up for this month. If you've come across any good PD that you'd like reviewing (serious stuff, though – not demos or games), or if you just want to drop me a line, you can contact me by writing c/o Amiga Shopper, Future Publishing, 30 Monmouth Street, Bath BA1 2BW. On the other hand you can contact me by e-mail as 'iwrigley' on cix or 100016,320 on CompuServe.

Next time I'll be looking at what you can get in the way of PD and shareware wordprocessors, as well as presenting the usual round-up of all that's best in the world of freely distributable software.

OUSES

Amiga Mouse PD 182a High Street

Amiganuts United

169 Dale Valley Road Hollybrook Southampton SQ1 6QX

Akore Shareware

AMOS PD Library (also Deja Vu)

25 Park Road Wigan WN6 7AA © 0942 495261

Anglia PDL

Blitterchips

Cliffe House Primrose Street Keighley BD21 4NN © 0535 667469

CanDo PD Library

128 Portland Crescent Stanmore Middlesex HA7 1NA © 081-204 3954

CLS

PO Box 7
Bletchley
Milton Keynes
MK2 3YL

© 0908 640763

Crazy Joe's

145 Effingham Street Rotherham South Yorks S65 1BL \$\pi\$ 0709 829286

EdLik

Scotland Farm Stockwood Road Brislington Bristol BS4 5LU © 0272 723489

Electriciown

90 Notley Road Lowestoft Suffolk NR33 00G # 0502 566752

EMPDL

Essex Computer Systems

118 Middle Crockerford Basildon Essex SS16 4JA © 0268 553963

George Thompson Services

Cucumber Hall Farm, Cucumber Lane
Essendon
Herts AL9 6JB

20 0707 664 654

Goldstar Computers

PO Box 2
Tyldesley
Manchester M29 7BN
© 0942 895320

ICPUG

PO BOX 1309 London N3 2UT \$\infty\$ 081-346 0050

Kernow Software PD Library

51 Ennors Road Newquay, Cornwall

Lazerdisk

57 Adamthwaite Drive Blythe Bridge Stoke On Trent ST11 9HL

NBS

1 Chain Lane, Newport Isle Of Wight PO30 5QA

0983 529594

Office Choice (OC-PD)

PD Soft

1 Bryant Avenue Southend-On-Sea Essex SS1 2YD \$\infty\$ 0702 612259

Public Dominator

PO BOX 801 Bishop's Stortford Herts CM23 3TZ \$\infty\$ 0279 757692

Riverdene PDL

30a School Road Tilehurst Reading Berkshire RG3 5AN © 0734 452416

Scanner Disk Magazine

Telescan Computer Services Handsworth Road Blackpool FY5 1SB \$\infty\$ 0253 22296

Sector 16

Seventeen Bit Software

PO BOX 97 Wakefield West Yorks WF1 1XX © 0924 366982

Software Express

Softville

Unit 5, Stratfield Park Elettra Avenue, Waterlooville Hants PO7 7XN \$\infty\$ 0705 266509

Start Computer Systems

Barbican House
Bonnersfield
Sunderland SR6 0AA

© 091 564 1400

Unique Computers

114 Salters Road Gosforth Newcastle on Tyne NE3 3UP © 091-284 7976

Vally PD

PO BOX 15, Peterlee Co Durham SR8 1NZ © 091-587 1195

Virus Free PD

23 Elborough Road Moredon, Swindon Wilts SN2 2LS © 0793 512321

Workbench PD



102	DCopy - Superb disk copier
110	Ncomm V1.921 - Your modem's dream.
11	JRComm V1.02 - Ncomm alternative.
20	DPaint Fonts (4)
33	Iconmakers - Four icon making progs
41	C-Light* - Ray tracer
56	Intromaker - Design your own.
59	Superworkbench - WB replacement
162	Sid V1.06 - Excellent dir. util
87	MessyDos - For the PC
190	NorthC V1.3 (2) - C Compiler
192	C Tutorials (4) - Learn C
201	NoisePlayer V3 - Play modules
204	Soundtracker V4 (2) - Good as Med?
:07	Future Composer - Music Creator
208	Star Trekker Music Prog. V1.2
210	Med V3.11* - Excellent music maker
:11	Sound Applications (2) - Lots and
:23	QED text Editor - Good
:25	UEdit V2.6 - Superb text editor
:28	Analyticalc V25-03b - Spreadsheet
:29	Spread - Simple spreadsheet
130	Textplus V3.0EN - Wordprocessor
:37	Bit Tech Tools #1 - 203 utils!!!
:51	PowerPacker V2.3 - Prog. Cruncher
:52	Imploder V4 - Good cruncher
01	A-Ĝene V3.12* - Family trees
103	Anti-Virus Tool Kit
	CAMES
	THE RESIDENCE OF THE PARTY OF T

GAMES

Monopoly - Guess what?

Strategy Games - Five good games

Truckin On (2) *- 2 Player

Mech Flight - Excellent
Castle of Doom - Graphic Adv.

Holy Grail Adv' - Huge Text Adv.

Breakout Con. Set - Addictive

Dragon Cave - Beautiful fantasy.

Space Blitz - 4 Old classics

Return to Earth - Like Elite

Pipeline - Frustrating!!!

Star Trek - Final Frontier (2)

Zeus - Logie Teasers

Megaball' - Superb Breakout clone

Seven Tiles - Like Speedball

Frantic Freddie - Platform.

Master of the Town - Be a vandal!

Eternal Rome - Strategy game.

Llamatron - Minter Classic

Mind Games - Test your IQ

FRED FISH 290 - 560 TBAG 1 - 59

* denotes 1 megabyte required. (x) Figure in brackets denotes the No. of disks in set.

Please make payments payable to HyperQuick

	DEMOS
607	System Violation Demo - Superb
608	Fractal Flight Demo
610	Crionics: Total Destruction
616	Purple - One of the best
618	Vortex Megademo - Quite good
620	Red Sector Cebit Demo - Suuberb!
621	Pussy Innership
630	Ecstasy Demos* - Ten great demos
633	RAF Megademo (2) - Classic
636	Maximum Overdrive (2) - THE BEST?
637	Coma demo - Pop video
638	Total Confusion* - Very good
640	Red Sector Megademo (2)
644	Silents: Blues House (2)*
645	Simpsons Demo - Decay*
646	Drifters' Demo - Six of One

ANIMATIONS

Iraq Demo - Very Funny Gymnast Animation* - Classic
Basketball Demo*
Puggs in Space - Best anim around Tron Animation (2)* - Very long Franklin the Fly - Long & funny Mars Demo - Smooth animation 660 Juggette & Juggette the Revenge II* Juggler Demo II

Fillet the Fish - V. Funny
Steve Anims (5) - 31 anims
Batman Demo* - Schwartz Revenge Horror Show - Sick Gulf Conflict (2 meg reqd.) Pogo Anim (1.5 meg reqd.)
Amy vs. Walker* - Schwartz
The Education of Cool Cougar*
Shuttle Cook Anims* Sch

MUSIC

411	Crusaders: Bacteria - Excellent
415	Bomb the Bass - Not Bad
418	Depeche Mode - 8 D.M. tracks
438	Cave: Synthetic Power - 10 tunes
439	Crusaders: Sheet Music - 7 tunes
440	J.M.Jarre - Definitive
441	Taipan Music Demo (2) - Brilliant
445	Power of Love - Huey Lewis (2)
446	In a Silent Way - 11 tunes
447	Crusaders does Genesis
451	Art of Med - very long Med tunes
453	Reincarnation of Sgt. Pepper (2)*
454	Vivaldi: The Four Seasons (2)

Shuttle Cock Anim

Charges	
1 Disk	
2+ Diskseach	
Cat. Disk	£0.50
UK Postage	FREE
Europe Postage	

Per disk



NEURAL IMAGES PD DEPT AS2 4 Flint Walk HARTLEPOOL Cleveland TS26 OTE TEL: (0429) 263508



Per disk

THE FIRST PD LIBRARY TO GIVE AWAY FREE PD!

UTILITIES

DISK LABEL DESIGNER
RSI DEMOMAKER*
RSI DEMOMAKER*
RSI FONT EDITIOR
RSI BOB EDITOR
RSI BOB EDITOR
RSI VECTOR EDITOR
PACMAN COPIER
HOT UTILS*
BIT TECH TOOLS #1 (200+)*
SPECTRUM EMULATOR
SPECTRUM EMULATOR
SPECTRUM EMULATOR
AMATEUR RADIO DISK
MA B RAKKING HOR BACKING HOR BA R. BACKUP (HD BACKUP) RITE MASTER + IMAGE ED M.R. BACKUP, (HD BACKUP).
SPRITE MAGE ED
T.V. GRAPHICS II (2)
CLERK ACCOUNTS
STOS TO AMOS
BOOTBLOCK UTILS (2)
CROSSOOSS V4.02A
XWORD CREATOR
A. GENE V3.125*
AMIBASE V3.76
MESSYSID
CHEQUE BOOK PROGRAM
HOME APPLICATIONS (2)
MEGAPACKE
ICON MAGIC
JAZZBENCH
STARCHART
FORTH PROGRAMMING DISK
KING JAMES BIBLE (4)
TETRA COPIER
SPEEDBENCH
PENNYWISE ACCOUNTS
MEGA POKT (2)
DRAW MAP
GRAPHICS INTERCHANGE DRAW MAP GRAPHICS INTERCHANGE CELTIC DEMO CREATOR HEADLINE FONTS GHOSTWRITER* HOUSEHOLD INVENTORY FIX DISK FIX DISK SCROLL TEXT EDITOR FLETCHER FONT UTILS (2) AMIGA VENTURE CREATOR

DEMOS

FRANCE BY SILENTS VIC REEVES DEMO (2) ALCATRAZ MEGADEMO III THUNDERBIRDS MEGADEMO RAF MEGADEMO (2) PHENOMENA ENIGMA PHENOMENA ENIĞMA*
VIRTUAL WORLDS*
PSEUDO OPS MEGADEMO
CRIONICS NEVERWHERE
KOB MEGADEMO (2)
THE WALL (6) 2 DRIVES
GLOBAL TRASH BY SILENTS
VISION MEGADEMO
DARKNESS MEGADEMO II
FRAXION REVENGE
KEFRENS MEGADEMO (2)
BUJDBRAIN MEGADEMO (2)
BUJDBRAIN MEGADEMO (2)
BUJDBRAIN MEGADEMO (2)
ELUTRA ELVIRA SILENTS MEGADEMO

GAMES MASTER OF THE TOWN ATIC ATAC PAC MAN BATTLE PONG POREYE POPEYE GALACTIC FOOD FIGHT DOWNHILL SKIING PROPERTY MARKET IMPERIUM ROMANIUM SCUM HATERS
RAPHAEL'S REVENGE
MENTAL IMAGES GAMES #1
PSEUDO COP
LEGO TRIS LEGO TRIS
MEGABALL
OUIZ MASTER
T-RICHTER STAR TREK (2)
DYNAMITE DICK
ZEUS
SHAPES
SKATE TRIBE

ANIMATIONS

COYOTE STRIKES BACK VTOL CONTEST'
THE BOINGS'
MARS FLIGHT'
STAR TREK ANIMS
ANTI LEMINGS' (2)
REAL PINBALL'
HAPPY ANIMS
HORROR ANIMS
WALKER I'' (2)
AT THE MOVIES'
MAGICIAN II'
FLEET MANOEUVRES'

MUSIC

UTAH SAINTS REMIX MANIC RAVES MOVE ANY MOUNTAIN IT - WALKMAN MUSIC 808 STATE REMIX FLASH TEAM MUSIC ROGER RAMJET FOUR SEASONS (2) MUSIC DREAM 2
DEPECHE MODE REMIX
OP METALSTORM MUSIC
THE EQUALISER

SLIDESHOWS

NEW VIZ SLIDESHOW WENDY JAMES SLIDESHOW WENDY JAMES SLIDESH ALIEN BLIP MOVIE (2) TERMINATOR II (2) INVISIBLE WORLD NIGHTBREED S/SHOW DEMONS SLIDESHOW 3 WRESTLEMANIA V11 (2) BEVERLY HILLS 90210

EDUCATION

LEARN AND PLAY (2) TALKING COLOURING BOOK POWER LOGO GERMAN TUTOR

ALL ORDERS DESPATCHED THE SAME DAY WITH FREE NEWSLETTER

DENOTES 1 MEG. "DENOTES 2 MEG ETC
(#) DENOTES THE NUMBER OF DISKS
HUNDREDS MORE DISKS AVAILABLE!!!
TALOQUE DISK 759 INCLUDING FREE GAME &
FREE UPDATES WITH NEW ORDERS

MAKE CHEQUES/P.O'S PAYABLE TO: NEURAL IMAGES PD PLEASE ADD 50p P&P ORDERING LESS THAN 11 DISKS. ORDER 11 OR MORE AND GET A FREE DISK & FREE P&P

P.O. Box 144, Mexborough, South Yorkshire, S64 9SL Tel: (0709) 571748 9am - 9pm Mon-Sat

OVER 2200 PUBLIC DOMAIN DISKS TO CHOOSE FROM..

We carry the complete Fred Fish, T-BAG, Topik, Macro, Scope, N.Z.A.U.G., AMOS P.D., & Deja Vu Licenseware.

DISK PRICES

1-9....£1.25 each 10-19.....£1.10 each (+1 disk free) 20 or more...£1.00 each (+2 disks free)

Catalogue disk 50p Fish Lists on disk 50p

10 Blank disks	£4.50
10 Blanks + box	£5.50
50 Capacity disk box	£4.50
100 Canacity disk hoy	€7.50

Licenseware £3.50 each. £5.50 for a two disk set. All Licenseware is supplied with the official Deja Vu label, and a free single disk case.

Please make cheques/P.O's payable to Digitz

* ALL MAJOR CREDIT CARDS ACCEPTED *

No minimum order, same day despatch We pay the postage (UK)

European orders please add 20p per disk. Rest of world please add 50p per disk.

PD BUSINESS PACK

A500 Plus compatible. Includes a text editor, spell checker, databases, spread sheet, copier etc. 6 disks £6.00

GAMES PACK

A500 Plus compatible. Includes Air Ace 2, Tricky, Go-Moku, Nestor, Tiles, Ball, Sys and Euchre 5 disks £5.00

JUNIOR GAMES PACK

Includes Drip, Frog, Ladybug, Pac, Shark, Galactic Worm, Cat & Mouse &5 disks £5.00 Five In Line

HAM RADIO PACK

Full of Ham Radio utilities6 disks £6.00

UTILITIES

TEXTENGINE V3.....tidy text editor SID V1.6.....the best directory util AMIBASE V3.67.....very good database ELECTRO CADdesign your circuitsamiga cad program NOISEPLAYER V4..a great module player C MANUAL V2.00all you need for C MED V3.11.....new version music editor ANALYTICALCpowerful spreadsheet ICONMANIAicons & tool MESSYSID II.....handles PC files SUPER-DUPERa copier that knows INSANITY TOOLS......203 utilities IMPLODER V4good cruncher HAM RADIO UTILS..17 disks to choose from N-COMM V1.921..a very good comms disk OPTI UTILS 2......with diskmaster v3.2 PCQ PASCAL.....a pascal compiler M.V.K. V2.1virus killer ZEROVIRUS & BOOTX V4.30 ..good killers A64a c64 emulator ST EMULATORenglish version SPECTRUM EMULATORoh! memories TEXTPLUS 2.2Enice word processor ARP V1.3some useful commands

MUSIC

BRUNOS MUSIC BOX2 disks - amusing AMIGA DEUSgreat classical sounds MANIC RAVES...... 2 disks - good beat STAR TREK 2 disk comedy JOURNEY INTO SOUNDand so it is LOONY TUNES.....neat gfx & catchy beat VOGUE CD PLAYER...looks and sounds good VIVALDI2 disk classical BABY SITTIN BOOGIE .funny sampled song DON'T PANICgreat sounds from LSD FLASHING BYTESbrilliant

ANIMATIONS

THE LEMMINGS (1meg) .anim with a moral HOLIDAY ANIM (1meg).....in the pool NEWTREK (1meg)tidy starship flight PUGGS IN SPACEcute little alien TIRRENO (1meg).....good ray traced anim SHUTTLECOCK (1meg)very amusing TERMINAL (1meg)doctor help TRACKBALL (1meg) ...tidy ray traced anim THE BOINGS (1meg) .cute ray traced guys CONGAMAN (1meg)beat dem drums DOCTOR A (1meg)good sculpt anim THE DATING GAME (3meg) ... animal antics

GAMES

QUIK AND SILVA.....a real addictive game ESCAPE (1meg)great game tidy fgx BIP.....neat 2 player shoot out OPERATION DESERT STORM .shoot em up NADROJin d & d style ARCADIA.....good Amos breakout ETHOStidy text/gfx adventure CHINA SHOP (1meg)great fun MAHJONGnice fgx good game STAR TREK.....2 disk space voyage NO MANS LAND (1meg)2 player shoot out

SHAPES (1meg)addictive puzzle game MEGABALL.....a great game of breakout LAZER-ZONE.....arcade blast em! DUNGEON DELVER..2 disk arcade adventure HOLLYWOOD TRIVIAan interesting quiz CHESS PUZZLEuse those grey cells TILE TRAIL (1meg).....tidy puzzle game PIXIE KINGDOM2 disk arcade quest SEA LANCEstrategy at sea POM POM.....a very good blast em game TWINTRIStetris for two LIGHTS OUT..be a vandal & avoid the cops LLAMATRON.....a great jeff minter game PROJECT 1blast the enemy SEVEN TILESfuturistic football game TRICKYa tidy puzzle game BLIZZARDan arcade type space game JEOPARD (1meg)classic strategy game

SLIDE-SHOWS

WRESTLEMANIA......muscle filled 2 disker THE INVISIBLE WORLDvery interesting NAGELESQUEbrilliant artwork DEMONS IIIgreat music & pics HYPERDISK 1good pics and story AMEGA PARTY GRAPHICS...neat comp piccys APOLS DIGISHOWtidy digitised pics NEPTUNE PIX......2 disks of satellite pics

CDTV ATTACK......2 disks - great sounds GUARDIAN DRAGON..tidy gfx from Kefrens SKIZZO (1meg)entertaining 2 disker INFINITE DREAMScool demo PULLING THE TRIGGER (1meg)love this BEATLES DEMO (1meg)...unusual 2 disker REBELS MEGA II.....neat gfx PLASMUTEXthe greatest plasma DIGITAL INNOVATIONSnice one anarchy DECAYING PARADISE (1meg) .. great vectors

AMAGA

SPECIAL OFFER

Start programming with our special offers

AMOS

SAVE £14 AMOS is the best-selling version of BASIC for the Amiga. It offers powerful graphics commands and an easy-to-use editor, allowing you to create powerful programs simply. There are many AMOS programs in the public domain to learn from, plus our monthly column.

Only £35.95

AMOS COMPILER



For those occasions when AMOS simply isn't fast enough, the AMOS Compiler transforms your programs into speed fiends! Your existing AMOS programs will run without alteration at a considerably faster rate. Essential for serious work.

Only £21.95

DEVPAC 3

For achieving sheer speed on the Amiga, you need to use machine code. And there's no better way to generate it than using Hisoft's acclaimed Devpac 3 assembler. An absolutely vital utility for programmers everywhere.

Only £65.95



HISOFT PASCAL

Programmers have been anxiously waiting for this – Hisoft's version of the popular Pascal language. An extremely powerful language, it is easier to learn than C while offering many of the same facilities. An ideal choice when upgrading from BASIC

Only £89.95

SAVE E10

COMMAN SOUTHS SOUTHS SOUTHS SOUTH SO	1000 0001 1000 0000 10
Please send me the following programming products:	Name
AMOS (£35.95) \square AS012 Devpac 3 (£65.95) \square AS014 AMOS Compiler (£21.95) \square AS013 Hisoft Pascal (£89.95) \square AS105	Address
Total: £ Method of payment (please ring): Visa Mastercard Cheque PO Make all cheques payable to Future Publishing Ltd	Postcode
Card No: Exp date	Send to: Future Publishing, The Old Barn, Somerton, Somerset TA11 7BR

MEGA BLITZ!

THE ONE STOP SHOP FOR AMIGA PD SOFTWARE

PHONE 0782 208228 FAX 0782 281506

THE DISKS BELOW ARE ONLY A SMALL SELECTION FROM OUR VAST LIBRARY OF OVER 2000 DISKS

PDU 10 Word Processing+Databasing PDU 16 Air Tunnel Simulation PDU 31 Fish#143 RIM Database PDU 32 Fish#144 Analytic spreadsheet PDU 43 Fish#203 Assembler & C eg PDU 44 Fish#215 Mandelyroom V2.0 PDU 45 Fish#210 Scientific calculator PDU 46 Fish#213 Icons(300 in 8 colors) PDU 51 Fish#219 Astronomy program PDU 52 Fish#52 A-Z Text Editor PDU 60 Fish# 237 CLIprint PDU 70 Fish 193 Keymap Editor PDU 72 SID V1.06 The ultimate disk util. PDU 80 Fonts and Surfaces PDU 81 Disksalve 1.3 PDU 98 Celtics Demomaker PDU 99 Ham Radio utils(5 disks) PDU 101 Menu-Maker PDU 102 Label designer PDU 103 Icon-Maker PDU 104 Icon-Mania PDU 105 Crossword Creator PDU 118 Various CLI utils PDU 149 Icon Fun PDU 151 Fixdisk-disk repairer PDU 164 Games Music Creator PDU 168 Vaccine-Booster(Virus killer) PDU 169 QuickBase-Database PDU 185 ANC22 (Excellent utils) PDU 186 Falcon Bootblock Creator PDU 194 Pman Virus Killer

PDU 200 Virus Killer Pro V2.0

PDU 207 Perfect Sound V1.93

PDU 262 MED Modules

PDU 358 Tetracopy

PDU 257 Fish#349 MED V 3.00

PDU 318 Red sector demo maker

PDU 349 Master virus killer V 2.1

DEMOS

PDD 1 Anarchy Demo PDD 4 Deathstar Megademo(2 disks) PDD 7 Elvira Demo PDD 14 RAF Megademo(2 disks) PDD 16 Robocop Demo PDD 20 SAE Demo#25

PDD 21 SAE Demo#32 PDD 31 Anarchy"Ooh its obscene III" PDD 51 Hacktrick#1 Arsewipe PDD 52 Hacktrick#2Smashing day out

PDD 55 Kefrens Megademo 8(2 disks) PDD 62 Northstar Megademo#2

PDD 70 Rebels Megademo PDD 72 Red Sector Demodisk#4 PDD 73 SAE Demos#23 PDD 74 SAE Demos#36

PDD 75 Scoopex Demos PDD 76 Scoopex Megademo PDD 91 Trilogy Megademo#1 PDD 94 Vortex Megademo

PDD 96 Magnetic Fields Demo#36 PDD 97 Predators Megademo(2 disks) PDD 107 Budbrain I (2 disks)

PDD 115 Magnetic Fields Demo#40 PDD 116 Magnetic Fields Demo#41 PDD 130 Chubby Brown

PDD 131 Crionics Demo PDD 132 Giants Megademo(2 disks) PDD 134 Magnetic Fields Demo#45 PDD 145 SAF Demo#31

PDD 152 Flash"No Brain No Pain"(2) PDD 153 Billy Connally Demo(2 disks) PDD 160 Hacktrick"Rave-on

POSTAGE AND PACKING FREE ON ALL ORDERS OF 3 DISKS

OR MORE, UNDER 3 DISKS
PLEASE ADD \$1.00. UK MAINLAND ONLY
EUROPE ADD 25PPER DISK

REST OF WORLD ADD 50P PER DISK PLEASE NOTE

ALL OUR PUBLIC DOMAIN IS

SUPPLIED ON TOP QUALITY KAO BRANDED DISKETTES

PDD 177 Budbrain II PDD 179 Crionics Total Destruction

PDD 186 Flash Demos#2 PPD 209 Rutger Demodisk

PDD 212 Space Pack#32

BLIT - A - COPY MKII

THE ULTIMATE BACKUP UTILITY !!! BACKS UP ALL KNOWN SOFTWARE-EVEN THE ONES OTHERS WON'T THIS DEVICE IS PROBABLY THE MOST POWERFUL AVAILABLE COMPLETE HARDWARE AND SOFTWARE PACKAGE

ONLY 29.95
(THIS DEVICE REQUIRES AN EXTERNAL DISK DRIVE)

Budbrain 1 (2 disks)

Crionics "neverwhere"

Quartex "substance"

A great starter pack

£11-00

Budbrain 2

DISK PRICES

1-9....£1.50 10-19....£1.25 20+.....£1.00

Home Buisness Pack

Spreadsheet

Amiga Spell

Memo-pad

Inventory

Word Processor

Database etc.etc.

£10-00

This 8 disk pack contains:-

FREE CATALOGUE DISK PACK 2 PACK 1

PACK 3

Demo Pack (10 disk pack) Music Pack (10 disk pack) Vision music masters Crusaders "bacteria music" Scoopex mental hangover Crack music disk Jetset overload music disk Horizon "sleeping bag" Raf megamix 1 Palace "pulling the trigger" Flash digital concert 6 Flashing bytes "sweet songs one" A must for home accounts! Phenomena "interspace" Alcatraz "panic voices of energy" Decay "simpsons demo" Crusaders micro concert Archaos music disk £11-00

ANIMATION

PDA9 Knight Animation (1 meg) PDA 12 Agatron Star Trek Anims 2 PDA 13 Agatron Star Trek Anims 17 PDA 14 Puggs in Space PDA 18 Miller Lite Advert

PDA 31 Nude Girls Anim PDA 34 Basketball Anim PDA 35 BFPO Slideshow(18+)

PDA 36 BFPO Slideshow#2(18+) PDA 41 Digiviewer Slideshow

PDA 42 Dragons Lair Demo PDA 45 Monocycle & Sportscar(1 meg) PDA 47 Holsten Pils Advert

PDA 49 Mayfair Vol.23 no3(18+) PDA 50 Mega Clean Show V1.7 PDA 54 NASA Graphics

PDA 56 Newtek Demoreel1(2)(1meg) PDA 57 Newtek Demoreel3(2)(1meg) PDA 56 Newtek Demoreel1(2)(1meg)

PDA 57 Newtek Demoreel3(2)(1meg) PDA 58 Paradise Slideshow

PDA 61 Sabrina

PDA 63 Space Anims(1 meg) PDA 65 Star Trek Anims

PDA 63 Walker Demo1 (1 meg) PDA 69 Walker Demo1 (2meg,2disks)

PDA 70 Walker Demo2(1 meg) PDA 73 Westcoast Cracker#4(18+) PDA 74 Bodeans Bordello#1(18+)

PDA 75 Bodeans Bordello#4(18+) PDA 76 Playboy(18+)

PDA 77 Sam Fox(18+) PDA 78 Utopia#1(18+)

PDA 79 The Final Ecstacy#1(18+) PDA 80 Walker Demo 2(2 meg, 2 disks) PDA 81 Ray Trace Art. DBW Render util

PDA 86 Utopia#4(18+)

PDA 89 Bodeans Bordello#9 (18+) PDA 90 Bunsen Burner-Jet Fighter anim PDA 92 D. Landers Sci-fi Show#1 PDA 93 D.Landers Sci-fi Show#2 PDA 110 Bruce Lee Enter the Dragon

PDA 11 Bruce Lee Slideshow II PDA 112 Dragons Lair II Demo PDA114 Neighbours Slideshow

PDA 116 Terminator

CLIP ART

There is a total of 13 disks in the clip art range. All are in IFF Format & are ideal for DTP. There are loads of images to choose from, ranging from fancy borders to special occasions & from people to animals etc etc.

All 13 disks for only £15.00

PDM 5 MFI'Electric CLI IV' PDM 6 Winkers song(2 disks) PDM 9 Ride on time & Batdance PDM 19 Bad-M.Jackson PDM 20 Bat Dance PDM 27 DMOB Megamusic III PDM 28 Enemies Music III

PDM 30 Digital Concert II PDM 31 Digital Concert III PDM 33 Helloween'Follow the Sign'(2)

PDM 35 Think were alone now-Tiffany PDM 36 Land of Confusion-Genesis PDM 38 Miami Vice Theme (4 disks)

PDM 40 MFI Vangelis Demo PDM 65 Digital Concert IV

PDM 72 Popeye meets the Beachboys PDM 80 Digital Concert VI

PDM 82 Freddy Kruger PDM 83 Kefrens Jukebox PDM 84 Madonna-Hanky panky

PDM 85 Miami Vice-Crockets Theme PDM 87 RIP Eruption

PDM 88 Slab Music PDM 91 100 Most Remembered C64 tunes

PDM 95 Hi-Fi Demo PDM 104 BassX#5 Power Remix

PDM 105 BassX#6 Sydney Youngblood PDM 106 Betty Boo PDM 109 Depeche Mode PDM 110 DMOB Music I

PDM 111 DMOB Music II PDM 112 DMOB Music IV(2 disks)

PDM 117 Flash Gordan (2 disks) PDM 118 Hacktrick 'Loadsamoney' PDM 120 Laurel & Hardy (2 disks)

PDM 128 NASP V2.0

PDM 131 Petshop Boys Remix#1 PDM 132 Petshop Boys Remix#2

GAMES

PDG 1 Star Trek-Final Frontier(2 disks) PDG 2 Star trek (3 disks, 2 drives) PDG 5 Card & Board Games PDG 18 Marble Slide PDG 19 Destination Moonbase

PDG 21 Boing the Game (2 disks) PDG 26 Treasure Search

PDG 31 Moria

PDG 32 Legend of Farghail PDG 33 Arcadia(Breakout style game)

PDG 34 Dynamite Dick

PDG 35 Pair It

PDG 36 Snakes & ladders/Reversi PDG 37 Super Quiz

PACK 4

Sabrina, Sam Fox (2 disks) Protracker Bodeans Bordello #2 Bodeans Bordello #3 Bodeans Bordello #10 **Bodeans Movies** West Coast Cracker BFPO #1,BFPO #2

PACK 5

Noise tracker Star tracker Songs disks (3 disks) Insturment disks(4 disks) A must for music makers £1100

PACK 6

New release pack This is a 10 disk pack

containing all the latest demos form all the best groups e.g LSD, lpec Elite Flashing bytes etc. etc. This pack changes on a weekly basis, so is kept bang up to date. A must for only

£12-00

Adult pack (10 disk pack) Music makers pack

Utopia #1 £11-00

WE ACCEPT ALL MAJOR CREDIT CARDS PLEASE MAKE CHEQUES AND PO'S PAYABLE TO P.D DIRECT AND SEND ORDERS TO:-

UNIT 3 DEPT ASH, RAILWAY ENTERPRISE CENTRE, SHELTON NEW ROAD, STOKE ON TRENT, ST47SH



What would you say to £170 worth of top graphics and music software for only £5?

(PLUS FREE GIFT: the biggest and most exciting issue ever of the world's best-selling Amiga magazine!)

Sequencer One

Gajits RRP £89.95 runs in 512K

Probably the best entry-level sequencer there is. It's a simple and accessible way of writing your own tunes, whether you use a MIDI keybaord or just the Amiga's sound capabilities. Comes with a whole set of samples to get you started and demo tunes which you can take apart to see how it works.

\$	equencer On	•	§ Gajits 1991
i	81 0 b 6	1 Bassline: "Stn A	60005:81 Brass Start
ì	82 Þ 1	2 Stringdrone: Stn	80017:01 Song Stop -Verse
B	83 P I	3 Brass: "Stn	
8	84 Þ I	M Res: "Stn	
ı	85 Þ1	R Bassdrum: Int 001	
B	86 P I	L SnareBrun: Int 882	
B	87 Þ 1	L 883	
R	88 D I	18	
g	89 D I	19	
Ē	10 D	B	
100	ITALL D		INCHES LOOP GOODIES

"All you'll need at first and none of the frills that a beginner won't use... one of the most straightforward sequencers we've seen"

Amiga Format Issue 24 80%

The Graphics Workshop

Holosoft Technologies RRP £79.95 runs in 1Mb or more

The superb paint and animation program that takes Amiga art on from

Deluxe Paint 3. Features an enormous range of painting tools implemented in an intelligent, easy and accessible way, plus numerous unique ideas: multiple palettes; 'objects'; and a phenomenal

range of animation techniques.



"Most animation packages fall down on ease of use: not Graphics Workshop... there are many advantages over Deluxe Paint"

Amiga Format Issue 25 Gold 90%

Amiga Format

is the world's biggest-selling Amiga magazine with over 130,000 readers every month. It's recognised by the computer trade as the magazine that gives people the best advice about what to buy. It's the Amiga magazine that covers everything Amiga, from the serious to the seriously fun. And this Christmas bumper special edition is the biggest Amiga mag ever printed, with 308 pages of interesting articles and useful advice.

Sound and Vision Supplement

contains complete instructions for getting started with your music and graphics software, as well as an introduction to the world of computer music and a brief explanation of the diverse world of Amiga animation.

Christmas Lemmings

Psygnosis

So the festive season is past, but you'll still be enchanted by this playable demo of three unique new Lemmings levels put together specially for Amiga Format by DMA Design. If you've never played the game, find out what all the fuss is about!

Yes please!	Credit card Card number Expiry date		
I would like to purchase copy/ies of Amiga Format issue 30 Plus Sound and Vision supplement, Sequencer One and Graphics Workshop. at a cost of £5 per copy (including P£P)	Name Telephone Address		
Total cost £	Post Code		
Method of payment	ENCLOSE THIS COUPON (WITH CHEQUE IF APPLICABLE) IN AN ENVELOPE TO: AMIGA FORMAT SUBSCRIPTIONS, FREEPOST, SOMERTON TA11 7BR		

BUYING ADVICE FOR SHOPPERS

Whether buying over the phone or at a local store, here's our advice on how to get what you want

BUYING IN PERSON

- Where possible, always test any software and hardware in the shop before taking it home, to make sure that it works properly.
- Make sure you have all the necessary leads, manuals or other accessories you need.
- Don't forget to keep your receipt.

BUYING BY PHONE

- Be as clear as possible when stating what you want to buy. Make sure you confirm all the technical details of what you are buying. Some things to bear in mind are version numbers, memory requirements, other required hardware or software and compatibility with your particular model of Amiga (that is, make sure you know which version of Kickstart you have).
- Check the price you are asked to pay, and make sure that it's the same as the price advertised.

- Check that what you are ordering is actually in stock.
- Check when and how the article will be delivered, and that any extra charges are as stated on the advert.
- Make a note of the date and time when you order the product.

BUYING BY POST

As with buying by phone, you should clearly state exactly what it is you are buying, at what price (refer to the magazine, page and issue number where it's advertised) and give any relevant information about your system set-up where necessary. You should also make sure you keep copies of all correspondence both to and from the company concerned.

MAKING RETURNS

Whichever method you buy by, you are entitled to return a product if it fails to meet any one of the following three criteria:

The goods must be of 'merchantable quality'.

- The goods must be 'as described'.
- The goods must be fit for the purpose for which they were sold.
 If they fail to satisfy any or all of the criteria, then you are then entitled to:
- Return them for a refund.
- Receive compensation for part of the value.
- Get a replacement or free repair. When returning anything, ensure that you have proof of purchase and that you return the item as soon as possible after receiving it. For this reason it is important that you check the hardware or software as soon as it is delivered to make sure everything you ordered is there and works as it is supposed to.

HOW TO PAY

Paying by credit card is the most sensible way, whether buying in person, by post or on the phone, because you may be able to claim the money from the credit card company even if the firm you ordered from has gone bust or refuses to help sort out your problem.

Otherwise, you should pay by crossed cheque or postal order – never send coins or notes through the mail.

GETTING REPAIRS

Always check the conditions of the guarantee, and servicing and replacement policy, so that you know what level of support to expect.

Always fill in and return warranty cards as soon as possible, and make sure that you are aware of all the conditions contained in the guarantee.

BUYING PD

Even though PD software is relatively inexpensive, you should still apply the guidelines set out above, making sure that you confirm all orders as clearly as possible.

Shopping around is still important when buying PD because different houses charge different prices for the same disks. There is no set pricing structure for disks, but bear in mind that PD houses are, in theory, supposed to be non-profit making operations.

ADVERTISERS INDEX

1-1 Ob-: (-) 10 E4 O4
1st Choice (Leeds)49-51, 91
3 Amigos151
16 Bit Centre66
Accelerators Unlimited124
Ace Repairs86
Almathera76
Amiganuts156
Analogic144
Anglia PD156
Aquarian PD146
Ark89
Arnor12
Artworks86
BCS138
Best Prices118
Bitcon DevicesIFC
BJ Printing95
Blitsoft87
Complex Computers55
Computacare89
Computech Services24
Cortex53
Crazy Joes157
Data School134
Dataplex76
Datel Electronics136-137
Delta Pi24
Dial-a-Disc134
Diamond96-103
Digita Int9
Digitz165
Direct Computers146
Dynamite Computers114-115
Evesham Micros130-131
Fujitsu
Future World38-39
Global Computing134
Global Computing
Global Computing 134 Grapevine 24 Greenwich 24
Global Computing 134 Grapevine 24 Greenwich 24 Hard Cache 81, 89, 124, 146
Global Computing 134 Grapevine 24 Greenwich 24 Hard Cache 81, 89, 124, 146 Harwoods 56-61
Global Computing 134 Grapevine 24 Greenwich 24 Hard Cache 81, 89, 124, 146 Harwoods 56-61 Hobbyte 4
Global Computing 134 Grapevine 24 Greenwich 24 Hard Cache 81, 89, 124, 146 Harwoods 56-61
Global Computing 134 Grapevine 24 Greenwich 24 Hard Cache 81, 89, 124, 146 Harwoods 56-61 Hobbyte 4 HyperQuick 165
Global Computing 134 Grapevine 24 Greenwich 24 Hard Cache 81, 89, 124, 146 Harwoods 56-61 Hobbyte 4 HyperQuick 165 Icpug 151
Global Computing 134 Grapevine 24 Greenwich 24 Hard Cache 81, 89, 124, 146 Harwoods 56-61 Hobbyte 4 HyperQuick 165 Icpug 151 Kosmos 76
Global Computing 134 Grapevine 24 Greenwich 24 Hard Cache 81, 89, 124, 146 Harwoods 56-61 Hobbyte 4 HyperQuick 165 Icpug 151 Kosmos 76 Ladbroke Computing 132
Global Computing 134 Grapevine 24 Greenwich 24 Hard Cache 81, 89, 124, 146 Harwoods 56-61 Hobbyte 4 HyperQuick 165 Icpug 151 Kosmos 76 Ladbroke Computing 132 Manor Court Supplies 138
Global Computing 134 Grapevine 24 Greenwich 24 Hard Cache 81, 89, 124, 146 Harwoods 56-61 Hobbyte 4 HyperQuick 165 Icpug 151 Kosmos 76 Ladbroke Computing 132
Global Computing 134 Grapevine 24 Greenwich 24 Hard Cache 81, 89, 124, 146 Harwoods 56-61 Hobbyte 4 HyperQuick 165 Icpug 151 Kosmos 76 Ladbroke Computing 132 Manor Court Supplies 138
Global Computing 134 Grapevine 24 Greenwich 24 Hard Cache 81, 89, 124, 146 Harwoods 56-61 Hobbyte 4 HyperQuick 165 Icpug 151 Kosmos 76 Ladbroke Computing 132 Manor Court Supplies 138 Media Direct 95, 106-109
Global Computing 134 Grapevine 24 Greenwich 24 Hard Cache 81, 89, 124, 146 Harwoods 56-61 Hobbyte 4 HyperQuick 165 Icpug 151 Kosmos 76 Ladbroke Computing 132 Manor Court Supplies 138 Media Direct 95, 106-109 Media Value 124 Merlin OBC
Global Computing 134 Grapevine 24 Greenwich 24 Hard Cache 81, 89, 124, 146 Harwoods 56-61 Hobbyte 4 HyperQuick 165 Icpug 151 Kosmos 76 Ladbroke Computing 132 Manor Court Supplies 138 Media Direct 95, 106-109 Media Value 124 Merlin OBC Mindscape IBC
Global Computing 134 Grapevine 24 Greenwich 24 Hard Cache 81, 89, 124, 146 Harwoods 56-61 Hobbyte 4 HyperQuick 165 Icpug 151 Kosmos 76 Ladbroke Computing 132 Manor Court Supplies 138 Media Direct 95, 106-109 Media Value 124 Merlin OBC Mindscape IBC MJC Supplies 20
Global Computing 134 Grapevine 24 Greenwich 24 Hard Cache 81, 89, 124, 146 Harwoods 56-61 Hobbyte 4 HyperQuick 165 Icpug 151 Kosmos 76 Ladbroke Computing 132 Manor Court Supplies 138 Media Direct 95, 106-109 Media Value 124 Merlin OBC Mindscape IBC MJC Supplies 20 Neural Images 165
Global Computing 134 Grapevine 24 Greenwich 24 Hard Cache 81, 89, 124, 146 Harwoods 56-61 Hobbyte 4 HyperQuick 165 Icpug 151 Kosmos 76 Ladbroke Computing 132 Manor Court Supplies 138 Media Direct 95, 106-109 Media Value 124 Merlin OBC Mindscape IBC MJC Supplies 20
Global Computing 134 Grapevine 24 Greenwich 24 Hard Cache 81, 89, 124, 146 Harwoods 56-61 Hobbyte 4 HyperQuick 165 Icpug 151 Kosmos 76 Ladbroke Computing 132 Manor Court Supplies 138 Media Direct 95, 106-109 Media Value 124 Merlin OBC Mindscape IBC MJC Supplies 20 Neural Images 165 Omega Projects 40
Global Computing 134 Grapevine 24 Greenwich 24 Hard Cache 81, 89, 124, 146 Harwoods 56-61 Hobbyte 4 HyperQuick 165 Icpug 151 Kosmos 76 Ladbroke Computing 132 Manor Court Supplies 138 Media Direct 95, 106-109 Media Value 124 Merlin OBC Mindscape IBC MJC Supplies 20 Neural Images 165 Omega Projects 40 PAS 144
Global Computing 134 Grapevine 24 Greenwich 24 Hard Cache 81, 89, 124, 146 Harwoods 56-61 Hobbyte 4 HyperQuick 165 Icpug 151 Kosmos 76 Ladbroke Computing 132 Manor Court Supplies 138 Media Direct 95, 106-109 Media Value 124 Merlin OBC Mindscape IBC MJC Supplies 20 Neural Images 165 Omega Projects 40 PAS 144 PD Direct 167
Global Computing 134 Grapevine 24 Greenwich 24 Hard Cache 81, 89, 124, 146 Harwoods 56-61 Hobbyte 4 HyperQuick 165 Icpug 151 Kosmos 76 Ladbroke Computing 132 Manor Court Supplies 138 Media Direct 95, 106-109 Media Value 124 Merlin OBC Mindscape IBC MJC Supplies 20 Neural Images 165 Omega Projects 40 PAS 144 PD Direct 167 PD Soft 154
Global Computing 134 Grapevine 24 Greenwich 24 Hard Cache 81, 89, 124, 146 Harwoods 56-61 Hobbyte 4 HyperQuick 165 Icpug 151 Kosmos 76 Ladbroke Computing 132 Manor Court Supplies 138 Media Direct 95, 106-109 Media Value 124 Merlin OBC Mindscape IBC MJC Supplies 20 Neural Images 165 Omega Projects 40 PAS 144 PD Direct 167 PD Soft 154 PLC 151
Global Computing 134 Grapevine 24 Greenwich 24 Hard Cache 81, 89, 124, 146 Harwoods 56-61 Hobbyte 4 HyperQuick 165 Icpug 151 Kosmos 76 Ladbroke Computing 132 Manor Court Supplies 138 Media Direct 95, 106-109 Media Value 124 Merlin OBC Mindscape IBC MJC Supplies 20 Neural Images 165 Omega Projects 40 PAS 144 PD Direct 167 PD Soft 154
Global Computing 134 Grapevine 24 Greenwich 24 Hard Cache 81, 89, 124, 146 Harwoods 56-61 Hobbyte 4 HyperQuick 165 Icpug 151 Kosmos 76 Ladbroke Computing 132 Manor Court Supplies 138 Media Direct 95, 106-109 Media Value 124 Merlin OBC Mindscape IBC MJC Supplies 20 Neural Images 165 Omega Projects 40 PAS 144 PD Direct 167 PD Soft 154 PLC 151
Global Computing 134 Grapevine 24 Greenwich 24 Hard Cache 81, 89, 124, 146 Harwoods 56-61 Hobbyte 4 HyperQuick 165 Icpug 151 Kosmos 76 Ladbroke Computing 132 Manor Court Supplies 138 Media Direct 95, 106-109 Media Value 124 Merlin OBC Mindscape IBC MJC Supplies 20 Neural Images 165 Omega Projects 40 PAS 144 PD Direct 167 PD Soft 154 PLC 151 Power 17, 33, 63 Silica Systems 141, 149
Global Computing 134 Grapevine 24 Greenwich 24 Hard Cache 81, 89, 124, 146 Harwoods 56-61 Hobbyte 4 HyperQuick 165 Icpug 151 Kosmos 76 Ladbroke Computing 132 Manor Court Supplies 138 Media Direct 95, 106-109 Media Value 124 Merlin OBC Mindscape IBC MJC Supplies 20 Neural Images 165 Omega Projects 40 PAS 144 PD Direct 167 PD Soft 154 PLC 151 Power 17, 33, 63 Silica Systems 141, 149 Snap 144
Global Computing 134 Grapevine 24 Greenwich 24 Hard Cache 81, 89, 124, 146 Harwoods 56-61 Hobbyte 4 HyperQuick 165 Icpug 151 Kosmos 76 Ladbroke Computing 132 Manor Court Supplies 138 Media Direct 95, 106-109 Media Value 124 Merlin OBC Mindscape IBC MJC Supplies 20 Neural Images 165 Omega Projects 40 PAS 144 PD Direct 167 PD Soft 154 PLC 151 Power 17, 33, 63 Silica Systems 141, 149 Snap 144 SoftMachine 121
Global Computing 134 Grapevine 24 Greenwich 24 Hard Cache 81, 89, 124, 146 Harwoods 56-61 Hobbyte 4 HyperQuick 165 Icpug 151 Kosmos 76 Ladbroke Computing 132 Manor Court Supplies 138 Media Direct 95, 106-109 Media Value 124 Merlin OBC Mindscape IBC MJC Supplies 20 Neural Images 165 Omega Projects 40 PAS 144 PD Direct 167 PD Soft 154 PLC 151 Power 17, 33, 63 Silica Systems 141, 149 Snap 144 SoftMachine 121 Softstore 81
Global Computing 134 Grapevine 24 Greenwich 24 Hard Cache 81, 89, 124, 146 Harwoods 56-61 Hobbyte 4 HyperQuick 165 Icpug 151 Kosmos 76 Ladbroke Computing 132 Manor Court Supplies 138 Media Direct 95, 106-109 Media Value 124 Merlin OBC Mindscape IBC MJC Supplies 20 Neural Images 165 Omega Projects 40 PAS 144 PD Direct 167 PD Soft 154 PLC 151 Power 17, 33, 63 Silica Systems 141, 149 Snap 144 SoftMachine 121
Global Computing 134 Grapevine 24 Greenwich 24 Hard Cache 81, 89, 124, 146 Harwoods 56-61 Hobbyte 4 HyperQuick 165 Icpug 151 Kosmos 76 Ladbroke Computing 132 Manor Court Supplies 138 Media Direct 95, 106-109 Media Value 124 Merlin OBC Mindscape IBC MJC Supplies 20 Neural Images 165 Omega Projects 40 PAS 144 PD Direct 167 PD Soft 154 PLC 151 Power 17, 33, 63 Silica Systems 141, 149 Snap 144 SoftMachine 121 Softstore 81
Global Computing 134 Grapevine 24 Greenwich 24 Hard Cache 81, 89, 124, 146 Harwoods 56-61 Hobbyte 4 HyperQuick 165 Icpug 151 Kosmos 76 Ladbroke Computing 132 Manor Court Supplies 138 Media Direct 95, 106-109 Media Value 124 Merlin OBC Mindscape IBC MJC Supplies 20 Neural Images 165 Omega Projects 40 PAS 144 PD Direct 167 PD Soft 154 PLC 151 Power 17, 33, 63 Silica Systems 141, 149 Snap 144 Softstore 81 Startronics 151 Swift 81
Global Computing 134 Grapevine 24 Greenwich 24 Hard Cache 81, 89, 124, 146 Harwoods 56-61 Hobbyte 4 HyperQuick 165 Icpug 151 Kosmos 76 Ladbroke Computing 132 Manor Court Supplies 138 Media Direct 95, 106-109 Media Value 124 Merlin OBC Mindscape IBC MJC Supplies 20 Neural Images 165 Omega Projects 40 PAS 144 PD Direct 167 PD Soft 154 PLC 151 Power 17, 33, 63 Silica Systems 141, 149 Snap 144 Softstore 81 Startronics 151 Swift 81 Technomania 86
Global Computing 134 Grapevine 24 Greenwich 24 Hard Cache 81, 89, 124, 146 Harwoods 56-61 Hobbyte 4 HyperQuick 165 Icpug 151 Kosmos 76 Ladbroke Computing 132 Manor Court Supplies 138 Media Direct 95, 106-109 Media Value 124 Merlin OBC Mindscape IBC MJC Supplies 20 Neural Images 165 Omega Projects 40 PAS 144 PD Direct 167 PD Soft 154 PLC 151 Power 17, 33, 63 Silica Systems 141, 149 Snap 144 Softstore 81 Startronics 151 Swift 81 Technomania 86 Telescan 144
Global Computing 134 Grapevine 24 Greenwich 24 Hard Cache 81, 89, 124, 146 Harwoods 56-61 Hobbyte 4 HyperQuick 165 Icpug 151 Kosmos 76 Ladbroke Computing 132 Manor Court Supplies 138 Media Direct 95, 106-109 Media Value 124 Merlin OBC Mindscape IBC MJC Supplies 20 Neural Images 165 Omega Projects 40 PAS 144 PD Direct 167 PD Soft 154 PLC 151 Power 17, 33, 63 Silica Systems 141, 149 Snap 144 SoftMachine 121 SoftMachine 121 SoftMachine 151 Swift 81 Technomania 86 Telescan 144 Trilogic
Global Computing 134 Grapevine 24 Greenwich 24 Hard Cache 81, 89, 124, 146 Harwoods 56-61 Hobbyte 4 HyperQuick 165 Icpug 151 Kosmos 76 Ladbroke Computing 132 Manor Court Supplies 138 Media Direct 95, 106-109 Media Value 124 Merlin OBC Mindscape IBC MJC Supplies 20 Neural Images 165 Omega Projects 40 PAS 144 PD Direct 167 PD Soft 154 PLC 151 Power 17, 33, 63 Silica Systems 141, 149 Snap 144 Softstore 81 Startronics 151 Swift 81 Technomania 86 Telescan 144

A CHECK LIST FOR MAIL ORDER BUYING

- 1 Make sure you know exactly what you want. Draw up a checklist of the specifications you are looking for and what you want it to be able to do. Check with the suppliers that their product matches your list
- 2 Will the product you have in mind work with your existing set-up, and anything else you are planning to buy?
- 3 Can you see a demonstration? Many products are on display at computer shows around the country.
- 4 Are there any hidden extras? Does it need 1Mb to run, or a hard disk?
- 5 What technical support is provided by the supplier? Does the manufacturer offer after-sales advice? Check before you buy.
- **6** Check the guarantee terms. How long is the free warranty? What does it offer?
- 7 Draw up a list of these details and make them a condition of your order.
- 8 Check the price and delivery details when you order, and make a note of them.
- 9 Note down when you placed the order and who you spoke to.
- 10 When it arrives, check everything carefully. If anything is missing, don't use the product at all contact the supplier. If it doesn't work, make the obvious checks such as the fuse. If it still doesn't work don't try to fix it contact the supplier.

WTS Electronics......93, 121

WIN • WIN • WIN • WIN • WIN • WIN • WIN

Win a CDTV and join the info revolution!



ulti-media is certainly the happening thing at the moment, and now Amiga Shopper along with Merlin Express are offering you the chance to beat the Joneses and be the very first in your street to get

in on the act. Yes, that's right, you could be the proud owner of one of Commodore's Amiga CDTVs (formerly CDTV)!

CDTV, for those of you who don't know already, stands for Commodore Dynamic Total Vision, and it's the

ARE YOU ONE OF OUR WINNERS?

A couple of months back an Amiga 500 Plus was the star prize on offer from Gordon Harwood Computers. The answers to that competition way back in December go like this:

- 1) It was Andy Warhol who helped launch the original Amiga.
- 2) The Agnus chip on the Amiga 500 Plus can address 2Mb of Chip RAM.
- 3) HAM stands for Hold and Modify.

After much deliberation and sorting through the flood of entries – by far the biggest response yet – we have come up with a winner. It is...

LY Songyow of South Norwood, London.

TWO SHORT YEARS AGO...

A brief look at the Amiga's shady past...

- The popular PD disk, The Amiga C Manual, was released by Anders Bjerin and came to the rescue of many would-be programmers.
- An Amiga-based system was launched for training air traffic controllers. It featured a 68020
- processor running AmigaDOS and a graphics card giving a resolution of 1,280 x 1,024 pixels on a touch sensitive screen.
- Commodore launched the Flight Of Fantasy bundle.
- The stunning Mandala virtual reality system, based around the Amiga, made its first apppearance.

Conjure yourself a magical CDTV from those wonderful Merlin people by answering our three easy questions



company's attempt to bring multimedia into every home.

But what, you may ask, do we mean by 'multi-media'? By 'multi-media' we mean lots of whizzo pictures, animations, sounds, speech and text all in the same application. Imagine an encyclopedia that can talk and show clips of film. Imagine being able to cross reference a vast store of information at the click of an infra-red remote control hand set. Imagine having a CD with 650Mb (that's more than 750 ordinary floppies) of information on a single subject.

We are moving into an era of history in which information will be the most valuable commodity. CDTV gives the home user easy access to this information, and all through an attractive user interface.

Obviously CDTV is invaluable for reference, but its possibilities for education are truly awesome. Check out Mark Smiddy's article on page 15 for details of the stunning packages already available. As Mark concluded, "I have seen the future of education: its name is Commodore Dynamic Total Vision."

So if you'd like the chance to try out one of these amazing machines for yourself, then all you have to do is have a go at the questions below. Jot down your answers on a postcard or the back of a sealed envelope and send them to us at:
CDTV Competition
Amiga Shopper

29 Monmouth Street Bath BA1 2DL

The closing date is 10 April.

THE CHALLENGE

QUESTION 1

Whereabouts in Cornwall is Camelot believed to have been?

- a) Porthcurno
- b) Polperro
- c) Tintagel

QUESTION 2

What was the name of King Arthur's court magician?

- a) Paul Daniels
- b) Merlin
- c) Faust

QUESTION 3

Who was King Arthur's wife?

- a) Gwendolin
- b) Guinevere
- c) Guatemala

...AND NEXT MONTH

But seriously folks, what you really want to know is when the next *Amiga Shoppper* hits the streets – and who can blame you?

We'll be back on 5th March, and will be covering:

 Hard Drives – at last Jolyon Ralph explain's everything you ever wanted to know and weren't particularly afraid to ask.

- The amazing DCTV graphics system gets the in-depth AS treatment from Gary Whiteley and Jason Holborn.
- Paul Overaa takes a look at Devpac 3, the latest incarnation of HiSoft's acclaimed assembler.
- ◆ Amiga Shopper buy it, you know it makes serious sense.

Mavis Beacon Teaches Typing

-simply the finest typing instructor in the world.

Learn from the best with this award winning, best selling program. This expert system takes you step-by-step through the entire keyboard.

Selecting quotes from history's greatest writings, using riddles and hundreds of fascinating facts from the Guinness Book of World Records* this unique program makes learning interesting and fun.

Mavis Beacon Teaches Typing creates customized learning exercises and gently coaches you along at your own speed and skill level, checking your progress lesson by lesson.

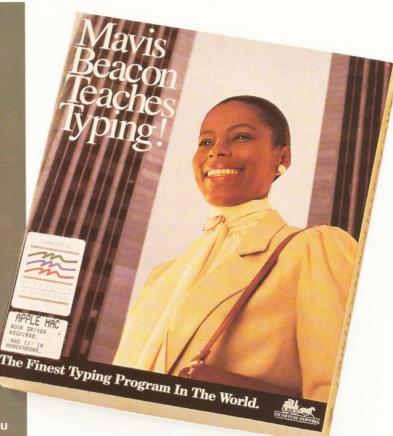
- Stunning 2D and 3D graphics including life-like keyboard, 'Guide-Hands' and on-screen progress graphs.
- Help windows and Speed, Accuracy and Completion meters all appear on-screen.
- Standard Querty or 'Dvorak' keyboard lessons, Word Processor or 'Typewriter' mode and practise texts as used by employment agencies included.
- Complete typing textbook included.



The Coach House, Hooklands Estate, Scaynes Hil West Sussex RH177NG

Tel: Sales (0444) 831761 Product info' (0898) 234214

* Guinness Superlatives Ltd, published by Sterling Publishing Co, Inc. New York, N.Y. © Copyright 1990 The Software Toolworks, Inc.





'Guide Hands' type with you to show perfect technique.



Speed, Accuracy and Completion meters on-screen.

Address:				
Please ser	nd me:			
Formats:	Amiga	£30.99	inc VAT	Tick
	PC Dual	£30.99	inc VAT	
	Atari ST	£30.99	inc VAT	
	Apple Mac	£30.99	inc VAT	
	Commodore C64	£30.99	inc VAT	
Payment	Access or Visa			
	Expiry Date:			Tick
		VISA		
	Or by cheque made 'Mindscape Internat		o:	Tick

'Perfect Prices' on a Profusion of Peripherals'

That's right - now you've bought your Amiga you can add lots of EXTRAS to make your set up complete - Printers, Monitors, Additional Storage Devices, Scanners, Memory Upgrades and lots more are all available at Merlin Express... RIGHT NOW and at the RIGHT PRICE TOO!



NEW STAR LC 20 MONO

£269.99

Replacement for the ever popular LC10, this new printer is 25% FASTER - 150/38cps & has new push button controls. Released for Europe approx 12mnth ago so it's well LC 200 COLOUR

9 Pin Dot Matrix, 240 x 240dpi, 185/40cps

24 Pin Dot Matrix, 360 x 360dpl, 220/55cps

LC 24/200 COLOUR

24 Pin Dot Matrix, 360 x 360dpi, 220/25cps

NEW XB 24/200 COLOUR [+] £379.99 24 Pin Dot Matrix, 360 x 360dpi, 275/80 cps, 29K Buffer

exceptional 4x48 pin dpi super letter quality fonts, 14x24 pin dpi near letter quality fonts. QUALITY PRINT ALL THE WAY! NEW XB 24/250 Wide Carr. COL. [>]

Specification as the XB 24/200 above but with a massive 76K buffer, featuring a wide carriage for applications that need it

NEW STARJET SJ-48 Inkjet []

Near silent printer similar to the BJ10e Bubble but with Epson LQ/IBM Proprinter emulations, 360dpi, 100cps, 28K Buffer. LASERPRINTER 4 (+)

Fully HP-IIP & Epson compatible, 300dpi, 1Mb. memory .(exp to 5Mb.) serial/parallel, 14 fonts, RISC processor, with a full

12 Months on site maintainence warranty included. LASERPRINTER 4 STARSCRIPT [+] ASERPRINTER 4 STARSCRIPT (*) \$1069.99
As above, but with Stars Postscript, 2Mb Mem, 14+35 fonts Appletalk Interface, 1vrs on site maintainence warranty.

STAR PRINTER ACCESSORIES

£69 99 £69 99 £99/£149 Buffer U/G £32.99 £64.99 £32.99 £27.99 £54.99 £27.99

MERLIN EXPRESS ARE STAR REGISTERED DEALERS

PRINTER FREEBIES.

WHEN YOU BUY YOUR PRINTER FROM MERLIN, YOU ALSO GET ITEMS WE

THINK ARE ESSENTIAL ... ABSOLUTELY FREE! CHECK OUR COMPETITORS' OFFERS & MAKE SURE YOU GET THE SAME WHEN COMPARING PRICES! WITH EVERY PRINTER (EXCEPT THOSE MARKED WITH AN (+1) YOU WILL GET THE

A FREE QUALITY DUST COVER

A FREE TWO PART PRINTER STAND A FREE LEAD TO YOUR AMIGA

(Worth over £25 if bought separately)

1200+ MONO 9 Pin Dot Matrix £139.99 SWIFT 9 MONO 9 Pin Dot Matrix £189.99 SWIFT 9 COLOUR 9 Pin Dot Matrix £219.99

NEW CITIZEN 224 MOND 24 Pin Dot Matrix, 360 x 360 dpi, 160/53cps 2249.99

24 Pin Dot Matrix, 360 x 360 dpi, 180/60 PN 48 'NOTEBOOK' PORTABLE(*) £269.99 CITIZEN PRINTER ACCESSORIES.

CTIZEN PRINTER ACCESSORIES. 120D+ Cut Sheet Feeder 124D, Swiff 9/24 Semi-auto Sht. Feeder 124D, Swiff 9/24 Auto-Sheet Feeder 124D, Swiff 9/24 Printer Stand 124D, Swiff 24 - 32K RAM Expansion Font Cards Swift 24 (6 Different Sorts)

PLEASE PHONE FOR MODELS NOT LISTED!!!



HILIPS CM 8833/II COLOUR MONITOR

NEW! PHILIPS TELEVISION/MONITORS

A great alternative to a dedicated monitor that allows you to watch TV programmes too!

BRAND NEW PHILIPS RANGE OF TV SETS WITH ALMOST MONITOR QUALITY OF OUTPUT TOO! O'HOOSE FROM THREE MODELS.

All with superb quality reproduction when used as a monitor or TVI 2000 Character High Definition FST specifically designed for use as a both a high quality. TV and a monitor. Full two year warranty!!!

PHILIPS 3332 - 15" remote control with sleeptimer £239.95 PHILIPS 2331 - 15", spec as 3332 but with Teletext E279.95 book to PHILIPS 2341 - 17" version of the 2331 with Teletext E339.95 beautiful PHILIPS 2341 - 17" version of the 2331 with Teletext E339.95

ASSIC PACKAGE INCLUDING ALL THE FOLLOWING... NEW Amiga 500 PLUS Keyboard with 1Mb RAM and a 1Mb 3.5" Disk Drive, Mouse,

TV Modulator, Leads, Manuals, Workbench THE SIMPSONS CAPTAIN PLANET LEMMINGS

DELUXE PAINT III

Disks etc. and featuring 4096 Colours, Digital Stereo Sound, Multi Tasking, Speech Synthesis and more!

AMIGA 1500 CPU/KEYBOARD (As detailed) £549.99

AMIGA 1500 (As detailed) + 1084\$ Monitor £814.99

AMIGA 1500 (As detailed) + CM8833/II £779.99

MANUFACTURERS ORIGINAL GENUINE RIBBONS

ELOIS/		5 Pack		5 Pack
star	Mono	Mono	Colour	Colour
Star LC10/20	£4.75	£19.95	£5.95	£27.95
Star LC200	26.49	£29.95	£12.49	£59.95
Star LC 24/200	€6.99	£32.99	£12.99	£59.95
Star XB Printers	26.99	£32.99	£12.99	£59.95

Mono Mono Colour Colour

£16.45 £76.95

PACKS

CITIZEN STARTER PACK 200 - Sheets of Continuous Paper, 5 - Continuous Envelopes, 100 - Cont. Address Labels, 1 - Amiga/Atari ST Printer Driver 3.5" Diskette

AMIGA STARTER PACK
Mouse Mat, Dust Cover, Ten Blank Disks
in a Plastic Library Case, Good Quality

Microswitched Joystick

Hard Disk Drives, Memory Upgrades & Accessories

GVP Impact Series II HD8 Hard Drives

SVP's Amiga hard drives have a reputation for quality and reliability with an excellent specification. Simply plugs into be supplied unpopulated or populated to 2Mb, 4Mb, or using a combination of plug-in SIMMS memory chi

• GVP 52Mb. Standard Unpopulated £359.99 •GVP 105Mb. Standard Unpopulate £549.99 Population to 2Mb (2x1Mb SIMMS) £69.99

Population to 4Mb (4x1Mb SIMMS) £139.98
Population to 8Mb (2x4Mb SIMMS) £339.99

GVP PC EMULATOR FOR AMIGA's

its internal mini-slot of GVP Series II 52/105Mb H/ ncludes 16MHz 286 CPU and is compatible with MS DOS



A NEW MEDIA REVOLUTION...

BUT THEN MERLIN WILL INCLUDE ABSOLUTELY FREE OF CHARGE EITHER. n 88 Key QWERTY Keyboard Worth £49.951 OR A 3.5" Floppy Disk Drive Worth £59,95!

Only... £499 99

A range of COTI accessories are row coming on fine please shone to check availability
COTV KEYBOARD 98 Key QWERTY, plugs into the COTV. C49, 95
CDTV MOUSE Two way infrared remote control. E39, 95
includes battery saver feature

MEMORY UPGRADES & ROM SHARER





ALL Merlin Prices Include VAT @ 17.5%



UNIT C7. THE ROPEWALK IND. CENTRE,

