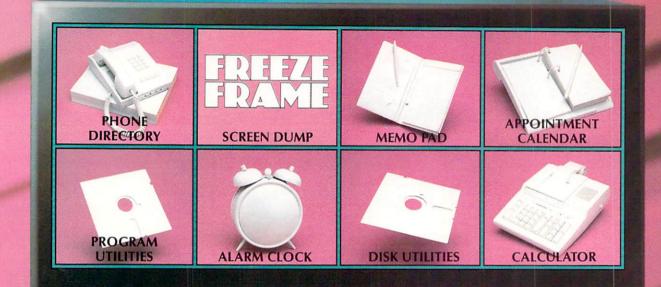


Now, a "Sidekick" for your Commodore 64!

HIDDEN ASSETS



HIDDEN ASSETS makes the C-64 respond to

your every thought. Just like Sidekick[™], the most popular IBM/PC software in history, HIDDEN ASSETS puts many powerful utilities at your fingertips. HIDDEN ASSETS is totally transparent, so it responds instantly to your command — almost as an extension of your very thoughts!

Whenever you need to make a note, find a phone number, or remember an appoint-

ment, HIDDEN ASSETS responds immediately...no matter what program's in your computer. Need to schedule a meeting, or do a calculation? HIDDEN ASSETS is at your service! And it has a high-resolution screen dump, with on-line programming utilities and disk utilities!

At your command, HIDDEN ASSETS returns to the computer's main program, exactly where you left off.

The Wizards from the Land of Oz have done it again!

CARDCO, Inc. / 300 S. Topeka / Wichita, KS 67202

Sidekick is a registered trademark of Borland International, Inc.

CONTENTS

DEPARTMENTS

Reviewswhat's hot and what's not for Commodore computers. 6	7
Reviews what's hot and what's not for Commodore computers.	8
	2
	3
Tips Ahoy!submitted for your approval by your fellow users. 6	9
Errataamendments to Chrono-Wedge, Bigprint, Star Search. 7	2
Commodaresa compendium of confounding conundrums. 7	7
Program Listingsa superior selection of games and utilities. 8	1

FEATURES

Rupert Report: Loops Galore! by Dale Rupert*	20
Commodore Roots: 128 Assembly Language by Mark Andrews**	2
Entertainment Software Section (contents on page 41)	4
Heart and Soul of the Amiga 1000 by Morton Kevelson	53
Cadet's Column: What's Up, DOS? by Cheryl Peterson***	73

*Includes programs: Insertion Sort 128 and Insertion Sort C-64 **Includes programs: COPYCHRS.S, COPYCHRS.BAS, and COPYCHRS2.BAS (for the C-128) ***Includes programs: Cadet's C-128 DOS and Cadet's C-64 DOS

PROGRAMS

Wordcount for the C-128 and C-64 by Bert Halverson	30
Fidgits' Music School for the C-64 by Walter E. Meyers	34
Escape from Skull Castle for the C-64 by James C. Hilty	36
Screen Sleuth for the C-64 by Buck Childress	39
Crazy Joe for the C-64 by Chris Greacen	61
Head-On for the C-64 by John Fedor	68
Nebergall Run for the C-128 by Roger Browne & Steve Gebert	68
Reversed Remarks for the C-64 by Jim Speers	72
Bug Repellents for the C-64 and C-128 by Kleinert & Barron	82
Flankspeed for the C-64 by Gordon F. Wheat	83

Cover art by James Regan and Bob Spirko

Publisher Michael Schneider Editor David Allikas Art Director JoAnn Case **Managing Editor** Michael Davila **Senior Editor Tim Moriarty Assistant Editor** Tim Little **Technical Editors** David Barron **Bob** Lloret **Consulting Editors** Ben Bova Morton Kevelson **Dale Rupert Entertainment Editor** Arnie Katz **Production Director** Laura Pallini Art Production Christopher Carter Mark Kammerer Victoria Green **Bulletin Board SYSOP** B.W. Behling **Circulation Director** W. Charles Squires **Advertising Director** Lynne Dominick **Director of Promotion** Joyce K. Fuchs Controller Dan Tunick **Managing Director Richard Stevens Advertising Representative** JE Publishers' Representative 6855 Santa Monica Blvd., Suite 200 Los Angeles, CA 90038 (213)467-2266 Boston (617)437-7628 Dallas (214)660-2253 New York (212)724-7767 Chicago (312)445-2489 Denver (303)595-4331 San Francisco (415)864-3252

ISSUE NO. 31

JULY 1986

Ahoy! (ISSN #8750-4383) is published monthly by Ion International Inc., 45 W. 34th St., Suite 407, New York, NY, 10001. Subscription rate: 12 issues for \$21.95, 24 issues for \$41.75 (Canada \$29.25 and \$54.25 respectively). Second class postage paid at New York, NY 10001 and additional mailing offices. © 1986 by Ion International Inc. All rights reserved. ^o under Universal International and Pan American Copyright conventions. Reproduction of editorial or pictorial content in any manner is prohibited. No responsibility can be accepted for unsolicited material. Postmaster, send address changes to Ahoy!, 45 W. 34th Street, Suite 407, New York, NY 10001. Direct all address changes or matters concerning your subscription to Ahoy!, P.O. Box #341, Mt. Morris, IL 61054. All editorial inquiries and software and hardware to be reviewed should be sent to Ahoy!, 45 W. 34th St., Suite 407, New York, NY 10001.



IN NEW YORK STATE CALL TOLL FREE 1-800-221-2760 or 516-349-1020 OR WRITE: COMPUTER CENTERS OF AMERICA, 81 TERMINAL DRIVE, PLAINVIEW, NY 11803

1-800-631-1003 1-800-548-0009

IN CONTINENTAL USA ONLY. APO PLUS FPO EXTR







optimization, memory usage, I/O handling, 80 column hi-res graphics, faster, higher precision math functions, speed and space saving tips, more. A great package that no software library should be without. 128 Compiler \$59.95 64 Compiler \$39.95



For school or software development. Learn C on your Commodore with our indepth tutorial. Compile C programs into fast machine language. C-128 version has added features: Unix™-like operating system; 60K RAM disk for fast editing and compiling Linker combines up to 10 modules; Combine M/L and C using CALL; 51K available for object code;

and development pack-

age. Speed up your pro-

grams 5x to 35x. Many

options: flexible memory management; choice of compiling to machine

code, compact p-code or both. '128 version: 40 or

80 column monitor output

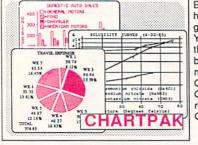
and FAST-mode opera-

tion. '128 Compiler's extensive 80-page pro-

grammer's guide covers compiler directives and options, two levels of

Fast loading (8 sec. 1571, 18 sec. 1541); Two standard I/O librarys plus two additional libraries-math functions (sin, cos, sqrt, etc.) & 20+ graphic commands (line, fill, dot, etc.). C-128 \$79.95



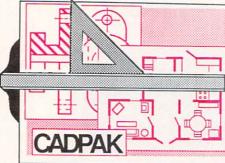


Easily create professional high quality charts and graphs without programming. You can immediately change the scaling, labeling, axis, bar filling, etc. to suit your needs. Accepts data from CalcResult and MultiPlan. C-128 version has 3X the resolution of the '64 version. Outputs to most printers. \$39.95 C-128 C-64 \$39.95

PowerPlan

One of the most powerful spreadsheets with integrated graphics. Includes menu or keyword selections, online help screens, field protection, windowing, trig functions and more. PowerGraph, the graphics package, is included to create integrated graphs and charts. C-64 \$39.95

Technical Analysis System for the C-64	
Ada Compiler for the C-64	
VideoBasic Language for the C-64	



TERNS; add TEXT; SAVE and RECALL designs to/from disk. Define your own library of symbols/objects with the easy-to-use OBJECT MANAGEMENT SYSTEM-store up to 104 separate objects.



Remarkably easy-to-use interactive drawing package for accurate graphic designs. New dimension-ing features to create exact scaled output to all major dot-matrix printers. Enhanced version allows you to input via keyboard or high quality lightpen. Two graphic screens for COPYing from one to the other. DRAW, LINE, BOX, CIRCLE, ARC, ELLIPSE available. FILL objects with preselected PAT-

> C-128 \$59.95 C-64 \$39.95

Not just a compiler, but a complete system for developing applications in Pascal with graphics and sound features. Extensive editor with search, replace, auto, renumber, etc. Standard J & W compiler that generates fast machine code. If you want to learn Pascal or to develop software using the best tools available-SUPER Pascal is your first choice. C-128 \$59.95 C-64 \$59.95

OTHER TITLES AVAILABLE:

COBOL Compiler

Now you can learn COBOL, the most widely used commercial programing language, and learn COBOL on your 64. COBOL is easy to learn because its easy to read. COBOL Compiler package comes complete with Editor, Compiler, Interpreter C-64 \$39.95 and Symbolic Debugger.

Personal Portfolio Manager

Complete portfolio management system for the individual or professional investor. Easily manage your portfolios, obtain up-to-the-minute quotes and news, and perform selected analysis. Enter quotes manually or automatically through C-64 \$39.95 Warner Computer Systems.

Xper

XPER is the first "expert system" for the C-128 and C-64. While ordinary data base systems are good for reproducing facts, XPER can derive knowledge from a mountain of facts and help you make expert decisions. Large capacity. Complete with C-64 \$59.95 editing and reporting.

> C-128 and C-64 are trademarks of Commodore Business Machines Inc. Unix is a trademark of Bell Laboratories

Abacus ware

P.O. Box 7219 Dept. H6 Grand Rapids, MI 49510 - Telex 709-101 - Phone (616) 241-5510 Call now for the name of your nearest dealer. Or to order directly by credit card, MC, AMEX of VISA call (616) 241-5510. Other software and books are available-Call and ask for your free catalog. Add \$4.00 for shipping per order. Foreign orders add \$12.00 per item. Dealer inquires welcome-1400+ nationwide. Reader Service No. 126

\$59.95

\$39.95

\$39.95

orton Kevelson's not fooling us. He delayed handing in his review of Commodore's Amiga computer until this month under the premise of wanting to do the most thorough job possible. We know the truth, though: he loved the machine so much that he wanted to keep our loaner in his possession for as long as he could.

VIEW FROM THE BRIDG

But with the publication this month of his analysis of this incredible computer, the jig is up for Morton...and the wonderment is just beginning for you! If you have \$1295 in the bank that you want to stay there, pass this article by. If you prefer to bloody your bankbook on the cutting edge of technology...turn to page 53!

Dropping down one Commodore echelon, the July *Ahoy!* also features the latest on the C-64 and C-128:

• Dale Rupert leads you around in *Loops Galore!* as he investigates the range of program flow control statements in BASIC 2.0 and 7.0. The included programs demonstrate the insertion sort algorithm. (Turn to page 20.)

• Our *Commodore Roots* assembly language column launches into a series of all-128 installments with *Mapping the C-128*. Mark Andrews' groundbreaking 128 work will appear later this year in a book by Howard W. Sams & Co.-but you'll read it here first! (Turn to page 25.)

• Not to leave beginners out of the 128 revolution, Cheryl Peterson's *Cadet's Column* on the 64 and 128 disk operating systems includes original, functional DOS programs for each computer.

• Computer games, like movies, must be popular to warrant sequels. Such is certainly the case with Walter E. Meyers' *Fidgits* (Aug. '85). That well-received typing/ alphabet tutor has been succeeded by this issue's *Fidgits' Music School*, wherein the same avian educators teach

buddy racks up several billion points...or would you rather blow the sucker off the screen? *Head-On*, permitting simultaneous two-player action, should please folks who opt for the latter. (Turn to page 68.)

• The latest micro-masterpiece by Buck Childress, Screen Sleuth allows graphics programmers to instantly know valuable information about any character on the screen, including custom characters. (Turn to page 39.)

• This month's Entertainment Software Section takes a highbrow turn with a survey of Chess Programs for the Commodore 64, plus full-length reviews of Leader Board, Party Songs, Battle Group, The Graphics Magician Junior, The Crimson Crown, and Nine Princes in Amber. (Turn to page 49.)

• Programmed for the C-128 in 128 mode, *Nebergall Run* pits you against the forces of the Black Nebula. (Turn to page 68.)

• *Reversed Remarks* allows programmers to highlight REM statements, saving space and memory. (Turn to page 72.)

You'll find a great deal more inside, including an Art Gallery devoted entirely to Amiga graphics; Commodares, the monthly outlet for Dale Rupert's sadistic streak; Reviews of the Canon PJ-1080A Color Inkjet Printer and the Home Information Management System; and other items of interest.

This month's *Ahoy!* program disk, like last month's, is packed to the inner hub with COMAL programs provided by the COMAL Users Group, plus the operating system needed to run them. See page 31 for information on ordering the *Ahoy!* disk.

Us, we're about to play with our new Amiga. If we could just get Morton to put it back *together*...

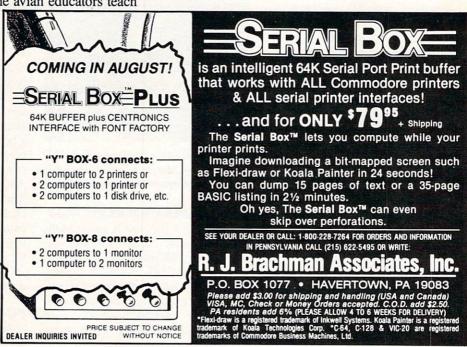
-David Allikas

children the sounds, names, and positions of musical notes. (Turn to page 34.)

• James C. Hilty may someday write sequels to a few of the many games he's published in *Ahoy!*, but right now he's too busy coming up with terrific new ideas—like this issue's *Escape from Skull Castle*. (Turn to page 36.)

• For certain applications, knowing the number of words in a manuscript is essential. *Wordcount* makes this possible for C-128 and C-64 users. (Turn to page 30.)

• Are you sportsmanlike enough to enjoy waiting an hour and a half for your turn at a computer game while your



Reader Service No. 136

COMMODORE 64 C • AMIGA TEMPLETS • DVORAK, EPROM, CAD BOOKS • MIDI STORAGE • MUSIC DEVELOPMENT PACKAGES • 1541-COMPATIBLE DRIVE • CONNECTION DEVICES • TELECOM NEWS • TRANSPARENT UTILITIES • AMIGA WORD PROCESSORS • GAMES FOR THE C-64 AND C-128 • DISK UTILITIES • SURGE SUPPRESSOR • PRINT SHOP GRAPHICS

CUTTLEPUT

NEW COMMODORE 64

Though Commodore would like to tear all mention of them out of the history books, *you* remember the Plus/4 and C-16—and your confusion at the time of their announcement. Why, you asked, would Commodore bill a machine like the Plus/4 as the new generation of home computer, when it was inferior to the C-64 in significant ways—and more expensive? Or position it as a business machine, when the productivity software supplied on ROM would be inadequate for a Good Humor man? And the more puzzling question—why release the C-16?

Then Commodore came out with the excellent C-128, and everyone forgave them. But the company appears to be poised for another confusing leap.

To be announced sometime prior to June's Consumer Electronics Show, the C-64C will be a Commodore 64 in a new case that will resemble a C-128 – same low profile, same color. Included will be Berkeley Softworks' disk-based *GEOS* operating system, which creates a Macintosh-style user interface (see April *Scuttlebutt*, page 14), and Quantum-Link BBS software, which has built-in word processing and graphics programs. The price will be under \$200.

If you're as tight with your dollars as we are with ours, the first question you'll ask is the same one we did of Commodore's PR representative: who's going to want this thing when a C-128 can be had for another \$50? His answer was that the 64C will be aimed at the first time computer buyer, especially teenagers and younger, while the C-128 will be marketed as a computer for users of high school age and above.

Which obviously made a great deal of sense to someone at Commodore. That someone, however, does not have to pay for his C-64C. We feel that the people who do will recognize the 128 as the better investment. How far under \$200 the C-64C will retail makes a great deal of difference. But by the time the new computer sees release, the C-128 is liable to have dipped below the \$200 mark itself.

Commodore may be depending heavily upon the appeal of *GEOS*. While it has lots, the pre-high school age user is the least likely to be enthralled by a Macintoshlike operating system. The middleaged computerphobic, yes. But we all know how afraid of computers our little cousins and nephews and daughters are.

Still, Commodore's representative centuated the positive: that the C-64C will be the first under-\$200 computer with a graphic-style user interface. He sees it as a product that will "add new life to the family computer market." We sorely hope so. We can use the new readers.

(See page 53 of this issue for details on another new marketing move by Commodore – the \$500 reduction of the list price of the Amiga 1000.)

Commodore Business Machines, Inc., 215-431-9100 (see address list, page 106).



Thomas Rattigan, new Commodore CEO in the wake of Marshall Smith's departure.

SMITH MARSHALED OUT

As you know by now if you read the financial pages, Thomas Rattigan succeeded Marshall Smith as Commodore's president and CEO on April 1. According to chairman of the board Irving Gould, the move "completes the executive transition plan that has been in place since Mr. Rattigan joined the company (in April 1985)." Whether the decision to replace Smith was actually made back then, or more gradually as quarter after quarter ended with hundred million dollar losses, we can't know for certain. But either way, Commodore is to be commended for its initiative in correcting the flaw in top management that analysts have identified as a significant source of their problems.

Commodore International, 215-431-9100 (see address list, page 106).

HIDDEN ASSETS

When we preannounced it in March's *Scuttlebutt* with the sketchy details then available, Cardco's "transparent" utility cartridge modeled after Borland's popular *Sidekick* program for the IBM PC had not yet been named. Since christened *Hidden Assets*, the \$79.95 program offers the C-64 user eight similar utilities that can be instantly called up in the middle of whatever program is operating on the computer. Because they reside on cartridge, the utilities do not occupy any of the C-64's internal memory.

Featured are a calculator (full math functions including logarithms, square roots, sines, cosines, etc.), memo pad (mini-word processor with word wrap, justification, and formatting commands), appointments calendar (full personal scheduling capability and freeform "to do" list), telephone directory (mini-database with sorting capability on any field), alarm clock (alerts user to any event via a beeper and a blinking screen border), programmer's utilities (ML monitor, mini editor/assembler, hex/decimal/ ASCII conversion tables, and seven others), and disk utilities (six features including full implementation of DOS commands, formatting, renaming, and initializing). A C-128 version is planned for release in the near future.

Cardco, Inc., 316-267-6525 (see address list, page 106).

FOUR SCORE

AC3L Software has informed us of an overwhelming response to their 4 For



Reader Service No. 127

The 64 offer, made exclusively through Ahoy! in April's Scuttlebutt: their IMCT (morse code trainer), ESP Tester, One-Shot (word processor), and Notebook Fun programs all for \$4.95. But because at these prices they literally will go broke, they've asked us to announce that the offer will terminate July 31, 1986. Additionally, a \$3.00 shipping charge is required (PA residents add 6% sales tax). Remember that you must state in your order that you are an Ahoy! reader in order to qualify.

AC3L Software (see address list, page 106).

PRINT SHOP ADD-ON

Previously released for the Apple II, The Print Shop Companion (\$34.95) expands the capabilities of Broderbund's popular program, allowing C-64 owners to create weekly and monthly custom calendars, personalized borders and fonts, tile patterns, and fantastic "creatures" with the creature maker. The program also lets users edit and create new *Print Shop* graphics. Images can be filled in with patterns, mirrored, moved, inverted, or flipped automatically. Text can

THE PUZZLE GENERATOR

THE PUZZLE GENERATOR is a complete Criss-Cross and Word-Search Puzzle development system for your Commodore 64 and 128 (in 64 mode) computers. It utilizes more than 15 built-in word categories to give it the capability to generate BILLIONS of puzzles, all automatically.

This powerful program diskette contains many features: Criss-Cross puzzles can be printed with or without a starter word; By varying the grid, puzzle size can range anywhere from 2 words to 100 words; Built-in word categories include Railtalk, Games, Boys and Girls Names, Fun Things, Computers, Adventure, Chess, Football, Baseball, Geography, Good Book, General Interest and more; Word editor enables users to create special interest puzzles from any list of words, including most foreign languages; Works with any printer (required); Puzzles, Answers, and Word Lists that you create can be saved on diskette; Menu driven for easy operation, and much more. Armed with these features THE PUZZLE GENERATOR transforms the worlds number one computer into the NEW King of Puzzles!

THE PUZZLE GENERATOR is a program that will enhance anyones education and is now being used in many schools throughout the USA. PRICE \$34.95

Data Disk for above with over 100 additional word categories (not required). PRICE \$10.00

- 30 DAY MONEY BACK GUARANTEE
- Add \$1.50 For Shipping Costs
- PA Residents Add 6% Sales Tax
 48 Hour Shipping On All Items




be added to graphics, and lines, boxes, and ovals can be drawn instantly. Included are 50 original border designs, 12 new fonts, and 20 new graphics.

Broderbund Software, 415-479-1700 (see address list, page 106).

DVORAK BOOK

The grass roots support for the Dvorak keyboard configuration (see illustration) continues. *The Dvorak Keyboard* answers common questions that typists, school officials, and managers have asked about Dvorak. According to the author, the federal government has begun conversion to



Dvorak Keyboard points out differences. READER SERVICE NO. 147

Dvorak as a result of government tests revealing that Dvorak typists are up to 74% more productive than Qwerty. Price of the book is \$12.95 plus \$1.00 to ship any number of copies.

Freelance Communications, 707-826-0102 (see address list, page 106).

VOICE MASTER ENHANCED

A speech editor that has been added to the driver software provided with the Covox Voice Master (see Speech Synthesizers for the Commodore Computers, December '85 Ahoy!) will allow the user to edit and modify the amplitude portions of stored speech templates to refine the quality of digitized speech during playback. The editor permits tailoring the amplitude of portions of words, especially the plosive articulations, in order to improve quality and intelligibility.

The editing routines are used after the voice templates have been digitized and stored. The user selects a template, modifies the amplitude to achieve the desired tonal characteristics, and stores the modified version in place of the original. The video display shows the voice wave before, during, and after modification.

Current Voice Master owners can upgrade the software by contacting Covox directly.

Covox, Inc., 503-342-1271 (see address list, page 106).

THE MUSIC STUDIO

An enhanced version of Activision's *The Music Studio* provides both beginners and experts with the tools to create compositions ranging from simple tunes to 15-channel, 3-verse scores that can be channeled through an electronic keyboard. The program provides the ability to create musical instruments, sound effects, and lyrics that can be modified and edited into complete musical passages. Included are creativity aids such as a library of compositions and a "music paintbox" for experimenting with notes and instruments. The Amiga version is \$59.95, the C-64 version \$34.95.

Activision, Inc., 415-960-0410 (see address list, page 106).

DISK ASSISTANT

Disk Assistant (\$11.95) reduces 15 disk commands to a single keystroke, including format, validate, erase, and rename. Sequential data files on any disk can be viewed or printed, as well as copied from one disk to another on single or dual drives. The C-64 user can also view or print a Help file, toggle the primary drive between 8 and 9, and display or print a disk directory.

Spectrum 1 Network, 213-897-2060 (see address list, page 106).

EPROM HANDBOOK

If Morton Kevelson's opus in the July '86 Ahoy! only left you lusting for more information of Eraseable/ Programmable Read Only Memory cartridges, the EPROM Programmer's Handbook (\$32.95) covers a variety of topics with the average user in mind. Included are explanations of how EPROMs work, programming them using the Promenade or other EPROM programmer, types of cartridges, and how to modify the 1541 DOS or C-64 Kernal. The included disk provides several programs, including Menu Maker (put up to 10 programs on one cartridge) and Freeze Cartridge (preserve all memory below BASIC including screen & zero page on RESET or RESTORE).

CSM Software, Inc., 219-663-4335 (see address list, page 106).

TURNKEY HELP

Here at *Ahoy*!, we just keep laying on the user support. Thousands have dialed



up our bulletin board (718-383-8909) and programming hotline (212-239-0855) for help with punching in programs, to ask questions about articles, etc. And now Don Lewis has prepared a detailed addendum to *Turnkey 64* (February '86 *Ahoy!*), answering the most frequently asked questions about his do- it-yourself AUTOEXEC cartridge project. A free copy can be obtained by sending a stamped and self-addressed envelope to Don at PO. Box 521, Folsom, PA 19033.

AMIGA TEMPLETS

A pair of templets that fit over the Amiga keyboard are available from Slipped Disk Inc. for \$9.95 each (\$16.95 for both). Amiga BASIC Notes covers SUB programs, BASIC I/O and non-I/O statements, menu and string gadget shortcuts, mouse functions, and more. Amiga DOS Notes includes file and disk management, directory, informational, CLI control, and batch file commands, logical devices and device names, pattern matching, command line editing, and I/O redirection.

Slipped Disk Inc., 313-583-9803 (see address list, page 106).

THE THREE NYMS

Homonyms, Antonyms, and Synonyms supplies the teacher with drills in each concept, a program management system allowing him or her to determine the number of questions presented and turn the arcade-style "reward" game on or off, and a student management system for recording lesson numbers, raw scores, and percentage scores for up to 200 students.

Gamco Industries, Inc., 1-800-351-1404; in TX call collect 915-267-6327 (see address list, page 106).

BIG BLACK BOOK

The Black Book of C-128, a 260-page dictionary of facts on the computer in all three of its operating modes and use of the 1571 and 1541 drives, is designed to assist programmers of all levels. Each chapters has its own detailed table of contents, and more than 75 charts and tables are included. Space is provided in the back of the book to record equipment purchases, where to find supplies, BBS numbers, and more. Price is \$15.95 plus \$2.00 postage.

Value-Soft Inc., 503-246-0924 (see address list, page 106).

TELECOM NEWS

The Independent Commodore User Group (ICUG), left an orphan by the closing of Viewtron (see last issue), has found a home on PlayNET. By the time you read this, special interest groups and BBS areas should be active and operating almost exactly as before. (PlayNET also seems to be operating exactly as before, despite filing for Chapter 11 bankruptcy protection in March.)

ICUG may soon be available on The Source as well. And whether ICUG appears there or not, The Source is courting former Viewtron users by waiving the \$49.95 registration fee and \$10 a month usage fee for the first year, along with providing a free manual and \$50 credit toward online time, for former Viewtron users only.

The Source, 800-336-3366 (see address list, page 106).

GAME NEWS

The Kobayashi Alternative Procedures Manual is a welcome addition to Simon & Schuster's Star Trek: The Kobavashi Alternative, which most of Ahoy!'s editors found virtually unplayable. The manual provides rules of communication and survival on the Enterprise and on the Trianguli planets, including necessary instruction in operating portable equipment, beaming down to planets, and using the planet coordinates to move about. A sealed portion of the manual may be opened to reveal Clues for Solving Dilemmas on Trianguli Planets. The manual will be sent free of charge to warranty holders.

Simon & Schuster Electronic Publishing Division, 212-333-3397 (see address list, page 106).

IntelliCreations has formed an Adventurers' Club for users of its role-playing/ fantasy game, *Alternate Reality-The City.* All individuals returning their warranty cards to the company will receive a free bimonthly newsletter containing playing hints suggested by users and answering questions regarding gameplay, mapping, weapons, and more. The first issue consists of four 8½ X 11" pages.

IntelliCreations, Inc., 818-886-5922 (see address list, page 106).

Electronic Arts' time-tested tunneling contest, *BoulderDash*, and its *Boulder-Dash II* sequel have been packaged together as *Super BoulderDash*. Price of the pair for the C-64 is \$22.95.

Also from EA comes Lords of Conquest (\$32.95), a C-64 strategy game similar to the RISK board game. The action takes place on a world map, 20 different types of which are built in, including maps of various continents, historical maps like the Roman Empire, and

- = no	= included
0 0 x x - = no	t included
So Sprites======	
x x - Keywords for defining sp	rites
x x - Keywords for setting spri	
x x - Keyword for moving spri	
x x - Built in collision detection	
x STAMP sprite image ont	
x Animate sprites, interrup	
x Attach sprite shapes to p	
==GRAPHICS=====	
x x - Turtle graphics and X/Y	
x x - Hi-res or multicolor grap	
x x - Split screen (text/graphi	
x x - Background/border color	
x x - Mix text and graphics or	
x Graphics text in any size	
x Graphics text sideways	
x Save a graphics screen to	disk
x Window capabilities	aion
x x - Line clipping within fram	ne
x ARC and CIRCLE comm	
x x - FILL command	iunab
x x - PLOT a point	
==SOUND=======	
x BELL command	
x Built in sound command	s
x Control sound envelope	
x Interrupt driven music b	uilt in
==MACHINE LANGUA	
$x \ge x$ Call machine code routin	
x Call machine code by na	me
x Link machine code to pro	ograms
x M/L routines parameter	passing
==OTHER=======	
x Modem communications	built in
x x - Function keys defined	
x Function keys alterable h	ov user
x x - Stop key disable / enable	e
x Cursor command	A SHARE
x x - No "garbage collection"	
x Joystick/paddle/lightper	keywords
x x - Built in string search - I	N
x Store a text screen for la	ter use
x x - Long variable names	
x Can sense SRQ interrupt	
x x - Can change part of a stri	ng

COMPARE

- x x Can change part of a string
- x - Built in clear screen command x x x PEE¹, POKE, SYS, GOTO

Compare. Even more comparisons are on the opposite page! Check the reviews. COMAL got a straight A rating from the <u>Book of Commodore Software 1985</u>, got the highest 5 star rating from <u>Info</u> <u>Magazine</u>, and got the highest rating of 10 from the <u>Best Vic/ C64 Software</u> review book. Send us a SASE - we'll send you a 24 page COMAL Info booklet.

But why wait! The C64 COMAL 0.14 <u>Programmers Paradise Pak Deluxe</u> is only \$24.95 complete with 4 disks FULL of programs, fast loader, disk copier, and over 400 pages of information (add \$2 shipping). The top of the line, C64 <u>COMAL 2.0 Cartridge Pak</u> is \$98.95 for cartridge, 2 manuals, and 1 disk (add \$4 shipping). Canada add \$1 extra shipping. US Dollars only. Choose COMAL, <u>the</u> language of choice. Send check, M.O. or VISA/MC numbers to:

COMAL Users Group USA 6041 Monona Drive, Room 111 Madison, WI 53716 phone: 608-222-4432 computer-generated random maps. Players choose their home territories at the beginning of the game, then try to protect their holdings while conquering opponents' territories. Resources like horses, iron, timber, and coal, which can be used to buy additional forces at the beginning of each turn, are randomly distributed throughout the territories, causing the action to focus on those territories. In multiplayer games it is possible to make treaties and alliances and trade resources.

Electronic Arts, 415-571-7171 (see address list, page 106).

Las Vegas Poker Machine (\$29.95) simulates the popular video poker casino game in which the object is to attain a winning hand from an initial five card deal and one round of discards. A statistical analysis mode lets the player determine the best discard method for any hand. The payoff chart may be adjusted to match any casino playoff system.

Gerhardt Software (see address list, page 106).

Gerry the Germ, one half of the latest release in Firebird's Super Silver Disk Series (two games on one disk for \$19.95), conducts the player through the

RACE ANALYSIS SYSTEMS

Prcfessional Harness, Thoroughbred and Greyhound Race Analyzers with unparalleled features:

- Five minutes worth of typing replaces over two hours of tedious hand calculations needed per race for this unique handicapping system.
- ★ Morning Line odds are not used, giving the bettor a source of information independent from the morning line.
- ★ Cross references into from up to twenty races and generates bet suggestions including best win, quinella, perfecta, exactra, trifecta and trifecta box.
- ★ Ratings can be viewed on screen, printed by printer or saved on diskette for future evaluation.

All of our race analyzers now include the MASTER ANALYSIS DEVELOPMENT PACK-AGE. With the assistance of this powerful program users are able to easily build, develop, and fine tune computerized handicapping systems for all types of sporting events.

Available on disk for the Commodore 64 or 128* 3-PACK (all 3 Analyzers) \$79.95 2-PACK (any 2 Analyzers) \$59.95 1-PACK (any 1 Analyzer) \$39.95
30 DAY MONEY BACK GUARANTEE Prices Include Shipping PA Residents Add 6% Sales Tax All Orders Shipped Same Day
*In 64 Mode
ALSOFT
305 Large Avenue • Clairton, PA 15025
Phone (412) 233-4659 C.O.D.

Reader Service No. 129



human body as the title character tries to prove his worth as a virus. The second offering, *Microcosm*, puts the player aboard a crippled interstellar freighter with the job of defending a priceless agricultural cargo against a horde of mutant insects.

Firebird, 201-934-7373 (see address list, page 106).

Neutral Corners allows C-64 owners to box against a human opponent, against the computer, or in Invisible Mode (pugilists show up when they throw punches or are hit by a punch). The object is to outscore your opponent while watching the onscreen gauges for ratings on breath, blood level, and head, arm, and leg fatigue. Future releases will include wrestling and karate games.

KAB Software (see address list, page 106).

SURGE SUPPRESSOR

The latest in the Panamax line of voltage surge suppressors, the MaxiStart surge/spike suppressor and noise filter provides five outlets, one of which is a master control receptacle. One component (usually the CPU) is plugged into this receptacle, enabling the user to power up or down the entire system by turning the master component on or off.

Panamax, 1-800-472-5555; in CA 1-800-472-6262 (see address list, page 106).

DISK INDEXING

Disk-Dexer (\$24.95) will read the names of the files stored on a disk and print them on a $3\frac{1}{2} \times 15/16$ " or 4 X 1-7/16" label (120 small and 80 large labels are included). Each label shows the disk name and ID, number of files, number of unused blocks, and up to 40 filenames. Continuation labels for long lists and multiple sets can be printed. Filenames can be listed in the order they appear on the disk or alphabetically. The C-64 user may also select the filenames to appear.

Enhance Development Company, 1-800-231-4545 or 314-423-8525 (see address list, page 106).

AMIGA PROGRAMS

Three productivity packages for the Amiga from Batteries Included, planned for release later this year:

The *BTS* spreadsheet (\$69.95) provides a maximum worksheet size of 1000 rows X 1000 columns. Provided for are key math, stats, and financial functions, from addition to net present value, plus logical operators AND, TRUE, FALSE.

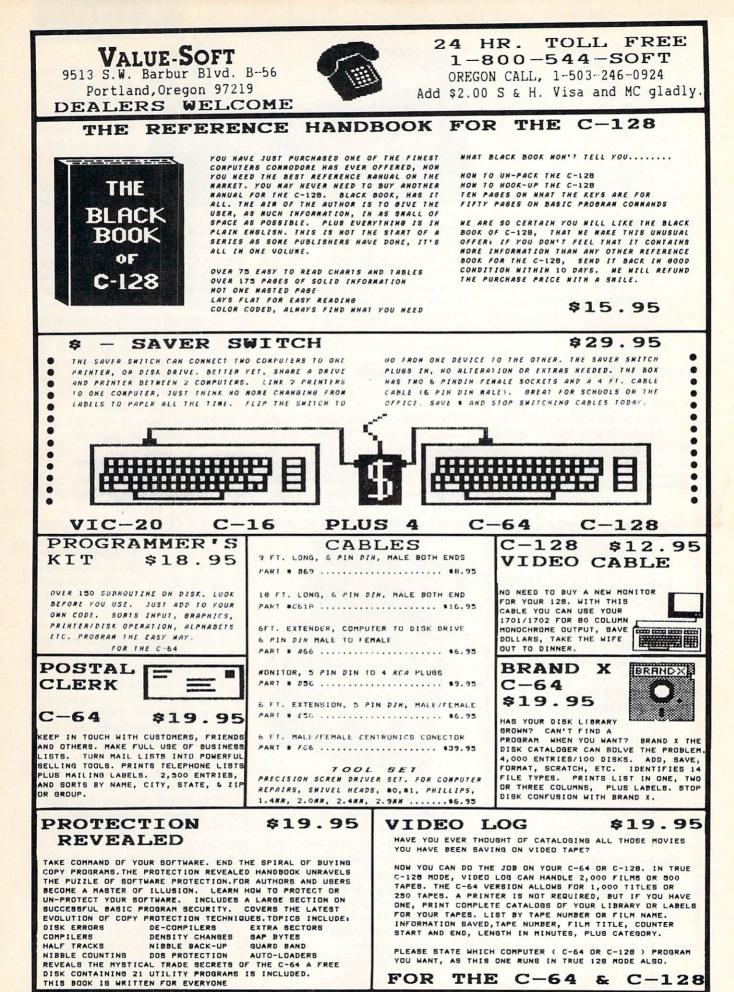
PaperClip Elite (\$129.95) includes all the features of the C-64 and C-128 versions, plus such features as a real-time spelling checker, idea processing, independent linked windows, and integrated text and graphics.

Degas Elite (\$79.95), a conversion of BI's excellent Atari 520ST release, is a professional graphics program for creating business graphics, posters, newsletters, and original art. Control over colors, multiple text fonts, and fill and brush patterns is provided. Automatic drawing functions include K-line, Circle, Box, and Frame; among the graphic features are Shadow, Magnify, Flip, Scale, and Rotate. It is also possible to cut and paste between pictures on multiple work screens, or export pictures to Paper Clip Elite.

Batteries Included, 416-881-9816 (see address list, page 106).

PRESCHOOL ROBOTICS

The Adventures of Dobot (\$59.95) provides preschoolers to first graders with practice in problem solving and critical thinking, along with basic keyboard training, as they use four direction keys on the C-64 to control the movements of



Reader Service No. 130

a robot. Seven different activities require students to plan, match, sort, classify, order, and sequence to find solutions. Each activity is introduced by a demonstration that shows the child what to do and how to do it, so no reading is necessary. A management system allows the teacher or parent to tailor the program to each child's capabilities.

Educational Activities, Inc., 516-223-4666 (see address list, page 106).

SONG WITHOUT END


Still another release in the Mastery in Music series, Singing Master (\$49.95) for the C-64 provides exercises for developing pitch and interval awareness. Included are scales, thirds, and intervals in every major key, plus complete chord analysis.

MasterSoft, 503-388-7654 (see address list, page 106).

IMPROVED DRIVE

The new FSD-1 disk drive, while internally similar to the 1541, features a metal outer casing designed to reduce radio wave interference. The device number can be changed by externally located DIP switches. An improved power





supply has cut down heat resistance as compared to the 1541. In addition, the drive is supposedly quieter and less prone to head-banging. The manufacturer further claims 100% compatibility with all commercial software.

Emerald Component International, 503-683-1154 or 1-800-356-5178 (see address list, page 106).

SAMS BOOKS

Three new publications from Howard W. Sams:

The 576-page fourth edition of the *Computer Dictionary* (\$24.95) defines basic computer terms and serves as a handbook of computer related topics. Included are more than 12,000 terms, and explanations of micro, mini, and mainframe technology, including new entries on such subjects as robotics and artificial intelligence.



Utilizing CAD in electronic design. READER SERVICE NO. 150

Data Communications, Networks, and Systems (\$39.95) covers the state of said art, including the advantages and disadvantages of local area networks, how modems, multiplexers, and concentrators work, the characteristics of fiber optics and coaxial cables, and the forces shaping the structure and regulation of common carrier operations.

Continuing where last issue's survey of

NEWS

FSD-1 disk drive has a metal outer casing designed to reduce radio wave interference and less heat resistance. READER SERVICE NO. 148

CAD packages for the C-64 left off, *Computer-Aided Logic Design* (\$25.95) provides a background in the use of computers in developing and verifying the operation of electronic designs. Devices like burglar alarms and traffic light controllers are used as practical examples to combine theory and techniques of electronic design with the application of CAD tools. Included are BASIC listings for Logic Simulation and Logic Minimization programs designed to run on almost any personal computer.

Howard W. Sams & Co., 317-298-5400 (see address list, page 106).

MIDI DATA STORAGE

Three new MIDI data storage programs for the C-64 are available from Music Service Software:

The CZ Dumpstor patch librarian (\$54.95) for the Casio CZ101, CZ1000, CZ3000, and CZ5000 synthesizers allows three banks of sixteen patches to reside in memory at one time. The program includes 128 professional patches.

The Data Dumpstor (\$59.95) stores patches, sequences, drum patterns, and other MIDI information from over 20 different instruments. Data is accepted from the DX-7, RX- 11, TX-7, DX-9, QX-7, and DX-100, and several more Yamaha instruments, as well as instruments by Korg, Sequential, Oberheim, and others. The program holds 36K, and MIDI information from several instruments can be stored or sent at the same time.

The *TR-707 Dumpstor* (\$39.95) accepts drum patterns and songs from the Roland TR-707 and TR727 drum machines, eliminating the need for cassette storage.

All three programs utilize a fast MIDI file loading routine enabling a 4K file to load in 4 seconds, a 14K file in 9 seconds.

Music Service Software (see address list, page 106).

PRINT SHOP GRAPHICS

Four disks of additional graphics for The Print Shop, different from those on Continued on page 106

THE Premier Word Processing Package - CREATIVE COMPUTING

"PaperClip is easy to use, yet offers the advanced features of programs designed for the IBM PC. These include: block move, copy, delete, macros, automatic page numbering, headers, footers, underlining, boldface, super and subscripts, variable character pitch, and custom character sets. The editing screen can be set up to 130 columns wide, & text can be scrolled in any direction. A preview mode displays formatted text exactly as it will appear on the printed page. You may further define your own formatting parameters, including margins, line lengths, page length and spacing.

PaperClip contains over 30 printer files for all the current major models. The documentation is excellent and the disk itself unprotected, though keyed through a joystick port. This means you can make as many back-up copies as you like, but can use the program only when the key is inserted."-CREATIVE COMPUTING

"PaperClip is one of the easiest of the professional word processors to use, with a sensible manual and plenty of aids for the accident-prone." COMPUTING NOW

"a "must have" in an ideal software-library" ELECTRONIC LEARNING

"PaperClip is the Cadillac of word processors"-OMNI

"an excellent full-featured word processor"-THE BOOK OF CO

"So clearly superior, ... State-of-the-art word processing"-ANTIC "...I

"the ultimate word processor ... " ANALOG

"... best professional word processor available" RUN

"exceptional word processing"-INPUT "hard to beat" ACE

"You'll find yourself growing spoiled."-FAMILY COMPUTING

"A superb word processor, ... the most sophisticated to date!"

"...does exactly what it was intended to do...and more"

"...most powerful of packages" COMMODORE MAGAZINE

"... facts attest to its excellence!" - FAMILY COMPUTING

ou will not find a word processing package superior to this one!

CREATIVE COMPUTING

Laper I

PAPERCLIP II for your C128!

Takes full advantage of the C128's increased speed and power! • Faster program loading! • Easier text handling! • Advanced new features! Built in telecommunications! auto dial from menu supports 300 to 2400 baud and faster! • Built in Spelling checker with more than 30,000 words! PLUS a personal dictionary for thousands more • Word wrap • And much much more!

"The #I Best Selling Word Processing Package"

-BILLBOARD'S COMPUTER SOFTWARE CHARTS!

Available for Commodore 64, Pet, all Atari home computers, and new enhanced 128K versions for Apple II/e/c, Atari 130XE and Commodore 128. COMING SOON: Paperclip Elite for IBM MS DOS, Amiga and Atari ST.

30 Mural Street Richmond Hill, Ontario L4B 185 Canada (416) 881-9941 Telex: 06-986-265 BATTERIES INCLUDER

17875 Sky Park North, Suite P, Irvine, California USA 92714 (416) 881-9816

"The Energized Software Company!"

WRITE TO US FOR FULL COLOR CATALOG OF OUR products for Commodore, Atari, Macintosh, Apple and IBM systems. FOR TECHNICLI SUPPORT OR PRODUCT INFORMATION PLEASE PHONE (416) 881-9816. © 1986 BATTERIES INCLUDED. MACINTOSH APPLE. ATARI, COMMODORE AND IBM ARE REGISTERED TRADEMARKS RESPECTIVELY OF APPLE COMPUTERS INC., ASTARI INC., COMBINING FOR THE CIZES TO THE CIZES AND AND THE STATE INC., CATARI INC., CANDELS REPORTS FOR WEEK ENDING JANUARY S. 1985. IN 700 CAN T FIND PAREFACLIP AT YOUR FARDURITES SHOWN ARE IN U.S. DOLLARS. AT THE FULL SUGGESTED LIST PRICE (PLUS SS.00 FOR POSTAGE AND SHIPPING) BY CALLING 1: 800-387-5707. ATARI & APPLE PAREFACLIP SS SS. PAREFACLIP II FOR THE CIZES STOWN ARE IN U.S. DOLLARS. TO UPGRADE YOUR "PAREFACILIP FOR THE CIZES TO PAREFACLIP II SEND US YOUR ORIGINAL DISK. KEY AND SS DO. AND WELL SEND YOUR COMPLETE NEW PACKAGE!



- Paperbock Writer 64 \$39.95
- 10" Comstar 10X Printer \$148.00
- 13" Color Monitor \$149.95

CALL BEFORE YOU ORDER

COMMODORE 64 COMPUTER \$139.95 You pay only \$139.95 when you order the powerful 84K COMMODORE 64 COMPUTER! LESS the value of the SPECIAL SOFTWARE DISCOUNT COUPON we pack with your computer that allows you to SAVE OVER \$250 off software sale prices!! With only \$100 of savings applied, your net computer cost is \$39.95!!

* C128 DOUBLE SIDED DISKS 79' EA. Cert these 5%" Double Sided Floppy Disks specially designed for the Commodore 128 Computer (1571 Disk Drive). 100% Certified, Lifetime Warranty, Automatic Lint Cleaning Liner included. 1 Box of 10 - \$9.90 (99' ea.), Boxes of 10 - \$44.50 (89' ea.), 10 Boxes of 10 .572 00 (79' ea.) -\$79.00 (79' ea.).

13" COLOR MONITOR \$149.95 You pay only \$149.95 when you order this 13" COLOR MONITOR. LESS the value of the SPECIAL SOFTWARE DISCOUNT COUPON we pack with your monitor that allows you to save over \$250 off software sale prices!! With only \$100 of savings applied, your net color monitor cost is only \$49.95. (16 Colors).

Premium Quality 120-140 CPS Comstar 10X Printer \$148.00

The COMSTAR 10X gives you a 10" carriage, 120-140 CPS, 9 \times 9 dot matrix with double strike capability for 18 \times 18 dot matrix (near letter quality), high resolution bit image (120 x 144 dot matrix), underlining, back spacing, left and right margin setting, true lower decenders with super and subscripts, prints standard, italic, block graphics and special characters. It gives you print quality and features found on printers costing as much!! (Centronics Parallel Interface) twice List \$399.00 Sale \$148.00.

4 SLOT EXPANDER & 80 COLUMN BOARD \$49.95 Now you program 80 COLUMNS on the screen at

one time! Converts your Commodore 64 to 80 COLUMNS when you plug in the 80 COLUMN EXPANSION BOARD!! PLUS 4 slot expander! Limited Quantities. Sale \$49.95. Coupon \$39.95

80 COLUMNS IN COLOR

PAPERBOCK WRITER 64 WORD PROCESSOR \$39.95 This PAPERBOCK WRITER 64 WORD PROCESSOR is the finest available for the COMMODORE 64 computer! The ULTIMATE FOR PROFESSIONAL Word Processing, DISPLAYS 40 or 80 COLUMNS IN COLOR or black and white! Simple to operate, powerful text editing, complete cursor and insert/delete key controls line and paragraph insertion, automatic deletion, centering, margin settings and output to all printers! List \$99.00. SALE \$39.95. Coupon \$29.95.



SPECIAL SOFTWARE COUPON

We pack a SPECIAL SOFTWARE DISCOUNT COUPON with every COMMODORE 64 COMPUTER, DISK DRIVE, PRINTER, or MONITOR we sell! This coupon allows you to SAVE OVER \$250 OFF SALE PRICES!!

(Examples) **PROFESSIONAL SOFTWARE** COMMODORE 64

Name List Sale Coupon PaperClip \$89.95 \$34.95 \$29.95 \$99.95 \$39.95 Consultant \$49.95 \$39.95 Leader Board \$24.95 \$22.95 The Print Shop Halley's Project \$44.95 \$27.95 \$26 95 \$39.95 \$22.95 Practicalc (spread sheet) \$14.95 Voice Command Module Nine Princes in Amber Super Bowl Sunday Flip and File Disk Filer \$79.95 \$39.95 \$34 95 \$32.95 \$35.00 \$24.95 \$22.95 \$21.95 \$19.95 \$24.95 \$14.95 \$12.95 Pro Joy Stick PartyWare \$19.95 \$19.95 \$12.95 \$14.95 \$10.00 \$11.95 \$ 4.60 \$ 6.95 **Dust** Cover \$ 8.95 Financial Planner Sylvia Porter \$59.95 \$38.95 \$35.95 \$29.95 \$18.95 \$16.95 Hardball C64 Troubleshoot & Repair Guide \$24.95 \$15.95 \$12.95

(See over 100 coupon items in our catalog) Write or call for

Sample SPECIAL SOFTWARE COUPON!

ATTENTION **Computer Clubs** We Offer Big Volume Discounts CALL TODAY!

PROTECTO WARRANTY

All Protecto's products carry a minimum 90 day warranty. If anything fails within 90 days from the date of purchase, simply send your product to us via United Parcel Service prepaid. We will IMMEDIATELY send you a replacement at no charge via United Parcel Service prepaid. This warranty proves once again that We Love Our Customers.

C128 COMMODORE **NEWL COMPUTER** (Order Now)



With \$59.95 Timeworks Wordwriter Wordprocessor savings applied

- 340K 1571 Disk Drive \$259.00
- Voice Synthesizer \$39.95
- 12" Monitor \$79.95

PRICES MAY BE LOWER

* C128 COMMODORE COMPUTER \$289.00

You pay only \$289.00 for the C128 computer and we include the C128 Wordwriter Wordprocessor by Timeworks (Sale \$59.95). Thus, your net cost for the C128 computer is only \$229.05. List \$349.00. SALE \$289.00.

340K 1571 COMMODORE DISK DRIVE \$259.00

Double Sided, Single Disk Drive for C-128 allows you to use C-128 mode plus CPM mode. 17 times faster than 1541, plus runs all 1541 formats. List \$349.00. Sale \$259.00

SUPER AUTO DIAL MODEM \$29.95

Easy to use. Just plug into your Commodore 64 computer and you're ready to transmit and receive messages. Easier to use than dialing your telephone, just push one key on your computer! Includes exclusive easy to use program for up and down loading to printer and disk drives. Best in U.S.A. List \$99.00. SALE \$29.95. Coupon \$24.95.

VOICE SYNTHESIZER \$39,95

For Commodore-64 computers. Just plug it in and you can program words and sentences, adjust volume and pitch, make talking adventure games, sound action games and customized talkies!! PLUS (\$19.95 value) TEXT TO SPEECH program included FREE, just type a word and hear your computer talk — ADD SOUND TO "ZORK", SCOTT ADAMS AND OTHER ADVENTURE GAMES!! (Disk or tape.) List \$89.00. SALE \$39.95

MAGNAVOX (NAP) 80 COLUMN MONITOR WITH SOUND \$79.95

Super High Resolution green screen monitor. 80 columns x 24 lines, easy to read, plus speaker for audio sound included. Fantastic value. List \$129.00. Sale \$79.95.

(C128 cable \$19.95. C64, Atari cable \$9.95)

PRINTER/TYPEWRITER COMBINATION \$229.95

"JUKI" Superb letter quality, daisy wheel printer/typewriter combination. Two machines in one — just a flick of the switch. 12" extra large carriage, typewriter keyboard, automatic margin control and relocate key, drop in cassette ribbon! (90 day warranty) centronics parallel or RS232 serial port built in (Specify). List \$349.00. SALE \$229.95. (Ltd. Qty.)

14" RGB & COMPOSITE COLOR MONITOR \$259.95

Must be used to get 80 columns in color with 80 column computers (C128 - IBM - Apple). (RGB Cable \$19.95) Add \$14.50 shipping. List \$399.00. SALE \$259.95.

• LOWEST PRICES • 15 DAY FREE TRIAL • BEST SERVICE IN U.S.A. • ONE DAY EXPRESS MAIL

PHONE ORDERS 8 a.m. - 8 p.m. C.S.T. Weekdays 9 a.m. - 12 noon C.S.T. Saturdays

• 90 DAY FREE REPLACEMENT WARRANTY OVER 500 PROGRAMS • FREE CATALOGS

Add \$10.00 for shipping, handling and insurance. Illinois residents please add 61/4 tax. Add \$20.00 for CANADA, PUERTO RICO, HAWAII, ALASKA, APO-FPO orders. Canadian orders must be in U.S. dollars. WE DO NOT EXPORT TO OTHER COUNTRIES, EXCEPT CANADA. Enclose Cashier Check, Money Order or Personal Check. Allow 14 days for delivery, 2 to 7 days for phone orders, 1 day express mail! Prices & Availability subject to change without notice. VISA — MASTER CARD — C.O.D. No. C.O.D. to Canada, APO-FPO





ommodore Software Sale ORDER TODAY!

GAMES

Access

3500 MACH V (C)	\$34.95	\$20.95
2128 MACH 128 (D)	. 49.95	29.95
U451 BEACH HEAD (D)	39 95	21 95
3038 BEACH HEAD II (D)	. 49.95	23.95
U/52 RAID OVER MOSCOW (D)	. 39.95	26.95
0118 LEADER BOARD (D)	. 39.95	24.95

Accolade

	5950 HARDBALL (D)	£00.0E	£10.05	
1	5750 HARDBALL (D)	. \$27.75	310.75	
	5952 LAW OF THE WEST (D)	29.95	18 95	
	5954 FIGHT NIGHT (D)	. 29.95	18.95	
	5956 PSI 5 TRADING CO. (D)		18.95	
	5958 THE DAM BUSTERS (D)		18 95	

Activision

0761 PITFALL II - LOST CAVERNS (D).	\$39.95	\$20.95
0900 SPACE SHUTTLE (D)	. 37.95	18.95
0932 ON FIELD FOOTBALL (D)	. 39.95	20.95
0936 ON COURT TENNIS (D)	. 39.95	20.95
0940 GHOSTBUSTERS (D)	. 39.95	23.95
3580 GREAT AMERICAN RD. RACE (D)	. 29.95	18.95
3582 MASTER OF THE LAMPS (D)	.29.95	20.95
□ 3584 COUNTDOWN/SHUTDOWN (D).		20.95
□ 3588 MINDSHADOW (D)		18.95
3590 STAR LEAGUE BASEBALL (D)	29.95	20.95
□ 3592 ALCAZAR (D)		20.95
□ 5196 LITTLE PEOPLE PROJECT (D)	.34.95	22.95
5198 FAST TRACKS (D)		20.95
5202 GAMEMAKER (D)	. 39.95	24.95
3585 COMPLETE FIREWORKS KIT (D)	.34.95	22.95
3612 ALTER EGO (D)		29.95
3614 BORROWED TIME (D)	. 29.95	18.95
□ 5200 HACKER (D)		18.95
1572 STAR RANK BOXING (D)	. 29.95	20.95

Avalon Hill

0396 SUPER BOWL SUNDAY (D)	\$35.00	\$22.95	
□ 3572 SPITFIRE 40 (D)	35.00	22.95	
□ 5138 STATIS PRO BASEBALL (D)	35.00	22.95	
□ 5250 MISSION / THUNDERHEAD (D).	25.00	17.95	
□ 5146 JUPITER MISSION (D)	35.00	22.95	
□ 5252 GULF STRIKE (D)	30.00	19.95	
□ 5254 MACBETH (D)		17.95	
2375 COMPUTER TITLE BOUT (D)	30.00	19.95	
O860 TOURNAMENT GOLF (D)		18.95	
5140 BLACK THUNDER (D)		14.95	

Broderbund

2903 LODE RUNNER (D)	\$34.95	\$19.95
2905 KARATEKA (D)		23.95
3038 CHAMPION LODE RUNNER (D)	. 34.95	26.95
5158 BANK STREET WRITER (D)	. 49.95	32.95
5330 BANK STREET SPELLER (D)		32.95
5332 BANK STREET FILER (D)		32.95
5334 BANK STREET MAILER (D)		32.95
2540 PRINT SHOP (D)		27.95
2542 GRAPHIC LIBRARY NO. 1 (D)		15.95
3898 GRAPHIC LIBRARY NO. 2 (D)		15.95
3897 GRAPHIC LIBRARY NO. 3 (D)	24.95	15.95
2910 PRINT SHOP COMPANION (D).		24.95
□ 5160 MUSIC SHOP (D)		28.95
□ 5170 LODE RUNNERS RESCUE (D)		20.95

Electronic Arts

3830 DR. J & LARRY BIRD (D)	. \$29.95	\$23.95
3832 FINANCIAL COOKBOOK (D)		27.95
3834 MAIL ORDER MONSTERS (D)	34.95	22.95
3840 THE SEVEN CITIES OF GOLD (D)29.95	23.95
3842 SKY FOX (D)		23.95
5176 CARRIERS AT WAR (D)		32.95
5178 REACH FOR THE STARS II (D)		28.95
5180 HEART OF AFRICA (D)	29.95	23.95
5182 MOVIE MAKER (D)		23.95
5184 EUROPE ABLAZE (D)		34.95
5186 M.U.L.E. (D)	19.95	16.95
5188 MURDER ON ZINDERNEUF (D)	19.95	16.95
5190 MUSIC CONSTRUCTION SET (D		16.95
5192 PINBALL CONSTRUCTION SET (16.95
5194 RACING CONSTRUCTION SET (D) 29.95	22.95
3601 SUPER BOULDERDASH (D)	29.95	22.95
3600 TOUCHDOWN FOOTBALL (D).	29.95	22.95

Phone Orders

(T) Tape, (C) Cartridge, (D) Disk.

Datasoft

3025	BRUCE LEE (D)\$34.95	\$19.95
3026	PAC-MAN (D)	17.95
3027	MIGHTY CONAN (D)	22.95
3028	MR DO! (D)	18.95
3029	DIG DUG (D)	18.95
3032	POLE POSITION (D)	18.95
5218	THE GOONIES (D)	18.95
5220	ZORRO (D)	18.95

Epyx

0337	WORLD'S GREAT FOOTBALL (D)	\$39.95	\$23.95
	WINTER GAMES (D)		20.95
			20.95
0340	THE EIDOLON (D)	. 39.95	20.95
0360	JET COMBAT SIMULATION (D)	. 39.95	20.95
0364	SUMMER OLYMPIC GAMES (D) .	. 39.95	18.95
0365	WORLD'S GREAT BASEBALL (D) .	. 34.95	22.95
0382	SUMMER OLYMPIC GAMES II (D)	. 39.95	20.95
0750	PITSTOP II (D)	. 39.95	22.95
2046	IMPOSSIBLE MISSION (D)	. 34.95	16.95
2066	ROBOTS OF DAWN (D)	. 39.95	15.95
	BARBIE (D)		18.95
	G.I. JOE (D)		18.95
3005	BALLBLAZER (D)	. 29.95	20.95
	RESCUE ON FRACTALUS! (D)		20.95
	MOVIE MONSTER GAME (D)		24.95
	MICROSOFT MULTIPLAN (D)		39.95
	PROG. BASIC TOOLKIT (D)		29.95
1559	VORPAL UTILITY KIT (D)	. 34.95	22.95

Strategic Simulations, Inc.

-		regie simolarions,		
	2995	RDF 1985 (D)	\$34.95	\$20.95
	2997	GEOPOLITIQUE (D)	. 39.95	23.95
	3008	RINGSIDE SEAT (D)	. 39.95	23.95
	3010	IMPERIUM GALACTUM (D)	. 39.95	23.95
		CARTELS AND CUTTHROATS (D)		23.95
		RAILS WEST (D)		23.95
	3014	PROFESSIONAL TOUR GOLF (D) .	. 39.95	23.95
	3015	50 MISSION CRUSH (D)	. 39.95	23.95
		PRESIDENT ELECT (D)		23.95
	3017	BROADSIDES (D)	. 39.95	24.95
	3018	COMPUTER QUARTERBACK (D).	. 39.95	24.95
	3020	COMPUTER AMBUSH (D)	. 59.95	37.95
		COMPUTER BASEBALL (D)		23.95
	3031	FIELD OF FIRE (D)	. 39.95	23.95
	5154	KAMPFGRUPPE (D)	. 59.95	34.95
	5156	COLONIAL CONQUEST (D)	. 39.95	23.95
	3768	U.S.A.A.F. (D)	. 59.95	36.95
	1560	SIX GUN SHOOTOUT (D)	. 39.95	23.95
		BATTLE OF ANTIETAM (D)		31.95
		BATTALION COMMANDER (D)-		23.95
		PANZER GRENADIER (D)		23.95
	1564	NORWAY 1985 (D)	. 34.95	20.95
	1565	MECH BRIGADE (D)	. 59.95	36.95
	1567	BATTLEGROUP (D)	. 59.95	37.95

BUSINESS

Softevar

Jonsync	
5930 ACCOUNTANT, INC. (D) C128 \$99.95	\$64.95
5932 PERSONAL ACCOUNTANT (D) 34.95	26.95
□ 5934 MODEL DIET (D)	23.95
□ 5936 TRIO (D) C128 49.95	45.95
5938 KID PRO QUO (D)	23.95
5940 DESK MANAGER (D) C128 39.95	28.95
Timeworks	
0176 INVENTORY MANAGE (D) \$69.95	\$38.95
0180 ACCOUNTS RECEIVABLE/	
INVOICING (D)	38.95
0182 ACCOUNTS PAYABLE/	
CHECKWRITING (D) 69.00	38.95
O184 PAYROLL MANAGEMENT (D) 69.00	38.95
□ 0188 GENERAL LEDGER (D)	38.95
O928 EVELYN WOOD SPEED READ (D) . 69.95	32.95
5022 WORDWRITER & DATA	
MANAGER II (D)	49.00
5026 SWIFTCALC/SIDEWAYS (D) 49.95	32.95

Add \$3.00 for shipping, handling and insurance. Illinois residents please add 6½% tax. Add \$6.00 for CANADA, PUERTO RICO, HAWAII, ALASKA, APO-FPO orders. Canadian orders must be in U.S. dollars. WE DO NOT EXPORT TO OTHER COUNTRIES, EXCEPT CANADA. Enclose Cashiers Check, Money Order or Personal Check. Allow 14 days for delivery. 2 to 7 days for phone orders, 1 day express mail! Prices & availability subject to change without notice. VISA — MASTER CARD — C.O.D. No. C.O.D. to Canada, APO-FPO

2513 STICKYBEAR BASKETBOUNCE (D) 34.95	14.95
2514 STICKYBEAR OPPOSITES (D) 34.95	14.95
2515 STICKYBEAR ABC (D)	14.95
2516 STICKYBEAR SHAPES (D) 34.95	14.95
2600 PIC BUILDER (D)	14.95
5126 STICKYBEAR SPELLGRABBER (D) . 29.95	14.95
□ 5128 STICKYBEAR TOWN BUILDER (D) . 29.95	14.95
5130 STICKYBEAR MATH (D) 29.95	14.95
5132 STICKYBEAR READING (D) 29.95	14.95
5129 STICKYBEAR TYPING (D) 29.95	14.95



We Love Our Customers 22292 N. Pepper Rd., Barrington, Illinois 60010 312/382-5244 to order

Reader Service No. 117

CALL 8 to 8 C.S.T. - M-F 312-382-5244

Business Continued

C128	Software	From	Timewor	rks
5022	WORD WRITER/			

SPELL CHECKER (D)\$69.95	\$59.95
5024 DATA MANAGER II (D)	
5026 SWIFTCALC WITH SIDEWAYS (D) . 69.95	
□ 5030 PARTNER (D)	

EDUCATION **American Educational Computer**

2482 ELEM. SCIENCE FACTS (D)\$29.95	\$14.95
2492 VOCABULARY WORD BUILD (D) 29.95	14.95
2493 GRAMMAR WORD SKILLS (D) 29.95	14.95
2494 WORLD GEOGRAPHY FACTS (D) . 29.95	14.95
2495 SPANISH VOCAB. SKILLS (D) 29.95	14.95
2496 FRENCH VOCAB. SKILLS (D) 29.95	14.95
2497 WORLD HISTORY (D)	14,95
□ 2497 WORLD HISTORY (D)	14.95
2499 BIOLOGY FACTS (D)	14.95
2519 U.S. GEOGRAPHY FACTS (D) 29.95	14.95
2520 U.S. GOVERNMENT FACTS (D) 29.95	14.95
2521 AEC SPELLING (D)	24.95
□ 3745 PHONICS (D)	24.95
3747 LEARN TO READ (D)	24.95
3745 PHONICS (D) 39.95 3747 LEARN TO READ (D) 39.95 3749 READING COMPRENSION (D) 39.95	24.95
The second	
Designware	
	\$24.95
0824 GRAMMAR EXAMINER (D) \$39.95	\$24.95 9.95
 0824 GRAMMAR EXAMINER (D) \$39.95 0828 SPELLAKAZAM (D)	\$24.95 9.95 27.95
0824 GRAMMAR EXAMINER (D) \$39.95 0828 SPELLAKAZAM (D) 34.95 0832 STATES & TRAITS (D) 44.95	9.95
0824 GRAMMAR EXAMINER (D) \$39.95 0828 SPELLAKAZAM (D) 34.95 0832 STATES & TRAITS (D) 44.95 0836 SPELLICOPTER (D) 39.95	9.95 27.95
0824 GRAMMAR EXAMINER (D) \$39.95 0828 SPELLAKAZAM (D) \$4.95 0832 STATES & TRAITS (D) \$44.95 0836 SPELLICOPTER (D) \$39.95 0840 CREATURE CREATOR (D) \$44.95	9.95 27.95 22.95
0824 GRAMMAR EXAMINER (D) \$39.95 0828 SPELLAKAZAM (D) 34.95 0836 SPELLICOPTER (D) 44.95 0836 SPELLICOPTER (D) 39.95 0840 CREATURE CREATOR (D) 34.95 0840 CREATURE CREATOR (D) 39.95 0840 REATURE CREATOR (D) 39.95	9.95 27.95 22.95 9.95
0824 GRAMMAR EXAMINER (D) \$39.95 0828 SPELLAKAZAM (D) 34.95 0832 STATES & TRAITS (D) 44.95 0836 SPELLICOPTER (D) 39.95 0840 CREATURE CREATOR (D) 34.95 0840 CREATURE CREATOR (D) 39.95 0840 CREATURE CREATOR (D) 34.95 0840 TRAP-A-ZOID (D) 39.95 2518 THE BODY TRANSPARENT (D) 44.95	9.95 27.95 22.95 9.95 9.95 27.95
0824 GRAMMAR EXAMINER (D) \$39.95 0828 SPELLAKAZAM (D) \$4.95 0832 STATES & TRAITS (D) 44.95 0836 SPELLICOPTER (D) 39.95 0840 CREATURE CREATOR (D) 39.95 0844 TRAP-A-ZOID (D) 39.95 2518 THE BODY TRANSPARENT (D) 44.95 2517 EUROPEAN NATIONS &	9.95 27.95 22.95 9.95 9.95 27.95 19.95
0824 GRAMMAR EXAMINER (D) \$39.95 0828 SPELLAKAZAM (D) 34.95 0836 SPELLICOPTER (D) 44.95 0836 SPELLICOPTER (D) 39.95 0840 CREATURE CREATOR (D) 39.95 0840 CREATURE CREATOR (D) 39.95 2518 THE BODY TRANSPARENT (D) 44.95 2517 EUROPEAN NATIONS & LOCATIONS (D)	9.95 27.95 22.95 9.95 27.95 27.95 19.95 22.95
0824 GRAMMAR EXAMINER (D) \$39.95 0828 SPELLAKAZAM (D) 34.95 0832 STATES & TRAITS (D) 44.95 0836 SPELLICOPTER (D) 39.95 0840 CREATURE CREATOR (D) 39.95 0840 CREATURE CREATOR (D) 39.95 2518 THE BODY TRANSPARENT (D) 44.95 2517 EUROPEAN NATIONS & LOCATIONS (D) 44.95 2062 MATH MAZE (D) 39.95	9.95 27.95 22.95 9.95 27.95 27.95 19.95 22.95 19.95
0824 GRAMMAR EXAMINER (D) \$39.95 0828 SPELLAKAZAM (D) 34.95 0836 SPELLAKAZAM (D) 44.95 0836 SPELLICOPTER (D) 44.95 0840 CREATURE CREATOR (D) 39.95 0840 CREATURE CREATOR (D) 39.95 2518 THE BODY TRANSPARENT (D) 44.95 2517 EUROPEAN NATIONS & LOCATIONS (D) 2062 MATH MAZE (D) 39.95 5100 ALGERA I (D) 39.95 5100 EMEMBER (D) 69.96	9.95 27.95 22.95 9.95 27.95 27.95 19.95 22.95 19.95 49.95
0824 GRAMMAR EXAMINER (D) \$39.95 0828 SPELLAKAZAM (D) 34.95 0832 STATES & TRAITS (D) 44.95 0836 SPELLICOPTER (D) 39.95 0840 CREATURE CREATOR (D) 39.95 0840 CREATURE CREATOR (D) 39.95 2518 THE BODY TRANSPARENT (D) 44.95 2517 EUROPEAN NATIONS & LOCATIONS (D) 44.95 2062 MATH MAZE (D) 39.95 5100 ALGEBRA I (D) 39.95 5102 REMBER (D) 69.96 5104 WEBSTER'S NUMBERS (D) 39.95	9.95 27.95 22.95 9.95 27.95 27.95 19.95 22.95 19.95 19.95 19.95
0824 GRAMMAR EXAMINER (D) \$39.95 0828 SPELLAKAZAM (D) 34.95 0832 STATES & TRAITS (D) 44.95 0836 SPELILOPTER (D) 39.95 0840 CREATURE CREATOR (D) 39.95 0840 CREATURE CREATOR (D) 39.95 2518 THE BODY TRANSPARENT (D) 44.95 2517 EUROPEAN NATIONS & LOCATIONS (D) 2062 MATH MAZE (D) 39.95 5100 ALGEBRA (D) 39.95 5102 REMEMBER (D) 69.96 5104 WEBSTER'S NUMBERS (D) 39.95 5105 SPELLING & READ PRIMER (D) 39.95	9.95 27.95 22.95 9.95 27.95 27.95 19.95 22.95 19.95 49.95 19.95 19.95
0824 GRAMMAR EXAMINER (D) \$39.95 0828 SPELLAKAZAM (D) 34.95 0836 SPELLAKAZAM (D) 44.95 0836 SPELLICOPTER (D) 39.95 0840 CREATURE CREATOR (D) 39.95 0840 CREATURE CREATOR (D) 39.95 2518 THE BODY TRANSPARENT (D) 44.95 2517 EUROPEAN NATIONS & LOCATIONS (D) 44.95 2062 MATH MAZE (D) 39.95 5100 ALGEBRA I (D) 39.95 5100 ALGEBRA I (D) 39.95 5102 REMEMBER (D) 69.96 5102 REMEMBER (D) 69.96 5104 WEBSTER'S NUMBERS (D) 39.95	9.95 27.95 22.95 9.95 27.95 27.95 19.95 22.95 19.95 19.95 19.95 19.95 19.95

Mindscape

□ 5108 KEYBOARD CADET (D)	39 95	25.95
JIOO KETBOARD CADET (D)	20.05	25.95
□ 5110 BANK STREET MUSIC WRITER (D).	39.95	
5112 CROSSWORD MAGIC (D)	49.95	29.95
5114 THE PERFECT SCORE (D)	69.96	45.95
STILL COLORATE (DAINDOW PRITE (D)	24 05	18.95
□ 5116 COLORME/RAINBOW BRITE (D)	34.75	
5118 THE HALLEY PROJECT (D)	39.95	22.95
5120 INDIANA JONES IN THE		
LOST KINGDOM (D)	29.95	18.95
	20 05	22.95
□ 5122 BANK STREET STORYBOOK (D)	37.75	
□ 5910 THE DOLPHIN'S RUNE (D)	29.95	18.95
□ 5912 THE LUSCHER PROFILE (D)	39.95	22.95
5914 QUAKE MINUS ONE (D)	29 95	16.95
SALA COARE MINOS ONE (D)	20.05	16.95
5916 THE LORDS OF MIDNIGHT (D)	27.75	
5918 SHADOWFIRE (D)	29.95	16.95
3702 BOP 'N WRESTLE (D)	29.95	21.95
3690 INFILTRATOR (D)	29 95	21.95
1 3090 INFILINATOR (D)		
Weekly Reader Buy 1 G	et One	Freel
2512 STICKYBEAR NUMBERS (D)	34.95	14.95
2513 STICKYBEAR BASKETBOUNCE (D)	34.95	14.95
2514 STICKYBEAR OPPOSITES (D)	34.95	14.95
	24.05	14.95
2515 STICKYBEAR ABC (D)	54.75	
2516 STICKYBEAR SHAPES (D)	34.95	14.95
2600 PIC BUILDER (D)	29.95	14.95
5126 STICKYBEAR SPELLGRABBER (D)	29.95	14.95
5126 STICKYBEAR SPELLGRABBER (D).	29.95	
5126 STICKYBEAR SPELLGRABBER (D) 5128 STICKYBEAR TOWN BUILDER (D)	29.95	14.95
5126 STICKYBEAR SPELLGRABBER (D).	29.95	

"Now protect your home and make life easier at the same time"

The X-10 POWERHOUSE[™] Home Control Interface works with your Commodore 64 or 128 to control lights and appliances in your home for security and comfort.

Security!

When you're away, it makes your home look and sound lived in by turning lights and appliances on and off automatically.

Comfort too!

When you're home, it can turn off the TV at night and wake you up to stereo and fresh brewed coffee in the morning. It can even turn on your air conditioner and control your central heating so your home is cool (or warm) when you get home from work.

Special color graphics make programming a snap

You simply pick a room from the display screen by pointing with your joystick and clicking the button (you can also use the keyboard). You choose from a selection of icons (pictures of lights and appliances) and it to go on or off.

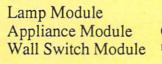


Point to a light or appliance, then choose when you want

place them in the rooms to represent what you want to control. You then point to the light or appliance to be controlled and follow on-screen instructions to set times, or control instantly.

Plugs into a regular 120V outlet

The Interface connects to your Commodore "user port" and to a standard 120V outlet. After it is programmed, it sends digital signals over your house wiring to special X-10 modules. It can control up to 95 Modules throughout your home.





each only







Plug the lamp or appliance into the Module.

Then plug the Module into a standard electrical outlet.

Modules for anything you want to control

There are plug-in Appliance Modules and Lamp Modules. Wall Switch Modules for outside security lights, special 220V Modules for heavy duty air conditioners and water heaters. Plus a thermostat set-back controller to turn your heating or air conditioning down at night and back up in the morning. There is even a Telephone Responder to let you do this from your office.

It won't tie up your computer

Use your computer only for programming. When you've finished you can disconnect the Interface from your computer and keep it plugged into a 120V outlet. It will operate as a stand alone controller with battery



CP290 - controls 95 Modules Automatically, 8 manually.

back-up and will run your home automatically.

Only \$49.95

for the Home Control Interface complete with software and cable. (List price \$99.95)

3-Way Wall Switch Module	\$19.95	List \$24.95
Wall Receptacle Module	\$19.95	\$24.95
Thermostat Set-back Controller	\$29.95	\$39.95

We Love Our Customers 22292 N. Pepper Rd., Barrington, Illinois 60010 312/382-5244 to order

PROTEC

SIDAIEISI LEISOIS

he sequence of the operations performed by a computer program is called the program flow. Every example of program flow can be implemented using only IF/THEN state-

ments. The IF/THEN construct represents the simplest form of conditional branching. In many cases it would be very cumbersome to use only IF/THEN statements. For that reason, high level languages such as BASIC, Pascal, and COMAL provide numerous other "control statements" to simplify programming and readability of programs.

One of the primary distinctions between "unstructured" or "weakly structured" languages such as BASIC or FOR-TRAN and the "structured" languages such as Pascal, COMAL, ADA, and MODULA-2 is the number of advanced program-flow structures available. (The other primary distinction is the number of high-level data structures available.)

On the VIC 20 and the C-64, the program control statements consist of these: GOTO, GOSUB, ON/GOTO, ON/ GOSUB, IF/THEN, and FOR/NEXT. Again, there is no example of program flow which cannot be implemented with some combination of these statements. In many cases, however, the implementation may be difficult and convoluted.

TAKE THIS BRANCH

Look at this simple example. "If the magnetic field increases, then we must use quasi-ion shields, otherwise the super-permeable shields will suffice." A natural program implementation of this algorithm would be:

10 IF (MAGFLD) > (OLDMAGFLD) THEN (SHIEL D) = (QUASIION) : GOTO 30 20 (SHIELD) = (SUPERPERM) 30 ...CONTINUE...

This sequence is cumbersome because of the GOTO 30 to branch around line 20. (Of course the GOTO is executed only if the condition following the IF statement is true.) One way to eliminate the GOTO statement is to rewrite the program as such:

10 (SHIELD) = (SUPERPERM) 20 IF (MAGFLD) > (OLDMAGFLD) THEN (SHIEL D) = (QUASIION) 30 ...CONTINUE...

This looks like a "cleaner" implementation although it is clearly a convoluted representation of the original algorithm.





OR ELSE!

One of the most useful features included in BASIC 7.0 on the C-128 is the ELSE statement. When the outcome of a decision leads to one action or another, the IF/ THEN/ELSE construct provides a natural implementation as shown here:

10 IF (MAGFLD) > (OLDMAGFLD) THEN (SHIEL D)=(QUASIION):ELSE (SHIELD)=(SUPERPERM) 20 ...CONTINUE...

The Ins and Outs of Conditional Branching

The statement(s) following the ELSE are executed only if the condition following the IF is *not* true. Statements between the THEN and ELSE statements are executed only when the IF condition *is* true.

If each of the conditional branches above consisted of much more than a single "LET (SHIELD) = " statement, the program would get into more complications. For example, "If the particle-size is greater than three microns, then put up two-micron shields, fire retros and display the message 'Major meteoritic activity is expected', otherwise remove shields, increase speed by ten percent, and display 'Operation Phase 2 commenced'.

Clearly if the number of statements in either conditional branch will not fit into a single program line, we would probably create a separate subroutine for one or both branches:

10 IF (PARTSIZE) > 3 THEN GOSUB 500 : GO TO 50 20 ... REMOVE SHIELDS...

and C-64 BEST

TRICKS &

A DATA - BE

C-128 CP/M

TIP

PUBLISHED BY

 $(\check{\mathbf{o}})$


USER'S GUIDE

R BOOK PUBLISHED BY

Abacus initia Software

d

Abacus initia Software



Detailed guide presents the 128's operating system, explains graphic chips, Memory Management Unit, 80 column graphics and commented ROM listings. 500pp \$19.95

BASIC Training Guide

6

N HON



Get all the inside information on BASIC 7.0. This exhaustive handbook is complete with commented BASIC 7.0 ROM listings. Coming Summer'86. \$19.95



Introduction to programing; problem analysis; thorough description of all BASIC commands with hundreds of examples; monitor commands; utilities: much more. \$16.95

Abacus Millin Software

ANATOMY OF C-64 Insider's guide to the '64 internals. Graphics, sound, VO, kernal. memory maps, more. Complete commented ROM listings. 300pp \$19.95

ANATOMY OF 1541 DRIVE Best handbook on toppy Stoplates all. Many examples and utilities. Folly commented 1541 ROM listings. 500pp \$19.95 MACHINE LANGUAGE C-64 Learn

6510 code write fast programs. Many samples and listings for complete assembler, monitor, & simulator. 200pp \$14.95 GRAPHICS BOOK C-64 - best reference

covers basic and advanced graphics. Sprites, animation, Hires, Multicolor, lightpen, 3D-graphics, IRQ, CAD, prolections, curves, more. 350pp \$19.95

Presents dozens of programming quick-hitters. Easy and useful techniques on the operating system, stacks, zero-page, pointers, the BASIC interpreter and more. \$16.95

> TRICKS & TIPS FOR C-64 Collection of easy-to-use techniques: advanced graphics, improved data input, enhanced BASIC, 275pp \$19.95 CP/M, more. 1541 REPAIR & MAINTENANCE Handbook describes the disk drive hardware. Includes schematics and techniques to keep 1541 running. 200pp \$19.95 ADVANCED MACHINE LANGUAGE Not covered elsewhere: - video controller, interrupts, timers, clocks, I/O, real time, 210pp \$14.95 extended BASIC, more.

> PRINTER BOOK C-64/VIC-20 Understand Commodore, Epson-compatible print-ers and 1520 plotter, Packed: utilities; graphics dump; 3D-plot; commented MPS801 ROM listings, more. 330pp \$19.95

depth intro to computers in science. Topics: chemistry, physics, biology, astronomy, electronics, others. 350pp \$19.95 CASSETTE BOOK C-64/VIC-20 Comprehensive guide; many sample programs. High speed operating system fast file loading and saving. 225pp \$14.95 IDEAS FOR USE ON C-64 Themes: auto expenses, calculator, recipe file, stock lists, diet planner, window advertising, 200pp \$12.95 others. Includes listings. COMPILER BOOK C-64/C-128 All you need to know about compilers: how they work; designing and writing your own; generating machine code. With working example compiler. 300pp \$19.95

SCIENCE/ENGINEERING ON C-64 In



Insiders' guide for novice & ad-vanced users. Covers sequential & relative files, & direct access com-Describes DOS routines. hted listings. \$19.95 mands. Describes Commented listings.

Learn fundamentals of CAD while developing your own system. Design objects on your screen to dump to a printer. Includes listings for '64 with Simon's Basic. 300pp \$19.95

Abacus initia Software

ADVENTURE GAMEWRITERS HANDBOOK FOR 111 128 1020



Adventure Gamewriter's Handbook Step-by-step guide to designing and writing your own adventure games. With automated adventure game generator. 200pp \$14.95

PEEKS & POKES FOR THE C-64 Includes in-depth explanations of PEEK, POKE, USR, and other BASIC commands. Learn the "inside" tricks to get the most out of your '64. 200pp \$14.95

Optional Diskettes for books

For your convenience, the programs contained in each of our books are available on diskette to save you time entering them from your keyboard. Specify name of book when ordering. \$14.95 each

C-128 and C-64 are trademarks of Commodore Business Machines Inc.

---ware Abacus P.O. Box 7219 Dept. H6 Grand Rapids, MI 49510 - Telex 709-101 - Phone (616) 241-5510

Optional diskettes available for all book titles - \$14.95 each. Other books & software also available. Call for the name of your nearest dealer. Or order directly from ABACUS using your MC, Visa or Amex card. Add \$4.00 per order for shipping. Foreign orders add \$10.00 per book. Call now or write for your free catalog. Dealer inquires welcome--over 1400 dealers nationwide.

Reader Service No. 112

30 ...INCREASE SPEED...
40 ...DISPLAY MESSAGE...
50 ...CONTINUE....
499 END
500 ...PUT UP SHIELDS...
510 ...FIRE RETROS...
520 ...DISPLAY MESSAGE... : RETURN

Now the program flow is significantly more difficult to follow. Of course an experienced programmer (or at least the one who wrote the program) is usually able to figure out how the program works, given enough time, but the program is clearly awkward.

Even with the ELSE statement, multiple-statement branches may not be straightforward to implement. The example above might look like this:

10 IF (PARTSIZE) > 3 THEN GOSUB 500 : EL SE GOSUB 600 20 ...CONTINUE.... 499 END 500 ...(PARTICLE SIZE > 3 SUBROUTINE)... 599 RETURN 600 ...(PARTICLE SIZE NOT > 3 SUBROUTINE)... 699 RETURN

LET US BEGIN (AND BEND)

This is a perfect application for the BEGIN/BEND construct. BEGIN and BEND surround several statements which are treated as a single statement. The example above now becomes:

10 IF (PARTSIZE) > 3 THEN BEGIN
20 ...PUT UP SHIELDS...
30 ...FIRE RETROS...
40 ...DISPLAY MESSAGE...
50 BEND : ELSE BEGIN
60 ...REMOVE SHIELDS...
70 ...INCREASE SPEED...
80 ...DISPLAY MESSAGE...
90 BEND
100 ...CONTINUE....

Using BEGIN/BEND can be somewhat tricky. Normally IF, THEN, and ELSE must all be on the same program line. If multiple program lines are used with BEGIN and BEND, BEGIN must be on the same line and immediately following THEN (line 10 above). After the statements associated with THEN, BEND: must immediately precede and be on the same line as ELSE.

If BEGIN/BEND is used with ELSE, BEGIN must be on the same line and immediately following ELSE (line 50 above). The BEND at the end of the ELSE clause could be at the end of the last statement, separated by a colon, but it is more visible and easier to interpret on its own line (line 90 above).

AROUND IN LOOPS

Computers are particularly adept at performing repetitious operations, namely looping. The FOR/NEXT statements in BASIC 2.0 provide a powerful type of looping, with automatic incrementing or decrementing of the loop variable. FOR/NEXT loops are useful when the number of loop repetitions is known in advance.

Frequently a block of statements is to be repeated until a certain condition has been met, and the number of repetitions is not known beforehand. For this type of looping, the IF/THEN statements are used in BASIC 2.0. For example, consider this simple random letter guessing game. (The computer doesn't give any clues. You merely guess! Perhaps it can be used for typing practice if you type the letters alphabetically.)

```
5 REM - GUESS A LETTER -
10 C$=CHR$(RND(1)*26+65)
20 GET A$: PRINT A$,
30 IF A$=C$ THEN 50
40 GOTO 20
50 PRINT"YOU GOT IT!"
```

With BASIC 7.0, there are several other ways of writing this program. The DO/LOOP statements define a block of instructions to be repeated. Lines 20 through 40 could be written as:

20 DO:GET A\$:PRINT A\$, 30 IF A\$=C\$ THEN 50 40 LOOP

These lines are repeated until A\$ equals C\$ in line 30 and the program branches to line 50.

It is possible to EXIT from the loop by changing line 30 to

30 IF A\$=C\$ THEN EXIT

If the condition in line 30 is met, execution continues with the statement following the LOOP statement in line 40. Using EXIT rather than the line number 50 clarifies the fact that this condition terminates the loop. (Also, when writing the program, you don't have to know the line number in advance.)

Even more useful options include the UNTIL and WHILE statements which may be used with either the DO or LOOP statements. We may rewrite lines 20 through 40 like this:

20 DO UNTIL A\$=C\$ 30 GET A\$:PRINT A\$, 40 LOOP

or this:

20 DO 30 GET A\$:PRINT A\$,

40 LOOP UNTIL A\$=C\$

What is the difference between these two? Very simply, if the condition A is true when line 20 is first executed, line 30 will never be executed in the first version whereas line 30 is always executed at least once in the second version.

To use the WHILE statement, the logic of the conditional test must be reversed. Lines 20 through 40 now look like this:

20 DO WHILE A\$<>C\$ 30 GET A\$:PRINT A\$, 40 LOOP

Once again, the WHILE statement may be used in line 40 instead of line 20. Also line 30 is executed only in the latter case if A=C\$ initially.

Combining the EXIT statement with the DO/LOOP/ WHILE or DO/LOOP/UNTIL statements provides even more flexibility in creating loops of any description.

This wide variety of program control statements allows the programmer to implement algorithms more naturally. Algorithms written in Pascal or Englishlike pseudocode are easily implemented in BASIC 7.0 because of its rich vocabulary.

SORTING THINGS OUT

As a practical example, we will take a sorting algorithm written in Pascal and convert it to BASIC 7.0 and then to BASIC 2.0. Once again, any program flow can be implemented with IF/THEN statements, but the results may be less readable and less natural than with higher-level constructs.

We will start with this slightly modified version of a Pascal algorithm for an "insertion sort" from *Algorithms* by Robert Sedgewick (Addison-Wesley, 1983).

```
A(0) = -1E38
20
130 FOR I=2 TO N DO
135
         BEGIN
140
           V=A(I); J=I;
           WHILE A(J-1) > V DO
150
             BEGIN A(J)=A(J-1); J=J-1
160
170
           END:
180
           A(J) = V
185
         END;
190 END
```

This is an algorithm to sort an array into numerical order. The elements of the array to be sorted are A(1) through A(N) where N must be specified. This method takes the elements one at a time, inserting each in its proper place among the elements already sorted. Elements larger than the current element are simply moved one position to the right (larger j value), then the chosen element is put into the empty slot A(j).

A value which is smaller than any of the actual items

to be sorted is given to element A(0). This allows the smallest item in the actual list to be inserted above it in line 160, when j equals 1. The line numbers in the algorithm correspond to the BASIC 7.0 implementation in the program *Insertion Sort 128* on page 88.

It is obvious that there is very little difference between the stated algorithm and its implementation in BASIC. The subroutine at line 220 fills the array with random numbers from 0 to 99 and prints their values. Then the insertion sort is performed beginning at line 110. Finally the subroutine at line 300 is called to print the sorted array elements.

Note that the indentations help to group the statements within a loop. Indentations may be created by pressing SHIFT-SPACE as the first character after the line number. Then type as many regular spaces as needed.

In this example, only lines 150 and 170 need to be changed to convert the program to BASIC 2.0 for the VIC 20 or the C-64. The array has been converted to a string array to show how text may be sorted as easily as numbers. (See *Insertion Sort 64* on page 88.)

Notice that the logic of the conditional statement in line 150 has been reversed in order that line 160 be executed under the same conditions in this program as it was in the previous program. The characters of the sample string in line 10 are sorted, including the spaces which appear at the front of the list.

It is not difficult to modify this program further in order to read values from DATA statements and sort them. Replace lines 10, 15, and 250 with the following:

```
10 N=20

15 REM CHANGE LINE 10 IF THERE ARE MORE

THAN 20 ITEMS

250 READ A$(K) : IF A$(K)="**" THEN N=K-

1 : GOTO 280
```

Also change semicolons to commas in lines 260 and 340. The last item in the DATA statement should be **. Use these as sample DATA statements:

400 DATA MERCURY, VENUS, EARTH, MARS, JUPITE R 410 DATA SATURN, URANUS, PLUTO, NEPTUNE, **

The program control statements within BASIC 7.0 are very flexible indeed. For users of BASIC 2.0, hopefully it is clear that any type of program branching can be implemented with the FOR/NEXT or IF/THEN statements available within that language, although care must be taken during the translation. For practice, get a book of algorithms and implement some.

SEE PROGRAM LISTINGS ON PAGE 88

All the programs in this issue are available on the Ahoy! program disk. See page 31. This month, Commodore Roots launches into a series of columns dealing with assembly language programming on the C-128 in 128 mode.

CONMCIDCIRIE IRCC

COMMODORE 128 ASSEMBLY LANGUAGE Part I: Mapping the C-128 By Mark Andrews

he Commodore 128 is quite a computer in any programming language. But for the assembly language programmer, it's an especially fascinating machine.

From a programmer's as well as a user's point of view, the C-128 really is three computers in one. It can be used to write and run software for three different systems.

The secret behind the 128's versatility is a most unusual internal architecture. It is built around a microprocessor called the 8502, which has many exciting new features but is also compatible with the 6510 processor used in the Commodore 64. The C-128 also contains a Z-80 chip, which can be used to write and run programs designed for computers equipped with the CP/M operating system.

The main purpose of the C-128's Z-80 chip is to run business-oriented programs originally designed to be used with Radio Shack computers, Kaypro computers, and other CP/M machines. So, even though the Commodore 128 is CP/M-compatible and comes with a Z-80 assembler, it is unlikely that many C-128 owners will spend much time writing Z-80 assembly language programs. I also doubt that 128 owners will spend a lot of time writing C-64 programs, since the C-128 is such a superior machine.

In the next few editions of *Commodore Roots*, therefore, we'll be devoting most of our attention to writing assembly language programs designed to be run on the Commodore 128 in its native 128 mode.

THE C-128'S MEMORY MAP

In order to program the 128 in assembly language, you'll have to become familiar with the machine's memory organization. So that's the first topic we'll address.

The Commodore 128 derives its name from the fact that it comes equipped with 128K of RAM. It also has almost 48K of ROM, and over 300K of additional RAM and ROM can theoretically be installed. In fact, the C-128 was designed to be a 512K computer that comes with 128K of RAM.

Those are some pretty impressive figures, especially when you consider that the 8502 chip used in the C-128, like the 6510 chip built into the C-64, is an 8-bit microprocessor. That means that it can address only 64K of memory at a time. So, even though the C-128 can store large amounts of data in its memory, it can't manipulate all of that data simultaneously.

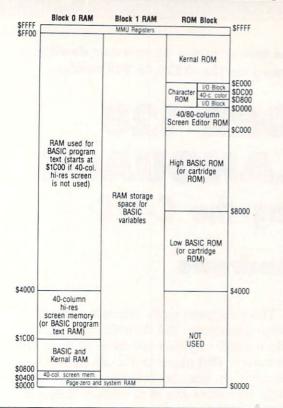
To handle the vast number of bytes that it can store, the C-128 relies on a programming technique called bankswitching. This technique—which was also used to expand the Apple IIc into a 128K computer—is illustrated in Figures 1 and 2 (on pages 26 and 28 respectively).

As Figure 1 shows, the C-128's memory can be divided into three blocks, which I've labeled Block 0, Block 1, and a ROM Block. (Technically, the C-128 also has a RAM Block 2 and a RAM Block 3, but Block 2 is currently identical to Block 0, and Block 3 is identical to Block 1.) Blocks 0 and 1 each contain 64K (or 65,535 bytes) of RAM. The ROM Block is a little smaller; it contains 48K of memory, almost all of it ROM.

Take a close look at the top of Figure 1, and you'll see that Block 0, Block 1, and the ROM Block all share a small strip of RAM at the very top of the C-128's memory. This segment of memory is called a Memory Management Unit, or MMU. It's only five bytes long-from memory address \$FF00 to address \$FF04-but it is the component that manages all of the C-128's bank-switching operations. Since it can be accessed from any block of memory, it can be used as a main switching station, moving from one memory block to another as it keeps watch over all of them simultaneously.

At the bottom of Figure 1, there's another small segment of RAM that's shared by Blocks 0 and 1. This portion of memory, which extends from \$0000 to \$0400, is occupied by Page Zero, the 8510 stack, and other important memory elements that are used by BASIC, userwritten programs, and the C-128's operating system. This block of memory contains RAM, so it isn't accessible

FIGURE 1: C-128 RAM AND ROM BLOCKS



to the ROM block. But its contents are always available to RAM Blocks 0 and 1.

One interesting fact about the C-128 is that its built-in BASIC interpreter uses all three of the memory blocks illustrated in Figure 1. Although the BASIC interpreter itself resides in the ROM block, the RAM in which BASIC programs are stored is in Block 0, and the variables used in BASIC programs are stored in the whopping 64K of free RAM that's available in Block 1. So, when a BASIC program is running, the 128's MMU is almost constantly busy switching between one block of memory and another. All of this MMU activity is usually quite transparent to the BASIC programmer, since the C-128 is designed to take care of BASIC's bank-switching needs automatically.

Unfortunately, when the Commodore 128 is processing an assembly language program, there is nothing automatic about bank-switching. Then it's completely up to the programmer to take care of all bank-switching operations.

Luckily, with the help of a chart such as the one in Figure 1, the concept of bank-switching isn't too difficult to understand. Since the 8502 chip can see only 64K of memory at a time, it is up to the MMU to determine whether the 8502 is looking at Block 0, Block 1, or the ROM Block. To help it carry out this task, the MMU is equipped with a Configuration Register, situated at memory address \$FF00. The Configuration Register has eight bits, which function as follows:

Bit 0 is used to determine whether addresses \$D000 to \$DFFF in the ROM block contain I/O ROM or character data. If Bit 0 of the Configuration Register is clear,

then addresses \$D000 through \$D7FF and addresses \$DC00 through \$DFFF contain I/O ROM, while addresses \$D800 through \$D8FF contain color RAM for the C-128's 40-column screen. If Bit 0 is set, then addresses \$D000 through \$DFFF contain character-generator data. Of course this bit is significant only if the ROM Block is being accessed. When Block 0 or Block 1 is being accessed, addresses \$D000 through \$DFFF contain RAM.

Bit 1 of the Configuration Register determines whether the 8502 will access BASIC ROM or external-function ROM (a ROM cartridge) when it looks at addresses \$4000 through \$7FFF in the ROM Block. This bit is also significant only when the ROM Block is being accessed. When Block 0 or Block 1 is being accessed, addresses \$4000 through \$7FFF contain RAM.

Bits 2 and 3 determine whether the 8502 will see BASIC ROM, external ROM (a cartridge), or RAM when it looks at addresses \$8000 through \$BFFF. The settings of these bits are as follows:

00-BASIC ROM

01-Internal function ROM (not currently used) 10-External function ROM (cartridge) 11-RAM

Bits 4 and 5 determine whether the 8502 will see BASIC ROM, external ROM, or RAM when it looks at addresses \$C000 through \$CFFF and \$E000 through \$FEFF. The settings of these bits are the same as those for bits 2 and 3.

Bits 6 and 7 are used to determine whether the 8502 will see RAM from Block 0 or RAM from Block 1 in memory addresses \$0000 through \$FEFF and from \$FF05 to \$FFFF. The settings of these bits are:

00-RAM from Block 0 01-RAM from Block 1 10-RAM from Block 2 (identical to Block 0) 11-RAM from Block 3 (identical to Block 1)

THE C-128's 15 MEMORY BANKS

Figuring out what memory blocks to use, and how to use them, can be quite a challenging feat. Fortunately, the engineers who designed the C-128 have provided us with a number of helpful programming aids. For example, the C-128 has 15 predetermined memory arrangements that can be incorporated into any program with the help of an easy-to-use Kernal call. Each of these configurations is called a memory bank—a term that can be somewhat confusing, since the word bank, in this context, refers to a preset configuration of memory blocks rather than to a contiguous memory bank.

To lessen the confusion a little, it is helpful to know that most of the C-128's 15 memory banks will rarely, if ever, be of much concern to the average user. Some of the banks are identical to others, and some are designed to be used with memory expansion cartridges and other kinds of ROMs. When the superfluous memory banks are eliminated, only four important memory configurations remain. These banks and their contents are illustrated in Figure 2 (page 28). Their bank numbers, addresses, and contents are:

Bank #	Addresses \$0000-\$FEFF	Contents RAM from Block 0
	\$FF00-\$FF04	MMU
	\$FF05-\$FFFF	RAM from Block 0
1	\$0000-\$03FF	RAM from Block 0
	\$0400-\$FEFF	RAM from Block 1
	\$FF00-\$FF04	MMU
	\$FF05-\$FFFF	RAM from Block 1
14	\$0000-\$3FFF	RAM from Block 0
	\$4000-\$BFFF	BASIC ROM
	\$C000-\$CFFF	40/80 column screen editor ROM
	\$D000-\$DFFF	
	\$E000-\$FEFF	Kernal ROM
	\$FF00-\$FF04	
	\$FF05-\$FFFF	Kernal ROM
15	\$0000-\$3FFF	RAM from Block 0
	\$4000-\$BFFF	BASIC ROM
	\$C000-\$CFFF	40/80 column screen editor ROM
	\$D000-\$DFFF	I/O and 40 column color map
	\$E000-\$FEFF	Kernal ROM
	\$FF00-\$FF04	MMU
	\$FF05-\$FFFF	Kernal ROM

As the above chart shows, Memory Banks 0 and 1 are very similar to each other, and Banks 14 and 15 are also very much alike. From \$0000 through \$3FFF, in fact, all four banks are identical—at least from a read-only point of view. When data is to be *written* to RAM in the \$0000-\$3FFF block of memory, the 8510 chip must be set to access the specific RAM block that will be used. But when data is to be *read* from RAM, any of the 128's four banks can be used, since they are all designed to read RAM from Block 0. From \$4000 through \$FEFF, Banks 0 and 1 both contain RAM, but Bank 0 takes its RAM from Block 0, while Bank 1 takes its RAM from Block 1.

From a read-only standpoint, Banks 14 and 15 are identical except for the segment of memory that extends from \$D000 through \$DFFF. In this range of memory, Bank 14 contains character ROM, while Bank 15 contains I/O ROM and 40-column color RAM.

In all four banks, memory addresses \$FF00 through \$FF04 are occupied by the 8510's Memory Management Unit (MMU). In Banks 0 and 1, though, the MMU is surrounded by RAM, while in Banks 14 and 15 it is an island in a sea of ROM.

When a C-128 user is programming in BASIC, there's a convenient BANK instruction that can be used to switch from one memory bank to another. All you have to do is follow the BANK instruction with the number of the

GREAT PRODUCTS FOR YOUR COMMODORE

promenade C1™

The Eprom Programmer. Thoughtfully designed, carefully constructed, the *promenade* C1[™] is respected around the world for quality and value. The original software controlled programmer does away with personality modules and switches. Intelligent programming capability can cut programming time by 95%! With Disk Software...... still just \$99.50

CARTRIDGE MATERIALS:

CAPTURE™

Take control of your '64 or '128* with this easy to use cartridge. Lets you make a back-up disk of your memory-resident software. Your program is then fully accessible to you and your program can be re-booted from your disk 3-5 times faster. Or make an autostarting cartridge using the *promenade* C1 and a CPR cartridge kit. Its magic!

CAPTURE[™] is a bargain at 39.95

CARTIND GE MATERIAEC.	
CPR-3 - Three socket board, case and 3 eproms, for use with CAPTURE™	29.95
PCC2 - Two 2732 (4K) or 2764 (8K) eproms. For '64 or '128 in 64 mode	4.95
PCC4 - Four sockets for 2764, 27128 or 27256 (32K) eproms. Bank switching 1	
PCC8 - Like the PCC4 but twice the capacity. For multiple programs	29.95
PRB4 - Four sockets, eprom & battery backed RAM combination 2	24.95
PTM2 - Basic 128 mode cartridge board. Two 2764 or 27128 eproms	5.95†
PTM4 - Four sockets, 27128 & 27256 eproms. 128 mode bank switcher	19.95†
PCCH2 - Plastic case for above cartridges (except PCC8)	
Eproms - Always in stock at competitive prices. †available June '86	
*when in 64 mode.	

EPROM ERASERS:

Datarase - Hobbyist eprom eraser, 2 at a time, 3 to 10 minutes	
PE14 - Industrial quality eraser, 7 to 9 at a time	79.95
Starter Set - CAPTURE TH , promenade C1 and one CPR3 kit	
Deluxe Set - CAPTURE'*, promenade C1, Datarase and two CPR3 kits 1	99.95

SHIPPING & HANDLING: USA - UPS SURFACE \$3.00



JASON-RANHEIM 1805 INDUSTRIAL DRIVE AUBURN, CA USA 95603

Reader Service No. 107

TO ORDER TOLL FREE 800-421-7731 FROM CALIFORNIA 800-421-7748 TECHNICAL SUPPORT 916-823-3284 FROM OUTSIDE USA 916-823-3285 MC, VISA, AMEX WELCOME

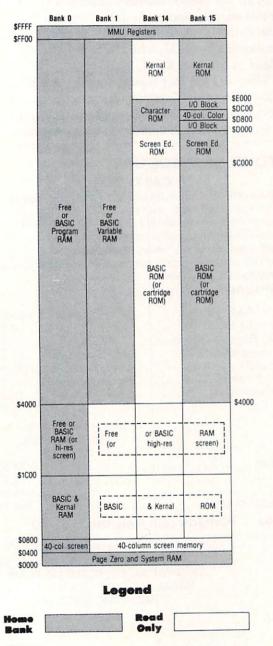
FOREIGN (AIR MAIL ONLY) \$13.00

bank you want to switch to -BANK 0 to switch to Bank 0, BANK 1 to switch to Bank 1, and so on.

Things are not that simple, of course, for the C-128 assembly language programmer. In assembly language, the most direct way to switch banks is to place a value in memory address \$FF00, the 8510 Configuration Register. As pointed out earlier in this column, however, the number that must be stored in \$FF00 to switch banks doesn't usually have much similarity to the number of the bank that is being switched to. For example, in order to switch to Memory Bank 15 in 8510 assembly language, the number that must be stored in memory address \$FF00 is not 15, but 0.

Another way to switch to Bank 0, Bank 1, or Bank 14 (this trick will work only for those three banks) is

FIGURE 2: THE FOUR MOST IMPORTANT C-128 MEMORY BANKS



28 AHOY!

to store a value—any value—in MMU Register \$FF01, \$FF02, or \$FF03. Storing a value in \$FF01 will switch to Bank 0, placing a value in \$FF02 will switch to Bank 1, and putting something in \$FF03 will switch to Bank 14.

The C-128 Kernal also offers some handy utilities for switching from one memory bank to another. One of these is a subroutine called GETCFG, which starts at memory address \$FF6B. To use the GETCFG call, all you have to do is load the 8510 X register with the actual number of the bank you want to switch to (0-15), and then do a JSR GETCFG (jump to subroutine \$FF6B). The value that must be stored in \$FF00 to switch to the desired bank will then be returned in the accumulator, so a switch can be made to that bank with a simple assembly language statement such as STA \$FF00.

To use the GETCFG call, of course, you must be in Bank 15, since that's the home bank of the Kernal ROM in which the routine resides. This restriction also applies to all other Kernal-based bank-switching subroutines.

Two other Kernal routines that can be used in bankswitching operations are INDFET (address \$FF74) and INDSTA (address \$FF77). INDFET can be used to fetch a byte of data from any bank using an operation that emulates indirect indexed (zero-page Y) addressing. INDSTA can be used to store a byte in any bank using an emulation of the same type of addressing. Indirect indexed addressing, as old hands at 6502 assembly language know, is the addressing method that is written using the syntax LDA (nnnn),Y.

To use the INDFET Kernal call, you first have to store the base address that you want to use in a zero-page pointer (this procedure must also be followed for standard indirect indexed addressing). Next, the accumulator must be loaded with the pointer's zero-page address, the X register must be loaded with the desired bank number, the Y register must be loaded with the index (the same as in standard zero-page Y addressing), and INDFET must be called with a JSR instruction. INDFET will return with the desired byte from the desired address stored in the accumulator, but the C-128 will remain in the bank that it started out in.

INDSTA works much like INDFET, but in the opposite direction. To use INDSTA, the programmer must store the base address in a page-zero pointer, store the address of the pointer in memory address \$02B9, load the accumulator with the byte to store, load the X register with the bank number, load the Y register with the index, and do a JSR to \$FF77. The desired byte will then be stored in the desired address in the desired bank, but the original bank setting of the C-128 will not change.

The programs that accompany this column, designed to be used in 40-column mode, illustrate several ways in which bank-switching can be used to copy and modify the C-128's built-in character set. As previously noted, the 128's character data resides in ROM Bank 14. Since this character data is built into ROM, it cannot be written to, so there is no direct way to modify the C-128's built-in character data. By using bank-switching techniques, however, it is possible to copy the 128's character data into RAM, modify it, and then use it by informing the C-128's VIC-II video chip of its new location.

The listing titled COPYCHRS.BAS on page 84 is a BASIC program that copies the C-128's character set from Bank 14 ROM into Bank 0 RAM. The program then modifies the character "@" into a hollow square, and uses that square as a cursor for typing on the screen.

In lines 20 and 40 of COPYCHRS.BAS, the VIC-II chip is told where the new character set is going to be. The C-128's VIC chip is just like the C-64's, and – except for some minor differences caused by bank-switching – operates in exactly the same way. I've discussed the operation of the VIC chip before, and no doubt will again do so in this series of C-128 columns. But for now, let's just say that lines 20 and 40 provide the VIC chip with the information it needs to find our new set of characters.

In line 30 of COPYCHRS.BAS, the start of RAM used for BASIC is moved up to memory address \$4000 so that our new character set won't interfere with the BASIC program that creates it. Next, in lines 50 through 70, the 128's built-in character set is copied from Bank 14 ROM into Bank 0 RAM. Its new address in RAM starts at memory address \$2000-a section of memory reserved for a bit-mapped screen map when high-resolution graphics are used, but free for just about any other use when BASIC is moved out of the way and hi-res graphics are not needed.

Type the COPYCHRS.BAS program and run it, and you'll see that it takes quite a long time to copy a character set using BASIC, even when the operation of the 8510 chip is speeded up with a FAST instruction. A modification of the program, which we'll call COPYCHRS2. BAS, improves matters considerably by calling a machine language subroutine. COPYCHRS2.BAS is created by removing lines 50 and 70 of COPYCHRS.BAS and changing line 60 to read:

60 BLOAD "COPYCHRS.O":SYS 4864

This line loads and executes a machine language routine called COPYCHRS.O. COPYCHRS.O was generated by an assembly language program, COPYCHRS.S, which appears on page 84. COPYCHRS.S was written on a C-128 assembler called *TSDS*, manufactured by the NoSync software company in Port Coquitlam, BC. With minor changes, the program could also be written and assembled using a *Merlin 64*, a *Commodore 64 Macro Assembler* system, or any other assembler that can be used with the Commodore 128 in either C-64 or C-128 mode. If you don't have any assembler at all, you could even write and assemble the program using the C-128's built-in monitor, but then you'd have to convert all the labels and symbols in the program to their actual memory addresses.

As you can see by looking at line 1340 of COPYCHRS.S, it does most of its work while sitting in Memory Bank 15, the home bank of the C-128's built-in

BASIC interpreter. To move the 128's character set from ROM into Bank 0 RAM, the program uses a standard type of memory-copying algorithm that extends from line 1140 to line 1540. Line 1030 stores the program in a block of memory starting at Bank 0, address \$1300-a good block of RAM to use for short to medium length assembly language programs, since it is reserved for foreign language utilities and function key definitions and contains more than 2K of RAM.

To fetch character data from Bank 14, the COPYCHRS.S program uses a subroutine called GET-DATA that starts at line 1570. GETDATA uses the Kernal call INDFET to fetch the data that it needs and then uses a subroutine called STORDATA (which starts at line 1690) to store the data in Bank 0 RAM. STORDATA places an arbitrary value in MMU register \$FF01 to switch to Bank 0, and then uses a standard indirect indexed addressing instruction-STA (MVDEST),Y-to store the needed data in Bank 0. Then it returns to Bank 15 by storing a zero in \$FF00.

Assemble the COPYCHRS.S program and store it on a disk, then run it using the COPYCHRS2.BAS program. You'll immediately see how an assembly language routine can speed up a character-copying operation.

Next month we'll talk about generating high-resolution graphics on the C-128 in its 40-column mode. □ SEE PROGRAM LISTINGS ON PAGE 84



Reader Service No. 108

WORDCOUNT

For the C-128 and C-64

By Bert Halverson

riters have to know how many words they've cranked through the keyboard when the manuscript is finished. Students must mind the mark when the instructor says he wants

a certain number of words in a term paper. Wordcount is an all-BASIC routine that does the job without producing the inevitable mistakes and blurred vision of hand-counting.

The program will run on the C-128 in either mode, or on a "generic" C-64, and it doesn't care whether you have a 40or 80-column screen. It does, however, insist on sequential files.

ELECTRO	NIC ONE*
Encorner	
COMMODORE HARDWARE	Crommodore
C128	
C64 139.99 1541 DISK DRIVE 179.99	Internetting to 1
1571 DISK DRIVE	Entertained B
1702 MONITOR 189.99	the second se
1802 MONITOR	CALL
	(614) 864-9994
PRINTERS STAR SG10 10	P.O. Box 13428 • Columbus, Oh. 43213
PANASONIC 1091	COMMODORE SOFTWARE
EPSON LX80	KUNG FU-EXPLODING FIST 19.99
PANASONIC 1080. 199.99 SEIKOSHA 179.99	KUNG FU-STICKS OF DEATH . 19.99
COMREX	KARATE CHAMP
COMMODORE MPS 1000 239.99	KARATEKA
MISC. HARDWARE	HARDBALL
G-WIZ INTERFACE	PSI TRADING CO
TYMAC CONNECTION	LAW OF THE WEST
PPI	FIGHT NIGHT
XETEC JR. INTERFACE	COPY II
XETEC INTERFACE	JET
COMMODRE 1200 BAUD 149.99	S'MORE
MESSENGER MODEM	FAST LOAD
MONITORS THOMPSON COMPOSITE 14" COLOR	MACH 5
THOMPSON COMPOSITE	MACH 128
THOMPSON (RGB) 259.99	HOME PAK
TENIKA MO 10 14" COLOR 159.99 TENIKA (RGB)	SYLVIA PORTER
TENIKA (RGB)	HOME ACCOUNTANT
XL80 80 COLÚMN BOARD 34.99 1350 MOUSE (FOR 128) 42.99	PRINT SHOP
SPECIAL	WORD WRITER
STAR SG 10 C	MULTI PLAN
HOW TO ORDER: CASHIER CHECK	, MONEY ORDER, MASTERCARD' OR
VISA* (Add % for charge cards) N SHIPPED U.P.S. PRICES SUBJECT	O PERSONAL CHECKS NO C.O.D.'s
SHIFFED U.F.S. PHILES SUBJE	ST TO CHANGE.

SHIPPING: Prompt one day shipping on in-stock merchandise. Ohio residents add 5.5% sales tax. Add \$3.00 on all orders under \$100.00 . . . Add \$5.00 on all

add 5.5% sales (ax. hou concern) orders over \$100.00. INTERNATIONAL: Actual freight charge on all orders outside the continental United States including A.P.O. CALL OR WRITE FOR FREE CATALOG

CALL ELECTRONIC ONE (614) 864-9994

Reader Service No. 116

If you LIST Wordcount in C-64 after SAVEing it from the C-128 mode, you will see some strange squigglies that make no sense at all. Do not try to edit them! They are special C-128 commands which the C-64 doesn't know how to interpret. For that reason you must SAVE Wordcount in the C-128 mode if you want it to run on both computers. If you save it in the C-64 mode-or with a "real" C-64-it will crash on the C-128.

To see the count so far, simply press any printable key and the latest total will appear on the screen. Pressing RUN/STOP in C-128 mode completely aborts the program and closes all files; in C-64 mode you will have to close the files yourself. After a RUN/STOP, enter CLOSE1 and press RETURN.

If your text contains numbers and you don't want them counted, just type "N" and press RETURN when prompted.

Wordcount begins by finding out what kind of computer it's driving. DS\$ in line 5 will contain the disk drive status in C-128 mode, nothing in C-64 mode. If it's a C-128, line 10 checks screen size by trying to define an 80-column display. If you have a 40-column screen, line 190 will set S equal to 40 and print a message warning that the screen will go blank during certain operations. S is then used as a flag to toggle the screen visible and invisible as needed, or to avoid unique C-128 commands if you're in C-64 mode.

The real work begins in line 20. Wordcount starts dragging your file in from the disk, one byte at a time, until lines 30-40 find the beginning of the first word. (The definition of a character was set in lines 150 and 160 when you decided whether or not to count numbers. Because the Commodore ASCII codes for certain punctuation characters (i.e., ASC 58-64) are numbered with the ABC's we're looking for, line 35 has to watch for them and treat them like spaces.

Lines 45-75 loop until lines 65 and 70 detect a space or other character marking the end of the word and increment the counter (W). Hyphenated words count as two. Line 50 prints the total so far if you push any printable key while the count is going on, and line 60 catches apostrophes, which must be treated as characters so the letter that follows won't be counted as a separate word. Once the end is found, the whole process starts over in line 20.

Some readers might wonder why line 35 uses two IF-THENs instead of the shorter AND operator. The answer is speed. AND would force the processor to check both halves of the statement to decide whether to go to 20 or fall through to 40. As it is, if L is not greater than 57, there's no need to see if it's smaller than 65, since both must be true for the branch to occur.

This simple test may surprise you:

- 10 J=TI:FORX=0T01000
- 15 IFL>57ANDL<65THEN20

20 NEXT: J1=TI: PRINT" AND' TOOK" (J1-J)/60 "SECONDS"

- 25 PRINT: PRINT"STAND BY ... ": PRINT
- 30 J=TI:FORX=0T01000
- 35 IFL>57THENIFL<65THEN40
- 40 NEXT: J1=TI: PRINT"IF-THENS TOOK" (J1-J)
- /60"SECONDS!"
- 45 END

The Bug Repellent line codes listed after each line of the program are valid for either the C-64 or C-128 Bug Repellent. Be sure to use the proper Bug Repllent for your computer.

-IR(

The



BEST OF '85 BEST OF 'E	34		
BEST OF '85 BEST OF '85 Multi Draw 64 Multi Draw 64 Multi Draw 64		PROG	RAM DISKS
Tutor Multi ce Bus	nes intervention		ASSETTES
Midpinasia VIC Space LS	tar DESI	BEST GAMES	Why waste time typing?
Talein arl Nan I ariu	BOOK Trace Director	BEST GALL Name That Star	All the programs in this
Alf Multip	TWO dore	Name Time	issue of Ahoy! are avail-
Auto Budget Biorhythin		Alpino Divo	able on disk or cas-
TILE DUNIP AIP	inel Scietat send	I aw id Elot co	sette! Use the cou-
POST	pe Diver Auto Append Auto Append Formatter Formatter	Lawn 3C Elephic Emerald Elephic Construction Co. Construction Co. Space Patrol Space atrol	pon below to order a single disk or tape
	Minuo Wind & End	Spat Time of	or a subscription
Direcanipulato	Fast tro un Utility	Coript Anat Im	as well as the spe-
La	1013	WILL MATRIC LAS	cial disks de-
Jen	Duce Patt Boot Duce Conver '85		
	Multi Draw Come Base Mindory Multi Draw Come Come Contery Lucky Lottery	Gators Nye Dragon Type Gravinauts Mystery at Mycroft	
IGLE ISSUE AND SU	IBSCRIPTION PRICE	S BACK	ISSUES \$8.95

SINGLE ISSUE AND SUBSCRIPTION PRICES

(Postage and Handling Included) July '86 Ahoy! Disk	U.S.A. \$ 8.95	\$ 12.95	\$ 13.95
July '86 Ahoy! Cassette 12-Month Disk Subscription 12-Month Cassette Subscription	\$ 79.95	\$ 99.95	\$124.95
24-Month Disk Subscription 24-Month Cassette Subscription	\$149.95	\$179.95	-

BACK ISSUES \$8.95

stil

NV

In Canada add \$2.00 per issue; outside US and Canada add \$4.00 per issue.

\$8.95	\$8.95					
\$8.95	\$8.95					
\$8.95	\$8.95					
\$8.95	\$8.95					
SPECIFY						
DISK CASSETTE						

\$10.95 EACH (disk only): Best of '84 Best of '85 Best Utilities Best Games

Make check or money order payable to Double L Software. N.Y. State Residents must add 814 % sales tax.

Send coupon or facsimile to: Ahoy! Program Disk/Cassette Ion International Inc. 45 West 34th Street, Suite 407 New York, NY 10001


NAME			
ADDRESS			
CITY	STATE	ZIP	




Contributors to *Ahoy!'s Art Gallery* will receive royalties based on the sale of disks. Send your best work on disk, accompanied by a stamped and self-addressed mailer, to Morton Kevelson, P.O. Box 260, Homestead Station, Brooklyn, NY 11229. Indicate the drawing package that was used to create the image. If you employed a bit map of your own design, indicate the appropriate file parameters, i.e., hi-res or multicolor, location of bit map, screen or color data.

ART GALLERY DISK SALE


Art Gallery images are available on disk. High resolution bit-mapped images are available in DOODLE! format. Multicolor bit-mapped images are available in Koala format. Each disk includes a slide show program for easy viewing. DOODLE! disks include a bit map screen dump utility for the 1525 or properly interfaced dot matrix printer. Koala disks include a set of custom routines for bidirectional conversion to other multicolor formats. The conversion routines were expressly developed for the Art Gallery by Michael Beutjer of K.T. Software, author of the Koala Printer program and Quad Print (June '85 Ahoy!). Formats presently supported are Cadpic, Peripheral Vision, Paint Magic, and Flying Colors. Disks are available for \$15 from Morton Kevelson, P.O. Box 260, Homecrest Station, Brooklyn, NY 11229. Send a stamped and self-addressed envelope for a complete listing (or send \$10 and receive a sample disk of DOODLE! and Koala images with slide shows).







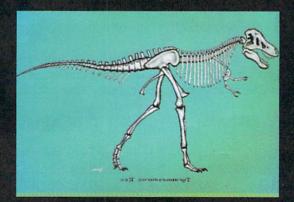
32 AHOY!





Because Morton Kevelson's analysis of the Amiga 1000 operating system (see page 53) ran longer than we expected, we couldn't publish as many examples of the Amiga's dazzling graphics capabilities as we'd planned. This heartbreaking situation has been resolved by turning this month's Art Gallery over to Amiga images. Ace Ahoy! programmer Bob Spirko contributed the bulbous Frog that graces this page and our cover—a low resolution, 32-color image—along with the high resolution World, T-Rex, and Fontaine along the bottom. On the bottom at the extreme left is a photograph digitized with Digiview (call 913-354-9332 for information). Above is the logo of New York City's Amiga Users Group, drawn in low-res by John Song (Bronx, NY), and a low-res image generated by Electronic Arts' Kaleidoscope program (see page 60 for another). The two large outer space photos to the left came to us through the public domain. Anonymous artists, please write to us to be properly credited.







J FIDGITS' (1 MUSIC SCHOOL

For the C-64 By Walter E. Meyers

sychologists have known for many years that different people learn best in different ways. Some have to see something before they understand it; they rely on visual memory.

Others have memories that work best with what they hear: call their orientation "auditory." Still others need to do something to remember it—their memory, we might say, is in their muscles. The great basketball player or dancer, the typist who glides through 80 words a minute, probably learns best by *moving* through a task; we can label that person's memory preference "kinetic."

A minute's reflection on how schools work tells you that they are designed to work best for people who prefer to hear things: teachers tell things to pupils. The eye is secondary to the ear. Notice that we lump together movies, slides, filmstrips, and educational TV under the term "visual *aids*"; rather than being primary in teaching, such things aid or help the ear.

Clearly, though, the best way to teach something is to appeal to as many different senses as possible: have the student see something, hear something, and do something all at the same time. Then provide immediate feedback: let the student know right away if the answer is right or wrong. Finally, reward right answers, but don't make it impossible to get the prize. If a lesson rewards the student for 10 right answers out of 10 questions, some students have only frustration in store because they learn more slowly than others. But if the point of teaching is to have the student master the material, then it does not matter whether the student gets 10 out of 10 right or 100 out of 100 as long as he or she eventually learns the material.

These are the principles on which *Fidgits* (August 1985 *Ahoy!*) was built, and the same principles underly *Fidgits' Music School*.

Here the Fidgits teach the positions of notes on the musical scale (on both G and F clefs), the letter names of the notes, the sounds of those notes, and their positions on a piano keyboard. Here's how it works.

After the Fidgits logo at the start of the game, the instructions appear. While you're reading them, the program is POKEing a customized character set into memory. At this point, the program has already put 51 words into an array of strings. When the game begins, one of those strings will be chosen.

Ω

All the words are made from the names of the C-scale notes – A, B, C, D, E, F, and G. First, the clef that you've chosen – treble or bass – will appear beneath a section of the piano keyboard. The program takes the randomly selected string – let's say it's BABE – and looks at it letter by letter. The first one is B, so the program places a note-shaped sprite on the right space or line and prints a Fidgit beneath it. After it does this four times, we have a staff with the notes, B, A, B, and E on it, and four fidgits with blank sweaters underneath.

Now input begins. The first note and the first Fidgit's sweater turn white as a prompt to enter the name of the note. If you enter B, the reward is immediate and multiple: the Fidgit sings the note, B is printed on his sweater, the letter B appears on the correct key on the keyboard, and the note on the staff turns red. There is no Bronx cheer or similar punishment for a wrong answer: if you hit any other key, the Fidgit scrunches down and waits for another try. The only "penalty" for a mistake is that the note will remain white after you get the right answer, drawing your attention to the line or space you had trouble with.

When you've got the whole string right, there is another reward: the sweaters of the Fidgits now spell out the word hidden in the musical phrase, and they show off by singing the phrase through, this time in major chords. After seven words, the program asks you if you want to play again and gives you an opportunity to change the clef.

If your user is someone whose attention span is a little short for seven words, you can set the number of words in a round to any value you choose. Line 650 reads

650 GAME=GAME+1:IF GAME<7 THEN 350


Just remove "7" from the line and put in its place whichever number you like. Happy Fidgeting!

34 AHOY!

<section-header><section-header><section-header></section-header></section-header></section-header>	Soft	ware	Disc	ounte	ers {	S.D. of A
For Orders Only—1-800-225-7638 PA Orders—1-800-223-7784 Protesting Structure Protesting S						
PA Orders — 1-800-223-7784 • No surcharge for VISA/MasterCard Outs zurcharge for VISA/MasterCard • No surcharge for VISA/MasterCard Curcle Annual Christmas in July Sale — We lowered our prices on docens of tilles or tills month only. • Formation of the surger for tills and t		Free Shipping of orders over \$100 m				
Clustomer Service 412-361-5291 Your card is not charged until we ship Cond Annual Christmas in July Sale—We lowered our prices on dozens of tilles for this month only! Anacys Service 128 Contra A reg Call Service 128 Beach Head (D) 221 Composition Head (D) 221 Composition Hea	PA Orders-	-1-800-223-77	84			terCard
ABACLS BERKELEY Touchisser Football Football Docklasser Space (Tar. Football Space (Tar.	Customer S	ervice 412-36				
Bis in: 128 Control MA Process for low Te Process for low Te <td>Our 2nd Annual C</td> <td>hristmas in July S</td> <td>ale—We've lower</td> <td>ed our prices on d</td> <td>ozens of titles for</td> <td>this month only!</td>	Our 2nd Annual C	hristmas in July S	ale—We've lower	ed our prices on d	ozens of titles for	this month only!
Procent Planetal PORD PROVE Finders Responsibility Total Planetal	Basic 128	SOFTWORKS	Prices too low to	BMX Racer (D) \$7	Playground (D) \$16	Jet (D) \$29
Super Parcal 128 Bank St. Male (D) Star Marker (D) St. Marker (D) St. Marker (D) St. Marker (D) Marke	Power Plan 64 FOR	BRODERBUND	EPYX	Finders Keepers (D) \$7	Factory (D) \$16	Amazon (D) \$21
Beach Head D, Start (Figure Action D) Start (Figure Action D)<	Super Pascal 128	Bank St. Mailer (D) \$33	Breakdance (D) \$9	5-A-Side Soccer (D) \$7	Mickey's Space	Nine Princes in
Leade Board Golf (D):E3 March 129 Mint (D): 520 Mint (D):	Beach Head (D) \$21	Bank St. Speller (D) \$33	Impossible Mission (D) . \$9	Paul McCartney's	Stunt Flyer (D) \$16	Perry Mason: Case
Tornament Dats S14 P.S. Comparison D. S25 Summer Games.210; 323 MICROLEAGUE SIMON 325 Construction Sum 51 Accts. Recovering 120 Raid Over Moscow (D) CARDCO CARDCO The field on (D, 123) Simon 325 Construction Sum 51 Batter Tam Data 100: 515 Simon 325 Construction Sum 51 Batter Tam Data 100: 515 Construction Sum 51 Sum 51 Sum 51 Sum 51 Sum 51 Sum 51	Leader Board Golf (D) \$25	Music Shop (D) \$29	Movie Monster (D) \$23	The Slugger (D) \$7	Winnie the Pooh (D) \$16	Murder (D) \$21
Mech. 128 (F) Start Start	Tournament Disk .\$14	P.S. Companion (D) \$25	Summer Games 2 (D) \$23	MICROLEAGUE	SIMON & SCHUSTER	Accts. Payable (D) \$39
Act TWISION Calc Now (D) 514 Vorage Units (Eq. (D) State State (S) Micro (Roop (S) State State (S) Atten state (S) State State (S) Atten state (S) State State (S) Atten state (S) State	Mach 128 (R) \$33	#1. #2. or #3 \$16 Ea.	Trilogy (D) \$23	General Manager (D) . \$25	Paper Airplane	Data Manager 2 (D) \$33
Alter Ego (Male File Nov (D) 514 Winter Games (D) 522 Accept (D) 523 Accept (D) 533 Accecpt (D)						
Berrowert Time (D) S23 Gunsh P, DD, S23 Gunsh P, DD, S23 Constant P, DD, S23 Dynamic Reader (D) S33 Dynamic Reader (D) S33 <td></td> <td>File Now (D)</td> <td>Winter Games (D) \$23</td> <td></td> <td>Alternative (D) \$25</td> <td></td>		File Now (D)	Winter Games (D) \$23		Alternative (D) \$25	
Celebration Kit(D) 23 Mail Now (D) 14 Adv. Musc System (D) 54 Silent Service (D) 52 Mindbacker Consume (Massel) 52 Mindbacker Consume (Massel) 52 Mindbacker Consume (Massel) 53 Description Silent Service (D) 52 Mindbacker Silent Service (D) 53 Description Silent Service (D) 53 Description Silent Service (D) 53 Description Silent Service (D) 53 Mindbacker Silent Service (D) 53 Silent Service (D)	Borrowed Time (D) \$19	Graph Now (D) \$14	Football (D) \$23	Gunship (D)	SPINNAKER	Dynamic Reader (D) \$33
Gamemaker (D) S2 Simole Basic S19 Bank S1 Music Delta Drawing (h) S9 Partnell 728 S33 Grand Amacrolin Simole Basic Muse System (D) S2 Muse System (D) S2 Facemaker (h) S3 Facemaker (h) S3 Facemaker (h) S3 Switt Calc	Celebration Kit (D) \$23	Mail Now (D) \$14	Adv. Music System (D) \$49	Silent Service (D) \$23	Alphabet Zoo (R) \$9	Inventory Mgmt (D) \$39
Cross-Country Super G.P.r. Int. 549 The Pawn (D) Call Bank 51 Storptook (D 519 Gold Accel Race (R) 59 Sideways 64 or 128, 533 People (D) 519 CRS Strate Note (Rec (R), 59 Gold Accel Race (R), 59 Southactock Accel Race (R), 59 Hailes Project (C), 519 Homework Heigher Wath Southactock Accel Race (R), 59 Southactock Accel Race (R), 59 Southactock Accel Race (R), 59 Hailes Project (C), 519 Homework Heigher Wath Southactock Accel Race (R), 59 Southactock Accel Race (R), 59 Hailes Project (C), 519 Found (R), 59 Early Games (D), 519 Southactock Accel Race (R), 59 Protein Found (R), 59 Law of Wath Weight (R), 59 Hailes Project (R), 59 Found (R), 59 Early Games (D), 519 Southactock Accel Race (R), 59 Found (R), 59 Early Games (D), 519 Southactock Accel Race (R), 59 Found (R), 59 Early Games (D), 519 Southactock Accel Race (R), 59 Found (R), 59 Found (R), 59 Found (R), 59 Found (R), 59 F	Gamemaker (D) \$25	S'more Basic	Elite (D) \$19	Bank St. Music	Delta Drawing (R) \$9	Partner 128 \$39
Hacker (D) SBy vs. Spy (D) Spy vs. Spy (D)			The Pawn (D) Call	Bank St. Storybook (D) \$19		Sideways 64 or 128 \$33
Little Computer Argos Expedition (D) Spy x Spy 2(D) S19 Coloring (R1(D) Word Problems (D) 523 Sideways (128) S14 Preopie (D) 523 Sideways (128) Sideways						
Mindshadow (D) Signac Shuther (D) Signac Shut	Little Computer	Argos Expedition (D) \$9	Spy vs. Spy 2 (D) \$19		Word Problems (D) \$23	Sideways (128) \$43
AccOLADE Orfam House (D) 59 Terms 5 lig Shaleh (D) Dance Fantasy (R) 59 Terms 5 lig Shaleh (D) Personal Financial Financial Counting (R) Personal Financial Financial Dambusters (D) Personal Financial Financial Mod More (R) Personal Financial Financial Mod Financial Mod Financi Mod Financial Mod Financi Mod Financial Mod Financia	Mindshadow (D) \$19	Big Bird's Funhouse(R) \$9	FISHER PRICE	Great British	Writing (D) \$23	Financial Planner(D) \$39
Dambusters (D) S19 Grovers Animal Counting (R) S9 Luscher Profile (D) S19 Word Writer wilds000 S33 Hard Ball (D) S19 Mastering the SAT (D) S4 Memory Manor (R) S9 Spelle (D) S10 Spelle (D) S10 Word Speller (D) S13 Word Speller (D) S13 Word Speller (D) S13 Word Speller (D) S14 Word Speller (D) S14 Word Speller (D) S14 Seame S1. (P14 Seame S	ACCOLADE	Dream House (D) \$9	Dance Fantasy (R) \$9	Halley Project (D) \$19	Kids on Keys (R) \$9	Personal Financial
Hard Ball (D) S19 Mastering the SAT (D) S14 Memory Manor (R) S9 Spelt of Destruction(D) S19 Word Witer wid50000 Law of the Vest (D) S19 Rain Gauge (D) S9 Rain Gauge (D) S9 Sea Spelt of Destruction(D) S19 Monster Voyage (R) S9 Sa AL (D) S39 Spelt of Destruction(D) S14 Monster Voyage (R) S9 Sa AL (D) S39 Factor Factor Factor (D) S14 And Sale (C) S2 And Sale (C) S23 TAONIX Science Grades S4(D) S14 And Sale (C) S23 Factor Factor (D) S19 Science Grades S4(D) S14 Ward Mission (D) S13 Science Grades S4(D) S14 Ward Mission (D) S13 Science Grades S4(D) S14 Science Grades S4(D) S14 Ward Mission (D) S13 Science Grades S4(D) S14 Ward Mission (D) S14 Science Grades S4(Dambusters (D) \$19			Luscher Profile (D) . \$19		
Law of the West (D):S19Math Mileage (D).S29Number Tumbler (R):S9MIRAGEMonster Voyage (R):S30Word Speller (128):S43AMERCANPairod WordPairod WordSa Sapeller (R):S30Story Machine (R):S3Story Machine (R):S3Story Machine (R):S3Story Machine (R):S3Math (D):S12Story Machine (R):S4Story Machine (R):S4Story Machine (R):S14Same S1:Letter GoS16Machine (R):S14Same S1:Artio Gallery 1 (D):S12Artio Gal			Linking Logic (R) \$9 Memory Manor (R) \$9			
AMERICAN Rich Scarry's Electronic Up & Add Tm (R) 59 Generator (D) 533 SPRINGBOARD SA.M. (D) S33 Biology (D) 514 Sesame St. Letter-Go GAMESTAR Prot Word Easy as ABC (D) 523 HG (Games (D) 521 UNISO WORLD Scart (Eaguet	Law of the West (D) \$19	Math Mileage (D) \$9	Number Tumbler (R) \$9		Monster Voyage (R) \$9	Word Speller (128) . \$43
Biology (D) 514 Sesame St. Letter Go On Field Football (D, \$19 Processor (D) 533 Easy as ABC (D) 523 Art Gallery 1(D) \$16 Grammar (D) 514 Sesame St. Pais On Field Football (D, \$19 Find Football (D, \$10 Science: Grades 56(D) Science: Grade 56(D) Science: Grade 56(D) Science: Grade 56(D)	AMERICAN	Rich Scarry's Electronic	Up & Add 'Em (R) \$9	Generator (D) \$33	SPRINGBOARD	S.A.M. (D) \$39
Grammar(D)S14Sesame St. Pals Around Town (D. 59On-Track Racing (D) 516CSM 1541 Aign Kit(D)Graphics Expander for Print Shop (D) 525WEEKLY READER Main (D) 519Science Grades Sdb) 514Success wiAlgebra Call Success wiAlgebra Call <td>Biology (D) \$14</td> <td>Sesame St. Letter-Go-</td> <td>On-Court Tennis (D) \$19</td> <td>Processor (D) \$33</td> <td>Easy as ABC (D)</td> <td>Art Gallery 1 (D) \$16</td>	Biology (D) \$14	Sesame St. Letter-Go-	On-Court Tennis (D) \$19	Processor (D) \$33	Easy as ABC (D)	Art Gallery 1 (D) \$16
Science: Grades 56(b) 514 Success WiAth C all Star Rah Boxing (D) 519 Scape: Copy 2(D) 523 Sickbyear Math (D) 519	Grammar (D) \$14		On-Track Racing (D) . \$16	CSM 1541		
Science: Grades 78(b) \$14 Success windart Call Star Rank Boxing (D) \$19 Copy 2(D) \$23 N.R. Clip Ari Vol 1 (D)\$19 Stickybear Numberg(D)\$19 Us, Geography (D) \$14 Warta Famers (D) \$23 Warda Famers (D) \$23 Karate Champ (D) \$23 Karate Champ (D) \$24 Karate Champ (D) \$23 Karate Champ (D) \$24 Karate Champ (D) \$23 Karate Champ (D) \$24 Karate Champ (D) \$24 Karate Champ (D) \$25 Stickybear Numberg(D)\$19 AccessORIES AccessORIES AccessORIES AccessORIES AccessORIES AccessORIES Motor 6470 3001200 Motor 610 Vizastar 784 Kla (D) Conmander (D) Science 760 Motor 760						
US. Geography (D) 514 DaTA EAST Sargon 3 (D) S33 Sargon 3 (D) S33 Shapshot 64 (R) Call Sinckers (D) S22 Sinckers (D) S19 World Geography (D) 514 Karate Champ (D) S14 Karate Champ (D) S13 Superbase 128 (D) S59 Battle Group (D) S17 Anchor 6470 3001/200 ARTWORX DATA SOFT Onlinonare (D) S16 Superbase 128 (D) S59 Battle Group (D) S17 Battle of Antietram(D) S17 Commusers 159 Battle of Antietram(D) S17 Compuserve Statter 119 Cotter 119 Compuserve Statter 119 <		Success w/Math Call	Star Rank Boxing (D) \$19		N.R. Clip Art Vol. 1 (D)\$19	Stickybear Numbers(D)\$19
World History (D)\$14Kung Fu Master (D)\$23Millionaire (D)\$15Superbase 128 (D)\$15Battle Group (D)\$17Anchor 5470 3001 200Bridge 4 0 (D)\$16Alternate Reality (D)\$25Froject SpaceSuperscript 61 (D)\$17Battalion<	U.S. Geography (D) \$14	DATA EAST	Sargon 3 (D) \$33	Snapshot 64 (R) Call	Stickers (D) \$23	Stickybear Shapes (D) . \$19
Bridge 4 0 (D)\$16Alternate Reality (D)\$25Project SpaceSuperscript 128Superscript 128BaitationBaitationBonus SS, DD\$539 BaInt'l Hocky (D)\$21The Goonies (D)\$19HiTECH EXPRESSIONSVizastar 64 XL8(D)\$77Bonus SS, DD\$539 BaData Disk #1 female\$16Never Ending Story (D)\$19HiTECH EXPRESSIONSVizastar 64 XL8(D)\$77Breathrough in the Ardennes (D)\$37Bonus SS, DD\$539 BaData Disk #1 female\$16Never Ending Story (D)\$19Heart Ware (D)\$19Heart Ware (D)\$19Heart Ware (D)\$10\$33Breathrough in the Ardennes (D)\$37Dotalshare Printer Int\$19Data Disk #3 femaleSis De Sceed Reader 2 (D)\$33INFOCOMUltima 3 (D)\$38Computer 4mbush (D)\$37Disk Notcher\$37Hote I Alien (D)\$7Speed Reader 2 (D)\$43Ballyhoo (D)\$25PROFESSIONALField Strew (D)\$37Dotalshare Printer IntJumpin' Jimmy (D)\$7Digf IL SoLUTIONSEnchanter (D)\$23Deadline (D)\$23Field Strew (D)\$37Dow Jones NewsAvALON\$19ELECTRONIC ARTSInitici (D)\$23Field Strew (D)\$37Ratrieval Kit (6 hrs.)\$14Yumpin' Jimmy (D)\$16Achon 2: Adept (D)Papetback Writer 64 CallInitici (D)\$23Ratrieval Kit (6 hrs.)\$14Yumpin' Jimmy (D)\$19ELECTRONIC ARTSInitici (D)\$24Rat	World History (D) \$14	Kung Fu Master (D) \$23	Millionaire (D) \$16	Superbase 128 (D) \$59	Battle Group (D) \$37	Anchor 6470 300/1200
Int Hockey (D)516Bruce Lee (D)519Station (D)Station (D)Vizastar 124 (LB (D)Station (D)S27Bonus DS, DD57.99 BxData Disk #1 female516Never Ending Story (D)519Card Ware (D)59Vizastar 128 (D)CallBreakthrough in theCompuserve Statter at Advances (D)S37KitS19Data Disk #3 female516DAVIDSONS19Heart Ware (D)S19Heart Ware (D)S19Vizastar 128 (D)CallBreakthrough in theCompuserve Statter of Coll (D)S37KitS19Baker St. Detective (D) S7Speed Reader 2(D)S43Billyhoo (D)S25POTESSIONALS19Disk Case (Holds 50)S9Hotel Alien (D)S7Spell It (D)S33Cut Throats (D)S23SOFTWAREGernany 1985 (D)S37Dow Jones NewsJumpin Jimmy (D)S7Paperback Writer 64 CallHichhike's Guide tothe Galaxy (D)S23Fleet System 2-W PWin2000 word spellKampfgrupe (D)S37Krat1 JoystickS9Jupiter Mission 1999(D)S16Archon 2: Adept (D)S26Fleet System 3(128)S49Ranbie Encounter (D)S14Kard JoystickS9Sunday (D)S16Bard's Tale (D)Sorcerer (D)S25Seed through (D)S16Phantasie (D)S25Computer (D)S17Super BowlS16Bard's Tale (D)Sorcerer (D)S25Sadata 13" ColorSonogy's ReadingNadaine (D)S14Guil Strike (D)S1	Bridge 4.0 (D)		Project Space	Superscript 128 \$59		
Data Disk #1 femaleS16Never Ending Story (D)S19Card Ware (D)S19Vizawrite 128 (D)CallArdennes (D)S37KitS19Data Disk #3 femaleS16DAVIDSONS19Party Ware (D)S14Ultima 3(D)Card Ware (D)S14Data Disk #3 femaleS16Dorute 708 (D)S25Data Disk #3 femaleS19Data Disk #3 femaleS16DAVIDSONMath Blaster (D)S33INFOCOMUltima 3(D)S34Computer 0B (D)S25Disk Case (Holds 50)S9Baker St. Detective (D) S7Speed Reader 2(D)S33Cut Throats (D)S23SOFTWAREGermany 1985 (D)S37Disk NotcherS7Jumpin' Jimmy (D)S7Paperback Writer 64 CallHitchhiker's Guide toChecker 64 or 128S39Kraft JoystickS9AVALON HILLPaperback Writer 128 CallHitchhiker's Guide toIntide(D)S25Fleet System 3(128)S49Mach Birgade (D)S27Jupiter Mission 1999,D233Avx Const. St (D)Pianetfall (D)S23Socrerer (D)S25Norway 1985 (D)S25Sakata 13" ColorSunday (D)S21Chessen Str 2000 (D)Suspect (D)S25Socrerer (D)S25Norway 1985 (D)S25Sakata 13" ColorSunday (D)S21Chessen Ster 2000 (D)Suspect (D)S25Socrerer (D)S25Norway 1985 (D)S25Sakata 13" ColorSuper BowlCarriers at War (D)Synet(D)S24Nachine (D)S14Nachone (D)<	Int'l Hockey (D)					Bonus DS, DD \$7.99 Bx
Data Disk #3 femaleS16DAVIDSONParty Ware (D)S14Ultima 3 (D)S34Computer Ambush (D) S37w(GraphicsS33ARTWORX PXBaker SL Detective (D) \$7Speed Reader 2 (D) \$43Ballyhoo (D)\$25Ballyhoo (D)\$25Disk Drive Cleaner\$9Hole In One Golf (D) \$7Speel It (D)\$33Cull Throats (D)\$22SoFTWARECermany 1985 (D)\$37Jumpin' Jimmy (D)\$7Pord Attack (D)\$33Cull Throats (D)\$23SoFTWAREGermany 1985 (D)\$37Jumpin' Jimmy (D)\$7Paperback Writer 54 CallHitchhiker's Guide tocheck f4 or 128SapFleet System 3 (128)S49AVALON HILL\$19Paperback Writer 128CallInviscicues\$52Atono 2: Adept (D)Planetfall (D)\$23Mack f41 (28)\$49Jupiter Mission 1999(b)\$23Akr Const. Set (D)Planetfall (D)\$23Socrer (D)\$24Atoine Encounter (D)\$14Phantasie (D)\$25Fleet System 3 (128)S49Sunday (D)\$21Chesmaster 2000 (D)Super Charlie Brown'sSuday (D)\$22Sakata 13' ColorComposite MonitorSuber Allo (D)\$16Bard's Tale (D)Super (D)\$23Mach (D)\$25Fleet System 3 (28)Phantasie (D)\$25Terkika MJ22 RGB/compSuber Allo (D)\$21Chesmaster 2000 (D)Super (D)\$22Sakata 13'' ColorColorComposite MonitorSuper BowlS16Barter (D)S23Mack (D) <td>Data Disk #1 female \$16</td> <td>Never Ending Story (D) \$19</td> <td>Card Ware (D) \$9</td> <td>Vizawrite 128 (D) Call</td> <td>Ardennes (D) \$37</td> <td>Kit\$19</td>	Data Disk #1 female \$16	Never Ending Story (D) \$19	Card Ware (D) \$9	Vizawrite 128 (D) Call	Ardennes (D) \$37	Kit\$19
Baker St. Detective (D) \$7Speed Reader 2 (D) \$43Ballyhoo (D) \$25PROFESSIONALField of Fire (D) \$25Disk Drive Cleaner \$9Hole In One Golf (D) \$7Spell It (D) \$33Cut Throats (D) \$23SOFTWAREGermany 1985 (D) \$23Disk Notcher \$57Jumpin' Jimmy (D) \$7DIGITAL SOLUTIONSDeadhine (D) \$29Fleet System 2-W.PGermany 1985 (D) \$25Macharler (D) \$27Pro Boxing (D) \$7Paperback Writer 64 CallHitchiker's Guide tochecker 64 or 128 \$39Macharler (D) \$27Macharler (D) \$27Macharler (D) \$27Kraft JoystickS9AVALON HILLPaperback Writer 128 CallHitchiker's Guide tothidel (D) \$23Fleet System 3 (128) \$49Mach Brigade (D) \$37Kraft JoystickS9Jupiter Mission 1999(D)\$16Archon 2: Adept (D)Panethall (D) \$22Pianetfall (D) \$22Socrerer (D) \$22Socrerer (D) \$22Norway 1985 (D) \$25Sakata 13" ColorSuper BowlCarriers at War (D)Spell breaker (D) \$22Super BowlSocrerer (D) \$22Socrerer (D) \$22Machine (D) \$14U.S.A.F. (D) \$25Teknika MJ22 RGB/compSuper BowlState toro P Aliza (D)Wishbringer (D) \$22Mail Order Monsters (D) \$22Socrer (D) \$22Socrerer (D) \$22Teknika MJ22 RGB/compSuper Bowl (D) \$19Music Const. Set (D)Wishbringer (D) \$22Mail Order Monsters (D) \$22Socrer (D) \$22Machine (D) \$14Suptifier 40 (D) \$19Music Const. Set (D)Zork 2 or 3 (D) \$22Socrer (D) \$22Socrer (D) \$23Socrer (D) \$25Machine (D) \$25Tournament Golf (D) \$19 <td>Data Disk #3 female . \$16</td> <td>DAVIDSON</td> <td>Party Ware (D) \$14</td> <td>Ultima 3 (D) \$34</td> <td>Computer Ambush (D) \$37</td> <td>w/Graphics</td>	Data Disk #3 female . \$16	DAVIDSON	Party Ware (D) \$14	Ultima 3 (D) \$34	Computer Ambush (D) \$37	w/Graphics
Hotel Allen (D)\$7Word Attack (D)\$33Deadline (D)\$29Fleet System 2 – W.PGermany 1985 (D)\$37Down on spellJumpini Jimmy (D)\$7DiGITAL SOLUTIONSEnchanter (D)\$23w/70.000 word spellImperium Galactum(D) \$25Retrieval Kit (5 hrs.).\$14AvALON HILLPaperback Writer 64 CallHitchniker's Guide tothe Galaxy (D)\$23Fleet System 3 (128).\$49Kampfgruppe (D)\$37Panasonic 1080 100Guil Strike (D).519ELECTRONIC ARTSIntide(D)\$25RANDOM HOUSENAM (D)\$25Panasonic 1080 100Jupiter Mission 1999(D)\$23Adv. Const. Set (D)Intisiclues\$55 Ea.RANDOM HOUSENAM (D)\$25Sakata 13" ColorRipper (D).516Archon 2: Adept (D)Spellbreaker (D)\$25RAC's (D)\$14Phantasie 2(D)\$25Sakata 13" ColorSuper Bowl\$21Chessmaster 2000 (D)Suspect (D)\$25Machine (D)\$14Pro Tour Golt (D)\$25Ternikative All All All All All All All All All Al	Baker St. Detective (D) \$7	Speed Reader 2 (D) . \$43	Ballyhoo (D) \$25	PROFESSIONAL	Field of Fire (D) \$25	Disk Drive Cleaner \$9
Pro Boxing (D)\$7Paperback Writer 64 Call Paperback Writer 128 Call Barback Writer 128 Call the Galaxy (D)Hitchhike's Guide to the Galaxy (D)checker 64 or 128\$39Kamptgruppe (D)\$37Kraft Joystick\$9AVALON HILL Guilf Strike (D)\$19ELECTRONIC ARTS Adv. Const. Set (D)Infidel (D)\$25RANDOM HOUSE InvisicluesS5 Ea. Planetfail (D)S25RANDOM HOUSE Alpine Encounter (D)Norway 1985 (D)\$23Kraft Joystick\$9Parthian Kings (D)\$16Archon 2: Adept (D) Super BowlPlanetfail (D)\$22Scheerer (D)\$25Norway 1985 (D)\$22Scheerer (D)\$25Sunday (D)\$21Chessmaster 2000 (D)Suspect (D)\$25Snoopy's Reading Machine (D)\$14Phantasie 2 (D)\$25for C64\$139Sunday (D)\$21Chessmaster 2000 (D)Suspect (D)\$25Machine (D)\$14Rings of Zilfin (D)\$25for C64\$139Sunday (D)\$21Chessmaster 2000 (D)Suspect (D)\$25Machine (D)\$14Rings of Zilfin (D)\$25for C64\$139Sunday (D)\$23Mail Order Monsters (D)Zork 1 (D)\$23ScheBordou\$14Vings of Zilfin (D)\$25Auto Dial ModerSpittire '40 (D)\$23Mail Order Monsters (D)Zork 1 (D)\$25ScheBordou\$14Universal Printer Stand \$16Subma (D)\$19Movie Maker (D)Zork 2 or 3 (D)\$25Sofon ComputerSofTSYNCAuto Dial Moder	Hotel Alien (D) \$7	Word Attack (D) \$33	Deadline (D) \$23	Fleet System 2-W.P.		Dow Jones News
AVALON HILLPaperback Writer 128 Callthe Galaxy (D)\$23Fleet System 3 (128)\$49Mech Brigade (D)\$37Panasonic 1080 100Gulf Strike (D).519ELECTRONIC ARTSInfidel (D).525RANDOM HOUSENAM (D).527Panasonic 1080 100Parthian Kings (D).516Archon 2: Adept (D)Planetfall (D).525RANDOM HOUSENorway 1985 (D).523Phantasie (D).525Sakata 13" ColorRipper (D).516Bard's Tale (D)Socreer (D).525ABC's (D).514Phantasie 2 (D).525Sakata 13" ColorSuper BowlCarriers at War (D)Spellbreaker (D).529Machine (D).514Phantasie 2 (D).225Correget (D).513Sunday (D).521Chessmaster 2000 (D)Suspect (D).523Machine (D).514Pinter (D).525Texinking (D).525SBS 1984 Team Disk. \$14Heart of Africa (D)Witness (D).525ScARBOROUGHRings of Zilfin (D).525Auto Dial ModerSpittire '40 (D).519Movie Maker (D)Zork 1 (D).525ScARBOROUGHWings of War (D).525Auto Dial ModerTournament Golf (D).519Music Const. Set (D)KOALASoston ComputerWings of War (D).525Auto Dial ModerTournament Golf (D).519Music Const. Set (D)KOALAMuppet LearningBuild A Book (D).516Besk ManagerWico BostonSofTSYNCConsultant (6 or 128) S39Racing Dest. Set (D)<					Imperium Galactum(D) \$25 Kampfgruppe (D) \$37	
Jupiter Mission 1999(D)\$23Adv. Const. Set (D)Invisiclues\$5 Ea.Alpine Encounter (D)\$14Norway 1985 (D)\$23printerGreat DealParthian Kings (D)\$16Archon 2: Adept (D)Planetfall (D)\$23Correr (D)\$25Sakata 13" ColorSakata 13" ColorSuper BowlCarriers at War (D)Spellbreaker (D)\$29Snoopy's ReadingPro Tour Golf (D)\$25Sakata 13" ColorSunday (D)\$21Chessmaster 2000 (D)Suspect (D)\$25Machine (D)\$14Pro Tour Golf (D)\$25Fennitor for C128CallSBS 1984 Team Disk. \$14Europe Ablaze (D)Withess (D)\$25Scarbing of 2ilfin (D)\$25Fennitor for C128CallSpittire '40 (D)\$23Mail Order Monsters (D)Zork 1 (D)\$25ScARBOR0UGHWings of War (D)\$25Auto Dial ModemTournament Golf (D)\$19Movie Maker (D)Zork 2 or 3 (D)\$25ScARBOR0UGHSoFTSYNCWice Bat Handle\$17Mastertype (D)\$32Seven Citles of Gold (D)All Titles Available CallMastertype (D)\$23for 128 (D)\$24Verbatim Bulk 5'4Paperclip w/SpellSkylox (D)Skylox (D)Action Biker (D)Action Biker (D)\$17Scherry Disks. CallVerbatim Bulk 5'4Data ModerSkylox (D)Action Biker (D)StrAction Biker (D)\$12SuBLOGICStrVerbatim Bulk 5'4Songwriter (D)StrSkylox (D)Action Biker (D)StrSongwriter (D)<		Paperback Writer 128 Call	the Galaxy (D) \$23		Mech Brigade (D) \$37	Panasonic 1080 100
Ripper (D)\$16Bard's Tale (D)Sorcerer (D)\$25ABC's (D)\$14Phantasie 2 (D)\$25Composite MonitorSuper BowlCarriers at War (D)Spellbreaker (D)\$29Snoopy's ReadingPro Tour Golt (D)\$25for C64\$139Sunday (D)\$21Chessmaster 2000 (D)Suspect (D)\$22Snoopy's ReadingPro Tour Golt (D)\$25for C64\$139SBS 1984 Team Disk. \$14Europe Ablaze (D)Wishbringer (D)\$23Typing Is A Ball,Tusing of Zillin (D)\$25monitor for C128CallSBS Champs Disk. \$14Heart of Africa (D)Witness (D)\$25CARBOROUGHWings of Zillin (D)\$25monitor for C128CallSpittire '40 (D)\$19Movie Maker (D)Zork 2 or 3 (D)\$25SCARBOROUGHWings of War (D)\$25w/software\$24.88Tournament Golf (D)\$19Music Const. Set (D)Muppet LearningBuild A Book (D)\$13Desk ManagerWice Bat stand \$16BATTERIES INCLUDEDPinball Const. Set (D)Keys (D)\$29.95Kastertype (D)\$23for 128 (D)\$25Home Pak (D)\$33Seven Cities of Gold (D)All Titles AvailableCallSongwriter (D)\$12Subcol CallPaperclip w/SpellSkyfox (D)Skyfox (D)Action Biker (D)\$7Champ. Boxing (D)\$16Fight Simulator 2 (D)\$32Gonsultant (64 or 128Super Boulder Dash (D)Action Biker (D)\$37Champ. Boxing (D)\$16Fight Simulat	Jupiter Mission 1999(D)\$23	Adv. Const. Set (D)	Invisiclues \$5 Ea.	Alpine Encounter (D) \$14	Norway 1985 (D) \$23	printer Great Deal
Sunday (D)\$21Chessmaster 2000 (D)Suspect (D)\$25Machine (D)\$14Questron (D)\$25Teknika MJ22 RGB/compSBS 1984 Team Disk. \$14Europe Ablaze (D)Wishbringer (D)\$23Typing Is A Ball,Rings of Zillin (D)\$25Teknika MJ22 RGB/compSBS Champs Disk. \$14Heart of Africa (D)Wishbringer (D)\$23Typing Is A Ball,U.S.A.F. (D)\$37Spittire '40 (D)\$23Mail Order Monsters (D)Zork 1 (D)\$23SCARBOROUGHWisg of War (D)\$25Tournament Golf (D)\$19Movie Maker (D)Zork 2 or 3 (D)\$25Boston ComputerWizad's Grown (D)\$25Tournament Golf (D)\$19One-on-One (D)Muppet LearningBuild A Book (D)\$16SofTSYNCWice Bat Hande\$17Gonsultant (64 or128) \$39Racing Dest. Set (D)All Titles AvailableCallSongwriter (D)\$12Sub ComputerWice Bat Hande\$17Paperclip w/SpellSkyfox (D)Skyfox (D)Action Biker (D)\$7Champ. Boxing (D)\$16Fi.S. Scenery Disks. CallVerbatim Bulk 5%Bat TERRINGSuper Boulder Dash (D)Action Biker (D)\$7Champ. Boxing (D)\$16Fi.S. Scenery Disks. CallVerbatim Bulk 5%	Ripper (D) \$16	Bard's Tale (D)	Sorcerer (D) \$25	ABC's (D)	Phantasie 2 (D) \$25	Composite Monitor
SBS Champs Disk.\$14Heart of Africa (D)Witness (D)\$25Charlle Brown (D)\$14U.S.A.A.F. (D)\$37Total Auto Answer/Spittire '40 (D)\$23Mail Order Monsters (D)Zork 1 (D)\$23SCARBOROUGHWings of War (D)\$25Auto Dial ModemTitle Bout (D)\$19Movie Maker (D)Zork 2 or 3 (D)\$25Boston ComputerWings of War (D)\$25Auto Dial ModemTournament Golf (D)\$19Music Const. Set (D)KOALADiet (D)\$33SOFTSYNCWice Bat Handle\$17BATTERIES INCLUDEDPinbail Const. Set (D)Keys (D)\$29.95Mastertype (D)\$2364 or 128 (D)\$25Wice Bat Handle\$17Home Pak (D)\$32Seven Cities of Gold (D)All Titles AvailableCallSongwriter (D)\$12SUBLOGICSpilonVerbatim Bulk 5/4Paperclip w/SpellSuper Boulder Dash (D)Action Biker (D)\$7Champ. Boxing (D)\$16Fis Scenery Disks. CallDs. DD\$69/100	Sunday (D) \$21	Chessmaster 2000 (D)	Suspect (D) \$25	Machine (D) \$14		
Spittire '40 (D)\$23 Title Bout (D)Mail Order Monsters (D) Zork 1 (D)Zork 1 (D)\$23 Zork 2 or 3 (D)SCARBOROUGH Boston ComputerWings of War (D)\$25 Wizard's Crown (D)Auto Dial Modem wisoftwareTournament Golf (D)\$19 Sushima (D)Music Const. Set (D) Pinball Const. Set (D)KOALA Muppet Learning Keys (D)SOFTSYNC Muspet Learning Net Worth (D)SOFTSYNC Diet (D)Wings of War (D)\$25 Wizard's Crown (D)Auto Dial Modem wisoftwareBATTERIES INCLUDED Ponsult (64 or 128) \$39 Paperclip w/SpellPinball Const. Set (D) Skyfox (D)LEARNING COMPANY All Titles AvailableNet Worth (D)\$12 Songwriter (D)S12 64 or 128.Auto Dial Modem wisoftwareWico Bat Handle\$17 Wico BostPaperclip w/Spell 64 or 128.Super Boulder Dash (D)All Titles Available Call MASTERTRONICNet Worth (D)\$13 Songwriter (D)\$16 F.S. Scenery Disks. CallVerbatim Bulk 5¼ DS. DDS59/100			Wishbringer (D) \$23	Charlie Brown (D) .\$14	Rings of Zilfin (D)\$25	
Tournament Golf (D). \$19Music Const. Set (D)KOALADiet (D)\$33SOFTSYNCUniversal Printer Stand \$16Tsushima (D)\$19One-on-One (D)Muppet LearningBuild A Book (D)\$16Desk ManagerWico Bat Handle\$17BATTERIES INCLUDEDPinball Const. Set (D)Keys (D)\$29.95Mastertype (D)\$2364 or 128 (D)\$25Wico Bosc\$12Consultant (64 or 128) \$39Racing Dest. Set (D)All Titles AvailableAll Titles AvailableCallSongwriter (D)\$12SUBLOGICSongwriter (D)\$23Paperclip wiSpellSkyfox (D)Skyfox (D)Action Biker (D)\$17Champ. Boxing (D)\$16Fis. Scenery Disks. CallVerbatim Bulk 5%64 or 128Super Boulder Dash (D)Action Biker (D)\$17Champ. Boxing (D)\$16Fis. Scenery Disks. CallDiet 5%	Spitfire '40 (D) \$23	Mail Order Monsters (D)	Zork 1 (D) \$23	SCARBOROUGH	Wings of War (D) \$25	Auto Dial Modem
BATTERIES INCLUDED Pinball Const. Set (D) Keys (D) \$29.95 Mastertype (D) \$23 64 or 128 (D) \$25 Wico Boss \$12 Consultant (64 or 128) \$39 Racing Dest. Set (D) Hacing Dest. Set (D) LEARNING COMPANY Net Worth (D) \$39 Trio 128 (D) \$43 Verbatim Bulk 5/4 Home Pak (D) \$32 Seven Cities of Gold (D) All Titles Available Call Songwriter (D) \$12 SUBLOGIC SS. DO \$59/100 Paperclip w/Spell Super Boulder Dash (D) Action Biker (D) \$37 Champ. Boxing (D) \$16 F.S. Scenery Disks Call DS. DD \$69/100	Tournament Golf (D) . \$19	Music Const. Set (D)	KOALA	Diet (D) \$33	SOFTSYNC	Universal Printer Stand \$16
Home Pak (D) \$32 Seven Cities of Gold (D) All Titles Available Call Songwriter (D) \$12 SUBLOGIC SS, DD \$59/100 Paperclip w/Spell Skyfox (D) MASTERTRONIC SiERRA Flight Simulator 2 (D) \$32 Verbatim Bulk 5 ½ 64 or 128 \$49 Super Boulder Dash (D) Action Biker (D) \$57 Champ. Boxing (D) \$16 F.S. Scenery Disks Call DS, DD \$59/100	BATTERIES INCLUDED	Pinball Const. Set (D)	Keys (D) \$29.95	Mastertype (D) \$23	64 or 128 (D) \$25	Wico Boss \$12
Paperclip w/Spell Skyfox (D) MASTERTRONIC SIERRA Flight Simulator 2 (D) \$32 Verbatim Bulk 5 ¼ 64 or 128\$49 Super Boulder Dash (D) Action Biker (D) \$57 Champ. Boxing (D) \$16 F.S. Scenery Disks Call DS, DD DS, DD \$69/100	Home Pak (D) \$32	Seven Cities of Gold (D)	All Titles Available Call	Songwriter (D) \$12	SUBLOGIC	SS, DD \$59/100
				SIERRA Champ. Boxing (D)\$16		

2

*Ordering and Terms: Orders with cashier check or money order shipped immediately. Personal/company checks, allow 3 weeks clearance. No C.O.D.'s. Shipping: Continental U.S.A.—Orders under \$100 add \$3; free shipping on orders over \$100. PA residents add 6% sales tax. AK, HI, APO, FPO, PR—add \$5 on all orders. Sorry—no International orders. Defective merchandise will be replaced with same merchandise. Other returns subject to a 15% restocking charge—NO CREDITS! Return must have authorization number (412) 361-5291. Prices subject to change without notice. Summer Hours Mon.-Fri. 9 A.M.-5:30 P.M. EDT + Sat. 10 A.M.-5 P.M. EDT



he old mansion at the top of the hill had seemingly been deserted for years. The elements had eaten away at the huge entrance door until it resembled a skull, and the building itself was often referred to as Skull Castle. Once in a while someone would take a walk up to the aging structure to look around. Usually this person would never be heard of again Some actually claim to have heard music and the sound of dancing coming from the "castle."

One stormy day you decide that you can stand the mystery no longer. You take a walk to Skull Castle and decide to go inside. What you see is astounding. Skulls and skeletons are flying around everywhere. You hear voices. The people that were never heard from are calling you for help. Your attention is diverted by a poster on the wall: "TONIGHT ONLY-SEE THE DANCING SKELETTES!" You must help the others escape by finding four keys to unlock the doors which they are trapped behind. But beware the Skull of Skull Castle!

Escape From Skull Castle is an 'arcadventure' for the Commodore 64. An 'arcadventure' is an arcade game which uses an adventure game theme. There are elements from both types of games, but is played mainly as an arcade game. You accomplish a goal as in an adventure game, and you score points as in an arcade game.

THE GAME

The title screen shows an outside view of Skull Castle. The playing screen takes you inside the castle. Small skull chasers surround the playing screen. Skeletons and different color skelettes are placed around the playing area. You are the figure at the bottom left.

You begin the game with four players. A red key is located at the right side of the screen. Your goal is to get four keys before time runs out on the clock. Moving your player with the joystick, you must avoid everything in the castle except the key. You have plenty of time to get the keys before the clock runs out. By studying the various movement patterns of the skeletons and skelettes, you can plan the best path to the key. You will find "safe" areas on the screen where you can wait until it is safe ic books of the '80's. I enjoyed writing Escape From Skull to grab a key.

If a skeleton, skull chaser, or skelette gets you, you will get to see the dancing skelettes. These skull-like creatures will sprout arms and legs and do a little dance while

ESCAPE FROM **SKULL CASTLE**

For the C-64 **By James C. Hilty**

you lose a man. If you lose all four men, the game is over. If you get four keys, you receive bonus points and the timer is set back to the beginning, giving you the chance to save someone else. You also receive 100 points for every key that you manage to get. You will need to develop a good deal of speed and strategy to be successful in your rescue attempts.

GRAPHICS

Escape From Skull Castle features many realistic graphics that were achieved in different ways. I wanted the castle to be as realistic as possible and first considered bit-mapping the title screen. This, however, would have involved using machine language bit map routines as well as a lot of DATA statements. Instead, I chose to use custom characters. 57 custom characters were defined and put at screen codes 128 to 187 (the reverse character code). By using PRINT statements, the title and playing screens were created. The skull-like door on the castle consists of 54 custom characters which I designed by literally taping pieces of graph paper together. Custom characters also make up the skull chasers and the skeletons. The playing figure, key, and the skelettes are sprites which rotate through different sprite pointers to animate them. The sprites are moved by an interrupt routine, and a machine language routine combines with random numbers to move the characters on the screen. Most of the time spent designing this game was spent on graphics design away from the computer. Character and sprite editors are great tools, but I still find pleasure in designing graphics using graph paper and then transferring my work to the computer.


TOTAL EFFECT

By combining graphics with sound and an offbeat story, I hoped to create an environment that was a little scary and at the same time humorous. The dancing skelettes add comic relief, and they make losing a man a little easier to take.

Computer games are for enjoyment. They are the com-Castle, and hope that you enjoy playing it. Beware of the Skull who lives in Skull Castle, and say hello to the dancing skelettes for me. \Box

SEE PROGRAM LISTING ON PAGE 90

<text></text>			Sorry. Sorry.	ISSUE #24-DEC. '85 \$4.00 Speech synthesizers! The IBM Connec- tion! The year's 25 best entertainments!
ISSUE #3-MAR. '84 \$4.00 Anatomy of the 64! Printer interfac- ing for VIC & 64! Educational soft- ware series begins! And ready to en- ter: Address Book! Space Lanes! Ran- dom Files on the 64! Dynamic Power!	ISSUE #10-OCI C-64 graphics program graphics! Joystick prog ready to enter: VIC 4 erating System! BAM Emerald Elephant! La	ns! Bit-mapped gramming! And 0 Column Op- Read & Print!	ISSUE #16-APR. '85 \$4. Assembly language column begin Programming the joystick! 1541 di drive alternatives! And ready to ent Hop Around! Faster 64! Booter! E check! BASIC Trace! Space Hunt	ns! Build a speech synthesizer! Survey of sk sports games! And ready to enter: The Martian Monsters! Streamer Font! Micro- sim! The Haunted Castle! Knockout! In-
ISSUE #5-MAY '84 \$4.00 Future of Commodore! Inside BASIC storage! Memory management on the VIC & 64! Guide to spreadsheets! And ready to enter: Math Master! Air As- sault! Biorhythms! VIC Calculator!	Music programs & key 64! Graphics feature of	yboards for the continues! And yord processor! e Character Set	ISSUE #17-MAY '85 \$4. Disk drive enhancements! Install a set switch! Assembler escapades! A ready to enter: Super Duper! Two-C umn Directory! DSKDU! Raid! Du Plus! Font Editor! Tile Time!	re- Windows! Build an auto-exec cartridge! Align your 154!! Survey of flight simula- tors! Structured programming! And ready
ISSUE #6–JUNE '84 \$4.00 Game programming column begins! Program generators! Rupert on input- ting! Memory management continues! And ready to enter: Post Time for the 64 & VIC! Alpiner! Sound Concept!		rs! 1525 printer aracters! User cal! Diving into enter: Construc-	ISSUE #18-JUNE '85 \$4. Music & graphics entry systems! He modems work! Inside the 6510! A ready to enter: Quad-print! Mappi 4.4! Towers of Hanoi! Speedy! Du Shoot! The 6510 Simulator!	ow Programming educational games! Memory dumpers! Choosing a copy program! Cus- tom characters! And ready to enter: Ahoy!
ISSUE #7-JULY '84 \$4.00 MSD dual disk drive! Database buyer's guide! Training your cursor! Screen displays! File Sleuth! Users Groups! And ready to enter: Renumbering! Checklist! Math Defender! Brisk!		prites! 1541 de- n! Ghostbusters! tra Mail! Music tureland! Mid-	ISSUE #19-JULY '85 \$4. PROM programming! 3-part harmo ies on VIC/64! Speeding pixels! A ready to enter: Auto-Append! Scr Analysis! Wizard of Im! Lucky L tery! Brainframe! Etch! Printat!	On- Comet catching! Survey of action and strategy games! Screen dumping! And ipt ready to enter: Chrono-Wedge! Mr. Mysto!
ISSUE #8-AUG. '84 \$4.00 Choosing a word processor! Compu- tational wizardry! Creating your own word games! Sound on the 64! And ready to enter: Micro-Minder! Direc- tory Assistance! The Terrible Twins!	ISSUE #14-FEB Printer interfacing! Mu Modems! Bulletin boa game design! And read turewar! Fontasia! VIC ance Agent! Flankspee	alticolor sprites! ards! Theory of dy to enter: Fu- C Eraser! Insur-	ISSUE #20-AUG. '85 \$4. Inside the 128! Read-world simu tions! Sound effects! And ready too ter: Windows! Formatter! Sound Rama! Screen Dump! Selectachror Disintegrator! Fidgits! Gators N Snak	128 graphic bit map! Epyx strategy guide! en- 128 commands! ML music programming! -a- And ready to enter: Bigprint! Star Search! ne! Failsafe! English Darts! Ski Folly! Free
ISSUE #9-SEPT. '84 \$4.00 Program your own text adventure! Build a C-64 cassette interface! Vid- eo RAM! And ready to enter: Salvage Diver! DOS! Sound Explorer! The Castle of Darkness! Base Conversions!	Making multiscreen ga side the Plus/4! Com And ready to enter: Old grammable Functions!	ameboards! In- imodore DOS! d Routine! Pro- Automatic Line	ISSUE #21–SEP. '85 \$4. Inside the 1571 drive and 128 keyboa Sprite programming! And ready to o ter: Fastnew! Go-Lister! File Loo Dragon Type! Superhero! Auto-Ge Moxey's Porch! Fish Math!	rd! Debugging dilemmas! Public domain soft- en- ware! Winning at Ultima! Computer Aided Design! And ready to enter: LazyBASIC!
If you have a modem and want	Ack issues	Copi	end Me The Following: ies of issue number ies of issue number ies of issue number	Enclosed Please Find My Check or Money Order for \$ (Outside the USA please add \$1.00 for every copy)
call Ahoy!'s Bulletin Board Ser- 4 vice at 718-383-8909.	ION ITERNATIONAL INC. 5 West 34th Street Suite 407 Iew York, NY 10001	NAME ADDRES CITY	SSTATE_	ZIP CODE



□ Twelve Issues for \$21.95 (\$29.25 Canada and elsewhere) □ Twenty-four Issues for \$41.75 (\$54.25 Canada and elsewhere)

Name____ Address__

City____

State____

Send coupon or facsimile to: ION INTERNATIONAL INC. 45 West 34th Street, Room 407, New York, NY 10001

Zip_

SCREEN SLEUTH

For the C-64 By Buck Childress

ver meet the PEEK and POKE Mob? They're the meanies that attack your brain while you're frantically scrambling to find the codes and locations for those splendid graphics you want to add to your latest creation. You just finished moving all around the screen printing neat little characters to pick and choose from. Those little jewels in each carefully selected location will put the finishing touches on that soon-to-be masterpiece. Now, if you can just figure out what they are and where to POKE 'em before the PEEK and POKE Mob steals your overwrought brain, the program of the century will be complete. You'll know if the Mob has you in its grip when you start mumbling something about hideouts and two guys in a police car. Don't let the PEEK and POKE Mob escape with your brain. Capture 'em out with Screen Sleuth!

Screen Sleuth instantly lets you know the CHR\$ and POKE codes, character color number, and screen and color RAM locations of any character on the screen, even custom characters. If you spend much time with graphics, *Screen Sleuth* will be a brain saver.

After saving a copy of *Screen Sleuth* you can run it. The loader will poke the machine language data into memory and *Screen Sleuth* will be ready for patrol. Now type SYS 49152 and press RETURN.

To go Sleuthing, just cursor to the character in question and press the RUN STOP key, then release it (don't press RESTORE). Screen Sleuth waits for the RUN STOP key to be released so that it won't interfere if you're in the process of listing or stopping a program. The top line of your screen will clear and a lineup of five numbers will appear. Their identities, from left to right, are CHR\$ (ASCII) code, POKE (character display) code, character color number, screen RAM location, and color RAM location. An asterisk (*) after the CHR\$ number signifies a reversed character. A question mark (?) in place of the CHR\$ number means a match between the CHR\$ number and POKE code wasn't found (highly unlikely). The numbers are printed in black so that they'll show up against any screen color. If the screen color happens to be black, don't panic. The numbers will automatically be printed in white.

To return things to normal, press any key (except RE-STORE). Whatever was originally on the top line of the screen will reappear along with all of the corresponding colors. The cursor will return to its original position and color as well. Everything will be just as it was before. It's as simple as that. You can cursor all over and investigate as many things as you like without disturbing any-



thing on the screen.

Screen Sleuth is headquartered in a free area of RAM from 49152 through 49609, so you can load, save, and run programs on a non-interference basis, providing they don't put data in Screen Sleuth's headquarters. If for some reason you want to disable Screen Sleuth, press the RUN STOP/RESTORE combination. SYS 49152 will reenable it.

If you want "just the facts," call on Screen Sleuth!

SONY	RIBBONS Sold in sixes, price each. Epson MX-70780 2.59 Epson MX-100 3.99
3½" Single Sided Disks Boxed in tens. 30+ 50+ 1.72 1.69 1.72 1.69 Boxed in 100's, wrapped in 50's. 50+ 100+ 1.64 1.59	Epson LQ 1500 4.99 NEW Epson LX80 4.99 Okidata Micro 801/ 82A/83A/92/92 1.29 NEW Okidata 192/182 5.99 Okidata Micro 84/94
Nashua. Boxed in tens 50+ 100+ 3½" SS 1.47 1.39 5¼" SS/DD 84 .79 5¼" DS/DD 89 .84	Black
In Illinois 1 800-FOR-FLEX 7 to 7 Central Time or 1 (312) 351-9700 10 to 3 Saturdays	(Retail Value \$36.00) Shipping/handling additional. Mini- mum order \$5000 Visa, MasterCard and Prepaid orders accepted. Corpo- rations rated 324 or better and govern- ment accounts are accepted on a net bonal \$500 special handling charge - APO, FPO, AK, H & PB orders add an

Reader Service No. 109



PUBLIC NOTICE

We are an authorized liquidator of consumer products that must be quickly sold at drastic price reductions for many reasons, such as: Discontinued lines. Last year's models. Distributor's surplus. Cancelled orders. Bankruptcy. Factory overproducton. Out-of-season products. Tailends of inventories.

Whatever the reason for the liquidation you are assured of fine quality at money-saving low prices! Supplies are limited. Order now!

COMMODORE COMPATIBLE HARDWARE



COMREX™ by EPSON® **3" COLOR MONITOR**

- · Liquidation of a discontinued model
- Can be used with your VCR.
- Superior color picture quality. Manual controls for tint, color,
- contrast, horizontal, center and vertical hold. Power indicator light, video and
- sound input terminals.
- 270 line resolution.

Acct No.

Name Address .

City

State

Phone_

Sign Here

- 40 character (8 x 8) x 24 line display.
- Size: 14" H x 133/4" W x 151/2" D. Does not include connection cable. (Contact local stores.)

ZIP

Compatible with Commodore 64K™ and Apple II® Series

Limited Factory Warranty: 2 Years on Parts and Labor: **3 Years on Picture Tube**

Mfr. List Price \$249.00



Shipping, handling: \$12.00

DISK DRIVE

FAMOUS U.S. BRAND

Are you still wasting time using just ONE drive? Buy a SECOND drive to make quick back-up copies...and to use double-drive software with ease.

- Commodore compatible (C64, SX64)
- 2K RAM, 16K ROM, Maximum storage of 170K formatted data, 35 tracks.
- Uses 51/4" floppy diskettes. Serial interface.

Sorry, we are not permitted to print the famous brand name. But we can tell you if you call us Toll-Free.

These are factory reconditioned units, warranted by the U.S. manufacturer!



Famous Brand LETTER QUALITY PRINTER COMMODORE Commodore compatible (C64, SX64, Plus/4, TRACTOR FEED C15, VIC20). Liquidation is due to discontinued Add to your present equipment for office model. Now use continuous paper quality appearance of letters, reports. AND single sheets in your Commo-• Prints 18 cps. Bi-directional printing. dore 803. Quickly snap in this tractor Triumph-Adler compatible printwheel. feed unit. When installed, you can Upper/lower case letters, numerals, symbols. still use your friction feed, too! Spacing: 10, 13, 15 cpi. or proportional selectable. 48 lines per inch maximum. 90-Day Limited Factory Warranty. 13" max. paper width (11" printable width). Mfr. List: \$39.95 \$1 Original List: \$395.00 \$ Liquidation Price . --Item H-1267-7004-286 Liquidation Price . . With Factory Warranty. Shipping, handling: \$4.00 Item H-1267-4184-016 Shipping, handling: \$11.50 C.O.M.B. Direct Marketing Corp. Item 14605 28th Ave. N./Minneapolis, MN 55441-3397 SEND ME THE ITEMS I HAVE LISTED BELOW Item H-1267 Sales outside continental U.S. are subject to special conditions. Please call or write to inquire. Send items shown at right. (Minnesota residents add 6% sales tax. Sorry, no C.O.D. orders.) S/H D My check or money order is enclosed. (No delays in Item No # Item Price processing orders paid by check, thanks to TeleCheck.) Charge to my: □ VISA® □ MasterCard ... Exp PLEASE PRINT CLEARLY

Factory Reconditioned



Reader Service No. 137

CHECK-MATE!

Chess Programs for the Commodore 64

By Ted Salamone

Finding a decent opponent for chess is only a little less difficult than meeting Ms. or Mr. Right in the local singles bar. In some ways it is even harder.

After all, you not only want a pleasant person who is gracious in defeat and magnanimous in victory, but he or she should be fairly close to you in ability so that the contest will be more or less evenly matched.

Computer chess answers all these needs. Of course, it can't provide the same warm companionship as a human opponent, but pawn-pushing programs compensate by presenting a dazzling array of options and, in most cases, precisely adjustable difficulty settings.

Consumers on a shoestring will especially appreciate a new chess title from Green Valley Publishing (a.k.a. ShareData). The publisher has released *Chess Champion* as part of its \$8.00-a-disk "Load 'N' Go" line. The newest title on the market, it includes operating instructions, but not the rules of chess, right on the disk.

The chessist enters moves using a grid system which labels ranks "A" through "H" and marks the files "1" through "8". The move-codes are simple. For instance, D2-D4 specifies the shift of a pawn from square D2 to square D4.

The function keys permit the gamer to list (onscreen) all the previous moves, changes the board setup, or start a new game. Seven levels of play are available. The user can elect to play the Black or White and take back moves, though the instructions do not properly explain the latter procedure. You cannot force the computer to move if it takes too long to respond, and there's no "Help" feature.

On a brighter note, the program automatically invalidates illegal moves. *Champion* displays an error message, identifying any problem which is preventing the disk from functioning smoothly.

The graphics feature crisp black and white pieces on blue and light blue squares. The appearance of the display also suggests that this program is derived, at least in part, from the *Sargon* programs. *Champion Chess* cannot be used as an electronic board by two human opponents; only solitaire play is possible.

Despite these problems, *Champion Chess* is a surprisingly strong basic chess program. At the price, novices can afford to test the waters with this one.

Sargon II (Hayden) is packaged with written documentation, but the booklet covers little more than how to operate the disk. This seems a sad omission for what is generally billed as an entry level program.

Sargon II itself is well-suited to beginning chessists. It incorporates an invaluable "hint" mode, offers seven levels of play, lets players take back moves and revise the board position, reviews previous moves, and gives a choice of the black or white pieces.

Artworx Software offers a package entitled *Grandmaster Chess*. Though more recent programs have surpassed it in competitive power, it still offers some unique elements.

Users can alter the color of the board squares or the background. Some very interesting combinations are possible with the C-64's 16-color

ENTERTAINMENT

SOFTWARE SECTION

Featured This Mon	th:
Check-Mate!	41
Leader Board	44
Party Songs	
Battle Group	
The Graphics Magician Junior	
The Crimson Crown	
Nine Princes In Amber	



Colossus Chess (top): six play modes. READER SERVICE NO. 102

Mychess II (bottom): feature-filled. READER SERVICE NO. 103

range. Besides their aesthetic appeal, different colored boards help reduce eyestrain during long sessions.

Grandmaster allows the human participant to force the computer's moves, restart games at any time, switch sides, or recall moves. Unfortunately, the "take back" feature only erases each side's most recent move.

On the plus side, there are 10 levels of difficulty, one of which is specifically designed for postal chess. The visuals are clean but sparse twodimensional representations of traditional pieces.

The user manual is brief and to the point. It covers program functions and the history of chess. The text is bilingual, French and English.

An onscreen digital clock tracks the time each side spends per move. This is a useful item not found in many other packages. The list of options also includes a tutorial mode, in which the computer suggests moves upon request. Overall, *Grandmaster Chess* is an inexpensive program with some very nice features.

New on this side of the Atlantic is *Colossus Chess 2.0.* Originally published in Europe, it comes to the U.S. by way of Canada. Seems the world just can't get enough computer chess!

According to the package, *Colossus* devastated the competition in England, including *Sargon II* and *Grandmaster*. (Most of the other programs mentioned in this hype run only on machines available in the United Kingdom.)


Of course, which chess program plays at the highest level is largely academic. Since few humans are chess masters, the ability or inability of a chess title to play at this skill level is less important than the menu of options the program provides.

A bilingual flyer explains the basics of chess. The manual is well-organized and very informative.


Action is split between the board screen and the moves screen. On the former, neatly executed two-dimensional figures portray the armies. The latter screen lists the last seven moves and the game clock. *Colossus Chess* also recognizes underpromotions, draws, and the "50 move" rule, just like the heavyweights.

Single keystrokes allow players to switch sides, force moves, recall (take back) up to 120 moves, or start a new game. A chess fancier can also set up the board to explore problems or study games-in-progress. Square and border colors are variable to reduce eyestrain. An "Invisible" mode facilitates the novelty of "blindfold" matches.

To enter a move, the gamer places the cursor on the "from" and "to" squares. It is possible to travel directly to distant ranks and files. This command works very much like the



Recommends moves, allows takebacks. READER SERVICE NO. 293



Sargon III has 107 classic matches. READER SERVICE NO. 294

"Go To" feature in most spreadsheets.

Changing default settings, such as board colors, is convenient. Pressing the cursor keys cycles through the acceptable range of entries, thereby foolproofing the process. Younger players will especially appreciate such attention to detail.

Naturally, the program does not allow illegal moves or improper board setups. Plain English messages explain everything. Players can go headto-head, battle the machine, or watch the C-64 compete against itself. The board flips to accommodate two human contenders, and a replay mode makes it simple to review an old contest. There's even slow motion! Unfortunately games can only be saved to tape.

Six modes of play encompass everything from handicap to problem solving. One mode is designed for postal chess. These modes are not to be equated with levels, however. The program's response speed is infinitely variable, which creates almost limitless levels of play.

An unusual feature of *Colossus Chess 2.0* is its ability to solve potential mate situations against itself! This feature is also useful for analyzing a match underway against a particularly pesky foe.

Colossus Chess 2.0 is a highly polished, professional product with blinding response. Free of foibles, it is as smooth as ice cream. A nice combination of features makes it a good choice for social players.

The first entry in the "heavyweight" division is also from Hayden. *Sargon III* is a worthy successor to the two earlier chess masterpieces in the series. It offers even more features and enhanced ease-of-play.

The black and white pieces are crisp, clear, and easily identifiable. The rank identifiers (A-H) are visible whenever the board is displayed, unlike *Sargon II* which allows them to be toggled on or off. Players can flip between the board view and the move listing screen.

Extensive documentation is another major advantage of this latest *Sargon*. The manual presents operating instructions, the basic rules of chess, and numerous problems.

Sargon III is a two-disk product. One loads the program, while the other has 45 chess problems and 107 of the greatest games in history.

Sargon III lets pawn-pushers take back moves, ask for help, force the computer's move, switch sides with the C-64, invert the board, or list all moves to the printer.

Other nice features include the ability to replay saved games, alter the board setup, or even print out the cur-

ENTERTAINMENT SOFTWARE SECTION

rent board position. The nine levels of play can be extended to eighteen if you prevent *Sargon III* from thinking during your turn. A human participant can compete against the computer, watch the program play both sides, or instruct it to verify moves between two human opponents.

Sargon III is an outstanding implementation of computer chess. It is suitable for everyone from first-time players to tournament-caliber performers.

Datamost's *Mychess II*, surprisingly powerful and chock full of features, is arguably the most wellrounded package for the C-64. The gamer uses keystroke commands to take back multiple, rotate the board (90 or 180 degrees), switch sides, or ask for help. It is also possible to change play level anytime, dump the moves to a printer, force the compu-

INSIDE COMPUTER CHESS

How the Programs Work—and How to Beat Them

Like any other set of code, a computer chess program "teaches" the computer how to execute instructions. In this case, the program includes information on what each piece is worth and how it moves. The instruction set designates squares for identification and to verify the validity of moves. Positive and negative numeric representation makes this possible.

Besides value, a chess program must also consider a piece's mobility. The development of pieces during the game, a difficult concept for computers to understand, is accomplished by assigning points to each square. This weighting system enables the program to play in either a passive or aggressive manner.

Weighted proximity scores aid the program in evaluating situations which relate to attacking or defending pieces. A computerized chess game measures the distance between pieces to determine the status of every man on the board.

Openings are the easiest phase for computers. Most have a "book" from which they draw their first nine or ten moves. Since the start often determines the outcome, most commercial ter's move, or replay games. There are 128 great matches stored on the reverse side of the disk, all available for replay, analysis, or study.

As with Sargon III, Mychess II's nine levels of play can be expanded to eighteen, depending on whether or not the computer is permitted to plan moves during the human player's turn. Furthermore, you can choose between color or black and white pieces, select 2-D or 3-D board views, or play with any of several different piece sets (modern, traditional, etc.). Upon request, the program can highlight all legal moves for each side or identify offensive and defensive postures on designated squares.

Mychess II allows the user to play the computer, another person, or study an all-computer game. Online help is easily accessed, and variable board setup facilitates situation ana-


programs have sophisticated openings. The human competitor's best chance to quick success against an automated foe is to force the computer to depart from the tried and true preplanned moves. Play several games while noting the program's opening strategy. Then try an unorthodox line of attack to break the chain. The sooner done, the better.

Once past the opening phase, programs perform tree searches to identify possible moves. From a "root" position, the program adds the results and selects the branch which benefits its position the most while harming yours. The further ahead a program looks (the number of plays), the better its chances of making the correct long-term choice.

All this searching takes a tremendous toll on the CPU. A program looking ahead two complete moves encounters 1,000,000 combinations. This would take a prohibitive amount of time, except that use of the Alpha-Beta algorithm makes effective searches much less time-consuming. By examining root moves from right to left, instead of left to right, the algorithm more readily identifies inferior moves.

Computers are adept problem-solvers. Watch the computer analyze problems and emulate its approach.

Novices may find it wise to disable



Strong basic chess program for \$8.00. READER SERVICE NO. 295

lysis.

Mychess II is graphically outstanding, well-designed, and packed with features. Even those who have never

the program's "Think" mode, so it can't plot moves during your turn. Also, limit the depth of its searches if possible. These features can be turned on, or increased as the human competitor becomes more able.

Programs play at different speeds. Average response times range from five seconds per move to an infinite level where you have to force every move. Midlevel games are usually played with responses every one or two minutes. A human can handicap the computer a bit by identifying the speed at which it plays its weakest games.

Keep the Queen as long as possible. Retaining it forces the program to examine many more possibilities. By switching sides you can learn from the machine's defense against your onslaught. It's the next best thing to a private tutor.

The best preparation for middle and endgames is to study positions in detail. Analyze and explore various responses. If you can set up the board game as you wish, make use of it.

Most of all, play, play, and then play some more. Keep raising the skill level so that you almost win, but just fall short. This will give you something at which to aim, and the mind-stretching challenge will help you build up skill fairly quickly.

And don't forget to guard that King!

touched a chesspiece will find learning relatively painless with this fine piece of software.

How About A Nice Game Of Chess! comes complete with an ondisk tutorial which provides check and checkmate scenarios, numerous openings, middle game tactics, and endgame maneuvers. Besides the demo routine, this menu-driven program supports the keyboard, the AppleMouse, and paddles for the movement of pieces. For some reason, though, no provision is made for joystick control.

Instead of entering coordinates through the keyboard, movement is accomplished by placing the flashing cursor on the desired piece and then moving it to the target square. Pressing "Return" moves the designated piece.

The "Inward" option displays attacks and defenses on a selected square, and the "Outward" option highlights squares attacked and defended. Both of these functions automatically switch off after a move is selected.

How About A Nice Game Of Chess! recommends moves, allows take backs, and replays groups of moves or entire games. The chessist can also switch sides, alter board setup, play against the machine, duel a living, breathing antagonist, or watch the computer control both sides.

In addition to the nine levels of play, there is a practice mode for training purposes. The documentation is heavily geared towards such training. It goes into great detail concerning strategic and tactical maneuvers. It is by far the most comprehensive and informative "introductory" program.

Odesta's *Chess 7.0* resembles other topflight chess programs in appearance and functionality, but it has some additional bells and whistles. It also features the widest range of skill settings.

Besides the features found on comparable software titles, *Chess 7.0* has 30 replay games and a "Look" feature which depicts moves the computer expects in the current game.

The program provides hints as well as analysis within the replay mode. Computer v. computer, human against computer, or human v. human games are possible with this remarkable offering.

If you always wanted to learn to play chess and couldn't find someone to teach you the rudiments, or if you're a player who never seems to find enough viable opponents, computer chess is the answer. The software packages described above vary in price and features, but any of them is an open sesame to the world's most popular strategy game.

Actionauts Availability

Actionauts, reviewed in the April issue of Ahoy!, is available in several different ways:

1. Free on the April 1986 Ahoy! disk magazine.

2. Free when downloaded from Advanced Programming Technology's Channel 64 BBS (415-322-3213).

For \$10 from APT, Box 50246, Palo Alto, CA 94303.

This will hopefully dispel any confusion.

Products Mentioned in Check-Mate!:

Champion Chess ShareData Inc. 7122 Shady Oak Road Eden Prairie, MN 55344 Phone: 612-829-0409

Colossus Chess 2.0 Wilanta Arts 6943 Barrisdale Drive Mississaugua, Ontario Canada L5N 2H5 Phone: 416-858-9298 Grandmaster Chess Artworx Software 150 North Main Street Fairport, NY 14450 Phone: 800-828-6573

How About A Nice Game Of Chess! and Chess 7.0 Odesta Corporation 4084 Commercial Avenue Northbrook, IL 60062 Phone: 800-323-5423 Mychess II Datamost Inc. 20660 Nordhoff Street Chatsworth, CA 91311-6152 Phone: 800-692-1649

Sargon II Sargon III Hayden Software Company 600 Suffolk Street Lowell, MA 01853 Phone: 617-937-0200

LEADER BOARD Access Software Commodore 64 Disk: \$39.95


Attention golfers: You can stay home instead of trudging to the links at 6 a.m. on a rainy day to squeeze in a quick 18 holes. Bruce and Roger Carver have authored a golf simulation that is the next best thing to a sunny day on the fairways of your favorite course.



Leader Board lets up to four golfers go 18 holes (out of 72 on the disk). READER SERVICE NO. 296

Leader Board packs 72 varied and picturesque holes on a single disk. One to four players alternate on a joystick plugged into Port 2. The gamer directs the onscreen golfer by picking options from menus located to the right of the three-quarter perspective course display.

One aspect of the loading procedure which must be mentioned is the security key. This little piece of plastic must be plugged into the cassette port of the Commodore in order to run the program disk. The game itself is unprotected, and the manufacturer gives permission to make back-



Player can watch the onscreen golfer, or the meter that reports the changing status of both power and snap.

up and file copies.

It's a novel approach to anti-piracy protection, but perhaps not the most practical one. People who discard the packaging and file the disks and documentation are going to have to find a special place for the security key.

The play-mechanics are unusual but they can be mastered with practice. Prior to the actual shot, the computerist moves the joystick left and right to position an aiming cursor which appears several (scale) feet in front of the golfer. Moving the stick forward and back selects from a menu of 14 clubs, including three woods and nine irons.

Depressing the action button locks in these choices and initiates the swing. The computerist must consider two factors at this juncture: power and snap. The closer to the top of the backswing the player releases the button, the greater the power.

The gamer pushes the button again to set the snap. The goal is to snap just as the head of the club connects with the ball for a straight shot. Pushing the button too soon causes the ball to hook to the left, while a late snap sends it slicing to the right.

Three levels of play allow the computerist to learn the routine a little at a time. "Novice" eliminates the possibility of a hook or slice as well as the effect of wind. "Amateur" requires the golfer to master snap as well as power. "Pro" introduces the influence of wind.

Although the drawings are not highly detailed, the overall visual effect is extremely pleasing. The layout of the holes is impressive, and some of them are truly beautiful. The chain of islands in hole #2 on course #1 is a personal favorite. The brightly clad golfer is well-animated, which makes it reasonably easy to time the elements of the swing. As an extra aid, a meter reports the changing status of both power and snap. Some gamers will actually find it easier to watch the gauge instead of the golfer. This probably improves performance, but at some aesthetic cost.

The documentation is clear and mercifully concise. One much-appre-

ENTERTAINMENT SOFTWARE SECTION

ciated feature is the four-page section of course diagrams. They show the arrangement of each hole and include a distance scale which is a great aid in club selection.

Other computer golf simulations may be more minutely detailed than *Leader Board* but none does a better job of weaving the sport's essentials into an accurate yet highly playable format. The Carver Brothers, bestknown until now for their *Beachhead* games, now demonstrate an incisive understanding of golf. This disk definitely scores a hole in one.

Access Software, 2561 South 1560 West Ste. A, Woods Cross, UT 84087 (phone: 801-298-9077). – Arnie Katz

PARTY SONGS John Henry Software Commodore 64 Disk; \$15.95

Here's one way to keep a song in your heart! *Party Songs* is a disk full of fun for the younger set, the perfect accoutrement for a children's party. It turns the Commodore into a high-tech jukebox that plays a repertoire of favorite camp songs.

Party Songs' 18 selections are a potpourri of Americana. They include such classics as "Auld Lang Syne," "Dixie," "Bill Groggin's Goat," "My Bonnie," "Working on the Railroad," and 13 other tunes that almost everyone knows by heart.

The musical arrangements have few frills. This makes it easier to use *Party Songs* for group sing-alongs.

The program couldn't be simpler to use. A menu lists the 18 titles. Pressing a song's identifying letter makes that ditty play.

The computerist can also hear all the songs in rotation. This is a nice way to provide continuous music for parties. Each song's tempo can be speeded or slowed, and a pause feature can interrupt a song in midmelody.

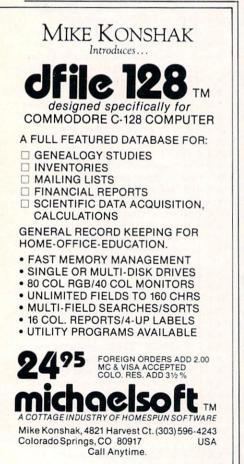
A mood-setting illustration accompanies each song. Some of these are exceptionally pretty. "Yankee Doodle" displays a picture of a gent and his lady dancing on the tavern green. "Yellow Rose of Texas" sports a sentimental scene of an officer bidding

COMPARE 50.0 CEACON CEACON CEACON $\mathbf{x} =$ included - = not included =EDITING=========== x x - AUTO - automatic line numbers x x - RENUM - renumber lines x x - MERGE from disk x x - Syntax checking on entry x x - Delete blocks of lines x - - FIND and CHANGE commands x x - Pause a program listing x - - TRACE - to debug your program x - - 'Quote mode' disable / enable x - - Understands UPPER and lower case x - - Erase to end of line - CONTROL K x - - Ooops key - CONTROL A x x - Binary sequential/random files x x x ASCII sequential/random files x x - Easy one command random file use x - x GET from disk x - - Built in true ASCII conversion ==DISK COMMANDS====== x x - CAT - catalog of files on disk x - - Pause catalog-send it to printer x x - STATUS - status of the disk drive x - - COPY - copy files command x x - DELETE - scratch files from disk x - - MOUNT - initialize a disk x - - RENAME a disk file x x - Knows when End Of File is reached x x - CHAIN one program to another ==NUMBERS=========== x - - Accepts Hex and Binary numbers x - x Includes Logical AND and OR x - - Includes Logical XOR x x x Includes Trig functions x x - Understands TRUE and FALSE x x - DIV and MOD operators x x - Arrays with any minimum index x x x Integer numbers x x - Produce random integer in a range ==INPUT-OUTPUT-PRINTER== x x - TAB works on printer as on screen x x - Variable size print zones x x - Print zone-same on printer/screen x - - Set up default printer types x - - Built in graphic screen dump x - - Built in text screen dump x x - PRINT USING formatted output x x - Select output: printer or screen x - - Select input: keyboard/batch file x - - INPUT AT and PRINT AT x - - Automatic protected input fields x x - Allows null reply to input x x - Allows STOP key during input x x - Allows comma as part of input x - - User definable character fonts ==STRUCTURES======== x x x FOR loop x x - Integer FOR loop x x - REPEAT ... UNTIL loop x x - WHILE ... END WHILE loop x - - LOOP ... EXIT loop x x - CASE structure x x - IF THEN ELSE - multiple lines x x - Call routines by name x - - External procedures and functions x x - Multiple line procedure/function x x - Parameters with procs / funcs x x - LOCAL or GLOBAL variables x - - ERROR HANDLER - trap errors x x - Automatic indenting of structures

COMAL Users Group USA 6041 Monona Drive, Room 111 Madison, WI 53716 phone: 608-222-4432 his lady goodbye. "My Darling Clementine" depicts that big-footed lady herding a flock of ducklings, and "My Old Kentucky Home" is enhanced with a bucolic scene of a man sitting by his hearth, smoking his pipe, dog at his feet. All the drawings are wellrendered and add an atmospheric touch. Most are still paintings, but there are occasional touches of animation, like the rolling eves of "Turkey in the Straw" bird, and, the best of the lot, a rebel soldier flipping nuts into his mouth and losing occasional "Goober Peas" to a thieving little bird.

Admittedly, the arrangements fall far short of demonstrating the musical abilities of the Commodore. But unlike programs designed to show the virtuosity of the computer, this one is deliberately simple.

The program displays the words line by line at the bottom of the screen, and the music is carefully scored to put it within easy vocal range. The accompaniment is pure-



Reader Service No. 138

18 sing-along selections include Red River Valley, My Old Kentucky Home, more. READER SERVICE NO. 297



ly melodic, without any arpeggios, fancy chords, or flourishes. This makes it easy for youngsters to stay with the tune.

Party Songs is a child-pleaser, and as such should brighten many birthday parties and scout meetings.

John Henry Software, P.O. Box 745, Vandalia, OH 45377 (phone: 513-898-7660). – Joyce Worley

BATTLE GROUP Strategic Simulations Commodore 64 Disk; \$59.95

This disk is obviously a result of following the adage that when you've got a good thing, stick with it. It's not a true sequel, but rather extends concepts developed in an earlier simulation to new territory.

Gary Grigsby, who has done at least 10 war games for SSI, unearthed a gem of an idea in *Kampfgruppe*. That game covers the time period 1941-45 and puts all the armored weapons used by the Russians and Germans on the Eastern Front at the disposal of armchair commanders.

Kampfgruppe has great accuracy, historical detail, and flexibility, but it was its innovative game-system which won universal praise from critics and gamers. Major features of this classic include headquarter control of all units, variable response time to orders, and a very simple line-of-sight option.

Battle Group is almost a clone of that idea, though it covers a shorter time period (1943-45), and it involves a different set of foes. This time, computerists can direct the armored might of Germany or the forces of the United Kingdom and the United States.

If you already have and enjoy *Kampfgruppe*, there is little need to read this review further. Go out and buy *Battle Group*; you'll love it. The balance is addressed to those who have not as yet discovered the delights of these two superb programs.

Be forewarned that *Battle Group* is an advanced game. If you're just cutting your military gaming teeth and want to jump into World War II, it would be better to start with such SSI titles as *Battalion Commander*, *Panzer Grenadier*, or *Tigers In The Snow*. All are introductory games from the same time period which include armored warfare.

Battle Group allows a computerist to play either side against a computerized general or go head-to-head with another live opponent. Either side can be handicapped to aid a less experienced player.

The game comes with four historical scenarios and a design-your-ownscenario option. The design notes included with most military simulations advise one to play with included scenarios to learn the rules before creating an original scenario.

Not so with *Battle Group*. Author Grigsby encourages players to generate their own game situations right from the start. With free setup, the gamer can create a small-scale battle on simple terrain, which provides an easy way to learn the game-system. The four scenarios included on the disk are complex enough to test the fighting spirit of the most experienced wargamers.

The list of weapons is impressive. It includes tanks, tank destroyers, assault guns, self-propelled artillery, mortars, armored cars, troop carriers, anti-tank guns, machine guns, flamethrowers, and bazookas.

Don't be misled by the symbols into thinking of this as a platoon-level action. Even though each symbol on the screen represents a platoon, the computer figures hit possibilities for every weapon and man within each platoon.

Battle Group also has a couple of distinct improvements on the Kampfgruppe system. Grigsby isn't one to rest on his past successes. The new

ENTERTAINMENT SOFTWARE SECTION

rules limit stacking of platoons to two per square and also increase the chance that a unit will retreat if losses mount too high.

As with most SSI products, the documentation is 20 pages of pure gold. The Battle Group manual is a bit thin on historical information, which detracts from the total presentation, but there is little reason to fault what is included. Eight pages, liberally sprinkled with tables and illustrations, discuss the actual rules. The rest of the booklet includes coverage of the four scenarios, drawings of the weapons, notes, and detailed information on kill probabilities, terrain symbols and costs, and a brief summation of the menu options.



Battle Group: for veteran war gamers. **READER SERVICE NO. 298**

The program executes orders swiftly and is almost as quick when it comes to running the combat results and reporting them. This is true in both short, homemade scenarios and the complex historical ones.

Battle Group is a strategy gamer's delight. A tip of the helmet and a 21gun salute to an outstanding military simulation.

Strategic Simulations, Inc., 883 Stierlin Road, Building A-200, Mountain View, CA 94043 (phone: 415-964-1353). - Rick Teverbaugh

THE GRAPHICS MAGICIAN JUNIOR **Polarware/Penguin Software Commodore 64** Disk: \$34.95

Closet Rembrandts and 10thumbed daubers alike will cheer when they start using The Graphics Magician Junior. Its straightforward and uncomplicated design takes all the rigamarole out of computer display it. However, since the instruc-

graphics, so the artist can concentrate on the content of the picture.

The Graphics Magician Junior gives compu-artists a choice of input devices. The drawing cursor can be controlled by keyboard input (the ij-k-m diamond), mouse, joystick, graphics tablet, or touch tablet. Whichever tool is used, the artist moves the cursor over the onscreen menu to select tools, colors, drawing mode, and brush point. The space bar toggles back and forth between the menu and drawing screens.

The program includes the usual batch of drawing modes. Line Mode helps the artist draw a perfect straight line between two points. Circle, box, and triangle modes complete geometric figures of any size automatically. Fill lets the artist flood any enclosed area with a color or pattern, and the draw option is for freehand composition. There's a large selection of brush points, including airbrushes and shaped points for executing special designs.

The Graphics Magician Junior offers two different magnification lenses for close and super-close detail work. This makes even the tiniest correction easy. In addition, a special zeroing-in technique helps reach hard to hit areas, so the artist can work more accurately in close spaces.

The color palette contains 256 shades. To draw, the artist merely moves the cursor over the desired hue, presses the button, and toggles to the drawing screen.

The Graphics Magician Junior isn't the most complex drawing program available. In fact, that is what makes it so desirable, especially for amateur users.

There's almost no documentation with the program. The authors feel that most novice computer artists dislike reading manuals. This may be true, but it's a cop-out, too. A wellwritten manual should be there for those who don't cringe at the sight of a printed page.

The few instructions included are on a poster. Unfortunately, the poster is unwieldy, since few home computer stations have adequate space to



Graphics Magician Jr: uncomplicated. **READER SERVICE NO. 299**

tions are so minimal, the poster will be quickly set aside anyhow.

The Graphics Magician Junior designed by Mark Pelczarski and programmed by David Shapiro, is the little brother version of a more complex program now in use by many professional compu-artists: The Graphics Magician Painter and Animator. This version pares away the complications and subtracts the animation routines, yet retains the same high standard as the larger program. It might just be the best-ever graphics program for novice artists, thanks to its full range of features and ease of use.

Penguin Software, P.O. Box 311, Geneva, IL 60134 (phone: 312-232-1984). -Joyce Worley

THE CRIMSON CROWN Penguin Software **Commodore 64** Disk; \$34.95

Just when you thought it was safe to go back into the forest ...

At the conclusion of Antonio Antiochia's illustrated adventure. Transylvania, the hero had vanguished and seemingly destroyed the dastardly Vampyr, rescued the beauteous Princess Sabrina, and restored Wallachia to normalcy.

Guess what? You can't keep a good vampire down. Antiochia's Vampyr is nothing if not a fine specimen of undeath.

The Crimson Crown is set a short time after the conclusion of Transvlvania. Good King John has fallen mysteriously ill, and it seems the Vampyr is again casting his terrifying shadow over Wallachia. Next thing you know, the King is dead, the



Liberate the magical Crimson Crown and destroy the bloodsucking Vampyr. READER SERVICE NO. 300

magical Crimson Crown is missing, and a wandering peasant reports an eyewitness confrontation with the Vampyr. When you respond to a desperate call for a hero, the intriguing sequel jumps into life.

There are underground chambers, a gryphon's lair, magical artifacts, and a host of characters, malevolent and benign.

The Crimson Crown represents an attempt at a more sophisticated type of adventure game than Transylvan-



ia. For one thing, the user has company on the quest this time. Princess Sabrina and Crown Prince Erik journey with you through the dark Transylvanian forests. The player can communicate with either of these companions by typing in simple verbnoun commands, preceded by the name of the party member being addressed (as in "Erik, take the ring"). Both Erik and Sabrina have special skills which make them invaluable on the quest, but it's up to the player to make the most of those talents.

As the would-be saviors of Wallachia, the player and his royal friends must go to Karel Thurk, the ominously named stronghold of the dread Vampyr. There they must liberate the Crimson Crown and destroy the bloodsucker before he can master the crown's magical properties.

This does not, however, finish the adventure. The trio must return to Wallachia, where the court has become a rats' nest of intrigue and traitors. As with Transylvania, Antiochia's distinctive full-color illustrations are this game's most striking feature. This time out, he has abandoned the more traditional art style of the original in favor of a more lurid, almost electrified look. Everything-the trees, the mist, the tangled vines-glows as if limned in supernatural neon. Even the personal confrontations have a different look to them, as Antiochia presents characters not only in medium long shots but in extreme closeups, such as one illustration which depicts only the vampire's glowing red eyes.

The game's sole weakness is the plot's overreliance on puzzles. Users not enamored of the "I-am-old-but-I-am-new; I-have-no-color-yet-I-am-blue" school of adventuring will find *The Crimson Crown* tough sledding. Not only is the program riddled with riddles, but the packaging includes loads of additional ones.

That said, *The Crimson Crown* is a marvelous entertainment, full of plot twists and embellished with vivid, exciting illustrations. Antiochia is clearly one of the most gifted of game designers.

Penguin Software, 830 Fourth Ave-



Nine Princes offers more freedom of action than older Telarium titles. READER SERVICE NO. 101

nue, P.O. Box 311, Geneva, IL 60134 (phone: 312-232-1984).

NINE PRINCES IN AMBER Telarium Commodore 64 Disk; \$32.95

It's a long road from a musty hospital room on earth to the glittering throne of Amber, the one true city. Obstacles both ordinary and distinctly supernatural stand between the hero of this illustrated adventure and his ultimate destiny.

Based on the first two volumes of Roger Zelazny's award-winning science-fiction saga, *Nine Princes in Amber* lets the computerist step into the nimble boots of Corwin. This prince of the royal blood regains consciousness with his legs in casts and an orderly advancing upon him with a dope-filled hypodermic. He must unravel the secrets of his own identity, find his way through the shadow realms to Amber, and contest with friendly and hostile siblings with schemes of their own in motion.

The major elements of the novels are much in evidence in the adventure game as well. Thus the player will eventually manipulate the magical trumps which make communication or even actual travel possible, walk through Shadow, brave the One True Pattern of Amber to gain even greater powers, and cross fencing swords with other Amberites.

Interaction with non-player characters is the main event in *Nine Princes in Amber*. The royal brothers and sisters all have strong personalities, and an approach which wins the loyalty of Bleys may draw only a deri-

ENTERTAINMENT SOFTWARE SECTION

sive laugh from Eric. It is as important to correctly divine the intentions of the other members of the ruling family as it is to unravel ordinary problems such as how to escape from the hospital.

The excellent, stylized illustrations occupy one third to one half of the screen. When Corwin communicates ith another Amberite, his or her trump fills much of the display. The drawings of rooms and other locations are reasonably detailed, though the "fill time" is somewhat slow, even for the C-64.

Unlike most computer adventures, Nine Princes in Amber makes extensive use of the Commodore's sonic capabilities. Musical themes periodically enliven the scenes. Those who prefer to struggle in silence can turn off the audio with a simple command.

The construction and pacing of the adventure may startle those conditioned to a more detail-oriented approach. The design team is less concerned with the mechanics of opening and closing doors, taking public transportation, and other such trivia than with the overall effect. If you want to go somewhere, expressing the intention is generally enough to immediately transport Corwin to the desired destination.

This moves the game along much faster than programs which force the player to direct the character step by step through the world. Despite the fact that this prose style seems to take a lot of the hero's minor actions for granted, *Nine Princes in Amber* offers the adventurer more freedom of action than most of the older Telarium titles. As is noted in the rules, there are many roads which lead to Amber.

Computer fantasy epics too often present just one more variation on the overused "save the princess" or "find the magical treasure" plotlines. *Nine Princes in Amber* is a game which breaks away from this formula to offer an enticing blend of palace intrigue, hand-to-hand combat, and world-spanning adventure.

Telarium, One Kendall Square, Cambridge, MA 02139 (phone: 617-494-1200). —Arnie Katz

Super Graphix jr.



High Performance Low Cost !!!

NOW — CORRESPONDENCE QUALITY and GRAPHICS are available for the Commodore Computers in one cost effective interface with the following features:

- * Micro Buffer
- * Graphics/Normal Quality Printing
- * Correspondence Quality
- ★ 8 Active Switches with Changes Constantly Monitored
- * 10 Printing Modes
- * Centronics Compatible
- Suggested list \$59.95

- * Supports All Major Printers
- ★ 100% Compatible with Software for 1525
- ★ User's Manual with Software Examples
- Compact Design Plugs Directly into Printer
- Includes Lifetime Warranty

ACECC, Inc. / 3010 Arnold Rd. / Salina, KS 67401 / 913-827-0685 Reader Service No. 111

SAVE WITH THE AHOY! DISK MAGAZINE

The money-saving subscription rates for *Ahoy*! magazine and the *Ahoy*! program disk are now even lower!

If you subscribe to the *Ahoy! Disk Magazine* – magazine and disk packaged together – you'll receive the two at substantial savings over the individual subscription prices!

YEARLY ISSUE I (12 ISS	PRICE	SEPAR SUBSCR PRICE (12	II I AUGIT	ANOY! DISK MAGAZINE 12 ISSUES
Magazine: Disk:	\$ 33.00 \$107.40	Magazine: Disk:	\$ 21.95 \$ 79.95	12 1990
TOTAL:	\$140.40	TOTAL:	\$101.90	

Use the postpaid card bound between pages 66 and 67 of this magazine to subscribe. (Canadian and foreign prices are higher.)

The Ahoy! Disk Magazine is also available at Walden and B. Dalton's bookstores, as well as other fine software outlets.

Lyco Computer Marketing & Consultants

"WE MAKE YOUR COMPUTER FUN TO USE!"

DUST COVERS

Atari	
520ST	11.95
130XE	6.99
BOOXL	6.99
1050	6.99
1025	7 99
Commodore C128	7 99
1571/1541	6.99
1902	10.95
1702	
C64/Vic20	
Panasonic	
1090/1091	8 00
1092	8.00
	9.99
1093	
Star Micronics	
SG/SD10	
SG/SD15	
SR10	
SR15	9.99
Okidata	
82/92	8 99
83/93	
193	
REDIFORM PAR	DED
Qty 1000 91/2x11 white lazer	
Oty 3000 91/2x11 white lazer	
Oty 1000 91/2x11 white lazer Oty 200 91/2x11 white lazer	
Qty 1000 Mailing labels 1x3	0.95

INNOVATIVE CONCEPTS
Flip-n-File 10
Flip-n-File 25 Lock 17.95
Flip-n-File 50
Flip-n-File 50 Lock

WICO Joysticks
15-9714 Bat Handle 16.75
50-2030 Boss
50-2002 Super 3-Way. 19.99

DISK NOTCHERS . . \$7.95!!

COMMODORE SOFT-WARE

COMMODO	
128. C 1571 Drive	CALL
C 1902-A C-64	CALL
C 1541 Drive C 1670 Modem	CALL
C-64 Computer MPS801 Printer	LOW
C 1350 Mouse C 1700 128K RAM	145
C 1750 512K RAM JANE	
Perfect Writer	
Perfect Filer	

BRODERBUND	
The Print Shop	
Graphics Library 1, II, III	
Karateka	
Bank St. Writer	
Printshop Companion 24.75	
Bank St. Speller	
Bank St. Mailer	
Music Shop	
Loderunner	

ACTIVISION (C	-64/128)
	28.75
Little People	20.75
Gamemaker Borrowed Time	
Space Shuttle	
Music Studio Mindshadow	
Roadrace Fast Tracks	
Count Down	
Ghostbusters	22.75

UNISON	WORLD
	Amiga) 22.75
Print Master (Print Master (
Art Gallery	16 75

EPYX-64
Fastload

Jumeric Keypad	.34.95
B/5 5-slot Board (64).	.49.95
B/2 2-slot Board (64).	.21.95
More Basic Rom	.49.95
Vrite Now-64	.32.95
Aail Now-64	.24.95
Spell Now-64	.24.95
ile Now-64	.24.95
Paint Now-64	.24.95
Calc Now-64	.24.95
Super Printer Utility	24 95

CARDCO

MICROPROSE (C-64)

Kennedy Approach.	21.75
Crusade in Europe	24.75
Decision in Desert	24.75
Solo Flight	20.75
Nato Commander	20.75
Spitfire Ace	18.75
F-15 Strike Eagle	20.75
Acrojet	21.75
Silent Service	21.75
Conflict in Nam	24.75
Gunship	21.75

SUBLOGIC

Night Mission Pinball20.75	5
Flight Simulator 31.7	5
Jef Simulator	5
FootballNEW	1
Scenery DiskEA. 14.9	5
Set 1-6 69.9	5

SYNAPSE	
	29.95
Loderunner Rescue	19.95
Brimstone	24.95 24.95
Mindwheel	24.95

ACTIVISION (Amiga) Hackler Mind Shadow Music Studio Borrowed Time .26.75 29.75

D
95
95
95
95
95
95
95

SSI (C-64)	
Colonial Conquest	24.75
Wings of War Computer Ambush	24.75
Eield of Eire	24 75
Field of Fire. Fighter Command	36.75
Kampforuppe	.36.75
Mech Brigade	.36.75
Market Garden	.29.75
Six Gun Shootout	24.75
Computer Baseball Computer Quarterback	24.75
Imperium Galactum	24 75
Phantasie	.24.75
Cartels & Cutthroats	.24.75
50 Mission Crush	24.75
Questron Gemstone Warrior	24.75
Battellion Commander	24.75
Pattellion Commander. Panzer Grenider	24 7
Norway 85. Battle for Antiem	.24.75
Battle for Antiem	.29.75
Battlegrouppe	.30.75
Phantasie II	24.7
NAM Phantasie II Wizard's Crown	24.7
Rings of Zelphin	.24.7

MICROLEAGU	E (C-64)
Baseball GM disk	24.95
Team disk	14.95

PERSONAL		HERALS
Super Sketch Printer Utility	C-64	

CONTINENTAL

XETEC Font Master II 64.....29

DISK DRIVE CLEANING KIT \$8.95

With Software \$17.95

BUY LYCO AND ENJOY * THE LOWEST PRICES * TOLL FREE ORDER LINE * * Free shipping on prepaid cash orders in U.S. * All Merchandise Factory Fresh * * 24 hrs. shipping on in-stock product * Access to our Multi Million S inventory * * No deposit on UPS C.O.D. orders * Orders outside PA save state sales tax * * Air freight service available * Full Manufacturer's Warrranty apply! * Full accessory line in stock * Purchase Orders Accepted from educational institutions! * We check for stolen credit cards! * * We ship to our servicemen overseas! * You'll love our Courteous Sales Staff! *

NEW HOURS! Mon-Thur - 9 AM-8 PM Fri - 9 AM-6 PM Sat - 10 AM-6 PM

LYCO COMPUTER America's Mail Order Headquarters

NEW HOURS! Mon-Thur - 9 AM-8 PM Fri - 9 AM-6 PM Sat - 10 AM-6 PM

	Computer & Consultants
1091\$228 PANASONIC 1091 228 1091 228 1091 228 1092 228 1093 228 1091 228 1092 255 1151 409 1080 (NEW) 209 1592 (NEW) 439 OKIDATA 298 0kimate 10. 179 192 244 193 266 193 266 0KIDATA 298 Cokimate 10. 179 192 244 193 563 DIABLO 610	Image: Description of the state of the
MSP-15 355 D 80 1F 2395 P351 MSP-20 337 P 32 C01 699 P341 MSP-20 407 P 38 1749 P341	TOSHIBA SP-1000 A Centronics
PANASONIC DTH103 10" RGB HI Res. 395 TX12H3P 12" Color. 300 Green. 118 300 Amber TR120MBPA 12" Amber. 109 TR122M9P 12" Green IBM. 300 Amber. 128 310 Amber IBM. 155 Color 300 Audio. 346 Color 600 Composite 369 Color 600. 397 Color 700. 397 Color 700. 397 Color 710. 569 ZENITH X	CARDCO XETEC G-WIZ (C-64) 49 Super G (C-64) 54 C/?PS (C-64) 37 ORANGE MICRO TYMAC
ZVM 122A Amber. 75 ZVM 123G Green. 75 ZVM 124 Amber IBM 129 ZVM 131 Color. 275 ZVM 133 RGB. 389 ZVM 135 Composite. 449 ZVM 136 Composite. 449 ZVM 136 Composite. 449 ZVM 136 Composite. 449 ZVM 136 Composite. 449	Grappler CD (C-64)
ZVM 1230 95 ZVM 1240 SAKATA SG 1000 12" Green 99 SA 1000 12" Amber 99 SG 1000 12" Green 99 SG 1000 12" Green PRINCETON GRAPHICS MAX-12 Amber 185 SR-12 RGB 595 SAKATA COMMODORE THOMSON	COMMODORE 1670 Modern SUPRA 1064 Modern (C-64) 1670 Modern 155 HAYES US ROBOTICS Smartmodem 300 Smartmodem 1200 377 Password 1200F Smartmodem 229 Smartmodem 347 Password 300M 139 Smartmodem 1208 347 Password 300M 98 Password 300F 139
1902 Color	DISKETTES
COMMODORE	VERBATIM DENNISON SUNKYONG 5½" SSDD 13.99 ELEPHANT 5½" SSDD11.99 SKC 5½" SSDD
CALL TOLL FREE 1-800-233-8760 In PA 717-494-1030 Customer Service 717-494-1670 Customer Service 717-494-1670	1-8000-2333-87600 Source Source Source Source Source Source Source Source Source Source Source Source Source Source Source Source Source Source Source Source Source Source Source Source Source Source Source Source Source Source Source Source Source Source Source Source Source Source Source Source Source Source Source Source Source Source Source Source Source Source Source Source Source Source Source Source Source Source Source Source Source Source Source Source Source Source Source Source Source Source Source Source Source Source Source Source Source Source Source Source Source Source Source Source Source Source Source Source Source Source Source Source Source Source Source Source Source Source Source Source Source Source Source Source Source Source Source Source Source Source Source Source Source Source Source Source Source Source Source Source Source Source Source Source Source Source Source Source Source Source Source Source Source Source Source Source Source Source Source Source Source Source Source Source Source Source Source Source Source Source Source Source Source Source Source Source Source Source Source Source Source Source Source Source Source Source Source Source Source Source Source Source Source Source Source Source Source Source Source Source Source Source Source Source Source Source Source Source Source Source Source Source Source Source Source Source Source Source Source Source Source Source Sour

Reader Service No. 135



BONUS GIFT WITH ANY SOFTWARE ORDER — AN EXCELLENT PUBLIC DOMAIN VERSION OF AN ARCADE HIT GAME ON ITS OWN DISK.

ARCADE

ANCADL	
Acrojet	24.95
Bruce Lee	24.95
Dombusters	21.95
Eidelon	27.95
Elite	21.95
F-15 Strike Eagle	23.95
Fight Night	21.95
Flight Simulator II	32.95
Gary Kitchen's Game Maker	27.95
Great American Road Race	21.95
Gunship	23.95
Hardball	21.95
Jet	30.95
Karateka	20.95
Kennedy Approach	23.95
Kung-Fu (exploding fist)	21.95
Kung-Fu Master	24.95
Law of the West	21.95
MicroLeague Baseball	27.95
1984 or 1985 team disk	13.95
World Series or All Star disk	13.95
General Manager's disk	28.95
Mail Order Monsters	25.95
Night Mission Pinball	21.95
Pitstop II	27.95
Racing Destruction Set	25.95
S-Games	11.95
Silent Service	25.95
Sky Fox	24.95
Space Shuttle	21.95
Star Rank Boxing	21.95
Stealth	20.95
Superbowl Sunday	20.95

ADVENTURE AND MIND GAMES

Adventure Construction Set	29.95
Alternate Reality	28.95
Amazon	23.95
Bard's Tale	25.95
Fourth Protocol	24.95
Golden Oldies	22.95
Hacker	21.95
Heart Of Africa	25.95
Hitchhiker's Guide	24.95
Mind Prober	21.95
Mind Wheel	27.95
Modern Computer People	24.95
Monty Plays Scrabble	27.95
Movie Maker	25.95
Nato Commander	25.95
Phantasie	27.95
Project Space Station	19.95
Seven Cities of Gold	25.95
Sherlock Holmes	24.95
Strip Poker	20.95
Ultima IV	42.95

EDUCATIONAL PROGRAMS

Alphabet Zoo	19.95
Bank Street Storybook	
Cave Of The Word Wizard	
Dr. Suess' Fix Up The Mix-up Puz	
Evelyn Wood's Dynamic Reader	35.95
Gertrude's Secrets	20.95
Halley Project	
Harcourt Brace Computer S.A.T	54.95
Master Type Improved	28.95
Perfect Score S.A.T.	49.95
Reader Rabbit	26.95
Sky Travel	27.95
Typing Tutor III	28.95

WORD PROC.-DATA BASES-SPREAD SHEETS

Batteries Incl Home Organizer Series	
Audio/Visual Catalog	13.95
Checkbook	13.95
Electronic Address Book	13.95

Home Inventory	13.95
Mail List	13.95
Photos/Slides/Home Movies	13.95
Recipes	13.95
Stamps	13.95
Financial Cookbook	30.95
Fleet System 2	49.95
Mirage Data Base Manager	38.95
Mirage Professional Word Proc	38.95
Multiplan	42.95
Paperback Planner	31.95
Paperback Writer	31.95
Paperclip w/Spellpack	56.95
Practi Calc	21.95
Sideways	19.95
Superbase 64	52.95
Swiftcalc w/Sideways	35.95
Sylvia Porter's Pers. Finance	42.95
WordPro 3 Plus	36.95
Visastar XL8	80.95

GRAPHICS

B-Graph (limited quantities)	19.95
Billboard Maker	39.95
Doodle	28.95
Newsroom	34.95
Newsroom Clip Art #1	21.95
Newsroom Clip Art #2	21.95
Perspectives II	45.95
Print Shop (Program)	29.95
Print Shop Gr Lib 1 or 2 or 3	17.95
Screen Dumper 64	16.95

MISCELLANEOUS

1541 Physical Exam	33.95
Bank Street Music Writer	34.95
Clone Machine (Super Clone)	29.95
Copy II 64/128 V 2.7	26.95
CSM Disk Alignment	32.95
Disks (boxes of 10)	8.95
Disks (larger quantities)	CALL
Fast Load	26.95
Isepic	52.95
Mach 5	24.95
S'more	49.95
Snapshot	40.95
V.I.P. Terminal	29.95



20 S. Chestnut Street Box 308 Palmyra, PA 17078 TOLL FREE 1-800-633-8699 IN PENNA. CALL 717-838-8632

Reader Service No. 133

COMMODORE 128 SOFTWARE

Fleet System III	56.95
Jane Integrated Package	38.95
Mach 128 (accellerates 128 loads)	34.95
Paperback Planner 128	39.95
Paperback Writer 128	39.95
Superbase 128	69.95
Superscript 128	69.95
Timeworks Data Manager 128	49.95
Timeworks Swiftcalc 128	49.95
Timeworks Word Writer 128	49.95
NEW TITLES DAILY	CALL

AMIGA SOFTWARE

Arctic Fox 29	.95
Brataccus 35	.95
Deluxe Paint 59	.95
Golden Oldies 25	.95
Hacker 31	.95
Infocom Titles in stock CA	
One On One 29	
Seven Cities of Gold 29	.95
NEW TITLES DAILY CA	LL

HARDWARE AND PERIPHERALS

G-Wiz Interface 55.	95
MPP Modem 59.	
Okimate 10 w/Plug & Print 175.	
Okimate 10 Black Ribbon 4.	75
Okimate 10 Color Ribbon 5.	
PPI Interface	
Power Pack (Maxtron or Commodore) 28.	
Ribbons - 1525 or 801 printers 7.	
Ribbons - 1526/802 printers 8.	
Ribbons - 803 printer 10.	
Ribbons - 8510 Prowriter 7.	
Ribbons - Star - Blk 1.95 Color 3.	
Six Outlet Surge Protector 24.	
Tac 2 Joysticks 9.	
Xetec Super Graphic Interface 62.	

LEROY'S CHEATSHEETS \$2.95

Basic Blanks (3) Calc Result Adv. Calc Result Easy Comal (1.4) The Consultant Disk 1541 Doodle Easy Script Fleet System II Flight Simulator II For the Beginner Hes Writer Logo Sheet 1 Logo Sheet 2 The Manager Multiplan Omniwriter Paperclip

Practicalc Practicalc II Printers Epson RX80 Gemini 10X 1525/801 Microline Quick Brown Fox Simon's Basic Sky Travel Speedscript Sprites Only Superbase 64 Terminals Smart 64 Vidtex VIP Word Pro 3+ Word Pro 64

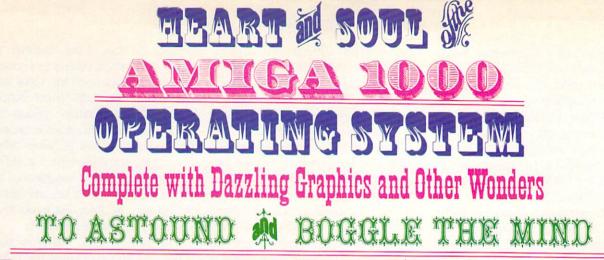
MAILING CHARGE ON LEROY'S CHEATSHEETS \$1.00

ORDERING & TERMS

 VISA & M.C. accepted with no charge in the continental U.S.A.
 \$2.50 shipping charge on orders under \$100.00

 Pa. Residents add 6% Sales Tax
 Prices subject to change w/o notice

* 48 hour shipping for cashier check - Money order - charge



t has been nearly nine months since we attended the unveiling of the Amiga 1000 at New York City's Lincoln Center. Although we were suitably impressed by its performance, it did not take us all this time to catch our collective breaths. We were awaiting a suitably auspicious occasion to present our traditional dissection of new computer technology.

The moment has arrived, along with our long-delayed loaner machine from the Big C in the heart of West Chester, PA. The occasion? Commodore's announcement just 10 days after the ides of March that the Amiga will be sold for a mere \$795, provided the 1080 color monitor is purchased with it at the \$495 list price. This represents a \$500 price cut! Although this was presented as a temporary price reduction, it has been our experience that these special offers have a way of becoming permanent.

In our opinion, this event is a precursor of things to come. Commodore, in its traditional role, is preparing to bring even more computational power to the people for even less bucks than ever before. We expect that by the time this report sees print you will know the truth far better than we do now.

THE SYSTEM

With its detached keyboard, the Amiga is a fundamental departure from Commodore's traditional singlepiece machines. The bulk of the hardware has been placed in a separate



Amiga keyboard (top) and CPU front view, showing the RAM expansion port. Keyboard slides into receptacle below. READER SERVICE NO. 105

box or central processing unit (CPU). The keyboard, the prime user interface, is tethered to the main machine via a coiled telephone cable. In a pinch, a standard telephone modular handset cord can be used. Just don't get any visions of operating the machine from across the room at the end of a 25-foot coiled cord. We tried it and it won't work. In any event, the Amiga's operating system is disk-intensive. A comfortable place in close proximity to the machine is mandatory for satisfying the voracious demands of its built-in disk drive.

The basic system includes 256 kilobytes of user RAM and an 880-kilobyte double-sided, double-den-

sity, 3.5-inch single disk drive, the keyboard, and a mouse. For the uninitiated, the mouse resembles an inverted miniature trackball with two buttons on top. Its motion across a flat surface is sensed by the computer in a manner not unlike a joystick.

All the hardware, except for the keyboard and the mouse, is contained in the CPU cabinet. A built-in switching power supply converts the high voltage alternating current supply to the low voltage 5 and 12 volt direct current required by the Amiga's peripherals and digital circuitry. The power supply keeps its cool with the help of a .00179 horsepower whisper fan at the rear left corner of the CPU.

We found the fan noise to be insignificant. However, both the internal and external disk drives emitted a periodic clicking noise till they were properly fed. The disk drives have the ability to keep the Amiga informed regarding the presence or absence of a disk.

The built-in power supply has sufficient capacity to handle all of the Amiga's internal needs, including the keyboard, the mouse, and one external disk drive. Additional external drives will require an external power supply. We expect this will also be true for a multislot expansion chassis.

Most of the Amiga's expansion ports also offer some of the system's 5 volt and 12 volt DC voltages. The Amiga's introductory manual defines the specifics for each port, including the current limits at each supply point.

The basic CPU is actually equip-



ped with a half a megabyte of RAM. In addition to the 256 kilobytes of user RAM there is a hidden quarter megabyte of writeable control store (WCS). The WCS is where the Amiga's operating system goes when it is booted from the disk. This was originally intended to be replaced by 190 kilobytes of ROM in the final production versions of the machine. Apparently Commodore found the evolution of the Amiga's operating system to be an ongoing process and opted to leave it in RAM for the foreseeable future. This allows for operat-



ing system upgrades to be easily distributed on disk to the end users. To date the upgrade process seems to have been working very well.

The remainder of the onboard memory consists of 64 kilobytes of ROM, which contains the autoboot code. The autoboot program is responsible for getting the Amiga up and running. Unlike nearly all of Commodore's previous machines, the Amiga has to be fed its operating system shortly after power-up. Until it has been presented with its allotted dose of disks the Amiga is not much good for anything.

STARTING IT UP

Approximately 17 seconds after power on the Amiga hand appears, clutching the desired disk—in this case the *Kickstart*. Violence is not called for; merely insert the disk into the internal drive. 22 seconds later the Amiga is back asking for another handout. This time it's the main course, or *Workbench*, which is being called for. 20 seconds later *Workbench*, the Amiga's mouse-driven, icon-based operating system, is ready for use. In the process the amiga has gobbled up more than 300 kilobytes of data in under 45 seconds.

The two-disk startup sequence is somewhat less convenient than a single disk would have been. The advantage of this approach is software flexibility. The basic operating system routines are contained on the *Kickstart* disk. These routines are the Amiga Kernal, which will form a common base for all software devel-



opers. All the *Kickstart* code goes into the WCS. This is done only once during an Amiga operating session as long as the power is not turned off. The *Workbench* disk may be customized for a specific application. The overall arrangement provides for considerable operating flexibility.

The Amiga's operating system did crash occasionally. This was almost always due to attempts at stuffing more program into the machine than there was available RAM. It is the user's and the programmer's responsibility to make sure there is sufficient memory for incoming programs. If this is not properly done a new program can overwrite an existing one. Since the Amiga is a multitasking machine (that is, it can run several programs at once), the results can be disastrous.

When the system crashes one of two things may happen. Most often the screen goes black with a red message on top. The user is informed of a "Guru Meditation Error" along with a complex number which supposedly defines the state of the machine. At this point, transfer control to a remote terminal hooked up to the serial port by pressing the right mouse button. The left mouse button reboots the *Workbench* disk. On occasion the machine seemed to just go away. When this happened the *Workbench* could always be rebooted by a simultaneous depression of the Control key and the two Amiga keys. In either case it was never necessary to reboot *Kickstart*.

The basic Amiga, out of its box, is not enough to get you started. You will need a display device, preferably

Clockwise from top left: (1) Side view of CPU showing mouse/joystick ports and 86-pin pc edge card expansion port. (2) Back view showing ports from left to right, power socket below Composite video, and cooling fan to the right. (3) Keyboard with cover removed. 6500/1 microprocessor is centered above DEL key, 3 megahertz clock crystal is above f9 key, and modular telephone connector is above f3 key. (4) 256K RAM expansion module which fits in the front expansion port.

an analog RGB monitor, although any NTSC monitor or television can be used. The Amiga provides nearly any conceivable video signal, in standard NTSC format, at its rear panel ports. These include digital and analog RGB with all necessary sync signals on a 23-pin D connector, composite video with full stereo sound on an 8-pin DIN connector for the optional RF modulator, and separate video and audio signals on standard RCA-type jacks.

If you do not have an RGB monitor the Amiga will be limited to displaying its low-resolution modes. Television users will have to supply their own RF modulator if the set is not equipped with a direct video input. The video input on a VCR may be used for this purpose. Otherwise, be prepared to pay another \$50 for the Amiga 3406 RF modulator.

At this point you will have an operable system, although you will rapidly discover some of the limitations of 256K RAM and a single disk drive on the multitasking, graphic-intensive Amiga. The first of these is the inadequacy of a mere 256 kilobytes of user RAM for all but the most basic applications software. Most packages we have seen are just not comfortable with less than a half a megabyte to play with. For example, Electronic Art's *Deluxe Paint* cannot work with high-resolution graphics without the extra memory. Additional disk swapping is also required, as the entire program and graphic data cannot fit in a quarter megabyte.

The first Amiga peripheral we expect you will buy will be the 256 kilobyte internal memory expansion card. This plugs onto an edge card connector hidden beneath a plastic cover at the front of the CPU, bringing the internal user RAM up to half megabyte. The internal RAM is significant in that it is the only RAM which the Amiga's custom graphics chips can directly access. The importance of this will become apparent shortly.

Although you can get along without it, the experienced user will soon recognize the benefits of a second disk drive. The Amiga operating system is disk-intensive. Most Amiga applications leave many of their subroutines or commands on disk. The Amiga DOS itself keeps all of its commands on disk, loading them in as needed, every time they are called. Although it is possible to assign a portion of memory as RAM disk and place the most frequently used DOS commands in there, you will still find yourself swapping disks with annoying frequency. Thus we feel that the number two Amiga peripheral will be a second disk drive.

THE DISK DRIVES

The Amiga has adopted the new 3.5 inch floppy disk format. After working with these miniature floppies for several weeks, we have found much to say in their favor. These disks are encased in rigid plastic shells which create a uniform, protected environment for the fragile flexible media. This permits a higher degree of data density than is possible with the older 5.25 inch format. The plastic case of each disk includes an integral metal shutter which pro-

tects the disk when it is out of the drive. Each disk also has a built-in sliding write protect tab. The write protect disables writing to the disk when the slot is uncovered. This is the opposite of the convention used for the 5.25 inch format.

The Amiga's disk capacity is 880 kilobytes per double-sided, doubledensity disk. The disk is laid out with 40 tracks per side, 22 sectors per track, and 512 bytes per sector. Disk operations are comfortably fast due to the drive's access to one of the Amiga's 25 direct memory access (dma) channels. This allows for the direct transfer of data between RAM and the drive without the need to pass through the microprocessor. An indication of the drive speed can be had by the minute and a half it takes to copy one of the 880 kilobyte disks. This works out to an overall data rate of 20 kilobytes per second, or 40 times faster than a 1541 and a C-64. The actual data rate is much faster than this when the operations of disk copying are taken into account. In addition to the data transfer, the copy process formats the destination disk. A significant part of the copy time also involves much head movement. We generally found that most of the time used by the disk drive was spent in searching through the directories and moving the read/write heads. The actual data transfer rates were extremely fast.

A second drive is readily hooked up to the 23-pin D connector parallel port at the back of the computer. The second drive, which is powered from the Amiga, includes the required cable. Additional drives will require a separate power supply. The external disk drive's cable, which is permanently attached to the drive, is annoyingly short. The external drive could only be positioned to the right of or above the CPU. The right side of the CPU is also where the joystick/ mouse ports and the main expansion connector are located. We can foresee a conflict developing between future multislot expansion boards and the external disk drive.

Contention for the sacred territory to the right of the keyboard soon developed to significant proportions with our own Amiga operations. This area suffered from the conflicting requirements of the mouse, growing piles of disks, and the need to access the external drive. This congestion was somewhat relieved by placing the mouse to the left of the computer. Fortunately this reviewer is fundamentally left-handed. Although the mouse's tail was long enough, some minor conflicts did develop with the keyboard cable. The right-handed users in the neighborhood remained perturbed.

THE MEMORY MAP

The heart of the Amiga is a 68000 microprocessor. This chip has a 16bit data port and a 24-bit address port. Internally the 68000 is a 32-bit microprocessor. That is, internal data transfers and logic operations can be performed 32 bits at a time. External data transfers are limited to 16 bits. The 68000's instruction set includes operations for 8-, 16- and 32bit quantities. Thus the latter require two fetch or store operations on the data bus.

The Amiga's clock is driven by a 28.6363 MHz crystal controlled oscillator. This is divided down to 14.31815 MHz, at which speed the system RAM and custom graphic chips operate. The clock is further divided to 7.159075 MHz, at which speed the 68000 microprocessor operates. These dual operating speeds for RAM and the CPU are responsible for a large part of the Amiga's capabilities.

The custom graphics coprocessor normally needs to access the data bus only on alternate clock cycles. This means that both the 68000 and the graphics coprocessor get full access to the data bus with little or no conflict. Thus the 68000 can run at full speed while the complex graphic operations may still take place. This freeing up of the 68000 is to a large extent what gives the Amiga its multitasking capabilities. Unlike the other 68000-based machines (the Macintosh and the Atari ST), the Amiga's 68000 spends very little of its time handling the display graphics. We will take a much closer look at the Amiga's multitasking operating sys-

tem next month.

The 24-bit address port gives the 68000 a direct address range of 2^{24} bytes. This translates to a total address space of 16 megabytes. The memory map on page 58 shows just how this address space is apportioned in the Amiga. A close look at this map will be instructive.

When examining the memory map you will note that six hexadecimal digits, two more than for the C-64, are required to represent an Amiga address. This accounts for the additional eight bits of the 68000's address bus (24 for the 68000 versus 16 for the 6502). The two new hexadecimal columns are the 65536 and 1048576 columns respectively.

Starting at address \$000000, the first half megabyte is occupied by the system's internal RAM and the internal RAM expander card. This is the only RAM which can be directly accessed by the Amiga's custom graphics chips. This restriction is significant in that it determines to a large extent just how Amiga programs should be written to support maximum graphic flexibility. For best results program code should be designed to automatically relocate itself to external RAM whenever it is available.

At this point you will notice a 1½ megabyte restricted gap in the memory map. We speculate that this reserved space is for future expansion of the internal RAM in the next generation of the Amiga. This will give future machines much greater graphic capabilities.

As we go through this map we will be speculating on the possible uses of the various reserved space in future generation machines. This in no way implies that we feel that Commodore intends to create and market a more advanced machine at any time in the future. The true significance of these speculations is to emphasize the open-endedness of the basic Amiga design. These gaps will help insure that future versions of the machine will remain upwardly compatible with the present incarnation.

The next eight megabytes of address space is reserved for the external RAM expansion. A fully expanded Amiga may be equipped with up to 8½ megabytes of user RAM plus another quarter megabyte of WCS.

The next two megabytes of address space is vacant with the exception of the last 64 kilobytes. A pair of 8520 I/O chips are mapped into the latter range. These chips are functionally identical to the 6526 Complex Interface Adaptors (CIA chips) used in the C-64. Each chip is equipped with two 8-bit bidirectional data ports, a pair of 16-bit timers, an 8-bit serial port, and two interrupt control registers. The large empty space in this 64K slot is probably for current as well as future I/O expansion.

The accompanying chart shows the addressing of the two 8520's. You will note that the chip addresses fall on 256 byte page boundaries. Also note that chip "A" is accessed only on odd addresses while chip "B" occupies the even address slots.

85	20 I/O Ch	ip Memory Map
8520-A	8520-В	Description
BFE001	BFD000	Peripheral Data Reg. A
BFE101	BFD100	Peripheral Data Reg. B
BFE201	BFD200	Data Direction Reg. A
BFE301	BFD300	Data Direction Reg. B
BFE401	BFD400	Timer A Low Reg.
BFE501	BFD500	Timer A High Reg.
BFE601	BFD600	Timer B Low Reg.
BFE701	BFD700	Timer B High Reg.
BFE801	BFD800	Event LSB
BFE901	BFD900	Event bit 8-15
BFEA01	BFDA00	Event MSB
BFEB01	BFDB00	Not Used
BFEC01	BFDC00	Serial Data Reg.
BFED01	BFDD00	Interrupt Control Reg.
BFEE01	BFDE00	Control Reg. A
BFEF01	BFDF00	Control Reg. B

We next encounter a two megabyte slot of which all but the last four kilobytes are reserved for future use. The Amiga's custom graphic chips are to be found in this last 4K. Could the gap at this point in the map signify an even more ambitious custom chip project? We hesitate to speculate any further on this topic. The actual address space occupied by the custom chips is about 512 bytes. The chip registers are interleaved through this space, which gives some indication of the unary nature of the three custom chips. These chips are actually components of a single large chip. The overall design was too complex to be economically implemented on

a single piece of silicon at this time.

The first half of the next megabyte is reserved for future use. The second half is used for the expansion slot decoding. Once again we speculate that the intention is for even greater external expandability of future machines. The expansion space allows for 128 slots of four kilobytes each. These slots may be occupied by boxes or boards where boxes may contain additional boards. Boxes or boards which require four kilobytes or less will be mapped directly into this available space. Boards which need more than the available four kilobytes will also be mapped into the eight megabyte external expansion space.


Commodore has specified the expansion box and board configuration in great detail. Box and board autoidentification has been specifically designed to prevent conflicts among various products. There is even a two byte manufacturer's code contained in the specification.

The last megabyte was intended for the system's ROM. Once again we find the first half megabyte reserved for future use. The Amiga's present operating system resides in the last half megabyte of its address space. The exact configuration will vary. We do not know the precise arrangement of the WCS, as the available documentation only refers to the original ROM configuration. We do speculate that the WCS occupies the quarter megabyte slot starting at \$F80000. The system's boot ROMs are located in the last 64 kilobytes of memory.

AMIGA GRAPHICS-IS IT REAL OR IS IT AMIGA?

We have saved the best for last. The Amiga's amazing graphics is what will probably attract many users to the machine. Without a doubt the Amiga's graphics capabilities exceed that of any other machine on the market within its price range. First there is color—lots of it. A total of 4096 hues can be generated by the machine. The colors are specified by a 12-bit word with 4 bits used for each of the Amiga's three primary colors (red, green, blue). Some of the Amiga's competitors have derided the need for so many shades. To those we need only present some of the digitized images which grace this report. A refined color scale such as the Amiga's can generate images with realism unprecedented in a personal computer.

The Amiga has four basic graphic modes. The low and high resolution modes can display 320 and 640 horizontal pixels respectively. Each mode may also be non-interlaced or inter-




laced, which results in a corresponding vertical resolution of 200 and 400 lines. Thus an Amiga image can range from 64,000 dots in a 320 x 200 grid to 256,000 dots in a 640 x 400 grid. By comparison the Amiga's minimum resolution represents the best that the Commodore 64 can do -and we all know that the C-64 has the best home computer graphics on the market.

The color which is available for these display formats is impressive. The low resolution screen can display any pixel in any one of 32 colors. These 32 colors, which are common for the entire screen, are selected from the entire palette of 4096 colors. Actually, the latest Amigas can display 64 colors on the screen using a newly added half brightness mode on the graphics chip. The high resolution display is limited to a palette of 16 colors selected from the available 4096.

By comparison the C-64 is limited to only 16 colors, period. Furthermore, although the C-64 can display all 16 colors on the high resolution screen, only two colors may be used in an 8 x 8 pixel cell. This is extremely limiting in comparison to the Amiga.

In terms of memory the Amiga's

graphics do not come cheap. This is not unusual. The highest memory overhead on any microcomputer is usually the bit map graphics. It is no idle expression that computer pictures



are worth thousands of words. To achieve this colorful display the Amiga uses bit plane graphics. A single plane, or layer of pixels, can define a monochrome image. The resolution of the image corresponds to the size of the plane and the memory used. Thus a monochrome, low resolution image requires 320 x 200 dots, which corresponds to a block of memory 40 bytes wide and 200 rows high for a



PHOTO A: The Amiga's main chassis. Power supply is on left side (silver rectangle). Cooling fan is above power supply (black box). The circuit board which contains the 256K RAM Writeable Control Store (WCS) is attached to main circuit board (the backward-facing L-shaped board that occupies the bottom central part of board). The internal disk drive is in the lower right hand corner.

PHOTO B: Closeup of custom graphics, sound, and coprocessor chips. Position of the eight 256 kilobit dynamic RAM chips which constitute the 256K WCS is seen at bottom. The Amiga's onboard 256K RAM is located below the WCS.

PHOTO C: Closeup of the Amiga's clock circuit (with metal shield cover removed) and video circuitry. The 28.6363 crystal is clearly visible.

PHOTO D: Section of circuit board hidden directly below disk drive in Photo A. From the top are a pair of 8520 I/O chips and the 68000 microprocessor (large black rectangle to the right of the 8520s). Two ROM chips contain the 64K of autoboot code. Clearly visible are the marked positions for the 192K of the Amiga operating system. These ROMs have been replaced by the 256K WCS.

PHOTOS E AND F: Top and bottom views of the Amiga's 3.5" disk drive.



As the slide at the extreme left indicates, even Morton the K can become an artist with the help of Electronic Arts' Deluxe Paint and its sophisticated brush facility which lets you use any part of the image as a brush to

total of 8,000 bytes.

Adding a second bit plane does not change the resolution of the resulting image. Instead a pair of bits in the two layers can now be used to select from four colors for each pixel. To get 32 colors we need five bit planes or a total of 40,000 bytes of data. Interlacing doubles the memory requirements to 80,000 bytes for a full color low resolution image. This does give us the ability to display an image which is 320 dots wide and 400 dots high in 32 colors.

High resolution doubles the memory requirements once again. In this case, since we are limited to only 16 colors, four bit planes are sufficient. The memory requirements of an interlaced high resolution color display are 128000 bytes. This much memory represents an image which is 640 dots wide by 400 dots high with up to 16 colors.

The requirements of the graphics display serve to emphasize the limitations of the Amiga's basic 256K RAM when it comes to graphic applications. A program such as *Deluxe Paint* from Electronic Arts maintains two complete images in RAM at one time. The program has additional overhead for brushes and the OOPS feature. Thus in high resolution mode, the Amiga's entire quarter megabyte would be required just for the working images, leaving no room at all for the actual program.

We have mentioned interlace on several occasions. This refers to the way a video image is constructed. A standard NTSC image frame is built up of 525 lines. Images are displayed at a rate of 30 frames per second. Each frame is actually composed of two half frames of 2621/2 lines apiece. In the ideal case the lines of the second half frame would be drawn in the gaps left between the lines of the first. This approach, similar to the weaving of cloth, is what we refer to as interlace. Thus it takes two passes at 1/60 of a second to create a single video image.

	System Memory Map	
Address Range	Description	Amount
000000-03FFFF	Built-in RAM	256K
040000-07FFFF	Internal Expansion RAM	256K
080000-1FFFFF	Reserved	1.5M
200000-9FFFFF	External Expansion RAM	8M
A00000-BEFFFF	Reserved	2M less 64K
BFD000-BFDF00	8520-B (Even addresses)	4K in 64K slot
BFE001-BFEF01	8520-A (Odd addresses)	4K in 64K slot
C00000-DFEFFF	Reserved	2M less 4K
DFF000-DFFFFF	Amiga's Three Custom Chips	4K
E00000-E7FFFF	Reserved	512K
E80000-EFFFFF	Expansion Slot Decoding	512K
F00000-F7FFFF	Reserved	512K
F80000-FFFFFF	System ROM and WCS	512K
	Total	16 Megabytes

In practice most video displays do not have the resolution to interlace the image. Thus the second frame overlaps the lines drawn by the first. The Amiga and its 1080 monitor can display an interlaced image. Although the display is clearly defined, there is a noticeable flicker of the image in interlaced mode. This is a consequence of the high speed phosphors used on the 1080 monitor. By the time the second frame comes around. the image of the first frame has faded from view. The 60 Hertz refresh rate is too fast to allow the eye to retain a strong afterimage, hence the apparent flicker (a Hertz is equal to one vibration per second).

It is possible to resolve the problem by using longer duration phosphors, that is, phosphors which continue to glow for a longer period of time. The disadvantage of this approach is the resulting streaking caused by movement of objects in the image. We have heard of some non-Commodore monitors which offer a good compromise for both problems. However, we have not had the opportunity to work with them at this time.

THE KEYBOARD

The Amiga's keyboard has a good feel to it, with all the expected keys in the right places. These include a set of 10 function keys along the top, a pair of large, comfortably located shift keys, and a clearly labeled oversized return key. A separate cluster of four arrow keys facilitate cursor movement. A 13-key numeric keypad will gladden the hearts of accountant types, even if it is missing three of the four basic mathematical operators. There is even a light emitting



paint with. At the extreme right is Light Tower, a lo-res Deluxe Paint image by John Song of The Bronx, NY. Sandwiched in between are various graphic images currently floating in the public domain – authors unknown.

diode (LED) embedded in the CAPS LOCK key to alert the user when it is down. A pair of flip-up feet elevate the keyboard to a comfortable angle. The whole thing stows in a compartment under the CPU when not in use.

The real power of the keyboard lies under the hood. It has its own 6500/1 microprocessor with two kilobytes of ROM, 64 bytes of RAM, and four I/O ports with eight bits each. The microprocessor runs at 1.5 megahertz off an onboard 3 megahertz crystal oscillator. This sophisticated hardware makes the keyboard a small computer in its own right. The keyboard has the ability to distinguish between the up and down strokes of a keypress.

As we mentioned above, the keyboard is linked to the CPU via a four conductor coiled cable which may be replaced by a common telephone handset cord. Two of these conducters carry the five volt dc power and its ground return from the CPU. A third conducter provides for synchronization by linking the keyboard clock to the CPU. The remaining wire carries the actual keypress data. Data transmission consists of a serial stream of 8 bit data words. The transmission rate is about 17,000 bits per second, well over 2,000 characters per second, which should be fast enough for the most skillful typist.

In all there are a total of 91 keys on the Amiga's keyboard. Seven of these perform special functions and have dedicated input lines on one of the microprocessor's ports. These are the CTRL key, the left and right SHIFT keys, and the two AMIGA





keys. The AMIGA keys are the ones with the stylized A's which flank the space bar. Any resemblance between the AMIGA keys and a popular fruit are purely coincidental and solely in the mind of the author.

The remaining 84 keys are part of a matrix which is 6 rows high and 15 columns wide. A simple mathematical calculation will show that there are six vacant slots in the keyboard matrix. The four I/O ports on the A low-res image generated by the Electronic Arts' Kaleidoscope demo program, included with the Amiga, which generates endless displays of this sort.

keyboard microprocessor actually support 16 columns in the matrix, which allows for the possibility of up to 12 more keys on future keyboards.

The keyboard is designed to handle a variety of data transmission disasters. It is even possible to plug in the keyboard after the Amiga has powered up with no ill effects. When the keyboard is initialized it performs several self tests. Failure of any test will be indicated by a flashing of the



Gosh, it makes a body proud to live in a country that can produce a computer like the Amiga.

CAPS LOCK LED. The flashes are coded in bursts, of one to four blinks, at one second intervals. The number of blinks pinpoints the trouble spot. A single blink per second signifies a keyboard ROM checksum failure. Paired blinks indicate a power-up RAM test problem. Triple blinks designate problems with the keyboard's timer. A blinking quartet warns of a short between two keyboard row lines or the seven special keys. The last test may not be implemented in early releases of the keyboard.

A hardware reset is built into the keyboard. This is triggered by the simultaneous depression of the CTRL key and the two AMIGA keys. Within one half second of the release of any of these three keys, the Amiga will reset to the *Workbench* disk request. The *Kickstart* code in the WCS remains intact.

CONCLUSION

This is really an interruption rather than conclusion. Our venerable editor is pacing the floor mumbling something about color deadlines and advertising pages. The typesetter is casting restless glances at the door and clock. In the interest of maintaining harmony among our staff we will postpone the remainder of our Amiga presentation until the next issue. At that time you will be treated to details of the Amiga's custom graphics chips, an indepth discussion of the operating system and AmigaBASIC, some software treats you will find in your Amiga package, mention of as much Amiga software as space allows, and some more incredible graphics from this amazing machine.

We would like to acknowledge the support of the New York Amiga User Group (AMUSE) in the production of this report, in particular for allowing us to ravish their public domain library for some of the outstanding graphics which lavish these pages. Information about AMUSE may be obtained by calling 212-473-5495. □



For the C-64 By Chris Greacen

R

iding a motorcycle extremely fast on a sixlane interstate highway is not everyone's idea of fun, but then not everyone is Crazy Joe. First let it be said that by normal standards,

Crazy Joe is not quite right upstairs. In fact by any standards, Crazy Joe lives up to his name. A bystander would say he is suicidal, and this may be true, judging from his love of riding his motorcycle. Why is this crazy? Crazy Joe's motorcycle has no brakes, and furthermore, its idling speed is faster than many cars on the street. Now just for the moment put yourself in his shoes. Would you like to hit a car when you are going 90+ miles an hour? Neither would he, so as you play the game, weaving Joe in and out of traffic, be careful, because his life is at stake.

THE PLAY

The object of *Crazy Joe* is to allow Joe to enjoy life as long as possible. This is accomplished by keeping Joe on the road, and avoiding collisions with cars. Use a joystick in Port 2 to move Joe left and right. The fire button serves as an accelerator. If you do not have a joystick, the CONTROL-D and CONTROL-G combinations will move Joe left and right respectively. Use CON-TROL-J in order to accelerate.

TYPING IT IN

Crazy Joe is written in BASIC, although part of it is in machine language (in the form of DATA statements). Type it in and save a copy. To play the game, load it and type RUN. The screen will turn black, and you should see some choices regarding the level of play. Try "EASY" (fl) to get a hang of how the game works. If at any time you want to change levels, just hit the space bar, and you will be returned to the first screen. Good luck, and long live Crazy Joe! \Box

SEE PROGRAM LISTING ON PAGE 100

Copy Worldwide Short-wave Radio Signals on Your Computer

Remember the fun of tuning in all those foreign broadcast stations on the short-wave radio? Remember those mysterious sounding coded tone signals that baffled you? Well, most of those beeps & squeals are really digital data transmissions using radioteletype or Morse code. The signals are coming in from weather stations, news services, ships & ham radio operators all over the world. Our short-wave listener cartridge, the "SWL", will bring that data from your radio right to the video screen. You'll see the actual text as it's being sent from those far away transmitters.

The "SWL" contains the program in ROM as well as radio interface circuit to copy

MICROLOG INNOVATORS IN DIGITAL COMMUNICATION Morse code and all speeds/shifts of radioteletype. It comes with a cable to connect to your radio's speaker/ earphone jack, demo cassette, and an excellent manual that contains a wealth of information on how to get the most out of short-wave digital DXing, even if you're brand new at it.

For about the price of another "Pac-Zapper" game, you can tie your Commodore 64, 128 or VIC-20 into the

exciting world of digital communications with the Microlog SWL. \$64. Postpaid, U.S. MICROLOG CORPORATION, 18713 Mooney Drive, Gaithersburg, Maryland 20879. Telephone: 301 258-8400.

Reader Service No. 110

WE'VE GOT TOP HITS FOR A

BUSINESS

TextcraftCALL
Amiga PascalCALL
Lattice C CompilerCALL
Amiga Assembler
On LineCALL
Bulletin Broad SystemCALL
CalcraftCALL
MaxicommCALL
Maxidesk CALL
Maxiplan
Rags to Riches Ledger CALL
Rags to Riches PayablesCALL
Rags to Riches Receivables CALL
Rags to Riches SalesCALL
Enable/Write CALL
Enable/Calc CALL
Enable/File

EDUCATIONAL

SSI

WE CARRY A COMPLETE LINE OF SOFTWARE. THE FOLLOWING IS JUST A SAMPLE OF OUR PRODUCTS.

Kampfgruppe Operation Market Garden

FLECTRONIC ARTS

LLLUII		υ			•	5	r	u	1		כ					
Music Construction	1 5	56	et												1	\$17
7 Cities of Gold								4								\$24
Adv. Construction	Se	et														\$28
Archon																
Archon II															2	\$24
Financial Cookbool																
One On One				-		1									-	\$24
Pinball Constructio	n											Ľ,	ļ		1	\$17
Murder/Zinderneuf													,			\$16
Sky Fox																\$27
Carriers At War																\$39
Heart of Africa															-	\$23
Ultima IV																
Moviemaker												-			-	\$24
Bard's Tale															-	\$28
Lords of Conquest									.,					. (2	ALL
	-	-		_												

INFOCOM

Enchanter	\$25
Hitchhiker's Guide to the Galaxy	\$25
Sorcerer	\$27
Invisiclueseach	
Ballyhoo	\$29

EPYX

Ballblazer							\$26
Rescue on Fractulus							.\$26
Summer Games II					4		.\$26
World's Greatest Football (Gar	ne	2				.\$26
Winter Games					4		.\$26
The Eidolon							.\$26
Koronis Rift							.\$26
Temple of Apshai Trilogy .							.\$26
Fast Load (R)							
Microsoft Multiplan						2	.\$49
A NORTH AND A NOTICE AND A NOTI							

HARDWARE

1670 Modem													.CALL
C-128 Computer.													.CALL
1571 Disk Drive .										-			.CALL
1572 Dual Drive .													.CALL
1902 Monitor						-							.CALL
MPS 1000 Printer						ŝ							.CALL
VIC 1350 Mouse													.CALL
VIC 1700 128-K E	x	p	a	n	d	e	r						.CALL
				2									

operation market Garden
Computer Quarterback\$24
Battle for Normandy \$24
Broadsides \$24
Gemstone Warrior \$22
Imperium Galactum \$24
Six Gun Shootout\$24
Phantasie I & IIea. \$24
Computer Ambush\$35
Colonial Conquest
Questron
Battalion Commander
Panzer Grenadier
Norway 1985
Fighter Command\$35
Battle of Antietam
U.S.A.A.F. \$35
Battle Group\$35
Rings of Ziflin
Things of Elimit
GAMESTAR
GAMESTAR Star League Baseball
GAMESTAR Star League Baseball
Star League Baseball\$19 On Field Football\$19
Star League Baseball \$19 On Field Football \$19 On-Court Tennis \$19
Star League Baseball \$19 On Field Football \$19 On-Court Tennis \$19 Star Rank Boxing \$19
Star League Baseball \$19 On Field Football \$19 On-Court Tennis \$19 Star Rank Boxing \$19 ABACUS
Star League Baseball \$19 On Field Football \$19 On-Court Tennis \$19 Star Rank Boxing \$19 ABACUS Ada Training Course \$33
Star League Baseball \$19 On Field Football \$19 On-Court Tennis \$19 Star Rank Boxing \$19 ABACUS Ada Training Course \$33 TAS-64 \$49
Star League Baseball \$19 On Field Football \$19 On-Court Tennis \$19 Star Rank Boxing \$19 Ada Training Course \$33 TAS-64 \$49 Basic-64 \$36
Star League Baseball \$19 On Field Football \$19 On-Court Tennis \$19 Star Rank Boxing \$19 ABACUS Ada Training Course \$33 TAS-64 \$49
Star League Baseball \$19 On Field Football \$19 On-Court Tennis \$19 Star Rank Boxing \$19 BABACUS \$30 Ada Training Course \$33 TAS:64 \$49 Basic:64 \$36 Assembler Monitor 64 \$36 Power-Plan \$49
Star League Baseball \$19 On Field Football \$19 On-Court Tennis \$19 Star Rank Boxing \$19 Ada Training Course \$33 TAS 64 \$49 Basic 64 \$36 Assembler Monitor 64 \$36
Star League Baseball \$19 On Field Football \$19 On-Court Tennis \$19 Star Rank Boxing \$19 Ada Training Course \$33 TAS-64 \$49 Basic-64 \$36 Assembler Monitor-64 \$36 Power-Plan \$49 Anatomy of the Commodore (Book) \$18
Star League Baseball \$19 On Field Football \$19 On-Court Tennis \$19 Star Rank Boxing \$19 Ada Training Course \$33 TAS:64 \$36 Pasaic:64 \$36 Power-Plan \$49 Anatomy of the Commodore (Book) \$18
Star League Baseball \$19 On Field Football \$19 On-Court Tennis \$19 Star Rank Boxing \$19 Ada Training Course \$33 TAS-64 \$49 Basic-64 \$36 Assembler Monitor-64 \$36 Power-Plan \$49 Anatomy of the Commodore (Book) \$18
Star League Baseball \$19 On Field Football \$19 On-Court Tennis \$19 Star Rank Boxing \$19 Ada Training Course \$33 TAS-64 \$49 Basic-64 \$36 Assembler Monitor 64 \$36 Power-Plan \$49 Anatomy of the Commodore (Book) \$18 Anatomy of the 1541 (Book) \$18 Anatomy of the 1541 (Disc) \$14 Anatomy of the 1541 (Book) \$18 Anatomy of the 1541 (Bosc) \$14
Star League Baseball \$19 On Field Football \$19 On-Court Tennis \$19 Star Rank Boxing \$19 Ada Training Course \$33 TAS-64 \$49 Basic-64 \$36 Assembler Monitor 64 \$36 Power-Plan \$49 Anatomy of the Commodore (Book) \$18 Anatomy of the 1541 (Book) \$18 Anatomy of the 1541 (Disc) \$14 Anatomy of the 1541 (Book) \$18 Anatomy of the 1541 (Bosc) \$14
Star League Baseball \$19 On Field Football \$19 On-Court Tennis \$19 Star Rank Boxing \$19 Ada Training Course \$33 TAS:64 \$36 Power-Plan \$36 Anatomy of the Commodore (Book) \$18 Anatomy of the 1541 (Book) \$14 Anatomy of the 1541 (Disc) \$14

NEW C-128 BOOKS

C-128 Internals

1571 Internals

C-128 Tricks & Tips

CP/M On The C-128

ENTERTAINMENT

\$34

Racter

\$30

Ballyhoo\$29
Music Studio\$45
Borrowed Time\$29
Mindshadow\$28
Skyfox\$29
Arctic Fox\$30
Financial Cookbook\$35
Seven Cities of Gold\$29
Deluxe Paint \$65
One On One\$29
Deja VuCALL
Halley Project \$35
Aegis DrawCALL
Aegis Animator/ImagesCALL
Brataccas\$39

DAVIDSON & ASSOCIATES

Math Blaster	1.														\$34
Nord Attack	1.														\$34
Spell It!			•	•		•			•		•	•	•		\$34
					_	-	 -		_						

MILKUPKUSE	
F-15 Strike Eagle \$25	5
Kennedy Approach \$25	
Decision In The Desert \$27	7
Crusade In Europe \$27	7
Acrojet	5
Silent Service\$25	5
Gunship\$25	5
Conflict in Vietnam \$27	7

MASTERTRONIC

MASTEITTIONIC	~
1985 The Day After\$7.95	(
Action Biker\$7.95	1
Ant Attack\$7.95	N
The Black Crystal\$7.95	H
BMX Racers\$7.95	F
The Captive\$7.95	F
Challenger\$7.95	F
Chiller	0
Count with Oliver	F
Dark Star\$7.95	H
Finders Keepers\$7.95	L
Give My Regards to Broad St \$7.95	5
Kik Start	
Look Sharp	
Make Music with Mister Tronic \$7.95	-
More Adventures of Big Mac\$7.95	C
The Quest for the Holy Grail\$7.95	C
Se-Kaa of Assiah\$7.95	C
Space Jet	C
Star Race	E
Vegas Jackpot	C
Magic Carpet\$7.95	S
Spooks	S
The Last V-8	S
Space Walk	
Mind Control\$7.95	1
The Hero of the Golden Talisman \$7.95	1
Slugger	1
Five-A-Side Soccer	L

GRUBBY

The Adventure Series....ea. 10.00 FOB Plush Hand Puppet ...ea. 10.00 Teddy Ruxpin Clothingstarting at 10.00

49.00

ACTIVISION

Alter Ego (M/F)					1								\$35
Borrowed Time													
ittle Computer People													
ast Tracks												2	\$23
Hacker													
Alcazar: The Forgotten	F	or	tr	e	s	5							\$19
Great Am. Cross Coun	try	1											
Road Race													\$19
Countdown to Shutdow	w	۱.											\$19
Masters of the Lamps.													
Mind Shadow												-	\$19
Space Shuttle													\$19
Shostbusters			1										\$23
The Music Studio													
Game Maker													
Computer Fireworks C	ele	eb	ra	at	io	n	1	K	it				\$23
The Designer's Pencil .													\$19

TOP HITS

CSM1541 Disk Alignment\$3	39
Paperclip C-64/C-128CAL	L
Homepak\$3	37
Newsroom	39
Clip Art I & IIea. \$2	23
Mr. Nibble & MSD Version	
Fontmaster II \$2	29
S'More\$4	4
Karateka\$2	22
Fast Hack'em \$3	33
Flight Simulator II\$3	
Scenery Disk (for above)	6
Western U.S. (Disks 1-6) \$7	
Sargon III\$3	
Jet\$2	
Copy II - C128\$3	
Vizastar XL8/C128 CAL	L
Merlin 64/128 CAL	
Hard Ball\$2	25
Print Master \$2	
Art Gallery I \$2	
Print Shop\$3	
Graphic Library I, II, III ea. \$1	8
Print Shop CompanionCAL	
Home Word/Speller\$5	
Leader Board\$2	
Snapshot\$3	

RIBBONS

Commodore 1525 \$5.90
Commodore 1526/802 \$7.00
Commodore MPS-801 \$6.00
Commodore MPS-803 \$9.00
Epson MX/RX/FX-80\$5.00
Okimate 10 - Color \$6.00
Star Powertype\$6.00
Star Gemini 10 - Black \$2.50
Star Gemini 10 - Color\$3.50
TOP QUALITY BULK DISKS
100 Quality DSDD
100 Quality SSDDea. 59°
Less Than 100 - DSDDea. 79°
Less Than 100 - SSDDea. 69°

WE CARRY A FULL LINE OF PANASONIC, STAR, EPSON, OKIDATA AND LEGEND PRINTERS. CALL FOR CURRENT PRICES.

ALL TITLES ON DISK UNLESS MARKED (R) FOR ROM CARTRIDGE WE CHECK FOR STOLEN VISA & MASTERCARD 1-800-282-0333

\$18

\$18

\$18

\$18

ORDERS ONLY! Sales Personnel Do Not Have Information on Previous Orders or Product Specs.

Order Line

M-F 10 a.m.-8 p.m.; Sat. 10-3 ET 37 S. Broad Street, Fairborn, OH 45324 **Customer Service** & Ohio Residents 1-513-879-9699

AD #AH-076

SOFTWARE ONLY \$50 receive free shipping via UPS in continental U.S. Plea fice are subject to additional freight charges. Add \$5 for CC se add \$2 orders under \$50, HARDWARE and all Pr arges. Add \$5 for COD orders. VISA/MasterCard orders add \$2 service d. No wa rsonal ch a three-week waiting period. No waiting when paid by credit card, certified checl PLEASE CITE AD NUMBER WHEN ORDERING. ALL RETURNS MUST BE ACCOM ct to av PANIED BY AN AUTHORIZATION NUMBER. Reader Service No. 132



VISA

PJ-1080A COLOR INKJET PRINTER Canon, Inc. (see below) Price: \$399.00

Color printers are few and far between. Even fewer and farther between are color printers in a price range commensurate with the C-64 and C-128 computers. The PJ-1080A color printer, by Canon Inc., lists for \$699. An apparently identical unit is listed in the Radio Shack catalog as their model CGP 220 for \$599. The printer has apparently penetrated the "gray" market at substantially lower prices. We obtained ours from Progressive Peripherals & Software with custom software for both the C-64 and Amiga.

We first saw this printer in action at last December's World of Commodore Convention in Toronto. After having the opportunity to work with the machine, we remain impressed with its performance. Although it is not the ideal printer for all applications, it may be just what many of you are looking for.


The inkjet print mechanism is radically different from the common impact type dot matrix printer. Although characters are built up from miniscule dots, the ink-to-papertransfer technology is uniquely different for this type of machine. Microscopic ink droplets are literally squirted onto the paper as the printhead passes by. Since there is no direct mechanical contact in the ink transfer process, inkjet printers generate minimal noise while in operation.

The Text

Although text quality is good, with clearly defined characters, we would not recommend the PJ-1080A for this purpose. Printing speed is less than 40 characters per second. Lower case descenders are lacking. Most advanced text features, such as super and subscripts, are missing. As we see it, text is just not this printer's forte.

Bit Map Graphic Dumps

The printer excels in the production



The C-64's 16 colors in most of the 256 possible combinations, courtesy of **READER SERVICE NO. 104** Wayne Schmidt and the PJ-1080A.

of computer bit map graphic dumps. It is the first printer we have seen that is completely free of the annoying horizontal lines (either gaps or overlaps) which afflict every other dot matrix printer we have come across. The resulting images are so uniform as to appear to have been generated by some photographic process.


This was surprising to say the least. The printer does not have a tractor or pin feed, nor is there any provision to add one. However, the builtin friction drive performs flawlessly. It will even tolerate considerable tugging and manipulation of the ejected paper, without slippage, while printing continues.

Color graphics dumps are generated in a most peculiar fashion on the PJ-1080A. The three color jets (yellow, cess, on special paper, which producblue, and magenta) and the black jet are horizontally positioned. The printer lays down a single row of dots

with each pass of the printhead. Fortunately, the head moves very quickly. As a result it takes less than five minutes to generate a double density horizontal dump. A single density dump takes only about 31/2 minutes. These times are for the printer being driven by the Amiga computer.

Graphic dumps with the C-64 are comparably quick. Even the most modest computers are able to drive most printers at their maximum speed. By comparison the Okimate 10, which we looked at last year, took 20 minutes to perform a similar dump.

We mentioned double density above. The colors on the PJ-1080A are not as saturated, or intense, as on the Okimate color printers. The latter uses a wax-based thermal transfer proes very intense colors. With the PJ-1080A running in normal mode, the colors actually appear somewhat



Color graphics dumps are generated via yellow, blue, and magenta jets. The printer lays down a row of dots with each pass of the printhead.



faded. A small slide switch, located on the back panel of the PJ-1080A, sets the printer to enhanced mode. This causes the printhead to make two passes over each row of dots. The result is much better color saturation.

The Driver Software

Bit map graphic screen dumps require fairly sophisticated programs. Machine language is a virtual necessity in order to achieve operating speeds that match the printer's capabilities. In addition, the code is highly specific to both the host computer and the associated printer. A color graphic dump program is even more complex. The added burden of controlling the three primary colors, in addition to black, substantially increases the complexity of the screen dump code.

If you buy the PJ-1080A from Progressive Peripherals & Software (Phase 4 Distributors in Canada), you will have a choice of either C-64 or Amiga color driver software for the printer. The C-64 software, which is provided, actually includes two inde-

```
VWXYZ[\]^_'abcdef9hijklmno
WXYZ[\]^_'abcdef9hijklmnoP
YZ[\]^_'abcdef9hijklmnoP9r
Z[\]^_'abcdef9hijklmnoP9rs
[\]^_'abcdef9hijklmnoP9rst
]^_'abcdef9hijklmnoP9rstu
^_'abcdef9hijklmnoP9rstuv
abcdef9hijklmnoP9rstuvw
```

'abcdef9hijklmnoP9rstuvwxY abcdef9hijklmnoP9rstuvwxYz


Text quality is good in both normal (left) and enhanced modes, but the characters lack lower case descenders. Print speed is under 40 cps.

Frequent Art Gallery contributor Alberto Valsecchi of Milano, Italy rendered tabby on the C-64 and printed him out on the Canon PJ-1080A.

pendent programs. The first is a fullfeatured, light pen-driven, multicolor graphics and drawing program which goes by the quaint title of *Picasso's Revenge*. This is actually the *Peripheral Vision* graphics package (see review in the November 1984 *Ahoy!*) from the now-defunct Futurehouse, Inc. The accompanying light pen even bears the Futurehouse logo.

According to Progressive Peripherals & Software, the light pen has been significantly improved, although it is externally identical to the original product. Scott Maxwell, author of Inkwell Systems' *Flexidraw* (see review in the June *Ahoy!*) and Progressive's resident software guru, has taken the program in hand. As a result the built-in printer driver is now compatible with the PJ-1080A printer.

The C-64 disk also includes a stand-alone *Color Cannon* printout utility. This program will produce a color dump from bit map files, in both multicolor and hi-res formats, created by virtually any C-64 graphics package. If your particular disk



UWXYZ[\]^_'abcdef9hijklmno WXYZ[\]^_'abcdef9hijklmnoP YZ[\]^_'abcdef9hijklmnoP9 YZ[\]^_'abcdef9hijklmnoP9r Z[\]^_'abcdef9hijklmnoP9rst \]^_'abcdef9hijklmnoP9rstu J^_'abcdef9hijklmnoP9rstuv _'abcdef9hijklmnoP9rstuvwx 'abcdef9hijklmnoP9rstuvwx

file format is not on the menu, and you know its bit map disk parameters, you can enter them into the program as well.

The *Color Cannon* print utility was easy to use by virtue of its menu-driven user interface. This included a built-in directory display for easy selection of single image files. The drawback of this approach is that it's limited to the selection and printing of one image at a time. This requires the constant attention of the user who wishes to dump several images in a

REVIEWS

COLOR DUMP DIMENSIONS AND RATIOS FOR PJ-1080A

(Dimer	nsions		C-64		Amiga							
in Inches)		Width	Height	Ratio	Width	Height	Ratio					
Monitor	1902A	9-1/8	7-3/8	1.24		-						
Display	1080A	-	-	-	10-3/8	7-1/8	1.46					
Progressive	Small	3-3/4	2-3/8	1.61	7-1/16	4-7/16	1.59					
Peripherals	Large	7-5/8	7-1/8	1.07	7-7/8	7	1.13					
Billboard Mak	ter	7-5/8	4-3/4	1.61			-					

single sitting. We would have liked to have seen the inclusion of an autodump feature which would allow a group of images to be automatically sent to the printer. At the very least an automatic dump of a diskful of images would have been helpful.

If you are reasonably familiar with BASIC, you should be able to customize the *Cannon* print utility with minimal effort. The main program, which is written in BASIC, is wellstructured into functional blocks. Additional guidance is provided by the liberal use of REM statements which identify the function of all the routines. The above mentioned modifications could thus be easily installed.

For the Amiga, Progressive Peripherals & Software provides a complete Workbench disk with the Canon PJ-1080A driver installed in the Amiga's Preference utility. It is contained with the Custom option on the Preference's printer menu. The disk is ready to go right out of the package. One word of caution: we found that the default screen colors as set up on the distribution disk matched the opening screen for Electronic Arts' popular Deluxe Paint graphics package. As a result the Deluxe Paint opening menu was invisible until we changed the Canon Workbench's default colors.

For both the C-64 and the Amiga, the user has a choice of two sizes for the color dumps. The following table compares the dump dimensions with the corresponding computer's screen display format. We have also included the width to height ratios for each image. A dump with a ratio which is greater than the screen format will print an image squatter than the original. A ratio which is less than the screen display will produce a stretched image.

On Color

The PJ-1080A can generate six colors plus black. The driver software does a good job of recreating the C-64's 16 colors. Shades, which are not directly available from the printer, are generated by dithering the available colors. The results are quite impressive.

The Amiga has a palette of 4096 possible display colors. The resulting printer colors are not up to this task. The results are nevertheless more than acceptable. The printed images were able to distinguish all but the very finest gradations of shade.

Concluding Comments

As we mentioned above, the Canon PJ-1080A appears to be identical to Radio Shack CGP 220 color ink-jet printer. We went to Radio Shack to purchase three 75 foot rolls of paper for the PJ-1080A. The Canon will accept single sheets or rolls of paper. The rolls are most convenient for graphic dumps. A single roll fits into a handy hopper on top of the printer.

The PJ-1080A ink supply is in two packs. The black pack contains 25 cc's of ink. The color pack contains three 20cc color ink packets. The former is rated at 4 million characters, the latter at 3.5 million characters per color. We estimate that this translates to over 400 small size double density dumps on the Amiga for a cost of only pennies per picture. The ink packs are \$9.95 and \$14.95 respectively at Radio Shack.

A final word is in order on the handling of inkjet printers. In brief, it is best not to. The printer will not suffer damage from normal handling. However, vigorous movement will introduce air into the nearly microscopically sized ink channels. This may take several hours to clear. We had to allow our PJ-1080A to rest comfortably overnight after the rigors of cross country shipping before it was usable.

Overall the PJ-1080A looks like a good performer. A Canon spokesperson has indicated that the printer is still in production, but not in quantity for the consumer market. As a result availability may be spotty as the current stocks are depleted. This should happen fairly rapidly at some of the prices we have seen.

The printer is available for \$399 from Progressive Peripherals and Software. However, substantial user group discounts for bulk orders are available. PP and S backs the printer with their own 90 day warranty. A printer from the authorized importer carries a one year warranty from the manufacturer.

Canon USA, Inc., One Canon Plaza, Lake Success, NY 11042 (phone: 516-488-6700).

Progressive Peripherals & Software, 464 Kalamath Street, Denver, CO 80204 (phone: 303-825-4144).

In Canada: Phase 4 Distributors Inc., 7157 Fisher Road S.E., Alberta, Canada T2H 0W5 (phone: 403-252-0911). – Morton Kevelson

HOME INFORMATION MANAGEMENT SYSTEM VMC Software Commodore 64 Disk; \$29.95

VMC Software's Home Information Management System (HIMS) is a combination of three database programs and two utilities. The three programs help you to maintain your checking account, keep an address book, and inventory your valuable property. The two utilities are a popup calendar and calculator.

Every feature is accessed from the *HIMS* main menu. The calendar and calculator are available at the main menu and at the three submenus, but not during data entry or review. Pressing fl brings up a calendar for the current month; *HIMS* asks for the date when it loads. No other months are available to display.

Pressing f3 pops a calculator onto your screen. The calculator includes the four basic arithmetic functions. Results cannot be automatically inserted into the checkbook or other

READER SERVICE INDEX

NUA	DER SERVICE HUSI	
Page	Company Svc.	No.
6	Abacus Software	126
22	Abacus Software	112
62	Abby's Discount Software	132
44	Access Software	296
C-4	Access Software	119
10	Alsoft	128
12	Alsoft American Int'l Computer	129 149
67 80	Aprotek	113
15	Batteries Included	-
63	Canon, Inc.	104
C-2	Cardco, Inc.	123
60	Central Point Software	141
69	Cheatsheet Products Inc.	-
11	Comal Users Group USA	-
45	Comal Users Group USA	-
40	С.О.М.В.	137
53	Commodore-Amiga Inc.	105
4,5	Computer Centers of America	118
29	CVC Online	108 103
41 30	Datamost Inc. Electronic One	105
14	Emerald Component Int'l	148
78	Emerald Component Int'l	115
52	Floppy House Software	133
10	Freelance Communications	147
42	Hayden Software Co.	294
75	HesWare	122
14	Howard W. Sams & Co.	150
70	Jacobsen Software Designs	144
27	Jason-Ranheim	107
46	John Henry Software	297
59	Ketek	140
50,51	Lyco Computer	135
C-3 46	Mastertronic International Inc. Michaelsoft	138
40 61	Microlog Corporation	110
79	Micro-Tek Software	114
42	Odesta	293
76	Ohio Computer Services Inc.	120
12	Panamax	146
47	Polarware/Penguin Software	299
48	Polarware/Penguin Software	300
70	Professional Handicapping	145
16-19		117
71	Pro-Tech-Tronics	134
7	R.J. Brachman	136
74	Roger Wagner Publishing, Inc.	
43	ShareData Inc. Software Discounters	295 125
35 47	Strategic Simulations	298
14	Tektonics Plus, Inc.	131
48	Telarium	101
39	USA Flex	109
9	Unison World, Inc.	127
13	Value-Soft	130
48	VMC Software	139
68	Wedgwood Rental	143
41	Wilanta Arts	102
72	Wilanta Arts	142
49	Xetec	ш
31	Ahoy! Disk	_
37	Ahoy! Back Issues	_
38	Ahoy! Subscription	-
49	Ahoy! Disk Magazine	-
The n	ublisher cannot assume responsib	ility

The publisher cannot assume responsibility for errors in the above listing. database programs.

The home inventory program lets you record up to 100 items. For each item, you are asked for its name, category, description (two or three words), serial number, price, purchase date, and location. After you enter an item, the program will return you to the home inventory menu. To enter another item, you must choose the "enter" option again. When you sit down to enter dozens of items at once, this can get tedious.

Once your possessions are entered, you can search, sort, or print the list and edit or delete a record. You are not allowed to change an item name or its category; instead you must delete that record and reenter it. Sorts are always in ascending order (A to Z), on either the item name or location fields. You cannot, for example, sort by price or category.

Searches are also allowed only by name and location. A printed listing will give each item and then total the number of items and their original cost. No page breaks are included; the listing will go right across the perforations in your fanfold paper.

HIMS' address book has options similar to the home inventory program. It allows entry of 100 records. After choosing "enter" for each record, you are asked for last and first names, address, city, state, zip, area code, phone number, and extension. The name fields cannot be edited. Your sorts and searches can be by last name, city, state, zip, or area code.

Rather than a listing, the address book prints out mailing labels. Each has three lines—first initial and last name; address; and city, state, and zip. You can use only one-up labels, and not the kind that come threeacross on regular width paper. If your printer does not have an adjustable tractor, this could be a problem.

When you choose the checkbook option from the main menu, you will be asked for a three-letter account name and the charge per check. For each account, you may enter up to 100 checks. As with the other programs, you have to choose "enter" for each record; there is no enter mode.

You must identify each entry as a

REVIEWS

check, credit, deposit, interest, or surcharge. After you enter a check's date, number, payee, amount, and purpose, you have the opportunity to verify the data as correct. Take the opportunity. The manual says to enter dollar amounts in the ###.## format without a dollar sign. The checkbook program will accept, however, anything you enter, including the name of your pet snake. Needless to say, this makes for some interesting balances.

Once your account transactions are entered, you can search for a check or record number (assigned in the order you enter transactions). Or you can get a summary of transactions, including the total amount of checks, deposits, etc., and your account balance. A listing of transactions in the order you entered them can be sent to the screen or printer. A summary of transactions is included, but page breaks are not. You may not edit or sort your transactions, so your listing is liable to be significantly out of order.

There should be room on your data disk for 10 checkbook account files, along with an inventory and an address file. That's room for 1000 checks, but you will have no way to link account files together; each is a separate entity.

The manual of *HIMS* contains fewer than five pages of instructions on actually using the program. No examples are included, only short descriptions of each option. In the review copy, four paragraphs were placed at the top of page 7 that should have been at the top of page 8.

HIMS keeps all data in memory for each of its three programs. This makes sorts relatively fast, but it is probably the cause of the 100 record limit. Each time you enter or exit one of the programs an entire dta file must be loaded from or saved to disk.

I like this program for its ease of use, but before you buy make sure it's exactly what you need. You cannot modify the field names or lengths, increase the maximum number of records, change the listing format, or control the parameters of sorts.

VMC Software, P.O. Box 326, Cambria Heights, NY 11411 (phone: 718-527-5298). – *Richard Herring*

TOLL FREE 800-634-AICP

EPYX

Multiplan 64/128 40.95

Winter Games23.95

World Greatest Baseball 23.95

Worlds Greatest Football ... 23.95 ACCESS

ACCOLADE

Dambusters 19.95

Fight Night 19.95

Hard Ball 19.95

Law of the West 19.95

PSI 5 Trading Co. 20.95

BRODERBUND

Castles of Doctor Creep 19.95

Print Shop Companion 21.95

Raid on Bungeling Bay 19.95 Whistlers Bros 19.95

ABACUS

Ada Training Course\$29.9
Assembler Monitor 29.9
Cadpak 64 29.9
Cadpak 128 45.9
Chartpak 64 or 128 29.9
Datamat 29.9
Forth Language 29.9
Master 29.9
Personal Portfolio 29.9
Powerplan 29.9
Quick Copy v2.0 16.9
Super C Compiler 64 59.9
Super Pascal 45.9
Technical Analysis 45.9
Video Basic 29.9
Xper 45.9
Xref-128 14.9
Xref-64 14.9

ACTIVISION

.95

Alcazar	19.95
Alter Ego	29.95
Computer Fireworks	24.95
Countdown to Shutdown	19.95
Cross Country Road Race .	19.95
Gamemaker	24.95
Ghostbusters	21.95
Hacker	21.95
Little Computer People	21.95
Master of the Lamps	19.95
Mindshadows	19.95
On Track Racing	19.95
Slot Car Construction	24.95
Space Shuttle	19.95
SIERRA ON LINE	10

Championship Boxing 18.95

Homeword	P	lı	15	5						32.95
Stunt Flyer										19.95
Ultima II										35.95
Wiztype										21.95

RIBBONS

Axiom Elite 5 LCD	5.95
Brother 15, 25, 35	5.95
Commodore 1525	6.95
Commodore 1526	6.95
Epson 185	6.95
Epson 85	4.95
Epson mx,fx,rx 100	6.95
Epson mx,fx,rx,1x 80	4.95
Gorilla Banana	6.95
Juki 6000	4.95
Juki 6100	3.95
Legend 880,1080,808	6.95
MPS 801	6.95
MPS 803	6.95
OKI 182,192	9.75
OKI 82,92,83,93	2.95
SG 10-15	2.95

Minimum Order 6 Ribbons

AMERICAN INTERNATIONAL COMPUTER PRODUCTS P.O. Box 1758, STATEN ISLAND, NY 10314

ORDERING INFO. In stock items shipped within 24 hrs. for prepaid orders (cert. chk.-visa-m/c). C.O.D. orders accepted, please add \$4.00, must be cash or cert, chk, ONLY, NY State Residents add 8 % % sales tax. Advertised prices reflect a 4% discount for cash, credit cards add 4%. All orders add \$3.50 shipping and handling. International orders add \$5.00 + S&H. School inquiries invited. Personal checks allow 2 wks. for clearance. Availability and pricing subject to change without notice. Orders over \$150.00 receive free shipping in Continental U.S. Make all checks payable to American International Computer Products, Defective exchanges require Return Authorization

SPRING BOARD Newsroom 30.95 Clipart 20.95

DAVIDSON ASSOC.

Math Blaster
Speed Reader II
Spell It
Word Attack
KOALA TECH.
Koala Pads 64
Koala Printer Utilities 16.95

Programmers Tool Kit24.95

TIME WORKS Data Manager 128 42.95 Electronic Checkbook 16.95 Evelyn Wood Reading 29.95 Money Manager 16.95 Swift Calc 64 w/sideways ... 29.95 Word Writer 128 w/speller ... 42.95 Word Writer 64 w/speller 29.95 MICRO LEAGUE General Managers disk24.95 Micro League Baseball24.95 Team Disks 16.95 SIMON & SCHUSTER Spy Hunter 27.95 Tapper 27.95 Typing Tutor III 24.95 MICRO PROSE Acro Jet..... Crusade in Europe Decision in the Desert 21.95 24.95 24.95 Gunship 21.95 Kennedy Approach 21.95 Silent Service 21.95 BATTERIES INCLUDED Home Pak 29,95 Paper Clip 64/128 39,95 Paper Clip w/speller 49,95 SUB LOGIC FIRST STAR Ballyhoo 24.95 Suspended 27.95 Wishbringer 22.95 Witness 22.95 Zork 1-2-3 25.95 **DISKS & ACCESSORIES**

PRECISION Superbase 64 56.95 Superbase 64 46.95 Superscript 128 47.95 Superscript 64 DESIGNWARE ELECTRONIC ARTS Barlo S fale 24.95 Sky Fox 24.95 Movie Maker 24.95 Carriers at War 35.95 Heart of Africa 24.95 HOT Ultima III 36.95 Doodle.... Home Accountant 24 95 44.95 16.95 21.95 Super Bowl Sun. Team Disk . 16.95 HOTTEST

Karate Champ 22.95 Kung Fu Masters 22.95 Star Rank Boxing 19.95 Sargon III 31.95 Kung Fu Exploding Fists 19.95

NEW

Disk Notchers				6.50
Disks No Lable (25)				18.95
Paper Color Assorted .				14.95
Paper Okimate 200				8.95
Paper Pack 500 Sheets		•		7.95
Kraft Joysticks				9.95
Data Case 50				9.95

AICP Disk Drive Cleaner ... 7.95 Disks 7 95 Printer Head Cleaner . 7.95

SPECIAL SAVINGS Buy 2 Packs of AICP DISKS and RECIEVE FREE Your Choice of either a DISK DRIVE CLEANER or PRINTER HEAD CLEANER KIT

Reader Service No. 149

Customer Service

718-351-1864

ORDERING ONLY

800-634-AICP

Outside N.Y. State

10AM to 6PM E.S.T.

NEBERGALL RUN For the C-128

By Roger Browne and Steve Gebert

ou were wondering why you, a mere lieutenant, would be placed in command of the newest supply ship in the fleet. That was the good news. Now the bad news—you will have to singlehandedly save the planet Nebergall from the forces of the Black Nebula!

Commission papers and communicator in hand, you sit down at the ship command terminal, and a message comes in. Your ship has been supplied with the newest (if most unreliable) laser the fleet has. It is also the only one! The forces of the Black Nebula are massing in the supply lanes in preparation for the invasion of Nebergall. You must get the supplies through, and destroy as many of the enemy troop ships as you can. If you don't, the following supply convoy will be destroyed, and so will you. As if that weren't enough, miss too many shots, and your laser overheats from reverse ionic flux, destroying your ship.

Your Mark-IV laser is operated through Control Port 2 on your computer console. To insure that you do not overuse your laser, you must depress and hold the fire button until discharge. Firing is tied into an onscreen targeting display; your lasers will also fire off the view screen. The display will keep track of the enemy troops destroyed during the mission. The enemy troop ships have advanced electronic detection systems, enabling them to avoid your laser with rapid course changes. It

YOU ARE SO CLEVER!

We know you'd never brag on yourself, but but how can you help gloating about discovering Wedgwood Rental? You, in your infinite wisdom, have figured out a low cost way to try out software before spending big bucks to buy it, all without leaving the comfort of your home. The neighbors have been asking about all the packages the mailman has been bringing you. To let them in on your secret may seem like bragging, but we don't mind. How else are they going to find out?

> Foreign Language software for Commodore by Artworx is on super-sale for only \$9.98. Call now for a complete list.

Call toll-free outside Texas: 1-800-433-2938 - Inside Texas call: 817-292-7396

> WEDGWOOD RENTAL 5316 Woodway Drive Fort Worth, Texas 76133

4

Reader Service No. 143

has been reported that some of the enemy ships shielding capabilities, thus requiring a direct hit.

Once you consider yourself an experienced mission commander, you may wish to select a higher level of difficulty. Level one is easiest. At lower levels of difficulty, you can miss more often, and have fewer troop ships to clear out. The faster moving ships are newer and carry more troops. Of course, they are harder to hit.

We are thoroughly enjoying programming in BASIC 7.0, and we think you will too! Have fun with the program and your new C-128. \Box SEE PROGRAM LISTING ON PAGE 94

HEAD-ON For the C-64 By John Fedor

rograms like *Spy Vs. Spy* have made game players realize how much fun it is to compete against someone else simultaneously on the computer screen. This is the point of *Head-On*. Player #1

controls the helicopter in the top half of the screen with a joystick in Port 1. Player #2 controls the helicopter in the bottom half of the screen with a joystick in Port 2 (in solitaire mode, the bottom copter is controlled by the computer). Moving the joystick up, down, left, or right moves the helicopter in that direction. Pressing the fire button shoots a large bullet in the direction you are facing.

While you move left or right, your copter seems to remain in the same position because the screen scrolls by you. This is an old technique used in Hollywood to simulate motion. In this game, hills are seen scrolling by.

The entire playfield is over three screens long, so if one helicopter gets close to another, it will appear on the other player's half of the screen. While it is difficult to explain, the overall effect is great.

You will need *Flankspeed* (page 83) in order to enter *Head-On*. Use C000 for the starting address and CF5E as the ending address. Once completely typed in, reset the computer and load *Head-On* as unrelocated memory (,8,1 or ,1,1). To start, type SYS49152 (RETURN). The title screen will be displayed. Choose 1 or 2 players. If one player, choose the computer difficulty (Easy or Hard). The computer plays a fair game, but the game can be fully enjoyed when playing against another human.

The game usually takes about 20-30 seconds to play before there is a winner. Because the game play is simple to learn, *Head-On* tends to be very addicting. The graphics are simple but effective, especially the smooth scrolling hills. So have fun blasting your best friend, or getting blasted by the computer. □ SEE PROGRAM LISTING ON PAGE 101

Compiled by Michael R. Davila

TIPS AI-ICY

128 HI-RES SKETCH PAD

Here is a short routine that will let you use your joystick to draw on the hi-res screen of the C-128. Run it and you will be located at the top left corner of the screen (0,0). Start moving the joystick and drawing on the screen. To erase, just press the fire button and move the stick (draws in the background color). Clear the screen and start over by pressing f7. Press f1 to end and go back to the text screen. Once you are done, you can save your screen by entering in direct mode:

BSAVE"FNAME", DO, U8, BO, P7168 TO 16384

To LOAD the screen enter:

GRAPHIC1, 1: GRAPHICO: BLOAD"FNAME", DO, U8, B 0, P7168

where FNAME is a file name you give to your screen. You can change the color of the screen by changing line 1. COLOR 0,1 is for a black background. COLOR 1,2 is the foreground color. COLOR 4,1 is a black border. Change the second number in each of the commands to the color number that you want. The foreground color is the color that you will be drawing in.

> -Richard Terry San Francisco, CA

```
1 COLORO, 1: COLOR1, 2: COLOR4, 1: GRAPHIC 1, 1
2 FORI=1TO8:KEY I, CHR$(I+132):NEXT
5 X=RDOT(0):Y=RDOT(1):CS=1
6 GETFK$
 J=JOY(1)
7
9 IFFK$=CHR$(139)ANDJ=OTHENSCNCLR1:X=O:Y
=0:GOT05
10 IFFK$=CHR$(133)ANDJ=OTHENGRAPHICO:END
11 IFJ>128THENJ=J-128:CS=0:GOT025
12 IFJ=0THEN5
15 IFJ=1THENY=Y-1:GOTO25
16 IFJ=2THENY=Y-1:X=X+1:GOTO25
17 IFJ=3THENX=X+1:GOTO25
18 IFJ=4THENY=Y+1:X=X+1:GOT025
19 IFJ=5THENY=Y+1:GOTO25
20 IFJ=6THENY=Y+1:X=X-1:GOTO25
21 IFJ=7THENX=X-1:GOTO25
22 IFJ=8THENY=Y-1:X=X-1:GOTO25
25 IFX<0THENX=0
26 IFX>319THENX=319
29 IFY<OTHENY=O
30 IFY>199THENY=199
100 DRAWCS, X, Y
```

150 GOT05

MACHINE LANGUAGE COMBO LOCK

I use this programming technique to protect my ML programs from being used without my knowledge. It involves simply typing a set of three characters on the screen (known only by you) before doing a SYS on your program. If the code isn't entered on the screen, the program won't RUN.

Here's how it works. Include in the first line of your ML program a jump to subroutine (JSR) to location 1024, which is the screen memory starting address. Then, before you SYS your program, HOME the cursor and type a SPACE followed by two characters whose values equal the Low Order and High Order return address respectively. The sample program below will demonstrate this idea. Enter and RUN the following short program:

```
0 REM: ML COMBINATION LOCK DEMO
5 REM: BY DAVID S. KRAUSE
10 FORX=8000T08015:READY:POKEX,Y:NEXTX
20 DATA32,0,4,169,8,141,24,6,169,9,141,2
```



THE BASEBALL DATABASE



LET YOUR COMPUTER **KEEP TRACK OF YOUR** TEAM'S BASEBALL STATS FOR YOU!

EASY TO USE · Easy Data Entry and Correction

- Clear Screen Directions
 Detailed Users Manual Fast Statistics Retrieval from Disk
- COMPREHENSIVE
 - 23 Batting and Fielding
 Hits, Runs, Errors, LOB
 - Statistics
 - & ERs for Every Inning • 22 Pitching Statistics · All Totals, Cumulatives, Averages Etc.
 - Up To 30 Players
 - Unlimited Games

DETAILED PRINTED REPORTS

- · Player Rosters
- · Win/Loss Records

Calculated

- Game Summaries
- Pitching Cumulatives
- · And a lot more

 Team Cumulatives Player Histories

\$39.95

\$49.95 APPLE IIe/IIc

COMMODORE 64

 15 day money back guarantee · check or money order please, plus \$2.50 shipping and handling · Program specs and details available upon request **JACOBSEN SOFTWARE DESIGNS** 1590 E. 43rd Avenue Eugene, Oregon 97405 Phone: (503) 343-8030

Reader Service No. 144



5,6,76,67,31

Type NEW and CLEAR the screen. Move the cursor down once, type SYS 8000, and press RETURN. Notice that nothing happens. That's because the ML program you just loaded to locations 8000-8015 did not find your combination printed on the screen. Now HOME the cursor and type the following code starting at HOME position.

[SPACE][s C][BACKARROW]

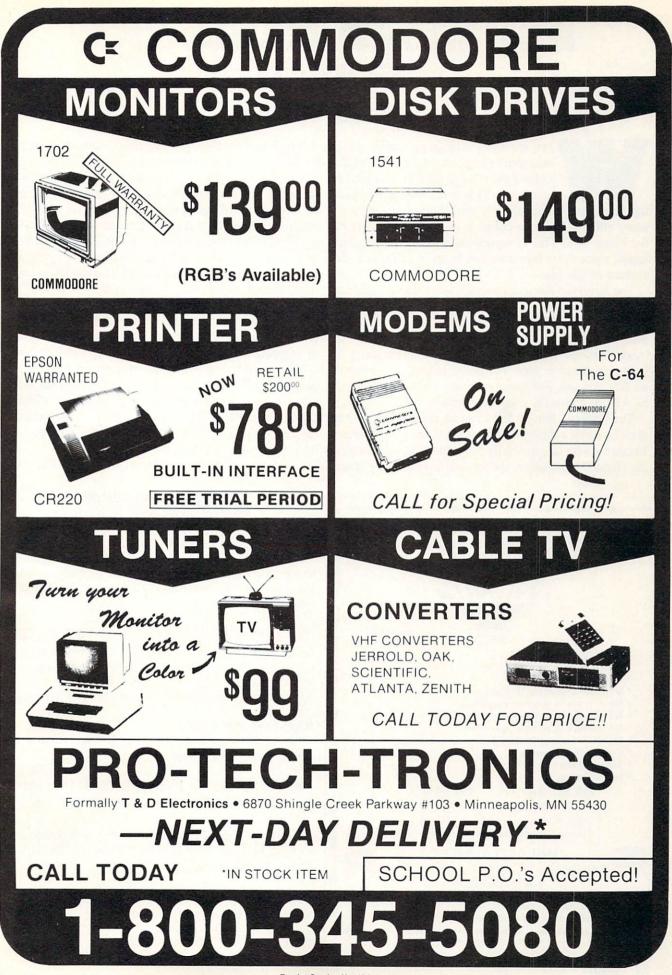
Without hitting RETURN, move the cursor down to a clear area of the screen, type SYS 8000, and hit RE-TURN. Now you will find the word "HI" printed in the middle of the screen! Look at the first three bytes of the data in line 20 above. The ML program executes a JSR to the first location on the screen, unless the data at that screen location tells the program to JSR back to location 8003 to finish the program. The three spaces on the screen will read as a JSR (space=value 32) to location 8224 (L.O. address 32, followed by H.O. address 32). The values of the characters in the code you typed on the screen told the program to return and finish executing the program. You can use the C-64 User's Guide, Appendix E to find the character to represent the LOW and HIGH order return address to your ML program. This address is always preceded by a SPACE. The code can continue execution of your program at any address you choose. If you will continue execution of your ML program at the point right after the JSR to 1024, you may simply go to the HOME position and type a SHIFTED SPACE. This will look like a regular space on the screen, but the computer will think it is a Return from Subroutine(RTS) command. Try it on the program demo above and see! Keep a record of the "combinations" to each of your programs hidden away and your programs will be secure. -David S. Krause Grissom AFB, IN

A LOT FOR A LITTLE

The C-128 boasts programmable function keys that can perform whole subroutines with a single keystroke. The following two lines program the fl key to scratch a file named "PROGNAME.BK". The "ARE YOU SURE?" question is automatically answered with a "Y" and a carriage return. It then renames the latest disk version of "PROGNAME" to "PROGNAME.BK". Now it saves to disk the version of "PROGNAME" currently in computer memory.

10 A\$=CHR\$(34):B\$=CHR\$(13):C\$="PROGNAME" 20 KEY1, "SCRATCH"+A\$+C\$+". BK"+A\$+B\$+"Y"+ B\$+"RENAME"+A\$+C\$+A\$+"TO"+A\$+C\$+".BK"+A\$ +B\$+"DSAVE"+A\$+C\$+A\$+B\$

Using this backup method, your disks are never cluttered with obsolete versions of the program under development. You will backup more often because, with a single keystroke, it's so easy. -Edward Hogan Coatesville, PA



Reader Service No. 134

REVERSED REMARKS For the C-64 By Jim Speers

hen reviewing a program listing, either onscreen or in printed form, it is helpful to have the remark lines emphasized in some way. This is often done by enter-

ing blank lines to separate remark lines from the text, using either REM or a colon as the only characters on the blank line. This is somewhat wasteful of program space, since every line uses four bytes in addition to the content of the line.

The *Reversed Remark* program is written in machine language in the form of a basic loader. It operates by substituting a REVERSE-ON character for the last space prior to the text following each REMARK token. Remark lines will then be printed in reverse characters on both screen and printer. The entire program is scanned, so that remarks following program lines are reversed, as well as those on a separate line.

The reversed remark lines can be returned to normal print by using a different entry point to the ML program. Erasure works in essentially the same way, by changing the character just before the remark text back to a space.



If one chooses the wrong entry point, no harm is done – the program simply remains unchanged.

To use the program, type it in and save a copy before running. Once it is run, any BASIC program may be loaded, and the remark lines reversed by entering SYS50500 in direct mode. Remarks are returned to normal by using SYS50505. The program is located in the middle of high memory, both to avoid interfering with other programs often loaded at 49152, and to provide an easily remembered pattern for the two entry points.

When the ML program is finished (which will probably be less than one second), it will list the revised BASIC program to the screen. This listing can be slowed or stopped with the CONTROL or RUN/STOP keys.

You will notice that the text of reversed remarks appears to have shifted one space to the left. This is because one space has been replaced with the REVERSE-ON character. If a line is found with no space between the remark token and the text, it will be skipped, and no reversal will occur. \Box

SEE PROGRAM LISTING ON PAGE 105



Chrono-Wedge (April '86)

Due to a logic error, the program would not permit the user to enter months 03 to 09. To correct the program use *Flank-speed* to LOAD *Chrono-Wedge*. Then press f7 to scan to line C7C0 and enter the following lines.

C7C0:	FO	C9	32	BO	EC	8D	D2	C9	75
C7C8:	8 D	E1	C9	20	CF	FF	FO	FB	DE
C7D0:	C9	30	90	DD	C9	3A	BO	D9	C7

After you are done, press fl to save your new version.

Bigprint (May '86)

Improper CHR\$ codes appeared in lines 140 and 890. Change those lines to read

140 PRINT"[BLACK]"CHR\$(8)CHR\$(142)TAB(9) "[RVSON] BIG PRINT FUNCTIONS "

890 D1\$=CG\$+C\$:D2\$="[RVSON]"+CG\$+C\$:D3\$= "[CTRL N]"+CG\$+C\$:D4\$="[CTRL N][RVSON]"+ CG\$+C\$:POKE646,CC

Star Search (May '86)

Line 2240 of the program should read

2240 REM VICTORY ROUTINE

WHAT'S UP, DOS?

CADIET'S COLUN

By Cheryl Peterson

any installments of the Cadet's Column have focused on BASIC. This is only natural, as BASIC is the "operating" language when you boot up most Commodore computers. Until you type in the right BASIC command the Commodore will just sit and stare at you with

mand, the Commodore will just sit and stare at you with its "READY" prompt's cursor blinking.

For those using CP/M on their 128, an A > prompt serves a similar purpose. There is a big difference between the two, though. Since CP/M is a disk operating system (DOS), as opposed to a programming language, you don't really write programs in CP/M. Instead, CP/M programs are written in assembly language. If you've heard hacker friends talking about doing assembly language programming for their Commodore computers, they are talking about a similar process.

Commodore computers (with the exception of the 128) don't come with a DOS, but they can be programmed to use one. An operating system actually just controls how the computer handles its parts and peripherals. Berkeley Softworks recently released *GEOS* (Graphic Environment Operating System) *deskTOP*, a Macintoshlike operating system for the Commodore. While such a complex operating system as *GEOS* is a wonderful development for first-time computer users, it does cost almost \$80. A program for manipulating disk files can be had for much less. Many magazines have run DOS and DOS wedge programs, including *Ahoy!* (*DOS Wedge*, May 1985; *Chrono-Wedge*, April 1986). DOS programs can be found in the public domain as well.

The DOS program is usually just a small BASIC program, while the DOS wedge is usually a machine language routine. Most ordinary DOS programs reside on disk and are loaded and run when needed. A DOS wedge is loaded when you first start working. It puts itself in a seldom-used corner of memory and when you need it, one special key on the keyboard calls it out where you can use it. Wedges can sometimes interfere with other programs. This is especially true of commercial packages that frequently use the same memory "corners."

For this month, I'd planned to take a public domain C-64 DOS program and rewrite it for the C-128. I checked

my local BBS's, CompuServe, and Viewtron, and couldn't find a suitable program. Most public domain programs now available, I learned, have been compiled. While this makes them run faster, it means you can't list the program and figure out how they work. It's a shame that the uncompiled versions weren't also available, since analyzing others' programs is a great way to pick up new programming techniques. Without the uncompiled "source code," experienced programmers can't improve the program without using a disassembler to take the original apart for analysis.

All is not lost, however. Since learning the multitude of commands needed to manage disks and disk files is a hassle, I decided to write a DOS program and use it as my sample. *Cadet's DOS 1541* works with VIC 20, C-64, C-128, and Plus/4 computers using 1541 or 1571 disk drives.

From that, I created the *Advanced Cadet's DOS* program. The advanced version runs on the 128 and uses commands created especially for the 1571. Both contain the same features, but they are designed a little differently. The 1541 version will work with the C-128 and 1571, since the 1571 understands all the 1541 commands.

CADET'S C-64 DOS

- A ACCESS DIRECTORY
- **B** BACKUP FILES
- C CONSOLIDATE FILES
- D DELETE FILES
- E ERROR STATUS
- F FORMAT DISK
- G GIVE FILE A NEW NAME
- X EXIT TO BASIC

ENTER LETTER SIGNIFYING YOUR CHOICE WHAT IS YOUR REQUEST?

PROGRAM DESIGN

As usual, I designed this program both to be useful and to teach BASIC programming. I used a structured approach, so the program is easy to understand and reasonably simple to modify. Someone with a little programming background could easily add subroutines to print a hard copy of the directory or to transfer programs between disks. For the sake of brevity, I chose not to include these in my program. Let's take a look at the 1541 version first.

The opening routine, from lines 1 to 99, prints the menu on the screen. As you can tell, 1-6 print the title. Lines 10-80 print the options on the screen. Line 90 gives the user instructions to prevent him from entering an unacceptable choice. Line 99 is the actual input statement that reads the choice.

The next section analyzes the user's choice and routes the program to the appropriate subroutine using IF/ THEN statements. If an inappropriate response is made, the menu is repeated by going back to the top of the program, line 1.

A = 200	C = 400	E = 600	G =	800
B = 300	D = 500	F = 700	X =	1000

Before analyzing the input, the program clears the screen. This gives whatever subroutine is used next a clean slate to write on. It also avoids having to use a clear screen line in each subroutine. This is handled differently in the 128 version, but we'll get to that later.



PUBLISHING INC. P.O. Box 582 • Santee, CA 92071 • Telephone: 619/562-3221

The subroutine at 200 uses GET statements to take characters out of the directory, analyze them, and display them on the screen. Without going into a lot of detail, the area of the disk that holds the directory is really a file just like any other. So it can be read in from the disk, one character at a time. Line 252 opens the file"\$" on device eight via channel one. This file is organized with a header at the front that contains material we don't need for our directory listing. The extra information is eliminated in lines 253 and 255. The rest of the information is printed with suitable titles being provided by our program.

The subroutine at 300 uses the copy file command sequence to make a copy of the file. The first part of line 262 opens the channel to the disk drive. The second half is the actual command. Before it can copy the file, though, it must use the subroutine at 2000 to get filenames to use in the command. The variable NF\$ is used for the new filename and the variable SF\$ is used for the source filename.

When using this command from direct mode in BASIC, you would open the channel to the drive and then type in the command C:"newfile"="sourcefile." Most of the disk commands have a similar structure which you can see by checking out the other subroutines.

The subroutine at 400 validates the disk. This command is used when you have files on the disk that weren't closed properly or if you have added and deleted a lot of files. It cleans up the disk and consolidates the files. The validate command should be used with extreme caution, as any file that is open will be deleted.

The subroutine at 500 deletes files. The way this routine is written, wildcards can be used to delete more than one file at a time. For instance, entering the filename TEST* would delete all the files that had T-E-S-T as the first four letters. Be careful with this one. Tell it to delete * and it will wipe your disk clean for you.

Occasionally when you try to use one of the functions you will get a disk drive error. The drive light starts blinking and you have no idea what is wrong. The error status option will read the error message from the drive and tell you what it is. It gives both the number code and the meaning.

The subroutine at 700 formats a disk. Lines 720 and 730 are used to get the diskname and extender. Since this routine can have dire consequences if used incorrectly, line 750 confirms the disk is to be erased. And unless the right character is entered, it aborts back to the menu.

The module at 800 uses the subroutine at 2000 to get the name of the file you want changed and the name you want to change it to. This is the same subroutine used by the "copy a file" routine. If you've been following this column, you know why this appears at the end of the program. A subroutine that is called by more than one other subroutine should be at the end.

The lines at 1000 exit to BASIC, but leave the program in memory. The reason I did this, rather than clear the memory and reset everything back to startup status, is not obvious at first.

Cadet's DOS 1541 is more convenient to use if it re-

sides on each disk. Since it only occupies 10 blocks, having it on all your disks isn't much of a sacrifice for the convenience gained. Because it doesn't remove itself from memory, putting the program on newly formatted disks is as easy as using option X to exit and then doing a SAVE. To get back into the program after the save, you need only type RUN.

CHANGES FOR THE 128 VERSION

Some of the changes made for the second version take advantage of the 1571's expanded instruction set. Commodore added commands to simplify the SCRATCH, DI-RECTORY, COPY, RENAME, and FORMAT procedures. The advanced version takes advantage of the new SCRATCH, FORMAT, and DIRECTORY commands only. The new RENAME and COPY are actually more difficult to use than the old commands when they are accessed from inside a running program.

If you use the advanced commands from the BASIC prompt, they are much easier to use than their predecessors. COPY "newfile"="sourcefile" is certainly easier to use than the old format which requires opening a channel, typing in a cryptic command, and then closing the channel. When trying to use the new commands in a program you run into the problem of putting quotation marks around a variable.

In BASIC, anything surrounded by quotes is used verbatim. A variable surrounded by quotation marks is treated as a simple text string. With some manipulation it's possible to put quotation marks around the variable names, but by the time you've done that, you've negated the usefulness of the shortcut. An easier way that takes more programming space is not easier.


So I retained the COPY and RENAME subroutines from the original version.

The rest of the file manipulation subroutines take advantage of the 1571's simplified command structure. The subroutine at 200 is the most obviously improved. Not only does it save us many lines, it runs much faster than the old routine. A 20-line subroutine is reduced to 6 lines. And this includes two lines that serve only to improve the appearance of the information.

Two other subroutines use the expanded commands: delete a file and format a disk. Where it takes several commands to format a disk using 1541 commands, the HEADER command is all that is needed in 1571. The SCRATCH command has been similarly simplified.

For those who'd like a challenge, the HEADER command formats a disk in 1571 double-sided format. Can you change the program to offer the option of formatting either single- or double-sided? Hint: you'll need to retain the format command lines from the 1541 version.

Some changes were made for cosmetic reasons and I used them only to introduce you to one of the C-128's added BASIC commands. The window command makes it easier to control how information appears on the screen. With BASIC 2.0 on the C-64, complicated routines are needed to put information at specific locations. With the WINDOW



- 30,000 + WORD SPELLING-CHECKER
- AUTO-PAGINATION / OPTIONAL AUTO PAGE NUMBERING
- MERGE C64 FILES FROM MOST WORD PROCESSORS AND PRODUCTIVITY PROGRAMS
- MAIL MERGE USING FILES FROM OTHER DATA BASES.
- FORMATS TEXT AUTOMATICALLY AS YOU TYPE
- EASY COPY-MOVE-DELETE COMMANDS.

\ə-ˈford-ə-bal \

Loosely 'defined' as less than your weekly grocery bill.

39.95 Ask your Local Dealer... or call us – We love your face.

HesWare • 415-871-0570 390 Swift Ave. #14 • So. San Francisco, Ca. 94080 •

Reader Service No. 122

command of BASIC 7.0 this becomes much easier.

To open a window, you use the window command followed by four numbers. The full screen is represented as a matrix with lines 1-24 and columns 0-39 or 0-79 depending on whether you want to use 40 or 80 column mode. I chose to use 40 columns since not all 128 users will have the cable to access 80 column mode.

The four numbers of the window command represent the coordinates of the upper left and bottom right corners of your window. The first two are the upper line position followed by the upper column number. The remaining coordinates are the bottom line number and column number. So a window representing the full 40 column screen would use "WINDOW 1,0,24,39."

In the advanced program, I use four windows: the menu window, two input windows, and an error status window. Line 2 opens the menu window. The first input window is used to get the menu choice. The second is used for any supplementary information needed to complete the procedure chosen.

The error status window is an addition that makes a major change to the original program. The E option of the main menu has been changed to the EXIT TO BASIC option and the disk error status subroutine is accessed after each procedure finishes.

It is possible to do this in the original version and I encourage you dedicated BASIC programmers to try to



make the necessary changes. Of course, use *Cadet's DOS* 1541 to make a backup copy of the program to try your own programming skills on. You wouldn't want to mess up your only copy. If any of you would like to send your proposed modifications to *Ahoy!*, I may be able to acknowledge a few of them in a future column.

Please notice that line 198 actually routes the program to the ERROR subroutine still located at 600. Taking a closer look at this routine, you'll see that it opens a window at the bottom of the screen and then does an SCNCLR. This command replaces the PRINT "(CLR)" command used by the C-64's BASIC. One curious difference with the SCNCLR command is that it clears only the active window instead of the whole screen. This enables us to easily clear the error status window of any leftover information that was previously there without disturbing the rest of the screen.

In some cases this creates a bit of extra work. If you have several windows to clear to want to clear the whole screen, you may need an extra window specification to define the area you want cleared. For instance, in the exit to BASIC routine we redefine the window to encompass the whole screen.

As an aside, if you should exit the program by using the RUN/STOP key, the last window that you defined is the only active place on the screen. So I recommend using the EXIT function provided. Should you drop out by using RUN/STOP, the RESTORE key will put the screen back to normal.

NEXT MONTH

Starting next month, I'll be looking at alternatives to BASIC programming. For the moment, I plan to do columns on PASCAL and PROMAL. Both are similar to BASIC and should be easily assimilated by beginning computerists. We'll look at the differences and have a couple of sample programs to get us moving. If any of you have a language you'd like me to cover, let me know via *Ahoy!*

And for those you have modems, I can now be found on PlayNET, usually in the rooms called ICUG or The Hot Tub. On Thursday nights I might even be in *Ahoy!'s Port of Call.*

For those not into online communications, if you turn ;) sideways, you'll see a winking little face. There are a host of these faces that are used to (tele)communicate feelings without words. Take a guess at this one-:D

Because of naming conventions on PlayNET, I couldn't keep my old handle, Cherp!. Though all my old friends from Viewtron still call me Cherp! in messages, I'm masquerading under the screen name Cheryl P. Hope to see you there.

ICUG will soon be opening a section on the Source, so you'll be able to contact me there. And of course, I'm still on CompuServe. My user ID is 72366,2645. Please leave messages for me in the OCC forum of CIS, since I check in there daily. Type GO RADIO to get there. (The second face is laughing.) :)

SEE PROGRAM LISTINGS ON PAGE 97

PROGRAMMING CI-IALLENGES

MMCDAR

By Dale Rupert

ach month, we'll present several challenges designed to stimulate your synapses and toggle the bits in your cerebral random access memory. We invite you to send your solutions to:

> Commodares, c/o Ahoy! P.O. Box 723 Bethel, CT 06801

We will print and discuss the cleverest, simplest, shortest, most interesting and/or most unusual solutions. Be sure to identify the *name* and *number* of the problems you are solving. Also show sample runs if possible, where appropriate. Be sure to tell what makes your solutions unique or interesting, if they are.

Programs on diskette (1541 format only) are welcome, but they must be accompanied by listings. You must enclose a stamped, self-addressed envelope if you want any of your materials returned. Solutions received by the middle of the month shown on the magazine cover are most likely to be discussed, but you may send solutions and comments any time. Your original programming problems, suggestions, and ideas are equally welcome. The best ones will become *Commodares*!

PROBLEM #31-1: DATE DITTY

Given any date in the 1900's, determine the day of the week. How easily can you do that?

PROBLEM #31-2: CRYPTIC MATH

The letters A-J represent the numerals 0-9, but not necessarily in order. Find the values (if any) to make this statement true: AB * CDE = FGH * IJ. Also determine the largest and smallest values of the product.

PROBLEM #31-3: FARM FIGURES

This problem was submitted by Vern Leween (Brantford, ONT). You must buy 100 head of livestock and you must spend \$100. You must buy at least one of each type animal at the following prices: cows are \$10, sheep are \$3, and pigs are \$0.50 each. (Looks like a good deal on pigs!) Can you find any solutions?

PROBLEM #31-4: REPEATED COMPRESSION

Thomsen Fung (San Diego, CA) suggested this interesting little challenge. Write a program which compresses multiple characters into single ones in a string. For example, if the user enters "AAAHHOYYY!!!!!", the program replies, "AHOY!". Loookksss lliiikke ffffuunnnn.

The bag of letters for *Commodares* this month included several from readers around the globe. We received letters and programs from Ricardo Gil de la Torre (Del Valle, Mexico), Paul Vincent (Glen Osmond, South Australia), Leo Augusto Tarilonte (Rio de Janeiro, Brazil), Necah Buyukdura (Ankara, Turkey), and Nestor Hernandez (St. Augustine, Trinidad, West Indies), as well as these readers from Canada: Arthur Grant (Mahone Bay, Nova Scotia), Brian Goldman (Edmonton, Alberta), George Sammut (Etobicoke, Ontario), and Mark Breault (Brandon, Manitoba). Special thanks to these computerists for reading *Ahoy!* and for writing.

This month we will look at readers' responses to the March 1986 *Commodares. Problem #27-1: Left Overs* from Ted Grondski (Springfield, MA) brought solutions ranging from simple one-liners that ran in seconds to programs which required estimates of days to execute. The problem was to determine how many numbers from one to one million meet all of these criteria: when divided by 10 leaves a remainder of 9, when divided by 9 leaves a remainder of 8, ..., when divided by 2 leaves a remainder of 1.

The answer to the problem is 396. One of the more straightforward solutions is shown below from Robert Bailey (Rockford, IL).

- •1 REM COMMODARES PROBLEM #27-1:
- •2 REM LEFT OVERS
- · 3 REM SOLUTION BY
- •4 REM ROBERT G. BAILEY
- •5 REM
- ・10 FOR N=1 TO 100000
- •15 FOR T=10 TO 2 STEP -1
- •20 IF N-(INT(N/T)*T)<>T-1 GOTO 40
- ·30 NEXT T:PRINT N;
- •40 NEXT N

Every number from one to one million is divided by each value from ten to two. The remainder of N divided by T is given by the quantity in line 50: N - (INT(N/T)*T). Robert determined that this program would take around $3\frac{1}{2}$ hours to complete the calculations.

In order to save wear and tear on the electrons in their computers, most readers performed some precomputing analysis to speed things up (and to keep their organic computers cobweb-free). Some readers recognized that only odd numbers need to be tested because of the last condition stated. Other readers saw that only numbers in increments of ten beginning with 19 need to be tested because of the first condition of the problem.

Many others went a significant step further and concluded that only numbers in increments of 2520 beginning with 2519 would meet all the conditions of the problem. The number 2520 is the Least Common Multiple (LCM) of the nine divisors 2 through 10, that is, the smallest number into which each of the divisors goes evenly. Since the integral part of one million divided by 2520 is 396, there are 396 solutions starting at 2519 and increasing in multiples of 2520: 2519, 5039, ..., 997919.

If this conclusion is not obvious (and I am sure that it is not to everyone), consider a restatement of the problem. If a number N gives a remainder of 9 when divided by 10, then N+1 must be evenly divisible by 10. Similarly, if N divided by 9 gives a remainder of 8, then N+1 must be divisible by 9. Now the problem becomes one of finding a number N+1 which is divisible by 10, 9, 8, and so on. The smallest such number for N+1 is 2520, and therefore N must be 2519.

Still not obvious? Type in Robert's program and let it give you the answers. Isn't that what computers are for? If you are in a hurry, you might try this one-liner from Craig Ewert (Crystal Lake, IL) instead. It takes less than



FSD-1 51/4"Disk Drive Directly replaces the Commodore 1541 disk drive.

The FSD-1 Disk Drive is a versatile and efficient disk drive built for the Commodore series of personal computers. This disk drive is fully compatible with the Commodore 64 computer and directly replaces the Commodore 1541 Disk Drive, giving much better performance in terms of data loading and writing speed and memory buffer size.

Special Features

- · Full 6 month warranty-your assurance of quality Slim line construction-to fit in those
- smaller places
- Vented metal chassis-to run cool and efficient always Dual serial port with chaining option for
- expandability 5¼" industry standard format Positive lever lock—to eliminate the
- "pop out" problem
- Built especially for C-64 users Remember, no sales tax in Oregon

Reader Service No. 115

To Order call toll free 1-800-356-5178

Visa and MasterCard are welcome. Allow \$8.00 shipping and handling. Or mail your order with check or money order to



Emerald Component International 541 Willamette Street Eugene, OR 97401 Tel. 503-683-1154

15 seconds on the C-128 in FAST mode:

- •1 REM COMMODARES PROBLEM #27-1:
- •2 REM LEFT OVERS
- 3 REM SOLUTION BY
- •4 REM CRAIG EWERT
- •5 REM
- •10 FOR I=2519 TO 999999 STEP 2520:PRINT I:CT=CT+1:NEXT:PRINT"COUNT ="CT

Problem #27-2: Sound Challenge suggested by Wallace Leeker (Lemay, MO) brought some fine responses. The idea was to create any useful or unusual sound using few instructions. The program on page 99 is a compendium of the results.

The program runs on the C-64 or on the C-128. The menu allows you to easily select each sound. A few notes are in order. The simplest way to create a sound is to turn the volume control on and off to produce a click. That technique was used by several readers. It is exemplified by line 24 of the program.

The Sound Interface Device (SID) has 24 registers to program its three voices and sound modifiers. The lower four bits of address 54296 store a quantity from 0 to 15 representing the output loudness. Quickly changing the value from 15 to 0 generates a click on the loudspeaker. Generate enough clicks in rapid succession and you have a tone (or at least a buzz).

Thanks to these readers for their contributions to this program: Will Ludwigsen (Pt. Charlotte, FL), Ron Weiner (Levittown, PA), Ernest Barkman (Orlando, FL), Bob Snader (Baltimore, MD), Jim Speers (Niles, MI), David Palo (Escanaba, MI), Karen Middaugh (San Diego, CA), and John Prager (Bay City, MI).

The titles of the sounds should help you to recognize what you are hearing. Select number "1" and hold the space bar down for a motorboat or machine gun effect. "Airfleet" (number 6) uses three frequencies which are very close together. This generates the "beats." Notice the use of the DATA statement in line 71 to program the 24 registers.

Machines have been advertised for \$100 or more which generate the sound of ocean waves. Now for two minutes' worth of typing you can have the same thing. If you are more at peace in the backwoods or swamplands, then "Froggy" is just for you. "Computers simulating stereotype computers" in the theme of numbers 7 and 8. One is the voice of a famous robot, and the other makes your computer do just what computers are supposed to do (they blink lights and beep according to the movies, anyway).

Change the slow gallop to a fast chase on the C-128 by entering FAST mode. Most of the sounds are quite different in FAST mode than in SLOW mode. Note that number 7, "Computer!", must be used in 40 column SLOW mode for the visual effects. Number 9 allows the user to enter a sweep rate. This is, in John Prager's words, "an attempt to compromise between the monotony of mathematical precision and the chaos of pure chance."

You may choose any hop value from 2 to 255. With values lower than 25, "regularity dominates," and with values greater than 55, "randomness holds sway." Thanks to John for the program and the poetry.

Len Lindsay (Madison, WI) mentioned that COMAL 2.0 includes keywords for sound control. In that language as well as BASIC 7.0, sophisticated sounds are created with just a few high-level commands. Len also mentioned that the simplest sounds are generated in COMAL with commands such as: USE system; bell(3).

Problem #27-3: Double Wedge from Tony Ruperto (Kitimat, BC) was a popular challenge. After the user inputs a sentence, the computer displays its two middle letters on the first line, followed by its four middle letters on the next line, and so forth, pyramid or Christmastree fashion.

There were dozens of good answers, many of which were very similar. The shortest solution was from Matt Shapiro (Ft. Lee, NJ):

- •1 REM COMMODARES PROBLEM #27-3:
- •2 REM DOUBLE WEDGE
- · 3 REM SOLUTION BY
- •4 REM MATT SHAPIRO
- •5 REM

•10 INPUT"QUE";S\$:S\$=S\$+" ":L=INT(LEN(S\$) /2):FORI=1TOL:PRINTTAB(20-I);MID\$(S\$,L-I +1,2*I):NEXT

Many people recognized the problem of sentences with odd versus even numbers of letters and found nice, symmetrical solutions for both situations. James Borden (Carlisle, PA) simply added a period at the end of sentences containing odd numbers of characters. He tested for oddness with this statement:

IF LEN(A\$) AND 1 THEN A\$=A\$+"."

Any odd number ANDed with one gives one, and any even number ANDed with one gives zero. John Prager (Bay City, MI) used a similar test in his program below:

- 1 REM COMMODARES PROBLEM #27-3:
- •2 REM DOUBLE WEDGE
- 3 REM SOLUTION BY
- •4 REM JOHN R. PRAGER
- •5 REM
- •10 INPUT"PHRASE";A\$
- •20 L=LEN(A\$):B=1 AND L:P=2-B
- •30 S=INT(.5+L/2)
- •40 FOR J=S TO 1 STEP -1
- •50 PRINT SPC(J-1)MID\$(A\$,J,P):P=P+2:NEXT

This program puts a single character on the top line if

ARE YOUR PROGRAMS GOOD ENOUGH?

MICRO-TEK Software is looking for quality games, utilities or business programs written by you, the computer enthusiast, to share with your fellow hackers. At the same time, you can make extra cash and get the satisfaction and recognition you deserve.

MICRO-TEK publishes the "**MAXI-DISK**". "**MAXI-DISK**" is a C-64 program disk with 10 quality programs, not published by any other publication. A new and exciting program disk is produced each and every month. Our premier disk will be available September 1986. Watch for our *Ad* in the October issue of Ahoy!

If your are interested in submitting your programs, please observe the following rules....

- 1. All programs must be written and owned by you and submitted on C-64 formatted disk.
- 2. Typed, double-spaced documentation must accompany the program.
- 3. Rejected submissions will only be returned with S.A.S.E.
- Prices subject to quality and length of program.
- 5. Upon acceptance, you will be sent a contract to which you must sign and return.

MICRO-TEK Software pays generous royalties to programmers based on the number of disks sold for as long as the disk is for sale.

> Send Your Programs to: MICRO-TEK SOFTWARE

P.O. Box 1758 Staten Island, NY 10314 the sentence has an odd number of characters, and it puts two characters on top for sentences with even numbers of letters.

Several readers rallied to meet Jim Speers' challenge, *Problem #27-4: Token Lister.* Some of the solutions used the dynamic keyboard method to list one line of the program after the program had modified itself. The two solutions below use different techniques. The first from James Borden (Carlisle, PA) PEEKS into BASIC ROM and prints the characters one by one.

- •1 REM COMMODARES PROBLEM #27-4:
- •2 REM TOKEN LISTER
- 3 REM SOLUTION BY
- 4 REM JAMES BORDEN
- •5 REM > > > C-64 ONLY < < <
- •6 REM
- •10 Z=41118:FOR X=128 TO 203:PRINT X;
- •20 A=PEEK(Z) :Z=Z+1 :IF A<128 THEN PRINT CHR\$(A);:GOTO 20
- ·30 PRINT CHR\$(A-128),:NEXT

The last character of each keyword has 128 added to its ASCII value. That is the reason for the PRINT statement in line 30. For computers other than the C-64, you must change the ROM starting address from 41118 and change the number of tokens. Try using 49310 on the



VIC 20 and 45234 on the Commodore 8032 for the starting address. Thanks to Paul Sisul (St. Louis, MO) for the 8032 address.

On the C-128, the starting address is 17431, and the value of X should range from 128 to 299. Some of the higher-valued tokens on the C-128 will not be numbered properly since they are stored as two bytes. (A good challenge for you C-128 users would be to fix up this program.)

Another approach is shown in this program from Mark Breault (Brandon, Manitoba).

•100 REM

- 300 FORT=128T0203:POKE2051,T:POKE2053,T: PRINT"[CLEAR][5"[DOWN]"]NEXT[HOME]":LIST -203 • 1001 REM COMMODARES PROBLEM #27-4: • 1002 REM TOKEN LISTER • 1003 REM SOLUTION BY • 1004 REM MARK BREAULT • 1005 REM > > > C-64 ONLY < < <
- •1006 REM NOTE: LINE 100 MUST BE TYPED! •1007 REM PRESS RETURN FOR EACH TOKEN
- TOOT REAL FRESS RETORN FOR EACH TOKEN

Mark's program modifies line 100 and then LISTs itself. The user must press the RETURN key for each keyword with the cursor at the NEXT statement printed on the screen. Be sure to type line 100 as an empty REM statement. The 100 and the REM are at the memory locations being modified by the program. Again, this technique could easily be changed for computers other than the C-64 by replacing the starting address for BASIC text storage with the appropriate value.

Congratulations to the following readers who haven't already been mentioned this month: Todd Wostrel (Lincoln, NE), Nolan Whitaker (Jeffersonville, KY), Bill Hoyt (Battle Creek, MI), Frank T. Smith (Wilmington, DE), Ray Carter (Las Cruces, NM), Michael Hommer (Waukee, IA), Tim Moore (Pea Ridge, AR), Al Brownley & Bill Manganaro, Pat & Angie McConville (Manassas Park, VA), Peter Troy (Casco, ME), Douglas Underwood (Walla Walla, WA), Richie France (Red Bank, TN), Robert Fletcher (Joplin, MO), Joe McDevitt (Piedmont, MO), Thomsen Fung (San Diego, CA), Brian Wilcox (Coldwater, OH), David Hoffner (Brooklyn, NY), Jerry Torres (Daggett, CA), Bill Campbell (Newburgh, NY), Rob Olson (Bemidji, MI), Charles Grady (Cleveland, TN), Michael Marron (Stony Brook, NY), Marc Warm (East Meadow, NY), Keith Kushner, Jeanne Marie Perry (Brooklyn, NY), Wesley Dever Jr. (Hartford, CT), Herbert Holland (Aberdeen Proving Ground, MD), Eddie Byrd (White Oak, MO), Fred Simon (Gibbsboro, NJ), and Lon Olson (Mesa, AZ).

If you have solved some interesting programming problems, send them along and let others work on them. Be sure to put your address on your program listings since the envelopes are discarded. We're looking forward to your challenges and solutions for next month. \Box

SEE PROGRAM LISTING ON PAGE 99



Attention new Ahoy! readers! You must read the following information very carefully prior to typing in programs listed in Ahoy! Certain Commodore characters, commands, and strings of characters and commands will appear in a special format. Follow the instructions and listing guide on this page.

n the following pages you'll find several programs that you can enter on your Commodore computer. But before doing so, read this entire page carefully.

To insure clear reproductions, *Ahoy!*'s program listings are generated on a daisy wheel printer, incapable of printing the commands and graphic characters used in Commodore programs. These are therefore represented by various codes enclosed in brackets []. For example: the SHIFT CLR/HOME command is represented onscreen by a heart The code we use in our listings is [CLEAR]. The chart below lists all such codes which you'll encounter in our listings, except for one other special case.

The other special case is the COMMODORE and SHIFT characters. On the front of most keys are two symbols. The symbol on the left is obtained by pressing that key while holding down the COMMODORE key; the symbol on the right, by pressing that key while holding down the SHIFT key. COMMODORE and SHIFT characters are represented in our listings by a lower-case "s" or "c" followed by the symbol of the key you must hit. COMMODORE J, for example, is represented by [c J], and SHIFT J by [s J].

Additionally, any character that occurs more than two times in a row will be displayed by a coded listing. For example, [3 "[LEFT]"] would be 3 CuRSoR left commands in a row, [5 "[s EP]"] would be 5 SHIFTed English Pounds, and so on. Multiple blank spaces will be noted in similar fashion: e.g., 22 spaces as [22 ""].

Sometimes you'll find a program line that's too long for the computer to accept (C-64 lines are a maximum of 80 characters, or 2 screen lines long; VIC 20 lines, a maximum of 88 characters, or 4 screen lines). To enter these lines, refer to the *BASIC Command Abbreviations Appendix* in your User Manual.

On the next page you'll find our *Bug Repellent* programs for the C-128 and C-64. The version appropriate for your machine will help you proofread our programs after you type them. (Please note: the *Bug Repellent* line codes that follow each program line, in the whited-out area, should *not* be typed in. See the instructions preceding each program.)

Also on the following page you will find *Flankspeed*, our ML entry program, and instructions on its use. Call *Ahoy*! at 212-239-0855 with any problems.

When		You	When		You
You See	<u>It Means</u> <u>You Ty</u>	pe Will See	You See	It Means	You Type Will See
[CLEAR]	Screen Clear SHIF1		[BLACK]	Black	CNTRL I
[HOME]	Home	CLR/HOME	[WHITE]	White	CNTRL 2
[UP]	Cursor Up SHIFT		[RED]	Red	CNTRL 3
[DOWN]	Cursor Down	🕴 CRSR 🕴 🛛 🛄	[CYAN]	Cyan	CNTRL 4
[LEFT]	Cursor Left SHIFT	+CRSR+	[PURPLE]	Purple	CNTRL 5
[RIGHT]	Cursor Right	←CRSR→	[GREEN]	Green	CNTRL 6
[SS]	Shifted Space SHIFT	Space	[BLUE]	Blue	CNTRL 7
[INSERT]	Insert SHIFT		[YELLOW]	Yellow	CNTRL 8
[DEL]	Delete	INST/DEL	[F1]	Function 1	FI
[RVSON]	Reverse On CNTR	1. 9	[F2]	Function 2	SHIFT FI
[RVSOFF]	Reverse Off CNTR		[F3]	Function 3	F3
[UPARROW]	Up Arrow	+	[F4]	Function 4	SHIFT F3
[BACKARROW]	Back Arrow	★ ¥	[F5]	Function 5	· F5
[PI]	Ы	π 1	[F6]	Function 6	SHIFT F5
[EP]	English Pound	£ 🛍	[F7]	Function 7	F7
			[F8]	Function 8 -	SHIFT F7

BUG REPELLENT BY MICHAEL KLEINERT and DAVID BARRON

Bug Repellent is a checksum program used for proofreading BASIC listings typed in from Ahoy! magazine. For each program line you enter, Bug Repellent will produce a two-letter code that should match the code listed beside that line in the magazine.

Type in, save, and run the *Bug Repellent*. (If you have a C-64, type in the C-64 version. If you have a C-128, you will need to type in the C-64 version for use with C-64 programs, and the C-128 version for use with C-128 programs.) If you have typed in *Bug Repellent* properly, you will get the message BUG REPELLENT INSTALLED; otherwise you will get an error message. If you get an error message, double check the *Bug Repellent* program for typing mistakes. Type NEW and hit RETURN. Then type in and save, or load, the *Ahoy!* program you wish to check. Type in SYS 49152 for the C-64 version or SYS 3072 for the C-128 version and hit RETURN (this will begin execution of *Bug Repellent*). You will see the prompt SCREEN OR PRINTER ? Hit S if you want the codes listed on the screen, or P if you want them listed on the printer. To pause the listing depress and hold the SHIFT key.

Compare the codes your machine generates to those listed to the right of the corresponding program lines. If you spot a difference, that line contains an error. Write down the numbers of the lines where the contradictions occur. LIST each line, locate the errors, and correct them.

AB

EA

ID

DL

DB

OF

KN

CA

CE

JE

CL

NB

MB

EP

GH

AN

NG

BF

EP

PJ

FK

FL

CL

GC

NN

NH

IM

KC

DC

ML

GN

JK

NA

DM

JA

FM

PA

COMMODORE 64 VERSION

- •100 FOR X = 49152 TO 49488:READY:S=S+Y
- ·110 IF Y<0 OR Y>255 THEN 130
- · 120 POKE X, Y:NEXT:GOTO140
- •130 PRINT"[CLEAR][DOWN]**ERROR**":PRINT"[DOWN]PLEASE CHECK LINE"PEEK(64)*256+PEEK(63):END ID
- •140 IF S<>44677 THEN PRINT"[CLEAR][DOWN]**ERR OR**":PRINT"[DOWN]PLEASE CHECK DATA LINES 170 -500":END HJ
- •150 PRINT"[CLEAR]":POKE53280,0:POKE53281,6:PO KE646,1 NP
- •160 PRINT"[RVSON][6" "]C-64 BUG REPELLENT INS TALLED[6" "]" LF
- ·170 DATA32,161,192,165,43,133,251,165,44,133 ·180 DATA252,160,0,132,254,32,37,193,234,177 ·190 DATA251,208,3,76,138,192,230,251,208,2 ·200 DATA230,252,76,43,192,76,73,78,69,32 ·210 DATA35, 32, 0, 169, 35, 160, 192, 32, 30, 171 ·220 DATA160,0,177,251,170,230,251,208,2,230 ·230 DATA252,177,251,32,205,189,169,58,32,210 ·240 DATA255,169,0,133,253,230,254,32,37,193 ·250 DATA234,165,253,160,0,76,13,193,133,253 ·260 DATA177, 251, 208, 237, 165, 253, 41, 240, 74, 74 ·270 DATA74,74,24,105,65,32,210,255,165,253 ·280 DATA 41,15,24,105,65,32,210,255,169,13 ·290 DATA32,220,192,230,63,208,2,230,64,230 ·300 DATA251,208,2,230,252,76,11,192,169,153 ·310 DATA160, 192, 32, 30, 171, 166, 63, 165, 64, 76 ·320 DATA231,192,96,76,73,78,69,83,58,32 ·330 DATA0, 169, 247, 160, 192, 32, 30, 171, 169, 3 ·340 DATA133,254,32,228,255,201,83,240,6,201 ·350 DATA80, 208, 245, 230, 254, 32, 210, 255, 169, 4 ·360 DATA166,254,160,255,32,186,255,169,0,133 ·370 DATA63,133,64,133,2,32,189,255,32,192 ·380 DATA255, 166, 254, 32, 201, 255, 76, 73, 193, 96 ·390 DATA32,210,255,173,141,2,41,1,208,249 .400 DATA96, 32, 205, 189, 169, 13, 32, 210, 255, 32 .410 DATA204,255,169,4,76,195,255,147,83,67 .420 DATA82,69,69,78,32,79,82,32,80,82 ·430 DATA 73,78,84,69,82,32,63,32,0,76 .440 DATA44,193,234,177,251,201,32,240,6,138 .450 DATA113,251,69,254,170,138,76,88,192,0 .460 DATA0,0,0,230,251,208,2,230,252,96 .470 DATA170, 177, 251, 201, 34, 208, 6, 165, 2, 73 ·480 DATA255,133,2,165,2,208,218,177,251,201 ·490 DATA32,208,212,198,254,76,29,193,0,169 ·500 DATA13,76,210,255,0,0,0

COMMODORE 128 VERSION

- '100 FAST:FOR X = 3072 TO 3520:READ Y:POKE X,Y
 :S=S+Y:TRAP110:NEXT:SLOW IH
- •110 SLOW:IF S<>49057 THEN PRINT"[CLEAR][DOWN] **ERROR**":PRINT"[DOWN]PLEASE CHECK DATA LINE S 140-390":END JA
- ·120 PRINT"[CLEAR][DOWN] C-128 BUG REPELLENT INSTALLED" II ·130 PRINT"[4" "]TYPE SYS 3072 TO ACTIVATE" IN ·140 DATA 32,161,12,165,45,133,251,165,46,133, OF 252,160,0,132,254,32,37 ·150 DATA 13,234,177,251,208,3,76,138,12,230,2 51,208,2,230,252,76,43 NC ·160 DATA 12,76,73,78,69,32,35,32,0,169,35,160 ,12,32,80,13,160,0,177 OL ·170 DATA 251,170,230,251,208,2,230,252,177,25 1,32,89,13,169,58,32,98 EF ·180 DATA 13,169,0,133,253,230,254,32,37,13,23 JO 4,165,253,160,0,76,13 ·190 DATA 13,133,253,177,251,208,237,165,253,4 1,240,74,74,74,74,24 LC ·200 DATA 105,65,32,98,13,165,253 41,15,24,105 ,65,32,98,13,169,13,32 DE ·210 DATA 220,12,230,65,208,2,230,66,230,251,2 08,2,230,252,76,11,12 GM ·220 DATA 169,153,160,12,32,80,13,166,65,165,6 6,76,231,12,96,76,73,78 CP ·230 DATA 69,83,58,32,0,169,247,160,12,32,80,1 3,169,3,133,254,32,107 HC ·240 DATA 13,201,83,240,6,201,80,208,245,230,2 54,32,98,13,169,4,166 GK ·250 DATA 254,160,255,32,116,13,169,0,133,65,1 33,66,133,250,32,125,13 LB ·260 DATA 32,134,13,166,254,32,143,13,76,73,13 ,96,32,98,13,165,211 JF ·270 DATA 234,41,1,208,249,96,32,89,13,169,13, 32,98,13,32,152,13,169,4 GD ·280 DATA 76,161,13,147,83,67,82,69,69,78,32,7 9,82,32,80,82,73,78,84,69 PL ·290 DATA 82,32,63,32,0,76,44,13,234,177,251,2 01,32,240,6,138,113,251,69 OK ·300 DATA 254,170,138,76,88,12,0,0,0,0,230,251 ,208,2,230,252,96,170,177 FJ ·310 DATA 251,201,34,208,6,165,250,73,255,133, 250, 165, 250, 208, 218, 177 GA ·320 DATA 251,201,32,208,212,198,254,76,29,13, 0,169,13,76,98,13,0,0,32 FI ·330 DATA 170,13,32,226,85,76,180,13,32,170,13 ,32,50,142,76,180,13,32 OF ·340 DATA 170,13,32,210,255,76,180,13,32,170,1 3, 32, 228, 255, 76, 180, 13, 32 AK ·350 DATA 170,13,32,186,255,76,180,13,32,170,1 3, 32, 189, 255 BP ·360 DATA 76,180,13,32,170,13,32,192,255,76,18 0,13,32,170,13 FP ·370 DATA 32,201,255,76,180,13,32,170,13,32,20 4,255,76,180,13,32,170 ID ·380 DATA 13,32,195,255,76,180,13,133,67,169,0 ,141,0,255,165,67,96 BJ
- ·390 DATA 133,67,169,0,141,1,255,165,67,96,0,0

FLANKSPEED FOR THE C-64 By GORDON F. WHEAT

Flankspeed will allow you to enter machine language Ahoy! programs without any mistakes. Once you have typed the program in, save it for future use. While entering an ML program with Flankspeed there is no need to enter spaces or hit the carriage return. This is all done automatically. If you make an error in a line a bell will ring and you will be asked to enter it again. To LOAD in a program Saved with Flankspeed use LOAD "name",1,1 for tape, or LOAD "name",8,1 for disk. The function keys may be used after the starting and ending addresses have been entered.

fl-SAVEs what you have entered so far.

f3-LOADs in a program worked on previously.

f5-To continue on a line you stopped on after LOADing in the previous saved work.

f7-Scans through the program to locate a particular line, or to find out where you stopped the last time you entered the program. f7 temporarily freezes the output as well.

·100 POKE53280,12:POKE53281,11 LL HD 5 •105 PRINT"[CLEAR][c 8][RVSON][15" "]FLANKSPEED[15" "]"; •110 PRINT"[RVSON][5" "]MISTAKEPROOF ML ENTRY PROGRAM[6" " ·390 PRINT: PRINT"ADDRESS NOT WITHIN SPECIFIED RANGE!": B=0: ED AG GOT0415 MC ·395 PRINT: PRINT"NOT ZERO PAGE OR ROM!": B=0:GOTO415 KN ·115 PRINT"[RVSON][9" "]CREATED BY G. F. WHEAT[9" "]" .400 PRINT"?ERROR IN SAVE":GOTO415 EI DM .120 PRINT"[RVSON][3" "]COPR. 1984, ION INTERNATIONAL INC. .405 PRINT"?ERROR IN LOAD":GOTO415 GL [3" "]" .410 PRINT: PRINT: PRINT"END OF ML AREA": PRINT DH PG ·125 FORA=54272T054296:POKEA, 0:NEXT BH IM ·415 POKE54276,17:POKE54276,16:RETURN ·130 POKE54272, 4: POKE54273, 48: POKE54277, 0: POKE54278, 249: PO .420 OPEN15,8,15:INPUT#15,A,A\$:CLOSE15:PRINTA\$:RETURN IM KE54296,15 NH .425 REM GET FOUR DIGIT HEX PC ·135 FORA=680T0699:READB:POKEA,B:NEXT GM KO •430 PRINT:PRINTB\$;:INPUTT\$ ·435 IFLEN(T\$)<>4THENGOSUB380:GOTO430 ·140 DATA169,251,166,253,164,254,32,216,255,96 II HJ •440 FORA=1TO4:A\$=MID\$(T\$,A,1):GOSUB450:IFT(A)=16THENGOSUB ·145 DATA169,0,166,251,164,252,32,213,255,96 JB ·150 B\$="STARTING ADDRESS IN HEX":GOSUB430:AD=B:SR=B HC 380:GOT0430 AD ·155 GOSUB480: IFB=0THEN150 FO •445 NEXT:B=(T(1)*4096)+(T(2)*256)+(T(3)*16)+T(4):RETURN GF KE +450 IFA\$>"@"ANDA\$<"G"THENT(A)=ASC(A\$)-55:RETURN IF +455 IFA\$>"/"ANDA\$<":"THENT(A)=ASC(A\$)-48:RETURN</pre> EH ·160 POKE251, T(4)+T(3)*16: POKE252, T(2)+T(1)*16 ·165 B\$="ENDING ADDRESS IN HEX":GOSUB430:EN=B KP .170 GOSUB470: IFB=0THEN150 FP .460 T(A)=16:RETURN NP •175 POKE254, T(2)+T(1)*16:B=T(4)+1+T(3)*16 LT MN •465 REM ADRESS CHECK ·180 IFB>255THENB=B-255:POKE254,PEEK(254)+1 ·470 IFAD>ENTHEN385 MI GE ·185 POKE253, B:PRINT HN •475 IFB<SRORB>ENTHEN390 MG IL •480 IFB<2560R(B>40960ANDB<49152)ORB>53247THEN395 ·190 REM GET HEX LINE MT ·195 GOSUB495:PRINT": [c P][LEFT]";:FORA=0T08 FG •485 RETURN TM ·200 FORB=0T01:GOT0250 ·490 REM ADDRESS TO HEX EB MD HG ·205 NEXTB ME ·495 AC=AD:A=4096:GOSUB520 ·210 A%(A)=T(1)+T(0)*16:IFAD+A-1=ENTHEN340 LH .500 A=256:GOSUB520 CE ·215 PRINT" [c P][LEFT]" .505 A=16:GOSUB520 PN TK •220 NEXTA:T=AD-(INT(AD/256)*256):PRINT" " M.I ·510 A=1:GOSUB520 PD IM ·225 FORA=0T07:T=T+A%(A):IFT>255THENT=T-255 LK 515 RETURN ·230 NEXT .520 T=INT(AC/A): IFT>9THENA\$=CHR\$(T+55): GOT0530 CJ IA ·525 A\$=CHR\$(T+48) JP ·235 IFA%(8) <> TTHENGOSUB375: GOT0195 FK ·240 FORA=0T07:POKEAD+A, A%(A):NEXT:AD=AD+8:GOT0195 ·530 PRINTA\$;:AC=AC-A*T:RETURN AC MN .535 A\$="**SAVE**":GOSUB585 •245 REM GET HEX INPUT •250 GETA\$:IFA\$=""THEN250 AT AB .540 OPEN1, T, 1, A\$:SYS680:CLOSE1 LH HO ·255 IFA\$=CHR\$(20)THEN305 .545 IFST=OTHENEND EO GC .550 GOSUB400:IFT=8THENGOSUB420 F.J 260 IFA\$=CHR\$(133)THEN535 MD ·265 IFA\$=CHR\$(134)THEN560 ·555 GOT0535 FF KF ·270 IFA\$=CHR\$(135)THENPRINT" ":GOTO620 .560 A\$="**LOAD**":GOSUB585 AB GE ·275 IFA\$=CHR\$(136)THENPRINT" ":GOTO635 .565 OPEN1, T, O, A\$: SYS690: CLOSE1 MF BJ ·280 IFA\$>"@"ANDA\$<"G"THENT(B)=ASC(A\$)-55:GOT0295 •570 IFST=64THEN195 JH GM ·285 IFA\$>"/"ANDA\$<":"THENT(B)=ASC(A\$)-48:GOT0295 ·575 GOSUB405: IFT=8THENGOSUB420 CM LE ·290 GOSUB415:GOT0250 ·580 GOT0560 FO LL. •585 PRINT" ":PRINTTAB(14)A\$ ·295 PRINTA\$"[c P][LEFT]"; FG OA .590 PRINT:A\$="":INPUT"FILENAME";A\$ OM ·300 GOT0205 CG .595 IFA\$=""THEN590 GF ·305 IFA>0THEN320 OP ·310 A=-1:IFB=1THEN330 .600 PRINT: PRINT"TAPE OR DISK?": PRINT DF OB .605 GETB\$:T=1:IFB\$="D"THENT=8:A\$="@0:"+A\$:RETURN IG ·315 GOT0220 CJ ·320 IFB=0THENPRINTCHR\$(20); CHR\$(20); :A=A-1 HG .610 IFB\$<>"T"THEN605 FN ·325 A=A-1 BE .615 RETURN TM ·330 PRINTCHR\$(20);:GOT0220 KH .620 B\$="CONTINUE FROM ADDRESS":GOSUB430:AD=B DK ·335 REM LAST LINE AD .625 GOSUB475: IFB=0THEN620 MA ·340 PRINT" ":T=AD-(INT(AD/256)*256) GJ .630 PRINT:GOTO195 OI ·345 FORB=0TOA-1:T=T+A%(B):IFT>255THENT=T-255 PL .635 B\$="BEGIN SCAN AT ADDRESS":GOSUB430:AD=B FH ·350 NEXT IA .640 GOSUB475:IFB=0THEN635 NK ·355 IFA%(A)<>TTHENGOSUB375:GOT0195 KF .645 PRINT:GOTO670 DI HN .650 FORB=0T07:AC=PEEK(AD+B):GOSUB505:IFAD+B=ENTHENAD=SR:G ·360 FORB=0TOA-1:POKEAD+B, A%(B):NEXT ·365 PRINT: PRINT"YOU ARE FINISHED!":GOTO535 ON OSUB410:GOT0195 BK .655 PRINT" ";:NEXTB 370 REM BELL AND ERROR MESSAGES FL EC ·375 PRINT: PRINT"LINE ENTERED INCORRECTLY": PRINT: GOTO415 DH .660 PRINT: AD=AD+8 GN ·380 PRINT: PRINT"INPUT A 4 DIGIT HEX VALUE!":GOTO415 JA .665 GETB\$:IFB\$=CHR\$(136)THEN195 MN ·385 PRINT: PRINT"ENDING IS LESS THAN STARTING!": B=0:GOTO41 ·670 GOSUB495:PRINT": ";:GOT0650 JD

MAPPING THE C-128	1190 STA MVSRCE+1	
FROM PAGE 25	1200 ;	1510 MVEXIT LDA #0
COPYCHRS.S	1210 LDA # <newadr< th=""><th></th></newadr<>	
	1220 STA MVDEST 1230 LDA #>NEWADR	
1000 ; 1010 ; COPYCHRS.S	1240 STA MVDEST+1	1540 ;
1020 ;	1250;	1550 ; SUBROUTINE TO STORE
1030 *=\$1300	1260 LDA # <tablen< th=""><th>(MVSRCE), Y IN (MVDEST), Y</th></tablen<>	(MVSRCE), Y IN (MVDEST), Y
1040 ;	1270 STA LENPTR	1560 ;
1050 CHRBAS = \$D000 ;START	1280 LDA #>TABLEN	
OF CHR ROM	1290 STA LENPTR+1	1580 TXA
1060 NEWADR = \$2000 ;START	1300;	1590 PHA
OF NEW CHR RAM	1310 ; MOVE STARTS H	
1070 TABLEN = \$800 ;LENGTH OF CHR ROM	1320 ; 1330 LDA #0	1610 LDX #14 ;GET DATA FR OM BANK 14
1080 MVSRCE = \$FA ; PTR TO	1340 STA \$FF00 ;USE	
\$0000	15	1630 JSR STORDATA ; IN BAN
1090 MVDEST = MVSRCE+2 ;PT	1350 LDY #0	К ()
R TO \$2000	1360 LDX LENPTR+1	
1100 LENPTR = $C3$; TEMP AD	1370 BEQ MVPART	1650 TAX
R FOR TABLEN	1380 MVPAGE JSR GETD	
1110 GETCFG = \$FF6B ;KERNA	1390 INY 1400 BNE MVPAGE	1670 RTS
L BANK-SWITCHING SUBROUTIN	1410 INC MVSRCE+1	
1120 INDFET = \$FF74	1420 INC MVDEST+1	1700 STA \$FF01 ;USE BANK
1130 ;	1430 DEX	()
1140 ; POKE CHR DATA INTO	1440 BNE MVPAGE	
NEW LOCATION	1450 MVPART LDX LENP	
1150 ;	1460 BEQ MVEXIT	NK 15
1160 LDA # <chrbas< th=""><th>1470 MVLAST JSR GETD 1480 INY</th><th>ATA 1730 STA \$FF00 1740 RTS</th></chrbas<>	1470 MVLAST JSR GETD 1480 INY	ATA 1730 STA \$FF00 1740 RTS
1170 STA MVSRCE 1180 LDA #>CHRBAS	1490 DEX	1740 KIS
	COPYCHRS.BAS ION	CI
•5 REM **** COPYCHRS.BAS ****	GC •60 FC	DR L=0 TO 2047: BANK 14:C=PEEK(53248+
•7 REM	JD L):BA	NK 0:POKE 8192+L,C:NEXT L:REM POKE
•8 REM A PROGRAM TO MOVE THE (DATA INTO NEW LOCATION DE
ACTER SET FROM ROM INTO RAM		LOW: REM RESUME NORMAL CPU SPEED KF DLOR 0,7:COLOR 4,7:COLOR 5,2:REM SET
•9 REM •10 DATA 255,129,129,129,129,1		EEN, BORDER AND CHAR COLORS DI
•15 REM		OR L=0 TO 7:READ S:POKE 8192+0*8+L,S
•20 POKE 217,4:REM PLACE ADDRI		L:REM CHANGE '@' CHAR TO A BOX EN
HAR SET IN CHAR-SET POINTER	LJ •100 (GRAPHIC 0,1:REM USE 40-COL TEXT MODE IF
· 30 GRAPHIC 2,1:REM MOVE STAR		PRINT "@";:REM USE REDEFINED '@' CHA
P TO \$4000		A CURSOR DK
•40 POKE 2604, PEEK (2604) AND 2		GETKEY A\$:PRINT CHR\$(20);:PRINT A\$;: GET INPUT, BACKSPACE TO COVER UP CUR
TELL VIC CHIP WHERE TO FIND		AND PRINT TYPED CHAR ON SCREEN OG
·50 FAST: REM SPEED UP CHAR-CO		GOTO 110:REM GET NEXT INPUT CHAR AL
FIDGITS' MUSIC	SCHOOL ·7 RE	M"[s B][5" "]BY WALTER E. MEYERS[5"
FROM PAGE 34		s B]" PM
and the second		M"[c Z][30"[s *]"][c X]" JI OKE 56576,PEEK(56576)OR 3:POKE 53272
•5 REM"[c A][30"[s *]"][c S]" •6 REM"[s B][5" "]FIDGITS MUS		POKE 648,4:POKE 53269,0:GOTO 1000 KH
"][s B]"		OKE S+1, HI: POKE S, LO: POKE S+4, 17: FOR
111		

84 AHOY!

T=1 TO 100:NEXT:POKE S+4,16:RETURN	KN
•30 POKE 198,0:WAIT 198,1:II=PEEK(631):PO KE 198,0:RETURN	OP
•50 POKE 781,LN:POKE 782,COL:POKE 783,0:S	OI
YS 65520:RETURN	KJ
•60 FOR C=54272 TO 54296:POKE C,0:NEXT:RE TURN	EB
・90 N=INT(RND(の)*D)+1:RETURN	MM
•98 : •99 REM TITLE PAGE	DI CM
•100 GOSUB 60:FOR I=5 TO 20 STEP 7:POKE S	ON
+I,0:POKE S+I+1,240:NEXT:POKE S+24,15	IN
<pre>•110 PRINT"[CLEAR]":FOR I=1 TO 6:PRINT:NE XT:FOR J=1 TO 3:FOR I=1 TO 4</pre>	KG
•120 PRINT F\$(I) SPC(18) F\$(I);:NEXT:NEXT	
:LN=11:COL=18:GOSUB 50:PRINT B7\$:M=1 •130 LL=8:N=12:FOR I=1 TO 30:LN=6:COL=18:	ON
GOSUB 50:PRINT M\$(M):LN=LL:COL=12	IL
•140 GOSUB 50:PRINT WL\$:COL=23:GOSUB 50:P	~ 1
RINT WR\$:D=18:GOSUB 90:HI=HI(N) •150 LO=LO(N):GOSUB 20:LL=ABS(17-LL):M=AB	OJ
S(3-M):NEXT:FOR T=1 TO 100:NEXT	DK
·158 :	DI
<pre>•159 REM INSTRUCTIONS •160 PRINT"[CLEAR][DOWN][DOWN]":FOR I=1 T</pre>	GO
O 4:PRINT F\$(I) SPC(18) F\$(I);:NEXT:PRIN	TO
T 170 PRINT"[c 4][4" "]FIDGITS CAN HELP YO	IO
U LEARN TO READ[DOWN][4" "]MUSIC. YOU W	
ILL SEE SO"; •180 PRINT"ME NOTES ON A[DOWN][4" "]STAFF	JN
, WITH A FIDGIT UNDER EACH ONE. [DOWN][4"	
"]HIT THE ";	MI
•190 PRINT"KEY THAT HAS THE NAME OF THE[D OWN][4" "]NOTE ON IT. WHEN ALL YOUR NOT	
ES A";	PB
•200 PRINT"RE[DOWN][4" "]RIGHT, THE FIDGI TS WILL SPELL A WORD[DOWN][4" "]HIDDEN I	
N THE MUSIC."	HL
·208 :	DI
•209 REM LOAD FONT •210 POKE 56334, PEEK(56334) AND 254: POKE	AA
1,PEEK(1) AND 251:SYS 49152	NE
•220 POKE 1, PEEK(1) OR 4: POKE 56334, PEEK(56334) OR 1	IE
•230 READ K:IF K=999 THEN 250	JH
•240 FOR J=0 TO 7:READ I:POKE 61440+(K*8)	
+J,I:NEXT:GOTO 230 •250 PRINT"[DOWN] [c 5][RVSON] HIT ANY K	KN
EY WHEN READY TO CONTINUE.":GOSUB 30	JJ
•260 POKE 56576, PEEK (56576) AND 252: POKE 53272, 44: POKE 648, 200	MD
•298 :	DI
•299 REM GET CLEF	HO
•300 POKE V+23,3:POKE V+29,3:POKE V+39,0: POKE V+40,0:POKE V,100:POKE V+1,120	BG
•305 POKE V+2,220:POKE V+3,120:POKE 52216	20
,1:POKE 52217,2:PRINT"[CLEAR][4"[DOWN]"]	

IJ

11

•310 PRINT TAB(15)"[BLACK]PICK ONE:":POKE CD V+21,3:LN=15:COL=0:GOSUB 50:PRINT B8\$ ·320 GOSUB 30: IF II<70 OR II>71 THEN 320 FB •330 POKE V+21,0:POKE V+23,1:POKE V+29,1: FN POKE V, 28: POKE V+2, 60: POKE 52217, 3 •340 GAME=0:SA=0:CL=7:CA=14:IF II=70 THEN BA POKE 52216, 2:CL=0:SA=-20:CA=0:WRD=0 ·348 : DI PK •349 REM MAIN LOOP ·350 PRINT"[CLEAR]": POKE S+24,15:FOR I=0 TO 5:PRINT TAB(5) KB\$(I):NEXT:PRINT:PRIN T PA •360 FOR I=0 TO 4:PRINT CL\$(I):NEXT:POKE V+21,1:LN=15:COL=4 BA •400 IF WRD=40 THEN FOR I=1 TO 51:W(I)=0: GK NEXT ·405 J=3:P=2:D=51:GOSUB 90:IF W(N)=1 THEN 405 FG •410 L=LEN(W\$(N)):W(N)=1:WRD=WRD+1:FOR I= 1 TO L:P\$=MID\$(W\$(N),I,1) KE •415 POKE 52216+I,3:ON ASC(P\$)-64 GOTO 42 0,430,480,450,460,470,440 EB GO •420 Y=128:NO=6:LC(I)=16:GOTO 490:REM A •430 Y=124:NO=7:LC(I)=18:GOTO 490:REM B PO •440 Y=132:NO=5:LC(I)=14:GOTO 490:REM G KG •450 Y=144:NO=2:LC(I)=8:GOTO 490:REM D CP •460 Y=140:NO=3:LC(I)=10:GOTO 490:REM E DF •470 Y=136:NO=4:LC(I)=12:GOTO 490:REM F HK •480 Y=148:NO=1:LC(I)=6:IF CL=7 THEN POKE 52216+I,4:REM MIDDLE C EN •490 Y=Y+SA:NO=NO+CL:LC(I)=LC(I)+CA ED •500 POKE V+39+I,2:POKE V+J,Y:POKE V+21,P EEK(V+21)+P:GOSUB 50:PRINT HO\$:LN=20 EJ •510 GOSUB 50:PRINT"[GREEN]"B\$(0):HI=HI(N 0):LO=LO(NO):GOSUB 20:LN=15:GOSUB 50:N1(I) = NOAH •520 PRINT HC\$:POKE V+39+I,0:COL=COL+4:J= J+2:P=P*2:NH(I)=HI:NL(I)=LO:NEXT:LN=20HC •530 COL=4:FOR I=1 TO L:P\$=MID\$(W\$(N),I,1):GOSUB 50:PRINT"[WHITE]" B\$(0):POKE V+3 9+I,2 NH ・540 GOSUB 30:J=II MJ •550 IF CHR\$(J)<>P\$ THEN POKE V+39+I,1:LN =15:GOSUB 50:PRINT HS\$:GOTO 540 NI •560 LN=20:GOSUB 50:PRINT B\$(J-64):LN=15: GOSUB 50:PRINT HO\$:HI=NH(I):LO=NL(I) DG .570 GOSUB 20:GOSUB 50:PRINT HC\$:C1=COL+4 :LN=5:COL=LC(I):GOSUB 50:PRINT"[BLACK]" P\$ KN •580 LN=20:COL=C1:NEXT:LN=15:COL=4 AI ·598 : DI • 599 REM SHOW OFF LK •600 FOR I=1 TO L:GOSUB 50:PRINT HO\$:POKE S+1, HI(N1(I)): POKE S, LO(N1(I))CD

- •610 POKE S+8, HI(N1(I)+3): POKE S+7, LO(N1(I)+3):POKE S+15,HI(N1(I)+5)AO
- .620 POKE S+14, LO(N1(I)+5): POKE S+4, 17: PO

KE S+11,17:POKE S+18,17:FOR T=1 TO 300 IC .630 NEXT: GOSUB 50: POKE S+4, 16: POKE S+11, 16:POKE S+18,16:PRINT HC\$:COL=COL+4 CE •640 NEXT:C1=COL:LN=8:COL=14:GOSUB 50:PRI NT"[RVSON][c 5]HIT ANY KEY":GOSUB 30:COL DK =C1NE •650 GAME=GAME+1: IF GAME<7 THEN 350 ·698 : DI ·699 REM NEW/END GAME KA •700 POKE V+21.0:POKE S+24.0:GOSUB 900:GO SUB 950: GOSUB 30: IF II <> 81 THEN 300 PD •710 GOSUB 900: PRINT: GOSUB 980: LN=3: COL=1 3:FOR I=1 TO 21:GOSUB 50:PRINT WL\$ KN •720 FOR T=1 TO 100:NEXT:LN=ABS(5-LN):NEX T:POKE 53272,21:POKE 648,4 JF •730 POKE 56576, PEEK(56576) OR 3: PRINT"[C LEAR][c 7]":POKE SC, 6:POKE BO, 14:NEW:END NE ·898 : DI 899 REM NEST SBRTN GK •900 PRINT"[CLEAR][DOWN][DOWN]":PRINTTAB(18) B1\$:PRINTTAB(18) B2\$:PRINTTAB(16) LE IA FT\$(NE\$.3): •910 PRINT B3\$ LEFT\$(NE\$,3):PRINTTAB(13) MK LEFT\$(NE\$.6) B4\$ LEFT\$(NE\$.6) •920 PRINTTAB(11) LEFT\$(NE\$,6)"[RVSOFF]" B5\$ LEFT\$(NE\$,6):PRINTTAB(10) LEFT\$(NE\$, 4); JL •930 PRINT "[RVSOFF]" B6\$ LEFT\$(NE\$,4):PR INTTAB(8) NE\$:PRINTTAB(9) LEFT\$(NE\$,22) NJ •940 PRINTTAB(10) LEFT\$(NE\$,20):PRINTTAB(GN 11) LEFT\$(NE\$,18):RETURN ·948 : DT 949 REM BANNER SBRTNS DF •950 PRINTTAB(9)"[DOWN][RVSON][RED] [c A] [s I][s A] [s U][s I][s A][s A] [s U][s I][s U][s I][s U][s I][s A][c A][s I][s U][s I] ":PRINTTAB(9)"[RVSON] [c Q][s K] [s B] [c Q][c W][s J][c W] [c Q][c W][s B][c S][c Q][c W][3"[s B]"][s U][s K] " MC •960 PRINTTAB(9)"[RVSON] [s X] [c Z][s S] [s X][s X] [s X] [s X][s X][s J][s K][5" [s X]"][s Q] ":PRINT TAB(9)"[c 4][DOWN] HIT[c L][RVSON]Q[RVSOFF][c J]TO QUIT OR ANY" GF •970 PRINTTAB(9)"OTHER KEY TO PLAY AGAIN. ":RETURN OD •980 PRINTTAB(11)"[RVSON][RED] [s U][s I] [s U][s I] [s A] [s U][s I][c A][s I][s U][s I] [s A] ":PRINTTAB(11)"[RVSON] [s J][s I][s B][s B] [s B] [5"[s B]"][c S] [s B] " DM •990 PRINTTAB(11)"[RVSON] [s J][s K][s J] [s K] [c Z][s S][s J][s K][s X][s X][s J][s K] [s Q] ":RETURN PA ·998 : DT HA 999 REM INITIALIZE •1000 PRINT"[CLEAR][3"[DOWN]"][5"[RIGHT]"][BLACK]ONE MOMENT, PLEASE.": POKE 53281,

15:POKE 53280,15:S=54272 FL ·1010 X=RND(-TI):DIM B\$(7),HI(19),LO(19), NH(19), NL(19), F\$(4), M\$(2), W\$(52), W(52) BC •1020 FOR TYPE=49152 TO 49184: READ A: POKE TYPE, A:NEXT IA •1030 FOR SPRITE=49216 TO 49471: READ A: PO KE SPRITE.A:NEXT HK •1040 FOR WRD=1 TO 51:READ A\$:W\$(WRD)=A\$: NEXT LD ·1050 FOR MUSIC=1 TO 18:READ A:HI(MU)=INT (A/256):LO(MU)=A-(HI(MU)*256):NEXT EL ·1060 V=53248:POKE V+23,3:POKE V+29,3:POK E V+39,0:POKE V+40,0:POKE V,100 OC ·1070 POKE V+1,120:POKE V+2,220:POKE V+3, 120:POKE 52216,1:POKE 52217,2:H=92 LO .1080 FOR I=V+4 TO V+14 STEP 2:POKE I.H:H =H+32:NEXT HO ·1098 : DI 1099 REM STRINGS NA •1100 HC\$="[4" "][DOWN][4"[LEFT]"][WHITE] [s U][s C][s C][s I][DOWN][4"[LEFT]"][s B][BLACK][RVSON]**[WHITE][RVSOFF][s B][D OWN][4"[LEFT]"][s B][c 1][RVSON]\$%[WHITE][RVSOFF][s B][DOWN][4"[LEFT]"][s J][c R][c R][s K][DOWN][4"[LEFT]"]" FN •1110 HO\$="[WHITE][s U][s C][s C][s I][DO WN][4"[LEFT]"][s B][RED][RVSON][sEP][c *][RVSOFF][WHITE][s B][DOWN][4"[LEFT]"][s B][RED][c *][sEP][WHITE][s B][DOWN][4"[LEFT]"][s J][c R][c R][s K][DOWN][4"[LEF T]"] [s -][s -] " NH ·1120 HS\$="[4" "][DOWN][4"[LEFT]"][WHITE] [RVSON]/[RVSOFF][c P][c P][RVSON]0[DOWN] [4"[LEFT]"]1[BLACK]22[WHITE]3[DOWN][4"[L EFT]"]4[c 1]\$%[WHITE]5[DOWN][4"[LEFT]"][RVSOFF][s J][c R][c R][s K][DOWN][4"[LEF T]"]" HN •1130 B\$(0)="[RVSON]& '[DOWN][4"[LEFT]"] [3" "][c M][DOWN][4"[LEFT]"][3" "][c M]" :B\$(1)="[RVSON][c 5]&[s U][s I]'[DOWN][4 "[LEFT]"] [c Q][c W] [DOWN][4"[LEFT]"] s X][s X] " DG •1140 B\$(2)="[RVSON][RED]&[c A][s I]'[DOW N][4"[LEFT]"] [c Q][s Z] [DOWN][4"[LEFT] "] [c Z][s K] ":B\$(3)="[RVSON][PURPLE]&[s U][s I]'[DOWN][4"[LEFT]"] [s B] DOWN][4"[LEFT]"] [s J][s K] " DG •1150 B\$(4)="[RVSON][BLUE]&[c A][s I]'[DO WN][4"[LEFT]"] [s B][s B] [DOWN][4"[LEFT]"] [c Z][s K] ":B\$(5)="[RVSON][c 1]&[c A][s S]'[DOWN][4"[LEFT]"] [c Q][s S] [DO WN][4"[LEFT]"] [c Z][s S] " JO •1160 B\$(6)="[RVSON][c 7]&[c A][s S]'[DOW N][4"[LEFT]"] [c Q][s S] [DOWN][4"[LEFT] "] [s X] ":B\$(7)="[RVSON][BLACK]&[s U][s I]'[DOWN][4"[LEFT]"] [s B][c S] [DOWN] [4"[LEFT]"] [s J][s K] " JE

•1170 B1\$="[WHITE][s U][s *][s *][s I]":B

2\$="[WHITE][s B][BLACK][RVSON]**[WHITE][][s +][c I][s +][c I][s +][c I][s +][c I	
RVSOFF][s B][c 2]":B3\$="[RVSOFF][WHITE][,, ,, ,, ,, ,, ,, ,, ,, ,, ,, ,, ,, ,,	AI
<pre>s B][c 1][RVSON]\$%[WHITE][RVSOFF][s B][c 2]":B4\$="[RVSOFF][WHITE][s J][c R][c R]</pre>		CF DI
[s K][c 2]" DN		BD
•1180 B5\$=" [RVSON][RED]& '[RVSOFF][c 2		HB
] ":B6\$="[5" "][RVSON][RED][4" "][RVSOF		DJ
F][c 2][5" "]" GP		LE
•1190 B7\$="[GREEN][RVSON][sEP] [c *][DOW		JH
N][4"[LEFT]"][4" "][DOWN][4"[LEFT]"][4"		IL
"]":NE\$="[RVSON]())[3"("]))()())()())()()		DI
())" EA		NO
•1200 B8\$="[c 5]PRESS[6" "][BLACK]G[6" "] [c 5]OR[6" "][BLACK]F" AH		KH HN
•1210 WL\$="[WHITE][5" "][DOWN][5"[LEFT]"]		MB
[c A][3"[s *]"][s I][DOWN][5"[LEFT]"][s		DJ
J][c R] [s B][DOWN][4"[LEFT]"][s J][c R		GA
] [c Z][DOWN][3"[LEFT]"][s J][s *][s *][·2350 DATA 108,204,0,54,216,0,24,240,0	EL
DOWN][3"[LEFT]"][3" "]" JC		FA
•1220 WR\$="[WHITE][5" "][DOWN][5"[LEFT]"]		DI
[s U][3"[s *]"][c S][DOWN][5"[LEFT]"][s		ON
B] [c R][s K][DOWN][5"[LEFT]"][c X] [c R][s K][DOWN][4"[LEFT]"][s *][s *][s K][JH GJ
DOWN][3"[LEFT]"][3" "][c 4]" KP		CK
•1230 F\$(1)="[RED][s U][s I][s S] [c S]		JM
[s S][3" "]":F\$(2)="[s +] [c S][s U][c W		AO
][s U][c S][c S][s +][s U][s I]":F\$(3)="		ON
[c E] [c E][s J][c E][s J][c W][c E][s J		NC
][s J][s I]" HA		DI
•1240 F\$(4)="[5" "][s J][s K] [s J][s K] ":M\$(2)="[c 1][RVSON][c *][RVSOFF] [RVS		MJ JH
ON][sEP][DOWN][5"[LEFT]"][WHITE][RVSOFF]		JH
[s U][RVSON][c 1] [c *][sEP] [RVSOFF][WH		JH
ITE][s I]" GM		JH
•1250 M\$(1)="[c 1] [RVSON][sEP][c *][RVSO		JH
FF] [DOWN][5"[LEFT]"][WHITE][s U][RVSON]	·2550 DATA 1,255,128,7,255,224,15,255,2481	MH
[c 1][sEP] [c *][WHITE][RVSOFF][s I][DO	•2560 DATA 15,255,248,7,255,224,1,255,128	ко
WN][6"[LEFT]"][s B] [BLACK][s Q][WHITE] [s B][DOWN][6"[LEFT]"][s B][4" "][s B][DI
DOWN][6"[LEFT]"][s J][s *][c S][c A][s *		JC
][s K]" IF	·2600 DATA 0,0,0,0,0,0,0,0,0	JH
•1300 C1\$="[37"[s *]"]":C2\$="[c 4][c A]":		JH
C3\$="[c Q]":C4\$="[c Z]" HM	, , , , , , , , , , , , , , ,	JH
•1310 CL\$(0)=C2\$+C1\$:CL\$(1)=C3\$+C1\$:CL\$(2	, , , , , , , , , , , , , , ,	JH JH
)=CL\$(1):CL\$(3)=CL\$(1):CL\$(4)=C4\$+C1\$ GD	•2640 DATA 0,0,0,0,0,0,0,0,0 •2650 DATA 1,255,128,7,255,224,255,255,25	Л
•1320 KB\$(0)="[RVSON][WHITE][s -] [BLACK] [WHITE] [BLACK] [WHITE] [s -] [BLACK] [PH
WHITE] [BLACK] [WHITE] [BLACK] [WHITE] [·2660 DATA 255,255,255,7,255,224,1,255,12	
s -] [BLACK] [WHITE] [BLACK] [WHITE] [s	8,0	JI
-] [BLACK] [WHITE] [BLACK] [WHITE] [BLAC	20,0 .	DI
K] [WHITE] [s -]" HP	Loyy Her House	CE
•1330 KB (1) =KB (0) :KB (2) =KB (0) :KB (3) =	•2700 DATA"ABED", "ACCEDE", "ACE", "ADD", "AG E", "AGED"	со
"[RVSON][WHITE][s -] [s -] [s -] [s -] [s -] [s -] [s -] [s -] [s -] [s -] [s -]	•2710 DATA"BABE", "BAD", "BAG", "BAGGAGE", "B	
s -] [s -]		IE
•1340 KB\$(4)=KB\$(3):KB\$(5)="[RVSON][WHITE	·2720 DATA"CAB", "CAGE", "CAGED", "CAFE", "CA	
][s +][c I][s +][c I][s +][c I][s +][c I	bblich ; clip ; clip ; clip ;	AI
][s +][c I][s +][c I][s +][c I][s +][c I	•2730 DATA"DAB","DAD","DECADE","DEAD","DE	
	AHOY! 87	

ED", "DEFACE", "DEFACED", "DEAF"	OF	
•274() DATA"EBB", "EDGE", "EDGED", "EFFACE"," EFFACED", "EGG", "EGGED"		•
EFFACED", "EGG", "EGGED"	EH	•
• 2750 DATA"FACADE", "FACE", "FACED", "FADE",	FT	
"FADED", "FAD", "FED", "FEE", "FEED" • 2760 DATA"GAB", "GAFF", "GAG", "GEE"	FI KH	
•2705 DATA GAD , GATT , GAG , GEE	DI	-
2799 REM NOTE FREQUENCIES	AM	-
·2800 DATA 2145,2408,2703,2864,3215,3608,		
4050,4291,4817,5407,5728,6430,7217	JE	•
·2810 DATA 8101,8583,9634,10814,11457	OG	•
•3098 :	DI	•
· 3099 REM CUSTOM FONT DATA	NE	• •
•3164 DATA164,63,113,57,31,15,7,3,1	NN	•
·3165 DATA165,252,142,156,248,240,224,192		
,128 •3166 DATA166,15,15,7,15,31,63,127,255	PH CO	•
•3166 DATA166,15,15,7,15,31,63,127,255 •3167 DATA167,240,240,224,240,248,252,254		
,255	EI	• (
·3168 DATA168,49,155,206,236,63,115,206,7		•
2	FG	• 8
·3169 DATA169,140,217,115,55,252,206,115,		• 9
18	ME	•
·3170 DATA170,126,231,0,60,126,60,0,0	AE	•
·3175 DATA175,0,0,0,0,0,0,7,15	IL	•
·3176 DATA176,0,0,0,0,0,0,0,224,240	FC	•
•3177 DATA177,28,24,24,12,12,24,48,48	DN	
•3178 DATA178,60,102,195,24,60,60,60,24 •3179 DATA179,56,24,24,48,48,24,12,12	FB AO	
•3180 DATA180,24,28,14,7,7,14,28,24	DG	
•3181 DATA181,24,56,112,224,224,112,56,24		
·3193 DATA193,255,255,255,195,195,195,195		•
,195	BI	•
·3194 DATA194,195,195,195,195,195,195,195,195		• :
,195	CI	• 1
•3201 DATA201,255,255,255,15,7,131,195,19		•
5	JI	•
•3202 DATA202,195,195,193,224,240,255,255 ,255	OH	•
·3203 DATA203,195,195,131,7,15,255,255,25		
5	AA	
·3211 DATA211,255,255,255,3,3,255,255,255		•
·3213 DATA213,255,255,255,240,224,193,195		•
,195	ND	• 3
·3216 DATA216,195,195,195,195,195,255,255		•3
,255	NC	•3
·3218 DATA218,195,195,135,15,15,135,195,1		•3
95 2210 DATE 210 221 221 105 6 6 6 6 6	PO	•3
•3219 DATA219,231,231,195,0,0,0,0,0 •3235 DATA235,195,195,195,192,192,195,195	PA	•3
,195	HE	
·3237 DATA237,195,195,195,192,192,255,255	1115	
,255	BB	•]
·3238 DATA238,255,255,255,3,3,195,195,195		•2
·3240 DATA240,255,255,255,192,192,195,195		• 3

,195 •3243 DATA243,195,195,195,3,3,195,195,195 •3999 DATA 999	L
---	---

LOOPS GALORE! FROM PAGE 20

INSERTION SORT 128

•1 REM	JD
•2 REM > INSERTION SORT 128 <	PM
• 3 REM RUPERT REPORT #31	OJ
•4 REM =-=- FOR C-128 -=-=	FD
•10 N=20	GH
•20 DIM A(N) : A(0)=-1E37	II
•30 REM - INPUT THE ARRAY	MN
•40 GOSUB 220	CA
• 50 REM - SORT THE ARRAY	IA
•60 GOSUB 110	CG
• 70 REM - PRINT THE SORTED ARRAY	FI
• 80 GOSUB 300	CD
•90 END	IC
•100 :	DI
<pre>•110 REM == INSERTION SORT ==</pre>	KK
•120 :	DI
•130 FOR I=2 TO N	JO
•140 V=A(I) : J=I	GA
•150 DO WHILE A(J-1)>V	MD
•160 $A(J)=A(J-1)$: $J=J-1$	JK
•170 LOOP	00
•180 A(J)=V	OM
•190 NEXT I	MN
•200 RETURN	IM
•210 :	DI
•220 REM == INPUT ARRAY ==	JD
•230 :	DI
•240 FOR K=1 TO N	KD
•250 A(K)=INT(RND(1)*100)	CO
•260 PRINT A(K);	LF
•270 NEXT K	MP
•280 RETURN	IM
•290 :	DI
• 300 REM == PRINT ARRAY ==	LM
·310 :	DI
·320 PRINT:PRINT'SORTED:"	KC
• 330 FOR K=1 TO N	KD
•340 PRINT A(K);	LF
· 350 NEXT K	MP
·360 RETURN	IM

				INSERTION SORT	64
•1	REM				JD
•2	REM	>	INSERTION SORT 64	<	NE
• 3	REM		RUPERT REPORT #31		OJ

CJ FI HE LH MN CA IA CG FI CD IC DI KK DI JO MB LH BB CG DN MN IM DI JD DI KD BO OK MP IM DI LM DT KC KD OK MP IM

SCREEN SLEUTH FROM PAGE 39

•10	REM	***	SCREEN	SLEUTH	***	BUCK	CHILDR	
ESS	5 (0)	2/12	/86) **	*				FA

- ·20 REM *** P.O. BOX 13575 SALEM, OR 9730 9 *** DC
- · 30 PRINTCHR\$(147)"LOADING AND CHECKING D MB ATA[3"."]":PRINT:J=49152:L=90:C=11
- •40 FORB=0TOC:READA:POKEJ+B,A:X=X+A:NEXTB FE :READA
- .50 IFX<>ATHENPRINT"ERROR IN DATA LINE"L: MC END AI
- •60 X=0:J=J+12:L=L+10:IFL<460THEN40
- •70 IFL=460THENC=13:GOTO40
- •80 PRINT"DATA OK AND LOADED[3"."]":PRINT :PRINT"SYS 49152 TO ACTIVATE[3"."]":END MM

EL

•90 DATA173,20,3,174,21,3,224,192,240,30, 141,208,1429	FI
•100 DATA193,142,209,193,169,41,162,192,1	L.T.
20,141,20,3,1585	AK
•110 DATA142,21,3,142,215,193,142,216,193 ,142,219,193,1821	GJ
·120 DATA142,220,193,88,96,173,220,193,20	
1,127,240,68,1961 •130 DATA173,215,193,201,127,208,48,133,2	GO
04,173,141,2,1818	EI
•140 DATA208,8,32,159,255,32,228,255,240, 46,169,127,1759	IN
•150 DATA141,220,193,160,39,140,215,193,1	IN
85,224,193,153,2056	EB
•160 DATA0,4,185,16,194,153,0,216,136,16, 241,32,1193	OG
•170 DATA225,255,240,251,76,146,193,165,2	00
07,208,9,165,2140	KG
·180 DATA145,201,127,208,6,141,219,193,10 8,208,193,173,1922	KH
·190 DATA219,193,201,127,208,246,141,215,	-
193,141,220,193,2297 •200 DATA165,206,174,135,2,141,217,193,20	IP
1,32,208,3,1677	LK
•210 DATA174,33,208,142,218,193,169,0,162	TI
,4,133,251,1687 •220 DATA133,252,134,253,165,211,208,4,16	IL
5,214,240,16,1995	EB
•230 DATA169,157,133,204,32,210,255,230,2 51,208,237,230,2316	CK
•240 DATA252,76,160,192,160,39,132,204,18	OR
5,0,4,153,1557	NH
•250 DATA224,193,185,0,216,41,15,153,16,1 94,136,16,1389	GF
·260 DATA239,173,134,2,141,212,193,173,33	
,208,41,15,1564 .270 DATA141 134 2 160 30 160 32 153 0 4	HP
•270 DATA141,134,2,160,39,169,32,153,0,4, 136,16,986	NL
·280 DATA250,200,132,199,133,254,32,210,2	DT
55,173,0,4,1842 •290 DATA205,217,193,240,57,169,20,32,210	BI
,255,230,254,2082	AF
•300 DATA165,254,201,128,144,232,201,160, 176,5,169,160,1995	CL
•310 DATA76,232,192,201,192,144,219,169,1	0L
8,205,216,193,2057	EC
• 320 DATA240,10,141,216,193,133,199,169,3 2,76,232,192,1833	FK
·330 DATA32,179,193,32,168,193,169,63,32,	
210,255,76,1602	HF
•340 DATA68,193,32,179,193,169,0,166,254, 32,160,193,1639	GO
·350 DATA173,216,193,201,18,208,5,169,42,	ME
32,210,255,1722 •360 DATA169,0,174,217,193,32,160,193,173	ME
,218,193,41,1763	GM
•370 DATA15,170,169,0,32,160,193,32,94,19	LB
3,169,216,1443	пр

- 380 DATA133,253,166,251,165,252,24,101,2 53,32,160,193,1983 EN
- 390 DATA165,253,48,1,96,32,197,193,173,2 12,193,141,1704 MM
- •400 DATA134,2,165,251,208,4,165,252,240, 20,169,29,1639 LN
- •410 DATA133,204,32,210,255,198,251,165,2 51,201,255,208,2363 IA
- •420 DATA233,198,252,76,118,193,169,192,1 41,216,193,141,2122 PG
- •430 DATA219,193,141,220,193,108,208,193, 72,32,168,193,1940 EI
- •440 DATA104,76,205,189,169,32,160,2,32,2 10,255,136,1570 BC
- •450 DATA16,250,96,162,0,173,33,208,41,15 ,208,1,1203 KF
- •460 DATA232,142,134,2,169,13,32,210,255, 169,19,76,210,255,1918 BJ

ESCAPE FROM SKULL CASTLE FROM PAGE 36

•10 REM ESCAPE FROM SKULL CASTLE	LB
•12 REM BY JC HILTY	EH
•14 V=53248:S=54272:TM=2500:M=4:SC=0:K=0	AO
·20 PRINT"[CLEAR]"TAB(8)"ESCAPE FROM SKUL	
L CASTLE": PRINT" [4" [DOWN]"] ONE MOMENT-RE	
ADING DATA"	MO
•22 GOSUB700:GOSUB600:GOSUB500:GOSUB550	CN
•30 POKEV+21,255:POKE50432,191:SYS51104	DA
•31 W1=PEEK(V+30):W2=PEEK(V+31)	OE
•34 R=INT(2*RND(9)+3)	DK
•35 POKE49522, R:POKE49523, 6:POKE49524, 7:P	
OKE49525,2:POKE49526,23:SYS49152	NF
•36 W1=PEEK(V+30):IFW1>127THEN200	NB
•37 W2=PEEK(V+31):IFW2>127THEN300	OJ
•38 GOSUBIOO	CJ
·39 POKE49522,3:POKE49523,13:POKE49524,14	
:POKE49525,2:POKE49526,23:SYS49152	CJ
•40 W1=PEEK(V+30):IFW1>127THEN200	NB
•41 W2=PEEK(V+31):IFW2>127THEN300	OJ
·42 GOSUB100	CJ
·43 POKE49522, 4: POKE49523, 22: POKE49524, 23	
:POKE49525,2:POKE49526,7:SYS49152	AE
•44 W1=PEEK(V+30):IFW1>127THEN200	NB
•45 W2=PEEK(V+31):IFW2>127THEN300	OJ
•46 GOSUB100	CJ
•47 POKE49522,3:POKE49523,22:POKE49524,23	00
:POKE49525,17:POKE49526,23:SYS49152	DO
•48 W1=PEEK(V+30):IFW1>127THEN200	NB
•49 W2=PEEK(V+31):IFW2>127THEN300	OJ
•50 GOSUB100	CJ

•51 R=INT(2*RND(9)+3)	DK
	DR
•52 POKE49522, R:POKE49523, 31:POKE49524, 32	OT
:POKE49525, 2:POKE49526, 23:SYS49152	01
•53 W1=PEEK(V+30):IFW1>127THEN200	NB
•54 W2=PEEK(V+31):IFW2>127THEN300	OJ
•55 TM=TM-5:PRINT"[HOME]"TAB(6)"[5" "]":P	
RINT"[HOME][BLUE]"TAB(6);TM:IFTM=OTHEN40	
0	BF
•56 W1=PEEK(V+30):IFW1>127THEN200	NB
•57 W2=PEEK(V+31):IFW2>127THEN300	OJ
•58 GOSUB100	CJ
•59 GOT034	PF
•100 POKE50447,0:POKE50448,0:POKE50688,12	
8	LN
•102 JY=PEEK(56321)AND15	HM
•103 IFJY=7THENPOKE50447,1:POKE50448,0:PO	
KE50688,128:RETURN	JI
•104 IFJY=11THENPOKE50447,255:POKE50448,0	
:POKE50688,128:RETURN	PG
•106 IFJY=13THENPOKE50447,0:POKE50448,1:P	
OKE50688,128:RETURN	FO
•108 IFJY=14THENPOKE50447,0:POKE50448,255	
:POKE50688,128:RETURN	OB
•110 RETURN	
	IM
•200 IFW1<191THEN300	JC
•201 POKE50447,0:POKE50448,0:POKE50668,12	
8:POKE50432,0	NP
•202 FORX=STOS+24:POKEX, 0:NEXT:POKES+24,1	
5:POKES+5,8:POKES+6,255:POKES+4,21	CE
·203 F1=2:FORZ=1T024:F2=80:POKES+1,F1:FOR	
Y=1T05:POKES+15,F2	KL
•204 F2=F2/1.2:NEXTY:F1=F1+8:NEXTZ:POKES+	
6,15	MK
•210 K=K+1:SC=SC+100	GN
•211 IFK=4THENK=0:SC=SC+TM:TM=2500	
	DL
•212 PRINT"[HOME]"TAB(23);K;TAB(32);SC	MF
•215 GOSUB550:POKE50432,191:GOTO31	AF
·300 POKE50447,0:POKE50448,0:POKE50668,12	
8:POKE50432,0:POKE2047,201	FF
·301 M=M-1:PRINT"[HOME]"TAB(15);M:GOSUB63	
8	HD
•302 FORT=0T08:FORX=2040T02045:POKEX,197:	
NEXTX	EH
•303 FORY=0T050:NEXTY:FORX=2040T02045:POK	2
EX, 198:NEXTX:FORY=0T050:NEXTY:NEXTT	MA
•305 IFM=0THEN400	
•306 GOSUB550:POKE50432,191:GOTO31	PO
•400 POKE50447,0:POKE50448,0:POKE50668,12	AF
	DI
8:POKE50432,63:POKEV+21,63	BA
•401 FORX=2040T02045:POKEX,197:NEXT	KG
•402 PRINT"[CLEAR][9"[DOWN]"]"TAB(15)"GAM	
E OVER": PRINT	JK
•403 PRINTTAB(18)"SCORE ";SC:PRINT:PRINTT	
AB(12)"PRESS Y TO PLAY AGAIN"	IJ

DH	(38)"[RVSON];"	BK	
HO	•519 PRINT"[RVSON]; "TAB(13)"[RVSON]78"TAB		
JN	(22)"[RVSON]9:"TAB(38)"[RVSON];"	EL	
IC	•520 PRINT"[RVSON];"TAB(13)"[RVSON]9:"TAB		
MP	(38)"[RVSON];"	BA	
JL	•521 PRINT"[RVSON];[RVSOFF][5" "][RVSON]7 8[RVSOFF][5" "][RVSON]78"TAB(38)"[RVSON]		
JL	:"	OF	
	•522 PRINT"[RVSON];[RVSOFF][5" "][RVSON]9	U1	
AM	:[RVSOFF][5" "][RVSON]9:"TAB(38)"[RVSON]		
EK	""	PF	
	•523 PRINT"[RVSON];[RVSOFF][5" "][RVSON]7		
	8[RVSOFF][5" "][RVSON]78"TAB(31)"[RVSON]		
GK	78[RVSOFF][5" "][RVSON];"	EH	
	<pre>•524 PRINT"[RVSON];[RVSOFF][5" "][RVSON]9</pre>		
	:[RVSOFF][5" "][RVSON]9:"TAB(31)"[RVSON]		
JK	9:[RVSOFF][5" "][RVSON];"	FH	
	•525 FORX=56256T056294:POKEX,1:NEXT:FORX=		
	1984T02022:POKEX,187:NEXT	KC	
GO	•526 RETURN	IM	
	•550 POKEV+28,128:POKEV+37,1:POKEV+38,9:P		
	OKEV+46,6:POKEV+45,2	LK	
FJ	•551 POKEV+39,2:POKEV+40,6:POKEV+41,5:POK		
DM	EV+42,8:POKEV+43,1:POKEV+44,0	EP	
BM	•552 POKE2047,196:POKE2046,199:FORX=2040T 02045:POKEX,200:NEXT	DD	
	•554 POKEV+16,65:POKEV+12,45:POKEV+13,140	PP	
со	:POKEV+0,45:POKEV+1,190	PJ	
00	•555 POKEV+10,242:POKEV+11,66:POKEV+8,242	15	
	:POKEV+9,190	BP	
NC	•556 POKEV+6,152:POKEV+7,100:POKEV+4,96:P	-	
	OKEV+5,162	LP	
	•557 POKEV+2,40:POKEV+3,80:POKEV+14,40:PO		
CP	KEV+15,220	EK	
	•558 POKE50433,255:POKE50434,0:POKE50435,		
	1:POKE50436,0:POKE50437,0:POKE50438,254	AJ	
	•559 POKE50439, 0: POKE50440, 2: POKE50441, 0:		
	POKE50442,255:POKE50443,0:POKE50444,2	HH	
FF	•560 POKE50447,0:POKE50448,0	EJ	
	• 562 RETURN	IM	
	•600 POKE53281,15:POKE53280,0:PRINT"[CLEA	IO	
PJ	R]"TAB(12)"[BLUE]JC HILTY PRESENTS" •602 PRINT:PRINTTAB(7)"[RVSON][RED][3"@"]	10	
FJ	"TAB(27)"[RVSON][BLUE]5@6":PRINTTAB(7)"[
	RVSON][RED]@@"TAB(26)"[RVSON][BLUE]*[3"@		
	"]+"	MH	
HB	•604 PRINTTAB(7)"[RVSON][RED]@[RVSOFF] S		
	CAPE[6" "][RVSON][BLACK]56[RVSOFF][3" "]		
	[RVSON][BLUE]/[3"@"]0"	CB	
	•606 PRINTTAB(7)"[RVSON][RED][3"@"]"TAB(2		
GG	0)"[RVSON][BLACK]*@@+[RVSOFF] [RVSON],[
	BLUE][3"@"][BLACK]-[BLUE].234"	LO	
	•608 PRINTTAB(20)"[RVSON][BLACK]/@@0,[B		
HM	LUE][3"@"][BLACK]@[BLUE][3"@"]234"	CL	
	•610 PRINTTAB(11)"[RVSON][RED][3"@"]"TAB(
DC	21)"[RVSON][BLACK][6"@"][BLUE][3"@"][BLA	TO	
BG	CK]@[BLUE][5"@"]2"	IG	
	•612 PRINTTAB(11)"[RVSON][RED]@@"TAB(21)"		
	AHOYI 91		

·407 END ·408 POKEV+21, 0: POKE50432, 0: SC=0: TM=2500: K=0:M=4:GOSUB500:GOSUB550:GOTO30 •500 POKE53281,15:POKE53280,0 •501 PRINT"[CLEAR][BLUE] TIME"; TM; TAB(12) "MEN"; M; TAB(19) "KEYS"; K; TAB(27) "SCORE"; S C •502 PRINT"[WHITE][RVSON][39":"]" • 503 PRINT"[RVSON]; [RVSOFF][5" "][RVSON]7 8"TAB(22)"[RVSON]78"TAB(31)"[RVSON]78[RV SOFF][5" "][RVSON];" •504 PRINT"[RVSON];[RVSOFF][5" "][RVSON]9 :"TAB(22)"[RVSON]9:"TAB(31)"[RVSON]9:[RV SOFF][5" "][RVSON];" • 505 PRINT"[RVSON];[RVSOFF][5" "][RVSON]7 8"TAB(31)"[RVSON]78[RVSOFF][5" "][RVSON] ;" • 506 PRINT"[RVSON]; [RVSOFF][5" "][RVSON]9 :"TAB(31)"[RVSON]9:[RVSOFF][5" "][RVSON] ;":PRINT"[RVSON];"TAB(38)"[RVSON];" ·507 PRINT"[RVSON]; "TAB(13)"[RVSON]78"TAB (38)"[RVSON];" •508 PRINT"[RVSON]; "TAB(13)"[RVSON]9:[RVS OFF][5" "][RVSON][BLACK][3"@"]ABC"TAB(38)"[RVSON][WHITE];" ·509 PRINT"[RVSON];"TAB(13)"[RVSON]78[RVS OFF][5" "][RVSON][BLACK]@DEFGH"TAB(38)"[RVSON][WHITE];" •510 PRINT"[RVSON];"TAB(13)"[RVSON]9:[RVS OFF][5" "][RVSON][BLACK]@IJKLM"TAB(38)"[RVSON][WHITE];" •511 PRINT"[RVSON];[RVSOFF][5" "][RVSON]7 8[RVSOFF][5" "][RVSON]78[RVSOFF][5" "][R VSON][BLACK]NOP[RVSOFF] [RVSON]QR[RVSOFF] [5" "][RVSON][WHITE]78[RVSOFF][5" "][RV SON];" •512 PRINT"[RVSON];[RVSOFF][5" "][RVSON]9 :[RVSOFF][5" "][RVSON]9:[RVSOFF][5" "][R VSON][BLACK]STUVWX [RVSOFF] [5" "] [RVSON][WHITE]9:[RVSOFF][5" "][RVSON];" •513 PRINT"[RVSON];[RVSOFF][5" "][RVSON]7 8"TAB(20)"[RVSON][BLACK]@YZ[[EP]@[RVSOFF][5" "][RVSON][WHITE]78[RVSOFF][5" "][RV SON];" •514 PRINT"[RVSON];[RVSOFF][5" "][RVSON]9 :"TAB(20)"[RVSON][BLACK]@][UPARROW][BACK ARROW] @[RVSOFF][5" "][RVSON][WHITE]9:[R VSOFF][5" "][RVSON];" •515 PRINT"[RVSON];"TAB(20)"[RVSON][BLACK]!#\$%&@[RVSOFF][5" "][RVSON][WHITE]78[RV SOFF][5" "][RVSON];"

•404 GET JUNK\$: IFJUNK\$<>""THEN404

•405 GETA\$:IFA\$=""THEN405 •406 IF A\$="Y"THEN408 DH

[RVSOFF][5" "][RVSON];" •518 PRINT"[RVSON];"TAB(22)"[RVSON]78"TAB

•516 PRINT"[RVSON];"TAB(20)"[RVSON][BLACK]'()[3"@"][RVSOFF][5" "][RVSON][WHITE]9:

[RVSON][BLACK][3"@"]ABC[BLUE][3"@"][BLAC K]@[BLUE][6"@"]" KN •614 PRINTTAB(11)"[RVSON][RED]@[RVSOFF] R OM[5" "][RVSON][BLACK]@DEFGH[BLUE][3"@"] [BLACK]@[BLUE][6"@"]" EE •616 PRINTTAB(11)"[RVSON][RED]@"TAB(21)"[RVSON][BLACK]@IJKLM[BLUE][3"@"][BLACK]@[BLUE][6"@"]" GG 618 PRINTTAB(21)"[RVSON][BLACK]NOP[RVSOF F] [RVSON]QR[BLUE][3"@"][BLACK]@[BLUE]@ DH 990.620 PRINTTAB(6)"[RVSON][RED][3"@"]"TAB(2 1)"[RVSON][BLACK]STUVWX[BLUE][3"@"][BLAC K]@[BLUE][6"@"]" PG •622 PRINTTAB(6)"[RVSON][RED]@"TAB(21)"[R VSON][BLACK]@YZ[[EP]@[BLUE][3"@"][BLACK] @[BLUE][6"@"]" NM •624 PRINTTAB(6)"[RVSON][RED][3"@"][RVSOF F [KULL"TAB(21)" [RVSON] [BLACK]@] [UPARROW] [BACKARROW] @[BLUE][3"@"][BLACK]@[BLUE][LD 6"@"]" •626 PRINTTAB(8)"[RVSON][RED]@"TAB(21)"[R VSON][BLACK]!#\$%&@[BLUE][3"@"][BLACK]@[B LUE][6"@"]" MB •628 PRINTTAB(6)"[RVSON][RED][3"@"]"TAB(2 1)"[RVSON][BLACK]'()[3"@"][BLUE][3"@"][B LACK]@[BLUE][6"@"]" DD •630 PRINTTAB(14)"[RVSON][RED]@[RVSOFF][4 " "][RVSON][PURPLE][6"@"][RVSOFF]WELCOME [RVSON][7"@"]" HN •632 PRINTTAB(5)"[RVSON][RED][3"@"][RVSOF F][6" "][RVSON]@[RVSOFF][3" "][RVSON][PU RPLE][21"@"]" MG 634 PRINTTAB(5)"[RVSON][RED]@[RVSOFF] A STLE [RVSON]@":PRINTTAB(5)"[RVSON][RED]@ AN •636 PRINTTAB(5)"[RVSON][RED][3"@"][RVSOF F][6" "][RVSON]@[RVSOFF][BLUE]FEATURING THE SKELETTES!" HK •638 FORX=STOS+24:POKEX,0:NEXT:POKES+24,1 5: POKES+5, 8: POKES+6, 255: POKES+4, 23 CK ·640 F2=5:FORT=1T03:POKES+15,F2:FORF1=1T0 140:POKES+1,F1:F2=F2+.015 BG •642 NEXTF1:NEXTT:POKES+6,15 JP ・670 RETURN IM •700 CH=14336:RM=38912:POKE53272,(PEEK(53 272) AND240) OR14 BN •702 POKE56334, PEEK(56334) AND254: POKE1, PE EK(1)AND251 BE •704 FORX=CHTOCH+503:POKEX,PEEK(X+RM):NEX T HI 706 POKE1, PEEK(1)OR4: POKE56334, PEEK(5633 4)OR1 IE 708 FORX=CH+8*128TOCH+8*161STEP8:FORJ=XT OX+7:READA:POKEJ,A:NEXT:NEXT AC 710 FORX=CH+8*163TOCH+8*187STEP8:FORJ=XT OX+7:READA:POKEJ,A:NEXT:NEXT HP •712 FORX=50880T051116:READA:POKEX,A:NEXT ND •714 FORX=49152T049528:READA:POKEX,A:NEXT LP

 •716 FORX=12544T012926:READA:POKEX,A:NEXT NC IM 718 RETURN LG •999 REM CHARACTER DATA ·1000 DATA 255,255,255,255,255,255,255,255,25 NE 5,255,255,255,255,252,240,192,128 ·1002 DATA 255,255,255,63,15,3,0,0,255,25 5,255,255,255,255,255,127 FM ·1004 DATA 252,252,240,192,195,135,143,31 ,254,60,24,0,128,192,224,243 NM ·1006 DATA 0,3,15,63,63,63,15,3,252,254,2 LH 55,255,255,255,254,252 ·1008 DATA 63,15,7,7,7,15,15,31,31,31,31, 31, 31, 14, 0, 128 KE ·1010 DATA 243,243,231,199,135,15,14,12,1 29,128,192,192,192,224,96,0 PN ·1012 DATA 240,0,7,63,255,31,0,0,31,127,2 55,255,255,255,63,15 NK ·1014 DATA 255,255,255,255,252,252,252,248,24 9,128,240,195,7,14,60,240,248 EH ·1016 DATA 0,128,128,0,0,0,0,0,0,0,0,128,64 ,32,56,120,126,15,7,3,1,1,1,1,3 EF •1018 DATA 251,255,255,255,255,255,255,255,25 5,248,224,239,208,224,196,196,196 KC ·1020 DATA 12,51,192,145,145,147,155,191, 28,226,225,225,227,227,230,230 BP ·1022 DATA 127,255,255,255,255,255,255,223,20 7,3,199,255,255,255,255,255,255 AL ·1024 DATA 196,207,207,239,239,255,254,25 KE 4,255,63,63,63,63,63,63,63,31 ·1026 DATA 231,231,247,247,255,255,255,25 JC 5,207,199,195,195,195,131,135,135 ·1028 DATA 254,254,254,254,252,252,252,252 2,31,31,31,31,31,63,95,95 DH ·1030 DATA 255,255,255,255,255,255,253,252,25 2,135,135,135,135,135,135,7,7 ME ·1032 DATA 255,223,207,207,205,141,136,12 8,252,254,251,186,178,144,16,0 FE ·1034 DATA 94,158,12,12,8,0,0,0,224,224,6 4,64,0,1,7,127 IH ·1036 DATA 15,15,31,255,255,255,255,255,1 28,128,128,128,128,131,135,159 KM ·1038 DATA 0,0,1,7,255,255,255,255,1,31,2 55,255,255,255,255,255 GP ·1040 DATA 255,127,63,63,31,31,15,15,255, 254, 252, 252, 248, 248, 240, 240 NC ·1042 DATA 0,0,0,0,0,7,31,255,0,1,3,15,63 ,255,255,255 BH •1044 DATA 63,255,255,255,255,255,255,255,255 ,15,15,7,7,3,3,1,1 JB ·1046 DATA 240,240,224,224,192,192,128,12 8,0,0,0,0,0,0,3,15 BL ·1048 DATA 192,240,252,255,255,255,255,255,25 5,0,0,0,192,240,252,255,255 CD ·1050 DATA 0,0,0,0,0,0,192,224,3,7,15,31, 63,63,31,31 OD

- •1052 DATA 192,224,240,248,252,252,248,24 8,3,7,15,31,25,25,31,15 MD
- ·1054 DATA 192,224,240,248,152,152,248,24

 1056 DATA 96, 192, 192, 96, 48, 24, 12, 6, 255, 1 53, 189, 255, 102, 60, 60, 24 1060 REM INTERRUPT DATA 1062 DATA 169, 255, 45, 0, 198, 240, 16, 169, 0, 141, 0, 198, 162, 21, 189, 0 1064 DATA 197, 157, 0, 198, 202, 208, 247, 162, 1, 169, 1, 141, 80, 197, 173, 80 1066 DATA 197, 45, 0, 197, 240, 3, 76, 243, 198, 232, 232, 14, 80, 197, 208, 238, 76, 49, 234 1068 DATA 169, 0, 29, 0, 197, 208, 3, 76, 97, 199, 169, 128, 61 1070 DATA 0, 197, 240, 48, 254, 0, 198, 208, 40, 222, 255, 207, 76, 144, 199, 80 1072 DATA 197, 45, 16, 208, 208, 12, 173, 16, 20 8, 13, 80, 197, 141, 16, 208, 76 1074 DATA 43, 199, 173, 16, 208, 77, 80, 197, 14 1, 16, 208, 189, 0, 197, 157, 0 1078 DATA 197, 45, 16, 208, 208, 12, 173, 16, 20 8, 13, 80, 197, 141, 16, 208, 76 1078 DATA 197, 45, 16, 208, 208, 12, 173, 16, 20 8, 13, 80, 197, 141, 16, 208, 76 1078 DATA 197, 45, 16, 208, 208, 12, 173, 16, 20 8, 13, 80, 197, 141, 16, 208, 76 1078 DATA 197, 45, 16, 208, 208, 12, 173, 16, 20 8, 13, 80, 197, 141, 16, 208, 76 1078 DATA 197, 45, 16, 208, 208, 12, 173, 16, 20 8, 13, 80, 197, 141, 16, 208, 76 1080 DATA 91, 199, 173, 16, 208, 77, 80, 197, 14 1, 16, 208, 189, 0, 197, 157, 0 1082 DATA 198, 169, 0, 232, 29, 0, 197, 208, 3, 7 	PO PG JJ IG JP ZE JP ZE JP ZA JA JA JA JA
53,189,255,102,60,60,24 1060 REM INTERRUPT DATA 1062 DATA 169,255,45,0,198,240,16,169,0, 141,0,198,162,21,189,0 1064 DATA 197,157,0,198,202,208,247,162, 1,169,1,141,80,197,173,80 1066 DATA 197,45,0,197,240,3,76,243,198, 232,232,14,80,197,208,238,76,49,234 1068 DATA 169,0,29,0,197,208,3,76,97,199 ,169,128,61 1070 DATA 0,197,240,48,254,0,198,208,40, 222,255,207,76,144,199,80 1072 DATA 197,45,16,208,208,12,173,16,20 8,13,80,197,141,16,208,76 1074 DATA 43,199,173,16,208,77,80,197,14 1,16,208,189,0,197,157,0 1078 DATA 197,45,16,208,208,12,173,16,20 8,13,80,197,141,16,208,76 1078 DATA 198,76,97,199,222,0,198,208,40 ,254,255,207,208,29,173,80 1078 DATA 197,45,16,208,208,12,173,16,20 8,13,80,197,141,16,208,76 1078 DATA 197,45,16,208,208,12,173,16,20 8,13,80,197,141,16,208,76 1078 DATA 197,45,16,208,208,12,173,16,20 8,13,80,197,141,16,208,76 1080 DATA 91,199,173,16,208,77,80,197,14 1,16,208,189,0,197,157,0 1082 DATA 198,169,0,232,29,0,197,208,3,7	J IG LE JP CE DA DA HJ DA
 1060 REM INTERRUPT DATA 1062 DATA 169,255,45,0,198,240,16,169,0, 141,0,198,162,21,189,0 1064 DATA 197,157,0,198,202,208,247,162, 1,169,1,141,80,197,173,80 1066 DATA 197,45,0,197,240,3,76,243,198, 232,232,14,80,197,208,238,76,49,234 1068 DATA 169,0,29,0,197,208,3,76,97,199, 169,128,61 1070 DATA 0,197,240,48,254,0,198,208,40, 222,255,207,76,144,199,80 1072 DATA 197,45,16,208,208,12,173,16,20 8,13,80,197,141,16,208,76 1074 DATA 43,199,173,16,208,77,80,197,14 1,16,208,189,0,197,157,0 1078 DATA 197,45,16,208,208,12,173,16,20 8,13,80,197,141,16,208,76 1080 DATA 91,199,173,16,208,77,80,197,14 1,16,208,189,0,197,157,0 1082 DATA 198,169,0,232,29,0,197,208,3,7 	J IG LE JP CE DA DA HJ DA
 1062 DATA 169,255,45,0,198,240,16,169,0, 141,0,198,162,21,189,0 1064 DATA 197,157,0,198,202,208,247,162, 1,169,1,141,80,197,173,80 1066 DATA 197,45,0,197,240,3,76,243,198, 232,232,14,80,197,208,238,76,49,234 1068 DATA 169,0,29,0,197,208,3,76,97,199, 169,128,61 1070 DATA 0,197,240,48,254,0,198,208,40, 222,255,207,76,144,199,80 1072 DATA 197,45,16,208,208,12,173,16,20 8,13,80,197,141,16,208,76 1074 DATA 43,199,173,16,208,77,80,197,14 1,16,208,189,0,197,157,0 1078 DATA 197,45,16,208,208,12,173,16,20 8,13,80,197,141,16,208,76 1078 DATA 197,45,16,208,208,12,173,16,20 8,13,80,197,141,16,208,76 1078 DATA 197,45,16,208,208,12,173,16,20 8,13,80,197,141,16,208,76 1078 DATA 197,45,16,208,208,12,173,16,20 8,13,80,197,141,16,208,76 1080 DATA 91,199,173,16,208,77,80,197,14 1,16,208,189,0,197,157,0 1082 DATA 198,169,0,232,29,0,197,208,3,7 	IG LE JP CE DA DA HJ DA
141,0,198,162,21,189,0 1064 DATA 197,157,0,198,202,208,247,162, 1,169,1,141,80,197,173,80 1066 DATA 197,45,0,197,240,3,76,243,198, 232,232,14,80,197,208,238,76,49,234 1068 DATA 169,0,29,0,197,208,3,76,97,199 ,169,128,61 1070 DATA 0,197,240,48,254,0,198,208,40, 222,255,207,76,144,199,80 1072 DATA 197,45,16,208,208,12,173,16,20 8,13,80,197,141,16,208,76 1074 DATA 43,199,173,16,208,77,80,197,14 1,16,208,189,0,197,157,0 1078 DATA 197,45,16,208,208,12,173,16,20 8,13,80,197,141,16,208,76 1078 DATA 198,76,97,199,222,0,198,208,40 ,254,255,207,208,29,173,80 1078 DATA 197,45,16,208,208,12,173,16,20 8,13,80,197,141,16,208,76 1078 DATA 197,45,16,208,208,12,173,16,20 8,13,80,197,141,16,208,76 1080 DATA 91,199,173,16,208,77,80,197,14 1,16,208,189,0,197,157,0 1082 DATA 198,169,0,232,29,0,197,208,3,7	LE JP CE DA DH HJ
 1064 DATA 197,157,0,198,202,208,247,162, 1,169,1,141,80,197,173,80 1066 DATA 197,45,0,197,240,3,76,243,198, 232,232,14,80,197,208,238,76,49,234 1068 DATA 169,0,29,0,197,208,3,76,97,199, 169,128,61 1070 DATA 0,197,240,48,254,0,198,208,40, 222,255,207,76,144,199,80 1072 DATA 197,45,16,208,208,12,173,16,20 8,13,80,197,141,16,208,76 1074 DATA 43,199,173,16,208,77,80,197,14 1,16,208,189,0,197,157,0 1078 DATA 197,45,16,208,208,12,173,16,20 8,13,80,197,141,16,208,76 1078 DATA 197,45,16,208,208,12,173,16,20 8,13,80,197,141,16,208,76 1078 DATA 197,45,16,208,208,12,173,16,20 8,13,80,197,141,16,208,76 1078 DATA 197,45,16,208,208,12,173,16,20 8,13,80,197,141,16,208,76 1080 DATA 91,199,173,16,208,77,80,197,14 1,16,208,189,0,197,157,0 1082 DATA 198,169,0,232,29,0,197,208,3,7 	LE JP CE DA DH HJ
1,169,1,141,80,197,173,80 1066 DATA 197,45,0,197,240,3,76,243,198, 232,232,14,80,197,208,238,76,49,234 1068 DATA 169,0,29,0,197,208,3,76,97,199 ,169,128,61 1070 DATA 0,197,240,48,254,0,198,208,40, 222,255,207,76,144,199,80 1072 DATA 197,45,16,208,208,12,173,16,20 8,13,80,197,141,16,208,76 1074 DATA 43,199,173,16,208,77,80,197,14 1,16,208,189,0,197,157,0 1076 DATA 198,76,97,199,222,0,198,208,40 ,254,255,207,208,29,173,80 1078 DATA 197,45,16,208,208,12,173,16,20 8,13,80,197,141,16,208,76 1078 DATA 197,45,16,208,208,12,173,16,20 8,13,80,197,141,16,208,76 1080 DATA 91,199,173,16,208,77,80,197,14 1,16,208,189,0,197,157,0 1082 DATA 198,169,0,232,29,0,197,208,3,7	JP CE DA DH HJ
 1066 DATA 197,45,0,197,240,3,76,243,198, 232,232,14,80,197,208,238,76,49,234 1068 DATA 169,0,29,0,197,208,3,76,97,199, 169,128,61 1070 DATA 0,197,240,48,254,0,198,208,40, 222,255,207,76,144,199,80 1072 DATA 197,45,16,208,208,12,173,16,20 8,13,80,197,141,16,208,76 1074 DATA 43,199,173,16,208,77,80,197,14 1,16,208,189,0,197,157,0 1076 DATA 198,76,97,199,222,0,198,208,40 ,254,255,207,208,29,173,80 1078 DATA 197,45,16,208,208,12,173,16,20 8,13,80,197,141,16,208,76 1078 DATA 197,45,16,208,208,12,173,16,20 8,13,80,197,141,16,208,76 1080 DATA 91,199,173,16,208,77,80,197,14 1,16,208,189,0,197,157,0 1082 DATA 198,169,0,232,29,0,197,208,3,7 	CE DA DH HJ DA
 1068 DATA 169,0,29,0,197,208,3,76,97,199,169,128,61 1070 DATA 0,197,240,48,254,0,198,208,40,222,255,207,76,144,199,80 1072 DATA 197,45,16,208,208,12,173,16,20 8,13,80,197,141,16,208,76 1074 DATA 43,199,173,16,208,77,80,197,14 1,16,208,189,0,197,157,0 1076 DATA 198,76,97,199,222,0,198,208,40,254,255,207,208,29,173,80 1078 DATA 197,45,16,208,208,12,173,16,20 8,13,80,197,141,16,208,76 1078 DATA 197,45,16,208,208,12,173,16,20 8,13,80,197,141,16,208,76 1080 DATA 91,199,173,16,208,77,80,197,14 1,16,208,189,0,197,157,0 1082 DATA 198,169,0,232,29,0,197,208,3,7 	CE DA DH HJ DA
,169,128,61 •1070 DATA 0,197,240,48,254,0,198,208,40, 222,255,207,76,144,199,80 •1072 DATA 197,45,16,208,208,12,173,16,20 8,13,80,197,141,16,208,76 •1074 DATA 43,199,173,16,208,77,80,197,14 1,16,208,189,0,197,157,0 •1076 DATA 198,76,97,199,222,0,198,208,40 ,254,255,207,208,29,173,80 •1078 DATA 197,45,16,208,208,12,173,16,20 8,13,80,197,141,16,208,76 •1080 DATA 91,199,173,16,208,77,80,197,14 1,16,208,189,0,197,157,0 •1082 DATA 198,169,0,232,29,0,197,208,3,7	AC HC HJ
 1070 DATA 0,197,240,48,254,0,198,208,40,222,255,207,76,144,199,80 1072 DATA 197,45,16,208,208,12,173,16,208,13,80,197,141,16,208,76 1074 DATA 43,199,173,16,208,77,80,197,141,16,208,189,0,197,157,0 1076 DATA 198,76,97,199,222,0,198,208,40,254,255,207,208,29,173,80 1078 DATA 197,45,16,208,208,12,173,16,208,13,80,197,141,16,208,76 1080 DATA 91,199,173,16,208,77,80,197,1441,16,208,189,0,197,157,0 1082 DATA 198,169,0,232,29,0,197,208,3,7 	AC HC HJ
222,255,207,76,144,199,80 1072 DATA 197,45,16,208,208,12,173,16,20 8,13,80,197,141,16,208,76 1074 DATA 43,199,173,16,208,77,80,197,14 1,16,208,189,0,197,157,0 1076 DATA 198,76,97,199,222,0,198,208,40 ,254,255,207,208,29,173,80 1078 DATA 197,45,16,208,208,12,173,16,20 8,13,80,197,141,16,208,76 1080 DATA 91,199,173,16,208,77,80,197,14 1,16,208,189,0,197,157,0 1082 DATA 198,169,0,232,29,0,197,208,3,7	HC HJ DA
 1072 DATA 197,45,16,208,208,12,173,16,20 8,13,80,197,141,16,208,76 1074 DATA 43,199,173,16,208,77,80,197,14 1,16,208,189,0,197,157,0 1076 DATA 198,76,97,199,222,0,198,208,40 ,254,255,207,208,29,173,80 1078 DATA 197,45,16,208,208,12,173,16,20 8,13,80,197,141,16,208,76 1080 DATA 91,199,173,16,208,77,80,197,14 1,16,208,189,0,197,157,0 1082 DATA 198,169,0,232,29,0,197,208,3,7 	HC HJ DA
8,13,80,197,141,16,208,76 1074 DATA 43,199,173,16,208,77,80,197,14 1,16,208,189,0,197,157,0 1076 DATA 198,76,97,199,222,0,198,208,40 ,254,255,207,208,29,173,80 1078 DATA 197,45,16,208,208,12,173,16,20 8,13,80,197,141,16,208,76 1080 DATA 91,199,173,16,208,77,80,197,14 1,16,208,189,0,197,157,0 1082 DATA 198,169,0,232,29,0,197,208,3,7	HJ DA
•1074 DATA 43,199,173,16,208,77,80,197,14 1,16,208,189,0,197,157,0 H •1076 DATA 198,76,97,199,222,0,198,208,40 ,254,255,207,208,29,173,80 (•1078 DATA 197,45,16,208,208,12,173,16,20 8,13,80,197,141,16,208,76 (•1080 DATA 91,199,173,16,208,77,80,197,14 1,16,208,189,0,197,157,0 (•1082 DATA 198,169,0,232,29,0,197,208,3,7	HJ DA
1,16,208,189,0,197,157,0 H 1076 DATA 198,76,97,199,222,0,198,208,40 ,254,255,207,208,29,173,80 C 1078 DATA 197,45,16,208,208,12,173,16,20 8,13,80,197,141,16,208,76 C 1080 DATA 91,199,173,16,208,77,80,197,14 1,16,208,189,0,197,157,0 C 1082 DATA 198,169,0,232,29,0,197,208,3,7	DA
•1076 DATA 198,76,97,199,222,0,198,208,40 ,254,255,207,208,29,173,80 •1078 DATA 197,45,16,208,208,12,173,16,20 8,13,80,197,141,16,208,76 •1080 DATA 91,199,173,16,208,77,80,197,14 1,16,208,189,0,197,157,0 •1082 DATA 198,169,0,232,29,0,197,208,3,7	
•1078 DATA 197,45,16,208,208,12,173,16,20 8,13,80,197,141,16,208,76 •1080 DATA 91,199,173,16,208,77,80,197,14 1,16,208,189,0,197,157,0 •1082 DATA 198,169,0,232,29,0,197,208,3,7	
8,13,80,197,141,16,208,76 1080 DATA 91,199,173,16,208,77,80,197,14 1,16,208,189,0,197,157,0 1082 DATA 198,169,0,232,29,0,197,208,3,7)H
•1080 DATA 91,199,173,16,208,77,80,197,14 1,16,208,189,0,197,157,0 •1082 DATA 198,169,0,232,29,0,197,208,3,7)H
1,16,208,189,0,197,157,0 ·1082 DATA 198,169,0,232,29,0,197,208,3,7	
·1082 DATA 198,169,0,232,29,0,197,208,3,7	CA
	A
6,140,199,169,128,61,0 E	BP
·1084 DATA 197,240,11,254,0,198,208,20,22	
2,255,207,76,134,199,222,0 H	FH
·1086 DATA 198,208,9,254,255,207,189,0,19	
	DE
·1088 DATA 169,255,221,255,207,240,3,76,4	M
	3M
·1090 DATA 120,169,192,141,20,3,169,198,1 41,21,3,88,96	ED
1600 DEM CODOLL DIE	AE
·1094 DATA 174,114,193,224,3,144,3,76,117	
,192,188,114,193,140,121,193,174 N	IH
·1096 DATA 118,193,232,202,32,30,193,172,	
	M
·1098 DATA 169,32,72,173,33,208,72,76,50,	
192,177,90,72,177,92,72,204	CN
·1100 DATA 116,193,240,20,200,177,90,72,1 77,92,136,145,92,104,145,90,200	K
·1102 DATA 204,116,193,208,238,240,18,136	л.
	H
·1104 DATA 145,90,136,204,115,193,208,238	
,173,119,193,201,0,208,5,104,104 I	С
·1106 DATA 76,111,192,104,145,92,104,145,	
90,236,117,193,208,160,96,172,116 M	H
•1108 DATA 193,200,189,114,193,170,32,30,	
193,173,120,193,201,2,208,19,136 H 1110 DATA 169,32,153,122,193,173,33,208,	M
153,162,193,204,115,193,208,139,240 L	C
·1112 DATA 16,136,177,90,153,122,193,177,	0
92,153,162,193,204,115,193,208,240 N	D
·1114 DATA 236,117,193,240,37,202,32,30,1	
93,172,116,193,200,136,177,90,72 D	H
·1116 DATA 177,92,32,48,193,145,92,104,14	

5,90,32,56,193,204,115,193,208	DG	
·1118 DATA 234,236,117,193,208,221,240,46		
,202,206,118,193,232,32,30,193,172	OE	
•1120 DATA 116,193,200,136,32,48,193,177,		
90,72,177,92,32,56,193,145,92	ME	
•1122 DATA 104,145,90,204,115,193,208,234	DO	
,236,118,193,208,221,238,118,193,232	BG	
•1124 DATA 32,30,193,173,120,193,201,0,24	JH	
0,20,172,115,193,136,200,185,162	JII	
•1126 DATA 193,145,92,185,122,193,145,90, 204,116,193,208,240,96,189,89,193	GH	
•1128 DATA 133,91,24,105,212,133,93,189,6	OII	
4,193,133,90,133,92,96,72,152	KM	
•1130 DATA 24,105,40,168,104,96,72,152,56		
,233,40,168,104,96,0,40,80	EO	
·1132 DATA 120,160,200,240,24,64,104,144,		
184,224,8,48,88,128,168,208,248	CC	
·1134 DATA 32,72,112,152,192,4,4,4,4,4,4,4,		
4,5,5,5,5,5	CO	
·1136 DATA 5,6,6,6,6,6,6,6,7,7,7,7,7,0,2,		
37,0,0,1,1	HA	
•1138 REM SPRITE DATA	MM	
·1140 DATA 0,60,0,0,52,0,0,20,0,0,16,0,0,		
40,0,0,40,64,0,170,128,2,170,0	MD	
·1142 DATA 1,40,0,0,60,0,0,42,128,3,40,12		
8,15,160,192,0,0,240	GI	
•1144 DATA 0,0,0,0,0,0,0,0,0,0,0,0,0,0,0,0,0,0,0,		
0,0,0,0,0,0	AO	
•1146 DATA 0,0,0,0,0,0,0,0,0,0,0,0,0,0,255	~	
,0,0,255,0,1,153,128,1,153,128	CK	
•1148 DATA 1,255,128,1,255,128,0,102,0,0,	CD	
102,28,56,255,240	GB	
•1150 DATA 5,60,16,14,102,0,0,103,128,0,1 93,128,0,192,192,1,128,192,1,128,192	CA	
•1152 DATA 0,0,0,0	GA PK	
•1154 DATA 0,0,0,0,0,0,0,0,0,0,60,0,0,255	IK	
,0,0,255,0,1,153,128,113,153,156	IC	
•1156 DATA 25,255,144,5,255,160,2,102,64,	10	
1,102,128,0,255,0,0,60,0,0,102,0	GA	
·1158 DATA 0,102,0,0,60,0,0,24,0,0,54,0,0	0	
,54,0,0,0,0,0	KF	
·1160 DATA 0,0,0,0,0,0,0,0,0,0,28,0,0,62,		
0,0,54,0,0,62,0,0,8,0,0,12,0,0,12,0	JM	
·1162 DATA 0,8,0,0,8,0,0,10,0,0,14,0,0,10		
,0,0,8,0,0,0,0,0,0,0,0,0,0,0,0,0,0,0,0,	AJ	
•1164 DATA 0	NP	
·1166 DATA 0,127,224,0,255,240,1,255,248,		
3,255,252,3,24,252	CP	
·1168 DATA 3,24,252,3,24,248,3,255,240,3,		
	LI	
·1170 DATA 0,92,192,0,254,192,0,252,192,1		
,249,192,0,3,192	LB	
·1172 DATA 0,175,0,1,254,0,1,252,0,3,248,		
	IF	
·1174 DATA 0,0,0,0,0,0,0,0,0,0,0,0,0,0,0,0,0,0,0,		
	FH	
•1176 DATA 52,174,172,52,174,172,61,174,1	DD	
75,61,174,175	FE	
	A CONTRACTOR OF THE OWNER OF THE	

•1178 DATA 0,0,0,0,0,0,0,0,0,0,0,0,0,0,0,0,0,0,0,	•3 OP •3
NEBERGALL RUN	•3
FROM PAGE 68	•3 K
	• 3
•100 SOUND1,5000 , 500,0,1000 ,100 ,0,20 48	
•110 PRINT"[CLEAR]":COLORO,1:COLOR1,3:COL	DN E
OR4,15:FORY=1TO12:CHAR1,14,13,"[RED]ALER	•4
T[3"."]ALERT",1:FORT=1T0163 :NEXTT	AB •4
•120 CHAR0, 14, 13, "[13" "]", 0: FORT=1T0165:	•4
NEXTT:NEXTY •130 PRINT"[CLEAR]":PRINT"[6"[DOWN]"]":G\$	BL •4
="COMMANDER":GOSUB1650	KE •4
•140 FORX=1T0500:NEXTX	BC E
•150 PRINT: PRINT: PRINT:G\$="THE FORCES OF	T
THE BLACK NEBULA": GOSUB1650	LM "
•160 PRINT:G\$="HAVE BROKEN THROUGH THE PL	•4
ANETARY":GOSUB1650 •170 PRINT:G\$="DEFENSE LINES AND ARE ATTA	JK •48
CKING": GOSUB1650	NO 48
•180 PRINT:PRINT:G\$="THE PLANET [c 6]NEBE	•50
RGALL":GOSUB1650:GOSUB1690	IJ •5
•190 PRINT"[CLEAR]"	HH • 5:
•200 PRINT: PRINT: PRINT: G\$="[RED]WE HAVE G	•5:
ATHERED THE WEAPONS":GOSUB1650 •210 PRINT:G\$="AND SUPPLIES THAT THEY NEE	GM • 54
D TO": GOSUB1650	CD • 50
•220 PRINT:G\$="SURVIVE THE ATTACK.":GOSUB	•5
1650	BP • 58
•230 PRINT:G\$="WE HAVE ARMED A SUPPLY SHI	•59
P WITH THE": GOSUB1650	AK • 60
•240 PRINT:G\$="NEW STELLAR LASER MARK-IV. ":GOSUB1650	IO •6
•250 PRINT:PRINT:PRINT:G\$="ENEMY TROOP SH	S
IPS ARE PATROLING": GOSUB1650	FN •6
·260 PRINT:G\$="THE STELLAR SUPPLY LANES."	•6
:GOSUB1650	LE 2
•270 PRINT: PRINT: PRINT: G\$="WE HAVE ONLY O	•6. BF 3
NE LASER.":GOSUB1650 •280 PRINT:G\$="YOU WILL HAVE TO DESTROY A	•6
S MANY": GOSUB1650	PI 1
•290 PRINT:G\$="OF THE TROOP SHIPS AS POSS	•6
IBLE, TO":GOSUB1650	IL •6
•300 PRINT:G\$="ENSURE THE SURVIVAL OF THE	•6
UNARMED": GOSUB1650 •310 PRINT: G\$="SUPPLY SHIPS THAT WILL FOL	GI •7
LOW YOU.":GOSUB1650	DA •7
· 320 GOSUB1690: PRINT"[CLEAR]"	CL •7
·330 PRINT: PRINT: G\$="MISSING A TARGET WIL	•7
L CAUSE AN": GOSUB 1650	CH • 7
•340 PRINT:G\$="IMBALANCE IN YOUR LASER TH	•7
AT COULD":GOSUB1650	HK • 7

	<pre>•350 PRINT:G\$="DESTROY YOU!":GOSUB1650</pre>	DB
OP		
	"]":GOSUB1650	EG
	•370 FORX=1T0500:NEXTX	BC
	•380 PRINT:PRINT:PRINT:PRINT:G\$="GOOD LUC	
	K [3"!"]":GOSUB1650	IN
	•390 FORX=1T02000:NEXTX:PRINT"[CLEAR]"	MI
DM	•400 PRINT"[CLEAR][c 7][5"[DOWN]"]PLEASE	0.0
DN	ENTER EXPERIENCE LEVEL (1-9)";	GB
	•405 GETKBD\$:IFKBD\$<>""THEN405	IJ
AB	•410 GETKEY LV\$	GE
AD	•420 IF LV\$<"1"ORLV\$>"9"THEN400 •430 LV=(ASC(LV\$)-48)	FF
BL	•440 $M1=19-LV:H1=11+LV:G1=1450-LV*50$	LD
ЪБ	•450 PRINT" ";LV\$:SLEEP2	DF
KE	•460 PRINT: PRINT: PRINT'THANK YOU, COMMAND	IG
BC	ER[3"."]":PRINT"PLEASE HIT YOUR FIRE BUT	
DC	TON TO LAUNCH": PRINT"AGAIN, GOOD LUCK [3	
LM	"i"]"	GM
	•470 IF (JOY(2) AND 128) <>128THEN470	LE
JK	•480 FAST	CF
	•490 SOUND1,5000 , 500,0,1000 ,100 ,0,20	OI
NO	48	DN
	•500 COLOR0,1	HJ
IJ	•510 SPRCOLOR2,3	JK
HH	•520 GRAPHIC1,1	GP
	•530 COLLISION1,1310	DF
GM	•540 FORI=1T08	JD
	•550 FORX=0T066	NC
CD	•560 READA	MK
	•570 B\$=B\$+CHR\$(A)	IB
BP	•580 NEXTX	NK
	•590 SPRSAVB\$,I	PG
AK	•600 B\$=""	FO
то	•610 NEXTI	MN
IO	•620 SPRSAV8, W\$: SPRSAV7, Y\$: SPRSAV6, Z\$: SPR	GF
UN	SAV2, D\$: SPRSAV3, E\$: SPRSAV4, F\$	
FN	<pre>•63() DI=1:GOTO67() •64() SPRSAVD\$,2:SPRSAVD\$,3:SPRSAVD\$,4:DI=</pre>	MG
LE	2:RETURN	LA
	•650 SPRSAVE\$,2:SPRSAVE\$,3:SPRSAVE\$,4:DI=	
BF	3: RETURN	MI
DI	·660 SPRSAVF\$,2:SPRSAVF\$,3:SPRSAVF\$,4:DI=	
PI	1:RETURN	IN
	•670 COLOR0, 1:COLOR1, 7:COLOR4, 1:COLOR5, 7	KN
IL	•680 SPRITE2,1,6,0,0,0,1	GP
	•690 MOVSPR2, 300, 164	KA
GI	•700 MOVSPR2,270#1	EE
	•710 SPRITE3,1,7,0,0,0,1	IJ
DA	•720 MOVSPR3,200,100	MM
CL	•730 MOVSPR3,290#3	EJ
	•740 SPRITE5,1,16,0,0,0,0	MM
CH	•750 MOVSPR5,200,100	LC
	•760 MOVSPR5,60#5	CN
HK	•770 SPRITE4,1,8,0,0,0,1	GL

•780 MOVSPR4,200,75 HN 1330 IFB=0THENRETURN OM KG •790 MOVSPR4.315#4 FN •1340 SPRITE8.0 •1350 IFB=144THENE=5:S=500:GOT01400 PN •800 SPRITE1,1,6,0,0,0,0 HF •810 MOVSPR1, 172, 140 •1360 IFB=136THENE=4:S=150:GOT01400 DG NI •820 FORS=1T030 LF •1370 IFB=132THENE=3:S=100:GOT01400 KM •830 CHAR1, INT(RND(1)*40), INT(RND(1)*25), •1380 IFB=130THENE=2:S=50:GOT01400 IN 11 11 JH •1390 RETURN IM •840 NEXTS NH •1400 MOVSPRE.0#0 AI ·1410 SOUND2, 1000, 90, 1, 10, 10, 3, 0 IK ·850 SLOW CE •860 GOSUB1480 GC •1420 SPRITE E.0.3.0.0.0.0 IH •870 DO WHILE CN<150 MH 1430 SCNCLR0:GRAPHIC0:FORF=1T08:COLOR0,3 PD :SPRITEE, 1, 8: FORTM=1TO25:NEXTTM:COLOR0, 8 •880 ON DI GOSUB 640,650,660 •890 CN=CN+1 LM :SPRITEE,1,3:FORTM=1TO25:NEXTTM:NEXTF:CO OK ·900 J=0 DH LORO, 1: GRAPHIC1: SPRITEE, O •910 J=JOY(2):CS=4 AP •1440 MOVSPRE, 344, 150 NC •920 IF(JAND128)=128THENJ=J-128:MC=MC+1:G •1450 SC=SC+S:GOSUB1480:MC=MC-1:HT=HT+1 DA OSUB1150:SPRITE1,1:GOSUB1050 FG •1460 SPRITE1,1,6,0,0,0,0 HF •930 IFMC=M1THENGOT01490 GO •1470 POKE58, 5: POKE57, 20: RETURN BE ・940 IFHT=H1THENGOTO1530 FG •1480 CHAR1,0,0,"SCORE:"+STR\$(SC)+" ",1:R LK •950 IFGN>G1THENGOTO1600 EL. ETURN •960 IFJ=0THENCS=0 OA ·1490 POKE53269, 0: GRAPHICO, 1: COLLISION1:G ·970 J=J-1 \$="[RED]OOPS..ONE MISS TOO MANY..YOU DIE CA D": PRINT: PRINT: PRINT: GOSUB1650 •980 A=J*45:MOVSPR1,A#CS PJ OP •1500 PRINT:PRINT:PRINT:G\$="[GREEN]G A M •990 X1=RSPPOS(1,0):Y1=RSPPOS(1,1) BM E O V E R":GOSUB1650 PK •1000 IFX1>400THENMOVSPR1,344,Y1:GOT0980 CA •1010 IFX1>344THENMOVSPR1, X1-344, Y1 PE •1510 PRINT:PRINT:G\$=STR\$(SC)+" - ENEMY T ·1020 LOOP ROOPS DESTROYED": GOSUB1650 GG 00 ·1030 GOSUB 1050 FJ •1520 PRINT:PRINT:PRINT:G\$="[BLUE]HIT ANY •1040 GN=GN+CN:CN=0:GOT0870 EM KEY TO PLAY AGAIN": GOSUB1650: GETKEYA\$: C 1050 MOVSPR5, INT(RND(1)*360)#4 DF LR:RUN400 DP ・1060 MOVSPR2, INT(RND(1)*360)#3 BL 1530 POKE53269.0:GRAPHICO.1:COLLISION1:G 1070 MOVSPR3, INT(RND(1)*360)#2 \$="[RED]CONGRATULATIONS COMMANDER !!":GO FN SUB1650 •1080 MOVSPR4, INT(RND(1)*360)#3 HF HA ·1540 PRINT: PRINT: G\$="YOU HAVE ENSURED TH ·1090 SPRITE1,1,6,0,0,0,0 HF ·1100 SPRITE2,1,6,0,0,0,1 E SAFTY OF": GOSUB1650 GP LK •1110 SPRITE3,1,7,0,0,0,1 IJ ·1550 PRINT:G\$="THE OTHER SUPPLY SHIPS AN D HAVE": GOSUB1650 ·1120 SPRITE5,1,13,0,0,0,0 LD NL ·1560 PRINT:G\$="GIVEN THE PEOPLE OF NEBER •1130 SPRITE4,1,8,0,0,0,1 GL GALL A":GOSUB1650 •1140 RETURN HM IM •1150 X1=RSPPOS(1,0):Y1=RSPPOS(1,1) BM •1570 PRINT:PRINT:G\$="[WHITE]FIGHTING CHA NCE": GOSUB1650 DC •1160 FX=X1-12:IFFX<0THENFX=512+FX CH 1170 FY=Y1-40:IFFY<0THENFY=256+FY EG •1580 PRINT:PRINT:G\$=STR\$(SC)+"[GREEN] ENEMY TROOPS DESTROYED": GOSUB1650 ·1180 Y=250:X=172 MM JJ ·1190 SOUND 1,7800,15,0,1000,300,2,600 •1590 PRINT: PRINT: PRINT: G\$="[BLUE]HIT ANY JD ·1200 DRAW1, X, YTOFX, FY KEY TO PLAY AGAIN": GOSUB1650: GETKEYA\$: C EB ·1210 DRAWO, X, YTOFX, FY DE LR:RUN400 DP •1220 MOVSPR8, X1, Y1 LI •1600 POKE53269,0:GRAPHICO,1:COLLISION1:G •1230 SPRITE1,0 JH \$="[RED]TOO MANY DRONES GOT THROUGH":GOS •1240 SPRITE8,1,9,0,0,0,1 UB1650 LO IM ·1250 SOUND 1,3800,20,1,1000,200,3,600 KC •1610 PRINT:PRINT:G\$="MISSION ABORTED":GO •1260 SPRITE8,1,3,0,0,0,0:FORR=1T010:NEXT SUB1650 MI R KP •1620 PRINT:PRINT:PRINT:G\$="[GREEN]G A M ·1270 SPRSAVY\$,8:FORR=1T010:NEXTR PN E O V E R":GOSUB1650 PK •1280 SPRSAVZ\$,8 PP •1630 PRINT:PRINT:G\$=STR\$(SC)+" - ENEMY T •1290 FORR=1T050:NEXTR ML. ROOPS DESTROYED": GOSUB1650 GG ·1300 SPRITE8, 0: SPRSAVW\$, 8: RETURN KA •1640 PRINT:PRINT:PRINT:G\$="[BLUE]HIT ANY 1310 IFBUMP(1)=0THENRETURN PC KEY TO PLAY AGAIN":GOSUB1650:GETKEYA\$:C •1320 B=PEEK(53278) CE LR:RUN400 DP

	-	1 0 1 0 3 3 9	
•1650 G=LEN(G\$):IFG/2<>INT(G/2)THENG\$=" "		·1930 DATA 0,0,0,0,0,0,0,0,0,0,0,0,0,0,0,0,0,0,0,	
	LP	0,0,0,0,0	DH
<pre>•1660 FORP=1TOG/2:PRINTTAB(21-P);LEFT\$(G\$</pre>		·1940 DATA 0,0,0,0,3,0,0,12,192,0,13,192,	
Di provent (ot p) prevent/free 11	BN	0,15,0,0,3,192,0,0,0	LN
	II	·1950 DATA 0,0,0,0,0,0,0,0,0,0,0,0,0,0,0,0,0,0,0,	
	KA	0,0,0,0,0,0,23,0,20,0	AH
a dia a second a se	LA	.,,,,,,,,,,,,,,,,,,,,,,,,,,,,,,,,,,,,,,	AII
•1700 CHAR 1,0,24,CHR\$(158)+" ADDITIONAL			
TEXT FOLLOWS, HIT ANY KEY "+CHR\$(157)+C		WARRANIT	
	PH	WORDCOUNT	
	IM	FROM PAGE 30	
·1720 DATA 0,24,0,0,24,0,0,24,0,192,24,3,			
	KI	•5 PRINT"[CLEAR]":IFDS\$=""THEN15:REM WORD	
·1730 DATA 8,129,16,8,129,16,8,129,16,8,1		COUNT - BERT HALVERSON	KG
	PE	•10 FAST:TRAP190:WINDOW0,0,79,24:TRAP210	IG
·1740 DATA 192,24,3,0,24,0,0,24,0,0,24,0,		•15 GOSUB95	AG
	KG	•20 GET#2,C\$:IFSTTHEN80	BG
·1750 DATA 0,0,0,0,0,0,0,0,0,0,0,0,0,0,0,0,0,0,0,		•25 L=ASC(C\$)	IB
	FF	· 30 IFL <dthen20< td=""><td>OI</td></dthen20<>	OI
·1760 DATA 5,85,80,255,255,255,40,162,138		•35 IFL>57THENIFL<65THEN20	IN
,40,162,138,255,255,255,5,85,80,2,170,12		•40 IFL>UTHEN20	PP
8	LP	•45 GET#2,C\$:IFSTTHENW=W+N:GOTO80	BK
·1770 DATA 0,255,0,0,0,0,0,0,0,0,0,0,0,0,0,0,0,0,0,		•50 GETI\$:IFI\$THENPRINTW:GOSUB200:PRINT"	
	NC	UP][UP]":REM COUNT DEMAND	KE
·1780 DATA 0,0,0,0,0,0,0,0,0,0,20,0,0,0		•55 L=ASC(C\$)	IB
,0,255,0,2,170,128	GM	・60 IFL=39THEN45:REM*APOSTROPHE=A CHARACT	
·1790 DATA 5,85,80,255,255,255,138,40,162		ER	DH
,138,40,162,255,255,255,5,85,80,2,170,12		・65 IFL <dthenw=w+n:goto20< td=""><td>00</td></dthenw=w+n:goto20<>	00
8			DB
·1800 DATA 0,255,0,0,0,0,0,20,0,0,0,0,0			PP
	AB	•80 PRINT"[10" "][UP][UP]"R\$TAB(13)"[RVSO	
•1810 DATA 0,0,0,0,0,0,0,0,0,0,0,0,0,0,0,0,0,0,0,		N][c O] FINISHED [c O]"	PJ
	FF	•85 PRINTTAB(13)"[DOWN]WORDS ="W:CLOSE2:C	
•1820 DATA 5,85,80,255,255,255,162,138,40			HC
,162,138,40,255,255,255,5,85,80,2,170,12			IC
	DF	•95 C\$="":L=0:D=0:U=0:N=1:X=0:E=0:R\$=	
•1830 DATA 0,255,0,0,0,0,0,0,0,0,0,0,0,0,0,0,0,0,0,			NG
	NC	•100 PRINTTAB(13)"[RVSON][c U] WORDCOUNT	
•1840 DATA 0,0,0,2,1,0,1,2,0,0,132,0,0,72			IJ
			PN
•1850 DATA 32,252,16,17,254,32,11,135,64,			BP
7,255,128,6,170,128,11,255,64,17,134,32	MJ	•115 OPEN1,8,15:OPEN2,8,2,"0:"+FL\$+",SEQ, R"	OU
•1860 DATA 32,252,16,64,120,8,0,48,0,0,72	TO		OH
······································		<pre>•120 INPUT#1,E,E\$:IFE=OTHEN135 •125 PRINT"[CLEAR][DOWN][DOWN]ERROR"E"</pre>	PE
·1870 DATA 0,0,0,0,0,0,0,0,0,0,0,0,0,0,0,0,0,0,0,		Und or come or come comercial management	ED
	BM		FD
•1880 DATA 0,207,16,3,51,192,0,12,240,0,1 15,192,0,207,48,0,243,48,0,15,208		·135 PRINT"COUNT NUMBERS AS WORDS? Y "::I	IC
	гп	sense and for the for an and the sense is	04
•1890 DATA 0,17,192,0,15,0,0,0,0,0,0,0,0,0,0,0,0,0,0,0,0,0,	NJ	•140 IFYN\$<>"Y"ANDYN\$<>"N"THENPRINT"[UP][OA
•1900 DATA 0,0,0,0,0,0,0,0,0,0,0,0,0,0,0,0,0,0,0,	140	Im 111 compton	NO
	DH	a dia managemente de la distance de	NL
•1910 DATA 0,15,0,0,49,64,0,12,192,0,55,6		•150 D=48:U=218:REM*A-9. COUNTS NUMBERS T	пЪ
	AL	22	MG
•1920 DATA 0,1,0,0,0,0,0,0,0,0,0,0,0,0,0,0,0,0			CK
		·160 D=65:U=218:REM*A-Z. WILL COUNT LETTE	Un
96 AHOY!			
70 ANOI:			

RS ONLY.	HA	·240 CLOSE 1:PRINT:PRINT"HIT A KEY TO RET	
·165 PRINT"[DOWN]PRESS ANY PRINTABLE KEY		URN TO MENU"	ME
FOR COUNT"R\$"RUN/STOP KEY EXITS PROGRAM"	LF	•250 GET Q\$:IFQ\$=""THEN 250	JK
.170 PRINT" [DOWN] [DOWN] COUNTING [3"."] [DOW		•260 RETURN	IM
N][DOWN]":GOSUB200	OM	•300 REM BACKUP FILE	HC
•175 RETURN	IM	•310 GOSUB 2000	FL
•180 :	DI	•320 OPEN 15,8,15,"C:"+NF\$+"="+SF\$	LA
·185 REM SUBROUTINES	PJ	•330 CLOSE 15:RETURN	NA
·190 S=40:PRINT"[UP][RVSON]* SCREEN BLANK		•400 REM VALIDATE DISK	AM
S FOR CERTAIN OPERATIONS *[DOWN]"	HF	•410 WINDOW 1,20,39,24:SCNCLR	EG
·195 SLOW: RESUMENEXT	LM	.420 PRINT "WARNING: OPEN FILES WILL BE DE	
•200 IFSTHENSLOW:SLEEP1:FAST	JI	LETED."	NK
•205 RETURN:REM 40-COL FAST SCREEN?	NI	·430 PRINT"HIT Y TO VALIDATE.": INPUT"CONT	
•210 PRINTERR\$(ER)" IN LINE"EL:CLOSE2:CLO		INUE";Q\$	OI
SE1:PRINTCHR\$(7);:SLOW:END	BL	•440 IF Q\$<>"Y" THEN RETURN	FG
	DL	•450 OPEN 1,8,15,"VO"	LH
	OL	•460 CLOSE 1:RETURN	JG
MODE)	OL	·500 REM ERASE FILE	CF
WHATIC IID BACO		•510 WINDOW 1,20,39,24:SCNCLR	EG
WHAT'S UP, DOS?		•520 INPUT "WHAT FILES TO DELETE"; FI\$	CO
FROM PAGE 73		•530 INPUT"DO YOU WISH TO CONTINUE";X\$	JJ
		•540 IF X\$<>"Y"THEN RETURN	EP
CADET'S C-128	DOS	•550 SCRATCH""+FI\$	IA
·1 SCNCLR	OK	•560 RETURN	IM
	NK	•600 REM DISPLAY ERROR STATUS	HE
•2 WINDOW 1,0,39,16	OK		EG
·3 SCNCLR		•610 WINDOW 1,20,39,24:SCNCLR	AM
•4 PRINT"[37"*"]"	KG	•620 OPEN 15,8,15	CN
•5 PRINT"*[35" "]*"	IN	•630 INPUT#15, A\$, B\$, C\$, D\$	
•6 PRINT"*[9" "]CADET'S C-128 DOS[9" "]*		•640 PRINT"ERROR STATUS: [SS][SS]"B\$:PRINT	PA
•7 PRINT"*[35" "]*"	IN	"ERROR NUMBER: [SS][SS]"A\$	
•8 PRINT"[37"*"]":PRINT	HM	•670 CLOSE 15:RETURN	NA
•10 PRINTTAB(3);"A", TAB(4)"ACCESS DIRECT		•700 REM FORMAT DISK	KC
RY"	EG	•710 WINDOW 1,20,39,24:SCNCLR	EG
•20 PRINTTAB(3);"B", TAB(4)"BACKUP FILES"	BJ	•720 PRINT"INSERT DISK TO FORMAT"	HL
•30 PRINTTAB(3);"C", TAB(4)"CONSOLIDATE F		•730 PRINT"ENTER DISK NAME": INPUT DISK\$	AJ
LES"	PI	•740 PRINT"ENTER EXTENDER NAME": INPUT ID\$	
•40 PRINTTAB(3); "D", TAB(4) "DELETE FILES"	AA	•750 OPEN15,8,15,"NO:"+DISK\$+","+ID\$:CLOS	
•50 PRINTTAB(3); "E", TAB(4) "EXIT TO BASIC	DI	E15	NK
•60 PRINTTAB(3);"F", TAB(4)"FORMAT DISK"	FA	•760 RETURN	IM
•70 PRINTTAB(3);"G", TAB(4)"GIVE FILE A N		•800 REM GIVE FILE NEW NAME	CA
W NAME"	ED	•810 GOSUB 2000	FL
•85 WINDOW 1,16,39,18	AP	•820 OPEN 15,8,15,"R:"+NF\$+"="+SF\$	PL
•90 PRINT"ENTER LETTER SIGNIFYING YOUR C		•830 CLOSE 15:RETURN	NA
OICE"	DM	·1000 REM RETURN TO BASIC	HO
•99 INPUT"WHAT IS YOUR REQUEST";X\$	PD	•1010 WINDOW 0,0,39,24:SCNCLR	OD
•110 IF X\$="A" THEN GOSUB 200	AP	·1020 PRINT "TO ERASE WEDGE FROM MEMORY T	
·120 IF X\$="B" THEN GOSUB 300	BN	YPE NEW."	AO
•130 IF X\$="C" THEN GOSUB 400	BD	·1030 PRINT"TO RETURN TO PROGRAM TYPE RUN	
・140 IF X\$="D" THEN GOSUB 500	BB	"	AC
•150 IF X\$="F" THEN GOSUB 700	BF	•1099 END	IC
•160 IF X\$="G" THEN GOSUB 800	BL	·2000 REM INPUT ROUTINE	EB
•190 IF X\$="E" THEN GOSUB 1000	ED	•2010 WINDOW 1,20,39,24:SCNCLR	EG
・198 GOSUB 600	CG	•2020 INPUT"WHAT SOURCE FILE";SF\$	EJ
•199 GOTO 2	LP	·2030 PRINT: INPUT "WHAT IS NEW FILE NAME"	
·200 REM ACCESS DIRECTORY	BD	;NF\$	CA
•210 WINDOW 0,0,39,24:SCNCLR	OD	•2040 SCNCLR	OK
•220 WINDOW 5,3,39,24	AK	•2050 RETURN	IM
•230 DIRECTORY	OM		

CADET'S C-64 DOS

•1 PRINT"[CLEAR]"	HH
•2 PRINT"[37"*"]"	KG
•3 PRINT"*[35" "]*"	IN
•4 PRINT"*[10" "]CADET'S C-64 DOS[9" "]*"	KI
•5 PRINT"*[35" "]*"	IN
•6 PRINT"[37"*"]":PRINT	HM
•10 PRINTTAB(3); "A", TAB(4) "ACCESS DIRECTO	
RY"	EG
•20 PRINTTAB(3);"B",TAB(4)"BACKUP FILES"	BJ
•30 PRINTTAB(3); "C", TAB(4) "CONSOLIDATE FI	
LES"	PI
 •40 PRINTTAB(3); "D", TAB(4) "DELETE FILES" •50 PRINTTAB(3); "E", TAB(4) "ERROR STATUS" •60 PRINTTAB(3); "F", TAB(4) "FORMAT DISK" 	AA
•50 PRINTTAB(3);"E", TAB(4)"ERROR STATUS"	JH
•60 PRINTTAB(3);"F", TAB(4)"FORMAT DISK"	FA
• / PRINTTAB(3); "G", TAB(4) "GIVE FILE A NE	
W NAME"	ED
•80 PRINTTAB(3);"X", TAB(4)"EXIT TO BASIC"	
:PRINT	KN
•90 PRINT"ENTER LETTER SIGNIFYING YOUR CH	
OICE"	DM
•99 INPUT"WHAT IS YOUR REQUEST";X\$	PD
·100 PRINT"[CLEAR]"	HH
•110 IF X\$="A" THEN GOSUB 200	AP
•120 IF X\$="B" THEN GOSUB 300	BN
•130 IF X\$="C" THEN GOSUB 400	BD
・140 IF X\$="D" THEN GOSUB 500	BB
•150 IF X\$="E" THEN GOSUB 600	AH
・155 IF X\$="F" THEN GOSUB 700	BF
•160 IF X\$="G" THEN GOSUB 800	BL
•190 IF X\$="X" THEN GOSUB 1000	EO
•199 GOTO 1	LM
· 200 REM ACCESS DIRECTORY	BD
•252 OPEN 1,8,0,"\$"	CG
•253 GET#1,A\$,B\$	AK
•254 GET#1,A\$,B\$	AK
•255 GET#1,A\$,B\$	AK
•258 C=0:IF A\$<>""THEN C=ASC(A\$)	EO
•260 IF B\$<>""THEN C=C+ASC(B\$)*256	AA
•262 PRINT MID\$(STR\$(C),2);TAB(3);	MC
•264 GET#1,B\$:IF ST<>0 THEN 282	OE
•266 IF B\$<> CHR\$(34) THEN 264	BF
•268 GET #1,B\$:IF B\$<> CHR\$(34) THEN PRIN	
T TAB(8);B\$;:GOTO 268	DB
•270 GET #1,B\$:IF B\$=CHR\$(32) THEN 270	DE
•272 PRINT TAB(28);:C\$=""	LM
•274 C\$=C\$+B\$:GET #1,B\$:IF B\$<>"" THEN 27	
4	KF
•276 PRINT LEFT\$(C\$,3)	IP
•280 IF ST=0 THEN254	FE
•282 PRINT " BLOCKS FREE "	CH
•284 CLOSE 1:PRINT:PRINT"HIT A KEY TO RET	
URN TO MENU"	ME

•290 GET X\$:IFX\$=""THEN 290	JE
•295 RETURN	IM
· 300 REM BACKUP FILE	HC
•310 GOSUB 2000	FL
•320 OPEN 15,8,15,"C:"+NF\$+"="+SF\$	LA
· 330 CLOSE 15:RETURN	NA
•400 REM VALIDATE DISK	AM
•410 PRINT "WARNING: OPEN FILES WILL BE DE LETED."	NIZ
•420 PRINT"HIT Y TO VALIDATE.":INPUT"CONT	NK
INUE";Q\$	OI
•430 IF Q\$<>"Y" THEN RETURN	FG
•440 OPEN 1,8,15,"VO"	LH
•450 CLOSE 1:RETURN	JG
•500 REM ERASE FILE	CF
•510 INPUT "WHAT FILES TO DELETE";FI\$	CO
•520 INPUT"DO YOU WISH TO CONTINUE";X\$	JJ
•530 IF X\$<>"Y"THEN RETURN	EP
•540 OPEN 15,8,15,"S0:"+FI\$	IN
•550 CLOSE 15:RETURN	NA
•600 REM DISPLAY ERROR STATUS	HE
•610 OPEN 15,8,15	AM
•620 INPUT#15, A\$, B\$, C\$, D\$	CN
•630 PRINT "ERROR STATUS:[SS][SS]"B\$:PRIN	
T:PRINT "ERROR NUMBER:[SS][SS]"A\$	CK
·640 PRINT: PRINT"HIT A KEY TO RETURN TO M	
ENU"	EP
•650 GET X\$:IF X\$=""THEN 650	JM
•660 CLOSE 15:RETURN	NA
•700 REM FORMAT DISK	KC
•710 PRINT "INSERT DISK TO FORMAT"	HL
•720 PRINT "ENTER DISK NAME": INPUT DISK\$ •730 PRINT: PRINT "ENTER EXTENDER NAME": IN	AJ
PUT ID\$	FM
•740 PRINT"PUT DISK TO BE ERASED IN DRIVE	PPI
":PRINT"PRESS Y TO CONTINUE. ";	KP
•750 INPUT"CONTINUE";Q\$:IF Q\$<>"Y" THEN R	R1
ETURN	FK
•760 OPEN 15,8,15,"NO:"+DISK\$+","+ID\$	LA
•770 CLOSE 15:RETURN	NA
•800 REM GIVE FILE NEW NAME	CA
•810 GOSUB 2000	FL
•820 OPEN 15,8,15,"R:"+NF\$+"="+SF\$	PL
•830 CLOSE 15:RETURN	NA
· 1000 REM RETURN TO BASIC	HO
·1010 PRINT "TO ERASE WEDGE FROM MEMORY T	
YPE NEW."	AO
·1020 PRINT"TO RETURN TO PROGRAM TYPE RUN	
"	AC
•1099 END	IC
·2000 REM INPUT ROUTINE	EB
•2010 INPUT"WHAT SOURCE FILE";SF\$	EJ
·2020 PRINT: INPUT "WHAT IS NEW FILE NAME"	0.
;NF\$	CA
•2030 RETURN	IM

COMMODARES FROM PAGE 77

SOUND CHALLENGE

•1 REM COMMODARES PROBLEM #27-2:	KI
•2 REM SOUND CHALLENGE	IA
•5 REM	JD
•6 GOTO 200	
	BO
•9 REM - "FROGGY" BY WILL LUDWIGSEN	FJ
•10 D=16:A=54272:POKE A+24,15:POKE A+6,0	HF
•11 POKE A+1,100:POKE A+5,2	PG
·12 IF(PEEK(162)AND D)=D THEN POKE A+4,33	EI
•13 POKE A+4,0:GOSUB 290 :GOTO 12	KD
•18 REM	JD
	GD
•20 FOR I=0 TO 15:POKE 54272+I,0:NEXT	LL
•21 PRINT"[CLEAR]PRESS KEYS; PRESS [RETUR	
N] TO END	GD
•22 GET A\$:IF A\$="" THEN 22	KB
•23 IF A\$=CHR\$(13) THEN 200	LL
•24 POKE 54296,15:POKE 54296,0	HP
•25 PRINT A\$; : GOTO 22	OJ
· 28 REM	JD
•29 REM - "WAVES" BY ERNEST BARKMAN	FP
•30 S=54272:Y=INT(RND(1)*3)+1:IF Y=1 THEN	
X=131	LC
·31 POKE S,X:POKE S+1,X:POKE S+24,X	HA
•32 IF Y=2 THEN X=133	HH
•33 IF Y=3 THEN X=135	JA
•34 POKE S+6,X-1:POKE S+4,X:Q=INT(RND(1)*	JA
	т
600)+500	IA
·35 FOR Z=1 TO Q:NEXT:GOSUB 290 :GOTO 30	BK
•38 REM	JD
·39 REM - "GALLOP" BY BOB SNADER	IJ
•40 S=54296:FOR T=0 TO 10:FOR J=5 TO 15 S	
TEP 5:POKE S, J:POKE S,O	PJ
•41 FOR D=0 TO 60:NEXT:NEXT:FOR D=0 TO 10	
O:NEXT:NEXT	IL
•42 GOSUB 290 : GOTO 40	NA
•48 REM	
	JD
·49 REM - "SCANNER" BY BOB SNADER	KB
•50 A\$="AHOY! COMMODARES":FOR T=1 TO 16	NK
•51 PRINT MID\$(A\$,T,1);CHR\$(18);CHR\$(32);	
CHR\$(146);CHR\$(157);	KI
•52 POKE 54296,15:POKE 54296,0	HP
	MM
	HM
•58 REM	JD
•59 REM - "BUZZER" BY BOB SNADER	
	CC
•60 FOR T=0 TO 20 : POKE 54296,15:POKE 54	
296,0:NEXT:FOR P=1 TO 500:NEXT	DK
	NG
	JD
•69 REM - "AIR FLEET" BY JIM SPEERS	DF
•70 S=54272:RESTORE:FOR I=0 TO 24:READ 0:	

POKE I+S,Q:NEXT I IB •71 DATA 142,6,0,0,33,15,255,125,6,0,0,33 ,15,255,88,3,0,0,33,15,255,0,0,240,15 ID •72 FOR I=4 TO 18 STEP 7: POKE S+I.O :NEXT LD •73 FOR I=4 TO 18 STEP 7:POKE S+I,33:NEXT : GOSUB 290 : GOTO 73 EP •78 REM JD •79 REM - "COMPUTER!" BY DAVID PALO BT •80 S=54272:C=1024:POKE S+6,255:POKE S+24 HP ,15:POKE S+4,17:PRINT"[CLEAR]" •81 POKE S+1,256*RND(8):D=32:IF RND(8)<.5</p> THEN D=81 LP •82 POKE S+C+1000*RND(8), 16*RND(8): POKE C +1000*RND(8), D:GOSUB 290:GOTO 81 FM •88 REM JD •89 REM - "R2-D2" BY KAREN MIDDAUGH GH .90 S=54272:PRINT"R2-D2" FC •91 R=RND(1)*5+10:FOR I=1 TO R GH •92 DR=INT(15*RND(1)+1) JJ •93 N1=INT(20*RND(1)+26) NF ・94 N2=INT(150*RND(1)+50) NI •95 POKE S+2,0:POKE S+3,0:POKE S+5,136 BH KH •96 POKE S+6,129:POKE S+1,N1:POKE S,N2 •97 POKE S+4.20:POKE S+24.15 DM •98 FOR T=1 TO DR:NEXT:POKE S+4,19:NEXT MB •99 POKE S+4,20 : GOSUB 290 : GOTO 91 OD •108 REM JD ·109 REM "SWEEPS & LEAPS" BY JOHN PRAGER HN •110 INPUT"HOP VALUE (25-55)";H:IF H<2 TH EN 110 NK •111 S=54272:POKE S+24,15:A\$="560143" PK •112 FOR J=1 TO LEN(A\$):POKE S+VAL(MID\$(A \$, J, 1)), 69:NEXT EO •113 X=X+RND(1)*H:X=X AND 255 HB ·114 POKE S+1, X:POKE S, X:GOSUB 290:GOTO 1 13 DH •180 REM JD •190 REM << MENU ROUTINE >> GL ·200 PRINT"[CLEAR][3" "]SELECT SOUNDS O T HROUGH 9" HI ·210 PRINT: PRINT"<0> - FROGGY", "<1> - KEY CLICKS", "<2> - WAVES ". JN ·220 PRINT"<3> - GALLOP", "<4> - SCANNER", "<5> - BUZZER", OF ·230 PRINT"<6> - AIRFLEET", "<7> - COMPUTE R!", "<8> - R2-D2", "<9> - SWEEPS & LEAPS" KK ·240 PRINT: PRINT" PRESS RUN/STOP WHEN DONE LH ·250 GET A\$: IF A\$="" THEN 250 OE ·260 PRINT "[CLEAR] -PRESS ANY KEY TO RE TURN TO MENU-" AJ ·270 ON VAL(A\$)+1 GOTO 10,20,30,40,50,60, 70,80,90,110 EC ·280 GOTO 200 EG •290 GET A\$: IF A\$="" THEN RETURN NK ·300 FOR I=0 TO 18:POKE 54272+I,0:NEXT OA ·310 GOTO 200 EG

HI

LN IF HP

GF

JC

EN ME

GI CH

LC

EO

OE

JJ EA

CO

HI BD

FE

OI AJ 00 CK BJ LI GC KK LG KM NN AB MP DB OM FI CB BM EP BK EI NF BA

CRAZY JOE FROM PAGE 61

		•340 PRINT"[RVSON][s G][3" "][s H][s G][3"	
CRAZY JOE		"][s H][s G][3" "][s H][s G][3" "][s H][s	
		G][3" "][s H][s G][3" "][s H]";	I
FROM PAGE 61		·350 PRINT"[HOME][BLUE]"SPC(31)"SC:":PRINTS	5
		PC(31)"[DOWN][c 7]HI:"HS%	1
•40 POKE53281,0:POKE53280,0	ED	•360 PRINTSPC(31)"[DOWN][CYAN]LEVEL:"]
•50 C=0:FORZ=12288T012415:READQ:POKEZ,Q:C=C		•370 PRINTSPC(31)C\$"[BLUE]	H
+Q:NEXTZ	EI	•380 SC%=SC%+1:PRINT"[HOME]"SPC(34)SC%:GETK	
•60 IFC<>11890THENPRINT"ERROR IN DATA> L		\$:IFK\$=" "THENPOKEV+21,0:GOT090	(
INES 590-740":END	KK	• 390 R=R+F:IFPEEK(V)=200RPEEK(V)=244THENA\$=	
•70 C=0:FORA=828T0907:READD:POKEA,D:C=C+D:N EXT	-	"YOU RAN OFF THE ROAD!":GOTO440	
•80 IFC<>9217THENPRINT"ERROR IN DATA> LI	GE	•400 FORM=1TO6:D(M)=D(M)+M*R:IFD(M)=>255THE	T
NES 760-890": END	PN	ND(M)=0: POKEV+39+M, INT(RND(1)*10)	1
•90 PRINT"[CLEAR][BLUE][40"[s *]"]"	IC	<pre>•410 POKEV+(M*2)+1,D(M):NEXT •420 IF(PEEK(V+30)AND1)ANDSC%>3THENA\$=" YOU</pre>	P
•100 PRINT"[UP][RVSON][CYAN][15" "]CRAZY JO		RAN INTO A CAR! ":GOTO44()	1
E[16""]"	LH	•430 GOT0380	0
•110 PRINT"[UP][BLUE][40"[s *]"]"	GI	•440 IFSC%>HS%THENHS%=SC%:FORL=54272TOL+23:	-
•120 PRINTSPC(13)"[WHITE][5"[DOWN]"](F1) EA	01	POKEL, 0: NEXT	I
SY"	KB	•450 POKE56334, PEEK(56334) AND254: POKE2040, 1	1
•130 PRINTSPC(13)"[DOWN](F3) NORMAL"	OB	3	1
•140 PRINTSPC(13)"[DOWN](F5) DIFFICULT"	LB	•470 POKE54277,27:POKE54278,5:POKE54276,129	
•150 PRINTSPC(13)"[DOWN][RVSON]FIRE[RVSOFF]	1	:POKE54273,4:FORQQ=1T0110:NEXT	(
PREVIOUS CHOICE"	LL	•480 POKE54273, 5: POKE54272, 1: POKE54296, 15	
•160 AD=56320:V=53248:POKEV+30,0:C1=0:SC%=0		•490 FORQQ=1T0255:POKEV+39,QQ:NEXT	I
:F=.02	IE	•500 PRINT"[CLEAR][RVSON][WHITE][10" "]"A\$"	
•170 SYS828	EF	[9" "]"	(
•180 POKE2040, 192: FORD=1T06: D(D)=0: POKED+20		·510 PRINT"[DOWN]SCORE"SC%TAB(26)"HIGH SCOR	
40,193:NEXTD	KC	E"HS%	ł
•190 X=INT((RND(1)*85)+20)*2	OA	•520 POKEV+21,0:POKE56334,PEEK(56334)OR1	H
•200 POKEV+1,180	JO	•530 PRINTSPC(7)"[3"[DOWN]"][WHITE][RVSOFF]	
•210 POKEV+29,126:POKEV+23,126:POKEV+39,1:P	DV	PRESS [RVSON]FIRE[RVSOFF] TO PLAY AGAIN"	ł
OKEV+28,1:POKEV+37,0:POKEV+38,6	PK	•540 PRINTSPC(10)"[DOWN][DOWN]PUSH FORWARD	
•220 FORBB=1T06:POKEV+BB*2,0:B(BB)=-19+(BB* 39.9):NEXT		TO QUIT"	(
•230 BB=INT(RND(1)*6+1):AB=INT(RND(1)*6+1)*	AO	• 550 IFNOTPEEK(AD)AND16THEN90	E
2:IFB(BB)=00RPEEK(V+AB)<>0THEN230	BO	•560 IF(PEEK(AD)AND15)=14THENEND •570 GOT0550	0
• 240 POKEV+AB, B(BB): B(BB)=0:C1=C1+1:IFC1=6T		•580 REM*SPRITE DATA*	I
HEN270	NK	•590 DATA0, 20, 0, 0, 20, 0, 0, 20	I
•250 POKE54296,15:POKE54277,8:POKE54278,248		•600 DATA0,0,150,0,0,215,0,0	(
• 260 POKE54273,100:POKE54272,100:POKE54276,		•610 DATA215,0,0,215,0,0,195,0	k
23:FORLL=1T040:NEXT:POKE54276,16:GOT0230	IP	•620 DATA0, 252, 0, 2, 170, 128, 8, 60	I
•270 GETK\$:IFK\$="[F1]"THENC\$="EASY":R=1.5:G		•630 DATA32,8,60,32,8,40,32,0	ł
OT0320	DI	•640 DATA235,0,0,235,0,1,235,64	N
•280 IFK\$="[F5]"THENC\$="DIFFICULT":R=5:GOTO		•650 DATA0,235,0,0,235,0,0,255	A
320	OL	•660 DATA0,0,20,0,0,20,0,0	N
·290 IFE=1AND(PEEK(AD)AND16)=0THENR=RR:GOTO		·670 DATA3,255,192,6,255,96,15,255	I
325	PE	·680 DATA240,15,255,240,15,255,240,14	0
•300 IFK\$<>"[F3]"THEN270	FF	·690 DATA0,112,6,255,96,7,126,224	F
•310 R=3:C\$="NORMAL"	KC	•700 DATA7,0,224,7,255,224,7,255	(
•320 RR=R	KN	•710 DATA224,7,255,224,7,255,224,7	H
•325 POKEV, X: POKEV+21, 127:E=1	OJ		H
· 330 PRINT"[CLEAR]": FORZ=. TO23: PRINT"[RVSON		•730 DATA15,0,240,15,255,240,7,255	H
][c 4][s G][3" "][s H][s G][3" "][s H][s G		•740 DATA224,3,255,192,1,0,128,169	H
][3" "][s H][s G][3" "][s H][s G][3" "][s	TTA	•750 REM*ML DATA*	N
H][s G][3" "][s H]":NEXTZ	HA	•760 DATA120,169,73,141,20,3	E
100 AHOY!			

•770	DATA169,3,141,21,3,88
•780	DATA96,174,0,208,173,0
•790	DATA220,41,15,201,7,240
·800	DATA7,201,11,240,12,76
•810	DATA107,3,224,244,240,11
•820	DATA232,232,76,107,3,224
•830	DATA20,240,2,202,202,142
·840	DATA0,208,173,0,220,41
•850	DATA16,172,1,208,201,16
•860	DATA240,6,192,50,240,6
•870	DATA136,136,192,230,240,1
·880	DATA200,140,1,208,76,49
·890	DATA234,0

BG CA EN OA MG GF JE PE PG OH FD IG



Beginning Address in hex: C000 Ending Address in hex: CF5F Sys to Start: 49152

Flankspeed required for entry! See page 83.

C000:	4C	24	CF	AD	4 D	03	DO	54	63	
C008:	ΑE	4F	03	E8	8E	4 F	03	EO	B3	
C010:	FF	DO	05	A 9	01	8D	4 D	03	6E	
C018:	AD	4B	03	C9	08	FO	20	38	2F	
C020:	AD	43	03	E9	01	8D	43	03	D2	
C028:	AD	44	03	E9	00	8D	44	03	DB	
C030:	BG	()A	A9	FF	8D	43	03	A9	12	
C038:	03	8D	44	03	4C	5C	CO	18	91	
C040:	AD	43	03	69	01	8D	43	03	72	
C048:	AD	44	03	69	()()	8D	44	03	7 B	
C050:	C9	04	90	08	A9	00	8D	43	31	
C058:	03	8 D	44	03	AD	4 E	03	DO	FF	
C060:	54	AE	50	03	E8	8E	50	03	81	
C068:	EO	FF	DO	05	A9	01	8D	4 E	A5	
C070:	03	AD	4C	03	C9	08	FO	20	53	
C078:	38	AD	46	03	E9	01	8D	46	66	
C080:	03	AD	47	03	E9	00	8D	47	3A	
C088:	03	BO	ΟA	A9	03	8D	47	03	CA	
C090:	A9	FF	8D	46	03	4C	B5	CO	D3	
C098:	18	AD	46	03	69	01	8D	46	E5	
COAO:	03	AD	47	03	69	00	8D	47	D9	
COA8:	03	C9	04	90	08	A9	00	8D	49	
COBO:	46	03	8D	47	03	60	AD	01	EO	
COB8:	DC	29	1 F	49	1 F	8D	49	03	20	
COCO:	AE	3F	03	29	01	FO	01	CA	98	
C0C8:	AD	49	03	29	02	FO	01	E8	C8	
CODO:	EO	()()	DO	01	E8	EO	4 F	90	2 D	
COD8:	02	A 2	4 E	8E	3F	03	AD	49	93	
COEO:	03	29	04	FO	1D	38	AD	3D	42	
COE8:	03	E9	01	8D	3D	03	AD.	3E	90	
COFO:	03	E9	00	8D	3E	03	BO	OA	67	
COF8:	A9	03	8D	3E	03	A9	FF	8D	AB	
C100:	3D	03	AD	49	03	29	08	FO	5C	
C108:	1 D	18	AD	3D	03	69	01	8D	23	
C110:	3D	03	AD	3E	03	69	00	8D	36	
C118:	3E	03	C9	04	90	08	A9	00	69	

C120: C128: C128: C130: C138: C140: C148: C150: C158: C160: C168: C170: C178: C180: C180: C180: C190: C188: C100: C188: C100: C188: C100: C188: C100: C188: C100: C188: C100: C188: C100: C188: C100: C188: C100: C188: C100: C188: C100: C188: C100: C188: C100: C188: C100: C188: C100: C188: C200: C208: C200: C208: C200: C288: C200: C288: C200: C288: C200: C288: C200: C288: C200: C288: C200: C288: C200: C288: C200: C288: C200: C288: C200: C288: C200: C288: C200: C288: C200: C288: C200: C288: C200: C288: C200: C288: C200: C288: C200: C288: C290: C288: C280: C280: C	8003000755533039999830358902030441005900CB98064555555555608502	3DCC611FDDD0F810903D3D82E00A1F58ABACC9CFFFFFFDD20B9	039CCA804408F880A04E480950C3D5E590BEF6B05CCD555580909D8A83AC9FF6F2C5CD555580909D8A83AC9FF6F2C5CD555580909D8A83AC9FF6F2C5CD555580909D8A83AC9FF6F2C5CD555580909D8A83AC9FF6F2C5CD555580909D8A83AC9FF6F2C5CD555580909D8A83AC9FF6F2C5CD555580909D8A83AC9FF6F2C5CD555580909D8A83AC9FF6F2C5CD555580909D8A83AC9FF6F2C5CD555580909D8A83AC9FF6F2C5CD555580909D8A83AC9FF6F2C5CD5555580909D8A83AC9FF6F2C5CD5555580909D8A83AC9FF6F2C5CD5555580909D8A83AC9FF6F2C5CD5555580909D8A83AC9FF6F2C5CD5555580909D8A83AC9FF6F2C5CD5555580909D8A83AC9F76F2C5CD5555580909D8A83AC9FF6F2C5CD555558009009D8A83AC9F76F2C5CD555558009009D8A83AC9F76555558009009D8A83AC9F76555558009009D8A83AC9F765555558009009D8A83AC9F765555558009009D8A83AC9F765555558009009D8A83AC9F765555558009009009D8A83AC975700000000000000000000000000000000000	8163E00000A4144804040200004F46050A059E000DEBE980A0055	3E90244029993383300003D9D0353D5908C5C460225454B5955012	03F1000D40008AAD93900AC52A01D005DEB3595000DFDF8BD01098 ABAC01004452A0100A5DEB3595000DFDF8BD01098 BAC01098	60D09991E0DD1A014408CA38000009840F0A505B4D339C60150595891D2 000000000000000000000000000000000000	AD AD AD AD AD AD AD AD AD AD	CAD493E4126CD85A9B8A60EFF50C9631E1F528CD73C46622253EA065
C2A8:	08	D0	F9	AD	15	DO	29	F1	2A
C2B0:	85	6B	AD	10	D0	29	F1	85	D()
C2B8:	6C	A9	AB	85	61	18	AD	3F	66
C2C0:	03	69	32	85	62	AD	3D	03	35
C2C8:	85	FB	AD	3E	03	85	FC	AD	69
C2D0:	40	03	85	FD	AD	41	03	85	OF
C2D8:	FE	20	8D	C3	A5	FE	D0	26	E4
C2E0:	A5	FD	C9	AC	B0	20	A5	6B	DC
C2E8:	09	02	85	6B	20	87	C2	A5	F4

C2F0: C2F8: C300:	60	Α5	06 FD C2	A 5 8 5 C 2	6C 63 85	09 18 64	O2 AD AD	85 42 43	89 F9 D0	C4C0: C4C8: C4D0:	A 5 C 2 A 5	FC 38 FC	69 A5 E9	04 FB 04		FC 00 FC	20 85 60	53 FB 4C	DO
C308: C310:			FD C3	AD A5	44 FE	03 D0	85 26	FE A5	08 C2	C4D8: C4E0:	53 08	C2 49	AD 01	F8 8D	63 F8	C9 63	FC 8D	90 FD	50 A8
C318: C320:	04	C9 85	A C 6 B	B0 20	20 87	A 5 C 2	6B A5	09 FE	77 24	C4E8: C4F0:	63 49	AD 01	F9 8D	63 F9	C9 63	FC 8D	90 FC	08 63	B6 14
C328: C330:	F0 A5	06 FD	A5 85	6C 65	09 18	O4 AD	85 45	6C 03	30 CC	C4F8: C500:	AD 03	F8 8D	63 F8	C9 63	FB 8D	BO FD	08 63	49 AD	CA 89
C338: C340:	6D 85	C2 FD	C2 AD	85 47	66 03	AD 85	46 FE	03 20	0E 60	C508: C510:	F9 8D	63 F9	C9 63	FB 8D	BO FC	08 63	49 AE	03 F8	30
C348: C350:	8D C9	C3 AC	A 5 B 0	FE 20	D() A 5	26 6B	A5 ()9	FD 08	D8 B9	C518: C520:	63 E0	AD FE	49 B0	03 0A	29 E8	08 E8	FO 8E	0E	A 5
C358: C360:	85 06	6B A5	20 6C	87 09	C2 08	A5 85	FE 6C	F0 A5	49 21	C528: C530:	63	8E 29	FD	63	DO	13	AD	F8 49	14 56
C368: C370:	FD C2	85 C2	67 85	18 68	AD A2	48	03 B5	6D 61	D1 9D	C538:	03	CA	04 CA	FO 8E	OC F8	E0 63	FE 8E	90 FD	CD 47
C378: C380:	9D A 5	00 6C	DO	E8 10	EO DO	08	DO	F6	80	C540: C548:	63 ()4	AE FO	F9 OC	63 E0	AD FE	4 A 9 G	03 08	29 CA	D3 8C
C388:	15	DO	60	EA	ΕA	A 5 A 5	6B FE	8D D0	9F 1A	C550: C558:	CA 4A	8E 03	F9 29	63 08	8E F0	FC OC	63 E0	AD FE	A 3 B 3
C390: C398:	1F FC	A5 C9	FD 03	C9 D0	AB 13	B0 A5	19 FB	A5 C9	38 B1	C560: C568:	BO FC	08 63	E8 60	E8 18	8E A5	F9 FD	63 69	8E 00	65 4E
C3A0: C3A8:	54 85	90 FD	OD A5	18 FE	A5 69	FD 04	69 85	00 FE	B7 C2	C570: C578:	85 60	FD A5	A5 FC	FE C5	69 FE	04 90	85 0A	FE FO	8A CB
C3B0: C3B8:	A5 B0	FC 03	D0 4C	ng AD	A 5 C 4	FB 20	C9 53	AB C2	44 61	C580: C588:	02 12	B0 38	18 A5	A5 FD	FB E5	C5 FB	FD 85	BO FD	61 DB
C3C0: C3C8:	60 08	A 2 D 0	00 F9	8A AD	95 15	61 D0	E8 29	E0 1F	0F 77	C590: C598:	A5 4C	FE A6	E5 C5	FC 38	85 A5	FE FB	AO E5	00 FD	3D OF
C3D0: C3D8:	85 6C	6B A9	A D A B	10 85	D() 61	29 18	1F AD	85 42	1E 89	C5A0: C5A8:	85 C0	FD 00	A5 F0	FC 09	AO AE	01 F9	A9 63	00 E0	12 50
C3E0: C3E8:	03 85	69 FB	9A AD	85 41	62 03	AD 85	40 FC	03 AD	CO 8C	C5B0: C5B8:	FE 09	90 AE	02 F9	A9 63	04 E0	CO FE	01 B0	F0 02	A2 60
C3F0: C3F8:	3D FE	03 20	85 8D	FD C3	AD A5	3E FE	03 D0	85 26	29 05	C5C0: C5C8:	A9 60	08 EA	OD EA	4 A A D	03 4E	8D 03	4A F0	03 08	A7 F6
C400: C408:	A5 09	FD 20	C9 85	AC 6B	B0 20	20 87	A 5 C 2	6B A5	FB 32	C5D0: C5D8:	AD 60	4A A()	03 FB	O9 AE	10 29	8D D()	4A E8	03 8E	BF F5
C410: C418:	FE 6C	F0 A5	06 FD	A 5 8 5	6C 63	09 18	20 AD	85 3F	C6	C5E0: C5E8:	29	D0 2E	8 E	2 A	DO 4D	8 E	2 D	D0 02	F0 67
C420: C428:	03	6 D	E 2	C3	85 44	64	AD	43 FE	12 28	C5F0: C5F8:			8C AD		63 03	8C F0	FE 02	63 A0	62 28
C430: C438:	20		C3	A 5	FE	D0 A5	26 6B	A5 09	E2 97	C600: C608:	F6 20		FB CD	63 29	8C 01	FF 8D	63 52	60 03	33 A2
C440: C448:	40 F0	85	6B	20	87 ()9	C2 40		FΕ	80 8C	C610: C618:	AD 60	56 8D	03 4A	29 03	10 AD	8D 4D	53 03	03	34
C450: C458:			85		18 66	AD AD	45 46	03	EC 4F	C620: C628:		A9 90	01 02	AE A9	3F 02	03	EC	F0 42	42 07
C460: C468:	85	FD C3	AD	47	03	85	FE	20	80 F8	C630: C638:	AD A9	40	03 8D	2 D	54	20	50 F0	CF 05	A9 9B
C470: C478:	C9		BO 20	20	A 5	6B	09	80	52	C640:	03	CA	8 E	4A 51	03	60 D0	AE 06	A 2	1D 6A
C480: C488:	06		6C	09	80	85	6C	A 5	69 B9	C648: C650:	02 A9	8E 04	51 C0	03 FE	60 90	02	F9 A9	63 08	97 02
C490:	E2	C3	85	68		00	03 B5	61	F1 DE	C658: C660:	0D CC	4A A()	03 03	8D B1	4A FB	03 29	4C 80	41 18	1B 40
C498: C4A0:	A 5	6C	8D	10	DO	A 5	6B		A8 BF	C668: C670:	F0 02	01 18	38 A5	A9 FB	00 69	69 38	00 85	85 FD	2B 51
	03	DO	24	A 5	FD	C9	FE 54	90	33 FA	C678: C680:	02	FC FO		01 38	85 B1	FE FD	18 2A	A5 91	C7 18
C4B8:	1 E	18	A 5	FB	69	00	85	FB	7 B	C688:	FD	A 9	00	69	00	85	02	38	59

C690:	A5	FD	E9	08	85	FD	A 5	FE	4 E	C860:	00	00	FF	FF	FF	FF	FF	00	60
C698:	E9	00	85	FE	A 5	FE	C5	FC	6E	C868:	-00	-90			FF	FF	FF	00	68
C6A0:	90	0A	FO	02	BO	D8	A 5	FD	5B	C870:	00		00	00	FF	FF	FF	00	70
C6A8:		FB	BO	D2	C8	CO	07	90	OF	C878:	00	00	00	00	00	FF	FF	00	78
C6B0:		60	AO	03	18	A5	FB	69	8A	C880:	00		00	00	00	00 FF	FF	00	80
C6B8: C6C0:	38 FE	85 B1	FD FD	A5 6A	FC A9	69 00	01 69	85 00	07 EC	C888: C890:	00	00	00	00	00 FF	FF	FF FF	00	88 90
C6C8:		02	A5	FB	85	FD	A5	FC	18	C898:	00		00	FF	FF	FF	FF	00	98
C6D0:	85	FE	18	A5	02	FO	01	38	3F	C8A0:	00		FF	FF	FF	FF	FF	00	AO
C6D8:	B1	FD	6A	91	FD	A9	00	69	95	C8A8:	00	00	00	FF	FF	FF	FF	00	A8
C6E0:	00	85	02	18	A 5	FD	69	08	95	C8B0:	00	00	00	00	FF	FF	FF	00	BO
C6E8:	85	FD	A 5	FE	69	00	85	FE	FE	C8B8:	00	00	00	00	00	FF	FF	A 2	5 B
C6F0:	38	A 5	FD	E5	FB	85	FF	A 5	D9	C8C0:	00	BD	E2	C8	9D	40	7 E	BD	44
C6F8:	FE	E5	FC	FO	D5	A5	FF	C9	11	C8C8:	E2	C9	9D	40	7F	EA	EA	EA	93
C700: C708:	39 60	90 AD	CF 49	C8 03	C0 29	07 0C	DO FO	AC 12	A7 9A	C8D0: C8D8:	EA 8A	EA 9D	EA 80	E8 7 D	DO E8	EB EO	A2 40	00 D0	D9 D9
C710:	A 2	4D	86	FC	A2	00	86	FB	69	C8E0:	F8	60	02	00	00	00	00	00	3C
C718:		04	FO	03	4C	61	C6	4C	9A	C8E8:	11	20	00	00	00	00	04	80	9E
C720:	B2	C6	60	AD	4A	03	29	0C	2A	C8F0:	00	90	24	00	04	80	00	00	2 A
C728:	FO	F8	A 2	00	86	FB	A 2	5E	38	C8F8:	00	00	12	20	00	00	00	00	2 B
C730:	86	FC	C9	04	FO	03	4C	61	23	C900:	01	00	00	00	00	00	00	00	01
C738:	C6	4C	B2	C6	A 9	00	A8	85	9C	C908:	00	00	00	00	00	00	00	00	08
C740:	FB	A9	40	85	FC	98	91	FB	CE	C910:	00	00	00	00	00	00	00	00	10
C748: C750:	C8	D0 60	FB	A6 F1	FC	E8	86	FC	ED 2E	C918:	00	00	00	00	00	00 22	00	00	18
C758:	E0 C7	99	DO	4D	A0 99	00	B9 5E	7F B9	2E 79	C920: C928:	00	FF	00	00	00 40	00	10	00	52 71
C760:	BF	C7	99	00	4E	99	40	5E	08	C930:	00	4B	48	00	00	00	00	0A	CD
C768:	C8	DO	EB	A9	50	AO	00	99	22	C938:	40	00	00	00	00	21	10	00	A9
C770:	00	60	99	00	61	99	00	62	C7	C940:	00	00	00	00	00	00	00	00	40
C778:	99	E8	62	C8	DO	F1	60	00	49	C948:	00	00	00	00	00	00	00	00	48
C780:	00	00	00	00	00	00	FF	00	80	C950:	00	00	00	00	00	00	00	00	50
C788:	00	00	00	00	00	FF	FF	00	88	C958:	00	00	00	00	00	00	00	00	58
C790: C798:	00	00	00	00 FF	FF FF	FF FF	FF FF	00	90	C960: C968:	00 6C	00	10	00 D6	00	7C 00	00 6C	00	EC 18
C740:	00	00	FF	FF	FF	FF	FF	00	98 A0	C908:	00	70	00	00	10	00	00	00	FC
C7A8:	00	00	00	FF	FF	FF	FF	00	AS	C978:	00	00	00	00	00	00	00	00	78
C7B0:	00	00	00	00	FF	FF	FF	00	BO	C980:	00	00	00	00	00	00	00	00	80
C7B8:	00	00	00	00	00	FF	FF	00	B8	C988:	00	00	00	00	00	00	00	00	88
C7C0:	00	00	00	00	00	00	FF	00	CO	C990:	00	00	00	00	00	00	00	00	90
C7C8:	00	00	00	00	00	FF	FF	00	C8	C998:	00	00	00	00	00	00	00	00	98
C7D0:	00	00	00	00	FF	FF	FF	00	DO	C9A0:	00	00	00	3F	00	00	00	00	EB
C7D8: C7E0:	00	00	00 FF	FF FF	FF FF	FF FF	FF FF	00	D8 E0	C9A8: C9B0:	00 E0	0C 04	00 FF	01 F0	FC OF	00 FF	02 FF	FF 7F	B4 15
C7E8:	00	00	00	FF	FF	FF	FF	00	E9 E8	C9B0:	FF	F2	OF	FF	E2	00	80	80	9E
C7F0:	00	00	00	00	FF	FF	FF	00	FO	C9C0:	03	FF	EO	00	00	00	00	00	A4
C7F8:	00	00	00	00	00	FF	FF	00	F8	C9C8:	00	00	00	00	00	00	00	00	C8
C800:	00	00	00	00	00	00	FF	00	FF	C9D0:	00	00	00	00	00	00	00	00	DO
C808:	00	00	00	00	00	FF	FF	00	08	C9D8:	00	00	00	00	00	00	00	00	D8
C810:	00	00	00	00	FF	FF	FF	00	10	C9E0:	00	00	1F	CC	FE	00	00	00	D7
C818:	00	00	00	FF	FF	FF	FF	00	18	C9E8:	()() E 2	00	00	01	FC	00	02	FF	F4
C820: C828:	00	00	FF 00	FF FF	FF FF	FF FF	FF FF	00	20 28	C9F0: C9F8:	E2 FF	04 F0		F2 FF	OF EO	FF	FF 80	7F 80	59 DA
C830:	00	00	00	00	FF	FF	FF	00	30	CA00:	03	FF	EO	00	00	00	00	00	E3
C838:	00	00	00	00	00	FF	FF	00	38	CA08:	00	00		00	00	00			08
C840:	00	00	00	00	00	00	FF	00	40	CA10:	00	00		00	00	00	00	00	10
C848:		00	00	00	00	FF	FF	00	48	CA18:	00	00		00	00	00	00	00	18
C850:		00	00	00	FF	FF	FF		50	CA20:	00	00		FC		00	30	00	4D
C858:	00	00	00	FF	FF	FF	FF	00	58	CA28:	00	30	00	00	3F	80	07	FF	1F

CA30: CA38:	40 FF	OF FE			FF FO	FF 01	F0 01	4F 00		CC00: CC08:	AD OD	41 18		E9 FB	00 69		FC 85	B() FB	OF B9
CA40:	07	FF	CO	00	00	00	00	00	08	CC10:	A 5	FC	69	04	85	FC	A9	ſ)4	50
CA48: CA50:	00	00		00	00	00	00	00		CC18: CC20:	8D A5		03 8D	A5 47	FB 03		46 AD	03	6D A2
CA58:	00	00		00	00	00	00	00	58	CC28:	03		05	8D			60	A9	7C
CA60: CA68:	00	00	7F 00	33	F8 3F	00 80	30 47	00 FF	3C 9F	CC30: CC38:	00 A9		4D 8D	03 4E	AD 03		63 F9	60 63	78 CB
CA70:	40	4F	FF	20	FF	FF	47 F0	OF	20	CC40:	60		68	4E 4C	CB	AD C5		A2	12
CA78:	FF	FE	07	FF	FO	01	01	00	71	CC48:	C1	AD	4 A	03	60	A2		8E	18
CA80: CA88:	07	FF 00	C0 00	00	00	00	00	00	48 88	CC50: CC58:	CC		CA 81	8E 8E	04 0B	D4 D4	4C CA	2F 8E	D6 11
CA90:	00	00	00	00	00	00	00	00	90	CC60:	OB	D4	4C	38	CC	A2	00	8A	BE
CA98: CAAO:	00	00	00 93	00	00	00 0D	00 0D	00 48	98 A3	CC68: CC70:	9D A9	00 0F	D4 8D	E8 18	EO D4	18 A9	DO F9	F8 8D	86 D4
CAA8:	45	41	44	2D	4F	4E	OD	0D	58	CC78:	06	D4	8D	0D	D4	A9 A9	18	8D	12
CABO:	42	59	20	4A	4F	48	4E	20	BC	CC80:	01	D4	8D	08	D4	A9	02	8D	F9
CAB8: CACO:		45 4E	44 55	4F 4D	52 42	20 45	0D 52	0D 20	64 B8	CC88: CC90:	14 AE		A9 03	19 CA	8D 8E	0F 55	D4 03	60 D0	06 1A
CAC8:	4 F	46	20	50	4 C	41	59	45	FA	CC98:	0E	A 2	81	8 E	12	D4	CA	8E	99
CADO: CAD8:	52 3F	53 0D	20 0D	28 43	31 4F	2F 4D	32 50	29 55	7 A B 7	CCAO: CCA8:	12 20		A2 CC	05 20	8E D9	55 C5	03 20	60 DA	76 E0
CAEO:		45	52	20	44	49	46	46	07	CCBO:	C4		23	CB	20	A9	CB	20	3A
CAE8: CAF0:	49 12	43 45	55 92	4C 41	54 53	59 59	20 2F	28	OD	CCB8:	03	CO	20	03	C()	20	03		
CAFO: CAF8:	48	92	41	52	44	29	2F 3F	12 0D	0A 21	CCC0: CCC8:	20 C2	B6 20	C0 C1	20 C3	27 20	C1 15	20 CD	A1 20	23 54
CB00:	OD	A 2	00	84	9D	3C	03	E8	FF	CCDO:	2 A	CD	20	08	C6	AD	52	03	BA
CB08: CB10:	E0 42	20 03	DO A2	F8 01	8E 8E	3F 55	03	8E 8E	32 6E	CCD8: CCE0:	D0 20	05 3C	AD C7	53 A9	03 FF	FO A2	C9 00	60 9D	CD EE
CB18:	4D	03	8E	4 E	03	E8	4 C	48	C5	CCE8:	00	4 F	9D	40	4 F	E8	DO	F7	17
CB20: CB28:	CF 48	OO AD	00 49	38 03	AD 29	4D 10	03 F0	F0 41	17 D5	CCF0: CCF8:	60 F8	20 AD	08 53	C6 03	AD DO	52 F3	03 60	D0 20	14 3B
CB20:	20	4D	CC	C9	FE	90	3B	18	17	CD00:	EO	CC	20	BF	C8	20	65	CC	A8
CB38:	AD	3D	03	69	1 A	85	FB	AD	D8	CD08:	20	A1	C2	20	C1		20	F1	44
CB40: CB48:	3E 8D	03 4B	69 03	00 A5	85 FC	FC C9	A9 04	08 D0	1F 65	CD10: CD18:	CC 29	20 0C	A8 FO	CC 03	60 4C	AD 09	49 C7	03 A2	CC 01
CB50:	OD	38	A 5	FB	E9	00	85	FB	A 2	CD20:	08		00					DO	BB
CB58: CB60:	A5 8D	FC 43	E9 03	04 A5	85 FC	FC 8D	A5 44	FB 03	OD AB	CD28: CD30:	FA 03	60 40	AD 23	4A C7	()3 A2	29 08	0C A0	F0 00	A4 B5
CB68:	18	AD	3F	03	69	05	8D	45	B1	CD38:	88	D0	FD	CA	DO	FA	60		AG
CB70:	03	60	38	AD	3D	03	E9	0A	ED	CD40: CD48:	A6 FA	CD 8E	AD F8	52 63		FO	08 63	A2	53 CP
CB78: CB80:	85 FC	FB BO	AD OD	3E 18	()3 A5	E9 FB	00 69	85 00	58 5E	CD40:		013	FO	03		FD FA		AD F9	CB C5
CB88:	85	FB	A5	FC	69	04	85	FC	90	CD58:	63		FC	63	A2	81	8E	in the second party in	61
CB90: CB98:	A9 43	04	8D A5	4B FC	03 8D	A5 44	FB 03	8D 18	49 6E	CD60: CD68:	D4 8E	8E 0B	OB D4	D4 20	CA DA	8E C4	04 A2		D5 6D
CBAO:	AD	3F	03	69	05	8D	45	03	D4	CD70:	AO	00	88	DO	FD	CA	DO	FA	FE
CBA8: CBB0:	60 4A	38	AD 29	4E 10	03 F0	F0 41	48 20	AD 59	27 E2	CD78: CD80:	20 8E	DA OB	C4 D4	A2 A2	81 0F	8E 8E	04 18		C3 1C
CBB8:	CC		FE	90	3B	18	AD	40	20	CD88:	86	02	A2	50	AO				FD
CBCO:	03	69	1A 95		FB	AD	41 9D	03	BA	CD90:	FD	CA	DO	FA	20	DA	C4	A6	8B
CBC8: CBD0:	69 ()3	00 A5	85 FC	FC C9	A9 ()4	08 D0	8D 0D	4C 38	41) 5 A	CD98: CDA0:	02 1E	CA DO	EO 8D	FF 56	D0 03	E7 60	60 20	AD FF	OD F6
CBD8:	A5 RO	FB	E9	00	85	FB	Α5	FC	88	CDA8:	CC	A 9	00	8D	49	03	8 D	4 A	DO
CBE0: CBE8:	E9 03	04 A5	85 FC	FC 8D	A5 47	FB 03	8D 18	46 AD	C6 2C	CDBO: CDB8:	03 FD		A 2 D 0	65 FA	A0 60	00 20	88 3F	DO CD	16 DA
CBF0:	42	03	69	05	8D	48	03	60	DD	CDC0:	AO	00	A 9	00	85	FB	A 9	40	76
CBF8:	38	AD	40	03	E9	0A	85	FB	97	CDC8:	85	FC	A 9	FF	91	FB	18	A 5	40

IMPOR	TAN	IT!	Letter: provid	s on w le othe	hite ba	ackgro ential i	ound a	re Bug ation c	g Repelle	nt line codes g Ahoy! prog	s. Do r grams.	not en Refer	ter the	em! Pa	ages 8 ges b	1-83 e efore	xplain enterir	these ng any	codes and programs!
ODD().	ED	60	6.0	0.5	ED		RO	60	CD	CE98:	60	A2	00	BD	A2	CA	20	D2	в9
CDD0: CDD8:	FB	69 85	08 FC	85 C9	FB 5F	A5 D0	FC EB	69 A5	CB E6	CE98: CEAO:	60 FF	E8	EO	37	DO	F5	A9	00	12
CDEO:	FB	C9	40	90	E5	84	02	20	04	CEAS:	85	C6	20	E4	FF	C9	31	90	85
CDE9.	B2	CD	A4	02	C8	C0	08	D0	72	CEBO:	F9	C9	33	BO	F5	38	E9	30	AO
CDFO:	DI	A9	00	8D	15	DO	AG	00	80	CEB8:	8D	30	03	C9	01	DO	24	A2	E7
CDF8:	A9	5C	99	00	60	99	00	61	F3	CECO:	00	BD	D9	CA	20	D2	FF	E8	FE
CEOO:	99	00	62	99	E8	62	C8	DO	7 A	CEC8:	EO	28	DO	F5	A9	00	85	C6	8E
CE08:	F1	AG	07	A9	00	85	FB	A9	76	CEDO:	8D	54	03	20	E4	FF	C9	48	CC
CE10:	40	85	FC	A9	00	.91	FB	18	22	CED8:	FO	09	C9	45	DO	F5	A9	01	53
CE18:	A 5	FB	69	08	85	FB	A 5	FC	4 F	CEEO:	8D	54	03	60	8E	3E	03	A 2	98
CE20:	69	00	85	FC	C9	5F	90	EB	B1	CEE8:	80	8 E	3D	03	60	A9	01	8D	DO
CE28:	A 5	FB	C9	40	90	E5	88	84	57	CEFO:	27	DO	8D	2C	DO	A9	OF	8D	B9
CE30:	02	20	B2	CD	A4	02	CO	FF	3 A	CEF8:	28	DO	8D	2 B	DU	8D	2 D	DU	07
CE38:	DO	D1	60	A9	80	8D	18	DO	DB	CFOO:	8D	2 E	DO	8D	29	DO	8D	2 A	CB
CE40:	A 9	3B	8D	11	DO	A 9	FF	8D	CB	CF08:	DO	A9	0C	8D	21	DO	A9	05	BC
CE48:	1 B	DO	8D	F8	63	8D	F9	63	09	CF10:	8D	20	DO	A9	00	8D	10	DO	B2
CE50:	8D	FC	63	8D	FD	63	A9	FB	D2	CF18:	8D	10	DO	8D	17	DO	A9	11	C2
CE58:	8D	FA	63	8D	FB	63	8D	FE	BD	CF20:	8D	15	DO	60	A9	OC	8D	21	58
CE60:	63	8D	FF	63	AD	02	DD	09	4B	CF28:	DO	A9	OE	8D	20	DO	20	77	C6
CE68: CE70:	03 FC	8D 09	02 02	DD 8D	AD 00	00 DD	DD 60	29 A9	8D ED	CF30: CF38:	CE ED	20 CE	01 20	CB 3B	20 CE	99 20	CE BD	20 CD	94 CA
CE70: CE78:	15	8D	18	DO	A9	1 B	8D	11	67	CF 40:	A9	93	20	D2	FF	4C	24	CF	BO
CE80:	D0	AD	02	DD	09	03	8D	02	7 A	CF49:	A9 A9	FF	8D	51	03	4C	E4	CE	D3
CE88:	DD	AD	00	DD	29	FC	09	03	24	CF50:	AE	3F	03	EC	42	03	DO	02	46
CE90:	8D	00	DD	A9	00	8D	15	DO	19	CF58:	A9	00	8D	4A	03	60	00	00	3D
01//.	01		00			00	10	5.5		0150.			00	-11	.,,	0.5			50

REVERSED REMARKS FROM PAGE 72

MAIN PROGRAM

		·200 DATA76,161,197,169,19,141,119,2,169,	
.100 FORI=50500T050625:READQ:POKEI,Q:CK=0	2	13,141,120,2,169,2,133,198	DL
K+Q:NEXTI	CJ	·210 DATA96,147,76,73,83,84,0	MO
•110 IFCK<>17850THENPRINT"[CLEAR][DOWN]EF	2		
ROR IN DATA STATEMENTS":END	AB	TEST PROGR	MA
·120 PRINT"[CLEAR][DOWN][RVSON]SYS 50500		·100 PRINT"[CLEAR][DOWN]TEST PROGRAM": REM	
[RVSOFF] TO PRINT REM LINES REVERSED"	BC	MIDLINE TEST	BO
 130 PRINT"[DOWN][RVSON]SYS 50505 [RVSOFF 	7	•110 REMPRINT"LINE 110 PRINTING"	BD
] TO PRINT REM LINES NORMALLY":NEW	FK	•120 REM PRINT"LINE 120 PRINTING"	CI
·140 DATA169,18,76,75,197,169,32,133,2,16	ò	·130 REM PRINT"LINE 130 PRINTING"	PB
5,43,133,251,165,44,133,252	JB	•140 REM *** THIS IS LINE 140 ***	CF
·150 DATA160,0,177,251,133,253,200,177,25	5	•150 REM	JD
1,133,254,160,3,200,177,251,201	MI	•160 REM	JD
·160 DATA0, 240, 39, 201, 143, 208, 245, 200, 177	'	•170 PRINT"[DOWN]WORKING": REMNO SPACE HER	
,251,201,0,240,28,201,32,240	HB	E	DF
·170 DATA4,201,18,208,20,200,177,251,201,		•180 REM NEXT TO LAST LINE	PA
0,240,13,201,32,240,245,201	00	·190 PRINT"[DOWN]PROGRAM FINISHED": REM TH	
·180 DATA18,240,241,136,165,2,145,251,165	5	IS IS THE END OF THE PROGRAM"	BE
CALL AHOY!'S BULLETIN	BC	ARD SYSTEM: 718-383-8909	
If you have a modem you can call Aboyl's BBS 24 hours a	day	days a week to exchange electronic mail with other Commod	

,254,201,0,240,9,133,252,165

188, 197, 240, 7, 32, 210, 255, 232

·190 DATA253,133,251,76,85,197,162,0,189,

If you have a modem, you can call Ahoy!'s BBS 24 hours a day, 7 days a week to exchange electronic mail with other Commodore users and download files like the following:

- · Corrections to Editorial calendar for upcoming issues
 - programs/articles
- · Excerpts from future news sections
- · Detailed descriptions of back issues

Set your modem for 300 baud, full duplex, no parity, 1 stop bit, 8-bit word length, and dial away!

GO

IC

SCUTTLEBUT

Continued from page 14

Broderbund's *Graphics Library* disks, are available from Master Software. Each 50-image collection costs \$11.00, including postage to US and Canadian destinations (foreign orders add \$5.00).

Master Software, 301-922-2962 (see address list, this page).

STREET SMARTS

Previously available for Apple, the *Bank Street Speller* (\$49.95) allows users of the *Bank Street Writer* word processor for the C-64 to find and highlight typographical errors in their documents. The program suggests correct spellings for all apparent errors.

Broderbund Software, 415-479-1700 (see address list, this page).

AMIGA WORD PROCESSOR

In addition to the three Amiga utilities announced in last month's *Scuttlebutt*, Brown-Wagh Publishing will market the *Scribble!* word processor for the Amiga. The program is expected to be on sale by the time you read this. Price is \$99.95.

Brown-Wagh Publishing, 408-395-3838 (see address list, this page).

MUSIC DEVELOPMENT

The Music System, a music development package from Firebird, has been released in both standard and advanced versions for the C-64.

The standard version (\$39.95) allows full sonic tailoring of the SID chip, multivoicing, mono- or polyphonic modes, full editing and recording, and storage and playback of sound settings and compositions.

The advanced version (\$79.95) adds MIDI capabilities (when used with either S.I.E.L. or Passport Designs MIDI interfaces) and the ability to link and edit sequences, control six MIDI tracks or devices simultaneously, perform automatic transpositions or tempo conforming/ correcting to MIDI drum machines, and print sheet music on a line printer. An upgrade from the standard to the advanced version is available at nominal cost.

Firebird, 201-934-7373 (see address list, this page).

6502 TOME

6502 Assembly Language Programming, Second Edition (\$19.95) explains all 6502 and 65C02 instructions for serious programmers. 650 pages of flow charts, source programs, object code, and explanatory text help illustrate a variety of techniques from simple memory loops to complete design projects. Also covered are 6502 assembler conventions, the 6502 interrupt system, and interfacing methods for input/output devices.

Osborne/McGraw-Hill, 415-548-2805 (see address list, this page).

COMPANIES MENTIONED IN SCUTTLEBUTT

AC3L Software P.O. Box 7 New Derry, PA 15671

Activision, Inc. 2350 Bayshore Frontage Road Mountain View, CA 94043 Phone: 415-960-0410

Batteries Included 30 Mural Street Richmond Hill, Ontario L4B 1B5 Canada Phone: 416-881-9941

Broderbund Software, Inc. 17 Paul Drive San Rafael, CA 94903-2101 Phone: 415-479-1170

Brown-Wagh Publishing 1242 South Highland Avenue Los Angeles, CA 90019 Phone: 213-936-5729

Cardco, Inc. 300 S. Topeka Wichita, KS 67202 Phone: 316-267-6525

CSM Software, Inc. P.O. Box 563 Crown Point, IN 46307 Phone: 219-663-4335

Commodore-Amiga, Inc. Commodore International 1200 Wilson Drive West Chester, PA 19380 Phone: 215-431-9100

Covox Inc. 675-D Conger Street Eugene, OR 97402 Phone: 503-342-1271

Educational Activities, Inc. 1937 Grand Avenue Baldwin, NY 11510 Phone: 516-223-4666

Electronic Arts 1820 Gateway Drive San Mateo, CA 94404 Phone: 415-571-7171 Emerald Component Int'l P.O. Box 1441 Eugene, OR 97440 Phone: 1-800-356-5178 or 503-683-1154

Enhance Development Co. P.O. Box 1294 Ballwin, MO 63022 Phone: 1-800-231-4545 or 314-423-8525

Freelance Communications P.O. Box 717 Arcata, CA 95521 Phone: 707-826-0102

Firebird P.O. Box 49 Ramsey, NJ 07446 Phone: 201-934-7373

Gamco Industries, Inc. P.O. Box 1911 Big Spring, TX 79721 Phone: 1-800-351-1404; in TX call collect 915-267-6327

Gerhardt Software 32600 Concord Drive Madison Heights, MI 48071

Howard W. Sams & Co. 4300 W. 62nd Street Indianapolis, IN 46268 Phone: 317-298-5400

IntelliCreations, Inc. 19808 Nordhoff Place Chatsworth, CA 91311 Phone: 818-886-5922

KAB Software P.O. Box 429 Sykesville, MD 21784

MasterSoft P.O. Box 1027 Bend, OR 97709 Phone: 503-388-7654

Master Software 6 Hillery Court Randallstown, MD 21133 Phone: 301-922-2962 Music Service Software 801 Wheeler Rd. Madison, WI 53704

Osborne/McGraw-Hill 2600 Tenth Street Berkeley, CA 94710 Phone: 415-548-2805

Panamax 150 Mitchell Blvd. San Rafael, CA 94903 Phone: 1-800-472-5555; in CA 1-800-472-6262

PlayNET, Inc. 200 Jordan Road Troy, NY 12180 Phone: 1-800-PLAYNET or 518-8682

Simon & Schuster Electronic Publishing Division Gulf+Western Building One Gulf+Western Plaza New York, NY 10023 Phone: 212-333-3397

Slipped Disk Inc. 31044 John R Madison Heights, MI 48071 Phone: 313-583-9803

The Source 1616 Anderson Road McLean, VA 22192 Phone: 800-336-3366

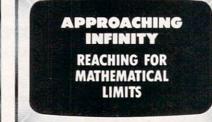
Spectrum 1 Network 9161 Beachy Avenue Arleta, CA 91331 Phone: 213-897-2060

Value-Soft Inc. 9513 S.W. Barbur Blvd. #56 Portland, OR 97219 Phone: 503-246-0924

Please contact these manufacturers directly for further information on products and services listed.

...COMING IN THE AUGUST ISSUE OF AHOY! (ON SALE JULY 8)...





MORE ON THE AMIGA SUPPORTING SOFTWARE AND AMIGABASIC

The Infinity Machine holds the secret of eternal life!



- Q: What is the Infinity Machine? A: A unique and revolutionary accessory for the Commodore 64 and 128. This powerful cartridge now lets you effortlessly play all those impossible games without being killed! Q: Sounds difficult.
- Q: Sounds attraction.
 A: It's Simple Just plug into your C64/128 and press a button to activate the Infinity Shield.
 Q: How does it work?
 A: All the thousands of published action and animated games
- All the thousands of published action and animated ge that use a programming device called "Sprite collision detection", are disabled by the Infinity Machine and the Infinity Shield protects the player from being shot or crashing!

What can I now do in a game that I couldn't before? Activating the cartridge enables you to:- "Enter a game at any level you choose". "Explore all the areas and levels of the game and find the parts of the game you didn't know existed without being killed." Deactivating the cartridge at any point you choose enables you to continue to play the game totally normally.

The Infinity Machine is brought to you at \$24.99 by Mastertronic, producers of incredible value Commodore 64/128K software such as Slugger, 5-a-side Soccer and The Last V8 all available at \$9.99.

An innovative 'hi tech' import that will shock some U.S. software publishers . . .

5

Reader Service No. 124

HIS

This could be the most

exciting product for the C64 in 1986!

Contact the Mastertronic hot line for the secret of eternal life on 301-695 8877. Mastertronic International Inc., 7311b Grove Road, Frederick, Maryland 21701

LEVUER BOARD

"Pro Golf Simulator" By Bruce & Roger Carver

Access welcomes you to the Access welcomes you to the exciting world of professional golf with LEADER BOARD. With amazingly realistic 3-D animation, golfers will face multiple 18-hole golf courses that demand strategy, total concentration and control to come in under par.

LEADER BOARD is the most realistic golf game available because it is actually a simulator that gives you a true perspective view of your golf game.

There are three levels of play so you can compete from amateur to touring profes-sional. You'll get all the fun, aggravation and stimulation true golf competition!

- true golf competitioni Suggested Retail Price 535:95 I to 5 Players Choice of Club; Distance, Type of Shot (hook; Silies; putting) and More Keillstic Sound Joystick: Controlled Multiple 18-Hole Golf Courses Auromatic Scoring Disk: Commodore 128/64, Amiga, Atant 520ST Fractice-Driving Range

- taisilse Urlying







For mail orders, enclose check or money order, plus \$1.00 shipping and handling, and specify machine version desired. Order, by phone on VISA, MasterCharge or C.O.D. by calling (801) 298:9077.

ACCESS SOFTWARE, INC. 2561 South 1560 West Woods Cross, UT 84087 Reader Service No. 119

MACH 128 is a multi-featured enhancement package for the Commodore 128 computer I. either the native 128 or C-64 emulation mode. The easy-to-use cartridge inserts into the expansion port of the Commodore 128 and A handy reset button is also provided on the cartridge for "warm starts" of the computer.

FEATURES •SECURITY KEY

•UNLIMITED BACKUPS • FAST LOAD OPTION •WORKS ON ALL

DISK DRIVES

111

MACH 128 speeds program loadlag by as much as 500% on the 1541 disk drive or the 1571 dis' drive in 1541 mode. In special "warp drive" mode, program loads may be increased up to 700% faster, and "warp" mode may be engaged or disengaged at will, MACH 128 also performs program loads at "burst" speed with the 1571 drive in 128 native operational mode.

ALSO NEW FROM ACCESS **MACH128**" Commodore 128/1571

0

- Auto Boot on Reset
- Loads 95% of all Software Including Copy Protected Games
- Full Help Menu at the Touch of a Key Eliminate 1541 Disk Rattle
- Print Screen (screen dump to printer)
- Restore Basic Frogram (old) Auto Run any Basic Program Open and Close Printer Channels
- with a Single Key Send DOS Command Hex, DecImal, Binary Converter Mode Select Switch
- .
- Suggested Retall Price: \$49.95