
VZ200

Personal Colour Computer



OF VZ200 GAMES

Tim Hartnell and Glen Pringle First published in Australia by:

Dick Smith Menagement Pty, Ltd., PO Box 321, North Ryde, NSW, 2113

Copyright (c) Hartnell and Pringle, 1983

First printing: September, 1983

ISBN 0 949772 20 8

Dick Smith Catalogue No. B 7210

The progress in this book have been included for their instructional value. They have been tested with care but are not guarenteed for any particular purpose. Whilet every care has been taken the publishers cannot be hald responsible for any running mistakes which may occur.

ALL RIGHTS RESERVED

No use whetsoever may be made of the contents of this volume - programs and/or text - except for private study by the purchaser of this volume, without the prior written permission of the copyright holder.

Reproduction in any form or for any purpose is forbidden.

Typesetting and artwork by Interface Publications, Level 25, Nauru House, 80 Collins Street, Melbourne, 3000, Victoria, Australia

Cover artwork by Geoff Culten

INDEX

Intro	du	c t	i	o r	١,	*			+	4				in.		æ			8				•	*							1
BOARD	G	۸Þ	1E	s																											
	In																														
	GO! FO																														
	CH																														
	KN																														
ADVEN	ΙTU	RE																													
	In	4. 6	· m	dı		: †	i	0	ń		į.											2								3	7
	ST																														
	TH		-			_	-		-	,							-				_	-		_							
SIMUL	AT.	10	N	s																											
	In	ti	0	dı	ui-C	t	1	0	n				÷		*		+	H	+	4		a					+			6	1
	HI																														
	RU																														
	CH	A.I	R	M.	A.N	4	0	F		T	H	E		В	0	A	R	D				ė			*				*	7	0
DICE	64	M E	8																												
	In																														
	CH																														
	SE																														
	NO	-	in	E	A'	Γ,							6	ŀ	8			,							+	Ð		4		8	7
	ON																														
	SN																														
	UN	D E	R	1	4	0	17	E	H		+	6	4				u			u	ŧ	4		+	E	4			16	9	7

ARTIFICIAL INTELLIGENCE

																																	03
	E	L	E	Ċ	T	R	0	N	Ι	C		B	R	A	I	N																1	05
	A	H	A	N	u	E	N	5	I	S	,								æ		4		4				+		+			1	11
JUST	F	0	R		F	u	N																										
	I	П	t	r	0	d	u	C	t	í	a	n	1	P	I	Д	N	O							*		#					1	17
																																	19
																																	20
	R	Ò	B	0	T		H	I	N	E	F	Ι	E	L	D			4		*		*		m							9	1	22
Fun	m f	t	h		у	o	u	٢		P	r	1	n	t	8	r																	
																																	26
	В	I	L	L	В	0	Д	A	D				*	•		100				4	ě	-		•		+		*	•	•		1	33
SPAC	E	G	Д	М	E	s																											
	М	0	Ó	N	L	A	N	D	E	R							+								30							1	39
																																	41
BRAI	N	G	A	Н	E	5																											
																																	49
																																	50
																																	53
																																	56
																																	59
																																	62
	F	L	Ī	P	P	E	R								*		*	•	*													1	65
CREA	TI	N	G		٧	0	U	B		0	w	N		G	Д	М	E	s							_		_			_	_	1	67
BOOK																																	
	-	-				_		_			-	-		-	-	-	-	-	7	7	-	7	7	-	*			=			•		- 4

INTRODUCTION



INTRODUCTION

Once upon a time it was not easy to write and play games with computers. Back in the dim, dark past, it could cost you \$80 to \$100 an hour just to rent access to a time-shared mainframe via a terminal. And the only ouput you had was on the printout of a noisy, hard to read teleprinter. Think what those restrictions would have done to your current pattern of spending hours lovingly debugging, and improving, your latest masterpiece.

We, fortunately, do not have to suffer such mediaval conditions. The luxury of having a computer of your own, driving a TV screen, with unrestricted access to the machine, allows you to work for as long as you like creating games and other programs.

In this book, you'll find a collection of our favorite computer games. We hope some of them will soon be up and running on your computer, and are stored with your own favorite programs. They're sure to provide you with a lot of fun in the weeks shead.

(By the way, from now on, we'll use "I" in this book, rather than "we" which sounds too much like the "royal we". "I" seems to read better.)

I've deliberately written the book so that it is 'open-ended'. That is, in contrast to many other collections of games programs on the market, I've assumed you'll want to adept and improve the programs once you get them up and running. Therefore, with many of them I've included program breakdowns, some line by line, so you know what each section of code is doing. As well, the introduction to each section discusses a bit about the philosophy of writing games of that type, has a word or two to say about the basic algorithms which you can use to create games of that sort yourself, and generally aims to give you a solid background against which

you can expand and develop your own games-writing skills.

Near the back of the book you'll even find a section devoted entirely to games ideas which you can convert into computer games.

To maximise the length of program you can get into your machine (and to keep program entry time down to a minimum) few of the programs include instructions. These are in the text. However, if you have the memory (and the inclination) you can easily add a "Do you want instructions" line as part of the initialisation subroutine, and then include a shortened form of the instructions from the text in your program.

I think we should get to the fun parts immediately.

Good game-playing,

Tim Hartnell Glen Pringle

Board Games



Board Games

Some games could not have existed without computers.

Think of the whole range of Space Intruder types of games and the Pacperson ones. These could have not come into being before the computer - using a TV-like screen for output - was developed. Many other games, of course, predate the computer by thousands of years. However, more and more of these traditional games have now been computerised, with board games being as popular with computer games players as they were with players in precomputer days.

In this section of the book, we have a generous crop of board games:

- * GOMOKU
- * FOUR IN A ROW
- * CHECKERS
- KNIGHTSBRIDGE

We'll start this section of the book with a discussion on how board games can be easily modified to make it possible for a computer to handle them. There is a common thread which holds together all the programs in this section of the board, a thread which you can also use to help you develop programs to play your favorite board games.

Look first at this diagram. It shows a checkerboard numbered to make it easy for the computer to handle.

	1	2	3	4	5	6	7	8
8	81	82	83	84	85	86	87	88
7	71	72	73	74	75	76	77	78
6	61	62	63	64	65	66	67	68
5	51	52	53	54	55	56	57	58
4	41	42	43	44	45	46	47	48
3	31	32	33	34	35	36	37	
2		22	23	24		26		28
2	21	22		24	25	20	27	20
1	11	12	13	14	15	16	17	18

You can indicate any square on the board by referring to the number along the left hand side,

(such as 3), then the number along the top (such as 4). In this case, the lines numbered 3 (along the left hand side) and the line numbered 4 (along the top) meet at the square numbered 34. If you wish to move a piece, you can do so by entering the number of the square you're moving from (such as 55), then the number you're moving to (such as 66) and the computer can understand exactly what you're doing. There is no need to change the numbers entered by the human player into another set in order to allow the computer to interpret them.

That is the first 'secret' of writing board gemes so your computer can play them. The second is that a board numbered in this way has another great advantage over one which is simply numbered from one to 64 in order. When you nove a piece in any direction on this board -- no matter where you start -- the difference between the squares is the same.

I'll try to expand on that somewhat cryptic statement. If you move one aquare up and to the right — like the move of a piece in checkers — you will move from, say, 24 to 35; or from 53 to 64; or from 71 to 82. But notice that no matter where you are on the board, the difference between your starting and ending aquares is always 11. If you move diagonally up to the left, you'll move from, say, 26 to 35 (plus 9), or 66 to 75 (elso plus 9) or from 22 to 31 (plus 9 again).

This predictability makes it relatively simple to create a board which the computer can handle.

How the computer plays

Imagine the computer has a checkers piece on the square numbered 24. It could be programmed to check each square on the board, and every time it found one of its own pieces, could check if there was a human piece on the square numbered the same as its

piece (that is, 24 in this example), plus 11 (that is, on 35); and it could check to see whether the square which was 11 past that, 46, was blank. If it found that all these conditions were true, the computer could jump over square 35 into square 46, and cepture the piece currently occupying 35.

This, in essence, is how many computer board games -- from checkers, through reversi, to chess -- work, based on a simple 8 by 8 grid numbered in this way.

If you were writing chass you could specify the moves of the knight by knowing it can always move to squares which are the following 'numerical distance' from the square on which the piece now sits:

21 12 -8 -19 -21 -12 19 8

Try it now, by placing a coin on square number 55, and move it as if it were a knight, working out the mathematical relationship between the starting square, and the square you're moving to. You should find the differences are the same as the numbers listed above.

The programs in this section, and in many other parts of this book, were written in a 'top down' manner, in an attempt to produce a structured program which is relatively easy to follow and modify. Many of the programs were written by entering the following 'bere code' at the start:

- 10 REM NAME OF GAME
- 20 GOSUB 9000: REM INITIALISE
- 30 GOSUB BOOD: REM PRINT BOARD
- 40 GOSUB 1000: REM COMPUTER MOVES
- 50 GOSUB 8000: REM PRINT BOARD
- 60 GOSUB 7000: REM HUMAN MOVES
 - 70 Check if human has won or computer has won and if so branch to end of

game message...

This structure was written, in nearly all cases, before I had the slightest idea how I was to accomplish the goals I had set myself for each of the subroutines.

All programs were written out completely on paper before the computer was even turned on, so that a version of the game could be 'hand run' before starting to actually grapple with the game on the computer. This enable the worst bugs to be caught right at the beginning.

Among the many great advantages I discovered regarding programming on paper in this way was the willingness with which I completely discarded whole blocks of code if they were found to be unworkable. It is much more difficult to decide to erase a whole section of code from a program once you actually have it in the computer than it is to just tear up a piece of paper. The temptation — when lines of program are actually in the computer — is to fiddle with them, in an attempt to make them work, at least after a fashion.

Working on paper, then, tands to avoid having code which really should not be in a program somehow being patched together to make it work. Working with a structured outline, such as that I've described, makes it simple to know which parts of the program carry out which task. I know, for example, in the outline above that the board is printed by the subroutine starting at line 8000. Therefore, if the board comes out looking a bit odd, I know immediately which section of the code I should concentrate on.

As well as helping in the early 'get it working' stage, a structured program tends to invite improvements. Once you have, for example, your own Chackers

First published in Australia by:

Dick Smith Menagement Pty, Ltd., PO Box 321, North Ryde, NSW, 2113

Copyright (c) Hartnell and Pringle, 1983

First printing: September, 1983

ISBN 0 949772 20 8

Dick Smith Catalogue No. B 7210

The progress in this book have been included for their instructional value. They have been tested with care but are not guarenteed for any particular purpose. Whilet every care has been taken the publishers cannot be hald responsible for any running mistakes which may occur.

ALL RIGHTS RESERVED

No use whetevever may be made of the contents of this volume - programs and/or text - except for private study by the purchaser of this volume, without the prior written permission of the copyright holder.

Reproduction in any form or for any purpose is forbidden.

Typesetting and artwork by Interface Publications, Level 25, Nauru House, 80 Collins Street, Melbourna, 3000, Victoria, Australia

Cover artwork by Geoff Culten

program up and running, you can go back to it some time in the future to try and make it play a little better by going just to that part of the code which covers the computer's game. You will not have to wade through vast acres of code, trying to work out just what each line does, and which particular lines control the computer's play.

The methods I've just outlined are used throughout this, and most other sections, of the book. It may prove instructive to look through some of the programs to follow through the listing, and work out which section does what. In many programs, you'll see that I've included lines of asterisks as a REM statement. These break the program into separate modules which should help you follow the program through.

GOMOKU

You'll find GOMOKU an easy game to learn, but one which is almost impossible to win. The computer plays extremely well in this program, which is based on one written by Graham Charlton.

You have to try to get five of your pieces (the H's) in a row in any direction, while the computer is trying to do the same.

Have a look at these board positions from the start of one game I played against the program. Studying the printouts will show you how the game unfolds, and will show you how to play it:

					- *	- 100		189				100				-		-	
2		+						+	2	2				+					2
3				C					3	3		+	+	C					3
4									4	4				+					4
5					H				5	5					H				5
6									6	6			*	C					6
7			Н						7	7			H						7
8						C			8	8	-					C			8
	1	2	3	q	5	6	7	8			1	2	3	24	5	6	7	8	
	1	2	3	4	5	6	7	8			1	2	3	h	5	6	7	8	
1					-	0	1	U	1	1		-	3	15					1
2	*					+	*			2	•	*	*		4				2
						181			2			*	tt	7			10		-
3	*		*	C	*	*	*	+	3	3			-	C			+		3
4	+				*				4			*		ü					
5					H	*			5	5		4			H	C	H		5
6			+	C	C		4		6	6				C	C				6
7			H		H				7	7			H		H		+		7
8						C			8	8						C			8
	1	2	3	N	5	6	7	8	7		1	2	3	N	5	6	7	8	
							-												

```
4 5 6
                                                                                      1
                                    1
                                                                                      2
3
                                                 3
                                                                                      3
                                     3
                                                                                      4
5
                                                                     Н
6
                                                                                     6
                    C
                                    6
                                                                 Ċ
                                                                     C
                                                                                     7
                                                              H
7
                                                                     Н
                                                                             H
8
                                    8
                                                                         C
                                                                                     8
                                                              3
                                                                 4
                                                                     5
                                                                             7
                                                                     5
                                                                         6
1
                                                                                      1
5
                                                 3
3
                                                                                      3
                                                                 C
                                                                                     4
                                                 5
                       C
                                                                 H
                                                                     H
                                                                        C
                    H
                           H
                                                                            H
                                                 6
                                                                 C
                                                                                     6
6
                C
                    C
                                                                     C
                                                                        H
                                                                            H
                                                 7
                        H
                                                             H
                                                                 C
                                                                        H
                                                                            H
                                                                                     7
                                                                                C
             Ħ
                           H
                                                 8
                                                                        C
                                                                                     8
                        C
                                                             3
                                                                    5
                4
                       6
                                                                 4
            3
```

Hera's the listing for your very own game of GOMOKU:


- 10 REM GOMORU
- 20 GDSUB 780
- 30 BOSUB 130
- 40 GOSUB 270
- 50 GOSUB 130
 - 60 GOBUB 350
 - 70 GOSUB 130
 - 80 IF LOS THEN PRINT:PRINT "I WIN!!": 60TU 1040
- 90 GOTO 40
 - 100 E=A
 - 110 E=E+N: IF A(E) C>Z THEN RETURN
 - 120 K=K+1:GOTO 110
- 130 PRINT CHR4 (28)
 - 150 PRINT TAB(7): "1 2 3 4 5 6 7 8"
 - 160 FOR A=1 TO 8: PRINT TAB(3): A: " ";

```
170 FOR B=2 TO 9
180 M=A(Ak10+B)
190 IF M=C THEN PRINT "C ":
200 IF M=H THEN PRINT "H ":
210 IF M=46 THEN PRINT ". ":
220 NEXT B
230 PRINT A
240 NEXT A
250 PRINT TAB(7): "1 2 3 4 5 6 7 8"
260 RETURN
270 PRINT: PRINT
280 PRINT0416, "PLEASE ENTER YOUR MOVE...": PRINT
290 INPUT G
300 G=G+1
310 IF 6<12 OR G>89 OR A(G)<>46 THEN 280
320 Z=H:PRINT@416, L*:PRINT@448. L*
330 A(6) = 7
340 RETURN
350 A=G
360 L=0
370 FOR X=1 TO 4:K=0:N=X(X)
380 GOSUB 100
390 N=-N:GDSUB 100
400 IF KOL THEN L=K
410 NEXT X
420 IF LOS THEN PRINT: PRINT "YOU WIN' ": END
430 T=1
440 IF T<>2 THEN Z=C
450 IF T=2 THEN Z=H
460 G=0:H1=0:L=0
470 FOR A=12 TO 89
480 M=0
490 IF A(A) (>46 THEN 600
500 FOR X=1 TO 4:K=0:N=X(X)
510 GOSUB 100
520 N=-N:GOSUB 100
530 IF KOL THEN HI=0:L=K
540 IF LOK THEN 570
550 IF T=1 AND L<4 OR (T=2 OR T=3) AND LC2 THEN 570
560 M=M+1
570 NEXT X
580 IF MC=H1 THEN 600
```

```
590 H1=M:G=A
600 NEXT A
610 IF H1<>0 THEN 680
620 T=T+1:IF T<>4 THEN 440
630 A=1
640 G=RND (77)+13
650 IF A(G)=46 THEN 680
660 A=A+1:IF A<100 THEN 640
670 PRINT: PRINT "I CONCEDE THE GAME":
             PRINT "TO A MASTER!!": END
680 A(G)=C
690 Z=C: A=G: L=0
700 FOR X=1 TO 4
710 K=0
720 N=X(X)
730 GOSUB 100
740 N=-N1 GDSUB 100
750 IF K>L THEN L=K
760 NEXT X
770 RETURN
                                       ": REM 25 SPACES
780 CLS:L*="
790 DIM A(100), X(4)
800 FOR C=1 TO 8
810 FOR B=2 TO 9
820 A(C*10+B)=46
B30 NEXT B
840 NEXT C
850 FOR Q=1 TO 4
860 READ Z: X(Q) = Z
970 NEXT 0
880 DATA 1,9,10,11
890 H=ASC("H"): C=ASC("C")
900 PRINT: PRINT "ENTER 'Y' IF YOU WANT THE "
910 PRINT "FIRST MOVE, 'N' IF YOU DON'T"
920 N=0
930 N=N+1
940 AS=INKEYS
950 IF A$<>"N" AND A$<>"Y" THEN 930
960 CLS
970 IF As="Y" THEN RETURN
980 FOR J=1 TO RND(12)
990 READ Z
```

1010 A(Z)=C 1020 RETURN 1030 DATA 34,35,44,46,47,54,55,56,57,66,75,84 1040 SDUND 16,3:SDUND 16,2:SOUND 13,4 :SOUND 18,2:SOUND 16,5 1050 SOUND 13,6:END

1000 NEXT J



FOUR IN A ROW

In this game, FOUR IN A ROW, as its name suggests, the aim is to get four of your pieces (the H's) in a line in any direction, before the computer (using the C's) manages to do so.

You indicate your choice of move by specifying the column in which you want to move your piece. The piece then drops to the lowest available position within that column.

The computer plays this game fairly wall, and surprisingly quickly, considering the number of times it can go through those loops within the program.

I was not particularly pleased when I finished the first hand-written version of this program, because it seemed to me that I had taken a 'brute force' approach to solving the problem. I was sure there would be a more clever way to do it. However, I continued with the program, and then entered it into the computer. It won the first game, even though it played a little oddly, so I knew I was onto a winner, despite the programming approach. Then, when thinking about it later I realised that if the program was correctly structured (as it was), had no redundant code (and it hean't, as for as I can see), ran quickly and well, it did not need 'fiddling' to make the programming more tricky. Transparent code is always better than overly clever convoluted code which, although it may occupy less space, and may run a few microseconds faster, is almost impossible to modify.

So the program you have here is my 'brute force' version. It is generously supplied with REM statements so you have little trouble in working out what each section of code does. It should also prove fairly simple to modify, once you have played a few games with it in its present form.

In this version of FOUR IN A ROW, the computer always allows the human to have the first move, and bases its initial move on that made by the human. You may wish to modify the program so that there is an option for the computer to have the opening move.

Before we get to the listing of FOUR IN A ROW, here's one game played against the program:

	-		В	10 11	-	h + - 1	-9-111	011 10	P		9.	20,		
			4					(4)					+	
								+			*		*	*
	4													+
*	+													+
4														
											C			
			H								H	+		
1	2	3	4	5	6	7		1	2	3	4	5	6	7
									4					
									•					
											C			
								H	C	H	H	C		
1	2	3	4	5	6	7		1	2	3	4	5	6	7
	+	+											18	
	+												*	
	+		C		*			C						
		H	H					Ç						
	H													
									C					
	2					7		1	2	3	4	5	6	7

		C	C					+	C	C			
H		C	H				H		C	H			
C		C	H			2	C	C	C	H			
C		H	C	H		H	C	H	H	C	H		H
C	C	H	H	H	Ċ	C	C	C	H	H	H	Ĉ	C
H	H	C	C	C	H	H	В	H	C	C	C	H	H
H	C	H	H	C	C	H	H	C	H	H	C	C	H
1	2	3	貨	5	6	7	1	5	3	4	5	6	7

This is the Listing for FOUR IN A ROW:

10 REM FOUR-IN-A-ROW 20 GOSUB 1090:REM INITIALISE 30 GOSUB 840: REM UPDATE BOARD 40 GOSUB 6801 REM WIN CHECK 50 BOSUE 980: REM HUMAN MOVE 60 GOSUB 860: REM UPDATE BOARD 70 GOSUB A80: REM WIN CHECK BO GOSUB 110: REM COMPUTER MOVE 90 PRINT0320, LB: GOTO 30 100 REM ********* 110 REM COMPUTER MOVE 120 PRINT@320, "PLEASE STAND BY FOR MY MOVE..." 130 B=10 140 B=B+1 150 IF A(B) =- 9 THEN 180 160 IF A(B)=C THEN X=C:60TO 210 170 IF A(B)=H THEN X=H:GOTO 210 180 IF B<77 THEN 140 190 GOTO 480 200 REM 第第第8末第注章米米米米米米米米米米米米米米米米米米米米米米 210 REM FOUR IN A ROW DANGER/CHANCE? 220 REM ACROSS 230 IF A(B+1)=X AND A(B+2)=XAND A(B+3)=E AND A(B+13)<>E THEN 1220 240 IF A(B-1)=X AND A(B-2)=X AND A(B-3)=E AND A(B+7) (>E THEN 1230 250 IF A(B+1)=X AND A(B+2)=X AND A(B-1)=E AND A(B+9) CE THEN 1240

A(B+11) <>E THEN 1250

260 IF A(B-1) = X AND A(B+2) = X AND A(D+1) = E AND

- 270 IF A(B+1)=X AND A(B-1)=X ANDA(B+2)≈E AND A(B+12)<>E THEN 1260
- 280 IF A(B+1) HX AND A(B-1) HX AND A(B-2) HE AND A(B+8) <> E THEN 1270
- 290 IF A(B-1)=X AND A(B-2)=X ANDA(B+1)=E AND A(B+11)()E THEN 1250
- 300 REM DOWN
- 310 IF B>20 THEN IF A(B-10)=X ANDA(B-20)=X AND A(B+10)=E THEN1300
- 320 REM DIAGONALS
- 330 IF A(B+11) = X AND A(B+22) = X ANDA(B-11) = EAND A(B-1) <> E THEN 1240
- 340 IF A(B+9)=X AND A(B+18)=X ANDA(B-9)=E AND A(B+1)<>E THEN 1280
- 360 REM MAKE/BLOCK THREE?
- 370 REM ACROSS
- 380 IF A(B+1)=X AND A(B+2)=E ANDA(B+12)<>E THEN MOVE=8+2:G0T0 450
- 390 IF A(B+1)=X AND A(B-1)=E AND A(B+9)<>E THEN MDVE=B-1:GDTO 650
- 490 IF A(B-1)=X AND A(B-2)=E AND A(B+8)<>E THEN
 MOVE=B-2:GOTG 450
- 410 REM VERTICAL
- 420 IF A(B+10)=X AND A(B-10)=E ANDA(B)<>E THEN MOVE=B-10:GOTO 650
- 430 REM DIAGONAL
- 440 IF A(B+9)=X AND A(B-9)=E AND A(B+1)<>E THEN MOVE=B-9:GUTO 650
- 450 IF B>11 THEN IF A(B+11) = XANDA(B-11) = E AND A(B-1) <> E THEN 1290
- 460 GOTO 180
- 47() REM *********
- 480 REM SINGLE MOVES
- 490 FDR N=1 TO 3
- 500 M(N)=0
- 510 NEXT N
- 520 COUNT=0
- 530 FOR B=11 TD 77
- 540 IF A(B)<>C AND A(B)<>H THEN 600
- 550 IF A(B+1)=E AND A(B+11)<>E THEN COUNT+COUNT+1
 :M(COUNT)=B+1

```
560 IF A(B-1)=E AND A(B+9)<>E THEN COUNT=COUNT+1
:M(COUNT)=B-1

570 IF A(B-10)=E AND A(B)<>E THEN COUNT=COUNT+1
:M(COUNT)=B-10

580 IF A(B-11)=E AND A(B-1)<>E THEN COUNT=COUNT+1
:M(COUNT)=B-11

590 IF A(B-9)=E AND A(B+1)<>E THEN COUNT=COUNT+1
:M(COUNT)=B-9

600 NEXT B
610 IF COUNT<>0 THEN 640
```

420 PRINT "I THINK WE SHOULD CALL IT A DRAW"

630 PRINT: PRINT: PRINT: END

640 MOVE=M(RND(COUNT))

650 A (MOVE) =C

660 RETURN

670 REM WIN CHECK

H=X OBA

700 B=10

710 B=B+1

720 IF A(B) C>X THEN 770

730 IF A(B+1)=X AND A(B+2)=X AND A(B+3)=X THEN 800

740 IF B>30 THEN IF A(B-10)=X ANDA(B-20)=X AND A(B-30)=X THEN BOO

750 IF B>33 THEN IF A(B-11)=X ANDA(B-22)=X AND

A(B-33)=X THEN 800

760 IF B>27 THEN IF A(B-9)=X AND A(B-18)=X AND A(B-27)=X THEN BOO

770 IF B<77 THEN 710

780 IF X=H THEN X=C:GOTO 700

790 RETURN

800 REM WIN FOUND

810 PRINT

820 IF X=H THEN PRINT "YOU'VE BEATEN ME, HUMAN!"

830 IF X=C THEN PRINT "I'VE DEFEATED YOU.

HUMAN!":SDUND 16,3

835 IF X=C THEN SOUND 16,2:SOUND 13,4:SOUND

18,2:50UND 16,5

837 IF X=C THEN SOUND 13.6

840 END

850 REM ********

```
860 REM UPDATE BOARD
870 PRINT CHR$ (28):
BBO FOR K=10 TO 70 STEP 10
890 PRINT 1AB(5):
900 FOR J=1 TO 7
910 PRINT CHR#(A(K+J)):" ":
920 NEXT J:PRINT
930 NEXT K
940 PRINT TAB(5):"1 2 3 4 5 6 7"
950 PRINT: PRINT
960 RETURN
970 REM ********
980 REM HUMAN MOVE
990 PRINT@288, "YOUR MOVE...": PRINT
1000 PRINT@320, "WHICH COLUMN DO YOU WISH TO"
1010 INPUT "MOVE [NTO":J
1020 IFJ
1030 Z=Z+10:PRINT&288,Ls:PRINT Ls:PRINT L$
                                 : PRINT L#: PRINT L#
1040 IF A(Z+10) =E THEN 1030
 1050 IF A(Z)=E THEN A(Z)=H: RETURN
 1060 PRINT@384, "YOU CAN'T MOVE THERE"
 1070 GOTO 1000
 1080 REM *******
1070 REM INITIALISE
1100 CLS
1110 DIM A(109), M(30), P(6)
1120 E=46
1130 H=72:C=67
1140 FOR B=1 TO 109; A(B) =E
 1150 D=H-10#INT (B/10)
1160 IF D=0 OR D>7 OR B<11 OR E>77 THEN A(B)=-9
1170 NEXT B
1180 L4="
                                    : REM 31 SPACES
1190 RETURN
1220 MOVE=8+3:GOTO 650
 1230 MOVE=B-3:GOTO 650
1240 MOVE=8-1:GOTO 650
1250 MOVE=8+1:GDTD 650
1260 MOVE=B+2:GOTO 650
                             1280 MOVE=8-9:80TO 650
                             1290 MOVE-B-11: GOTO 650
1270 MOVE=B-2:60TD 650
1300 IF A(B*20)<>E THEN MOVE=8+10:
                               GOTO 650 ELSE 520
```

CHECKERS

The game of CHECKERS has a long and honorable history. R. C. Bell (in his book Discovering Old Board Games, Shire Publications, Aylesbury, UK, 1980) says it was invented around 1100, "probably in the south of France, using Backgammon teblemen on a chequered chessboard with the Alquerque method of cepture" (pp. 35 - 36). The Encyclopedia of Sports, Games and Pastimes (Fleetway House, London, c.1935) puts it much further back in time: "Forms of it were known in ancient Egypt, Greece and Rome, while the game was played in the mid-seventeenth century much as it is today." (p. 237).

Regardless of its age, it is a very popular game around the world, with many European countries having regional variations on the game of their own. Continental draughts (checkers is generally known as draughts outside the US), for example, is played on a board of 100 squares with each player starting the game with 20 pieces. It was developed in the early 1700's.

This CHECKERS program plays the game you are probably most femiliar with. It plays swiftly, and reasonably well, although its lack of endgame strategy often leads to a dramatic collapse in the final moment of a game.

CHECKERS is played between you and the computer. Each of you is attempting to take (that is jump over to capture, then remove from the board) the other player's pieces, or to confine the opponent's pieces so no more moves are possible.

The game is generally played on a board with 64 squares, which are alternately light and dark. In

this program, the board (as you can see from the sample game we have shortly) is a series of dots, with your pieces shown as H's (for human) and the machine's pieces as C's (for clever).

When the game begins, you're at the bottom of the screen, playing up, and the computer is at the top playing down. As the program is currently set up, the computer always has the first move. If you want the first move then delete line 50.

All moves must be made along diagonals. Individual pieces can only move forward, that is towards the opponent's starting side. Pieces are converted into 'kings' when they reach the back rank across the board. Your kings are shown as K's, the computer's kings are dollar signs. Kings can move either forward or back. After capturing a piece, by jumping over it into the vacant square immediately behind the captured piece, you can move again if there is a further capture which can be made.

COMPUTER: 4 HUMAN: 4

	1	2	3	4	5	6	7	8	
8									8
7			H		ċ		č		7
6				C		C	ù	C	8 7 6 5
5						*	C		5
4			6	H	*		*	H	14
8 7 6 5 4 3 2 1				+		+	H		4 3 2 1
2					+	H		H	2
1	\$		H		\$	+	H		1
	1		3	4	5	6	7	8	

COMPUTER: 6

COMPUTER: 9 COMPUTER: 11 HUMAN: 10

	1	2	3	A	5	6	7	8			1	2	3	4	5	6	7	8	
В		-						-	8	8			-				i.	-	8
7			H						7	7									7
6					*				6	6		K		\$					6
5			\$						5	5								16	5
4									4	4									4
3		ŭ.					K		3	3									3
2		\$			•				2	2		\$							2
1									1	1									1
	1	2	3	4	5	6	7	8			1	2	3	4	5	6	7	8	

This is the complete listing for CHECKERS:

- LO REM CHECKERS
- 20 GOSUB 1010: REM INITIALISE
- 30 REM DELETE LINE 50 FOR HUMAN
- 40 REM TO HAVE FIRST MOVE
- 50 GOTO 90
- 60 REM ****************
- 70 GDSUB 600: REM PRINT BOARD
- 80 GOSUB 760: REM GET AND PRINT HUMAN MOVE
- 90 GOSUB 600: REM PRINT BOARD
- 100 GOSUB 130: REM MAKE MOVE
- 110 GDTD 70
- 120 REM ***************
- 130 FOR X=1 TO 10:S(X)=0:NEXT X
- 140 SC=0:A=89
- 150 A=A-1
- 160 IF @(A)<>C AND Q(A)<>C K THEN 240
- 170 B=0: IF A<29 THEN B=2
- 180 B=B+1
- 190 M=A+N(B)
 - 200 IF MOBB OR MK11 THEN 240
 - 210 IF (Q(M)=H DR Q(M)=HK) AND Q(M+N(B))=E THEN 280
 - 230 IF B(2 OR (Q(A)=CK AND B(4) THEN 180
 - 240 IF A>11 THEN 150
 - 250 FL=0:IF0(22)=C OR 0(24)=C OR0(26)=C OR 0(28)=C
 THEN GOSUB1270

```
240 IF FL=1 THEN 570
270 GOTO 420
280 D(M+N(B))=D(A)=D(M)=E:D(A)=E
290 CO=CO+1
300 GOSUB A00
310 A=M+N(B)
320 B=0
330 B=B+1
340 IF (A+2*N(B)<11 DR A+2*N(B)>98) AND B<4 THEN 330
350 M=A+N(B)
340 IF Q(M) =C AND B>3 THEN RETURN
370 IF (Q(M)=HK) AND Q(M+N(B))=E THEN 330
380 IF B(2 DR (Q(A)=CK AND B(4) THEN 330
390 RETURN
400 IF SC<10 THEN SC=SC+1
410 S(SC)=100*A+B+20; RETURN
420 IF SCHO THEN 470
430 XC=RND(SC)
440 A=INT(S(XC)/100)
450 MmA+N(S(XC)-100*A-20)
460 GOTO 570
470 SC=SC+1:A=RND(88)
480 IF D(A)<>C AND D(A)<>CK THEN 550
490 B=0
500 B=B+1
510 M=A+N(B)
520 IF M>88 OR M<11 THEN 570
530 IF Q(M)=E THEN 570
540 IF B<2 DR Q(A) = CK AND B<4 THEN 500
550 IF 5C<300 THEN 470
560 PRINT: PRINT" I CONCEDE THE GAME": END
570 Q(M)=Q(A):Q(A)=E
580 RETURN
590 REM ****************
600 PRINT CHR$ (28):
610 PRINT" COMPUTER: "CO
520 PRINT"
                    HUMAN: "HU
630 PRINT" 1 2 3 4 5 6 7 8"
640 FOR F=80 TD 10 STEP -10
450 PRINT F/10:" ":
660 FOR G=1 TO 8: PRINT CHR# (Q(G+F)): " ": NEXT G
```

```
670 PRINT F/10: NEXT F
680 PRINT" 12345678"
690 IF CO=12 DR HU=12 THEN 710
700 RETURN
710 IF HU=12 THEN PRINT"YOU HAVE WON!"
720 IF CO=12 THEN PRINT"I HAVE WON!"
730 PRINT"THANKS FOR THE GAME": END
740 REMSKSSSSSSSSSSSSSSSSSSSSS
750 REM 99 TO CONCEDE THE GAME
760 REM HUMAN MOVE
770 PRINT0416, "ENTER YOUR MOVE": PRINT
780 PRINTQ44B. "":: INPUT"FROM":A
790 IF A=99 THEN GOTO 730
800 IF Q(A)() H AND Q(A) () HK THEN 780
810 PRINT0448." ":: INPUT"TO": B
815 IF Q(A)=H AND B<A THEN 810
820 IF Q(B)<>E THEN 810
B25 PRINT9416."
                             ": REM 15 SPACES
830 Q(B)=Q(A):Q(A)=E
835 PRINT@448."
                        ": REM 10 SPACES
840 REM****************
850 FOR T=11 TO 17: IF Q(T)=C THEN Q(T)=CK
840 NEXT T
870 FOR T=82 TO 88:1F Q(T)=H THEN Q(T)=HK
880 NEXT T
390 REMAXXXXXXXXXXXXXXXXXXXX
900 IF ABS(A-B)<12 THEN RETURN
910 TY=RND(10)
920 IF TY<3 THEN PRINT@416, "GOOD MOVE": GOSUB 1340
930 IF TY>7 THEN PRINT@416, "GDT ME!": GOSUB 1340
940 HU=HU+1:Q((A+B)/2)=E:GOSUB 600
950 FOR T=82 TO 88: IF Q(T)=H THEN Q(T)=H THEN Q(T)=H
950 NEXT T
970 PRINT: INPUT"CAN YOU JUMP AGAIN (Y/N)": A#
975 PRINT@416."
980 IF A4<>"Y" THEN RETURN
770 A-B: GOTO 800
1000 REMaxxxxxxxxxxxxxxxxxxxxxxxxxx
1010 REM INITIALISE
1020 CLB: PRINT "PRESS THE SPACE KEY"
1030 IF INKEY$<> " " THEN 1030
1040 DLS
1050 PRINT"PLEASE STAND BY"
```

```
1060 DIM @(99).N(4).S(10)
1070 H=72:HK=75
10B0 C=67:CK=36
1090 E=32:0F=-99
1100 FOR M=1 TO 99:0(M)=0F:NEXT M
1110 FOR M=1 TO 64
1120 READ D.G
1130 Q(D) =G: NEXT M
1140 DATA 81.46.82,67.83,46.84,67.85,46.86,67.87,46
1150 DATA 88,67,71,67,72,46,73,67,74,46,75,67,76,46
1160 DATA 77,67,78,46,61,46,62,67,63,46,64,67
1170 DATA 65.46,66.67.67.46,68,67,51.32,52.46
1180 DATA 53,32,54,46,55,32,56,46,57,32,58,46
1190 DATA 41,46,42,32,43,46,44,32,45,46,46,32
1200 DATA 47,46,48,32,31,72,32,46,33,72,34,46,35,72
1210 DATA 36,46,37,72,38,46,21,46,22,72,23,46,24,72
1220 DATA 25,46,26,72,27,46,28,72,11,72,12,46,13,72
1230 DATA 14,46,15,72,16,46,17,72,18,46
1240 FOR M=1 TO 4: READ X: N(M) = X: NEXT M
1250 DATA -11,-9,11,9
1260 CO=0:HU=0:RETURN
```

1270 IF Q(22)=C AND Q(11)=E THEN A=22:M=11:FL=1:RETURN 1280 IF Q(22)=C AND Q(13)=E THEN A=22:M=13:FL=1:RETURN 1290 IF Q(24)=C AND Q(13)=E THEN A=24:M=13:FL=1:RETURN 1300 IF Q(24)=C AND Q(15)=E THEN A=24:M=15:FL=1:RETURN 1310 IF Q(26)=C AND Q(15)=E THEN A=26:M=15:FL=1:RETURN 1320 IF Q(26)=C AND Q(17)=E THEN A=26:M=17:FL=1:RETURN 1330 RETURN 1340 FOR Q=1 TD 1000:NEXT Q:RETURN

> COMPUTER: 0 HUMAN: 0

6 3 4 . C C 8 C . C 7 . C C C C 4 C H H . н. н. H H . H . H . 1 1 2 3 4 5 6 7

KNIGHTSBRIDGE

It is played on a seven by seven board. The computer tells you which piece you must move (each piece is indicated by entering a two-digit number, the first being the co-ordinates of the square you're moving to down the side of the board, the second digit being the co-ordinates of the square across the top), and then leaves you to decide where you will move to. All pieces move like Chess knights, and all moves are checked to see if they are legal before you are allowed to move.

You capture by landing on top of an enemy piece. The first player to capture five of the enemy's seven pieces is the winner. There are no multiple jumps.

You'll find the computer plays swiftly and well.

					E OR		15	0			A DI	-				г.	0 5 0		
	1	2	3	4	5	6	7			1	2	3	4	5	6	7			
7	C	C	Ċ	C	Ċ	C	C	7				-		-	_	-			
6			4		+			à.	7	C	C	C	¢	¢	C		7		
5				4	+			5	6			,	,	•			6		
4	4							4	5	e	4		ė		¢		5		
3		+						3	4	+			+		+		4		
2								2	3	+		,	Н		,		3		
- 1	H	H	#1	H	H	H	H	1	2	ū			4		+	,	2		
	15.	-		_	_	-			1	H	Н	H	H	i	H	H	2		
	1	2	3	4	5	6	7			,		-				-			
MIVE	TO	M	OVI	Ξ	THE	E	PIE	CE ON 7	7	1	2	3	4	5	b	7			
									YOU 7 34	MI,	IŞ1	H	OV	Ē	11	E	PIECE	OM	15

- 10 REM KNIGHTSBRIDSE
 - 20 BOSUB 760 : REM INITIALISE
 - 30 GOSUB 490 : REN PRINT BOARD
 - 40 IF HUS OR COST THEN 480 : REN END OF GAME
 - 50 GOSUB 300 : REN COMPUTER MOVE
 - 60 GOSUB 490 : REM PRONT BOARD
- 70 IF HU=5 OR CO+5 THEN 680 : REM END OF GAME
- 80 GOSUB 110 : REM PLAYER MOVES
 - 90 GOTO 30
 - 100 REN CHARLESTERRERERERERERER
 - 110 REN PLATER MOVES
- 120 0=0
 - 130 M=RMD(61)+11
 - 140 0=0+1
 - 150 IF R=500 THEN 580
 - 180 IF HONE ()72 THEN 130
 - 170 PRINT'YOU MUST MOVE THE PIECE ON'N
- 180 IMPUT M
 - 190 DF N=99 THEN Q+500:BOTO 480
 - 200 REM 888 CHECK IF MOVE LEGAL 888
 - 210 P=0
 - 220 CT=1
 - 230 IF M+1 (CT) +N THEN P=1
 - 240 IF CT(8 THEN CT=CT+1:60T0 230
 - 250 IF P=0 THEN PRINT" ILLEGAL MOVE": 80TO 180
 - 260 IF HON)=67 THEN HU-HU+1: PRINT*WELL PLAYED!":FORR-170500: NEXT
 - 270 H(M)=460H(N)=72
 - 280 RETURN

 - 300 REM COMPUTER NOVES
 - 210 01=0
 - 320 @1=01+1
 - 334 K=RND(66)+11
 - 340 IF 91-500 THEW 680
 - 350 IF #0K)()67 THEN 320
 - 360 PRINT"! HAVE TO MOVE THE PIECE ON"K
 - 365 FOR F=1 TO 3000: NEIT F
 - 370 No1
 - 380 OF K+Z INI (1) OR K+Z (N) >77 THEN 400
 - 385 IF HIK+2(N) I=72 THEN PRINT "SOTCHA" 1": FOR F=1 TO 1500: MEXT F
 - 390 JF HIX+2(N) 1=72 THEN CO+CO+1:60TO 450
 - 400 IF WOR THEN W-W+1:80T0 380

```
410 W-1
 420 EF (K+Z(N)(11 OR K+Z(W))77) AND NOB THEN N=N+1:60TO 420
430 IF H(K+Z(M))-(>46 AND WC8 THEN M+N+1:50TO 430
440 IF N=8 AND H(K+Z(W))() 46 THEN 01=500:80TB 480
#50 X=K:Y=K+2(m)
460 H(1)=46:E(1)=67
470 RETURN
480 REM 11111111111111111111111111111
470 REM PRINT BOARD
500 CLS
516 PRINT TAI(8): "MY SCORE IS"CO
520 PRINT TAB(8): "YOUR SCORE IS "HU
530 PRINT
540 PRINT TAB(8):"1 2 3 4 5 6 7"
550 PRINT TAB(8); "-----
560 FOR M=70 TO 10 STEP -10
570 PRINT TAB(5):N/10:
580 FOR N=1 TO 7
590 PRINT CHR4 (H(M+N));* *;
600 MEST N
610 PRINT M/10
620 MEST W
630 PRINT TAB(8): "----"
640 PRINT TAB(8):"1 2 3 4 5 6 7"
660 RETURN
670 REM BERRESSERBERGERESERBERG
680 REM END OF GAME
690 BOSUB 490
700 IF HU=5 THEM PRINT*YOU HAVE BEATEN ME, YOU, HUMAN*
710 IF CO=5 THEN GOSUB 920
720 IF 0=500 THEN PRINT'! ACCEPT YOUR WISH TO CONCEDE"
730 IF 01=500 THEM PRINT"I CONCEDE TO A MASTER*
740 END
750 REM CONTRACTOR CON
740 REM INITIALISE
770 CLS: PRINT'PLEASE STAND BY.... NUMAN'
780 DIM H(100), Z(B)
790 1=0:01=0:0=0
800 MU=0: CO=0: REM SCORES
810 FOR A=1 TO 99
820 IF A)77 OR A=70 OR A=60 DR A=68 OR A=69 OR A=50 THEN NEXT A
```

- 830 IF 4=59 OR A=40 OR A=48 DR A=49 DR A=30 DR A=38 THEN NEIT A
- 840 IF A=19 ORA=20 DRA=28 DRA=29 DRA=18 ORA=19 ORA<11 THEN METT
- 850 H(A)=46
- 860 [F A)70 AND ACTS THEN H(A)=67
- 870 IF A)to AND A(18 THEN H(A)=72
- 875 IF A)99 THEN 890
- 880 NEXT A
- 890 FOR A=| TO 8: READ ZIA): NEXT A
- 900 DATA -8,-21,-12,-19,19,12,21,8
- 910 RETURN
- 920 PRINT"THIS VICTORY IS THE FIRST": PRINT"STEP IN DUR PLAN TO";
- 930 PRINT' TAKE": PRINT'OVER THE ENTIRE EARTH!": RETURN

Adventure



Adventure

Down into the depths of derkness you go. Armed with only your computer, and your keen mind, you have decided to take on the forces of svil.

You may be on a desert island, inside a haunted house, within a dungeon deep within the bowels of the earth, or trapped in a cave system on a planet 'somewhere in a galaxy far away'.

ADVENTURE games take place in all these scenerios, and a thousand more beside. Come with us now, as we discover the excitement of the worlds of ADVENTURE.

The word ADVENTURE is used to describe the class of computer games in which the player moves through an alternative reality. In this 'otherworld' there are monsters to be fought, treasures to be discovered, maps to be made, and puzzles to be solved.

Many people feel that ADVENTURE games are the most exciting games which can be played with a computer. If you are interested in role-playing games like TSR Hobbies' Dungeons and Dragons (the game and name are registered trademarks of TSR), then you're certain to enjoy playing ADVENTURE.

I've included two ADVENTURE-like programs in this book. Both are reasonably difficult to solve, but are most enjoyable. Neither of them are so hard to work out you'll give up in frustration.

One feature of true ADVENTURE games is that the reality they model is <u>consistent</u>. That is, the world created within the ADVENTURE program is solid, end — apart from any events specific to that game, such as an earthquake, or a magic spell — the parts of

the world do not shift in a random fashion. If you walk past a 'gnarled and twisted oak, with the initials of your best friend carved in the trunk' when going down a certain woodland park, the same oak should still be there when you return. In a properly constructed ADVENTURE the rivers stay in place, the dungeon walls do not mysteriously move and shift every time you turn your back, and objects you put down in one cave within an underground labyrinth do not suddenly appear of their own volition a hundred caves away (unless, of course, they've been blessed with some form of magical autotransportation).

Map-making is one of the true ADVENTURE-players skills and delight. Working your way through an imaginary (but self-consistent) environment, tackling monsters and collecting treasures, solving puzzles as you go up and down staircases and chutes, explore side tunnels, get lost in self-circling mazes, and so on is only fascinating if the world you are exploring is mappable. You should, for example, be able to expect both ends of a tunnel to always emerge in the same spots, so when you come across one entrance to that tunnel later on in a game from a different position, you will have a new, useful clue to further flesh out your map of the environment. All the 'worlds' created in the games in this section of your book are mappable.

Role-playing is part of life. There are sure to be many situations in your everyday activities when you, to some extent, are forced to adopt a role. Most jobs, unfortunately, expect you to behave as if the needs and goals of the company were your own needs and goals, that the enthusiasm you project each day to customers and follow-workers were your own, inner enthusiasms, and so on. You may well find that, in new situations, you have learnt to mask your lack of ease by acting confident, and at ease, discovering that — if you do it skillfully — people take the projected role as if it were your true self.

The role-playing which takes place within the imaginary environments of an ADVENTURE game is for more interesting, and is generally for removed from the self of your everyday life. When you think about it, even playing games like 'Cops and Robbers' is an exercise in role-playing.

So, we've all had experience in role-playing, even if some of it was not as much fun as taking part in long-range campaigns to rescue a handsome prince, trapped within a tower. The ADVENTURES given in this book are by no means as elaborate as some of the ones offered for sale for your computer, but they are more carefully and consistently organised than many I have seen, and -- as a bonus -- give you frameworks within which you can construct ADVENTURE programs of your own.

Role-playing games which involve other people. Such as TSR's D & D which I mentioned sarlier, generally have a great deal of flexibility in development as a game proceeds. Under the control of a good Dungsonmaster, a role-playing game can develop and avolve in directions which he or she had not even imagined when setting up the initial scenario. Unfortunately, computer role-playing games cannot be so flexible. In many ways when playing ADVENTURE with a computer, you are trying to solve a puzzle, or series of them. which the programmer has created. The computer can be used to help set up the initial scenario and determine where objects will be located, and perhaps where a particular stairwell will lead, but the overall shape to the environment is fixed by the programmer when the game is written.

You can see this in action, for example, in our program STRONGHOLD OF THE DWARVEN LORDS where you have to work your way through a maze to discover where the Dwarven treasure is stowed. The computer actually hides the treasure, and modifies the '3-D maze' to some extent, but that is all. Of course, the computer is also used to produce the feedback to the player as the game is underway, and its role there is very valuable.

Once upon a time, war campaigns were re-enacted on table tops. Napoleonic battles were fought and won on large sheets of card marked with rivers and woods, as players re-enacted major engagements within wars, or created their own. Wargemers found the pleasure of the games they played could be increased if attention were paid as much (if not more) to the individuals they were fighting with, rather than just with squade of soldiers. This attention to individual identity lead directly into the role-playing games we have today, as gamers discovered how rewarding it was to take on the role of a particular leader.

Our Dungeons and Dragons developed directly from the war games where players took on the identities of individuals within battles. Two gamers, Dave Arnson and E. Gary Gygax decided to codify an entirely separate reality, which they initially gave to the world in 1974 as a boxed set of three booklets under the title <u>Dungeons and Dragons</u>. The game become an enormous success, and now hundreds of thousands of people spend a significant portion of their leisure plunging into the depths of the earth, as clerics, trolls, magaicians and sorcerers, exploring, fighting, conquering — and occasionally dying — as they go.

The original D & D ides soon spawned a host of other games, such as Runequest (Chaosium Ltd, Albany, California), Bushido and Chivalry & Sorcery (Fantasy Games Unlimited, Roslyn, New York), Tunnels & Trolls (Flying Buffalo, Inc., Scottsdale, Arizona), Traveller (Game Designers' Workshop, Bloomington, Illinois) and Heroes of Olympus (Task Force Games, Amerillo, Texas).

Will Crowther and Don Woods entered computer history in 1976 by putting the world's first role-playing game -- just called ADVENTURE -- onto a mainframe computer at Stanford University. (The program was actually written by Crowther, and elaborated by

Woods, although today both men are generally credited with development of the program.) Although the game quickly became a cult-pursuit all over America, the floodgates to computer ADVENTURE-gaming did not open until microcomputers put machine-power — and computer time — into the hands of millions. Cheaper memory enabled extremely elaborate adventures to be created, and so now the computer ADVENTURE gamer is extremely well served.

Crowther and Woods perhaps created better than they knew. Even today, despite the multitude of programs available, the original ADVENTURE is still going strong. At least five companies at present are selling versions of the original ADVENTURE for the Apple elone.

This original program was written in Fortran, and when it was added to a free software-exchange library (Decus) organised by the Digital Equipment Computer Users' Society (most of whom used Dec's DCP-11 systems), it soon became the most-used program in the library. Two years later, another adventure program, Dungeon was added to Decus. This program which took the ADVENTURE idea much further than Crowther's program, was written by Tim Anderson, Marc Blank, Bruce Daniels and Dave Lebling, all of the Programming Technology Division of the MIT Laboratory for Computer Science.

The Addison-Wesley Book of Apple Computer Software (adited by Jeffrey Stanton and John Dickey, The Book Co., Lawndale, California, 1981) devotes 29 pages to describing fantasy, role-playing, adventure and war simulation games available for the Apple II. If the support for that computer is so good in this field of software, it indicates that many other popular computers are also well-supported.

Although there is a trend towards graphic-besed adventures, rather than the classic text-based ones, the attraction of text programs continues. Just as

television did not make radio obsolete — because the imagination is stronger than anything man con make — so graphic adventures have not taken away the special value of text-based games, where the mind is triggered to produce worlds far more fantastic than any that a clever programmer could draw using the sophisticated graphics evailable on many of today's machines.

One of the leading companies in the world producing ADVENTURE programs is Adventure International, founded by Scott Adams. His company has some of the most imaginative displays at computer shows of anyone in the games software field, and it is good to know his programs are as exciting as his show displays. Make sure you experience the pleasure of playing a Scott Adams adventure program in due course, and you'll see how far the genre has been extended.

I met Scott in Atlanta one day at a computer show and found him friendly, quiet and reserved. Somehow, I'd expected him to be like a warlock from one of his dungeons, or a dragon from one of the cave systems. However, some behaviour was more in keeping with my expectations. It was Hallowsen, and Scott and his crew were all dressed to the nines as charactors out of some of the programs. The same approach to life which had him tell his staff to come to work in fancy dress permestes his programs. Start with the programs here, which are much simpler to solve then progress such as Scott's, and then graduate to the commercial programs. Perhaps his program Adventureland would be a good place to begin, before you move on to some of his other games, and onto those produced by other companies.

I guess it's time now to introduce you to the adventure programs in this book. If you'd like to know more about the field, to help you write your

own programs, there is a vast body of Literature which is of interest. It includes:

- PUTTING ADVENTURE IN ADVENTURE GAMES article in Creative Computing, August 1981, by Robert Plamondon

- GRAPHIC ADVENTURES ON THE ATARI - article in Creative Computing , August 1982, by John Anderson

- FANTASY GAMES (parts one and two) - articles in Creative Computing, issues of March 1981 (part one) and May 1981 (part two) by David Luber

- AN ADVENTURE IN SMALL COMPUTER GAME SIMULATION - article by Scott Adams (when he was just about unknown!) in Creative Computing, way back in August 1979

- KINGS OF THE CASTLE WALLS - article in

Practical Computing, Merch 1982, by Dennis Ellis

- ADVENTURE WRITING - this is an immensely valuable 16-page booklet, distributed by Aardvark-80, 2352 S. Commerce, Walled Lake, MI 48088 (313 669 3110) for around \$5.00. It explains the whole background of adventure game writing, and includes a complete adventure program, Deathship. If you read nothing else in the field, you should get hold of this booklet if you really want to discover how to write adventure games

- FANTASY ROLE-PLAYING GAMES - Holmes, J. Eric

(Hippocrene Books, Inc., New York, 1981)

- WHAT IS DUNGEONS AND DRAGONS? - Butterfield John, Perker Philip, and Honigmann David (Penguin

Books, New York, 1982)

- DICING WITH DRAGONS - AN INTRODUCTION TO ROLE-PLAYING GAMES - Livingstone, Ian (Routledge & Kegan Paul, London Melbourne and Henley)

STRONGHOLD OF THE DWARVEN LORDS

Deep beneath the earth you go, far into the Dwarven Heartland. Danger is on every side as you descend, but your greed draws you on. Searching through the dusty stacks of uncatalogued manuscripts in room 5468 of the British Museum, you came across a faded, and almost illegible map to a Dwarven hoard of gold, and since that day, you have been obsessed with the idea of finding it.

As you go down into the labyrinth, you realise that the Dwarven Lords, who secreted the gold here 7389 years ago, have long since become extinct, so the main danger you face is from the layout of the covern system itself, rather than from Guards of the Stronghold.

In STRONGHOLD OF THE DWARVEN LORDS you are in a covern which holds the gold. Each time you play this game, the gold can be in one of three places. The only information you get as to your progress is information provided by the Dwarven Source Beam which you found as you made your way into the cave system. This gives you feedback efter each move as to the location of the gold, but you need to learn how to interpret the information it gives you before you'll be able to make much use of it.

The other information you get is in the form of a

straight statement regarding the directions you can move from your present position. After each move ('step'), you'll be given a screen display like the following:

STEP NUMBER 49

NORTH: WALL SOUTH: OPEN EAST: WALL WEST: OPEN

THE DWARVEN SOURCE BEAM READS 10

Then you'll be asked to enter the direction you want to move, as follows:

WHICH DIRECTION DO YOU WANT TO HOVE?

N - NORTH, S - SOUTH C - EAST, W - WEST, H - HELP

You will not, as you probably realise, be allowed to walk through walls.

The aim of the game, needless to sey, is to reach the Dwarven riches as quickly as possible. To aid you, there is a map of the cavern system from above, which you can call up from time to time.

There are two catches to calling up a map of this type. Firstly, although you are shown, the location of the gold is not. Secondly, each time you enter 'H' to get a look at the map, you'll be penalised 15

steps. Therefore, it is in your interests to use the Help option as few times as possible.

Although there are some features which are common to each and every cavern generated by this program (dictated by the data statements from 860 to 950), the cevern is not identical from run to run. As well as that, as I mentioned earlier, the gold itself can be in one of three locations within the cave system.

The output of the program, as it is given in terms of the directions you can take from your present position, could be modified to produce a '3-D maze' output. You know, from move to move, which direction you're facing, and the computer knows which directions from that position represent possible moves. You would need to add a subroutine which drew a picture of the situation immediately in front of you, choosing from a bank of pictures (one with the area straight in front of you clear but with the walls solid on either side of you, another with extrances to the right and to the left but with the path straight ahead blocked off, and so on) to

produce a continuous picture of the scene shead. This can be most effective, and may well be worth implementing on your system.

Now, here is the listing of STRONGHOLD OF THE DWARVEN LORDS so you can start trekking for gold:

```
10 REM STRONGHOLD OF THE DWARVEN LORDS
```

- 20 SESUB 640
- 36 SOSUB 480
- 40 REM 10101018111111111111111
- 50 M=M+1:1F M)150 THEN BOTO 960
- 60 CLS:PRINT: PRINT
- 70 PRINT "STEP NUMBER"H
- 80 PRINT
- 90 PRINT'NORTH: ":
- 100 IF AID+1.E)+S THEN PRINT" OPEN"
- 110 IF A(D+1, E) = 1 THEN PRINT"WALL"
- 120 PRINT "SOUTH: ":
- 130 IF A(D-1, E)=S THEN PRINT"DPEN"
- 140 IF A(D-1, E)=X THEN PRINT"MALL"
- 150 PRINT "EAST: ":
- 160 IF A(D, E+1)=S THEN PRIMI"DPEN"
- 170 IF AID, E+1)=1 THEN PRIMI "WALL"
- 180 PRINT "WEST: ";
- 190 IF A(D, E-1) = S THEN PRINT*OPEN
- 200 IF A(D, E-1)=1 THEN PRINT MALL
- 210 PRINT
- 220 PRINT*THE DWARVEN SOURCE BEAR READS*;
- 230 PRINT 1004AB512-0)+104AB5(Y-E)
- 250 PRINT
- 260 PRINT'WHICH DERECTION DO YOU WANT'
- 270 PRINT*TO MOVE?*
- 280 PRINT: PRINT"N-MORTH, 5-SOUTH"
- 290 PRINT'E-EAST, W-WEST, H-HELP"
- 295 Z4+1MKEY#
- 300 As=INKEYs: IF As="S"ORAs="N"ORAs="E"ORAs="N"ORAs="H" THEN 310
- 202 8040 300
- 310 IF AG="N" AMD AID+1,E1=X THEN 300
- 320 IF AR= "5" AND ALD-1, E) = X THEN 300
- 330 IF As="E" AND A(D,E+1) = I THEN 300
- 340 IF A\$="W" AND A(D, E-1) = 1 THEN 300

```
790 FOR F=1 TO 68
BOD READ B.C
810 A(B,C)=S
820 NEXT F
830 8=-15
840 RETURN
850 REM BESERREBBERBERBERBER
860 DATA 2,2,2,3,2,4,2,5,2,6,2,7
870 DATA 3.7.4.7.5.7.5.6.5.5.5.4.5.3.6.3
880 DATA 7.3.7.4.7.5.7.6.7.7.7.8.7.9.9.8
890 DATA 9,9,10,8,10,7,10,6,10,5,10,4,8,8
900 DATA 10.3.11.3.12.3.13.3.14.3.14.2.7.10
910 DATA 6,10,5,10,4,10,3,10,2,10,2,11,2,12
920 DATA 2,13,2,14,6,11,6,12,6,13,6,14,7,12
930 DATA 14,12,8,12,8,14,9,12,9,13,9,14,10,12
940 DATA 11, 9, 11, 10, 11, 11, 11, 12, 12, 9, 13, 9, 13, 10
950 BATA 13, 11, 13, 12, 13, 13, 13, 14, 14, 14
```

960 SOUND 8,6:SOUND 6,6:SOUND 4,8:FOR J=1 TO 1000:NEXT J 970 PRINT:PRINT:PRINT "AFTER"M"STEPS, YOU HAVEN'T BEEN"

980 PRINT "ABLE TO FIND THE DWARVEN": PRINTTAB(10): "TREASURE!! "

990 PRINT "SHAME ON YOU...."

1000 EBSUB 500: FOR J=1 TO 2010: NEIT: END

THE DUKE OF DRAGONFEAR

THE DUKE OF DRAGONFEAR puts you into another grid system world, but one which is populated with a range of fearsome possibilities including pits containing quicksand or dragons, as well as megic caves which can transport you at random within the land of Dragonworld, and caves filled with Dragon's gold.

When you first run the progrem, you'll get this quick peek at a map of Dragonworld:

In this map, X represents a wall you cannot pass or a cave you cannot enter, H (for human) is you starting in about the centre of the system, \$ is the treasure caves, ? the magic transportation caves, D represents dragons and Q tells you that cave contains quicksand. Obviously this is a world filled with potential pleasures as well as dangers.

If you're a veteran of computer games, you may well recognise that THE DUKE OF DRAGONFEAR is a development of the Hunt the Wumpus games. Wumpus is one of the grand old standards of computer games, in which

you are in a cave system, looking for one or more mythical beasts known, in the singular (and these are most singular beasts) as Wumpus. Wumpii we are assured, by those who care about such things, is the plural. Anyway, in essence, a grid is set up in such genes, and objects, people, effects, monsters and whatever else you choose are placed at locations on the grid. From time to time, if you so decide, one or more of the contents of specific cells of the grid may move. The human player, of course, can also move from cell to cell within the grid.

Generally, there is no overall visible map of the system, although some programs (such as THE DUKE OF DRAGONFEAR) do provide such information for players. The very first Wumpus game was written by Gragory Yob in 1875. In David Ahl's superb book More BASIC Computer Games (Creative Computing Press, Morristown, New Jersey, 1979), Mr Yob explains how he was visiting People's Computer Company, in Manlo Park, California, to see the programs they were developing, and he noticed there were three 'hunt the something' programs being written, each on a 10 X 10 grid, and each of which gave feedback to the player in terms of 'no, no...try to the northwest'.

Disenchanted, Mr Yob returned to a lonely timesharing terminal (back in those socient days, gentle reader, human beings did not have little computers at their back and call) and hammered out the program which eventually became the very first 'Hunt the Wumpus'. Mr Yob had the creature dwelling in a docacahedron-shaped cave system.

Mr Yob's inventive genius did not stop at this point. He peopled the cave with 'magic bats' which moved you from place within the system at random, with bottomless pits, and ensured that the arrows with which you were equipped when you entered the system could fly round corners.

You can see now how this framework became the heart

of the Wumpus programs which have proliferated around the world and which formed the very basic framework upon which THE DUKE OF DRAGONFEAR is based. This program gives you more control on the outcome of the program, adds treasure to the caves, and imposes a time-limit to your game.

As well, you are equipped with a 'magic amulet' which can see into the caves which are around you. Unfortunately, because you're not much of a whizz when it comes to envoking magic, the old amulet doesn't work too well. It can only tell you of the contents of one of the eight caves surrounding the one in which you stand, and worse than this does not tell you which of the eight it is referring to. It

is not es bad as it may sound. You'll be surprised at how much use you can make of the limited information the amulet provides. As well, you'll get a brief glimpse of the cave system from above at the start of the game, and from time to time as it goes on.

This is the program Listing to enable you to become THE DUKE OF DRAGONFEAR:

- 10 REM DUKE OF DRAGONFEAR
- 30 CLS:PRINT:PRINT:PRINT
- 40 GDSUB 1200

20 GÖSUB 1280

- 50 Q=RND(7)-1
- 60 1F 0=0 AND E<>55 THEN GOSUB 1200
- 70 CLS:PRINT:PRINT:PRINT "DUKE "A\$", YOU ARE IN CAVE"E
- 80 IF 6>0 THEN PRINT "YOU ARE CARRYING \$"6"

WORTH OF GOLD"

- 90 GOSUB 760
- 100 PRINT: PRINT "YOU HAVE "25-H"UNITS OF CHARISMA LEFT"
- 110 PRINT: PRINT "WHAT DO YOU WANT TO DO?"
- 120 PRINT 'N MOVE NORTH, S MOVE SOUTH"
- 130 PRINT "E MOVE EAST. W MOVE WEST"
- 140 PRINT "F FIGHT A DRAGON, Q QUIT"
- 150 INPUT 2s:U=0:IFZs="N"ORZs="S"ORZs="E"ORZs="W"

DRZ##"F"THEN160

- 155 IF Z\$<)"Q" THEN 150
- 160 IF Z\$="N"ANDA(E-10)=88 OR Z\$="S" AND A(E+10)

-88 THEN 1620 162 IF Z\$="E" AND A(E+1) =BB DR Z\$="W" AND A(E-1)

#8B THEN 1620

- 170 IF Z\$="Q" THEN Q=9:80TO 1170
- 180 A(E)=46: IF Z#="N" THEN E=E-10
- 190 IF Z4="S" THEN E=E+10
- 200 IF Z\$="E" THEN E=E+1
- 210 IF Z#="W" THEN E=E-1
- 220 IF Z\$="F" THEN GOSUB 930
- 230 IF A(E)=63 THEN GOSUB 310: REM MAGIC
- 240 IF A(E)=68 THEN GOSUB 400: REM DRAGON
- 250 IF A(E)=81 THEN GOSUB 550: REM QUICKSAND
- 260 IF A(E)=36 THEN GOSUB 630: REM GOLD
- 270 H=H+1:IF H=25 THEN Q=9:GOTO 1160
- 280 GDSUB 1610
- 290 BOTO 50
- 300 RFM sassassassassassassassassas
- 310 REM MAGIC
- 320 PRINT: PRINT "DUKE "A\$", YOU'VE STUMBLED"
- 330 PRINT "INTO A MAGIC CAVE, AND NOW YOU'LL"
- 340 PRINT "BE WHISKED OFF TO ANOTHER CAVE...."

```
350 GDSUB (610
360 \text{ A(E)} = 46
370 E=RND(76)+12: IF A(E)=88 THEN 370
380 RETURN
390 REM aasaasaasaasaasaasaasaasaa
400 REM DRABON
410 PRINT "YOU HAVE WANDERED INTO A DRAGON'S"
420 PRINT "LAIR...START SAYING YOUR PRAYERS"
430 GOSUB 1610
440 M=RND(10000)/10000; IFM<.2THENPRINT"IT HAS
                                  FLOWN AWAY": RETURN
450 PRINT "IT AWAKENS ... AND IT HAS SEEN YOU"
460 GDSUB 1610
470 IF M>.849999 THEN PRINT "BUT IT HAS RECENTLY EATEN
475 IF M>.849999 THEN PRINT "AND SO GOES BACK TO
                                      SLEEP" RETURN
480 PRINT "AND NOW IT ATTACKS ....."
490 BOSUB 1610
500 IF M>.95 THEN PRINT "BUT YOU FIGHT BACK....AND
                                         WIN": RETURN
510 PRINT "GOODBYE DUKE "AS
520 GOSUB 1410:SOUND 1.8:SOUND 1.8:SOUND 1.8
530 Q=9:60T0 1160
540 REM 水油水水水水水水水水水水水水油煮煮煮煮煮煮煮煮
550 REM QUICKSAND
560 FOR J=1 TO 12
570 FOR K=1 TO J:PRINT " "::NEXT K
580 PRINT "HORRORS...QUICKSAND!": SOUND 31-J.1
590 FOR D=1 TO 100: NEXT D
600 NEXT J
610 0=9:H=0:GDTD 1160
620 REM 就需求需求需求申请求法未决定法需求需求需求
630 REM TREASURE
640 K=RND (100) +100
650 FOR J=1 TO 12
GAO FOR Z=1 TO J:PRINT " "::NEXT Z
670 PRINT "IREASURE ! ! !"
680 FOR U=1 TO 150:NEXT (L
690 NEXT J:SOUND 16,2:SOUND 18,2:SOUND 20,2:SOUND 21,5
700 GOSUB 1610
710 PRINT: PRINT "YOU'VE FOUND A HOARD OF"
720 PRINT: PRINT "DRAGON-GOLD, WORTH 5"K
730 B=B+K
```

```
740 RETURN
750 REM ***********
760 REM AMULET DETAILS
770 Y=1
780 L=A(E+P(Y))
790 IF L<>46 THEN 820
800 IF Y<8 THEN Y=Y+1:00TO 780
810 IF L=46 THEN RETURN
820 PRINT "YOUR AMULET SIGNALS THAT"
830 PRINT "THERE IS ":
840 IF L=88 THEN PRINT "A SOLID WALL":
850 IF L=63 THEN PRINT "A MAGIC CAVE":
860 IF L=68 THEN PRINT "A DRAGON":
870 IF L=81 THEN PRINT "QUICKSAND":
880 IF L=36 THEN PRINT "GOLD":
890 PRINT " MEARBY"
900 GOSUB 1610
910 RETURN
920 REM ****************
930 REM ATTACK DRABON
940 PRINT
950 AR=AR-I: IF AR=0 THEN PRINT "YOU HAVE USED UP ALL"
955 IF AR-O THEN PRINT "ARROWS....":
                          GOSUB 1610: RETURN
960 PRINT "YOU HAVE "AR" ARROWS IN YOUR OUTVER"
970 SS=0
980 PRINT "WHICH DIRECTION DO YOU WANT"
990 INPUT "TO SHOOT IN (N,S,E,OR W)";S$
1000 IF Se="N" AND A(E-10)=68 THEN SS=1:YT=E-10
1010 IF S$="S" AND A(E+10)=68 THEN SS=1:YT=E+10
1020 IF S4="E" AND A(E+1)=68 THEN SS=1:YT=E+1
1030 IF St="W" AND A(E-1)=68 THEN BS=1:YT=E-1
1040 PRINT
1050 IF SS=0 THEN PRINT "THERE WAS NO DRAGON THERE ....
1055 IF 8S=0 THEN PRINT "YOU HAVE WASTED AN
                          ARROW!!": GDTO 1150
1060 PRINT "WELL DONE, DUKE "AN
1070 PRINT "YOU HAVE HIT"
1080 PRINT "A FEROCIOUS DRAGON"
1090 GDSUB 1610
1100 IF RND(10))3 THEN 1140
1110 PRINT "YOU KILLED IT!!":A(YT)=46:K=RND(100)+100
```

```
1120 PRINT
 1130 PRINT "YOU ARE REWARDED WITH $"K:G=G+K:GOTO 1150
1140 PRINT "BUT YOU ONLY WOUNDED IT....."
 1150 GOSUB 1410: RETURN
 1160 IF H<1 THEN PRINT "ALL YOUR CHARISMA IS"
 1165 IF HK1 THEN PRINT "....EXHAUSTED....": GOSUB
                                    1610:60TO 1180
1170 PRINT "YOU HAVE"25-H"UNITS OF CHARISMA LEFT"
1180 IF 6>0 THEN PRINT "YOU AMASSED $"6"WORTH OF GOLD"
 1190 PRINT: PRINT
 1200 A(E)=72
 1210 FOR J=1 TO 100
1220 PRINT CHRs (A(J)):" ":
1230 IF 10*INT(J/10)=J THEN PRINT
 1240 NEXT J
1250 GDSUR 1610
1260 IF 0=9 THEN END
1270 RETURN
1280 CLS:PRINT:PRINT:PRINT
1290 PRINT ' WELCOME TO THE WORLD OF":
                          PRINT ." DRAGONFEAR"
1300 PRINT "YOUR MISSION IS TO EXPLORE THE"
1310 PRINT "CAVES OF DRAGONWORLD, LOOKING FOR"
1320 PRINT "TREASURE, AND ATTEMPTING TO SLAY"
1330 PRINT "THE FEARSOME DRAGONS WHO LIVE IN"
1340 PRINT "THE CAVES. WHAT IS YOUR NAME";
1350 INPUT As
1360 CLS:PRINT:PRINT "ALL HAIL, DUKE "As
1370 PRINT: PRINT "YOU START THIS EXPLORATION"
1380 PRINT "WITH 25 UNITS OF CHARISMA, AND"
1390 PRINT "YOU MUST COMPLETE YOUR TASK"
1400 PRINT 'BEFORE THE CHARISMA IS WORN OUT."
1410 PRINT * YOU LOSE ONE UNIT FOR EVERY":
                          PRINT, "MOVE YOU MAKE"
1420 T#=INKEY#: T#=INKEY#
1430 PRINT: PRINT "PRESS ANY KEY TO BEGIN"
1440 IF INKEY$="" THEN 1440
1450 CLB: PRINT@224. "PLEASE STAND BY. DUKE "A$
1460 DIM A(100):H=0:Q=0:L=0:G=0:AR=6
1470 FOR B=1 TO 100:A(B)=46
1480 IFB<120RB>900R10*INT(B/10)=B0R10*INT(B/10)
                               -B-1 THEN A(B)=88
```

1490 NEXT 1500 FOR B=1 TO 5:RESTORE:FOR D=1 TO 5 1510 Z=RND(76)+12:IF A(Z)=B8 THEN 1510 1520 READ C:A(Z)=C 1530 NEXT D,B 1540 DATA BB,63,68,81,36 1550 FOR B=1 TO 8:READ Z:P(B)=Z:NEXT B 1560 DATA -11,-10,-9,-1,1,9,10,11 1570 E=55 1580 RETURN 1590 REM

1620 PRINT "YOU CANNOT MOVE THAT WAY! ": GOTO 150

1610 FOR 0=1 TO 3000; NEXT 0: RETURN

Simulations



Simulations

Simulations are ways of producing a counterfeit reality. In contrast to ADVENTURE, where the reality created via the computer is often magical and dream-like, the worlds accessed through computer simulations are generally more down to earth.

In a simulation, the computer manipulates variables in accordance with formulae you've specified, keeping tabs on the unfolding of the situation you've generated, and taking the place of the environment in terms of reacting to your input.

Simulations attempt to replicate life. However, because reality is notoriously hard to pin down and limit, we need to do some pretty drastic simplification before we can produce a workable simulation.

Despite this simplification -- as you'll soon see -- a well-written simulation can imitate life to an unconny extent. Cause and effect are linked as accurately as you can devise formulae for them. The random number generator can take the place of such things as changes in the weather, in population numbers, in the behavior of molecules in a gas or the way a colored ink is dispersed through a clear liquid.

In this section of the book we have three simulations. One of them -- MISTRESS OF XENOPHOBIA -- is simple to the point of absurdity, but it is great fun to play, an you tinker with the fate of an entire planet. The other two -- RURAL PURSUITS (where you run a form with extremely fickle workers) and CHAIRMAN OF THE BOARD (where you run a factory that could produce any one of a range of products including kazoos, pith helmets or sky hooks) -- are a little more serious, and the formulae employed in them produce results a little closer to 'real life'.

Despite the seriousness of the last two I mentioned, they are still great fun to play, as you'll see when you get then up and running.

If you want to know more about writing simulations the booklet Designing Classroom Simulations by Glenn Pate and Hugh Parker, Jr., will be of help. As well, Creative Computing magazine has printed two articles which are very valuable. These are "How to write a computer simulation" by the magazine's ertswhile editor, David Ahl, which appeared in the Jan/Feb (1978) issue of the magazine (and is the text of a talk David presented at the Conference on Computers in the Undergraduate Curricula in Pullman, Washington, in June 1974), and "Strategies for Successful Simulation" by Bruno B Wolff, Jr. which was in the August 1981 issue. It is worth checking your library for these back issues, as you'll learn a lot of value by reading them. Of particular interest in the Wolff article is a set of four equations which link cause and effect and can easily be adapted for a simulation you write.

MISTRESS OF XENOPHOBIA

We'll start our exploration of simulations with the silliest one of the lot, MISTRESS OF XENOPHOBIA, which is based on a program written by Alastair Gourlay, a talented programmer who lives in Glasgow.

There's no need to explain MISTRESS, as the program gives you all the prompts you could need.

- 20 GOSUB 700
- 30 REM 非非常常本非常常常常来来来来来来来来来来来来来来来
- 40 FOR Y=1 TO 20
- 50 CLS
- 60 PRINTIPRINT
- 70 PRINT"MISTRESS OF XENOPHOBIA.A REPORT"
- 80 PRINT"FOR YOU FROM THE DFFICE OF INFO

-MATION REGARDING THE":

- 90 PRINT" STATE DF": PRINT"YOUR PLANET"
- 100 PRINT"IN THIS YEAR OF GRACE, "1994+Y
- 120 PRINT"THE PLANETS POPULATION IS"INT(P+INP(H))
- 130 GOSUB BBQ
- 140 PRINT: PRINT"THE GROVELLING PEASANTS COULD "
- 150 PRINT"WORK SOME"L"ACRES THIS YEAR ... "
- 140 GOSUB 880
- 170 PRINT"YOUR TREASURY HOLDS GOLD, GEMS"
- 180 PRINT"AND COINS WORTH \$"INT(U)
- 190 GOSUB 880
- 200 PRINT: PRINT "TIME TO ISSUE A DECREE...."
- 210 PRINT: PRINT" HOW MUCH LAND IS TO BE FARMED"
- 220 INPUT "THIS YEAR"; W
- 230 U=U-W#10
- 240 IF U. 1 THEN 780
- 250 L=L+W
- 260 BOSUB 880
- 270 PRINT: PRINT" AND HOW MUCH WILL YOU SPEND"
- 280 INPUT"ON FOOD FOR THE PEASANTS"; W

```
290 U=U-W#10
 300 IF UK 1 THEN 780
 310 R=RND(10)
 320 GOSUB 880
 330 IF P-W#R#5>P/4 THEN GOSUB 580
 340 P=P+RND(1000)/1000*(W&R*5-P)
 350 IF P>149 THEN 410
 360 EUBUB 880
 370 PRINT"THE POPULATION OF XENOPHOBIA IS"
 380 PRINT"NOW DOWN TO"INT(P)"AND THAT"
 390 PRINT"JUST AIN'T ENGUGH, YOUR XENO": SOUND 8.8:
                                  SOUND 7.7
 395 SOUND 6.6:SOUND 5.5:SOUND 4.4:SOUND 3.3:
                              SOUND 2,2:SOUND 1,1
400 GOTB 480
 410 U=U+1NT(P*L)/93
 420 NEXT Y
 430 PRINT: PRINT: PRINT" WELL, YOUR XENOPHOBIC, THAT'S"
440 PRINT"THE END OF YOUR 20 YEAR DOMINAT-ION OF
                                      OUR LITTLE":
450 PRINT"PLANET. ": PRINT"YOU MANAGED TO"
460 PRINT ACCUMULATE SOME $"U"WHICH"
470 PRINT"1 GUESS AIN'T TOO BAD...."
480 GOSUB 880
490 PRINT: PRINT" IF YOU'D LIKE ANOTHER SHOT"
500 PRINT"RULING, THEN JUST PRESS 'Y' DR"
510 PRINT"PRESS 'N' ...."
520 AS= ! NKEYS
530 IF A$<>"Y" AND A$<>"N" THEN 520
540 IF As="Y" THEN RUN
550 PRINT"YOUR WISH IS MY COMMAND"
560 PRINT"DH MISTRESS OF XENDPHOBIA": END
580 PRINT"DH DEAR! THERE'S NOT ENOUGH FOOD
                               FOR EVERYONE..."
585 PRINT: PRINT "HORRORS, YOUR XENONESS"
590 PRINT"THERE'S BEEN A REBELLION!!!!"
600 PRINT"THE PEASANTS ARE REVOLTING"
610 PRINT"(I HAD TO PUT THAT LINE IN)"
420 GUSUB 880
630 IFRND(5)=ITHENPRINT AND YOUR COPS
                       COULDN'T STOP THEM": GOTO480
```

- 640 PRINT "BUT YOUR RUTHLESS POLICE HAVE"
 - 650 PRINT"PUT A STOP TO ALL THAT NONSENSE"
 - 660 GDSUB 880
 - 670 RETURN
 - 680 NEXT Y

 - 700 REM INITIALISATION
 - 720 CLS
 - 730 P=PEEK (RND (32767)):H=P
 - 740 U=700+RND (550)
 - 750 L=70+RND(50)
 - 760 RETURN
 - 770 REM ***************
 - 780 REM BANKRUPTCY
 - 790 PRINT: PRINT WELL, XEND, THATS A FINE"
 - 800 PRINT"MESS YOU'VE GOT YOURSELF, AND
 - 810 PRINT"OUR LITTLE PLANET INTO."
 - 820 GDSUB 880
 - 830 PRINT: PRINT" THE TREASURY IS BANKRUPT!!"
 - 840 GOSUB 880
 - 850 PRINT: PRINT AND GUESS WHO BLEW IT?????????"
 - 860 GOTO 490
 - 870 REM ***************
 - 880 REM DELAY
 - 890 FOR J=1 TO 1500 : NEXT J
 - 900 PRINT
 - 910 RETURN

RURAL PURSUITS

If you've survived being MISTRESS OF XENOPHOBIA, you may be interested in something a little more earthy — running a ferm. In RURAL PURSUITS, based loosely on a program written by Stephen Glen, also of Glasgow, you have a very difficult task, as you battle with an extremely touchy work-crew to bring home the bacon (or at least the wheat and barley).

Again the program is largely self-prompting, and working with it will teach you the best strategy for gaining a maximum return from your farm (and surviving for the requisite 10 years to win the game). However, a few hints will not go estray. Although you can save money by paying your workers extremely badly, you'll find they'll desert you in droves in the following year, and the return you get from your land is dictated, to some degree, by the number of people you have working on the land.

Another factor to keep in mind is that the three crops which you can plant have quite different returns, so it is in your interest to work out which is the most profitable crop, and concentrate on that.

Do not be dismayed if you foul the process up the first few times you run the program. You'll have to develop some real skills to keep your farm solvent, and it may take you several bad years to get the hang of it.

- 10 REM RURAL PURSUITS
- 20 YR=1
- 40 MD=RND(1000)+7000
- 50 LA=RND(1000)+100
- 60 AC=RND(200)+300
- 70 CS=RND(5)+8
- 80 BA=0: WH=0: CO=0
- 90 GOSUB 170
- 100 BOSUB 290
- 110 IF YR=10 THEN 750

- 120 IF MO<1 THEN 790 130 IF LACT THEN B20 140 YR=YR+1:AC=AC+INT(AC/RND(100)) 150 CS=CS+INT(12.5*CS/100) 160 GOTO 80 170 REM UPDATE 180 CLS 190 PRINT"YOU HAVE \$"MO"IN YEAR"YR 200 GDSUB 880 210 PRINT"YOU ARE EMPLOYING"LA 220 PRINT"LABORERS, WORKING FOR" 230 PRINT"YOU ON"AC"ACRES" 240 GOSUB 880: FOR V=1 TO 1000: NEXT V: PRINT "PRESS ANY NUMBER" 245 IF VAL(INKEY\$)=0 THEN 245 250 PRINT"CROPS: -"TAB(7); CO"CORN" 260 PRINT , BA"BARLEY" 270 PRINT , WH"WHEAT" 280 RETURN 290 PRINT: PRINT"IT WILL BE \$"CS"IN" 300 PRINT"GENERAL COSTS TO WORK EACH" 310 PRINT"ACRE ... AND SO THE MAXIMUM" 320 PRINT"NUMBER OF ACRES YOU CAN" 330 PRINT"WORK THIS YEAR IS": 340 MAX=INT(MD/CS): IF MAX>AC THEN MAX=AC 350 PRINT MAX 360 PRINT"HOW MUCH LAND DO YOU WANT TO": PRINT"HARVEST": 370 INPUT L 380 IF LOMAX THEN 370 390 MU=MU-LACS 400 GOSUB 170 410 PRINT: PRINT "HOW MUCH WILL YOU PAY EACH ": PRINT"WORKER": 420 INPUT W 430 IF WALASMO THEN 420 440 MD=MO-LA#W 450 GOSUB 170 460 P=10 470 PRINT"WHAT PROPORTION (OUT OF TEN) DO"
- 510 P=P-CP

500 IF CP>P THEN 490

490 INPUT CP


480 PRINT*YOU WISH TO CONCENTRATE ON CORN":

```
520 PRINT:PRINT"OF THE REMAINING"P"OUT OF TEN,"
 530 PRINT"HOW MUCH WHEAT DO YOU WANT TO PLANT"
 540 INPUT WP
 550 IF WP>P THEN 540
 560 P=P-WP
 570 GDSUB 870
 580 PRINT"STAND BY FOR A YEAR .... "
 590 FOR Z=1 TO 2000: NEXT Z
 600 BA=INT(P#L#LA#W#3/100000)
 610 CD=INT(CP*L*LA*W*2.7/17000)
 620 WH=INT(WP*L*LA*W*1.4/9300)
 630 T=BA+CO+WH
 640 GDSUB 170
 650 PRINT: PRINT T"TONS WERE HARVESTED"
 660 RT=INT((.5+8.7*BA+5.94*CD+2.2*WH)*(CS-CX+1))
 670 IF BA=0 AND CO=0 AND WH=0 THEN RT=0
 680 FOR Z=1 TD 2000: NEXT Z
 690 PRINT: PRINT "AND YOUR TOTAL RETURN"
 700 PRINT"WAS $"RT
 710 MO=MO+RT
 720 LA=INT(LA-LA/(W+.01))
 730 FOR Z=1 TO 2000: NEXT Z
 740 RETURN
 750 GOSUB 870
 740 PRINT "YOU HAVE SURVIVED FOR 10 YEARS"
 770 PRINT"CONGRATULATIONS!"
 775 IF MO>1E+12 THEN GOSUB 900
 780 PRINT "AND GAINED"MO"MONEY": END
 790 GOSUB 870
 800 PRINT "YOU HAVE GONE BROKE!"
 810 END
 820 GOSUB 870
 830 PRINT "YOU HAVE NO WORKERS. AND"
 840 PRINT "HAVE BEEN FORCED TO SELL"
 850 PRINT , "YOUR FARM"
 840 END
870 CLS
 880 PRINTIPRINT
 890 RETURN
```

NEXT TU: RETURN

900 FOR TU=1 TO 33:READ FR, DU: SOUND FR, DU:

910 DATA 16,3,18,2,20,3,20,1,20,2,18,1,20,2,21,5,20,3
920 DATA 20,2,18,3,18,1,18,2,16,2,18,2,20,3,16,2
930 DATA 16,3,18,2,20,3,20,1,20,2,18,1,20,3,21,3,
23,3,25,5
940 DATA 25,4,23,3,21,2,20,3,18,2,16,5



CHAIRMAN OF THE BOARD

Finally in this section we have our major simulation, CHAIRMAN OF THE BOARD.

Again the program is largely self-prompting. The aim of the game is to keep your factory running until you manage to make \$10,000 (in total, combining the value of stock in hand plus your capital). You have to deal with recalcitrant unions (who won't always let you fire the people you wish to get rid of, and have a great appetite for pay rises which you cannot deny), with workers who will hardly ever meet the production targets you set, and raw material suppliers who enjoy putting their prices up as much as the unions enjoy slugging you for more pay.

You'll find, in contrast to the other two programs which are only very vague approximations to 'real life' that the life and health of your factory will become very important to you, and you'll certainly learn ways of manipulating resources for maximum return. Keep in mind that although you have great freedom in setting the retail price of your products, each rise in price will increase consumer resistance to purchasing those products.

- TO REM CHAIRMAN OF THE BUARD
- 20 GOSUB 1670: REM INITIALISE
- 30 WE=WE+1
- 40 GOSUB 930: REM REPORT
- 50 GOSUB 1300: REM STAFF
- 60 GOSUB 930: REM REPORT
- 70 GOSUB 1130: REM PRODUCTION
- BO GDSUB 930: REM REPORT
- 90 GOSUB 730: REM SALES
- 100 GOSUB 140: REM PROBLEMS
- 110 CA=CA-WA*WO-RC
- 120 BDTG 30
- 130 REM ******
- 140 REM PROBLEMS

- 150 CLS
- 160 IF RND(0)<.45 THEN 260
- 170 A=RND(7)
- 180 PRINT:PRINT:PRINT
- 190 PRINT "THE UNIONS ARE DEMANDING A"
- 200 PRINT "PAY RISE OF"A"%"
- 210 WA=INT(100*(WA+WA*A/100))/100
- 220 GOSUB 1840
- 230 PRINT: PRINT "PAY PER EMPLOYEE IS NOW # "WA
- 240 GDSUB 1840
- 250 CLS
- 260 IF RND(0)(.81 THEN 410
- 270 PRINT:PRINT:PRINT
- 280 PRINT "A FIRE IN YOUR WAREHOUSE HAS"
- 290 PRINT "DESTROYED SOME STOCK. PLEASE"
- 300 PRINT "STAND BY FOR A REPORT ON"
- 310 PRINT "THE DAMAGE CAUSED ... "
- 320 GDSUB 1840
- 330 A=RND(ST/2)
- 340 ST=ST-A
- 350 PRINT: PRINT "THERE WERE"A: A\$
- 360 PRINT "DESTROYED, THEY WERE "
- 370 PRINT "WORTH \$"A*SP"RETAIL"
- 380 GOSUB 1840
- 390 PRINT "STOCK IN HAND IS"
- 400 PRINT "NOW"ST; A#
- 410 IF RND(0)>.3 THEN 560
- 420 CLS
- 430 PRINT: PRINT
- 440 PRINT "YOUR MAIN SUPPLIER HAS ANNOUNCED"
- 450 PRINT "A DRAMATIC PRICE RISE..."
- 460 GOSUB 1840
- 470 A=RND(100*DD/7)/100
- 480 IF AC1 THEN 470
- 490 PRINT: PRINT "THE COST OF MAKING "AB
- 500 PRINT "HAS RISEN BY #"A"EACH"
- 510 GOSUB 1840
- 520 CO = CO + A
- 530 PRINT:PRINT "IT NOW COSTS \$"CO
- 540 PRINT "TO MAKE EACH ONE ... "
- 550 GOSUB 1840
- 560 IF RND(0) < .65 AND MA < SP THEN RETURN
- 570 CLS
- 580 PRINT: PRINT

```
590 PRINT "YOU HAVE A CHANCE TO RAISE"
600 PRINT TAB(4); "YOUR PRICE. YOUR"
610 PRINT A#1" NOW SELL FOR $"SP
620 GDSUB 1840
630 PRINT
640 PRINT "WHAT PERCENTAGE INCREASE WOULD"
650 INPUT "YOU LIKE TO IMPOSE": A
660 RE=RE+A
670 SP=INT(100*(SP+A*SP/100))/100
680 GOSUB 1840
690 PRINT:PRINT "THE "As" NOW SELL FOR S"SP
700 GOSHB 1840
710 RETURN
720 REM ****
730 REM SALES
740 PRINT: PRINT "YOUR TOTAL STOCK OF"
750 PRINT AS" IS"ST
760 GOSUB 1840
770 PRINT: PRINT "PLEASE STAND BY FOR A"
780 PRINT "SALES REPORT ... "
790 A=INT(RND(0)*ST/(RE/1000))+1
BOO IF ASST THEN 790
810 CLS
820 PRINT: PRINT
830 PRINT "THE TOTAL NUMBER OF "As
840 PRINT "SOLD IS"A
850 ST=ST-A
B60 ZA=A*SP
870 PRINT: PRINT "THE INCOME FROM THAT"
BBO PRINT "SALE WAS #"ZA
890 CA-INT(A#SP#100)/100+CA
900 GDSUB 1840
910 RETURN
920 REM $$$$#####################
930 REM REPORT TO THE CHAIRMAN
940 CLS
950 IF CA+ST<1 THEN 1510: REM BANKRUPTCY
960 IF CA+ST>9999 THEN PRINT "YOU'VE MADE $10000 AND
```

GOSUB1840: GOTO 1590 970 PRINT: PRINT "SHOP FLOOR REPORT, SIR,"

72

980 PRINT TAB(6); "FOR WEEK"WE

990 PRINT: PRINT "CAPITAL IN HAND IS \$" INT (CA*100) / 100

965 IFCA+ST>9999THEN PRINT"CAN NOW RETIRE...":

1000 PRINT "RUNNING COSTS ARE \$"RC"A WEEK" 1010 PRINT: PRINT "YOUR STORES HOLD"ST; A\$ 1020 PRINT TAB(6): "WORTH \$"INT(ST#SP#100)/100 1030 PRINT:PRINT "THEY SELL FOR \$"SP" EACH" 1040 PRINT "AND COST \$"CO"EACH TO MAKE" 1045 IF INKEY\$<>" " THEN 1045 1050 PRINT: PRINT "YOUR WORKFORCE IS NOW" 1060 PRINT WO"STRONG, AND YOU ARE" 1070 PRINT "PAYING THEM \$"WA"EACH" 1080 PRINT "THE WAGES BILL THIS WEEK 1S \$"WA*WO" 1090 PRINT: PRINT "EACH PERSON CAN MAKE"PR 1100 PRINT AS" A WEEK, A TOTAL" 1110 PRINT "OUTPUT OF"PR*WO 1120 RETURN 1130 INPUT "HOW MANY DO YOU WISH TO PRODUCE"; MA 1140 IF MA=0 THEN RETURN 1150 PRINT 1160 IFMA*CO>CA THEN PRINT"YOU DO NOT HAVE ENDUGH MONEY": GOTO1130 1170 IF MA>PR*WO THEN PRINT "YOU DO NOT HAVE ENOUGH PEOPLE" 1178 IF MA>PR\$WO THEN PRINT TAB(6); "THAT MANY"; GOTO 1130 1180 PRINT "YES BIR... THE TARGET FOR WEEK"WE 1190 PRINT "IS"MA: AS 1200 MA=INT(MA-RND(0) *MA/5) 1210 GOSUB 1840 1220 PRINT: PRINT "THE NUMBER OF "AS 1230 PRINT "ACTUALLY PRODUCED IN WEEK"WE 1240 PRINT "WAS"MA"..." 1250 STHST+MA 1260 CA=CA-CO*MA 1270 GDSUB 1840 1280 RETURN 1290 REM ##### 1300 REM STAFF 1310 PRINT "HOW MANY PEOPLE DO YOU" 1320 INPUT "WISH TO HIRE": A 1330 WEI=WEI+A 1340 PRINT: PRINT "THE TOTAL WORKFORCE" 1350 PRINT "IS NOW"WO"STRONG" 1360 60SUB 1840 1370 IF A>O THEN RETURN

```
1380 GDSUB 930
1390 PRINT "HOW MANY PEOPLE DO YOU"
1400 INPUT "WISH TO FIRE"; A
1410 IF A=0 THEN 1480
1420 IF A>WO THEN 1390
1430 A=RND(A)
1440 GDSUB 1840
1450 PRINT: PRINT "THE UNIONS WILL ALLOW"
1460 PRINT "YOU TO GET RID OF"A
1470 WD=WD-A
1480 BOSUB 1840
1490 RETURN
1500 REM *********
1510 REM BOTTOM LINE!
1520 PRINT: PRINT "YOU'RE BANKRUPT!!": SOUND 5.8
1530 GOSUB 1840
1540 PRINT: PRINT "OH THE SHAME OF IT! ": SOUND 3,8
1550 GOSUB 1840: SOUND 1,8
1560 PRINT: PRINT "STILL, YOU KEPT THE BUSINESS"
1570 PRINT "GOING FOR"WE"WEEKS"
1580 GOSUB 1840
1590 PRINT "ENTER 'Y' FOR ANOTHER STINT"
1600 PRINT "AS CHAIRMAN OF THE BOARD .... "
1610 PRINT "(OR 'N' IF YOU WANT TO QUIT)"
1620 A#=INKEY#
1630 IF As()"Y" AND As()"N" THEN 1620
1640 IF As="Y" THEN RUN
1650 END
1660 REM ******
1670 REM INITIALISE
1690 FOR Z=1 TO RND(8)
1700 READ A$
1710 NEXT Z
1720 CA=500+RND(500)
1730 ST=100+RND (500)
1740 SP=10+RND(5)
1750 CO=7+RND(5)
1760 IF CO>SP THEN 1750
1770 WD=7+RND(10)
1780 WA=12+RND(SP)
1790 PR=5+RND(6)
1800 RC=100+RND(20)
1810 WE=0
1820 RE=1:REM RE IS SALES RESISTANCE FACTOR
```

1830 RETURN

1840 REM DELAY SUBROUTINE

1850 FOR Z=1 TO 3000: NEXT Z: RETURN

1860 DATA "EPONYMS", "BICYCLES", "HARMONICAS"

1870 DATA "KAZOOS", "LECTERNS", "MOLESKINS"

1890 DATA "CARPETBAGS", "PITH HELMETS", "SKYHOOKS"

1890 DATA "BARBELLS

Dice Games



Dice Games

Dice games -- for high stakes, low stakes or none -- have proved popular throughout history. Whether the dice were made from stone or wood, or cerved from the bones of a beast killed for food, whether they had four important sides or six, dice have proved a diversion for countless men throughout time.

The dice, physical means of demonstrating the waywardness of chance, have also found employment in fortelling the future, and like all oracles, probably bear some responsibility for changing the tide of history.

At Troy the Greeks played with dice, as did Mark Antony at Alexandria. Italy and France led medieval Europe in its love for dice, and devotion to the six-sided cubes has continued up to the present day. In this section of the book, we'll be investigating ways of using the random number generator of your computer to take the place of physical dice. However, you'll discover that the dice are no less compelling because they exist only within the software of your computer rather than in a more gross physical form.

Playing against the computer, instead of against another human being, changes the 'feel' of dicagenes somewhat. Not having to pay up when you lose is one of the real advantages!

To start our dice games, here's a routine you might like to incorporate into some of your own dice programs:

2000 REM DICE THROW

2010 CLS: COLOR, 1

2020 PRINT TAB(12); "DIE"DN

2030 D=RND(6)

2040 FOR I=28810 TO 28822: POKE I, 140: NEXT I

2050 FOR I=28810 TO 29066 STEP 32:POKE I,138:NEXT I

2060 FOR I=29066 TO 29078:POKE I,131:NEXT I 2070 FOR I=28822 TO 29078 STEP 32:POKE I,133:NEXT I 2080 POKE 28810,142:POKE 29066,139:POKE 29078,135: POKE 28822,141

2090 IF D=1 THEN 2150 2100 IF D=2 THEN 2140 2110 IF D=3 THEN 2170 2120 IF D=4 THEN 2180

2130 IF D=5 THEN 2190 2140 IF D=6 THEN 2200

2150 POKE 28944,143:GOTO 2220

2160 POKE 28876,143:POKE 29012,143:GOTO 2220

2170 PDKE 28876,143:PDKE 28944,143:POKE 29012,143: GOTD 2220

2180 POKE 28876,143:POKE 29004,143:POKE 28884,143: POKE 29012,143

2185 BOTO 2220 2190 POKE 28876,143:POKE 29004,143:POKE 28884,143: POKE 29012,143

2195 POKE 28944,143:80T0 2220 2200 POKE 28876,143:POKE 29004,143:POKE 28884,143: POKE 29012,143

2210 POKE 28940,143:POKE 28948,143 2220 FOR J=1 TO 2500:NEXT I:COLOR,0:RETURN

In this program, the variable D represents the dice thrown, and DN represents the dice number.

An enormous range of games is now played with dice and they sport an intriguing variety of titles. Her are some names of common dice programs:

- Going to Boston
- Craps
- Fifty
- Crag
- Baseball
- Basketball
- Poker Dice
- Lier Dice

The dice games we'll be playing in this book are SNAKES EYES, ONE-AND-TWENTY, SEVEN/ELEVEN OVER'N'UNDER, NO SWEAT and CHEMIN DE COMPUTER.

CHEMIN DE COMPUTER

CHEMIN DE COMPUTER is based, as I'm sure you've realised, on Chemin de Fer. In this game, you and your computer take it in turns to roll five dice, adding the pips up as you go. You are aiming to get a higher total than the computer.

However, this game is not just a simple 'add the pips' one. Any die which falls showing a five or a two must be thrown again, and your total is just the final digit of the answer (that is, a total of 27 is counted as 7, and a total of 13 is counted as 3).

There are three special totals - 7 (Natural), 8 (Petite) and 9 (Grande). The names are only bestowed on the roll when the relevant total is achieved on the first throw (i.e. the dice which came up with 5 or 2 have not been, and are not in this case, rethrown). You (and the computer) always stand on a 7, 8 or 9 thrown with the first toss of the dice.

As in many other programs in this book, there is a delay loop routine at the end of the listing which is called a number of times throughout a game to improve the speed with which the game advances, and to give you (in many cases) a chance to read on the sceen what is going on before the program races on, clearing the screen, and leaving you quite unsure of exactly what has just happened. In this program, there are two loops, one which is longer than the other, and which also prints a couple of blank lines before returning to the main program.

- 10 REM CHEMIN
- 30 CLS
- 40 BAME=0
- 50 Bi=0:Pi=0
- 60 GOTO 330
 - 70 D=0:C=0

```
80 FOR G=1 TO 5: A=RND(6)
90 1F A=2 OR A=5 THEN C=C+1
100 PRINT A:: SOUND 31.1
110 GOSUB 930
120 IF A=2 OR A=5 THEN A=0
130 D=D+A: NEXT G
140 PRINT: PRINT D:
150 IF D>9 THEN D=D-10:PRINT:PRINT D:GOTG 150
160 GUSUB 900
170 PRINT:PRINT "TOTAL ON THE FIRST ROLE IS"D
180 IF D=9 THEN PRINT "AND THATS LA GRANDE...": RETURN
190 IF D=8 THEN PRINT "AND THATS LA PETITE...": RETURN
200 IF D=7 THEN PRINT "AND THATS A NATURAL...": RETURN
210 IF C=0 THEN RETURN
220 GOSLIB 930
230 PRINT: PRINT C"MUST BE ROLLED AGAIN"
235 FOR Z=1 TO C: SOUND 3.1: NEXT Z
240 FOR A=1 TO C
250 GOSUB 930
260 E=RND(6)
270 PRINT E: : SDUND 29, 1
280 IF E=2 OR E=5 THEN E=0
290 D=D+E
300 NEXT
310 IF D>9 THEN D=D-10:PRINT D::GOTO 310
320 RETURN
330 GOSUB 930: CLS
340 GAME=BAME+1
350 PRINT:PRINT ">>>> THIS IS GAME GAME" <<<<"
360 PRINT "*********************
370 PRINT " NOW, I'LL ROLL AS BANKER..."
380 PRINT "saasaakakakakakakakakakakakakaka
390 BOSUB 70
400 GOSUB 900
410 PRINT: PRINT "SD MY FINAL TOTAL 15"D
420 GOSUB 900
430 PRINT "***************************
435 As= INKEYs; As=""
440 PRINT " PRESS 'R' TO ROLL YOUR DICE"
445 A%= INKEY#: IF A#< >"R" THEN 445
450 PRINT "果木尼北京宣言家宣言家宣言家宣言家家家家主意水舍水舍家家非常大家家。
460 J=D
470 BUSUR 930
480 GOSUB 70
```

```
490 PRINT: PRINT "SO YOUR FINAL TOTAL IS"D
500 PRINT:PRINT
510 GOSUB 930
520 PRINT "COPUTER", "HUMAN"
530 G85UB 900
540 PRINT J.D
550 GOSUB 930: PRINT
570 PRINT TAB(3):
580 IF J=D THEN PRINT "THATS A STANDOFF": GOTO 620
590 IF J>D THEN PRINT "I'M":: B1=Bi+1
600 IF D)J THEN PRINT "YOU'RE"::P1=P1+1
610 PRINT " THE WINNER THAT TIME!"
620 PRINT "有事事事情需要事事事事事事事事事事事事事事事事事事事事事事事事事事
630 PRINT: PRINT
640 BOSUB 900
450 PRINT " NOW THE TOTALS SO FAR IN"
660 PRINT " CHEMIN DE COMPUTER ARE"
670 PRINT BI"FOR ME, AND"PI"FOR YOU..."
680 PRINT: PRINT
690 GOSUB 930
700 IF B1+P1=9 THEN 750
710 IF B1>P1 THEN PRINT " LOOKS LIKE I'M IN FRONT!"
720 IF PLOB! THEN PRINT " AND YOU SEEM TO
                                     HAVE THE EDGE!"
730 GUSUB 900
740 BDTD 330
750 REM END OF GAME
760 PRINT: PRINT
770 PRINT "WELL, DLD BUDDY, WE SEEM"
780 PRINT "TO HAVE COME TO THE END"
790 PRINT "OF THE BAME...WITH A TOTAL"
BOO PRINT "OF NINE SCORING ROUNDS..."
810 GOSUB 900
B20 IF P1)B1 THEN PRINT "AND, FOR ONCE, IT IS"
825 IF P1>B1 THEN PRINT "YOU HAS BEATEN ME!": GOTO 840
830 IF 81>PI THEN PRINT "AND, ONCE AGAIN, THE"
835 IF B1>P1 THEN PRINT "MIGHTY MACHINE PROVES THE"
837 IF B1>P1 THEN PRINT "SUPREME CHAMPION!!"
840 GDSUB 700
850 PRINT "THANKS FOR THE GAME, OLD"
860 PRINT "BUDDY, WE MUST DO IT AGAIN"
```

B70 PRINT "SOME TIME, WHEN YOU FEEL"


880 PRINT "LUCKY 890 END

900 FOR Z=1 TO 1500: NEXT Z

910 PRINT: PRINT

920 RETURN

930 FOR Z=1 TO 750:NEXT Z:RETURN



SEVEN/ELEVEN

SEVEN/ELEVEN is another fine dice game, and one in which your goal changes in each game. Besed on CRAPS, you have a 'target number' to reach in each round (known as your 'point' in Craps).

Craps is an American version of the old English dice game Hazard. In SEVEN/FLEVEN, the complex betting of craps has been removed, leaving just the fun of the game. Rather than worry about computing odds and placing 'pass' and 'don't pass' bets, you can concentrate on the serious business of praying for the right roll to come up.

In this game, you are playing against yourself. Your winning and losing rounds are tallied, so you know -- at every point in the game -- just how wall (or otherwise) you are doing.

You throw two dice at a time. If you throw a 2, 3 or a 12 with your first roll, you lose that round. Getting a 7, or an 11, on the first roll is the best thing you can do, because you've won that round with that single roll (which is why the game is called SEVEN/ELEVEN).

Any other number rolled as your first roll of a round becomes your 'target number'. You have to try and roll this again, bafors you roll a 7 or an 11. If you manage to roll your target number again, you win that round. However, rolling a 7 or an 11 before you've rethrown your target total, causes you to lose that round.

- 10 REM SEVEN ELEVEN
- 20 B\$ = "IN 7/11 YOU'VE ROLLED"
- 30 G = 0:W =0:L = 0:M = 105
- 40 CL5
- 50 PRINT: PRINT "THE TALLY SO FAR: "
- 60 PRINT "WINS: "W" LOSSES: "L
- 70 6 6 + 1
- BO M = M 5

- 90 PRINT "YOU HAVE \$"M
- 100 PRINT: PRINT "THIS IS ROUND NUMBER"G
- 110 GOSUB 200
- 120 IF A=7 OR A=11 THEN 300
- 130 IFA=2 OR A=3 OR A=12 THEN 360
- 140 P=A
- 150 CLS:PRINT:PRINT"YOUR TARGET NUMBER IS"P
- 160 GDSUR 200
- 170 IF A=P THEN 300
- 180 IF A=7 OR A=11 THEN 310
- 190 GOSUB 340: GOTO 150
- 200 N=0:G6=INKEY#
- 210 PRINT: PRINT"PRESS 'R' TO ROLL"
- 220 N=N+W: IF INKEY#="" THEN 220
- 230 C = RND(6):PRINT"YOU ROLLED "C:SOUND C+12,C
- 240 GOSUB 340
- 250 B=RND(6):PRINT"AND"B:SOUND B+24,B
- 260 A=B+C
- 270 PRINT: PRINT BS; A
- 280 GOSUB 340
- 290 RETURN
- 300 PRINT"AND YOU'VE WON": W=W+1: M=M+20: GOTO 320
- 310 PRINT"AND SO YOU LOSE":L=L+1:SOUND 9,4
 - :SOUND 6,4:SOUND 4,6

- 320 GOSUB 340
- 330 BOTO 40
- 340 FOR T=1 TO 500: NEXT T
- 350 RETURN
- 360 PRINT"SO THATS THE END OF THE ROUND": BOTO 320

NO SWEAT

The name of this game -- NO SWEAT -- comes from one of the the early English names for the game from which this is derived. Known as 'Sweatcloth', the game, when first played in England, used three dice within a wooden 'shoe'. The most common variation of this game is now seen in US gambling casinos where it is called 'Birdcage', because of the equipment which is used.

In Birdcage, three dice are held within a metal cage which can spin about a central axis. Once bets have been laid, the cage is rotated. This is supposed to ensure that the dice are spun properly, as they are not actually touched by a casino operator.

Betting in Birdcage, and in No Sweet, is fast and simple, and despite the fact that you might think the odds are in your favor as a player, you'll quickly learn how easy it is to lose your shirt.

You place a bet of a specified amount (see lines 50 and 60) up to the size of your stake (held by the variable M, for money — see lines 30 and 250) and then chose a number between one and six. The amount of your bet is subtracted from your stake, and then the three dice are rolled. For each one which lands showing your number, you'll have an amount equal to your bet returned to you.

As you can see, this means you have to throw one die with your number showing to break even, and two to actually make some money. The need to throw the same, chosen, number twice is what gives the casino such a good edge in this game.

Line 50 asks you how much you'd like to bet, and the variable A is assigned to your choice. This is compared with the money you actually have (in line 60) to see if you are trying to bet more than you have on hand.

The C loop, from lines 100 to 180 rolls the dice, and compares each roll with your number, reporting to you after each roll. Your winnings (if there are any) are also added in this loop.

After each round of the game, your money (M) is compared with 250 (if you've got more than \$250 you've exceeded the house limits are are therefore excluded from future play) and with zero (those who have no money are not allowed to play further). If, however, you do not have more than 250 nor less than zero, you're able to continue playing.

- 10 REM NO SWEAT
- 30 M=30
- 40 CLS:60SUB 240
- 50 INPUT*HOW MUCH WOULD YOU LIKE TO BET"; A
- 40 IF ASM THEN 50
- 70 MeM-A: PRINT: PRINT
- BO IMPUT WHICH NUMBER ARE YOU BETTING ON"; B
 - 90 IF B(1 GR B) & THEN BO
 - 95 GOSUB 280
 - 100 FOR C=1 TO 3
 - 113 W=0
 - 120 BDSUB 2000:PRINT#25, "AIM-":B
 - 130 PRINT: PRINT DIE "C"FELL"D
 - 140 [FD+B AND C-1 THEN W-A:FRINT" SO YOU BREAK EVEN"
 - 150 IFB=8 AND C)1 THEN N=4: PRINT" SO YOU WIN STW
 - 160 M+H+W
 - 170 EOSWB 240
 - 175 60SUB 280: 8DSUB 280
 - 180 MEXT C
 - 170 BOSUB 280: 60SUB 280
 - 200 IF M) 250 THEM 310
 - 214 IF NO THEN 40
 - 220 FOR W=1 TO 8: PRINT*THE GAME IS OVER, 'COS YOU'RE BROKE!": NEIT
 - 230 6070 230
 - 240 PRINT'########################
 - 250 PRINT" YOUR STAKE IS NOW 6"M
 - 260 PRINT"########################
 - 270 RETURN
 - 280 FOR P=1 70 1000
 - 290 NETT P
 - 300 RETURN
 - 310 FOR J=1 TO 30

```
320 PRINT'YOU'VE TOPPED $250!"
```

330 PRINTTABILITY "WELL DONE!!"

335 FOR 1=: TO 100: NEIT

340 WEIT J

350 COLOR, 1: FOR I=1TD500: MENT: COLOR, 0: FOR I=1TD500: MEXT: GOTO 350

2000 REM DICE THROW

2010 CLS: COLOR, 1

2020 PRINT TAB(14): "DTE"C

2030 D=RMD(6)

2040 FOR 1=28810 TD 28822:PBKE 1,140:NEXT]

2050 FOR 1=28810 TO 29066 STEP 32:POKE 1,138:WEXT 1

2060 FOR 1=29066 TO 29078:POKE 1,131:NEIT 1

2070 FOR 1=28822 TO 29078 STEP 32: POKE 1,133: NEXT I

2080 POKE 20010, 142: POKE 29066, 139: POKE 29078, 135: POKE 20022, 141

2090 JF D=1 THEN 2150

2100 IF D=2 THEN 2160

2110 JF 0=3 THEN 2170

2120 IF 0=4 THEN 2180

2130 IF 0=5 THEN 2190

2140 IF \$=6 THEN 2200

2150 POKE 28944,143:50TD 2220

2160 PDME 28876,143:PDME 29012,143:GDTD 2220 2170 PDME 28876,143:PDME 28944,143:PDME 29012,143:80TD 2220

2180 POKE 28876,143; POKE 29004,143; POKE 28884,143; POKE 29012,143

2185 8010 2220

2190 PORE 20076,143:POKE 29004,143:POKE 20084,143:POKE 29012,143

2195 POKE 28944,143:80T0 2220

2240 PONE 28876,143:PONE 29004,143:PONE 28884,143:PONE 29012,143

2210 POKE 28940,143:POKE 28948,143

2220 FOR E=1 TO 2500: WEXT 1: COLOR, O: CLS: RETURN

ONE-AND-TWENTY

Our dice games continue now with ONE-AND-TWENTY which, as you realised the moment you read the title in the introduction, is a dice version of the card game, Pontoon.

The game is simple, but demands a degree of cool thinking, as well as the ability to guess which numbers are going to come up next when the die is rolled. In ONE-AND-TWENTY, you are playing against the computer.

You are always given the first go. You roll the die as many times as you like, siming to get a total as close as possible to, but not exceeding, 21. You can stop adding to the total whenever you like.

If you exceed 21 (that is, you 'bust') then the computer wins that round automatically. A game consists of five rounds, and the winner of the most rounds, naturally enough, wins the game.

The lines from 50 to 170 control your dice-rolling, and the computer only exits this cycle when you decide to stand. The whole of the computer's game-playing logic is held within line 180 which determines whether it is worth risking a bust to try and exceed your total. If it decides to roll, the lines from 180 to 250 control this.

Once the computer decides it has had enough of that, it uses lines 260, 280 and 290 to determine who has won. If both your scores are the same, or both of you are over 21, then the round is counted as a dead heat (line 320 tells you this), and neither CS nor HS is incremented.


As in Chemin de Computer, where the aim was to get the best out of nine scoring gemes, in One-end-Twenty, the intention is to score wins in the majority of gemes out of five.

```
10 REM GNE-AND-TWENTY
 20 HS=0: CS=0
 30 H=0:C=0:N=0
 40 CLS
 50 PRINT "PRESS 'R' TO ROLL, 'S' TO STAND"
60 D$=INKEY$: D$=INKEY$
70 AS=INKEYS
 BO IF A$<> "R" AND A$<> "S" THEN 70
 90 IF AS="S" THEN CLS:PRINT "YOUR TOTAL IS"H: GOTD 180
110 GOSUB 430
 120 R=RND(6)
 130 PRINT "YOU ROLLED A"R: SOUND R+12.R
 140 H=H+R
 150 PRINT "SO YOUR TOTAL IS"H
160 GDSUB 430
170 PRINT: GOTO 50
180 IF C>H AND C<22 OR C>21 OR H>21 OR H=21
                                AND C=21 THEN 260
 190 R=RND(6)
 200 GUSUB 430
 210 PRINT:PRINT "I ROLLED A"R
 220 C=C+R
 230 PRINT "SO MY TOTAL IS"C
 240 GUSUB 430
250 GOTO 180
 260 IF H=C OR H>21 AND C>21 THEN 320
 270 GDSUB 510
 280 IF (C>H OR H>21) AND C(22 THEN PRINT , "I";:CS=CS+
 290 IF (C<H OR C>21) AND H<22 THEN PRINT .
                                        "YDU";:HS=HS+1
 300 PRINT " WIN!!"
 310 GOTO 330
 320 PRINT "THAT ROUND IS A DEAD HEAT....NO ". "SCORE"
 330 GUSUB 430
 340 GUSUB 510
 350 PRINT "AFTER THAT ROUND, THE GAME SCORE IS"
 360 GOSUB 430
 370 PRINT TAB(7): "YOU: "HS", AND ME"CS
 380 G09UB 510
 390 IF CS+HS=5 THEN 450
 400 PRINT: PRINT "STAND BY FOR THE NEXT ROUND ... "
 410 GOSUB 430: GOSUB 430
 420 CLS: GOTO 30
 430 FOR 0=1 TO 500: NEXT D
```

440 RETURN
450 PRINT:PRINT "THAT'S THE END OF THE GAME"
460 PRINT:PRINT "FINAL SCORES:"
470 PRINT ,"YOU: "HS
480 PRINT ," ME: "CS:PRINT
490 IF CS>HS THEN PRINT "AND I DEFEATED YOU, HUMANOID
495 IF CS>HS THEN GOTO 530
500 PRINT "AND REMARKABLY, A MERE HUMAN"
505 PRINT "BEAT THE MACHINE'!":SOUND 5,3
507 GDSUB 430:GOSUB 430:GOSUB 430:END

520 RETURN 530 SOUND 28,3:SOUND 28,2:SOUND 25,4:SOUND 30,2 :SOUND 28,5

540 SOUND 25,6:END



SNAKES EYES

SNAKES EYES demands some more cool thinking under pressure. You and your computer take it in turns to throw a pair of dice. You add the total of the pips, and in turn add this to your score.

You can roll the dice as many times as you like, but if you roll a seven, you automatically lose. Therefore, as you can see, the program demands you make decisions based on whether you should be careful and perhaps lose the round by not rolling a high enough score, or whether you should be greedy and go for the absolute maximum score and risk a seven.

The Q loop is covered 20 times, gradually alowing down as it is traversed (by the inner loop, in line 430), until finally — with line 420 — the results of the dice rolls are printed. The variable Z is set equal to the tally of the two rolls (in line 480) before the computer goes to line 700 for the delay and to print a line across the acreen, and then returns to the start of the program to line 180, the one after the one which sent it to the 'roll the dice' routine. Here the computer checks that the total is not 7 (line 180) and if it is not, then adds the result of the latest roll to your tally.

If, however, you signed through INKEY\$ that you wish to quit, the action goes to the routine from line 220. After printing STAND BY, the computer goes to the delay loop, and line print routine, and then uses the same routine as the human did for rolling the dice, and — on returning from the subroutine — checking that the total was not 7, and if not, adding the new total to the score. The computer has a very simple means of deciding if it will roll again...if it has less than the human, it takes the risk.

You'll find that it is relatively easy to program games like this on your computer. Once you've worked out the 'mechanical routines' which do such things as roll the dice, and increment the score, for the human player, it is not very difficult to work out a routine to enable the computer to use the same mechanical routines. Most dice games do not demand much 'intelligence' and their strategy can often be reduced to a couple of IF/THEN statements. Read books on dice games -- such as the excellent DICE GAMES OLD AND NEW by William E Tredd (The Oleender Press. New York, 1981) -- to get ideas for games to turn into programs, and for simple ideas on how to play the game as well as possible. It is these ideas which you should find relatively easy to turn into simple 'intelligent algorithms' to enable your computer to play reasonably well against you.

And, if as in this case and in ONE-AND-TWENTY, you stipulate that the human must go first, the computer knows exactly what target it is siming at, and therefore starts a round with a considerable advantage, which helps overcome the machine's inherent stupidity.

- 10 REM SNAKES EYES
- 20 CLS
- 30 H=0:CZ=0
- 40 HS=0:CS=0
- 50 PRINT "PLEASE STAND BY ... "
- 60 GOSUB 700
- 70 CLS:PRINT:PRINT
- 80 PRINT "YOUR TOTAL 15"HS:PRINT
- 90 GOSUB 710
- 100 PRINT "PRESS 'R' TO ROLL,"
- 110 PRINT "'Q" TO DUIT"
- 120 D#=INKEY#: O#=INKEY#
- 130 WS=[NKEYS
- 150 IF W#<> "R" AND W#<> "Q" THEN 130
- 160 IF W#="0" THEN 220
- 170 GDSUB 370
- 180 IF Z=7 THEN 350
- 190 HS=HS+Z
- 200 PRINT: PRINT "YOUR TOTAL IS"HS
- 210 GDTB 60

```
220 PRINT:PRINT:PRINT "STAND BY"
230 GDSUB 700
240 GDSUB 370
250 IF Z=7 THEN 330
260 CS=CS+Z
270 PRINT: PRINT "MY TOTAL IS"CS
280 PRINT "YOUR TOTAL IS"HS
290 IF CSKHS THEN 220
300 IF CS=HS THEN PRINT "IT'S A DEAD HEAT!"
310 IF CS>HS THEN 350
320 GOTO 510
330 PRINT:PRINT "YOU WIN!!":H=H+1
340 GOTD 510
350 PRINT: PRINT "I WIN! " : CZ=CZ+1
360 GDTO 510
370 REM ROLL DICE
380 CLS
390 FOR Q=1 TD 20
400 X=RND(6)
410 Y=RND(6)
420 PRINT: PRINT "DIE DNE: "X" DIE TWO: "Y
430 FOR P=1 TO 3*Q:NEXT P
440 NEXT D
450 CLS
440 GOSUB 710
470 PRINT 'DIE ONE: "X" DIE TWO: "Y
480 Z=X+Y
490 GDSUB 700
500 RETURN
510 PRINT: PRINT "THE SCORE IS: "
520 PRINT . "YOU: "H
530 PRINT ." ME: "CZ
540 IF CZ+H=9 THEN 580
550 GOSUB 710
560 IF H>CZ THEN PRINT "YOU ARE LEADING!"
570 IF CZ>H THEN PRINT "AND I'M IN THE LEAD..."
580 GDSUB 700
540 CLS
600 IF CZ+H=9 THEN 620
610 GOTO 40
620 PRINT: PRINT: PRINT
630 PRINT "WELL, BUDDY, THAT'S THE END"
640 PRINT "
                OF THE GAME ... "
650 PRINT:PRINT:PRINT
```

- 660 PRINT "YOUR FINAL SCORE WAS"H
- 670 PRINT "AND MINE WAS"CZ: PRINT
- 680 IF H<CI THEN PRINT "I'M THE WINNER!!": BDT0 720
- 690 PRINT "YOU'RE THE WINNER! " : END
- 700 FOR P=1 TO 1000: NEXT P: RETURN
- 710 PRINT "----": RETURN
- 720 GOSUB 700: GOSUB 700
- 730 CLS: A=0:L=2: Z=3
- 740 POKE 28672+A, 127+(Z*16)
- 750 IF L=2 AND (A+1)/32=INT((A+1)/32) THEN L=4
- 760 IF L=2 AND PEEK(28673+A)(>32 THEN L=4
- 770 IF L=4 AND PEEK (28672+A+32) <>32 THEN L=1
- 780 IF L=1 AND PEEK (28671+A) <>32 THEN L=3
- 790 IF L=3 AND PEEK (2B672+A-32) (>32 THEN L=2
- 800 IF L=2 THEN A=A+1
- 810 IF L=1 THEN A=A-1
- 820 IF L=3 THEN A=A-32
- 830 IF L=4 THEN A=A+32
- 840 IF A>511 THEN A=511:L=1
- 850 IF L=2 AND PEEK(28673+A)<>32 THEN L=4
- 860 IF L=4 AND PEEK(28672+A+32)<>32 THEN L=1
- 870 IF L=1 AND PEEK(28671+A)<>32 THEN L=3
- 880 IF L=3 AND PEEK(28672+A-32)()32 THEN L=2
- 890 C=RND(2)-1: IF C=1 THEN X=X+1ELSE X=X-1
- 900 IF X<5 THEN COLOR,0
- 910 IF X>10 THEN DOLOR, 1
- 920 7=RND(8)
- 930 GOTO 740

UNDER 'N' OVER

UNDER'N'OVER is a computer adaptation of the dice game usually known as 'Under and Over Seven'. In this game, you bet on the likelihood of the total of 1 pair of dica Landing so that the total is:

- Less than seven;
- exactly equal to seven; or
 - greater than seven

Again, this is a game which -- at first sight -- seems to offer pretty good odds to the player. However, if you played the game forever, with a pair of perfect dice, you'd find your losses would outweigh your wins by nearly 17%.

Lines 70 to 120 ask you to place your bet, giving you the key for entering it (press A to bet under seven, B to bet on seven and C to bet on a total greater than seven). Lines 130 and 140 read the keyboard using INKEY\$, rejecting (line 140) any input which is not A, B or C.

Having received a valid choice, the odds are printed up by lines 150 to 180 and then line 200 eeks you to enter the amount of your bet. Of course, you can't bet more than you have (not in this game, anyway) so line 220 checks your bet (A) against your money (M).

The next section rolls the dice, assigning random values between one and six to variables 8 and C, and adding them to produce total D in line 280. You are told of the total by line 300.

THE OUTCOME

This is determined by the routine from lines 310 to 350 where a loss is first assumed (line 310, with variable W, for 'win', assigned to the negative of

your bet). This is changed -- if needed -- into the correct amount for a win if one has, in fact, taken place. You can see you get paid four times your bet for correctly specifying the dice will land with a total of seven (line 320) and even money for either over or under seven (lines 330 and 340).

Lines 370 and 380 tell you about your win (or loss) and then lines 420 checks that you still have some money in hand. If you have, you are offered a new round of the game. If not, you are dismissed with a certain severity.

```
10 REM UNDER 'N' OVER
30 CLS
40 M=30
50 GOSUB 450
60 GDSUB 470
70 PRINT "OK, PUNTER, 'TIS TIME TO"
BO PRINT "PLACE YOUR BET ....."
90 GOSUB 470
100 PRINT "ENTER 'A' TO BET UNDER 7"
110 PRINT " 'B' TO BET ON 7, OR"
120 PRINT " 'C' TO BET OVER 7"
130 A$= INKEY$
140 IF A#<> "A" AND A$<> "B" AND A$<> "C" THEN 130
150 PRINT: PRINT "THE ODDS ARE:"
160 PRINT " A - PAYS EVEN"
170 PRINT " B - PAYS 4 TO 1"
180 PRINT " C - PAYS EVEN"
190 GOSUB 470
200 INPUT "HOW MUCH WOULD YOU LIKE TO BET"; A
210 GDSUB 470
220 IF A)M THEN PRINT "YOU HAVEN'T BOT THAT MUCH!":
                                       PRINT: GOTO 200
230 B=RND(6)
240 PRINT TAB(7); "DIE ONE CAME UP"B
250 GOSUB 470
260 C=RND(6)
```

270 PRINT TAB(7): "DIE TWO CAME UP"C

300 PRINT "SO THE TOTAL IS"D

280 D=C+B 290 GOSUB 470

- 310 W=-A
- 320 IF D=7 AND A\$="B" THEN W=4%A
- 330 IF D<7 AND A\$="A" THEN W=A
- 340 IF D>7 AND A\$="C" THEN WAA
- 350 M=M+W
- 360 GOSUB 470
- 370 IF W>O THEN PRINT "YOU'VE JUST WON \$"W: GOSUB 530
- 380 IF WKO THEN PRINT "AND SD YOU LOSE \$" (W#-1)
- 390 BOSUB 470
- 400 GOSUB 450
- 410 GOSUB 470
- 420 IF M<1 THEN 500
- 430 CLS
- 440 GOTO 50
- 450 PRINT: PRINT "YOU NOW HAVE \$"M
- 440 RETURN
- 470 FOR P=1 TO 1000: NEXT P
- 480 PRINT: PRINT
- 490 RETURN
- 500 PRINT "YOU'RE FLAT BROKE, 'BUDDY'": SOUND 3,9
- 510 PRINT "SO I GOTTA CLOSE THE CASINO": SOUND 2.7
- 520 PRINT "THERE'S NO ROOM FOR DEADBEATS IN MY JOINT": SOUND 1.5
- 525 END
- 530 SOUND 21,4:SOUND 16,2:SOUND 16,1:SOUND 18,4:
- 540 SOUND 0,1:50UND 20,4:50UND 21,4
- *550 FOR 1=0 TO 31:PRINT@1, CHR\$(143):

PRINTQI+448, CHR\$ (143);:NEXT

560 RETURN

Artificial Intelligence



Artificial Intelligence

Artificial intelligence is a goal which has not yet been achieved. Certainly, programs which enable computers to exhibit behavior which could conceivably be classed as intelligent have been written, but the 'intelligence' has been limited and effective only within a severely restricted domain. That is, a computer can appear to be brainy, but only if you limit the environment within which it has to demonstrate those brains.

In this section of the book, we have four programs which will give your computer the appearance of int-elligence, and certainly provide impressive demonstrations of 'electronic brainpower' when the programs are shown to computer-naive people.

Despite the claims made by some people (such as Carl Sagan, "In Defense of Robots", <u>Broca's Brains</u>) that human beings are, essentially, just well-made computers, we sense there is a wide gulf between our own perception of our selfhood, and the total non-awareness that computers can have (at least at present) of their own existence. And it seems to me that this self-perception lies at the heart of at least one aspect of intelligence.

Computers can function extremely 'intelligently' in restricted areas. Look at the five inch square, hand-held chess machines. Within the limited domain of chess game, a solid appearance of intelligence can be created.

A common stumbling block in the work of early researchers into the field of artificial intelligence was that writing a program which emulated some aspect of human reasoning (such as a very impressive Checkers program by Samuela) did not necesarily lead researchers any closer to either producing behavior

which could be classed as intelligent, nor towards a theoretical understanding of the processes of human ressoning and deduction. "Progress in producing intelligent behavior is not necessarily progress towards producing thought" [Norman Whaland, When Is A Program Intelligent?, Creative Computing, February 1981, pp. 44 - 49].

There is another way of approaching the problem, which I call the "if it quacks like a duck, it's a duck" approach. In the book "The Turing Criterion — Machine Intelligent Programs for the 16K ZX81" (Charlton et al, Interface Publications London, 1982), which I edited, I answer the question "What is the Turing Criterion?" in the following words:

"In 1950, the English mathematician and logician A. M. Turing proposed what has become known as the 'Turing Criterion' for machine intelligence.

"He said that if you were dealing with something at the end of a wire that could be a machine, or could be human, and you could not tell -- from the responses coming to you over the wire -- whether that with which you were dealing was human or machine, the 'thing' at the other end was, by definition, intelligent.

On this basis, it would be possible to class many, many computer programs as intelligent. Certainly those within this section of the book could almost pass the test, especially if you were prepared to accept the possiblity that some pretty stupid humans were dealing with you.

Time now to explore the world's of Artificial Intelligence with the following progrems:

- * Electronic Brain (in which the computer tries to crack a 'mastermind-like' code you've worked out
- Amanuensis (in which the computer accepts the task of writing poetry)

ELECTRONIC BRAIN

ELECTRONIC BRAIN is an attempt to write a program to crack a 'Mastermind' type code in an apparently intelligent manner. You think of a numerical code, and the computer tries to guess it. You tell the computer how well it is doing by awarding - after each guess it makes - a 'black' for any digit correctly guessed in the right position within the code, and a 'white' for any digit which appears within your code, but not in the position the computer indicated.

The problem is not totally straightforward, as the computer does not know, for certain, which digit produced which result. I wrote two versions of this program, one to solve three-digit codes. and a modification of that program to solve four-digit ones. It works in a simple manner (although implementing the relatively simple idea behind the proorem was not particularly easy). Everytime a digit appears in a code which is awarded a black, every digit within that code is weighted so that it appears more often in future guesses. The more blacks in that particular code, the higher the weighting each code gets. A much smeller weighting is awarded if the code gets one or more whites. Any code getting neither a black nor a white leads to all the digits within that guess being totally removed from future consideration.

As I said, the three-digit version is the basic upon which the four-digit program was written. Enter the three-digit one first, and then save it in that form, before making the needed conversion to make it work as a four-digit program. Whereas the three-digit version works reasonably well, and reasonably quickly, the four-digit program grinds almost to a halt towards the end, as it tries to generate codes

which (a) reflect the weighting that previous answers have produced, and (b) are not codes which have been previously suggested in that particular run.

Here's the program solving a threa-digit code:

GUESS NUMBER 1

MY GUESS IS 1 2 3

HOW MANY BLACKS? 1

AND HOW MANY WHITES? 0

BUESS NUMBER 2

MY GUESS IS 4 5 6

HOW MANY BLACKS? 1

AND HOW MANY WHITES? O

GUESS NUMBER 3

MY GUESS IS 7 8 9

HOW MANY BLACKS? 1

And this is the Listing that produced it:

10 REM ELECTRONIC BRAIN-3 DIGITS 20 GOSUB 500:REM INITIALISE 30 REM MAKE A GUESS 40 IF GUESS(3 THEN FOR Z=1 TO 3:B(Z)=Z+3*GUESS: NEXT Z:SOTO 60 50 GOSUB 280 60 CLS 70 BUESS=BUESS+1 80 PRINT:PRINT 90 PRINT "GUESS NUMBER" GUESS 100 PRINT 110 PRINT "MY GUESS [S"B(1):B(2):B(3) 120 PRINT: PRINT 125 84=INKEY4 130 PRINT "HOW MANY BLACKS? ": 135 As=INKEYs:IF As<>"O"ANDAs<>"1"ANDAs<>"2" ANDA\$<>"3"THEN 135 137 PRINT As: B=VAL(A4) 140 IF B=3 THEN 570 150 IF B=2 THEN 190 160 PRINT: PRINT 165 BS=INKEYS 170 PRINT "AND HOW MANY WHITES? ": 175 A\$#INKEY\$:IF A\$<>"0"ANDA\$<>"1"ANDA\$</>"2" ANDA#<2"3" THEN 175 177 PRINT As: W=VAL(As) 180 IF W+B=3 THEN Q=3:C(1)=B(1):C(2)=B(2):C(3)=B(3) 190 IF B+W=0 THEN C(B(1))=0:C(B(2))=0:C(B(3))=0:GOTO 30 200 IF B)AID THEN FOR Z=1 TO 3:E(Z)=B(Z):NEXT Z:AID=B 210 FOR Z=1 TO 9 220 FDR D=1 TD 3 230 IF B(D)=C(Z) THEN C(Z)=C(Z)+(B+W)*100+W*10 240 NEXT D 250 NEXT 7 260 GBTD 30 270 REM PICK THREE NUMBERS 280 FOR Z=1 TO 3 290 D1=C(RND(D)) 300 IF D1=0 THEN 290 310 D2#C(RND(0)) 320 IF D2=0 THEN 310 330 IF INT(D1/10)/INT(D2/10) THEN B(Z)=D1

```
340 IF INT(D1/10) (INT(D2/10) THEN B(Z)=D2
350 IF INT(D1/10) = INT(D2/10) THEN B(Z)=D1
360 IF B(Z)>100 THEN B(Z)=B(Z)-100*INT(B(Z)/100)
                                          : GDTO 370
370 IF B(Z)>10 THEN B(Z)=B(Z)-10*INT(B(Z)/10):GOTO 380
380 NEXT Z
390 [F B(1)=B(2) OR B(1)=B(3) OR B(2)=B(3) THEN 280
400 IF AID>0 THEN CD=0:FOR Z=1 TO 3:IF B(Z)=E(Z)
                                         THEN CO=CO+1
410 IF AID:0 THEN NEXT Z: IF COKAID THEN 280
420 M=100*B(1)+10*B(2)+B(3)
430 K (BUESS) = M
440 IF GUESS<3 THEN 500
450 CO=1
460 CO=CO+1
470 IF K(CO)=M THEN 290
480 IF CO GUESS-1 THEN 460
490 RETURN
500 REM INITIALISE
510 BUESS=0: Q=9: AID=0
520 DIM B(3),C(9),E(3),K(100)
530 FOR Z=1 TO 9
540 C(Z)=Z
550 NEXT Z
560 RETURN
570 PRINT: PRINT
5BO PRINT "I GUESSED YOUR CODE OF B(1):B(2):B(3)
590 PRINT TAB(5): "IN JUST"GUESS"GUESSES"
600 FOR Z=1 TO 5000: NEXT Z:CLS
This is the listing to solve four-digit codes, which
```

This is the listing to solve four-digit codes, which is based on the three-digit one. Note the addition of '- 1' in line 420 of this progres, as well as the other changes:

- 10 REM ELECTRONIC BRAIN-4 DIGITS
- 20 GOSUB 510: REM INITIALISE
- 30 REM MAKE A GUESS
- 40 IF GUESS=0 THEN FOR Z=1 TO 4:B(Z)=Z:NEXT Z:GOTO 70
- 50 IF GUESS=1 THEN FOR Z=1 TO 4:B(Z)=Z+4:NEXT Z:GOTO 70
- 40 GOSUB 280
- 70 CLS
- 80 GUESS-GUESS+1
- 90 PRINT: PRINT

```
100 PRINT "GUESS NUMBER"GUESS
 110 PRINT
 120 PRINT "MY GUESS IS"B(1);B(2);B(3);B(4)
 130 PRINT: PRINT
 140 INPUT "HOW MANY BLACKS"; B
 150 IF B=4 THEN 580
160 IF B=3 THEN 190
170 PRINT: PRINT
180 INPUT "AND HOW MANY WHITES"; W
190 IF W+B=4 THEN Q=4:C(1)=B(1):C(2)=B(2):
                                 C(3)=B(3):C(4)=B(4)
200 IF B+W=0 THEN C(B(1))=0:C(B(2))=0:
                         C(B(3)) =0:C(B(4))=0:GDTD 30
205 IF B(2)=B(4) DR B(3)=B(4) THEN 290
210 IF B>AID THEN FOR Z=1 TO 4:E(Z)=B(Z):NEXT Z:AID=B
220 FOR Z=1 TO 9
230 FOR D=1 TO 4
240 IF B(D)=C(Z) THEN C(Z)=C(Z)+(B+W)*100+W*10
250 NEXT D
260 NEXT Z
270 GOTO 30
280 REM PICK FOUR NUMBERS
290 FOR Z=1 TO 4
300 D1=C(RND(R))
310 IF D1=0 THEN 300
320 D2=C(RND(0))
330 IF D2=0 THEN 320
340 IF INT(D1/10) > INT(D2/10) THEN B(Z)=D1
350 IF INT(D1/10) < INT(D2/10) THEN B(Z)=D2
360 IF INT(01/10) = INT(02/10) THEN B(Z)=D1
370 IF B(Z)>100 THEN B(Z)=B(Z)-100*INT(B(Z)/100):
                                           BDT0 370
380 IF B(Z)>10 THEN B(Z)=B(Z)-10*INT(B(Z)/10):50T0 380
390 NEXT Z
400 IF B(1)=B(2) OR B(1)=B(3) OR B(1)=B(4)
                                 OR B(2)=B(3) THEN 290
405 IF B(2)=B(4) OR B(3)=B(4) THEN 290
410 IF AID>0 THEN CD=0:FOR Z=1 TO 4:IF B(Z)=E(Z)
                                         THEN DO-CO+1
420 IF AID>0 THEN NEXT 7:1F CO(AID-1 THEN 290
430 M=1000%B(1)+100%B(2)+10%B(3)+B(4)
440 K (GUESS) aM
450 IF GUESSK3 THEN 500
                          109
```

```
460 CD=1
470 CO=CO+1
480 IF K(CD)=M THEN 290
490 IF CO GUESS-1 THEN 470
500 RETURN
510 REM INITIALISE
520 BUFSS=0: Q=9: AID=0
530 DIM B(4), C(9), E(4), K(100)
540 FOR Z=1 TO 9
550 C(Z)=Z
560 NEXT 7
570 RETURN
580 PRINT: PRINT
590 PRINT "I GUESSED YOUR CODE OF B(1); B(2); B(3); B(4)
600 PRINT TAB(5); "IN JUST "GUESS "GUESSES"
610 FOR Z=1 TO 5000: NEXT Z
```

620 CLS: END

```
XX X XX
 * * * * * * * * * * * * * * * * * *
      * ******* * **** ***
 222 2222
* * * * * * * * * * * * * * *
******* * ** ***** ** * *****
****** * ** ***** ** * ****
* * * * * * * * * * * * * * *
2 2 2 2 2 2 2 2 2 2 2 2 2 2 2 2 2 2
   24 5 83
            ** * **
***** * * * * *** * * * * * * ***
            . . . . .
* * * * * *
```

AMANUENSIS

Next we'll have our poetry writing program. This demands no interaction from you, except for that of admiring the wonderful (!) output of the program. Here's a sample of the kind of verse it produces:

THE CONVOY CLAIMED SLAVISHLY
IN THE COURT...
PRAYING FOR AN ASTRAL INFLUENCE,
TO DENUR THE FAUN...
EXHAUSTING, THEN GNAWING
...IMPOUNDING, BREAKING.

THE POSTULANT BRSEECHED NEGLECTFULLY
IN THE ENEMY'S CAMP...
WANTING FOR A DOGMATIST,
TO RECANT THE DJINH...
DISPENSING WITH, THEN ERODING
...ENCLOSING, WOUNDING.

THE ASPIRANT CRAVED SUCCESSFULLY
IN THE RACECOURSE...
PRAYING FOR HOBSON'S CHOICE,
TO QUENCH THE GHOST...
EMPTYING, THEN BLIGHTING
...HANDCUFFING, ROTTING.

THE ASPIRANT ENTREATED HALTINGLY
IN THE HIPPODROME...
PRAYING FOR A BLIND BARGAIN,
TO RECANT THE NAIAD...
WASTING, THEN BREAKING
...RESTRAINING, UNDERMINING.

THE POSTULANT ENTREATED ENDLESSLY
IN THE PLAYGROUND...
WAITING FOR HOBSON'S CHOICE,
TO RELINQUISH THE SATUR...
DISPENSING WITH, THEN DAMAGING
...COERCING, BREAKING.

THE BEGGAR CLAIMED HALTINGLY
IN THE THEATRE OF WAR...
ASKING FOR FORTUNE'S WHEEL,
TO BACK THE NAIAD...
DISPENSING WITH, THEN BREAKING
...MUZZLING, WOUNDING.

This is the listing of AMANUENSIS. Once you've run it for a while, you may well wish to change the words in the DATA statements, to vary the kind of poetry it produces.

- 10 REM AMANUENSIS
- 20 CL5: DIM A\$(12), Z\$(10)
- 30 REM 本本本本本本本本本本本本本本本本本本本本本本本本本本
- 40 RESTORE: GOSUB 450: A\$ (1) =B\$
- 50 GOSUB 570: A\$(2) = B\$
- 60 GUSUB 570: A#(3) =B#
- 70 GOSUB 570: A\$ (4) =B\$
- 80 GOSUB 570: A4 (5) =B\$
- 90 GOSUB 570: A\$ (4) =B\$
- 100 BOSUB 570:A\$(7)=B\$
- 110 GOSUB 570: A4(8)=B\$
- 120 GOSUB 570: A\$(9) =B\$
- 130 GBSUB 570: A# (10) = B\$
- 140 GBSUB 570: At(11)=B\$
- 145 RESTORE: FOR I=1 TO 100: READ V\$: NEXT
- 150 BOSUB 570: A\$ (12) =B\$
- 160 REM ***************
 - 170 PRINT "THE "; A\$(1); " "; A\$(2); " "; A\$(3)
- 180 PRINT " IN THE "; A\$ (4); "..."
- 190 PRINT A#(5);" FOR ";A#(6);","
- 200 PRINT " TO ";A\$(7); " THE ";A\$(8); "..."
- 210 PRINT A\$(9);", THEN ";A\$(10)
- 220 PRINT " ..."; A\$(11); ", "; A\$(12); "."

- 230 PRINT:PRINT:M4=INKEY5:M5=INKEY5
- 240 REM 水水井泉田水市油泉泉水水水市北京水市水市
- 250 PRINT:PRINT "PRESS 'C' TO CONTINUE"
- 255 IF INKEY\$<>"C" THEN 255
- 260 CLS:80TO 40
- 270 REM ***************
- 280 DATA"APPLICANT", "SUPPLICANT", "MENDICANT",
 - "BEGGAR", "ASPIRANT"
- 290 DATA "CLAIMANT", "POSTULANT", "CONVOY", "SENTINEL", "CASTELLAN"
- 300 DATA "ENTREATED", "BESEECHED", "WAITED", "BESOUGHT", "CONJURED"
- 310 DATA "PRESSED", "URGED", "CRAVED", "DEMANDED", "CLAIMED
- 320 DATA"SUCCESSFULLY", "COURAGEOUSLY", "PROGRESSIVELY"
 , "FOOLISHLY"
- 330 DATA "ENDLESSLY", "HELPLESSLY", "HALTINGLY", "SLAVISHLY
- 340 DATA "NEGLECTFULLY", "PRIDEFULLY"
- 350 DATA"FIELD", "BATTLEFIELD", "PLAYBROUND", "CIRCUS RING", "COURT"
- 360 DATA "BEAR BARDEN", "ENEMY'S CAMP", "HIPPODROME", "RACECOURSE"
- 370 DATA "THEATRE OF WAR"
- 380 DATA "WAITING", "ASKING", "HOPING", "WATCHING"
 , "SCREAMING"
- 390 DATA "CRYING", "STARING", "WANTING", "STAYING", "PRAYING
- 400 DATA "THE FATES", "FORTUNE'S WHEEL", "HOBBON'S CHOICE"
 410 DATA "THE STARS", "AN ASTRAL INFLUENCE", "A BLIND
- BARGAIN"
- 420 DATA "A SPELLBINDER", "A MALEVOLENT SPIRIT", "A ZEALOT
- 430 DATA "A DOGMATIST"
- 440 DATA "DUENCH", "RECANT", "FORSWEAR", "ABJURE", "REMOUNCE". "WAVER
- 450 DATA "RELINQUISH", "DEMUR", "SWERVE", "BACK"
- 460 DATA "GHOST", "SPECTRE", "HOBGOBLIN", "DJINN",
 - "LEPRECHAUN"
- 470 DATA "PIXY", "FAUN", "SATUR", "DRYAD", "NAIAD"
- 480 DATA "WASTING", "SPENDING", "USING", "CONSUMING",
 - "DRYTNG UP"
- 490 DATA "RUNNING OUT", "EMPTYING", "EXHAUSTING".
 - "SQUANDERING"

500 DATA "DISPENSING WITH"
510 DATA "CORRODING", "ERODING", "BLIGHTING", "ROTTING",
"GNAWING"

520 DATA "UNDERMINING", "SHAKING", "BREAKING", "DAMAGING"
. "WOUNDED"

530 DATA "RESTRAINING", "COERCING", "CHECKING", "CHECKING"

540 DATA "DETAINING", "ENCLOSING", "IMPOUNDING"
, "HANDCUFFING"

550 DATA "MUZZLING", "GAGGING", "SUPPRESSING"

560 REM **************

570 FOR N=1 TO 10

580 READ Z#(N):NEXT N

590 N=RND (10)

600 B\$=7\$(N)

610 RETURN

Just for Fun



Just for Fun

There is a range of games in this section of your book, all designed just for fun. From INNER SPRING to ROBOT MINEFIELD, a splendid time is guaranteed for all.

We'll start the 'just for fun' with a program which allows you to use your computer as a two-octave piano. It will be very clear how to play it when you get it up on the screen. Note that the X's in lines 50, 70 and 90 should be replaced with inverse spaces (with the exception of the third X in line 90, which stays as an X).

```
10 REM PIAND
```

- 20 CL5: DU=1: DIM A(26), B(26), C(26)
- 30 G4=CHR\$(128):H\$=CHR\$(143):I\$=H\$+H\$:J\$=CHR\$(224)
- +CHR\$(224)
- 50 B4="XX XX XX XX XX XX XX XX"
- 60 Cs=" 2 3 5 6 7"
- 70 D4="QX WX EX RX TX YX UX IX"
- 80 Es=" S D 6 H J "
- 90 F\$="ZX XX CX VX BX NX MX , X"
- 100 PRINTTAB(4); Cs: PRINT TAB(6); As: PRINTTAB(6); As
- 110 PRINT TAB(4); B\$: PRINT TAB(4); B\$: PRINT TAB(4); D\$
- 120 PRINT: PRINTTAB(4); Es: PRINT TAB(6); As: PRINTTAB(6); As
- 130 PRINTTAB(4); B4: PRINTTAB(4); B4: PRINTTAB(4); F4
- 140 PRINT: PRINT "PRESS THE SPACE BAR TO EXIT";
- 150 FOR I=1 TO 26:READ Z#:A(I) #ASC(Z#):NEXT
- 160 DATA 2,3,5,6,7,0,W,E,R,T,Y,U,I,S,D,G,H,J,Z, X.C.V.B.N.M."."
- 170 FOR I=1 TO 26: READ B(I): NEXT
- 180 DATA 38,41,47,50,53,132,135,138,141,144,147,150,153
- 190 DATA 262,265,271,274,277,356,359,362,365,368, 371,374,377
- 200 FOR 1=1 TO 26; READ C(I): NEXT
- 210 DATA 17,19,22,24,26,16,18,20,21,23,25,27,28
- 220 DATA 5,7,10,12,14,4,6,8,9,11,13,15,16
- 230 Ks=1NKEYs: IF Ks="" THEN 230
- 240 IF KS=" " THEN PRINT@448."": : END

- 250 FOR I=1 TO 26 260 IF K#=CHR#(A(I)) THEN FR=C(I) ELSE NEXT I :GOTO 230
- 270 IF I<6 OR I>13 AND I<19 THEN M\$=6\$:L\$=H\$:C=2 280 IF NOT (I<6 OR I>13 AND I<19) THEN L\$=I\$:
 - M\$=J\$:C=3
- 290 COLOR C:PRINT@B(1),L\$:SOUND FR.DU:PRINT@B(1),M\$
- 300 N#=INKEY#: N#=INKEY#: N#=INKEY#:
 - K#="":GDTD 230

FASTER

FASTER is an exciting reaction test game. You have ten goes at pressing the letter displayed by the computer in the shortest possible time. At the end of the round, your ten times will be displayed, along with the average time it took you to react.

- 10 REM FASTER
- 20 DIM A(10)
- 30 CLS: PRINT "PRESS 'S' TO START"
- 40 IF INKEY\$<> "S" THEN 40
- 50 CLS:FOR I=1 TO 10
- 60 A=RND (26)+64
- 70 A*=CHR*(A)
- 80 PRINT9367.AS
- 90 K=RND (3200):FOR DE=1 TO K:M\$=INKEY\$
- 100 IF Ms=As AND DE>K-100 THEN 250 ELSE NEXT DE
- 110 FOR C=0 TO 10 STEP .052
- 130 PRINT@269, USING "##.##"; C
- 140 IF INKEYS=AS THEN B=C: C=10
- 150 NEXT C
- 160 A(I)=B:PRINT@I*32, I; USING "##.##"; A(I):N=N+B
- 170 NEXT I
- 180 AVERAGE=N/10:PRINT@384, "AVERAGE="AVERAGE:PRINT
- 190 FOR F=1 TO 5000:NEXT F
- 200 PRINT "IF YOU WOULD LIKE ANOTHER GO,"
- 210 PRINT "JUST PRESS 'Y', OTHERWISE"
- 220 PRINT "PRESS 'N' "
- 230 Ms=INKEYS: IF MS<> "Y" AND MS<> "N" THEN 230
- 240 IF MS="Y" THEN 30 ELSE END
- 250 PRINT@448, "TAKE YOUR FINGER OFF THAT KEY!!"
- 260 IF INKEYS=AS THEN 250
- 270 PRINT9448, "

. =

NEXT DE: GOTO 110

INNER SPRING

We'll continue this section of the book with one of the simplest games of the lot, INNER SPRING. As the program explains, the computer produces two numbers between one and 13, and asks you to bet on the probability of the next number it thinks of lying between the first two. It's simple to play, and a lot of fun.

Here's what one round looks like in action:

MY FIRST NUMBER IS 2 MY SECOND IS 4

YOU HAVE \$ 2

HOW MUCH DO YOU BET MY NEXT NUMBER LIES BETWEEN 2 AND 4 ? 1

MY NUMBER WAS 3 WELL DONE, YOU WIN \$ 2

And here's the listing of INNER SPRING:

- 10 REM INNER SPRING
- 20 GOSUB 330
- 30 GDSUB 80
- 40 IF D<1 THEN GOTO 420
- 45 IF D>1000 THEN 530
- 50 GDSUB 340
- 60 GDTO 30
- 70 REM *****************
- 80 PRINT: PRINT: PRINT
- 90 PRINT "MY FIRST NUMBER IS"A
- 100 PRINT " MY SECOND IS"B
- 110 PRINT

```
120 PRINT "YOU HAVE $"D
130 PRINT
140 PRINT "AND HOW MUCH DO YOU BET"
150 PRINT "MY NEXT NUMBER LIES"
160 PRINT "BETWEEN"A"AND"B:
170 INPUT E
180 IF E>D THEN 170
190 D=D-E
200 BOSUB 500
210 PRINT: PRINT "MY NUMBER WAS"C
220 BOSUB 500
230 IF NOT (C>A AND C<B OR C<A AND C>B) THEN 290
240 PRINT "WELL DONE, YOU WIN $"2*F
250 D=D+38E
260 BOSUB 500
270 RETURN
280 REM 非常非常非常是要原本的关系和中心的表示。
290 PRINT "SORRY, YOU LOSE $"E
300 BOSUB 500
310 RETURN
330 D=20
340 CLS
350 A=RND(13)
360 B=RND(13)
370 IF ABS(A-B)<2 DR ABS(A-B)>6 THEN 360
380 C=RND(13)
390 IF A=C OR B=C THEN 380
400 RETURN
420 PRINT
430 PRINT "THE GAME IS OVER": BOSUB 500
440 PRINT
450 PRINT "YOU ARE BROKE!"
460 PRINT
470 PRINT "THANKS FOR THE GAME"
480 END
490 REM 老老家家求承米家本家亲家亲亲亲亲亲亲亲亲亲亲亲亲亲亲亲来来来来来来来来来来来来来来来来来
500 FOR Z=1 TO 1000
510 NEXT Z
520 RETURN
530 PRINT: PRINT "CONGRATULATIONS!"
540 PRINT "YOU HAVE REACHED $"D
550 SOUND 21,4:SOUND 16,2:SOUND 16,1:SOUND 18,4
540 SOUND 0.1:50UND 20.4:SOUND 21.4:END
                       191
```

ROBOT MINEFIELD

Time now to face the terrors, the dangers, and the horrors of the ROBOT MINEFIELD. There you are, peacefully tripping along one day in the sun, when suddenly you find yourself trapped in a walled area, with a number of manic robots, all bent on your destruction.

The robots are shown on the display as dollar signs, the H is youn, and the asterisks (*) are the mines which are deedly to both you and robots. Robots, pretty clumsily programmed, can detect you, but they cannot detect mines. Therefore, your salvation lies in getting a mine or two in between you and the robots, so that when they come towards you they'll smash into mines and be wiped out.

The robots have one trick up their sleeves. They can marge into one another, so you may think only one robot is approaching you, when at the last minute it splits into two or more, one going each way around a mine. This is not a game for those who seek the quiet life.

You can move north, south, east or west (with north at the top of the screen), and you enter the move you want to make by entering the initial of the desired direction (so you enter "N" to go north, "S" to go south and so on).

- 10 REM ROBOT MINEFIELD
- 20 GDTO 250
- 30 REM MOVE ROBOTS
- 40 TALLY=0
- 50 FOR E=1 TO 4
- 60 IF A(B(E),C(E))=42 THEN TALLY=TALLY+1:GDT0 200
- 70 X=B(E): Y=C(E)
- 80 IF B(E) (D THEN B(E)=B(E)+1
- 90 IF B(E)>D AND RND(10)>3 THEN B(E)=B(E)-1
- 100 IF C(E)<F AND RND(10)>3 THEN C(E)=C(E)+1

```
110 (F C(E))F THEN C(E)=C(E)-1
120 IF B(E)<2 THEN B(E)=2
130 IF B(E) > 14 THEN B(E) = 14
140 IF C(E)<2 THEN C(E)=2
150 IF C(E)>14 THEN C(E)=14
160 A(X, Y)=46
170 IF A(B(E), C(E))=42 THEN TALLY=TALLY+1: GOTO 200
180 IF A(B(E), C(E))=200 THEN A(B(E), C(E))=228:
                                  GOSUB 300: GDTD 910
190 A(B(E),C(E))=228
200 NEXT E
210 IF TALLY<CH THEN TALLY=CH
220 CH=TALLY
230 IF TALLY#4 THEN GOSUB 300:GOTO 970
240 RETURN
250 GDSUB 530: REM INITIALISE
260 GOSLIB 300: REM PRINT MINEFIELD
270 GOSUB 30: REM ROBOTS MOVE
280 BOSUB 420: REM HUMAN MOVE
290 GBTD 260
300 REM PRINT MINEFIELD
310 PRINTCHR#(28):
320 IF TALLY>0 THEN PRINT@490. "DEAD ROBUT TALLY: "TALL
330 IF TALLY)O THEN PRINT CHR$(28);
350 FOR B=1 TO 15
360 FOR C=1 TO 15
370 PRINT CHR#(A(B,C)):" ":
380 NEXT C
390 PRINT
400 NEXT B
410 RETURN
420 REM PLAYER MOVE
430 A(D,F)=46:B#=INKEY#
 440 AS=INKEYS
 450 IF A$="" THEN 440
 455 SOUND 31.1
 460 IF A$="." AND D>2 THEN D=D-1
465 IF A$="A" AND D>2 AND F>2 THEN D=D-1:F=F-1
470 IF As=" " AND D<14 THEN D=D+1
 475 IF As="S" AND D>2 AND F<14 THEN D=D-1:F=F+1
480 IF As="." AND F<14 THEN F=F+1
485 IF A&="X" AND D<14 AND F<14 THEN D=D+1:F=F+1
 490 IF A$="M" AND F>2 THEN F=F-1
495 IF As="Z" AND D<14 AND F>2 THEN D=D+1: F=F-1
```

```
500 IF A(D,F)=42 THEN BUSUB 300:GUTO 990
510 A(D,F)=200
520 RETURN
530 REM INITIATE
550 DIM A(15, 15); B(4), C(4)
560 CLS
570 PRINT:PRINT "PLEASE STAND BY FOR A MOMENT..."
580 CH=0
610 REM PLACE WALLS
620 FOR B=1 TO 15
630 FOR C=1 TO 15
640 A(B,C)=46
650 IF B=1 OR B=15 OR C=1 OR C=15 THEN A(B,C)=88
660 NEXT C.B
670 REM PLACE MINES
680 FOR B=1 TO 20
690 C=RND(13)
700 D=RND(13)
710 IF A(C,D)=88 THEN 690
720 A(C.D)=42
730 NEXT
740 DATA 4,4,13,8,8,3,12,7
750 REM PLACE ROBOTS
760 FOR E≥1 TO 4
770 D=RND (13)+1
780 F=RND(13)+1
790 IF A(D,F)<>46 THEN 770
800 B(E)=D:C(E)=F
810 A(B(E),C(E))=228
820 NEXT E
830 REM PLACE HUMAN
840 D=RND(13)+1
850 F=RND(13)+1
860 IF A(D.F)<>46 THEN 830
870 A(D.F)=200
880 CLS: RETURN
890 REM HUMAN AT D.F.
900 REM ROBOTS AT B(E).C(E)
910 REM END OF GAME
920 PRINT 9480, " THE ROBOTS HAVE GOT YOU!!"
925 SDUND 16,3:SDUND 16,2:SDUND 13,4:SQUND 18,2
927 SOUND 16,5: SOUND 13.6
930 CH=0: TALLY=0
940 As=""
```

950 IF INKEY\$<>"" THEN 950
960 GDSUB 570:BOTO 260
970 PRINTD480," YOU'VE DEFEATED THE ROBOTS!!"
980 GDTO 930
990 PRINTD480," YOU'VE RUN INTO A MINE":SOUND 1,8
1000 BDTO 930

Fun with your Printer CELESTIA

The first of the two programs in this section is CELESTIA, which you can run either on your TV screen, or on the screen and to the printer at the same time. It produces an infinite series of evolving patterns.

The patterns develop according to the rules of the femous computer game of LIFE, developed by John Conway while at Gonville and Caius College at Cambridge in the UK. Martin Gardiner spread the game throughout the world when he wrote about in Scientific American in October, 1970.

In LIFE, cells are born, grow and die according to rules which Conway invented. Each cell on a grid (the colony of cells is imagined to be evolving on a grid) is surrounded by eight others, and the state of those eight other cells dictates what happens to the cell in question in the following generation.

The rules which govern the evolution of the cells are as follows:

- * If a cell has two or three surrounding it, it survives to the next generation
- * If there are three, and just three, full cells next to an empty one, a cell will be 'born' in that empty space in the next generation
- *Any cell with four of its neighbouring cells occupied dies in the next generation

Don't worry, you don't have to know the rules, as the computer interprets them quite happily by itself. The rules produce patterns which are far more attractive (and far less predictable) than you could possibily imagine by reading the rules. There is just one extra twist in this program, which makes it even more effective. CELESTIA actually prints out four colonies each time a colony evolves. The original colony is in one quadrant of the screen, and the other three quarters of the screen contains reflections of the original one.

CELESTIA is incredibly effective, as you can see:

This is the listing to give CELESTIA designs on your microcomputer:

10 REM CELESTIA 20 GOSUB 450:REM INITIALISE 30 GOSUB 60 : REM PRINT OUT 40 GOSUB 280: REM EVOLVE 50 GOTO 30 60 DLS 80 FOR X=2 TO 9 90 FOR Y=2 TO 19 100 PRINT CHR\$ (A(X, Y)); 110 NEXT Y 120 FOR Y=19 TO 2 STEP -1 130 PRINT CHR#(A(X, Y)); 140 NEXT Y 150 PRINT 160 NEXT X 170 FOR X=9 TO 2 STEP -1 180 FOR Y=2 TO 19 190 PRINT CHR# (A(X,Y)): 200 NEXT Y 210 FOR Y=19 TO 2 STEP -1 220 PRINT CHR\$ (A(X,Y)); 230 NEXT Y 240 PRINT 250 NEXT X 260 IF N=0 THEN 640 270 RETURN 280 FOR X=2 TO 9:FOR Y=2 TO 19 290 C=0 300 IF A(X-1,Y-1)=B THEN C=C+1 310 IF A(X-1.Y)=B THEN C=C+1 320 IF A(X-1, Y+1)=B THEN C=C+1 330 IF A(X,Y-1)=B THEN C=C+1 340 IF A(X,Y+1)=B THEN C=C+1 350 IF A(X+1, Y-1)=B THEN C=C+1 360 IF A(X+1, Y)=B THEN G=C+1 370 IF A(X+1, Y+1)=B THEN C=C+1 380 IF A(X,Y)=B AND C<>3 AND C<>2 THEN B(X,Y)=E 390 IF A(X,Y)=E AND C=3 THEN B(X,Y)=B 400 NEXT Y.X

410 FOR X=2 TO 91FOR Y=2 TO 19

```
420 A(X,Y)=B(X,Y)
430 NEXT Y.X
440 RETURN
450 REM INITIALISE
460 CLS
470 PRINT "PRESS THE SPACE BAR": PRINT"WHEN YOU'RE
                                  READY TO BEGIN"
480 N=1
490 IF INKEY$<> " " THEN 490
510 PRINT "DO YOU WANT A COPY ON"
520 PRINT "YOUR PRINTER (Y OR N)"
530 A4=INKEY8: IF A6<> "N" AND A6<> "Y" THEN 530
540 IF As="Y" THEN N=0
550 CLS
560 B=ASC("*"):E=ASC(" ")
570 DIM A(10,20), B(10,20)
580 FOR X=2 TO 9:FOR Y=2 TO 19
590 A(X, Y)=E
600 IF RND(0)>.45 THEN A(X,Y)=B
610 B(X,Y)=A(X,Y)
620 NEXT Y.X
630 RETURN
640 LPRINT "
645 REM & SPACES, 34 - 'S
650 LPRINT: LPRINT: LPRINT " ":
660 FOR X=2 TO 9
670 FOR Y=2 TO 19
680 LPRINT CHR#(A(X,Y));
690 NEXT Y
700 FOR Y=19 TO 2 STEP -1
710 LPRINT CHR#(A(X,Y));
720 NEXT Y
730 LPRINT:LPRINT " ::
740 NEXT X
750 FOR X=9 TO 2 STEP -1
760 FDR Y=2 TO 19
770 LPRINT CHR#(A(X,Y)):
780 NEXT Y
790 FOR Y=19 TO 2 STEP -1
800 LPRINT CHR#(A(X,Y));
810 NEXT Y
820 LPRINT:LPRINT " :
830 NEXT X
840 LPRINT
850 RETURN
                        130
```

The listing we've just seen is to print the pattern direct on your printer. If you don't went to employ the printer in this way, you can modify it as follows to fit just once pattern on the screen.

Line 60 should be changed to 60 PRINT CHR\$(28); and line numbers 120 to 140, plus 170 to 250 should be deleted. Here's a listing with the changes made:

```
10 REM CELESTIA
20 GOSUB 450: REM INITIALISE
30 GOSUB 60 : REM PRINT OUT
40 GOSUB 280: REM EVOLVE
50 GOTO 30
60 PRINT CHR$ (28);
BO FOR X=2 TO 9
90 FOR Y=2 TO 19
100 PRINT CHR$ (A(X, Y));
110 NEXT Y
150 PRINT
160 NEXT X
260 IF N=0 THEN 640
270 RETURN
280 FOR X=2 TO 9: FOR Y=2 TO 19
290 C=0
300 IF A(X-1, Y-1) =B THEN C=C+1
310 IF A(X-1, Y) =B THEN C=C+1
320 IF A(X-1, Y+1) =B THEN C=C+1
330 IF A(X, Y-1)=B THEN C=C+1
340 IF A(X, Y+1) =B THEN C=C+1
350 IF A(X+1, Y-1)=B THEN C=C+1
360 IF A(X+1, Y)=B THEN C=C+1
370 IF A(X+1, Y+1)=B THEN C=C+1
380 IF A(X,Y)=B AND C()3 AND C()2 THEN B(X,Y)=E
390 IF A(X,Y)=E AND C=3 THEN B(X,Y)=B
400 NEXT Y, X
410 FOR X=2 TO 9: FOR Y=2 TO 19
420 A(X,Y)=B(X,Y)
430 NEXT Y, X
440 RETURN
450 REM INITIALISE
460 CLS
470 PRINT "PRESS THE SPACE BAR": PRINT"WHEN
```

YOU'RE READY TO BEGIN"

```
480 N=1
490 IF INKEY$<> " " THEN 490
510 PRINT "DO YOU WANT A COPY ON"
520 PRINT "YOUR PRINTER (Y OR N)"
530 As=INKEYs:IF As(> "N" AND As(> "Y" THEN 530
540 IF As="Y" THEN N=0
550 CLS
560 B=ASC("*"):E=ASC(" ")
570 DIM A(10,20), B(10,20)
580 FOR X=2 TO 9: FOR Y=2 TO 19
590 A(X,Y)=E
600 IF RND(0) > . 45 THEN A(X, Y) = B
610 B(X, Y)=A(X, Y)
620 NEXT Y, X
640 LPRINT "
630 RETURN
645 REM 6 SPACES, 34 -'S
650 LPRINT: LPRINT: LPRINT " ":
660 FOR X=2 TO 9
670 FOR Y=2 TO 19
680 LPRINT CHR# (A(X,Y));
690 NEXT Y
700 FOR Y=19 TO 2 STEP -1
710 LPRINT CHR#(A(X,Y)):
720 NEXT Y
730 LPRINT:LPRINT " ::
740 NEXT X
750 FOR X=9 TO 2 STEP -1
760 FOR Y=2 TO 19
770 LPRINT CHR$(A(X,Y));
780 NEXT Y
790 FOR Y=19 TO 2 STEP -1
800 LPRINT CHR$(A(X,Y)):
810 NEXT Y
820 LPRINT: LPRINT " ":
B30 NEXT X
840 LPRINT
850 RETURN
```

BILLBOARD

BILLBOARD, as you can see from the following sample run, takes a message of any length (up to the maximum string length permitted by your system) and turns it into a printed message down the side of your printer paper. The printed letters can then be used to decorate your walls, cut up to form posters, or used however your imagination dictates.

You don't need any further instructions to get great results like these:

	TTTTT		
00000	000000	THITI THITI	KKKKKK K K K K K K
3939999 3 3 3 3 3 3 3 3 3		00000 0 00000	NNNNNNN NN NN NN
	file file file file file file file file file file file file file	000000 000000 000000 000000 000000 00000	

```
10 REM BILLBOARD
20 REM
30 CLS
40 INPUT"ENTER YOUR MESSAGE": A#
SO B=LEN(As)
60 FOR C=1 TO B
70 D=ASC(MID$(A$,C))-64
80 IF D=-18 THEN GOSUB 410:GOTO 130:REM PERIOD(.)
90 IF D=-31 THEN GOSUB 420:GOTO 130:REM EXCLAMATION(!)
100 IF D=-32 THEN BOSUB 430:88TD 130:REM SPACE
110 IF D<1 DR D>26 THEN GOSUB 1000:REM SPECIAL
120 GOSUB 500
130 LPRINT: NEXT C
140 END
150 LPRINT"AAAAA": LPRINT" A A": LPRINT" A A":
                                     LPRINT" A A"
155 LPRINT"AAAAA": RETURN
160 LPRINT"BBBBBBB":LPRINT"B B B":LPRINT"B B B"
165 LPRINT" BB BB": RETURN
170 LPRINT " CCCCC":LPRINT "C C":LPRINT"C C"
175 LPRINT "C C":LPRINT " C C":RETURN
190 LPRINT"DDDDDDDD":LPRINT"D D":LPRINT"D
                                              D "
               D":LPRINT" DDDDDD":RETURN
185 LPRINT"D
190 LPRINT"EEEEEEE":LPRINT"E E E":LPRINT"E E E"
195 LPRINT"E E":RETURN
200 LPRINT"FFFFFFF":LPRINT" F F":LPRINT" F F":
205 LPRINT" F F":LPRINT" F":RETURN
210 LPRINT" GGGGG":LPRINT"G G":LPRINT"G G"
215 LPRINT"6 G G":LPRINT" 66 G":RETURN
220 LPRINT"HHHHHHH":LPRINT" H":LPRINT" H":
                                    LPRINT" H"
225 LPRINT"HHHHHHHH": RETURN
230 LPRINT"I I":LPRINT"IIIIIII":
                          LPRINT"I I":LPRINT
235 RETURN
240 LPRINT:LPRINT"JJJ":LPRINT"J J":LPRINT"J J"
245 LPRINT" JJJJJJ": RETURN
250 LPRINT"KKKKKKK":LPRINT" K":LPRINT" K K":
                                    LPRINT" K K"
255 LPRINT*K K**:RETURN
260 LPRINT "LLLLLLL":FOR Z=1 TO 4:LPRINT "L"
                                    : NEXT Z: RETURN
```

```
270 LPRINT"MMMMMMM":LPRINT" M":LPRINT" MM":
                                  LPRINT"
275 LPRINT"HMMMMMM": RETURN
280 LPRINT"NNNNNNN":LPRINT" NN":LPRINT" NN"
                                    :LPRINT" NN"
285 LPRINT"NNNNNNN": RETURN
290 LPRINT" 00000":LPRINT"0 0":LPRINT"0 0"
295 LPRINT"0 0":LPRINT" 00000":RETURN
300 LPRINT "PPPPPPP":LPRINT " P P":LPRINT" P P"
305 LPRINT " P P":LPRINT " PP":RETURN
310 LPRINT" QQQQQ":LPRINT"Q Q Q":LPRINT"Q Q Q"
315 LPRINT"00 0":LPRINT" QQQQQ":RETURN
320 LPRINT"RRRRRR":LPRINT" R R":LPRINT" RR R"
325 LPRINT" R R R":LPRINT"R RR":RETURN
330 LPRINT" S SS":LPRINT"S S S":LPRINT"S S S"
335 LPRINT"S S S":LPRINT" SS S":RETURN
340 LPRINT" T":LPRINT"
                               T":LPRINT"TTTTTTT":
345 LPRINT" T":LPRINT" T":RETURN
350 LPRINT" UUUUUU":LPRINT"U":LPRINT"U":LPRINT"U":
                                    LPRINT" LILLULAND
355 RETURN
360 LPRINT " VVVV":LPRINT " VV":LPRINT "V"
                                      :LPRINT " VV"
365 LPRINT " VVVV": RETURN
370 LPRINT" WWWWW": LPRINT"W": LPRINT"WWWWW": LPRINT"W"
375 LPRINT" WWWWWW": RETURN
380 LPRINT"X X":LPRINT" XX XX":LPRINT" X"
                                     :LPRINT" XX XX'
385 LPRINT" X":RETURN
390 LPRINT" YY":LPRINT" Y":LPRINT"YYYY"
                                    :LPRINT" Y"
395 LPRINT" YY":RETURN
400 LPRINT"ZZ Z":LPRINT"Z Z Z"
405 LPRINT"Z Z Z":LPRINT"Z ZZ":RETURN
410 LPRINT".. ":LPRINT".. ":LPRINT:LPRINT:LPRINT:RETUR
420 LPRINT"!! !!!!":LPRINT"!! !!!!":LPRINT:
                                      LPRINT: RETUR
430 LPRINT: LPRINT: LPRINT: LPRINT: RETURN
500 IF D=1 THEN GDSUB 150: RETURN: REM "A"
510 IF D=2 THEN GOSUB 160: RETURN: REM "B"
520 IF D=3 THEN GOSUB 170: RETURN: REM "C"
530 IF D=4 THEN GOSUB 180: RETURN: REM "D"
540 IF D=5 THEN GOSUB 190: RETURN: REM "E"
550 IF D=6 THEN GOSUB 200: RETURN: REM "F"
```

560 IF D=7 THEN GOSUB 210: RETURN: REM "G" 570 IF D=8 THEN GOSUB 220: RETURN: REM "H" 580 IF D=9 THEN GOSUB 230: RETURN: REM 590 IF D=10 THEN GOSUB 240: RETURN: REM "J" 600 IF D=11 THEN BOSUB 250: RETURN: REM "K" 610 IF D=12 THEN GOSUB 260: RETURN: REM 40g 20 620 IF D=13 THEN GOSUB 270:RETURN:REM "M" 630 IF D=14 THEN GOSUB 280: RETURN: REM m M m 640 IF D=15 THEN GOSUB 290: RETURN: REM "0" 450 IF D=16 THEN GOSUB 300: RETURN: REM "P" 660 IF D=17 THEN GOSUB 310: RETURN: REM " Q " 670 IF D=18 THEN GOSUB 320: RETURN: REM "R" 680 IF D=19 THEN BOSUB 330: RETURN: REM "S" 690 IF D=20 THEN GOSUB 340: RETURN: REM H.T.16 700 IF D=21 THEN GOSUB 350: RETURN: REM "U" 710 IF D=22 THEN GOSUB 360: RETURN: REM =U= 720 IF D=23 THEN GOSUB 370: RETURN: REM ** 144 ** 11 × 11 730 IF D=24 THEN GOSUB 380: RETURN: REM 740 IF D=25 THEN GOSUB 390: RETURN: REM "Y" 750 IF D=26 THEN GOSUB 400: RETURN: REM "Z" 999 END 1000 RETURN

Space Games



Space Games

Good old space, the final frontier. No collection of computer games would be complete without a few space games.

MOONLANDER

The scenario of this program is pretty familiar. You are landing on the moon, with limited fuel, and for some reason your onboard computer is incopable of doing anything except reporting the state of the flight to you. The information you get is, of necessity, limited but adequate.

You are told, at all times, your height above the moon's surface, how much fuel you have left, and the speed with which you are descending. You have to enter the correct amount of thrust to ensure you land gently on the surface. The fuel you have is limited, so you must ration it to ensure you have enough left in the last few seconds of flight to cushion your impact. A 'high-score' feature (lines 370 and 380) ensures you and your friends return to this program time and time again in an effort to get a better 'gelectic rating' and to creating a less deep creter.

- 10 REM MOUNLANDER
- 20 HS=-10000
- 30 CLS:PRINT034, "HEIGHT: ":PRINT064, "VELOCITY: "

:PRINT@100, "FUEL:"

- 40 A=-20-RND(60): REM INITIAL VELOCITY
- 50 B=1200+RND(380):REM HEIGHT
- 60 C=320+RND(90): REM FUEL
- 70 S5=CHR\$(252)+CHR\$(234)+CHR\$(254)
- 80 FOR P=29152 TO 29183:POKE P,132:NEXT:Q=0
- 90 B=INT(B): A=INT(A): C=INT(C)
- 100 PRINT942, USING "####": B: PRINT974, USING "####"; A

```
110 PRINT@106, USING "####":C
 120 PRINTQ(0#32)+20." ":Q=INT(16-B/100)
150 PRINT@(@#32)+20.5#
 190 PRINT@416, "THRUST";
 200 Ts=INKEYs: IF VAL(Ts)=0 AND Ts(>"0" THEN 200
 210 T=VAL(T$):SOUND Q,1:PRINT T
 220 IF T>C THEN T=0
 230 C=C-T
 240 B=B+A+(T-5)/2
 250 A=A+(T-5)/2
 260 IF C<1 AND B>100 THEN 300
 270 IF ABS(B)<20 AND ABS(A)<15 THEN 420
 280 IF B>19 THEN 90
 290 IF C>1 THEN 310
 300 PRINT@352," YOU HAVE RUN OUT OF FUEL"
 310 PRINT@384, "YOUR SHIP CRASHED AT"ABS(A) "KPH"
320 PRINT9416, "CREATING A"INT (ABS(A) #45)
                                 "METER DEEP CRATER"
330 SC=100-ABS(A):FOR P=Q TO 1 STEP -1:SOUND P,1:NEXT P
340 FOR P=1 TO 5000: NEXT P
340 CLS:PRINT@320."YOUR GALACTIC RATING IS"SC
370 IF SC>HS THEN HS=SC
380 PRINT@352, "BEST RATING SO FAR IS"HS
```

390 PRINT9384, "PLEASE STAND BY FOR YOUR NEXT MISSION"

400 FOR P=1 TO 1500: NEXT P

410 GOTO 30

420 PRINT@384, "YOU HAVE LANDED SAFELY": PRINT

430 PRINT@416, "WELL DONE, INTREPID CAPTAIN":

SG=C*234:6010 340

HYPERWAR

HYPERWAR is a major space simulation, which puts you in charge of patrolling a cube-shaped sector of space, which is ten parsecs along each side. The enemy is the race known as the Dosznti. There is only one Dosznti ship in this sector, and it is moving slowly through the cube as you play. Although you cannot destroy the ship, you can kill a number of individual Dosznti. In fact, the aim of the game is to get your 'alien kill total' to the highest point possible before your energy banks are exhausted. Although there are many, many more Dosznti in this sector than there are humans, the aliens are notoriously bad shots, so your chance of wiping out a lot before your mission is terminated is rether high.

You can only fire at the Dosznti when you are within three units of their position. Attempting to fire when they are out of range leads only to the crew response 'THE DOSZNTI SHOP IS NOT WITHIN RANGE, SIR'.

You have a limited amount of energy, and each successful hit by an alien craft diminishes your energy supply.

I will not explain the game in any more detail, because to do to would diminish the enjoyment you'll get from playing it. The 'behaviour of space' does not change from game to game, so you should find you begin to learn the tricks of space warfare after the first game, Leading to higher and higher scores as you continue to play it. The game tends to explain the rules to you as you play, and the screen display has been organised to make it as clear as possible what is going on.

```
10 REM HYPERWAR
 20 HS=0
 30 GOSUD 1410
40 GDSUB 1150
 50 IF LKO THEN 670
60 G0SUB 1660
 70 L=L-_25
 80 TI=TI-1
 90 PRINT "WHAT IS YOUR ORDER, CAPTAIN?"
             N. S. E. W"
 100 PRINT "
 110 PRINT "
             A(DVANCE), R(ETREAT)"
120 PRINT " H(YPERSPACE)"
130 PRINT " L(ASER)"
 140 INPUT ZE
 150 IF Z $= "N" THEN X=X-1
 160 IF Z#="S" THEN X=X+1
 170 IF Z*="E" THEN Y=Y+1
 180 IF Zs="W" THEN Y=Y-1
 190 IF Z#="A" THEN Z=Z-1
 200 IF Z$="R" THEN Z=Z+1
 210 IF Z##"L" THEN BOSUB 490
 220 IF Z4="H" THEN GOSUB 1520
 230 IF X<1 THEN X=1
 240 IF YS1 THEN Y=1
 250 IF 2<1 THEN 2=1
 260 IF X>10 THEN X=10
 270 IF Y>10 THEN Y=10
 280 IF Z>10 THEN 7=10
 290 GOSUB 890
 300 IF RND(10)<7 THEN 40
 310 PRINT "*******************
 320 PRINT "*DEEP SPACE SCANNERS READ: **
 330 PRINT "* N/S ="A-X:TAB(26); "*"
 340 PRINT "# E/W -"B-Y: TAB(26): "#"
 350 PRINT "*
               A/R -"C-Z:TAB(26):"*"
 350 PRINT "非常非常非常来源者常常来来来来来来来来来来来来来来来来来。
 370 A=A+RND(4)-3
 3BO B=B+RND(4)-3
 390 C=C+RND(4)-3
400 IF A<1 THEN A=1
410 IF A: 10 THEN A=10
420 IF B(1 THEN B=1
```

430 IF B>10 THEN B=10

```
440 IF C<1 THEN C=1
450 IF C>10 THEN C=10
440 GOSUB 1450
470 GDTD 40
4BO REM *********
490 REM LASER OPTION
500 L=L-.75
510 BDSUB 1620
520 IF ABS(A-X)>3 OR ABS(B-Y)>3 OR ABS(C-Z)>3
                                         THEN 1680
540 PRINT "LASERS ARMED AND READY, SIR"
550 GOSUB 1450
560 IF RND(10)>5 THEN 590
570 PRINT "LASERS FIRE WAS UNSUCESSFUL,", "CAPTAIN"
580 GDTO 650
590 PRINT "YOU DAMAGED THE DOZNTI SHIP.", "CAPTAIN"
600 FOR J=1 TO 30
610 FOR H=1 TO 30-J/Z:PRINT " "::NEXT H
620 PRINT "WELL DONE!!!":
630 NEXT J
640 T=T+RND(1000)+784
650 GOTO 1620
670 REM DUT OF ENERGY
680 BOSUR 1620
490 PRINT "THIS IS SHIP'S MASTER CONTROL"
700 GOSUB 1650
710 IF L<=0 THEN PRINT "ENERGY RESERVES DEPLETED"
720 IF TI=0 THEN PRINT "YOU HAVE STAYED IN SPACE
                                            TOO LONG"
730 PRINT:PRINT "YOU DEFEATED"T"DOSZNTI":GOSUB 1450
740 PRINT "LIFE SUPPORT SYSTEMS FADING..."
750 GOSUB 1450
760 PRINT " FADING..."
770 GOSUB 1650
                FADING ... "
780 PRINT "
790 GOSUB 1650
800 PRINT "TALLY WAS "T: IF TOHS THEN HEST
810 PRINT:PRINT "BEST SD FAR"HS:GOSUB 1450
820 PRINT: PRINT "STAND BY FOR YOUR NEXT MISSION"
930 GOSUB 1650: GOSUB 1650: GBTD 30
940 REM **************
850 GOSUB 1650
840 PRINT "YOU HAVE COLLIDED WITH THE". "BOSZNTI SHIF!"
870 GOSUB 1650
```

1260 IF TOO THEN PRINT: PRINT "DOSZNTI

DESTRUCTION TALLY"T

```
1270 PRINT ">>>SHIPS GALACTIC CO-ORDINATES ARE"X:Y:I
1280 PRINT ">>>>DOSZNTI MOTHERSHIP LOCATED AT"A; B; C
1290 PRINT: PRINT "THE DOSZNTI IS ":
1300 IF A<>X OR B<>Y THEN PRINT "TO THE":
1310 IF AKX THEN PRINT " NORTH":
1320 IF AXX THEN PRINT " SOUTH":
1330 IF BOY THEN PRINT " EAST":
1340 IF BCY THEN PRINT " WEST";
1350 IF C≈Z THEN PRINT " OF YOUR SHIP, SIR"
1360 IF C>Z THEN PRINT " BEHIND US. CAPTAIN"
1370 IF CKZ THEN PRINT " IN FRONT OF US. SIR"
13BO PRINT "**********************
1390 GDTD 1650
1400 REM *******
1410 REM INITIALISE
1420 CLS
1440 L=35#RND(30): T=0: TI=50
1450 A=RND(10)
1460 B=RND(10)
1470 C=RND(10)
1480 X=RND(10)
1490 Y=RND(10)
1500 Z=RND(10)
1510 RETURN
1520 REM HYPERSPACE OPTION
1530 X=RND(10)
1540 Y=RND(10)
1550 Z=RND(10)
1560 FOR J=1 TO 40
1570 PRINT TAB(J); "*":PRINT
1580 FOR H=1 TO J:NEXT H
1590 NEXT J
1600 CLS
 1610 RETURN
1620 FOR P=1 TO 1000: NEXT P
1630 CLS
1640 GOTO 1660
 1650 FOR P=1 TO 1000:NEXT P
1660 PRINT: PRINT
```

1670 RETURN

160 PRINT "THE DOSZNTI SHIP IS NOT WITHIN

RANGE. SIR"

1690 GDTO 1650 1700 GOSUB 1620:PRINT "CONDITION AMBER'": SOUND 24.8:GOTO 1650

**

**

**

**

**

**

**

**

**

**

**

**

**

**

**

**

**

**

**

**

**

**

**

**

**

**

**

**

**

**

**

**

**

**

**

**

**

**

**

**

**

**

**

**

**

**

**

**

**

**

**

**

**

**

**

**

**

**

**

**

**

**

**

**

**

**

**

**

**

**

**

**

**

**

**

**

**

**

**

**

**

**

**

**

**

**

**

**

**

**

**

**

**

**

**

**

**

**

**

**

**

**

**

**

**

**

**

**

**

**

**

**

**

**

**

**

**

**

**

**

**

**

**

**

**

**

**

**

**

**

**

**

**

**

**

**

**

**

**

**

**

**

**

**

**

**

**

**

**

**

**

**

**

**

**

**

**

**

**

**

**

**

**

**

**

**

**

**

**

**

**

**

**

**

**

**

**

**

**

**

**

**

**

**

**

**

**

**

**

**

**

**

**

**

**

**

**

**

**

**

**

**

**

**

**

**

**

**

**

**

**

**

**

**

**

**

**

**

**

**

**

**

**

**

**

**

**

**

**

**

**

**

**

**

**

**

**

**

**

**

**

**

**

**

**

**

**

**

**

**

**

**

**

**

**

**

**

**

**

**

**

**

**

**

**

**

**

**

**

**

**

**

**

**

**

**

**

**

**

**

**

**

**

**

**

**

Brain Games



Brain Games

I guess 90% of all games could, without stretching the definition too much, be called 'brain games'. After all, they demand a certain amount of brainpower and application from you to play.

However, the programs in this section under the heading of BRAIN GAMES are here because they demand a little more intellectual effort than several of the other games in the book.

Here you'll tex your ebility as you solve magic stars in IDAHO STARS and save your precious neck by deducing a word the computer has chosen in EXECUT-IONER.

As well, you'll try to unlock a twisted cube in CUBIC, will settle down to a game or two of MUMBLE MARBLE (generally known as a "Solitaira" and named, in this case, because the game in 'real life' uses marbles on a board) and will have to work under the pressure of a relentless clock to locate some atoms within a CYCLOTRON.

If your brain still has any power left after all that, you can attempt a task which may appear impossible in FLIPPER.

IDAHO STARS

IDAHO STARS are stars with a special property -numbers placed on the cross-over points of the lines
forming them will, when added together, produce the
same total, no metter which line of numbers is
chosen.

Here, for example, is one such star:



As you can see, each line on the star sums to the same total. In this program, the computer generates an IDAHO STAR, leaving two or three of the numbers as zeroes for you to work out as quickly as you can.

10 REM IDAHO STARS

20 GOSUB 480: REM SET UP STAR

30 GOSUB 340: REM PRINT STAR

40 GOSUB 70: REM ASK FOR GUESS

50 GDTO 30

60 REM XXXXXXXXXXXXXX

70 REM ASK FOR BUESS

BO IF SCOO AND SCCIO THEN PRINT

"YOU HAVE "SC"RIGHT SO FAR"

85 [F NOT (SC>0 AND SC<10) THEN PRINT

90 G0=G0+1

100 PRINT "THIS IS GO NUMBER"GO

110 PRINT "ENTER ANY NUMBER YOU"

120 INPUT "THINK IS PART OF THE STAR";G

130 SC=0

```
140 FOR J=1 TO 10
150 IF G=A(J) THEN B(J)=A(J)
160 IF B(J)<>0 THEN SC=SC+1
170 NEXT J
180 FOR P=1 TO 1000: NEXT P
190 IF SCK10 THEN RETURN
200 REM ***************
210 GDSUB 340
220 PRINT "YES, YOU'VE SOLVED IT! "
230 PRINT "AND IT ONLY TOOK"60"GDES ... "
235 IF GOK10 THEN GOSUB 800
250 PRINT "PRESS 'Y' IF YOU'D LIKE TO"
240 PRINT "TRY ANDTHER STAR OF IDAHD.
270 PRINT "PRESS 'N' TO STOP ....."
280 As=INKEYs
290 IF A$<> "N" AND A$<> "Y" THEN 280
300 IF AS="Y" THEN RUN
310 PRINT: PRINT "OK. THANKS FOR PLAYING"
320 END
330 REM *******
340 REM PRINT STAR
350 PRINT CHR$ (28):
360 PRINT TAB(11):B(1)
370 PRINT: PRINT
380 PRINT TAB(2);" ";B(2);" ";B(3);" ";B(4);" ";B(5)
390 PRINT
400 PRINT TAB(8); B(6); " ": B(7)
420 PRINT TAB(11); B(8)
430 PRINT
440 PRINT TAB(5):B(7):" ":B(10)
460 RETURN
470 REM *********
480 REM SET UP STAR
490 CLS
500 DIM A(10), B(10)
510 GD=0:SC=0
520 A=RND(9)
530 B=RND(9)
540 C=RND(9)
550 D=RND(9)
560 E=RND (9)
570 IF A»B OR A»C OR A=D OR A=E THEN 530
580 IF B=C DR B=D OR B=E THEN 530
590 IF C=D OR C=E THEN 530
                        151
```

600 IF D=E THEN 550 610 X=RND(3) 620 A(1)=X 630 A(2)=X-B+C+D 640 A(3)=A+E 650 A(4)=A+D 660 A(5)=X-B-C+E 670 A(6)=A 680 A(7)=A+C 690 A(8)=A+B 700 A(9)=X-2*B+2*D+E 710 A(10)=X-2*B-C+D+2*E 720 FOR J=1 TO 10 730 B(J)=A(J) 740 IF A(J)=0 THEN RUN 750 NEXT J 760 B(RND(10))=0 770 B(RND(10))=0 780 B(RND(10))=0 790 RETURN

EXECUTIONER

As you can tell, this game is a computer variation of the old pencil-and-paper game HANGMAN. In this game, the computer chooses a word from its store (held in the DATA statements from 500 to 740) and then challenges you to guess it.

```
The number of guesses you'll get is related to the
 length of the word (see lines 120 and 170).
10 REM EXECUTIONER
20 CLS: RESTORE
                                         ": REM 28 SPACES
30 Y=0:L$="
40 PRINT"PRESS 'E' WHEN YOU'RE READY"
50 PRINT TO FACE THE EXECUTIONER ... "
60 IF INKEY$(>"E" THEN 60
80 FOR G=1 TO RND (125)
90 READ AS
100 NEXT G
110 BOSUB 480
120 N=LEN(A$): DIM B(N), D(N), 0$(26)
130 FOR G=1 TO N
140 B(G)=ASC(MID$(A$,6,1))
150 D(G)=B(G)
160 NEXT G
170 OSINT (N+N/2+-5)
180 CLS:PRINT:PRINT"YOU HAVE TO BUESS THE EXECUTION-"
190 PRINT'ER'S WORD IN JUST"D"GUESSES"
200 GOSUB 480: GOSUB 480: GOSUB 480: CLS
210 FOR J=1 TO 0:Y=Y+1
220 GOSUB 400
230 IF H=N THEN 340
240 PRINT: PRINT: PRINT Q+1-J"CHANCES LEFT..., ": D#=1NKEY#
250 PRINT: PRINT"ENTER YOUR NEXT GUESS? ":
255 C#=INKEY#: IF C#="" THEN 255 ELSE PRINT C#:
```

260 F=ASC(C#)

265 D#(F-64) =CHR\$(F)

270 FOR G=1 TO N

280 IF D(G) =F THEN D(G) =0: J=J-1

290 NEXT G: NEXT J

FOR 1=1 TO 100: NEXT 1

- 300 GOSUB 480
- 310 GUSUB 400
- 320 PRINT: PRINT: PRINT"SO SORRY, BUT YOU GOTTA GO NOW!"
 :SOUND 1.8
- 330 PRINT"THE EXECUTIONER'S WORD WAS "; As; Ls :GOSUB 480: END
- 340 PRINT: PRINT" WHEW! YOU" VE STAVED OFF"
- 350 PRINT"EXECUTION FOR ANOTHER DAY."
- 360 PRINT"YOU GOT IT IN"Y-1"BUESSES"
- 370 PRINT: PRINT"THE EXECUTIONER'S WORD WAS": PRINTAS
- 375 FORI=1 TO 20:FOR K=1 TO 200:NEXT:COLOR,1:
 - FOR K=1 TO 200: NEXT

- 376 COLOR, O: NEXT
- 380 PRINT"DO YOU WANT ANOTHER 60?"
- 385 GOSUB 495: IF A\$<>"N" AND A\$<>"Y" THEN 385
- 390 IF As="N"THEN END ELSE RUN
- 400 H=0:PRINT CHR\$ (28)
- 405 FOR V=1 TO 26:PRINT@V+2.0\$(V):NEXT V:PRINT:PRINT
- 410 FOR E=1 TO N
- 420 IF B(E)=D(E) THEN PRINT"-":
- 430 IF B(E)()D(E) THEN PRINT CHR\$(B(E))::H=H+1
- 440 NEXT E
- 450 PRINT:PRINT:IF H<>N THEN PRINT"YOU HAVE"H
 "LETTERS CORRECT"
- 460 PRINT
- 470 RETURN
- 480 FOR 0=1 TO 500: NEXT 0
- 490 RETURN
- 495 A4=INKEY5; A5=INKEY5: RETURN
- 500 DATA"MERIDIAN", "MERIT", "MERMAID", "MERRIMENT"
- 510 DATA"OVERSEER", "OXIDANT", "OXYGEN", "PALPABLE"
 - "UNORTHODOX"
- 520 DATA"PANDEMONIUM", "PANEGYRIC", "PARADOXICAL"
 - , "PHEASANT", "FLY"
- 530 DATA "RUMPUS", "RUMMAGE", "SADRAMENT", "SABRE"
 . "SCHEMATIC", "TAR"
- 540 DATA"SEDIMENT", "SEXAGENARIAN", "TEMPERATE"
 - "TELESCOPE", "CAR"
- 550 DATA"GYPSY", "RHAPSODY", "SCALENE", "SATELLITE"
 - , "MARSHMALLOW"
- 560 DATA"HELICOPTER", "CASSERGLE", "ILLUSTRATE"
 , "SYMPATHY", "MOUSE"

- 570 DATA"REFRIGERATE", "MAMMOTH", "KALEIDOSCOPE" , "DUPLICATE", "CAT" 580 DATA"INSATIABLE", "SILHOUETTE", "BONDAGE" , "BONUS", "DECIMAL! 590 DATA"DEAFEN", "THEORY", "THISTLE", "SABOTAGE" "COURTESY", "TRY" 600 DATA "DEBUTANTE", "DECADENCE", "KETCHUP" , "KINDERGARTEN", "METRE" 610 DATA"SUPERCALIFRAGILISTICEXPIALIDOCIOUS", "COMPUTER", "HOUSE" 620 DATA"DLYMPIC", "OMNIBUS", "OMNIPOTENT" , "MAGNANIMOUS", "ZEALOUS" 630 DATA"ZOOLOGY", "ZILLION", "XEROX", "XYLOPHONE" "QUINCE", "YUMMY" 640 "FATIGUE", "FALSETTO", "EQUIVALENT", "ENZYME" , "DISRUPT", "HEART" 650 DATA"QUEASY", "IMBECILE", "BIENNIAL" , "ACCOMPLISHMENT", "TONGUE" 660 DATA"KUNGFU", "JAVELIN", "DEMANDMANT" ,"ODMIAK", "JERKIN". "QUAD" 670 DATA"ZEBRA", "TOMAHAWK", "MARZIPAN" , "PULVERIZE", "FACSIMILE" 680 DATA "HYPOCHONDRIAC", "RECRUIT" , "CONJURE", "STEWARDESS", "DEBUT"
 - 690 DATA "LIZARD", "SCHOLASTIC", "THEOLOGY" , "GEOMETRY", "GIBBERISH"
 - 700 DATA" VEGETABLE", "WINTERGREEN", "YELLOW" , "YEARLING", "INFINITY" 710 DATA"PRAIRIE", "SCHEDULED", "RHEUMATISM"
 - , "MOSQUITO", "DOG", "TAB" 720 DATA"BOX", "JET", "QUIP", "QUIZ", "GUACK"
 - , "AXE", "BIB", "FIB", "WET"
 - 730 DATA"YACHT", "VERSUS", "PRECIS", "VILIFY" "WOMANHOOD", "WOO" 740 DATA"YOU", "WODDWIND", "ACACIA"

CUBIC

This is a two-dimensional version of the colored cube puzzle which swept the world from Hungary.

The 'cube' starts off looking like this:

1 1 2 2 1 1 2 2 3 3 4 4 3 3 4 4

After some manipulation by the computer, it will look something like this:

> 1 2 1 2 3 3 3 2 3 1 4 1 4 2 4 4

Your job is to get it back into its original state in as few moves as possible. The numbers on the cube rotate in groups of four, spinning in a clockwise direction. This means 12

3 4 when rotated will look

Like this 3 1

You enter a number in order to rotate the elements of the cube. The key to move is as follows:

2 3 4 6 7 8 10 11 12

```
30 DIM A(4), B(16)
40 CLS
50 B=1:F=0
60 FOR D=1 TO 4
70 C=0
80 IF B=1 THEN C=1
90 IF B=3 THEN C=2
100 IF B=9 THEN C=3
110 IF B=11 THEN C=4
120 B(B)=C
130 B(B+1)=C
140 B(B+4)=C
150 B(8+5)=C
140 D=0
170 IF B=1 THEN C=2
180 IF B=3 THEN C=6
190 IF B=9 THEN C=2
200 B=B+C
210 NEXT D
220 GOSUB 410
230 PRINT:PRINT
240 IF F(11 THEN PRINTQ224, "TWISTING..."
250 F=F+1
260 FOR P=1 TO 500: NEXT P
270 IF F<11 THEN X=RND(12)
280 IF F>10 THEN GOSUB 590
290 IF X<2 OR X=5 OR X=9 OR X>12 THEN 270
300 A(1)=B(X)
310 A(2) = B(X+A)
320 A(3)=B(X+3)
330 A(4)=B(X-1)
340 B(X)=A(4)
350 B(X+4)=A(1)
360 B(X+3)=A(2)
370 B(X-1)=A(3)
380 GOSUB 410
390 F=F+1
400 BDTD 270
410 PRINT CHR$ (28)
420 PRINT: PRINT
430 FOR B=1 TO 16
440 PRINT B(B):
450 IF B/4=INT(B/4) THEN PRINT
440 NEXT B
```

- 470 PRINT: PRINT
- 480 IF F<10 THEN PRINTAG, " TWIST NUMBER"F
- 490 IF F>10 THEN PRINT@O," YOUR CUBIC NUMBER"F-10
- 500 IF F<11 THEN RETURN
- 510 P=0
- 520 IF B(1)=1 AND B(2)=1 AND B(3)=2 AND B(4)=2
 - THEN P=P+1
- 530 IF B(5)=1 AND B(6)=1 AND B(7)=2 AND B(8)=2
 - THEN P=P+1
 - 540 IF B(9)=3 AND B(10)=3 AND B(11)=4 AND B(12)=4
 - THEN PEP+1
 - 550 IF B(13)=3 AND B(14)=3 AND B(15)=4 AND B(16)=4
 THEN P=P+1
- 560 IF PC>4 THEN RETURN
- 570 PRINT@J84, "YOU SOLVED IT IN JUST"F-10"TWISTS"
- 580 PRINT "WELL DONE, CUBIST!": END
- 590 Zs=INKEYs: Zs=INKEYs
- 600 PRINT@320, "ENTER YOUR CHOICE (1 9)"
- 610 LS=INKEY\$1X=VAL(L\$)
- 620 IF X<1 DR X>9 THEN 610
- 630 SOUND 31.1: IF X<4 THEN X=X+1:RETURN
- 640 IF X<7 THEN X=X+2: RETURN
- 650 X=X+3: RETURN
- 660 RETURN

MUMBLE MARBLE

Our next brain game is a computer version of the game you probably know as 'Solitaire' in which you have to move merbles around a board. At the start of the game only the center hole is empty. You can jump over marbles into empty holes, and you remove the marble so jumped over. The idea of the game is to end up with just one marble in the center hole.

Many stories have been told about the origin of this game. The most interesting of these tales is the one that says the idea of the game was worked out by a prisoner in solitary confinement in the Bastille, who devised it as a way to relieve the monotony of his imprisonment. Whether that story is true or not, there is no doubt that the game can become quite addictive, as you try to devise a foolproof way to solve it.

Here's what the MUMBLE MARBLE display looks like at the start of the game:

A few moves later it could look like this:

1 2 3 4 5 6 7 0 0 0 0 1 0 * 0 0 0 0 3 0 0 * 0 0 0 0 0 4 0 0 0 0 0 0 0 5 * 0 0 6

```
TO REM MUMBLE MARBLE
 20 GOSUB 400
 30 GOSUB 250
 40 REM ACCEPT MOVE
 50 PRINT9416, "WHICH MARBLE DO YOU WANT TO MOVE";
 50 PRINT2448, "":: INPUT A
 70 IF A=99 THEN BOTO 240
 BO IF ACLI ON AD77 THEN GOTO 60
 90 IF A(A)<>79 THEN GOTO 60
 100 PRINTA448.A"TO WHERE":
110 INPUT B
 120 IF B<11 DR B>77 THEN GDTO 100
130 (F A(B)<)E THEN GOTO 100
140 A((A+B)/2)=E:A(A)=E:A(B)=79
150 MOVE=MOVE+1
160 COUNT=0
 170 FOR F=11 TO 75
180 IF A(F)=79 THEN COUNT=COUNT+1
 190 NEXT F
 200 GOSUB 250
210 PRINT "THERE ARE"; COUNT; "MARBLES ":
                              PRINT "ON THE BOARD"
 220 IF COUNT O1 THEN GOTO 40
 230 IFA(44)=79THENPRINT YOU DID IT. IN
                           JUST": MOVE: "MOVES! ": END
 240 PRINT "THE GAME IS OVER AND YOU'VE FAILED!": END
250 REM PRINT OUT
260 PRINT@448.L$:PRINTCHR$(28):
 270 PRINT "ENTER SIDE CO-ORDINATE FIRST"
 280 PRINT TAB(5); "ENTER 99 TO CONCEDE"
290 PRINT " 1 2 3 4 5 6 7"
 300 PRINT TAB(5):
310 FOR D=11 10 75
 320 T=10*(INT(D/10))
330 IF D-T=8 THEN D=D+2:PRINT T/10:PRINT
                                     TAB(5)::60TO 350
 340 PRINT CHR#(A(D)):" ":
 350 NEXT D: PRINT " 7"
 370 PRINT "MOVES SO FAR: ": MOVE
 390 RETURN
 400 REM INITIALISE
410 CLS
 420 DIM A(87)
```

```
440 FDR D=11 TD 75
450 T=10*(INT(D/10))
460 IF D-T=8 THEN D=D+3
470 READ A(D)
480 NEXT D
490 MDVE=0
500 RETURN
510 REM 42 IS ASC ("*")
520 REM 79 IS ASC ("D")
530 DATA 32,32,79,79,79,32,32
540 DATA 32,32,79,79,79,79,79
560 DATA 79,79,79,79,79,79
570 DATA 79,79,79,79,79,79
580 DATA 32,32,79,79,79,79,79
```

590 DATA 32, 32, 79, 79, 79

CYCLOTRON

In CYCLOTRON, you fire atoms into the machine from the top, by specifying a number, and you have to try and locate particles of entimetter hidden within the machine from the behavior of the atom.

If the etom hits a particle of antimatter it will either be absorbed, or deflected to the right or left. An atom may be effected by more than one particle of antimatter which makes the resolution of the problem even more difficult.

There are always three particles of antimatter in the machine, although they could well all be in the same number cyclotron. You have an extremely limited number of goes in order to locate the antimatter. At each go, you can either enter the number where you want to enter an atom, or be reckless and enter 8, which gives you the chance to guess the location of the antimatter particles.

10 REM CYCLOTRON

20 CL5

30 N=0:HS=9:DIM B(7), D(3), W(3)

80 REM PLACE ANTIMATTER

90 FOR A=1 TO 3

100 B(A)=RND(7)

110 NEXT A

120 FOR H=6 TO 1 STEP -1

130 CLS

140 PRINT: PRINT: PRINT"YOU HAVE "H" SECONDS"

150 PRINT'ENTER CYCLOTRON NUMBER."

160 PRINT"OR 9 IF YOU THINK YOU KNOW"

170 PRINT"NHERE THE ANTIMATTER LIES"

180 INPUT C

190 IF C=8 THEN 520

200 GDSUB 450

210 D-1

220 IF B(D)=C THEN 350

230 IF DK3 THEN D=D+1:GOTO 220

240 GOSUB 500

```
250 PRINT"THE ATOM EMERGED FROM"C: SOUND 31.5
260 FOR Z=1 TO 1000:NEXT Z
270 NEXT H
280 PRINT: PRINT: PRINT
290 PRINT"SORRY.TIME IS UP"
300 PRINT: PRINT"THE ANTIMATTER WAS IN": SOUND 6,7:
                                            SOUND 4.8
310 FOR A=1 TO 3
320 PRINT B(A):
330 NEXT A
340 END
350 REM ANTIMATTER ACTS
360 IF RND(10)>9 THEN 420
370 IF C=1 THEN C=2:GOTO 210
390 IF C=7 THEN C=6:GOTO 210
390 F=RND(2)-1
400 C=C+F
410 BOTO 210
420 REM ANTIMATTER ABSORDS ATOM
430 PRINT"THE ATOM HAS BEEN ABSORBED": SOUND 31.1:
                                           SOUND 30.1
440 GOTO 260
450 PRINT: PRINT: PRINT TAB(3+2*C): C
460 FDR Z=1 TD 5
470 PRINT TAB(6): "- - - - - - -
480 NEXT Z
490 RETURN
500 PRINT TAB(3+2*C);C
510 RETURN
520 REM LOCATION ATTEMPT
530 PRINT"WHERE DO YOU THINK"
540 PRINT"THE ANTIMATTER LIES?"
550 INPUT Q(1),Q(2),Q(3)
560 FOR T=1 TO 3:W(T)=B(T):NEXT T
570 SR=0
580 FOR X=1 TO 3:FOR Y=1 TO 3
590 IF D(X)=B(Y) THEN SR=SR+1:B(Y)=0:D(X)=0
400 NEXT Y.X
610 GOTO 650
```

620 FOR P=1 TO 3 630 B(P)=W(P) 640 NEXT P

650 IF SR)2 THEN 700

- 660 IF SR)0 THEN PRINT"YOU LOCATED "SR"CORRECTLY"
- 670 IF SR=0 THEN PRINT"YOU ARE COMPLETELY WRONG!"
- 680 FOR T=1 TD 3:8(T)=W(T):NEXT T
- 690 GDTD 260
- 700 PRINT'WELL DONE, YOU LOCATED THE"
- 710 PRINT ANTIMATTER WITH "H"SECONDS"
- 720 PRINT , "TO SPARE": GOSUB 770
- 730 IF 6-HKHS THEN HS=6-H
- 740 PRINT: PRINT" YOUR BEST TIME SO FAR IS"HS
- 750 FOR Z=1 TO 1000:NEXT Z
- 760 GOTO 90
- 770 SOUND 21,4:SOUND 16,2:SOUND 16,1:SOUND 18,4:
 SOUND 16.4
- 780 :SOUND 0,1:SOUND 20,4:SOUND 21,4:RETURN

FLIPPER

This intriguing game can provide you with a considerable degree of mental stretching. When you run the game, you'll see a mix of X's and *'s on a three by three grid. You have to end up with an X in the middle, and eight *'s surrounding it.

You enter the number of the place you want to hit with your flipper. Flipping a corner piece causes those edjaining it to change into their opposites (that is an X becomes an *, and an * becomes an X). Hitting the middle piece on a side with your flipper causes the two on either side of it to change, and hitting the middle piece changes the middle pieces on each of the sides.

The piece you hit always changes in each case.

- 10 REM FLIPPER
- 20 DIM A(10),F(4):CLS
- 30 Mm-1:Q=42:X=88:P=0
- 50 FOR C=1 TO 9
- 60 A(C)=0
- 70 IF INT(RND(100)/100+.5)=0 THEN A(C)=X
- 80 NEXT C
- 90 GOSUB 270
- 100 M=M+1
- 110 N=0
- 120 FOR C=1 TO 9
- 130 IF A(C)=X THEN N=N+1
- 140 NEXT C
- 150 IF N=1 AND A(5)=X THEN 350
- 160 IF M>O THEN PRINT: PRINT THAT WAS MOVE"M
- 170 PRINT: PRINT "NUMBER OF X IS"N"
- 190 PRINT: PRINT "WHICH ONE DO YOU WANT TO FLIP?"
- 200 IF INKEY\$<>"" THEN 200
- 210 As=INKEYs
- 220 N=VAL(A4): IF N<1 DR N>9 THEN 210
- 225 IF A(VAL(A4))=88 THEN 210
- 230 P=N: SOUND 31, 1
- 240 GOSUB 380
- 250 GOTD 90

```
260 END
270 PRINT DHR#(28)
280 IF PCOO THEN PRINT"YOU FLIPPED"P ELSE PRINT
290 PRINT: PRINT"1 2 3", CHR$(A(1));" ": CHR$(A(2));" "
295 PRINT CHR$ (A(3))
300 PRINT
310 PRINT"4 5 6", CHR$(A(4));" "; CHR$(A(5));
                                    " "CHR# (A(6))
320 PRINT
330 PRINT"7 8 9".CHR$(A(7));" ":CHR$(A(8));
                                    ":CHR市(合(号))
340 RETURN
350 PRINT: PRINT
360 PRINT:PRINT:PRINT"YOU SOLVED IT IN JUST"M"MUVES"
370 END
380 IF A(N)=X THEN RETURN
390 IF N=1 THEN F(1)=2:F(2)=4:F(3)=5:F(4)=10
400 IF N=2 THEN F(1)=1:F(2)=3:F(3)=10:F(4)=10
410 IF N=3 THEN F(1)=2:F(2)=5:F(3)=6:F(4)=10
420 IF N=4 THEN F(1)=1:F(2)=7:F(3)=10:F(4)=10
430 IF N=5 THEN F(1)=2:F(2)=4:F(3)=8:F(4)=6
440) IF WE6 THEN F(1)=3:F(2)=9:F(3)=10:F(4)=10
450 IF N=7 THEN F(1)=4:F(2)=5:F(3)=8:F(4)=10
460 IF N=8 THEN F(1)=7:F(2)=9:F(3)=10:F(4)=10
470 IF N=9 THEN F(1)=8:F(2)=5:F(3)=6:F(4)=10
480 FOR G=1 TO 4
490 F=0
500 IF A(F(G))=X THEN F=1
510 IF F=1 THEN A(F(B))=0
520 IF F=0 AND A(F(B))=0 THEN A(F(B))=X
530 NEXT G
```

540 A(N)=X 550 RETURN

Creating your own Games



Creating Games

You may well find, after you've been programming for some time, that although you've got many of the skills you need to write games of your own, you're a little short on ideas. If that's the case, you should find this section of the book of interest to you. I'm going to cutline a number of games which seem to me to be ideal for conversion to computer games.

GAMES TO ADAPT

SHUFFLEBOARD: Players slide flat, circular pieces along a board towards a triangular 'target' which contains painted circles with numbers on them. A piece ending up entirely within the numbered circle gives the player the score of that number. There are many possible variations of this, including derts-like target games. Once you get a shufflaboard program running, you may well find that only commette changes are needed to convert it into a ten-pin bowling game.

HORSESHOE: Starting with a board like this, with one player's pieces at the positions marked A, and one at those marked B, the players take it in turns to move along a line to a vacant spot: A

The game ends when a player discovers he or she (or it) cannot move. Despite its simplicity, this is an interesting game, as you'll discover when you play it.

MU-TORERE: This game, which originated among the Maoris in New Zealand, is played on a board shaped like an eight-pointed star, with each point of the star joined to a circle in the middle. This circle

is colled the <u>putahi</u>. The players start with four pieces each, which are placed on the outside points, with all of one player's pieces occupying points next to each other. The sim of the game, as in the last two we've discussed, is to make it impossible for a player to move. You can move from one point to an adjacent empty point, or from the putahi to any vacant point. The third possible move is from a point to the putahi, but this move can only be made if at least one of the points immediately adjacent to the one from which you intend to move is occupied by an opponent's piece.

BINGO: This game is usually played with cards marked with numbers, which are crossed off as numbers are drawn at radnom from a pool, the winner being the player who first crosses off five in a row on their card, in any direction. It can be greatly simplified for computer use, with the computer generating two 'cords' at random, using numbers from zero to 99, and printing them on a five by five grid. The computer can then choose numbers at random from zero to 99, and do the crossings off, and look for possible wins. The program can be made more interesting to look at by, instead of just generating a random number, intouding two 'diets' with spinning arrows. The first diel, the 'tens' is marked from zero to nine, and this is spun first. The second dial is marked the same as the first one, except that it represents the 'ones'.

DICE GAMES: As I said in the notes regarding the dice games in the dice section of this book, you should find dice games relatively easy to program on your computer, especially if the computer is not expected to exhibit too much intelligence when playing. There are a number of dice games which you may wish to try and edept for computer play, including:

DROP DEAD: You need five dice for this. The dice are thrown by the first player, and any which show two or five are removed. The total of the rest is written down, and the dice which fell with a two or

e five are thrown egein. After this throw, the dice landing two and five are removed, and the total of the remaining dice is added to the total from the first throw. This process continues until there are no dice left, at which point that particular player's move ends. It is then player two's go, and the same procedure is followed. The winner is the player with the biggest total after both have had their throws. You can make the gene the best of, say, three rounds, or limit the total number of throws any player can have per go, regardless of how many dice he or she has left.

MARTINETTI: You need three dice for this, and a score sheet marked with a row of boxes marked from one to 12, and two tokens, one each for you and the computer. You are aiming to traverse the numbers in order, before your opponent manages to do so. Each player takes it in turn to throw the dice. If the throw contains a one, the player's token can be placed in the one square. If the first throw elso contained a two, the token could be moved into the two. After box one, players can either take the pip shown on an individual die for a move, or can add together the pips showing to get a desired number. A variation of this game (often called EVEREST) is to 'climb down' through the numbers, after one through to 12 has been schieved. The winner of EVEREST is the first player getting back to base camp on one.

INDIAN DICE: This game is similar to POKER DICE and is played with five dice. The aim is simply to get the best possible 'poker hands'. There is no provision for getting additional 'carda' in one deal. You throw the five dice at once, and that is your hand. The ranking of the hands is as follows (with six highest and ones wild):

- blue ob a kind
- four of a kind
- full house (three of a kind plus a pair)
- two pairs
- one pair
- highest die

BIDOU: This game is also similar to POKER DICE, however, you aim to get rid of all your chips. rather than win them. The winner of the game is, peredoxically, the person who has lost the most rounds. You need three dice for this game, and a supply of chips which are distributed equally between the two players. A bet is made, and matched, before the players take it in turns to throw the three dice. The throws are ranked as follows, with 'winning throws' coming first:

2 1 1; 2 2 1; 4 2 1; 6 6 6; 5 5 5; 4 4 4; 3 3 3; 2 2 2; 1 1 1; 3 3 6; 3 3 5; 5 3 4; 3 3 2; 3 3 1; 1 1 6; 1 1 5; 1 1 4; 1 1 3; 3 2 1; 4 3 2; 5 4 3; 6 5 4

If the combination thrown is not in the list, the pips are added, with the highest total winning.

BARBOOTH: Also known as BARBUDI, this game is played with two dice, and features winning and losing throws. It is suggested you start with a bank of 30 chips, and give both players a starting stake of 15 chips each. charging two chips per player per round. The players take it in turns to throw the dice. Winning throws are 3 3; 5 5; 6 5; and 6 5. Losing throws are 1 1; 2 2; 2 1 and 4 4. If the players both get winning throws, the one closest to the start of the list wins (that is, 3 3 is better than 6 8). If both throw the same winning throw, the bank gets the money. If one player throws a combination which is not a winning one nor a losing one, and the other throws a losing throw, the loser's chips go into the bank, and the other player retains his or her chips.

If one player throws a winning throw, and the other a non-ranking combination, the winner gets his own chips back, as well as those bet by the loser. If, however, one player throws a winning combination,

and the other a losing combination, the bank contributes the same number of chips as have been bet in total. The game continues until either player, or the bank, runs out of chips. The player holding the maximum number of chips at this point wins. Note that this way of distributing the wins and losses is not the same as BARBOOTH when played as a 'professional' gambling game, but is a pay-off scheme which is relatively easy to computerise, and makes for an interesting game.

FIVE THOUSAND: There are no prizes for guessing that the first player to score over 5000 points in this game is the winner. Played with as many players as you like, all you'll need in the way of game equipment is five six-sided dice. Each player takes it in turn to throw the five dice, and scoring is carried out in the following way:

- a 5 Ls worth 100
- a 2 is worth 50
 - three 5's thrown in one go are worth 1000
 - three 2's thrown in a go score 500
 - three of a kind (apart from 2's and 5's. are worth 100 times their value (that is three 1's are worth 100 points, and three 6's are worth 600
 - 16 the sequence 1, 2, 3, 4 and 5 is thrown in a single go. this scores 1500
 - 2, 3, 4, 5 and 6 in one throw are worth 2000 points

Note that 4's and 6's do not score in this game, except as part of a sequence. Once you've thrown, you can -- if you like -- throw the non-scoring dice again. However, if the next throw gains no score, the turn ands, and the overall score for the throw is zero. So long as a scoring throw has been made, any dice 'left over' can be thrown.

The game rewards the slow and careful player with a reasonable score, but gives him or her no chance against a player who decides to take a chance and try to get a massive score in a single throw.

CARD GAMES: Once you've worked out a routine to get the computer hold, shuffle and deal the cards (and such a routine is in my version of Concentration in this book) you have the raw bones of a host on games. Any book of card games will give you more ideas than you can possibly cope with. Here are a few to start you off:

TRENTE AND QUARANTE: This game, which originated in 17th century Europe, is also known as ROUGE ET NOIR. Six decks of cords are used in the casino version, but it works well with a single deck. The cords are dealt into two rows, with the total of each row being examined after each row has had an additional card. Court cards (jack, queen, king) count as ten, with all other cards (including the ace) counting as their face value. The moment the total of a row equals or exceeds 31, no more cards are added to that row. However, the dealer keeps adding to the other row until it, too, equals or exceeds 31. The first row is called 'black', regardless of the suits of the cards involved, and the second row is 'red'.

You can bet that, at the end, the red row or the black row total will be closer to 31. You can also bet that the colour of the <u>first</u> card to be dealt will match the colour name of the winning row. All bets are made against the bank, and winners receive their bet back, plus that amount again (odds of one to one). If both rows equal 31, the bank takes half the stake and returns the rest to the player.

CARD CRAPS: This game was devised to get around laws passed by some US States which outlawed craps played with dice. You use a special deck of 48 cards, made up from the aces, 2's, 3'e, 4's, 5's and 6's, from two decks of cards. The game follows the standard rules of craps (which are similar to those used in the game SEVEN/ELEVEN in this book).

In its simplified form, without the somewhat complex betting combinations, you play as follows:

- a total of 2, 3 or 12 is 'craps' and the dealer loses, passing the cards to the next player to deal
- a total of 7 or 11 is a 'natural' and the dealer wins
- any other number (4, 5, 6, 8, 9 or 10) is the player's 'point' and he or she must continue dealing in pairs until the point is dealt again, at which point the dealer wins. However if a 7 is dealt before the point is obtained, the dealer loses

THREE CARD BRAG: This game was the forerunner of poker, and as its name suggests, it is played with hands of three, rather than five, cards. Here are the winning combinations, ranked from highest to lowest:

- 'pryle', three of a kind

- 'on a bike', three in sequence from the same suit
- 'run', three cards in sequence
- 'blush', three cards from the same suit
- 'pair', two of a kind
- 'high card'

A normal dack is used, and aces rank high, except for 'on a bike' and 'run', when 3, 2, ace beats ace, king, queen. You can vary the game by making it SEVEN CARD BRAG, in which the players split their seven cards into two three-card hands of their choice, or NINE CARD BRAG, when three cards are created.

ACE-DEUCE-JACK: This is a simple game, heavily loaded in the dealer's fever, in which players bet on the likelihood that the next card which appears will be an ace, a two (a 'deuce') or a jack.

PUT AND TAKE: This gambling game uses an eight-sided top, which is spun. The game begins with all players have 10 chips, with 30 in the pot. The players take it in turn to spin the top, and — obeying the instructions which come up on the top — put chips into the pot, or take them out. A player is out when he or she runs out of chips, and the game ands when the pot is empty. The instructions written on the sides of the top are:

- PUT ONE
- TAKE ONE
- PUT THREE
- TAKE THREE
- PUT FOUR
- TAKE FOUR
- PUT ALL
 - TAKE ALL

BOULE: This is a simplified form of roulette which appeared in the 18th century. It is often found in European casinos. The wheel is divided into 18 sagments, numbered from one to nine...twice. You can bet on the winning number, whether it will be a red or a black number, even or odd, high or low. Except for the fives on the wheel, which are usually yellow, the rade and blacks alternate, so that there is, for example, a red six and a black six, a red nine and a black nine, and so on. A 'high' number is above five, while 'low' numbers are below it. If you bet successfully on a single number, you'll be paid at seven to one, with a one to one return on the 'characteristic' of a number [such as it being 'high' or 'odd').

BOOKS TO READ

As you've probably gathered by reading through this book, I make a point of reading any book on games I can get my hand on. It doesn't matter whether the book is about computer games or the old-feshioned 'play against another human' type. So long as it is a book of games, I want to see it.

Games books are superb as idea-starters. Read about a game and you've got the seed of a program. And it doesn't matter if the program doesn't end up playing precisely the game you read about. Many great computer games started their lives as an attempt to computerise a more traditional game, and somehow got side-tracked.

I hope some of the following list of books prove as valuable to you as they have to me.

- *DISCOVERING OLD BOARD GAMES R C Bell (Shire Publications, Aylesbury, UK, 1980)
- *DISCOVERING DICE AND DOMINOES R C Bell (Shire Publications, Aylesbury, UK, 1980)
- *DICE GAMES NEW AND OLD William E Tredd (The Oleander Press, London and New York, 1981)
- *GAME PLAYING WITH BASIC Donald D Spencer (Hayden Book Co., Inc., Rochelle Park, New Jersey, 1977)
- *GAMES ANCIENT AND ORIENTAL AND HOW TO PLAY THEM Edward Falkener (Dover Publications, Inc., New York, 1961 a reprint of an original work published by Longmans, Green and Co. in 1892)
- *BASIC COMPUTER BAMES Ed. David H Ahl (Creative Computing Press, Morristown, New Jersey, 1978)
- *MORE BASIC COMPUTER GAMES Ed. David H Ahl (Creetive Computing Press, Morristown, New Jersey, 1979)

- *28 BASIC PROGRAMS FOR YOUR MICRO Derrick Dainel (Newnes Technical Books, Butterworths & Co., London and Boston, 1982)
- *TABLE GAMES OF GEORGIAN AND VICTORIAN DAYS F R B Whitehouse (Priory Press, Royston, Herts., UK, 1971)
- *PET FUN AND GAMES Ron Jeffries and Glen Fisher (Osborne/McGraw-Hill, Berkeley, California, 1981)
- *COMPUTER GAMES FOR BUSINESSES, SCHOOLS AND HOMES -J Victor Nahigian and William S Hodges (Winthrop Publishers, Inc., Cambridge, Massachusetts, 1979)
- *GAMES YOU MAKE AND PLAY Pia Heiso, Neil Lorimer and Nick Williams (Macdonald and Jane's, London, 1975)
- *WHAT TO DO AFTER YOU HIT RETURN People's Computer Company (Hayden Book Co., Inc., Rochelle Pork, New Jersey, 1980)
- *EVERYMAN'S INDOOR GAMES Gyles Brandreth (Dent, Everyman's Library, Landon, Malbourne and Toronto, 1982)
- *A PLAYER'S GUIDE TO TABLE GAMES John Jackson (Stackpole Books, Harrisburg, Pennsylvenia, 1975)
- *GAMES FOR TWO John Wasley (Proteus, London and New York, 1981)
- *THE ADDISON-WESLEY BOOK OF APPLE COMPUTER SOFTWARE 1982 - Jeffrey Stanton and John Dickey, editors (The Book Company, Lawndale, California, 1982)
- *DICING WITH DRAGONS Isn Livingstone (Routledge & Kegen Paul, London, Melbourne and Hanley, 1982)
- *FANTASY ROLE PLAYING GAMES J Eric Holmes (Hippocrene Books Inc., New York, 1981)

Here's a host of great programs, just waiting to be typed into your Dick Smith VZ200 Personal colour Computer. No matter what kind of games you're interested in, you'll find them here, to entertain you in the weeks and months ahead. Now you can take full advantage of the colour, sound and memory available on the VZ200 to build yourself a library of worthwhile and challenging games programs.

Tim Hartnell went to London from Melbourne in 1977 to work on the Australesian Express newspaper. While in London, he wrote his first computer book, which proved immediately successful. He has now written more than 30 books on microcomputers, and brings the experience gained from the books together in this ultimate games book for your VZ200.

Tim was joined in the writing of this book by Glen Pringle, a schoolboy from Lilydale, Victoria who completed his major contributions to the work a week before his fourteenth birthday. Glen intends to make his carear in computing, probably as a programmer. As well as being interested in computers, Glen reads a lot (mostly war books) and is interested in international cricket.

You'll find much to entertain you in this volume, including board games such as GOMOKU and CHECKERS. As well, there are two adventure programs: STRONGHOLD OF THE DWARVEN LORDS and THE DUKE OF DRAGONFEAR. You can take part in simulation programs like MISTRESS OF XENOPHOBIA or run a company in CHAIRMAN OF THE BOARD. There is a generous selection of dice games, such as ONE AND TWENTY and CHEMIN DE COMPUTER.

If you're looking for raw entertainment, jump right into ROBOT MINEFIELD and INNER SPRING. Out in space, your VZ200 is waiting to entertain you with MOONLANDER and HYPERWAR.

This is a just a sample of the action waiting for you in this great book by Glen and Tim. Come on in, the games are fine!